

Doing Business 2018

Reforming to Create Jobs





Comparing Business Regulation for Domestic Firms in **190** Economies

© 2018 International Bank for Reconstruction and Development / The World Bank 1818 H Street NW, Washington DC 20433 Telephone: 202-473-1000; Internet: www.worldbank.org

Some rights reserved 1 2 3 4 20 19 18 17

This work is a product of the staff of The World Bank with external contributions. The findings, interpretations, and conclusions expressed in this work do not necessarily reflect the views of The World Bank, its Board of Executive Directors, or the governments they represent. The World Bank does not guarantee the accuracy of the data included in this work. The boundaries, colors, denominations, and other information shown on any map in this work do not imply any judgment on the part of The World Bank concerning the legal status of any territory or the endorsement or acceptance of such boundaries..

Nothing herein shall constitute or be considered to be a limitation upon or waiver of the privileges and immunities of The World Bank, all of which are specifically reserved.

Rights and Permissions



This work is available under the Creative Commons Attribution 3.0 IGO license (CC BY 3.0 IGO) http://creativecommons.org/licenses/by/3.0/igo. Under the Creative Commons Attribution license, you are free to copy, distribute, transmit, and adapt this work, including for commercial purposes, under the following conditions:

Attribution—Please cite the work as follows: World Bank. 2018. *Doing Business 2018: Reforming to Create Jobs*. Washington, DC: World Bank. DOI: 10.1596/978-1-4648-1146-3. License: Creative Commons Attribution CC BY 3.0 IGO

Translations—If you create a translation of this work, please add the following disclaimer along with the attribution: *This translation was not created by The World Bank and should not be considered an official World Bank translation. The World Bank shall not be liable for any content or error in this translation.*

Adaptations—If you create an adaptation of this work, please add the following disclaimer along with the attribution: *This is an adaptation of an original work by The World Bank. Views and opinions expressed in the adaptation are the sole responsibility of the author or authors of the adaptation and are not endorsed by The World Bank.*

Third-party content—The World Bank does not necessarily own each component of the content contained within the work. The World Bank therefore does not warrant that the use of any third-party-owned individual component or part contained in the work will not infringe on the rights of those third parties. The risk of claims resulting from such infringement rests solely with you. If you wish to re-use a component of the work, it is your responsibility to determine whether permission is needed for that re-use and to obtain permission from the copyright owner. Examples of components can include, but are not limited to, tables, figures, or images.

All queries on rights and licenses should be addressed to the World Bank Publications, The World Bank Group, 1818 H Street NW, Washington, DC 20433, USA; fax: 202-522-2625; e-mail: pubrights@worldbank.org.

ISBN (paper): 978-1-4648-1146-3 ISBN (electronic): 978-1-4648-1147-0 DOI: 10.1596/978-1-4648-1146-3

ISSN: 1729-2638

Cover design: Corporate Visions, Inc.

Doing Business 2018

Reforming to Create Jobs



COMPARING BUSINESS REGULATION FOR DOMESTIC FIRMS IN **190** ECONOMIES

A World Bank Group Flagship Report

Doing Business 2018



Resources on the Doing Business

Current features

website

News on the *Doing Business* project http://www.doingbusiness.org

Rankings

How economies rank—from 1 to 190 http://www.doingbusiness.org/rankings

Data

All the data for 190 economies—topic rankings, indicator values, lists of regulatory procedures and details underlying indicators http://www.doingbusiness.org/data

Reports

Access to *Doing Business* reports as well as subnational and regional reports, case studies and customized economy and regional profiles

http://www.doingbusiness.org/reports

Methodology

The methodologies and research papers underlying *Doing Business* http://www.doingbusiness.org/methodology

Research

Abstracts of papers on *Doing Business* topics and related policy issues http://www.doingbusiness.org/research

Doing Business reforms

Short summaries of DB2018 business regulation reforms and lists of reforms since DB2006

http://www.doingbusiness.org/reforms

Historical data

Customized data sets since DB2004 http://www.doingbusiness.org/custom-query

Law library

Online collection of business laws and regulations relating to business http://www.doingbusiness.org/law-library

Contributors

More than 13,000 specialists in 190 economies who participate in Doing Business http://www.doingbusiness.org/contributors/doing-business

Entrepreneurship data

Data on new business density (number of newly registered companies per 1,000 working-age people) for 143 economies http://www.doingbusiness.org/data/exploretopics/entrepreneurship

Distance to frontier

Data benchmarking 190 economies to the frontier in regulatory practice and a distance to frontier calculator http://www.doingbusiness.org /data/distance-to-frontier

Information on good practices

Showing where the many good practices identified by *Doing Business* have been adopted http://www.doingbusiness.org/data/good-practice

Contents

- iv Foreword
- 1 Overview
- 11 About Doing Business
- 22 Reforming the Business Environment in 2016/17

Case studies

- 39 Starting a Business *Transparency of information at business registries*
- 45 Dealing with Construction Permits

 Private sector participation in construction regulation
- 51 Registering Property *Using information to curb corruption*
- 56 Resolving Insolvency
 The challenges of successfully implementing insolvency reforms
- 62 References
- 67 Country Tables
- 132 Labor Market Regulation
- 148 Acknowledgments

Doing Business 2018



- Doing Business 2018 is the 15th in a series of annual reports investigating the regulations that enhance business activity and those that constrain it. Doing Business presents quantitative indicators on business regulation and the protection of property rights that can be compared across 190 economies—from Afghanistan to Zimbabwe—and over time.
- Doing Business measures aspects of regulation affecting 11 areas of the life of a business. Ten of these areas are included in this year's ranking on the ease of doing business: starting a business, dealing with construction permits, getting electricity, registering property, getting credit, protecting minority investors, paying taxes, trading across borders, enforcing contracts and resolving insolvency. Doing Business also measures features of labor market regulation, which is not included in this year's ranking.
- Data in *Doing Business 2018* are current as of June 1, 2017. The indicators are used to analyze economic outcomes and identify what reforms of business regulation have worked, where and why.
- This publication is the printed version of *Doing Business 2018*. The full report (which includes the Data Notes, Distance to Frontier and Ease of Doing Business chapter and the Reform Summaries) can be downloaded from the *Doing Business* website at http:// www.doingbusiness.org.

Doing Business 2018



Foreword

In its 14 years of publication, *Doing Business* has come a long way. At a recent international forum, I heard the leaders of India and the Russian Federation talking about how important it is for their countries to improve their *Doing Business* rankings and create more jobs for young workers.

When the first edition was published in September 2003, little data was available on regulation affecting business activity. Doing Business created a new approach to policy reform—one informed by hard data and focused on domestic companies. The objectives of Doing Business are as clear as they are ambitious: to inform the design of reforms and motivate these reforms through country benchmarking. Behind each set of indicators lies rigorous academic analysis, done in cooperation with leading scholars. For example, the indicators on efficient insolvency systems were created with the help of Professor Oliver Hart from Harvard University, the 2016 Nobel Prize winner in economics.¹ In the years since the start of the project, over 3,000 peer-reviewed academic papers and another 7,000 working papers have been written using the Doing Business data. Their findings improve our knowledge of how economic policy works.

Since its inception—when Doing Business covered 145 economies—the scope of the report has expanded to 190 economies worldwide. The regulatory areas measured by the report have also been expanded to include more aspects that are relevant to the daily operations of domestic small and medium-size firms. For eight of the 11 Doing Business indicator sets, the report's traditional focus on efficiency—defined as the time, cost and number of interactions necessary to incorporate a new business or connect a warehouse to the electrical grid—has been complemented with a new focus on regulatory quality. Doing Business data shows that efficiency and quality go hand in hand, reinforcing each other.

Despite these additions and improvements, one aspect of *Doing Business* has remained unchanged: its focus on promoting regulatory reform that strengthens the ability of the private sector to create jobs, lift people out of poverty and create more opportunities for the economy to prosper. The notion that the private sector has substantial economic, social and development impact is now universally recognized. Responsible for an estimated 90% of employment in developing economies, the private sector

is ideally placed to alleviate poverty by providing the opportunities to secure a good and sustainable standard of living.

Policy reforms catalyze private investment. Promoting a well-functioning private sector is a major undertaking for any government. It requires long-term policies of removing administrative barriers and strengthening laws that promote entrepreneurship.

Hard data helps do that. It gives a voice to the people to demand improved public services. It also increases government accountability. Over the past decade, more than 60 economies have established regulatory reform committees that use the *Doing Business* indicators. As a result, governments have reported more than 3,180 regulatory reforms, including about 920 reforms that have been inspired by *Doing Business*. This is true impact.

Kristalina Georgieva

Chief Executive Officer The World Bank Washington, DC

Overview

This year marks the 15th *Doing Business* report. Since the inception of the project in 2003, the global business regulatory environment has changed dramatically. Governments around the world have embraced and nurtured advances in information technology to reduce bureaucratic hurdles and increase transparency. Today, in 65 of the 190 economies covered by *Doing Business*, entrepreneurs can complete at least one business incorporation procedure online, compared with only nine of the 145 economies measured in *Doing Business 2004*. Furthermore, in 31 economies it is now possible to initiate a commercial dispute online. This kind of progress can also be observed in the other areas measured by *Doing Business*.

Doing Business measures aspects of business regulation and their implications for firm establishment and operations. It does not include all the issues that are relevant for businesses' decisions, but it does cover important areas that are under the control of policy makers. Governments worldwide recognize the economic and political benefits of improved business regulation. In fact, 119 of the 190 economies measured by Doing Business 2018 enacted at least one business regulation reform in 2016/17. Of these, 79.8% implemented at least one reform for a second consecutive year and 64.7% for a third.

Business regulation can enable new ideas to come to life. When a software engineer realizes that she can develop a better and less-expensive product than is currently available, she may choose to start her own company to develop the idea. She will be more likely to become an entrepreneur in an economy where the rules governing start-ups are accessible, transparent

and predictable. Conversely, in an economy where business regulation is cumbersome or ambiguous, she may be less willing to start her own company. In this case, the economy forfeits a new entrepreneur—as well as the associated capital investment and job creation. In turn, consumers have fewer, lower quality and more expensive product choices. Such a scenario highlights the way in which cumbersome regulation can distort resource allocation by stifling entrepreneurial endeavors in favor of maintaining a less optimal status quo.

Consider the case of the potential software entrepreneur. If she were a national of Canada, it would take just two procedures, one and a half days and less than 1% of income per capita to start her business in Toronto. First, she would need to file for federal incorporation and provincial registration online via Industry Canada's Electronic Filing Centre; this costs 200 Canadian dollars (\$159) and is completed within a day. Second, she would need to

Doing Business 2018



- Doing Business uses 11 indicator sets to measure aspects of business regulation that matter for entrepreneurship.
- Although good regulatory practices can be found around the world, they are most common in OECD highincome economies and the economies of Europe and Central Asia.
- Sub-Saharan Africa has the widest variation in performance among the areas measured by *Doing Business*, with Mauritius standing at 25 in the ranking and Somalia at 190.
- South Asia is the only region not represented in the top 50 ranking for ease of doing business. However, India stands out this year as one of the 10 economies that improved the most in the areas measured by *Doing Business*.
- The regions with the highest share of reforming economies in *Doing Business* 2018 are Europe and Central Asia, South Asia and Sub-Saharan Africa.
- Crises are opportunities for reform; economies are more likely to implement regulatory reforms in the areas measured by *Doing Business* when there is fiscal distress. Evidence shows that an economic crisis creates a stronger motivation for reform than a change of government.
- Better performance in *Doing Business* is associated with lower levels of unemployment and poverty.

register online for value added tax; this costs nothing and is completed within half a day. She can perform these steps online from the comfort of her home. As her business expands and becomes profitable, she would be expected to pay 20.9% of her commercial profits in taxes and contributions annually. However, if the same entrepreneur were a national of the Philippines, living in Quezon City, the business incorporation process would require 16 procedures, take 28 days and cost around 16% of income per capita. She would need to make 20 different tax and contribution payments and visit multiple agencies in person. Furthermore, her business would be expected to pay 42.9% of its commercial profits in taxes and contributions annually. Cumbersome business regulatory structures such as these constrain the ability of entrepreneurs to transform their ideas into viable businesses.

Doing Business measures the processes for starting a business, obtaining a building permit, getting an electricity connection, transferring property, paying taxes, taking a commercial dispute to court, and resolving an insolvency case, as well as credit and equity market regulations and logistics of importing and exporting goods (figure 1.1). There are many other factors that influence firm decisions—such as the availability of skilled labor or market size—that are not captured in *Doing Business*. But *Doing Business* focuses on key areas of interaction between the government and entrepreneurs, where policy makers and regulators can directly influence procedures to facilitate these interactions. For more information on what is measured and what is not, see the chapter About *Doing Business*.

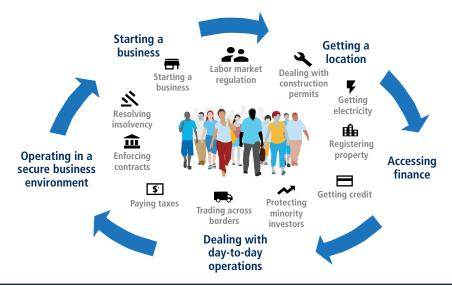
WHAT ARE THE BENEFITS OF IMPROVED BUSINESS REGULATION?

The 11 Doing Business indicator sets capture the effectiveness and quality of business regulation. Research findings substantiate the economic relevance of the aspects of business regulation measured by Doing Business. Recent research, for example, examines the impact of improving business regulation. One study finds that high start-up costs can result in lower overall productivity.

Specifically, incumbent firms are more likely to continue operating despite poor productivity because there is little competition from new, more productive firms. In the absence of effective regulation, firms are also less inclined to leave the informal sector.¹

In addition, Doing Business measures the coverage, scope and quality of credit information available from credit registries and bureaus. When functioning well, these institutions form an essential element of an economy's financial infrastructure by strengthening access to financial services, particularly credit. By collecting and sharing credit information, such agencies reduce information asymmetries, increase access to credit for small firms, lower interest rates, improve borrower discipline and strengthen bank supervision and credit risk monitoring. Indeed, a study of a credit bureau serving the equipment finance industry in the United States found that better exchange of information between lenders results in improved repayment behavior by firms, including lower incidences of delinguencies and defaults. This impact was stronger for firms that typically lack

FIGURE 1.1 What is measured in *Doing Business*?



Source: Doing Business database.

Note: Labor market regulation is not included in the ease of doing business ranking.

informational transparency, such as small and young firms.²

Doing Business places emphasis on the quality of legal infrastructure and the strength of legal institutions. The protecting minority investors indicator set, for example, measures the protection of minority shareholders. For businesses to secure equity finance, legal mechanisms are needed to prevent the use of corporate assets by company insiders for personal gain—especially during financial crises or times of market distress. Research has shown that during the 2008 global financial crisis, for example, companies in economies with better investor protections and stronger corporate governance experienced a smaller decrease in their market value. Conversely, firms in economies with weak legal structures saw a more significant decline in value.3

The Doing Business indicators on resolving insolvency provide evidence of a strong relationship between regulatory quality and efficient outcomes. The indicator set measures the quality of regulation as the recovery rate for secured creditors and the extent to which domestic law has incorporated certain internationally-accepted principles on liquidation and reorganization proceedings. Efficient outcomes occur when viable businesses are given a chance to survive, while loss-prone, inefficient firms exit the market, putting resources to better use elsewhere in the economy. In the absence of strong legal bankruptcy legislation, however, the balance between firm survival and efficient exit is distorted. This distortion was highlighted by research using data from Hungary, where the majority of firms in bankruptcy were preserved and allowed to continue operating as going concerns—despite generating substantial operating losses and resulting in low recovery rates for creditors. The main cause of this distortion was the inadequate allocation of control rights between secured and unsecured creditors, which decreased the recovery value by not allowing creditors to take important decisions related to the company assets during insolvency procedures. Another cause was the establishment of a compensation scheme for agents managing bankruptcy proceedings based on assets sold and operating revenues of a firm, which created a significant increase in the cost of bankruptcy procedures and reduced creditors' recovery rate.⁴

In the area of cross-border trade, Doing Business measures the effectiveness of trade logistics. Several studies have underscored the importance of port automation and efficiency for both trade facilitation and regional economic development. These studies have found that ports that are more automated require less maintenance, are more cost-effective and ensure better worker safety. Furthermore, a study of the determinants of shipping costs from Latin America to the United States found that—for most exporting economies-high transportation costs pose even greater barriers to trade than import tariffs, and that port inefficiencies significantly add to these costs. One of the most striking findings is that by improving port efficiency from the 25th to the 75th percentile, shipping costs are lowered by 12%, substantially increasing the volume of bilateral trade.5 One of the principal causes of port inefficiency is excessive regulation—precisely what Doing Business advocates to curb.

WHERE IS BUSINESS REGULATION BETTER?

The overall measure of the ease of doing business gives an indication of where it is easier for domestic small and mediumsize firms to do business. Although the economies with the most business-friendly regulation in this year's ease of doing business ranking are relatively diverse, the economies within the top 20 share some common features. Fourteen of the top 20 are OECD high-income economies; three are from Europe and

Central Asia and three from East Asia and the Pacific. Eighteen of the top 20 are classified as high-income economies. The top 5 performers are New Zealand, Singapore, Denmark, the Republic of Korea and Hong Kong SAR, China. The former Yugoslav Republic of Macedonia is the only upper-middle-income economy on the list, while Georgia is the only lower-middle-income one (table 1.1). To date, no low-income economy has reached the top 20 group. However, being wealthy does not guarantee a front-runner position in the ease of doing business ranking; many high-income economies still have room for progress. Having few bureaucratic hurdles, robust legal institutions and laws and regulations that are based on international good practices is what matters most for a good performance in the ease of doing business ranking.

Among the top 20 economies, Georgia, with a ranking of 9, has implemented the highest number of business regulation reforms since the launch of Doing Business in 2003—a total of 47. With 41, FYR Macedonia has carried out the second highest number of reforms among the top 20. During the same period, Latvia and Lithuania have also actively reformed their business regulatory environments, with 28 and 31 reforms respectively. Among other reforms, Lithuania has made six reforms to its business incorporation processes, five reforms to bankruptcy proceedings and four reforms to its taxation system. Many other topranked economies have followed this pattern of continuous reform, demonstrating that comprehensive reform efforts can lead to considerable improvements in an economy's regulatory and business environment. Another feature that the top 20 economies have in common—albeit not measured by Doing Business—is that on average they have higher labor force participation rates and lower levels of income inequality. Indeed, the average Gini coefficient⁶ of the top 20 economies is 0.3 (with 0 representing perfect equality and 1 representing perfect inequality), compared to 0.4 for the lowest 20.7

1 2 3 4 5 6 7 8 8 9 10 11 12 13 14 15 16 17 18 19 20 21	Economy New Zealand Singapore Denmark Korea, Rep. Hong Kong SAR, China United States United Kingdom Norway Georgia Sweden Macedonia, FYR Estonia Finland Australia Taiwan, China Lithuania Ireland Canada Latvia Germany	DTF score 86.55 84.57 84.06 83.92 83.44 82.52 82.16 82.04 81.27 81.18 80.80 80.37 80.14 80.07 79.87	DTF change -0.18 +0.04 -0.01 0.00 +0.29 -0.01 -0.12 -0.25 +2.12 +0.03 -0.21 +0.05 -0.11 0.00 +0.41	DB 2018 Rank 65 66 67 68 69 70 71 72 73 74 75 76 77	Economy Albania Bahrain Greece Vietnam Morocco Jamaica Oman Indonesia El Salvador Uzbekistan Bhutan Ukraine	DTF score 68.70 68.13 68.02 67.93 67.91 67.27 67.20 66.42 66.33 66.27	DTF change + 0.96 +0.01 +0.01 +2.85 -0.03 +0.57 +0.08 +2.25 +3.54 +4.46	DB 2018 Rank 129 130 131 132 133 134 135	Economy St. Vincent and the Grenadines Palau Nicaragua Barbados Lebanon St. Kitts and Nevis Cambodia Maldives	55.72 55.58 55.39 55.20 54.67 54.52 54.47 54.42 54.04	DTF change +0.01 +0.46 +0.09 -0.09 -0.10 +0.18 +0.23 +0.64
2 3 4 5 6 7 8 9 10 11 12 13 14 15 16 17 18 19 20 21	Singapore Denmark Korea, Rep. Hong Kong SAR, China United States United Kingdom Norway Georgia Sweden Macedonia, FYR Estonia Finland Australia Taiwan, China Lithuania Ireland Canada Latvia	84.57 84.06 83.92 83.44 82.54 82.22 82.16 82.04 81.27 81.18 80.80 80.37 80.14 80.07 79.87	+0.04 -0.01 0.00 +0.29 -0.01 -0.12 -0.25 +2.12 +0.03 -0.21 +0.05 -0.11 0.00	66 67 68 69 70 71 72 73 74 75	Bahrain Greece Vietnam Morocco Jamaica Oman Indonesia El Salvador Uzbekistan Bhutan Ukraine	68.13 68.02 67.93 67.91 67.27 67.20 66.47 66.42 66.33	+0.01 +0.01 +2.85 -0.03 +0.57 +0.08 +2.25 +3.54 +4.46	130 131 132 133 134	Palau Nicaragua Barbados Lebanon St. Kitts and Nevis Cambodia	55.58 55.39 55.20 54.67 54.52 54.47 54.42	+0.46 +0.09 -0.09 -0.10 +0.18 +0.23 +0.64
3 4 5 6 7 8 9 10 11 12 13 14 15 16 17 18 19 20 21	Denmark Korea, Rep. Hong Kong SAR, China United States United Kingdom Norway Georgia Sweden Macedonia, FYR Estonia Finland Australia Taiwan, China Lithuania Ireland Canada Latvia	84.06 83.92 83.44 82.54 82.22 82.16 82.04 81.27 81.18 80.80 80.37 80.14 80.07 79.87	-0.01 0.00 +0.29 -0.01 -0.12 -0.25 +2.12 +0.03 -0.21 +0.05 -0.11 0.00	67 68 69 70 71 72 73 74 75	Greece Vietnam Morocco Jamaica Oman Indonesia El Salvador Uzbekistan Bhutan Ukraine	68.02 67.93 67.91 67.27 67.20 66.47 66.42 66.33	+0.01 +2.85 -0.03 +0.57 +0.08 +2.25 +3.54 +4.46	131 132 133 134	Nicaragua Barbados Lebanon St. Kitts and Nevis Cambodia	55.39 55.20 54.67 54.52 54.47 54.42	+0.09 -0.09 -0.10 +0.18 +0.23 +0.64
4 5 6 7 8 9 10 11 11 12 13 14 15 16 17 18 19 20 21	Korea, Rep. Hong Kong SAR, China United States United Kingdom Norway Georgia Sweden Macedonia, FYR Estonia Finland Australia Taiwan, China Lithuania Ireland Canada Latvia	83.92 83.44 82.54 82.22 82.16 82.04 81.27 81.18 80.80 80.37 80.14 80.07 79.87	0.00 +0.29 -0.01 -0.12 -0.25 +2.12 +0.03 -0.21 +0.05 -0.11	68 69 70 71 72 73 74 75 76	Vietnam Morocco Jamaica Oman Indonesia El Salvador Uzbekistan Bhutan Ukraine	67.93 67.91 67.27 67.20 66.47 66.42 66.33	+2.85 -0.03 +0.57 +0.08 +2.25 +3.54 +4.46	132 133 134	Barbados Lebanon St. Kitts and Nevis Cambodia	55.20 54.67 54.52 54.47 54.42	-0.09 -0.10 +0.18 +0.23 +0.64
5 6 7 8 9 10 11 12 13 14 15 16 17 18 19 20 21	Hong Kong SAR, China United States United Kingdom Norway Georgia Sweden Macedonia, FYR Estonia Finland Australia Taiwan, China Lithuania Ireland Canada Latvia	83.44 82.54 82.22 82.16 82.04 81.27 81.18 80.80 80.37 80.14 80.07 79.87	+0.29 -0.01 -0.12 -0.25 +2.12 +0.03 -0.21 +0.05 -0.11 0.00	69 70 71 72 73 74 75 76	Morocco Jamaica Oman Indonesia El Salvador Uzbekistan Bhutan Ukraine	67.91 67.27 67.20 66.47 66.42 66.33	-0.03 +0.57 +0.08 +2.25 +3.54 +4.46	133 134	Lebanon St. Kitts and Nevis Cambodia	54.67 54.52 54.47 54.42	-0.10 +0.18 +0.23 +0.64
6 7 8 9 10 11 11 12 13 14 15 16 17 18 19 20 21	United States United Kingdom Norway Georgia Sweden Macedonia, FYR Estonia Finland Australia Taiwan, China Lithuania Ireland Canada Latvia	82.54 82.22 82.16 82.04 81.27 81.18 80.80 80.37 80.14 80.07 79.87	-0.01 -0.12 -0.25 +2.12 +0.03 -0.21 +0.05 -0.11 0.00	70 71 72 73 74 75 76	Jamaica Oman Indonesia El Salvador Uzbekistan Bhutan Ukraine	67.27 67.20 66.47 66.42 66.33	+0.57 +0.08 +2.25 +3.54 +4.46	134	St. Kitts and Nevis Cambodia	54.52 54.47 54.42	+0.18 +0.23 +0.64
8 9 10 11 12 13 14 15 16 17 18 19 20 21	Norway Georgia Sweden Macedonia, FYR Estonia Finland Australia Taiwan, China Lithuania Ireland Canada Latvia	82.22 82.16 82.04 81.27 81.18 80.80 80.37 80.14 80.07 79.87	-0.12 -0.25 +2.12 +0.03 -0.21 +0.05 -0.11 0.00	71 72 73 74 75 76	Oman Indonesia El Salvador Uzbekistan Bhutan Ukraine	67.20 66.47 66.42 66.33	+0.08 +2.25 +3.54 +4.46		Cambodia	54.47 54.42	+0.23 +0.64
9 10 11 12 13 14 15 16 17 18 19 20	Georgia Sweden Macedonia, FYR Estonia Finland Australia Taiwan, China Lithuania Ireland Canada Latvia	82.04 81.27 81.18 80.80 80.37 80.14 80.07 79.87	+2.12 +0.03 -0.21 +0.05 -0.11 0.00	73 74 75 76	El Salvador Uzbekistan Bhutan Ukraine	66.42 66.33	+3.54 +4.46		Maldives		
10 :: 11 :: 12 :: 13 :: 14 :: 15 :: 16 :: 17 :: 18 :: 19 :: 12 :: 19 :: 20 :: 21 :: 17 :: 18 :: 19 :: 20 :: 21 :: 18 :: 19 :: 20 :: 21 :: 18 :: 19 :: 20 :: 21 :: 18 :: 19 :: 20 :: 21 :: 18 :: 19 :: 20 :: 21 :: 18 :: 19 :: 20 :: 21 :: 18 :: 19 :: 20 :: 21 :: 18 :: 19 :: 20 :: 21 :: 20 :: 21 :: 20 :: 21 :: 20 :: 21 :: 20 :: 21 :: 20 :: 21 :: 20 :: 21 :: 20 :: 21 :: 20 :: 21 :: 20 :: 21 :: 20 :: 21 :: 20 :: 21 :: 20 :: 21 :: 20 :: 21 :: 20 :: 21 :: 20 :: 21 :: 20 :: 20 :: 21 :: 20 ::	Sweden Macedonia, FYR Estonia Finland Australia Taiwan, China Lithuania Ireland Canada Latvia	81.27 81.18 80.80 80.37 80.14 80.07 79.87	+0.03 -0.21 +0.05 -0.11 0.00	74 75 76	Uzbekistan Bhutan Ukraine	66.33	+4.46	136	T .	5/1 (1/1	
11	Macedonia, FYR Estonia Finland Australia Taiwan, China Lithuania Ireland Canada Latvia	81.18 80.80 80.37 80.14 80.07 79.87	-0.21 +0.05 -0.11 0.00	75 76	Bhutan Ukraine			137 138	Tanzania Mozambique	54.00	+0.11 +0.97
12 13 14 15 16 17 18 19 20 21	Estonia Finland Australia Taiwan, China Lithuania Ireland Canada Latvia	80.80 80.37 80.14 80.07 79.87	-0.11 0.00	76			+1.06	139	Côte d'Ivoire	53.71	+2.04
14 15 16 17 18 19 20 21	Australia Taiwan, China Lithuania Ireland Canada Latvia	80.14 80.07 79.87	0.00	77		65.75	+1.90	140	Senegal	53.06	+3.75
15 16 17 18 19 20 21	Taiwan, China Lithuania Ireland Canada Latvia	80.07 79.87		70	Kyrgyz Republic	65.70	+0.54	141	Lao PDR	53.01	+0.43
16 17 18 19 20 21	Lithuania Ireland Canada Latvia	79.87	10.41	78 79	China Panama	65.29 65.27	+0.40 +1.25	142 143	Grenada Mali	52.94 52.92	-0.11 +0.30
17 18 19 20 21	Ireland Canada Latvia		+1.05	80	Kenya	65.15	+2.59	144	Niger	52.34	+2.26
19 20 21	Latvia		-0.19	81	Botswana	64.94	+0.07	145	Nigeria	52.03	+3.85
20 21		79.29	-0.09	82	South Africa	64.89	-0.08	146	Gambia, The	51.92	-0.01
21		79.26 79.00	-0.79 -0.19	83 84	Qatar Malta	64.86 64.72	+0.61 +0.43	147 148	Pakistan Burkina Faso	51.65 51.54	+0.71 +0.20
	United Arab Emirates	78.73	+1.87	85	Zambia	64.50	+3.92	149	Marshall Islands	51.45	+0.03
	Austria	78.54	-0.15	86	Bosnia and Herzegovina	64.20	+0.42	150	Mauritania	50.88	+1.56
	Iceland	78.50	+0.01	87	Samoa	63.89	+2.06	151	Benin	50.47	+1.85
	Malaysia Mauritius	78.43 77.54	+0.96 +2.09	88 89	Tunisia Tonga	<i>63.58 63.43</i>	-0.20 +0.50	152 153	Bolivia Guinea	50.18 49.80	+0.32 +0.32
	Thailand	77.44	+5.68	90	Vanuatu	63.08	+0.02	154	Djibouti	49.58	+3.99
	Poland	77.30	+0.18	91	St. Lucia	62.88	+0.01	155	Micronesia, Fed. Sts.	48.99	+0.01
	Spain	77.02	0.00 -0.14	92 93	Saudi Arabia	62.50	+2.92 -0.03	156	Togo Kiribati	48.88	+0.64
	Portugal Czech Republic	76.84 76.27	+0.03	94	San Marino Uruguay	62.47 61.99	+0.35	157 158	Comoros	48.74 48.52	+0.47
	France	76.13	-0.06	95	Seychelles	61.41	+1.01	159	Zimbabwe	48.47	+0.80
	Netherlands	76.03	+0.51	96	Kuwait	61.23	+1.52	160	Sierra Leone	48.18	-0.06
	Switzerland	75.92	+0.19 +0.07	97	Guatemala	61.18	-0.43	161	Ethiopia	<i>47.77 47.67</i>	+2.08
	Japan Russian Federation	75.68 75.50	+0.07	98 99	Dominica Dominican Republic	60.96	+0.34 +2.52	162 163	Madagascar Cameroon	47.07	+3.05 +2.18
	Kazakhstan	75.44	+1.06	100	India	60.76	+4.71	164	Burundi	46.92	+0.06
	Slovenia	75.42	+0.99	101	Fiji	60.74	+0.04	165	Suriname	46.87	+0.11
	Belarus	75.06	+0.55 -0.25	102	Trinidad and Tobago	60.68	-0.19	166	Algeria	46.71	-0.01
	Slovak Republic Kosovo	74.90 73.49	+4.98	103 104	Jordan Lesotho	60.58 60.42	+2.38 +0.54	167 168	Gabon Irag	46.19 44.87	+1.33
	Rwanda	73.40	+3.21	105	Nepal	59.95	+2.35	169	São Tomé and Príncipe	44.84	+0.39
	Montenegro	73.18	+1.64	106	Namibia	59.94	+0.54	170	Sudan	44.46	+0.17
	Serbia Moldova	73.13	+0.26 +0.20	107 108	Antigua and Barbuda	59.63	+0.98 +0.06	171	Myanmar Liberia	44.21	+0.30
	Romania	73.00 72.87	+0.20	109	Paraguay Papua New Guinea	59.18 59.04	+0.08	172 173	Equatorial Guinea	<i>43.55 41.66</i>	+3.10
	Italy	72.70	+1.15	110	Malawi	58.94	+6.33	174	Syrian Arab Republic	41.55	+0.08
	Armenia	72.51	+0.59	111	Sri Lanka	58.86	+0.13	175	Angola	41.49	+1.38
	Hungary	72.39	+0.26	112	Swaziland	58.82	+0.25	176	Guinea-Bissau	41.45	+0.23 +0.15
	Mexico Bulgaria	72.27 71.91	+0.18 +0.10	113 114	Philippines West Bank and Gaza	58.74 58.68	+0.42 +3.80	177 178	Bangladesh Timor-Leste	40.99 40.62	-0.07
	Croatia	71.70	+0.05	115	Honduras	58.46	-0.07	179	Congo, Rep.	39.57	-0.52
	Belgium	71.69	-0.23	116	Solomon Islands	58.13	-0.01	180	Chad	38.30	-0.28
	Cyprus	71.63 71.42	-0.49 +0.05	117 118	Argentina Ecuador	58.11 57.83	+0.07	181 182	Haiti Congo, Dem. Rep.	<i>38.24 37.65</i>	+0.01
	Israel Chile	71.42	+0.05	119	Bahamas, The	57.83	-0.01 +0.82	183	Afghanistan	36.19	+0.22
	Brunei Darussalam	70.60	+5.83	120	Ghana	57.24	+0.34	184	Central African Republic	34.86	+0.78
57	Azerbaijan	70.19	+3.12	121	Belize	57.11	+0.03	185	Libya	33.21	+0.03
	Peru	69.45	+0.01	122	Uganda	56.94	+0.42	186	Yemen, Rep.	33.00	+0.06
	Colombia Turkey	69.41 69.14	-0.11 +1.16	123 124	Tajikistan Iran, Islamic Rep.	56.86 56.48	+0.93 +0.26	187 188	South Sudan Venezuela, RB	<i>32.86</i> <i>30.87</i>	-0.33 -0.79
	Costa Rica	69.13	+1.23	125	Brazil	56.45	+0.38	189	Eritrea	22.87	+0.42
62	Mongolia	69.03	+1.27	126	Guyana	56.28	+0.39	190	Somalia	19.98	-0.31
	Luxembourg Puerto Rico (U.S.)	69.01 68.85	+0.35 +0.05	127 128	Cabo Verde Egypt, Arab Rep.	56.24 56.22	+0.42 +0.10				

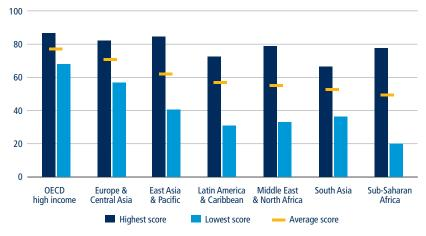
Source: Doing Business database.

Note: The DB 2018 rankings are benchmarked to June 2017 and based on the average of each economy's distance to frontier (DTF) scores for the 10 topics included in the aggregate ranking. For the economies for which the data cover two cities, scores are a population-weighted average for the two cities. A positive change indicates an improvement in the score between 2016 and 2017 (and therefore an improvement in the overall business environment as measured by Doing Business), while a negative change indicates a deterioration and 0.00 indicates no change in the score.

What can the Doing Business 2018 data tell us about global patterns? Good regulatory practices are present in almost all of the world's regions. Aside from 28 OECD high-income economies, the 50 highestranked economies include 13 from Europe and Central Asia, five from East Asia and the Pacific, two from Sub-Saharan Africa and one each from the regions of Latin America and the Caribbean and the Middle East and North Africa. Each region also has a relatively wide spectrum of strong and weak performers. Economies are ranked based on the distance to frontier score. This measure shows the distance of each economy to the "frontier," which represents the best performance observed on each of the indicators across all economies in the Doing Business sample (box 1.1). In OECD high-income economies, for example, New Zealand, Denmark and Korea have the highest overall distance to frontier scores at 86.55, 84.06 and 83.92, respectively. Conversely, Greece, Luxembourg and Chile have the lowest scores in this group, at 68.02, 69.01 and 71.22. However, the OECD high-income group has the smallest gap between the highest and the lowest scores, of only 18.53 percentage points (figure 1.2). Sub-Saharan Africa has the widest gap (57.56 percentage points), with a regional average score of only 50.43—the lowest

FIGURE 1.2 Where it is easier to do business and where it is more difficult

Distance to frontier score (0–100)



Source: Doing Business database.

across all regions. Among the economies of Sub-Saharan Africa, Mauritius has the highest distance to frontier score (77.54), while Somalia the lowest (19.98).

Regional rankings across different *Doing Business* indicator sets also show large variations. South Asia, for example—the only region not represented in the top 50 list—scores comparatively well for starting a business, with an average distance to frontier score of 83.27. In contrast, South Asia's regional average score for resolving

insolvency is only 33.04. Indeed, Doing Business data show considerable variation in performance between economies within the same region and within the same regulatory area. Within South Asia, India has the highest score (80) for protecting minority investors compared to Afghanistan's score of 10. Similarly, there is a substantial difference in scores between economies in the Middle East and North Africa region. Malta, for example, has a distance to frontier score for trading across borders of 91.01, while Algeria only scores 24.15. Interestingly, all regions have at least one economy in the top 20 ranking on the protecting minority investors indicators and all regions—except the OECD high-income group—have at least one economy in the bottom 20 ranking on the protecting minority investors indicators. These patterns indicate that there is further room for improvement across all regions and at all income levels.

BOX 1.1 What is the distance to frontier score?

Doing Business measures many different dimensions of business regulation. To combine measures with different units such as the number of days to obtain a construction permit and the number of procedures to start a business into a single score, Doing Business computes the distance to frontier score. The distance to frontier score captures the gap between an economy's current performance and the best practice across the entire sample of 41 indicators across 10 *Doing Business* indicator sets. For example, according to the Doing Business database across all economies and over time, the least time to start a business is 0.5 days while in the worst 5% of cases it takes more than 100 days to incorporate a company. Half a day is, therefore, considered the frontier of best performance, while 100 days is the worst. Higher distance to frontier scores show absolute better ease of doing business (as the frontier is set at 100 percentage points), while lower scores show absolute poorer ease of doing business (the worst performance is set at 0 percentage points). The percentage point distance to frontier scores of an economy on different indicators are averaged to obtain an overall distance to frontier score. For more details, see the chapter on the distance to frontier and ease of doing business ranking available at www.doingbusiness.org.

WHICH ECONOMIES IMPROVED THE MOST IN DOING BUSINESS 2018?

Doing Business 2018 captures 264 business regulation reforms across the 10 measured indicator sets. As in previous years, Sub-Saharan Africa is the region

with the highest number of reforms (83 in total), followed by East Asia and the Pacific (45) and Europe and Central Asia (44). The regions with the highest share of reforming economies are Europe and Central Asia (79%), South Asia (75%) and Sub-Saharan Africa (75%), while the OECD high-income group has the lowest share (46%). The indicator sets for starting a business and getting credit record the highest number of reforms (38 each) in 2016/17. They are closely followed by the trading across borders indicator set with 33 reforms. The least-reformed areas as captured by Doing Business continue to be the indicators with a legal focus—for example, resolving insolvency (13 reforms) and enforcing contracts (20). Legal reforms are typically slow to advance, mainly because they require long-term political commitments, substantial resources and close collaboration between multiple regulatory agencies and rulemaking institutions.

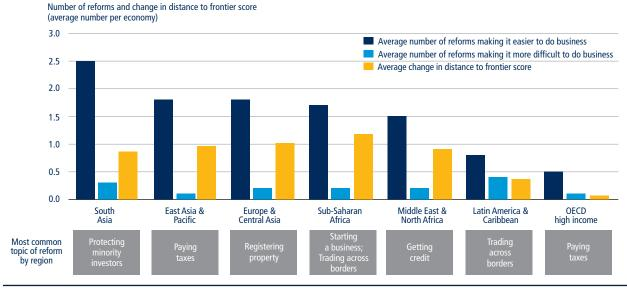
It is important to look at both the number of reforms and their impact on the distance to frontier score because they provide different information. The number of reforms indicates *how many* areas an economy chose to target for improvement, while the change in the distance to frontier score indicates the size of the impact those changes had on the Doing Business data. Across all economies, the average distance to frontier score increase is 0.76 percentage points, with the highest regional increase in Sub-Saharan Africa (1.18), although this region does not have the highest percentage of economies implementing at least one business regulatory reform. Nevertheless, there is a strong correlation between the number of reforms and the actual improvement in the distance to frontier score.8 Doing Business data show that it has become easier for small and medium-size enterprises to do business in 62.6% of economies worldwide (or 119 of the 190 economies measured by Doing Business).

While economies in the Sub-Saharan Africa region show the highest average increase in the distance to frontier score, economies in the OECD high-income group have the lowest average increase (0.11 percentage points). This is not surprising as most OECD high-income economies are already near to global good practices. The *Doing Business*

indicator sets capturing the most business regulation reforms across regions in 2016/17 are paying taxes and trading across borders. Indeed, the reform agendas of OECD high-income and East Asia and the Pacific economies appear to be dominated by regulatory changes captured by the paying taxes indicator set (figure 1.3). Lower-middle-income economies have the highest average reform count at 1.9 reforms each; low-income economies are second highest at 1.3 reforms. Unsurprisingly, high-income economies recorded the lowest average reform count (1).

Of the 10 economies showing the most improvement in performance on the *Doing Business* indicators, three are from Sub-Saharan Africa, two from East Asia and the Pacific, two from Europe and Central Asia, one from Latin America and the Caribbean, one from the Middle East and North Africa and one from South Asia. Brunei Darussalam, the only high-income economy on the list of top 10 improvers, showed the largest advance toward the global good practice frontier after implementing eight reforms in 2016/17; it joins this list for the second year in a

FIGURE 1.3 The average number of reforms per economy is highest in South Asia but the average impact is biggest in Sub-Saharan Africa



Source: Doing Business database.

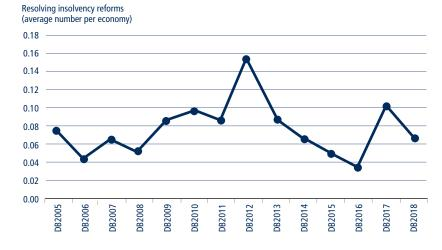
Note: The average change in the distance to frontier score shows the change between Doing Business 2018 and Doing Business 2017.

row. El Salvador, India, Malawi, Nigeria and Thailand also made impressive strides and joined the 10 top improvers for the first time. Among top improvers, Brunei Darussalam, India and Thailand implemented the highest number of business regulation reforms in 2016/17, with eight reforms each. The remaining four economies in the list of top improvers are: Kosovo, Uzbekistan, Zambia and Djibouti. For details on the reforms these countries undertook, see the chapter on reforming the business environment in 2016/17.

The database of Doing Business reforms indicates differences in reform momentum, both within topics and across regions. Why are reforms more common in some vears than others? When do economies tend to reform in the areas covered in Doing Business? Two main theories explain the timing of regulatory reform. The first suggests that economies reform when they must-that is, when there is no choice but to implement a regulatory change. In this case, an increase in reforms would be more likely during crises.9 A second theory argues that economies reform when they can-that is, when governments are recently elected and are in the "honeymoon period."10

Doing Business data can be used to explore which theory is more likely to hold true in practice. Recent research shows that governments are more likely to reform business regulation when their economy is experiencing a fiscal crisis.¹¹ This is particularly true for regulation concerning resolving insolvency, which showed a spike in reform activity in 2010/11,12 a couple of years after the 2008/09 financial crisis. The reason is that these kinds of reforms take time to be implemented and captured by Doing Business (figure 1.4). However, the effect of fiscal crises on reform intensity is less robust when public debt is lower. When a fiscal crisis can be solved—albeit temporarily-by increasing borrowing, the need for reform becomes less urgent. In contrast, the "honeymoon" theory of reforms has less evidence to support

FIGURE 1.4 Reform intensity tends to rise in response to crises



Source: Djankov, Georgieva and Ramalho 2017a.

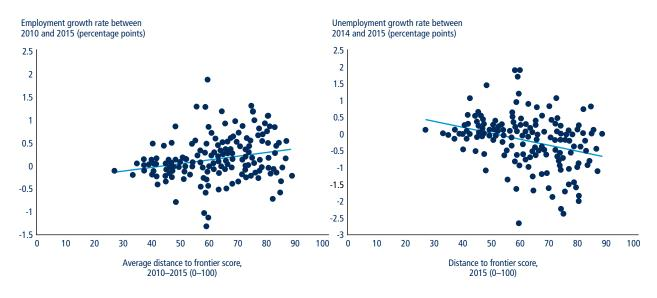
it. In general, political change is not associated with more reform unless the political change takes place after the fiscal crisis. Indeed, economies tend to reform when they must, rather than when they can.

WHAT IMPACT DOES BUSINESS REGULATION HAVE ON EMPLOYMENT AND POVERTY?

Many factors explain poverty. These can include vulnerability to natural disasters, remoteness, quality of governance, property rights, availability of infrastructure and services, proximity to markets, social relationships, the gender of the head of household, employment status, hours worked, property owned and educational attainment.13 Several of these factors have a direct link to the areas measured in Doing Business since the Doing Business indicators measure factors such as the quality of governance and property rights. Furthermore, Doing Business can have an indirect link to these factors as improvements to business regulation can drive additional job creation. And ultimately, as a reliable source of income, employment can lift people out of poverty.

Reforming in the areas measured by Doing Business can be particularly beneficial to employment creation when those reforms take place in the areas of starting a business and labor market regulation.14 Such an assertion, however, is made with some caveats from other research exploring causal relationships between business entry regulation and job creation.¹⁵ Nonetheless, one of the mechanisms through which business regulation can impact employment directly is the simplification of business start-up regulations. Across economies there is a significant positive association between employment growth and the distance to frontier score (figure 1.5). While this result shows an association, and cannot be interpreted in a causal fashion, it is reassuring to see that economies with better business regulation, as measured by Doing Business, also tend to be the economies that are creating more job opportunities.16 When it comes to unemployment, the expected opposite result is evident. Economies with less streamlined business regulation are those with higher levels of unemployment on average. In fact, a one-point improvement in the distance to frontier score is associated with a 0.02 percentage point decline in unemployment growth rate.17

FIGURE 1.5 Better business regulation is associated with employment growth and poorer regulation with higher unemployment



Sources: Doing Business database; International Labor Organization data (http://www.ilo.org/ilostat).

Note: The relationships are significant at the 1% level after controlling for income per capita. The left-hand side relationship also holds when using employment growth rate and distance to frontier average score between 2010 and 2015.

Doing Business 2017 reported that there is a negative association between the Gini index, which measures income inequality within an economy, and the distance to frontier score. Economies with poor quality business regulation have higher levels of income inequality on average. This relationship can be partially explained by the strong association between measures of poverty and the distance to frontier score. When business regulation is overly cumbersome, entrepreneurs and workers are pushed out of the formal sector and must resort to operating in the informal sector. 18, 19 The informal sector is characterized by a lack of regulation, minimal social protection and increased levels of poverty.20 Individuals living in poverty are likely to gain the most from smarter and more streamlined business regulation. When bureaucratic hurdles are high, only the most privileged members of society can get things done, either through hiring third parties or paying bribes. In economies with complex company incorporation processes, for example, entrepreneurs tend to hire lawyers to

assist with the process of registering their businesses.

The data support this interpretation as there is a strong association between inequality, poverty and business regulation. In fact, economies with better business regulation have lower levels of poverty on average. Indeed, a 10 percentage point improvement in the distance to frontier is associated with a 2 percentage point reduction in the poverty rate, measured as the percentage of people earning less than \$1.90 a day.²¹ Fragility is also a factor linked to poverty. However, even fragile economies can improve in areas that ultimately reduce poverty levels. Despite their fragile status, several economies implemented reforms as captured by Doing Business 2018 (box 1.2).

WHAT IS NEW IN THIS YEAR'S REPORT?

This year's report presents four case studies, two of which focus on transparency. The case study on starting a business analyzes new data about the information available at business registries. It finds that economies with more transparent and accessible information have lower levels of corruption on average. The case study on registering property analyzes the transparency of information as captured by the quality of land administration index and shows that transparent land administration systems are associated with a lower incidence of bribery.

The case study on dealing with construction permits analyzes private sector participation in construction regulation. It demonstrates that economies which employ some form of private sector involvement in construction regulation tend to have more efficient processes and better quality controls. However, they also exhibit higher costs and a propensity for conflicts of interest. Finally, the case study on resolving insolvency discusses three successful insolvency reforms—in France, Slovenia and Thailand—and the lessons learned that are transferable to other economies.

BOX 1.2 Crises as opportunities?

Fragile states, often characterized by weak governance, residual violence, concentrated poverty and inequality, face myriad development and humanitarian challenges. Depleted human capital, minimal rule of law and violence all contribute to significant—and often extreme—rates of poverty in fragile states.^a While fragile states are not home to the majority of the world's poor, the poor are disproportionately located in fragile states, ^b underscoring the need to address poverty in these economies. In poor and fragile states, the private sector is often constrained by a lack of infrastructure, political instability, high rates of informality and poor business skills. Private sector job creation is one of the factors that can diminish the incentives to engage in violence, thereby reducing both fragility and poverty.^c

Doing Business data show that fragile economies are reforming and approaching crises as opportunities for better business regulations. As a result, the gap with non-fragile economies in some areas of business regulation has been narrowing over time (see figure). In 2016/17, of the 34 economies classified as most vulnerable by the World Bank Group's 2017 Harmonized List of Fragile Situations, described as the most reformed area of business regulation reform and six economies implemented two reforms or more. Getting credit was the most reformed area of business regulation, accounting for eight of the 24 reforms implemented by this group. Djibouti recorded five reforms, the highest number among all fragile states. Djibouti reduced the fees associated with starting a business and construction inspections, implemented decennial liability for all professionals involved in construction projects, increased the transparency of its land administration system and established a new credit information system. As a result of these reforms, Djibouti's distance to frontier score improved by 3.79 percentage points.

Fragile states are converging with non-fragile states on the cost to register property and start a business





Source: Doing Business database.

Note: Fragile states are classified based on the World Bank Group's Harmonized List of Fragile Situations for fiscal year 2017. The sample includes 174 economies where data is available back to Doing Business 2006.

Kosovo, the second most-reformed country in the fragile states group, implemented three business regulation reforms. Iraq, Madagascar, Myanmar, and Sierra Leone made two reforms each in 2016/17. Iraq simplified the process of starting a business by combining multiple registration procedures and reducing the time to register a company. It also launched a new credit registry, improving access to credit information. Similarly, Myanmar adopted a regulation that allows the creation of credit bureaus, while Madagascar increased the coverage of its credit registry. Kosovo and Liberia undertook reforms in the area of resolving insolvency in 2016/17. Both of these economies introduced a legal framework for corporate insolvency, making liquidation and reorganization procedures available to debtors and creditors.

- a. World Bank 2011.
- b. Burt, Hughes and Milante 2014.
- c. Collier and Hoeffler 2004.
- d. The harmonized list also includes Tuvalu, the only economy from the list that is not measured by Doing Business.

NOTES

- 1. Moscoso Boedo and Mukoyama 2012.
- 2. Doblas-Madrid and Minetti 2013.
- 3. Enikolopov, Petrova and Stepanov 2014.
- 4. Franks and Loranth 2014.
- 5. Clark, Dollar and Micco 2004.
- The Gini coefficient, the most commonlyused measure of inequality, is a measure of statistical dispersion intended to represent the income or wealth distribution of an economy's residents.
- 7. The relationship is significant at the 1% level after controlling for income per capita.
- The correlation between the number of reforms and the actual improvement in the distance to frontier score is 0.57.
- Drazen and Grilli 1993; Ranciere and Tornell 2015.
- 10. Haggard and Williamson 1994.
- 11. Djankov, Georgieva and Ramalho 2017a.
- 12. The second peak is explained by substantial business regulation reforms undertaken by the 17 member states of the Organization for the Harmonization of Business Law in Africa, known by its French acronym OHADA. The organization adopted a revised Uniform Act Organizing Collective Proceedings for Wiping Off Debts in 2015, which introduced

- a simplified preventive settlement procedure for small companies and a new reconciliation procedure for companies facing financial difficulties, encouraging an agreement between a debtor and its main creditors. The OHADA Uniform Act also introduced provisions on cross-border insolvency that were implemented in all 17 OHADA member states.
- Kraay and McKenzie 2014; Banerjee and Duflo 2011; Rodrick, Subramanian and Trebbi 2004; Buvinic and Gupta 1997.
- 14. Bruhn 2011; Bruhn 2013; Branstetter and others 2014.
- Bruhn 2013; Fajnzylber, Maloney and Montes-Rojas 2011; Kaplan, Piedra and Seira 2011.
- The relationship is significant at the 1% level after controlling for income per capita.
- The relationship is significant at the 1% level after controlling for income per capita and population size; it is shown in figure 1.5.
- 18. De Soto 1989.
- 19. Dabla-Norris, Gradstein, and Inchauste 2008.
- 20. Loayza and Serven 2010.
- 21. Djankov, Georgieva and Ramalho 2017b. This association is significant when using the following indicator sets individually: starting a business, dealing with construction permits, getting credit and enforcing contracts. The relationship holds after controlling for income per capita and government expenditure.

About Doing Business

The foundation of *Doing Business* is the notion that economic activity benefits from clear and coherent rules: rules that set out and clarify property rights and facilitate the resolution of disputes. And rules that enhance the predictability of economic interactions and provide contractual partners with essential protections against arbitrariness and abuse. Such rules are much more effective in shaping the incentives of economic agents in ways that promote growth and development where they are reasonably efficient in design, are transparent and accessible to those for whom they are intended and can be implemented at a reasonable cost. The quality of the rules also has a crucial bearing on how societies distribute the benefits and finance the costs of development strategies and policies.

Good rules create an environment where new entrants with drive and good ideas can get started in business and where good firms can invest, expand and create new jobs. The role of government policy in the daily operations of domestic small and medium-size firms is a central focus of the Doing Business data. The objective is to encourage regulation that is designed to be efficient, accessible to all and simple to implement. Onerous regulation diverts the energies of entrepreneurs away from developing their businesses. But regulation that is efficient, transparent and implemented in a simple way facilitates business expansion and innovation, and makes it easier for aspiring entrepreneurs to compete on an equal footing.

Doing Business measures aspects of business regulation for domestic firms through an objective lens. The focus of the project is on small and medium-size companies in the largest business city of an economy. Based on standardized case studies, *Doing Business* presents quantitative indicators on the regulations that

apply to firms at different stages of their life cycle. The results for each economy can be compared with those for 189 other economies and over time.

FACTORS DOING BUSINESS MEASURES

Doing Business captures several important dimensions of the regulatory environment as it applies to local firms. It provides quantitative indicators on regulation for starting a business, dealing with construction permits, getting electricity, registering property, getting credit, protecting minority investors, paying taxes, trading across borders, enforcing contracts and resolving insolvency (table 2.1). Doing Business also measures features of labor market regulation. Although Doing Business does not present rankings of economies on the labor market regulation indicators or include the topic in the aggregate distance to frontier score or ranking on the ease of doing business, it does present the data for these indicators.

Doing Business 2018



- Doing Business measures aspects of business regulation affecting domestic small and medium-size firms defined based on standardized case scenarios and located in the largest business city of each economy. In addition, for 11 economies a second city is covered.
- Doing Business covers 11 areas of business regulation across 190 economies. Ten of these areas—starting a business, dealing with construction permits, getting electricity, registering property, getting credit, protecting minority investors, paying taxes, trading across borders, enforcing contracts and resolving insolvency—are included in the distance to frontier score and ease of doing business ranking. Doing Business also measures features of labor market regulation, which is not included in these two measures.
- Doing Business relies on four main sources of information: the relevant laws and regulations, Doing Business respondents, the governments of the economies covered and the World Bank Group regional staff.
- More than 43,000 professionals in 190 economies have assisted in providing the data that inform the *Doing Business* indicators over the past 15 years.
- Doing Business data are widely used by governments, researchers, international organizations and think tanks to guide policies, conduct research and develop new indexes.

TABLE 2.1 What <i>Doing Business</i> measures—11 areas of business regulation					
Indicator set	What is measured				
Starting a business	Procedures, time, cost and paid-in minimum capital to start a limited liability company				
Dealing with construction permits	Procedures, time and cost to complete all formalities to build a warehouse and the quality control and safety mechanisms in the construction permitting system				
Getting electricity	Procedures, time and cost to get connected to the electrical grid, the reliability of the electricity supply and the transparency of tariffs				
Registering property	Procedures, time and cost to transfer a property and the quality of the land administration system				
Getting credit	Movable collateral laws and credit information systems				
Protecting minority investors	Minority shareholders' rights in related-party transactions and in corporate governance				
Paying taxes	Payments, time and total tax and contribution rate for a firm to comply with all tax regulations as well as post-filing processes				
Trading across borders	Time and cost to export the product of comparative advantage a import auto parts				
Enforcing contracts	Time and cost to resolve a commercial dispute and the quality of judicial processes				
Resolving insolvency	Time, cost, outcome and recovery rate for a commercial insolvency and the strength of the legal framework for insolvency				
Labor market regulation	Flexibility in employment regulation and aspects of job quality				

How the indicators are selected

The design of the *Doing Business* indicators has been informed by theoretical insights gleaned from extensive research and the literature on the role of institutions in enabling economic development.¹ In addition, the background papers developing the methodology for each of the *Doing Business* indicator sets have established the importance of the rules and regulations that *Doing Business* focuses on for such economic outcomes as trade volumes, foreign direct investment, market capitalization in stock exchanges and private credit as a percentage of GDP.²

The choice of the 11 sets of *Doing Business* indicators has also been guided by economic research and firm-level data, specifically data from the World Bank Enterprise Surveys.³ These surveys provide data highlighting the main obstacles to business activity as reported by entrepreneurs in more than 131,000 companies in 139 economies. Access to finance and access to electricity, for example, are among the factors identified by the surveys as important to businesses—inspiring the design of the *Doing*

Business indicators on getting credit and getting electricity.

Some Doing Business indicators give a higher score for more regulation and better-functioning institutions (such as courts or credit bureaus). Higher scores are given for stricter disclosure requirements for related-party transactions, for example, in the area of protecting minority investors. Higher scores are also given for a simplified way of applying regulation that keeps compliance costs for firms low-such as by easing the burden of business start-up formalities with a one-stop shop or through a single online portal. Finally, Doing Business scores reward economies that apply a risk-based approach to regulation as a way to address social and environmental concerns—such as by imposing a greater regulatory burden on activities that pose a high risk to the population and a lesser one on lower-risk activities. Thus, the economies that rank highest on the ease of doing business are not those where there is no regulation—but those where governments have managed to create rules that facilitate interactions in the

marketplace without needlessly hindering the development of the private sector.

The distance to frontier and ease of doing business ranking

To provide different perspectives on the data, Doing Business presents data both for individual indicators and for two aggregate measures: the distance to frontier score and the ease of doing business ranking. The distance to frontier score aids in assessing the absolute level of regulatory performance and how it improves over time. This measure shows the distance of each economy to the "frontier." which represents the best performance observed on each of the indicators across all economies in the Doing Business sample since 2005 or the third year in which data were collected for the indicator. The frontier is set at the highest possible value for indicators calculated as scores, such as the strength of legal rights index or the quality of land administration index. This underscores the gap between a particular economy's performance and the best performance at any point in time and is used to assess the absolute change in the economy's regulatory environment over time as measured by Doing Business. The distance to frontier is first computed for each topic and then averaged across all topics to compute the aggregate distance to frontier score. The ranking on the ease of doing business complements the distance to frontier score by providing information about an economy's performance in business regulation relative to the performance of other economies as measured by Doing Business.

Doing Business uses a simple averaging approach for weighting component indicators, calculating rankings and determining the distance to frontier score.⁴ Each topic covered by Doing Business relates to a different aspect of the business regulatory environment. The distance to frontier scores and rankings of each economy vary, often considerably, across topics, indicating that a strong performance by an economy in one area of regulation can coexist with weak performance in another (figure 2.1). One way to assess the variability of

Distance to frontier score (0–100)

Average of highest three topic scores

Average of all topic scores

Average of lowest three topic scores

Aver

FIGURE 2.1 An economy's regulatory environment may be more business-friendly in some areas than in others

Source: Doing Business database.

Note: The distance to frontier scores reflected are those for the 10 Doing Business topics included in this year's aggregate distance to frontier score. The figure is illustrative only; it does not include all 190 economies covered by this year's report. See the country tables for the distance to frontier scores for each Doing Business topic for all economies.

an economy's regulatory performance is to look at its distance to frontier scores across topics (see the country tables). Morocco, for example, has an overall distance to frontier score of 67.91, meaning that it is about two-thirds of the way from the worst to the best performance. Its distance to frontier score is 92.46 for starting a business, 85.72 for paying taxes and 81.12 for trading across borders. At the same time, it has a distance to frontier score of 34.03 for resolving insolvency, 45 for getting credit and 58.33 for protecting minority investors.

FACTORS DOING BUSINESS DOES NOT MEASURE

Many important policy areas are not covered by *Doing Business*; even within the areas it covers its scope is narrow (table 2.2). *Doing Business* does not measure the full range of factors, policies and institutions that affect the quality of an economy's business environment or its national competitiveness. It does not, for example, capture aspects of macroeconomic stability, development of the financial system,

market size, the incidence of bribery and corruption or the quality of the labor force.

The focus is deliberately narrow even within the relatively small set of indicators included in Doing Business. The time and cost required for the logistical process of exporting and importing goods is captured in the trading across borders indicators, for example, but they do not measure the cost of tariffs or of international transport. Doing Business provides a narrow perspective on the infrastructure challenges that firms face, particularly in the developing world, through these indicators. It does not address the extent to which inadequate roads, rail, ports and communications may add to firms' costs and undermine competitiveness (except to the extent that the trading across borders indicators indirectly measure the quality of ports and border connections). Similar to the indicators on trading across borders, all aspects of commercial legislation are not covered by those on starting a business or protecting minority investors. And while Doing Business measures only a few aspects within each area that it covers, business regulation

reforms should not focus only on these aspects, because those that it does not measure are also important.

Doing Business does not attempt to quantify all costs and benefits of a particular law or regulation to society as a whole. The paying taxes indicators measure the tax and contribution rate, which, in isolation, is a cost to businesses. However, the indicators do not measure—nor are they intended to measure—the benefits of the social and economic programs funded with tax revenues. Measuring the quality and efficiency of business regulation provides only one input into the debate on the regulatory burden associated with achieving regulatory objectives, which can differ across economies. Doing Business provides

TABLE 2.2 Examples of areas not covered by *Doing Business*

Macroeconomic stability

Development of the financial system

Quality of the labor force

Incidence of bribery and corruption

Market size

Lack of security

a starting point for this discussion and should be used in conjunction with other data sources

ADVANTAGES AND LIMITATIONS OF THE METHODOLOGY

The *Doing Business* methodology is designed to be an easily replicable way to benchmark specific aspects of business regulation. Its advantages and limitations should be understood when using the data (table 2.3).

Ensuring comparability of the data across a global set of economies is a central consideration for the Doing Business indicators, which are developed using standardized case scenarios with specific assumptions. One such assumption is the location of a standardized businessthe subject of the Doing Business case study—in the largest business city of the economy. The reality is that business regulations and their enforcement may differ within a country, particularly in federal states and large economies. But gathering data for every relevant jurisdiction in each of the 190 economies covered by Doing Business is infeasible. Nevertheless, where policy makers are interested in generating data at the local level, beyond the largest business city, and learning from local good practices, *Doing Business* has complemented its global indicators with subnational studies (box 2.1). Also, coverage was extended to the second largest business city in economies with a population of more than 100 million (as of 2013) in *Doing Business 2015*.

Doing Business recognizes the limitations of the standardized case scenarios and assumptions. But while such assumptions come at the expense of generality, they also help to ensure the comparability of data. Some Doing Business topics are complex, and so it is important that the standardized cases are defined carefully. For example, the standardized case scenario usually involves a limited liability company or its legal equivalent. There are two reasons for this assumption. First, private limited liability companies are the most prevalent business form (for firms with more than one owner) in many economies around the world. Second, this choice reflects the focus of Doing Business on expanding opportunities for entrepreneurship: investors are encouraged to venture into business when potential losses are limited to their capital participation.

Another assumption underlying the Doing Business indicators is that entrepreneurs have knowledge of and comply with applicable regulations. In practice, entrepreneurs may not be aware of what needs to be done or how to comply with regulations and may lose considerable time trying to find out. Alternatively, they may intentionally avoid compliance-by not registering for social security, for example. Firms may opt for bribery and other informal arrangements intended to bypass the rules where regulation is particularly onerous—an aspect that helps explain differences between the de jure data provided by Doing Business and the de facto insights offered by the World Bank Enterprise Surveys.⁵ Levels of informality tend to be higher in economies with particularly burdensome regulation. Compared with their formal sector counterparts, firms in the informal sector typically grow more slowly, have poorer access to credit and employ fewer workers—and these workers remain outside the protections of labor law and, more generally, other legal protections embedded in the law.6 Firms in the informal sector are also less likely to pay taxes. Doing Business measures one set of factors that help explain the occurrence of informality and provides policy makers with insights into potential areas of regulatory reform.

DATA COLLECTION IN PRACTICE

The Doing Business data are based on a detailed reading of domestic laws and regulations as well as administrative requirements. The report covers 190 economies—including some of the smallest and poorest economies, for which little or no data are available from other sources. The data are collected through several rounds of communication with expert respondents (both private sector practitioners and government officials), through responses to questionnaires, conference calls, written correspondence and visits by the team. Doing Business relies on four main sources of information: the relevant laws and regulations, Doing Business respondents, the governments of the economies covered and the World Bank Group regional staff (figure 2.2).

TABLE 2.3 Advantages and limitations of the <i>Doing Business</i> methodology					
Feature	Advantages	Limitations			
Use of standardized case scenarios	Makes data comparable across economies and methodology transparent	Reduces scope of data; only regulatory reforms in areas measured can be systematically tracked			
Focus on largest business city ^a	Makes data collection manageable (costeffective) and data comparable	Reduces representativeness of data for an economy if there are significant differences across locations			
Focus on domestic and formal sector	Keeps attention on formal sector—where regulations are relevant and firms are most productive	Unable to reflect reality for informal sector—important where that is large—or for foreign firms facing a different set of constraints			
Reliance on expert respondents	Ensures that data reflect knowledge of those with most experience in conducting types of transactions measured	Indicators less able to capture variation in experiences among entrepreneurs			
Focus on the law	Makes indicators "actionable"—because the law is what policy makers can change	Where systematic compliance with the law is lacking, regulatory changes will not achieve full results desired			

a. In economies with a population of more than 100 million as of 2013, *Doing Business* covers business regulation in both the largest and second largest business city.

BOX 2.1 Subnational Doing Business indicators: regional-level benchmarking in the European Union

Subnational *Doing Business* studies point to differences in business regulation and its implementation—as well as in the pace of regulatory reform—across locations in a single economy or region. For several economies, subnational studies are now periodically updated to measure change over time or to expand geographic coverage to additional cities. Six economies completed subnational studies this year: Afghanistan, Colombia, three EU member states (Bulgaria, Hungary and Romania) and Kazakhstan. In addition, an ongoing study updated data for Nigeria.

With funding from the European Commission's Directorate-General for Regional and Urban Policy (DG REGIO), the first of a series of new subnational reports was launched focusing on the European Union member states. *Doing Business in the European Union 2017: Bulgaria, Hungary and Romania* builds on subnational studies completed in Italy, Spain and Poland. The next study in the subnational series will cover Croatia, the Czech Republic, Portugal and the Slovak Republic.

These studies will provide valuable input to individual country reports produced for the European Semester, the European Union's economic and fiscal policy coordination framework, and will be closely linked with the Lagging Regions initiative launched by the European Commission in June 2015, which studies constraints to growth and investment in the European Union's low-income and low-growth regions.

Doing Business in the European Union 2017: Bulgaria, Hungary and Romania goes beyond the largest business cities of Sofia, Budapest and Bucharest to benchmark an additional 19 locations. In total, the study measures business regulation in 22 locations—six in Bulgaria, seven in Hungary and nine in Romania. The study benchmarks the locations using five Doing Business indicator sets: starting a business, dealing with construction permits, getting electricity, registering property and enforcing contracts.

The study finds that there are locations in each economy that outperform the EU average in at least one area. In Bulgaria, for example, Varna and Pleven outperform the EU average on the starting a business indicators. This is also the case in Pecs and Szeged (Hungary), which outperform the EU average on the dealing with construction permits indicators. All Hungarian cities and Oradea (Romania) perform above the EU average for registering property; most locations also do so for enforcing contracts. However, none of the subnational locations surveyed came close to the EU average on the indicators for getting electricity.

While no single location excels in all five areas covered by the study, most demonstrate a noteworthy performance in at least one area, providing reform-minded officials with examples of existing good practices that can be replicated. For example, Bulgarian cities could make starting a business easier by adopting the good practices observed in Varna. Cities in Hungary could make it easier to get electricity by emulating the good practices of Szeged and Szekesfehervar. And Romanian cities could strengthen their own contract enforcement regimes by studying the example of Timisoara. The study, which also includes comparisons with 187 other economies worldwide, provides practical recommendations and showcases good practices for improving the business environment.

Nov. May Data collection and analysis Questionnaire Report development The Doing Business team distributes launch the questionnaires and analyzes the relevant laws and regulations along The Doing Business team updates with the information in the The report is published. the questionnaires and consults followed by media outreach questionnaires. with internal and external experts. and findings dissemination. The Doing Business team travels to The Doing Business team shares approximately 30 economies. preliminary information on reforms with World Bank Group regional teams The Doing Business team engages in for their feedback. conference calls, video conferences and in-person meetings with The Doing Business team analyzes the government officials and private data and writes the report. Comments sector practitioners. on the report and data are received from across the World Bank Group Governments and World Bank Group through an internal review process. regional teams submit information on regulatory changes that could potentially be included in the global count of regulatory reforms.

FIGURE 2.2 How Doing Business collects and verifies the data

For a detailed explanation of the *Doing Business* methodology, see the data notes at www.doingbusiness.org.

Relevant laws and regulations

The *Doing Business* indicators are based mostly on laws and regulations: approximately two-thirds of the data embedded in the *Doing Business* indicators are based on a reading of the law. In addition to filling out questionnaires, *Doing Business* respondents submit references to the relevant laws, regulations and fee schedules. The *Doing Business* team collects the texts of the relevant laws and regulations and checks the questionnaire responses for accuracy. The team will examine the civil procedure code, for example, to check the

maximum number of adjournments in a commercial court dispute, and read the insolvency code to identify if the debtor can initiate liquidation or reorganization proceedings. These and other types of laws are available on the Doing Business law library website.7 Since the data collection process involves an annual update of an established database, having a very large sample of respondents is not strictly necessary. In principle, the role of the contributors is largely advisory—helping the Doing Business team to locate and understand the laws and regulations. There are quickly diminishing returns to an expanded pool of contributors. This notwithstanding, the number of contributors rose by 60% between 2010 and 2017.

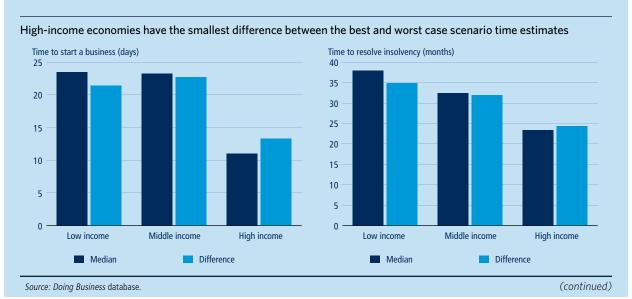
Extensive consultations with multiple contributors are conducted by the team to minimize measurement error for the rest of the data. For some indicators—for example, those on dealing with construction permits, enforcing contracts and resolving insolvency—the time component and part of the cost component (where fee schedules are lacking) are based on actual practice rather than the law on the books. This introduces a degree of judgment by respondents on what actual practice looks like. When respondents disagree, the time indicators reported by Doing Business represent the median values of several responses given under the assumptions of the standardized case (box 2.2).

BOX 2.2 Where is the implementation of regulation more predictable and does it matter?

Doing Business measures the median duration of each procedure or process individually across the different indicator sets with time components. However, in practice, the time it takes to complete the same transaction can differ significantly from one entrepreneur to another. Because entrepreneurs place a premium on reliability and low risk, this variability in time can have important implications.

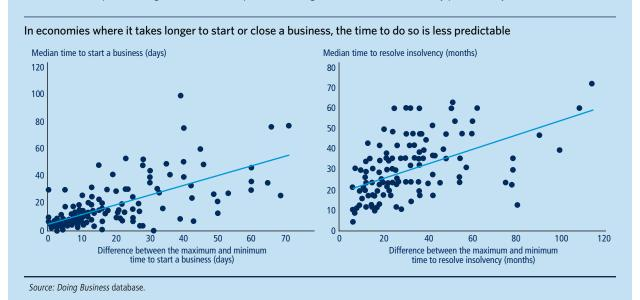
This year, *Doing Business* sets out to better understand these differences for the eight indicators with a time component, namely starting a business, dealing with construction permits, getting electricity, registering property, paying taxes, trading across borders, enforcing contracts and resolving insolvency. To do so, *Doing Business* collected data estimating the time to complete a procedure in both the best and worst case scenarios in an economy. The data show that in Spain, for example, a commercial dispute trial takes 280 days on average in a normal case, but can range from 180 days to 550 days depending on the individual circumstances.

The data show that—across the eight *Doing Business* indicators mentioned above—high-income economies have lower time variability and, therefore, more predictable regulatory environments than low- or middle-income economies (see figure below for an example). In addition, the data confirm that the median is very much at the center of the time distribution. In the United Kingdom, for example, the median time for dealing with construction permits is 90 days. The worst case scenario is 120 days and the best case scenario is 60 days, meaning that the distribution is centered around the median plus or minus 30 days.



BOX 2.2 Where is the implementation of regulation more predictable and does it matter? (continued)

Doing Business data also show that the median is positively correlated with the difference between the best and worst case scenarios (see figure below). The longer the median time to comply with a regulation, the more difficult it becomes to predict the time needed to do so—the median becomes a measure for the unpredictability in time. In fact, economies with more variability in time do not experience higher levels of corruption on average other than what is already predicted by the median.



Doing Business respondents

More than 43,000 professionals in 190 economies have assisted in providing the data that inform the *Doing Business* indicators over the past 15 years.⁸ This year's report draws on the inputs of more than 13,000 professionals.⁹ The *Doing Business* website shows the number of respondents for each economy and each indicator set.

Selected on the basis of their expertise in these areas, respondents are professionals who routinely administer or advise on the legal and regulatory requirements in the specific areas covered by Doing Business. Because of the focus on legal and regulatory arrangements, most of the respondents are legal professionals such as lawyers, judges or notaries. In addition, officials of the credit bureau or registry complete the credit information questionnaire. Accountants, architects, engineers, freight forwarders and other professionals answer the questionnaires related to paying taxes, dealing with construction permits, trading across borders

and getting electricity. Information that is incorporated into the indicators is also provided by certain public officials (such as registrars from the company or property registry).

The *Doing Business* approach is to work with legal practitioners or other professionals who regularly undertake the transactions involved. Following the standard methodological approach for time-and-motion studies, *Doing Business* breaks down each process or transaction, such as starting a business or registering a building, into separate steps to ensure a better estimate of time. The time estimate for each step is given by practitioners with significant and routine experience in the transaction.

There are two main reasons that *Doing Business* does not survey firms. The first relates to the frequency with which firms engage in the transactions captured by the indicators, which is generally low. For example, a firm goes through the startup process once in its existence, while

an incorporation lawyer may carry out 10 such transactions each month. The incorporation lawyers and other experts providing information to Doing Business are therefore better able to assess the process of starting a business than are individual firms. They also have access to current regulations and practices, while a firm may have faced a different set of rules when incorporating years before. The second reason is that the Doing Business questionnaires mostly gather legal information, which firms are unlikely to be fully familiar with. For example, few firms will know about all the main legal procedures involved in resolving a commercial dispute through the courts, even if they have gone through the process themselves. But a litigation lawyer should have little difficulty in providing the requested information on all the procedures.

Governments and World Bank Group regional staff

After receiving the completed questionnaires from the *Doing Business*

respondents, verifying the information against the law and conducting follow-up inquiries to ensure that all relevant information is captured, the Doing Business team shares the preliminary descriptions of regulatory reforms with governments (through the World Bank Group's Board of Executive Directors) and regional staff of the World Bank Group. Through this process, government authorities and World Bank Group staff working on the economies covered by Doing Business can alert the team about, for example, regulatory reforms not reported by the respondents or additional achievements of regulatory reforms. The Doing Business team can then turn to the local private sector experts for further consultation and, as needed, corroboration. In addition, the team responds formally to the comments of governments or regional staff and provides explanations of the scoring decisions.

Data adjustments

Information on data corrections is provided in the data notes available at the *Doing Business* website. A transparent complaint procedure allows anyone to challenge the data. From November 2016 to October 2017 the team received and responded to over 180 queries on the data.

USES OF THE DOING BUSINESS DATA

Doing Business was designed with two main types of users in mind: policy makers and researchers. It is a tool that governments can use to design sound business regulatory policies. Nevertheless, the Doing Business data are limited in scope and should be complemented with other sources of information. Doing Business focuses on a few specific rules relevant to the specific case studies analyzed. These rules and case studies are chosen to be illustrative of the business regulatory environment, but they are not a comprehensive description of that environment. By providing a unique data set that enables analysis aimed at better understanding the role of business regulation in economic development, *Doing Business* is also an important source of information for researchers.

Governments and policy makers

Doing Business offers policy makers a benchmarking tool useful in stimulating policy debate, both by exposing potential challenges and by identifying good practices and lessons learned. Despite the narrow focus of the indicators, the initial debate in an economy on the results they highlight typically turns into a deeper discussion on areas where business regulatory reform is needed, including areas well beyond those measured by Doing Business. In economies where subnational studies are conducted, the Doing Business indicators go one step further in offering policy makers a tool to identify good practices that can be adopted within their economies (box 2.1).

Many Doing Business indicators can be considered "actionable." For example, governments can set the minimum capital requirement for new firms, invest in company and property registries to increase their efficiency, or improve the efficiency of tax administration by adopting the latest technology to facilitate the preparation, filing and payment of taxes by the business community. And they can undertake court reforms to shorten delays in the enforcement of contracts. But some Doing Business indicators capture procedures, time and costs that involve private sector participants, such as lawyers, notaries, architects, electricians or freight forwarders. Governments may have little influence in the short run over the fees these professions charge, though much can be achieved by strengthening professional licensing regimes and preventing anticompetitive behavior. And governments have no control over the geographic location of their economy, a factor that can adversely affect businesses.

While many *Doing Business* indicators are actionable, this does not necessarily

mean that they are all "action-worthy" in a particular context. Business regulatory reforms are only one element of a strategy aimed at improving competitiveness and establishing a solid foundation for sustainable economic growth. There are many other important goals to pursue—such as effective management of public finances, adequate attention to education and training, adoption of the latest technologies to boost economic productivity and the quality of public services, and appropriate regard for air and water quality to safeguard public health. Governments must decide what set of priorities best suits their needs. To say that governments should work toward a sensible set of rules for private sector activity (as embodied, for example, in the Doing Business indicators) does not suggest that doing so should come at the expense of other worthy policy goals.

Over the past decade governments have increasingly turned to Doing Business as a repository of actionable, objective data providing unique insights into good practices worldwide as they have come to understand the importance of business regulation as a driving force of competitiveness. To ensure the coordination of efforts across agencies, economies such as Colombia, Malaysia and the Russian Federation have formed regulatory reform committees. These committees use the Doing Business indicators as one input to inform their programs for improving the business environment. More than 60 other economies have also formed such committees. In East Asia and the Pacific, they include Brunei Darussalam; Indonesia; the Republic of Korea; the Philippines; Taiwan, China; and Thailand. In the Middle East and North Africa: the Arab Republic of Egypt, Kuwait, Morocco, Saudi Arabia and the United Arab Emirates. In South Asia: Bangladesh, India and Pakistan. In Europe and Central Asia: Albania, Croatia, Georgia, Kazakhstan, Kosovo, the Kyrgyz Republic, the former Yugoslav Republic of Macedonia, Moldova, Montenegro, Poland, Tajikistan, Turkey, Ukraine and Uzbekistan. In Sub-Saharan Africa: Benin,

Burundi, the Comoros, the Democratic Republic of Congo, the Republic of Congo, Côte d'Ivoire, Guinea, Guinea-Bissau, Kenya, Liberia, Malawi, Mali, Mauritius, Niger, Nigeria, Rwanda, Senegal, Sierra Leone, Sudan, Tanzania, Togo, Zambia and Zimbabwe. And in Latin America and the Caribbean: Argentina, Brazil, Chile, Costa Rica, the Dominican Republic, Guatemala, Jamaica, Mexico, Nicaragua, Panama, Peru and St. Lucia. Since 2003, governments have reported more than 3,180 regulatory reforms, about 920 of which have been informed by *Doing Business.*¹⁰

Many economies share knowledge on the regulatory reform process related to the areas measured by *Doing Business*. Among the most common venues for this knowledge sharing are peer-to-peer learning events—workshops where officials from different governments across a region or even across the globe meet to discuss the challenges of regulatory reform and to share their experiences.

Think tanks and other research organizations

Doing Business data are widely used by think tanks and other research organizations, both for the development of new indexes and to produce research papers.

Many research papers have shown the importance of business regulation and how it relates to different economic outcomes.11 One of the most cited theoretical mechanisms on how excessive business regulation affects economic performance and development is that it makes it too costly for firms to engage in the formal economy, causing them not to invest or to move to the informal sector. Recent studies have conducted extensive empirical testing of this proposition using Doing Business and other related indicators. According to one study, for example, a reform that simplified business registration in Mexican municipalities increased registration by 5% and wage employment by 2.2%—and, as a result of increased competition, reduced the income of incumbent businesses by 3%.12 Business

registration reforms in Mexico also resulted in 14.9% of informal business owners shifting to the formal economy.¹³

Efficient and non-distortionary business regulations are important drivers of productivity. A study on India, for example, shows that inefficient licensing and size restrictions cause a misallocation of resources, reducing total factor productivity by preventing efficient firms from achieving their optimal scale and allowing inefficient firms to remain in the market.14 The study shows that removing these restrictions would boost total factor productivity by an estimated 40-60%. In the European Union and Japan, implicit taxes on capital use were shown to reduce the average size of firms by 20%, output by 8.1% and output per firm by 25.6%. 15 A recent study on Côte d'Ivoire, Ethiopia, Ghana and Kenya demonstrates large productivity gains following the removal of firm-level distortions caused by uneven regulations and a poor business environment.16 Research also shows that raising the efficiency level of bankruptcy laws in select OECD high-income economies to that of the United States would increase the total factor productivity of the former by about 30% through a rise in bank loans to large firms.¹⁷

Considerable effort has been devoted to studying the link between government regulation of firm entry and employment growth. In Portugal, business reforms resulted in a reduction of the time and cost needed for company formalization, increasing the number of business startups by 17% and creating 7 new jobs per 100,000 inhabitants per month. New start-ups were more likely to be femaleowned, were smaller and headed by less experienced, less-educated entrepreneurs than before the reform, suggesting that the reform created a more inclusive environment for aspiring entrepreneurs.¹⁸

In many economies, companies engaged in international trade struggle with high trade costs arising from transport, logistics and regulations that impede their competitiveness and prevent them from taking full advantage of their productive capacity. With the availability of *Doing Business* indicators on trading across borders—which measure the time, procedural and monetary costs of exporting and importing—several empirical studies have assessed how trade costs affect the export and import performance of economies. A rich body of empirical research shows that efficient infrastructure and a healthy business environment are positively linked to export performance.¹⁹

Improving infrastructure efficiency and trade logistics bring documented benefits to an economy's balance of trade and individual traders. However, delays in transit time can reduce exports: a study analyzing the importance of trade logistics found that a 1-day increase in transit time reduces exports by an average of 7% in Sub-Saharan Africa.²⁰ Another study found that a 1-day delay in transport time for landlocked economies and for timesensitive agricultural and manufacturing products has a particularly large negative impact, reducing trade by more than 1% for each day of delay.²¹ Delays while clearing customs procedures also negatively impact a firm's ability to export, particularly when goods are destined for new clients.²² And in economies with flexible entry regulations, a 1% increase in trade is associated with an increase of more than 0.5% in income per capita, but has no positive income effects in economies with more rigid regulation.²³ Research has also found that—although domestic buyers benefit from having goods of varying quality and price to choose from—import competition only results in minimal quality upgrading in OECD highincome economies with cumbersome regulation while it has no effect on quality upgrading in non-OECD economies with cumbersome regulation.²⁴ Therefore, the potential gains for consumers from import competition are reduced where regulation is cumbersome.

Doing Business measures aspects of business regulation affecting domestic firms.

However, research shows that better business regulation—as measured by Doing Business—is associated with higher levels of foreign direct investment.²⁵ Furthermore, foreign direct investment can either impede or promote domestic investment depending on how business friendly entry regulations are in the host economy. In fact, foreign direct investment has been shown to crowd out domestic investment in economies with costly processes for starting a business.²⁶ Another study showed that economies with higher international market integration have, on average, easier and simpler processes for starting a business.²⁷

Recent empirical work shows the importance of well-designed credit market regulations and well-functioning court systems for debt recovery. For example, a reform making bankruptcy laws more efficient significantly improved the recovery rate of viable firms in Colombia.²⁸ In a multi-economy study, the introduction of collateral registries for movable assets was shown to increase firms' access to finance by approximately 8%.²⁹ In India the establishment of debt recovery tribunals reduced non-performing loans by 28% and lowered interest rates on larger

loans, suggesting that faster processing of debt recovery cases cut the cost of credit.³⁰ An in-depth review of global bank flows revealed that firms in economies with better credit information sharing systems and higher branch penetration evade taxes to a lesser degree.³¹ Strong shareholder rights have been found to lower financial frictions, especially for firms with large external finance relative to their capital stock (such as small firms or firms in distress).³²

There is also a large body of theoretical and empirical work investigating the distortionary effects of high tax rates and cumbersome tax codes and procedures. According to one study, business licensing among retail firms rose 13% after a tax reform in Brazil.³³ Another showed that a 10% reduction in tax complexity is comparable to a 1% reduction in effective corporate tax rates.³⁴

Labor market regulation—as measured by Doing Business—has been shown to have important implications for the labor market. According to one study, graduating from school during a time of adverse economic conditions has a persistent, harmful effect on workers' subsequent employment opportunities. The persistence of

this negative effect is stronger in economies with stricter employment protection legislation.³⁵ Rigid employment protection legislation can also have negative distributional consequences. A study on Chile, for example, found that the tightening of job security rules was associated with lower employment rates for youth, unskilled workers and women.³⁶

By expanding the time series dimension and the scope of the data, *Doing Business* hopes to continue being a key reference for the debate on the importance of business regulation for economic development both within and outside the World Bank Group (box 2.3).

Indexes

Doing Business identified 17 different data projects or indexes that use Doing Business as one of its sources of data.³⁷ Most of these projects or institutions use indicator level data and not the aggregate ease of doing business ranking. The indicator set most widely used is starting a business, followed by labor market regulation and paying taxes. These indexes typically combine Doing Business data with data from other sources to assess an economy along a particular aggregate dimension such as competitiveness or innovation.

BOX 2.3 Recent *Doing Business* research drawing on new data from *Doing Business* and World Bank Enterprise Surveys

The *Doing Business* team conducted several studies in 2016/17 analyzing how the current data on business regulations from *Doing Business* and the World Bank Enterprise Surveys are associated with various economic and institutional outcomes. These studies found that:

- Small and medium-size firms are more likely to be credit constrained. In addition, a more advanced credit information system is associated with lower levels of credit constraints, particularly for smaller firms, firms that are not externally audited or firms that lack a quality certification.³
- Fiscal pressures encourage regulatory reform. However, the effect of fiscal imbalances on reform weakens when governments can rely on low borrowing costs.^b
- Service unreliability is a significant factor in low-income economies, where power outages fluctuate significantly from year to year. Furthermore, burdensome electricity connections are associated with utility corruption and higher electricity sector constraints reduce firm demand for energy inputs.
- There is a significant negative relationship between corruption and firm productivity when business regulation is high, but there is no significant relationship when business regulation is low.d
- a. Chávez 2017.
- b. Djankov, Georgieva and Ramalho 2017a.
- c. Arlet 2017.
- d. Amin and Ulku 2017.

The Heritage Foundation's Index of Economic Freedom, for example, has used 22 *Doing Business* indicators to measure the degree of economic freedom in the world in four areas, including rule of law, government size, regulatory efficiency and market openness.³⁸ Economies that score better in these four areas also tend to have a high degree of economic freedom.

Similarly, the World Economic Forum uses Doing Business data in its Global Competitiveness Index to demonstrate how competitiveness is a global driver of economic growth. The organization also uses 13 Doing Business indicators in five indexes that measure institutions, product market efficiency, labor market efficiency, financial market development and business dynamism. These publicly accessible sources expand the general business environment data generated by Doing Business by incorporating it into the study of other important social and economic issues across economies and regions. They prove that, taken individually, Doing Business indicators remain a useful starting point for a rich body of analysis across different areas and dimensions in the research world.

NOTES

- Djankov 2016.
- These papers are available on the Doing Business website at http://www .doingbusiness.org/methodology.
- For more on the World Bank Enterprise Surveys, see the website at http://www .enterprisesurveys.org.
- 4. For getting credit, indicators are weighted proportionally, according to their contribution to the total score, with a weight of 60% assigned to the strength of legal rights index and 40% to the depth of credit information index. In this way, each point included in these indexes has the same value independent of the component it belongs to. Indicators for all other topics are assigned equal weights. For more details, see the chapter on the distance to frontier and ease of doing business ranking available at www.doingbusiness.org.
- 5. Hallward-Driemeier and Pritchett 2015.
- 6. Schneider 2005; La Porta and Shleifer 2008.
- For the law library, see the website at http:// www.doingbusiness.org/law-library.
- The annual data collection exercise is an update of the database. The *Doing Business* team and the contributors examine the

- extent to which the regulatory framework has changed in ways relevant for the features captured by the indicators. The data collection process should therefore be seen as adding each year to an existing stock of knowledge reflected in the previous year's report, not as creating an entirely new data set.
- 9. While about 13,000 contributors provided data for this year's report, many of them completed a questionnaire for more than one Doing Business indicator set. Indeed, the total number of contributions received for this year's report is more than 16,000, which represents a true measure of the inputs received. The average number of contributions per indicator set and economy is more than seven. For more details, see http://www.doingbusiness.org /contributors/doing-business.
- These are reforms for which Doing Business is aware that information provided by Doing Business was used in shaping the reform agenda.
- 11. The papers cited here are just a few examples of research done in the areas measured by Doing Business. Since 2003, when the Doing Business report was first published, more than 10,000 working papers and research articles published in peer-reviewed academic journals have discussed how regulation in the areas measured by Doing Business influences economic outcomes.
- 12. Bruhn 2011.
- 13. Bruhn 2013.
- 14. Hsieh and Klenow 2009.
- 15. Guner, Ventura and Xu 2008.
- 16. Cirera, Fattal Jaef and Maemir 2017.
- 17. Neira 2017.
- 18. Branstetter and others 2014.
- 19. Portugal-Perez and Wilson 2011.
- 20. Freund and Rocha 2011.
- 21. Djankov, Freund and Pham 2010.
- 22. Martincus, Carballo and Graziano 2015.
- 23. Freund and Bolaky 2008.
- 24. Amiti and Khandelwal 2011.
- 25. Corcoran and Gillanders 2015.
- 26. Munemo 2014.
- 27. Norbäck, Persson and Douhan 2014.
- 28. Giné and Love 2006.
- 29. Love, Martinez-Peria and Singh 2013.
- 30. Visaria 2009.
- 31. Beck, Lin and Ma 2014.
- 32. Claessens, Ueda and Yafeh 2014.
- 33. Monteiro and Assunção 2012.
- 34. Lawless 2013.
- 35. Kawaguchi and Murao 2014.
- 36. Montenegro and Pagés 2003.
- 37. The projects or indexes using *Doing Business* as a source of data are the following: Fraser Institute's Economic Freedom of the World (EFW); The Heritage Foundation's Index of Economic Freedom (IEF); The World Economic Forum's Global Competitiveness Index (GCI); Networked Readiness Index (NRI, jointly with INSEAD); Human Capital Index (HCI); Enabling Trade Index (ETI); Travel and Tourism Competitiveness Index (TTCI); INSEAD's Global Talent Competitiveness Index (GTCI); Global Innovation Index (GII, jointly with Cornell University and the World Intellectual Property Organization); KPMG's Change Readiness Index (CRI); Citi and

- Imperial College London's Digital Money Index; International Institute for Management Development's World Competitiveness Yearbook; DHL's Global Connectedness Index (GCI); PricewaterhouseCoopers' Paying Taxes 2016: The Global Picture; Legatum Institute's Legatum Prosperity Index; The Millennium Challenge Corporation's Open Data Catalog; International Civil Service Effectiveness (InCiSE) Index of Oxford University, Blavatnik School of Government and The Institute for Government.
- For more on the Heritage Foundation's Index of Economic Freedom, see the website at http://heritage.org/index.

Doing Business 2018



- From June 2, 2016, to June 1, 2017, Doing Business recorded 264 regulatory reforms making it easier to do business—with 119 economies implementing at least one reform across the different areas measured by Doing Business.
- The economies that showed the most notable improvement in *Doing Business* 2018 are Brunei Darussalam, Thailand, Malawi, Kosovo, India, Uzbekistan,
 Zambia, Nigeria, Djibouti and El Salvador.
- Starting a business and getting credit were the areas with the highest incidence of reforms in 2016/17, with 38 reforms recorded in each area. Simplifying registration formalities was the most common feature of reforms making it easier to start a business. The most common feature of reforms making it easier to get credit was the introduction of new credit bureaus and registries.
- Europe and Central Asia continued to be the region with the highest share of economies (79%) implementing at least one business regulation reform, a trend that began over a decade ago. Sub-Saharan Africa, however, was the region with the highest total number of reforms in 2016/17, with 83 reforms recorded across all areas measured by *Doing Business*.
- East Asia and the Pacific had the highest number of economies recording the greatest overall number of reforms making it easier to do business in 2016/17. Brunei Darussalam and Thailand each implemented eight reforms while Indonesia implemented seven reforms.

Reforming the Business Environment in 2016/17

Starting a business in Thailand used to take 27.5 days. Today, thanks to a series of business regulation reforms, the process takes only 4.5 days. First, Thailand eliminated the requirement that companies obtain a company seal. Previously, every certificate of shares had to be signed by at least one director and bear the company seal. And second, Thailand repealed the requirement to obtain approval of the company's work regulations from the Labor Department. Before the reform, companies with more than 10 employees were required to submit their work regulations to the Labor Department for approval. The company's work regulations are now checked during regular labor inspections. Thailand's case is not unique. In all, 38 economies reduced the complexity and cost of business incorporation processes in 2016/17, making it easier and faster for entrepreneurs to start a business.

Reform pays off. Reducing administrative burdens, simplifying regulation, strengthening competition and cutting red tape are reforms that are positively associated with higher manufacturing productivity growth in low-income economies and aggregate productivity growth in middle-income economies.1 There is ample evidence of the positive impact of reforming in the Doing Business areas with a historically higher number of reforms—namely starting a business, paying taxes and trading across borders. Regulatory reforms that make it easier to start a formal business. for example, are associated with an increase in the number of registered firms and with a higher level of employment and productivity.² The composition and quality of taxation can have a significant impact on productivity and economic growth.3 Tax policies can negatively impact productivity by creating disincentives for firms to engage in innovative activities or distorting the capital-labor allocation when considering labor taxes, including mandatory social contributions. Research shows that eliminating such fiscal barriers would lift real GDP growth rates by about 1 percentage point per year on average over the next two decades.⁴ Improving infrastructure efficiency and trade logistics bring documented benefits to an economy's external trade balance and individual traders but transit delays can reduce exports. A study analyzing the importance of trade logistics found that a 1-day increase in transit time reduces exports by an average of 7% in Sub-Saharan Africa.⁵

WHO REFORMED THE MOST IN 2016/17?

From June 2, 2016, to June 1, 2017, *Doing Business* recorded 264 regulatory reforms making it easier to do business—with 119 economies implementing at least one reform across the different areas measured by *Doing Business* (see table 3A.1 at the end of this chapter). However, starting a business, getting credit and trading across borders are the topics with the highest incidence of reforms in 2016/17 (table 3.1).

TABLE 3.1 Economies in Europe and Central Asia recorded the highest share of reforms making it easier to do business in 2016/17

Area of reform	Number of reforms in 2016/17	Region with the highest share of reformers in 2016/17
Starting a business	38	South Asia
Dealing with construction permits	22	Sub-Saharan Africa
Getting electricity	20	Europe & Central Asia
Registering property	29	Europe & Central Asia
Getting credit	38	South Asia
Protecting minority investors	21	South Asia
Paying taxes	30	East Asia & Pacific
Trading across borders	33	South Asia
Enforcing contracts	20	South Asia
Resolving insolvency	13	South Asia

Source: Doing Business database.

Note: The labor market regulation indicators also recorded 17 regulatory changes in the Doing Business 2018 report. These changes are not included in the total reform count.

The region with the highest share of economies reforming across all topics is Europe and Central Asia, continuing a trend that began over a decade ago. Indeed, 79% of economies in the region implemented at least one business regulation reform recorded by *Doing Business 2018*. With five reforms, Uzbekistan is the regional leader on the total count of reforms, followed by Lithuania and Azerbaijan with four reforms each. However, Sub-Saharan Africa is the region with the highest total

number of reforms in 2016/17 with 83 reforms recorded across all areas measured by *Doing Business*. Three-quarters of economies in the region implemented at least one business regulation reform in 2016/17. Similarly, 75% of economies in South Asia have implemented at least one business regulation reform captured in *Doing Business 2018*.

East Asia and the Pacific has the greatest number of economies recording the greatest overall number of reforms making it easier to do business in 2016/17; Brunei Darussalam and Thailand each implemented eight reforms while Indonesia implemented seven reforms. Latin America and the Caribbean and the OECD high-income group had the smallest shares of economies implementing business regulation reforms. The Middle East and North Africa was also among the regions with a relatively small share of economies reforming (65%). Nonetheless, Saudi Arabia implemented six reforms.

The 10 economies showing the most notable improvement in performance on the Doing Business indicators in 2016/17 were Brunei Darussalam. Thailand, Malawi, Kosovo, India, Uzbekistan, Zambia, Nigeria, Djibouti and El Salvador (table 3.2). These economies together implemented 53 business regulation reforms across 10 of the areas measured by Doing Business. Overall, the 10 top improvers implemented the most regulatory reforms in the area of getting credit (eight reforms), starting a business, dealing with construction permits and paying taxes (seven reforms in each area).

The 10 economies improving the most across three or more areas measured by Doing Business in 2016/17 **TABLE 3.2** Reforms making it easier to do business Ease of doing Change Protecting **Trading** Dealing with business in DTF Starting a construction Getting Registering Gettina minority **Paying** across Enforcing Resolvina **Economy** rank score business permits electricity property credit investors taxes borders contracts insolvency Brunei 56 5 77 Darussalam Thailand 26 5.65 Malawi 110 5.42 Kosovo 40 4 94 India 100 4.66 V Uzbekistan 74 4.50 Zambia 85 3 94 3.82 Nigeria 145 Djibouti 154 3 79 El Salvador 73 3.56

Source: Doing Business database.

Note: Economies are selected on the basis of the number of reforms and ranked on how much their distance to frontier (DTF) score improved. First, *Doing Business* selects the economies that implemented reforms making it easier to do business in three or more of the 10 areas included in this year's aggregate distance to frontier score. Regulatory changes making it more difficult to do business are subtracted from the number of those making it easier. Second, *Doing Business* ranks these economies on the increase in their distance to frontier score due to reforms from the previous year (the impact due to changes in income per capita and the lending rate is excluded). The improvement in their score is calculated not by using the data published in 2016 but by using comparable data that capture data revisions and methodology changes. The choice of the most improved economies is determined by the largest improvements in the distance to frontier score among those with at least three reforms.

Among the 10 top improvers, Brunei Darussalam made the biggest advance toward the regulatory frontier for the second consecutive year by implementing eight reforms making it easier to do business. Brunei Darussalam removed post-incorporation procedures implemented new building guidelines for construction, eliminating the requirement to obtain a hoarding permit and to submit both the commencement and completion notice to the one-stop shop. Additionally, Brunei Darussalam adopted a new secured transactions law that strengthened the rights of borrowers and creditors and strengthened minority investor protections by increasing shareholders' rights and role in major corporate decisions, clarifying ownership and control structures and requiring greater corporate transparency. The economy also introduced an electronic case management system for use by judges and lawyers and introduced an online system for filing and payment of the contributions to the employee provident fund. Finally, in 2016/17 Brunei Darussalam enhanced its National Single Window for goods clearance.

Thailand, the other economy in East Asia and the Pacific that made it to the list of the 10 top improvers, implemented changes in eight areas measured by Doing Business. Thailand streamlined the postregistration process to start a new business. Thailand also adopted a new secured transactions law that strengthened the rights of borrowers and creditors, introduced an automated risk-based system for selecting companies for tax audit and increased the automation and efficiency of enforcement processes in Bangkok. In addition, Thailand strengthened its land administration system by implementing a geographic information system and scanning the majority of maps in Bangkok.

Three Sub-Saharan African economies—Nigeria, Malawi and Zambia—made it to the list of 10 top improvers in 2016/17. Nigeria made starting a business faster by introducing the electronic approval of registration documents. Nigeria also

increased the transparency of dealing with construction permits by publishing all relevant regulations, fee schedules and pre-application requirements online. In addition, Nigeria improved access to credit information by legally guaranteeing borrowers the right to inspect their own data and by starting to provide credit scores to banks, financial institutions and borrowers. Nigeria also introduced new centralized electronic payment channels for the payment of all federal taxes. Malawi halved the fees charged by the city council and reduced the time to process building plan approvals. It also improved access to credit information by establishing a new credit bureau. Zambia made exporting and importing easier by implementing the ASYCUDA World data management system and made tax compliance easier by introducing an online platform for filing and paying taxes. All three economies introduced or made amendments to their secured transactions laws.

Kosovo and Uzbekistan are the two economies in Europe and Central Asia that made the biggest advances toward the frontier in 2016/17. Kosovo recorded three reforms making it easier to do business, including adopting a new law that establishes clear priority rules inside bankruptcy for secured creditors and clear grounds for relief from a stay for secured creditors during reorganization procedures. Uzbekistan, which recorded five reforms, streamlined the process of obtaining an electricity connection by introducing a "turnkey" service at the utility that fulfills all connection-related services, including the design and construction completion of the external connection.

With eight reforms making it easier to do business in 2016/17, India was the only economy in South Asia to join the list of the 10 top improvers. India made obtaining a building permit faster by implementing an online Single Window System for the approval of building plans; the new system allows for the submission and approval of building plans prior to requesting the building permit. India also streamlined

the business incorporation process by introducing the SPICe form (INC-32), which combined the application for the Permanent Account Number (PAN) and the Tax Account Number (TAN) into a single submission. Furthermore, following improvements to the online system in 2016, the time needed to complete the applications for Employee's Provident Fund Organization (EPFO) and the Employee's State Insurance Corporation (ESIC) decreased. The joint application for the Mumbai Value Added Tax (VAT) and the Profession Tax (PT) also was fully implemented in January 2017. India also strengthened access to credit by amending the rules on priority of secured creditors outside reorganization proceedings and adopting a new insolvency and bankruptcy code that introduced a reorganization procedure for corporate debtors. In trading across borders, India reduced border compliance time by improving infrastructure at the Nhava Sheva Port in Mumbai. Export and import border compliance costs were also reduced in both Delhi and Mumbai after merchant overtime fees were abolished. Thanks to the increased use of electronic and mobile platforms, since July 2016 importers under the Authorized Economic Operator (AEO) program have been able to clear cargo faster through simplified customs procedures.

With four reforms—captured in the indicators for dealing with construction permits, getting electricity, paying taxes and trading across borders—El Salvador is the only economy in Latin America and the Caribbean on this year's list of 10 top improvers. Similarly, Djibouti (with five reforms) is the only economy in the Middle East and North Africa region on the list.

REMOVING OBSTACLES TO STARTING A BUSINESS

Entrepreneurs in many economies continue to face significant barriers to entry when starting a business. Burdensome

and costly regulation can prevent entrepreneurs from entering the formal economy, negatively impacting both the public and private sectors. Formalization allows entrepreneurs and employees to access the legal and financial services available to registered companies (such as obtaining loans and social security benefits). There is clear evidence that streamlining regulatory procedures can encourage business entry, business growth, job creation and rising national incomes.

Thirty-eight economies made starting a business easier in 2016/17 by reducing the procedures, time or cost associated with the process. Two-thirds of these economies simplified registration formalities by, for example, abolishing requirements to obtain various approvals or consolidating several registration processes into one. Others streamlined postregistration procedures by eliminating the need to obtain a general business license or company seal. And still others set up or improved one-stop shops, reduced or eliminated minimum capital requirements and set up online platforms for entrepreneurs. Of the 38 economies that reformed in this area, 12 implemented complex improvements associated with two or more types of reforms.

Equatorial Guinea advanced the most toward the frontier in starting a business in 2016/17. It did this by abolishing the requirement to obtain an authorization of establishment from the Office of the Prime Minister to start a business. Previously, it took four months on average for each new business to obtain this authorization.

Niger, another economy that notably improved the ease of starting a business, reduced its minimum capital requirement, allocated more personnel to its one-stop shop—resulting in a reduction in the time required to register a company—and allowed for the publication of the notice of company incorporation online free of charge.

Since its inception, *Doing Business* has captured at least one reform making it easier to start a business in almost 95% of economies. These reforms have made it faster and easier for firms to launch and formally operate. Fifteen years ago, it took entrepreneurs worldwide 52 days on average to start and formally operate a firm. Today, it takes 20 days.

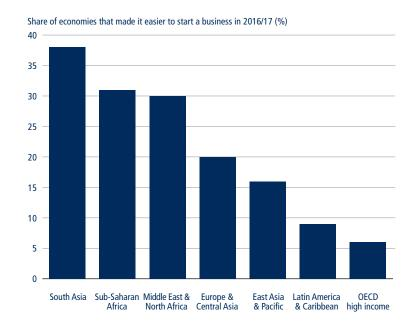
Simplifying registration requirements can range from merging registration procedures to eliminating redundant processes. Several economies in Sub-Saharan Africa took steps to streamline these formalities in 2016/17 (figure 3.1). By eliminating the requirement that a woman must obtain her husband's permission to operate a business, the Democratic Republic of Congo made it easier for women to register firms. And by combining multiple business registration procedures, the Democratic Republic of Congo also reduced the time required to start a business by nearly a business week.

STREAMLINING THE PROCESS OF OBTAINING A BUILDING PERMIT

The construction sector is a critical indicator of the health of an economy. An abundance of stalled construction projects is a visible sign of economic hardship, while a booming construction industry is indicative of economic growth. Although various obstacles remain—including the fragmented nature of the construction industry and its hesitancy to adapt to technological change—governments around the world are focused on implementing reforms that reduce the time and cost to obtain permission to build.6 In 2016/17, five of the 22 economies that reformed their construction permitting processes focused their reforms on reducing the time to obtain the building permit itself (figure 3.2).

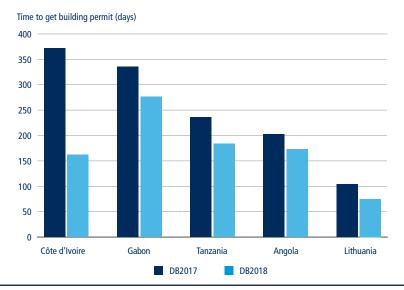
Côte d'Ivoire, which showed the most significant improvement in this area in

FIGURE 3.1 Economies in South Asia and Sub-Saharan Africa have the highest share of reforms making it easier to start a business in 2016/17



Source: Doing Business database.

FIGURE 3.2 Many economies made getting construction permits faster in 2016/17



Source: Doing Business database.

2016/17, established a one-stop shop for building permits and published deadlines, costs and procedures related to obtaining the urban planning certificate. As a result, Côte d'Ivoire reduced the number of required procedures by four and the time to process applications by 210 days.

Notable progress was also made elsewhere in Sub-Saharan Africa, where 15 economies reformed multiple aspects of their construction permitting processes. Gabon streamlined procedures and reduced the time to obtain a building permit by setting up an internal pre-approval meeting of relevant technical experts who examine the application prior to a formal committee meeting. Gabon also made its building regulations, fee schedules and requirements to obtain a building permit available online. Similarly, Benin and Ghana improved transparency by making regulations concerning construction openly accessible online while Rwanda increased quality control during construction by introducing risk-based inspections. Kenya reduced construction fees by eliminating clearance fees from the National Environment Management Authority and the National Construction Authority. Malawi halved building permit fees. Tanzania streamlined

its permitting process by improving the efficiency of its one-stop shop and increasing the frequency of building permit council meetings to once a month.

In Europe and Central Asia, Ukraine reduced the cost of construction by significantly lowering mandatory investor contributions to Kyiv's social and engineering-transport infrastructure. Lithuania reduced the time needed to obtain technical conditions and the building permit. Uzbekistan streamlined the process for obtaining approvals of land plot allocations from various agencies.

MAKING ACCESS TO ELECTRICITY MORE EFFICIENT AND RELIABLE

World Bank Enterprise Surveys data show that business owners in developing economies identify access to reliable electrical services as the fourth largest obstacle to doing business.⁷ However, electricity sector constraints vary. A difficult connection process is associated with utility corruption and may hamper firms,⁸ while an unreliable electricity supply is linked to low firm productivity.⁹

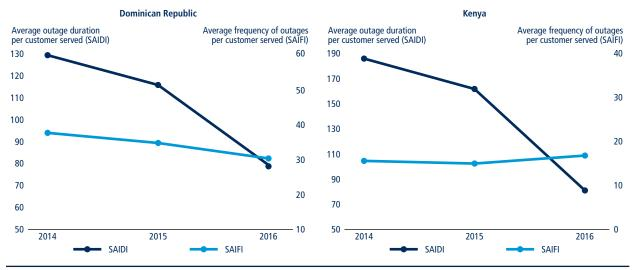
Both an efficient connection process and safeguards to mitigate outage risks are crucial to business owners. Effective customer protections and regulations also provide predictability for firms, enabling them to better forecast risks.

Given the importance of the electricity sector, many economies aim to improve access to electricity and the quality of supply to strengthen the operating environment for small and medium-size enterprises. *Doing Business* recorded reforms in 20 economies making it easier to get electricity in 2016/17. Of these, 12 economies focused on improving the connection process and eight on the reliability of electricity supply.

The most common feature of electricity reforms in the past year was improvement to the connection process. Regulatory changes that reduce the number of interactions required between the utility or other third parties and customers when they apply for an electricity connection are an effective way to improve the connection process. Armenia successfully reduced the number of interactions required in 2016/17 by installing a geographic information system, eliminating the need for a site inspection to issue the technical conditions. As a result, the total time to obtain a connection was reduced from 138 days in 2016 to 127 days in 2017.

In the Dominican Republic and Kenya changes were made to improve the reliability of power supply. Major upgrades were made to the network infrastructure in Santo Domingo and Nairobi, resulting in a notable reduction in the duration of outages (figure 3.3). In Kenya, the utility in Nairobi invested in its distribution lines and transformers and set up a squad specializing in restoring power when outages occur. In the Dominican Republic, the utility in Santo Domingo built new substations, redesigned the network zoning plan and established a response squad to quickly restore service after an outage. The initiatives implemented by

FIGURE 3.3 The duration of power outages has decreased in the Dominican Republic and Kenya



Source: Doing Business database.

Note: The figures show the average number of hours without electricity supply (as measured by SAIDI) and the average number of power outages (as measured by SAIFI) per customer served over the course of a year in the largest business city in each economy.

the utilities in both economies resulted in significant improvements in the reliability of electric supply. As a result, Kenya and the Dominican Republic became eligible to score on *Doing Business'* reliability of supply and transparency of tariff index as their System Average Interruption Duration Index (SAIDI) and System Average Interruption Frequency Index (SAIFI) scores are now below 100.

improving the quality of land administration in 2016/17. The most common improvements included increasing transparency of information and increasing administrative efficiency by reducing the time to transfer property.

Mauritius made the biggest improvement in the ease of registering property in 2016/17. It did this by eliminating the

10% transfer tax and registration duty, implementing a complaint mechanism and publishing service standards. Rwanda also made improvements to its property registration process in 2016/17. Rwanda reduced the time for a property transfer by introducing new online services such as user searches of property information and online property transfer filing and registration (figure 3.4). It is

IMPROVING THE QUALITY OF LAND ADMINISTRATION

Valid property rights are necessary to support investment, productivity and economic growth. Evidence from economies around the world suggests that property owners with registered titles are more likely to invest. They also have a better chance of getting credit when using their property as collateral. Likewise, having reliable, up-to-date information in cadasters and land registries is essential for governments to correctly assess and collect property taxes.

Twenty-nine economies made registering a property easier by increasing the efficiency of property transfers and

FIGURE 3.4 Rwanda has consistently reduced the time it takes to transfer property



Source: Doing Business database.

now possible to search online for owners of specific properties, locations and the encumbrances affecting the property. In addition, the parties, or their notary, can file the property transfer deed for registration online. Niger significantly reduced registration costs by reducing notary fees from 4% of the property value to a regressive fee scheme based on the property value. The government also made changes to the General Tax Code to lower property transfer registration fees.

Among regions, Europe and Central Asia and Sub-Saharan Africa tie as the regions with the most reforms relating to the transfer of property in 2016/17. In Europe and Central Asia, Croatia passed the Real Estate Transfer Act, which decreased the real estate transfer tax from 5% to 4%, while Kazakhstan made cadastral plans in Almaty available to the public via the government's website and began publishing statistics on land disputes. The Russian Federation made property registration services available at its one-stop shop and passed legislation requiring that property registrations be completed within nine working days. In Sub-Saharan Africa, the land registry in Mauritania launched a website that provides relevant information to the public on land registry services, including property transfer regulations, procedures and fees. Senegal decreased property registration times by streamlining the interactions between different departments at the property registry, introducing internal mechanisms to identify bottlenecks and enacting internal time limits to speed up the registration process.

STRENGTHENING ACCESS TO CREDIT

Twenty-four economies implemented reforms improving their credit information systems in 2016/17. The most common feature of reform was the introduction of new credit bureaus and registries to improve the sharing of credit information. Malawi made the most improvement in

credit reporting by operationalizing a new credit bureau, Credit Data CRB, in July 2016. The credit bureau distributes positive and negative credit information on both firms and individuals and borrowers have a legally-guaranteed right to inspect their own data. Cameroon, Indonesia, Iraq, Jordan and Slovenia all established a new credit bureau or registry in 2016/17. Azerbaijan, Djibouti and Myanmar improved their regulatory framework for credit reporting, enabling the creation of new credit bureaus in the near future.

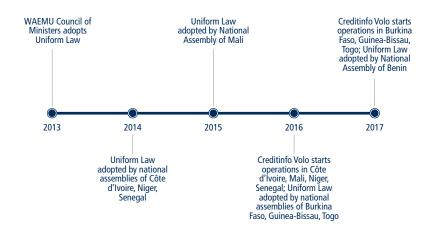
Economies in West Africa also implemented reforms in 2016/17 to improve their credit reporting systems. All West African Economic and Monetary Union (WAEMU) member states have now formally adopted the Uniform Law on the Regulation of Credit Information Bureaus. WAEMU's regional credit bureau, Creditinfo Volo, began operations in Burkina Faso, Guinea-Bissau and Togo in early 2017. These economies joined Côte d'Ivoire, Mali, Niger and Senegal, where Creditinfo Volo was launched in 2016 (figure 3.5).

Elsewhere, economies adopted global good practices in credit reporting. The

credit bureaus in Nigeria, Qatar and the United Arab Emirates began offering credit scores to their data users as a value-added service. Improvements were also made in the distribution of data from sources other than financial institutions. In Bhutan, two utility companies began submitting positive and negative information on consumer accounts to the credit bureau. In Kenya, public utility companies and savings and credit cooperative organizations are now required to share credit information. In the Islamic Republic of Iran, a vehicle dealership began sharing information on credit-based transactions with the credit bureau.

In 2016/17, 18 economies made it easier for businesses to obtain credit by modifying legislation to encourage the use of moveable property as collateral. The most common feature of reform included improvements in the legislative framework for secured transactions encompassing functional equivalents to security interests and creating modern, searchable collateral registries which are accessible on-line for the registration, modification and cancelation of security interests. West Bank and Gaza

FIGURE 3.5 Timeline of West African Economic and Monetary Union regional credit bureau



Source: Doing Business database.

made the most noteworthy improvement in 2016/17 by adopting a secured transactions law in 2016 that establishes a modern collateral registry and allows a general description of present and future assets used as security interests. The new rules also establish priority for secured creditors outside insolvency and permit out-of-court enforcement.

created Registry Belarus the Encumbrances on Movable Property in 2016 to record, store and provide information on security interests in movable assets. Mongolia's Law on Movable and Intangible Property Pledges, which entered into force in March 2017, regulates the assignment of receivables, financial leases and retention-of-title sales, requiring their registration with the collateral registry. Similarly, Brunei Darussalam, the Kyrgyz Republic, Mongolia, Malaysia, Nepal, Nigeria, Russia, Samoa, Turkey and Zambia introduced new laws establishing modern collateral registries.

PROTECTING THE RIGHTS OF MINORITY SHAREHOLDERS

Djibouti made the most noteworthy improvements to minority investor protections in 2016/17. A new law, Law No. 191/AN/17/7, which modified the Code of Commerce, takes significant steps to mitigate the risk of prejudicial conflicts of interest in companies. The law requires directors to inform their board in detail of any conflict of interest they may have on a proposed transaction. If they decide to proceed, they must also include the terms of the transaction and the extent of the conflict of interest in the annual report. Even after these precautions, shareholders can file in court to cancel the transaction and recover any profits made by the interested parties if the transaction was prejudicial to the company. Shareholders can also inspect transaction documents before filing a suit and seek reimbursement of their legal expenses. In addition, the law stipulates that transactions representing 51% of a company's assets must be authorized by its shareholders and that the notice of meeting should be sent 21 days in advance. As a result of these and other amendments, Djibouti improved its score on all six indices of the indicator set, resulting in a 21.67-percentage point increase in its distance to frontier score for minority investor protections (figure 3.6).

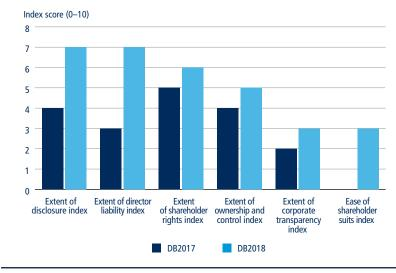
Twenty other economies also strengthened minority shareholder protections in 2016/17.10 Costa Rica enacted Law No. 9392 in October 2016 which provides specific protections for minority investors and strengthens safeguards against conflicts of interest. The board of directors now must vote on transactions with interested parties and board members who have a personal interest must clearly disclose their interest and abstain from voting in this case. Should shareholders choose to file a claim against the transaction, the law also increases their access to evidence both before and during court proceedings. As a result, Costa Rica's score improved significantly on both the extent of disclosure index and the ease of shareholder suits index, resulting in a 10 percentage point increase in its distance to frontier score for minority investor protections.

Thirteen economies—Azerbaijan, Brunei Darussalam, Djibouti, Arab Republic of Egypt, France, Indonesia, Kazakhstan, Lithuania, Malaysia, Nepal, Rwanda, Saudi Arabia and Uzbekistan—passed legislation in 2016/17 that increased corporate transparency requirements. These laws give more agenda-setting power to shareholders and disclose board member activities in other companies, executive compensation and audit reports. As a result, all of these economies improved their scores on the extent of corporate transparency index.

Azerbaijan, Bhutan, Brunei Darussalam, Djibouti, Georgia, Kazakhstan, Rwanda, Saudi Arabia and Thailand took steps to clarify corporate governance, ownership and control structures by, for example, enacting legislation that requires companies to nominate independent board members and set up an audit committee. These changes resulted in improvements in the scores of these nine economies on the extent of ownership and control index.

Finally, 11 economies enacted regulation in 2016/17 enhancing approval and disclosure requirements for related-party transactions. Among them, Luxembourg

FIGURE 3.6 Djibouti strengthened minority investor protections the most in 2016/17



made it easier for shareholders representing 10% of the share capital of their company to get access to corporate information and to sue directors in cases of prejudicial third-party transactions. These 11 economies—Costa Rica, Djibouti, Georgia, India, Kazakhstan, Luxembourg, Pakistan, Rwanda, Saudi Arabia, Thailand and Ukraine—improved on the extent of approval, extent of director liability and ease of shareholder suits indices.

ENHANCING TAX COMPLIANCE SYSTEMS

Properly developed, effective taxation systems are crucial for a well-functioning society. In most economies, taxes are the main source of revenue to fund public spending on education, health care, public transport, infrastructure and social programs, among others. Tax policy is one of the most contentious areas of public policy. A large body of theoretical and empirical work examines the effects of high tax rates and complex fiscal systems. Although determining the optimal tax system can be challenging because context matters when economies want to maximize their welfare, there is less uncertainty—from both theoretical and empirical perspectives—about the distortionary effects of high taxes and cumbersome tax svstems. A good tax system should ensure that taxes are proportionate and certain (not arbitrary) and that the method of paying taxes is convenient to taxpayers. Lastly, taxes should be easy to administer and collect.

El Salvador made the greatest advances in tax payment systems in 2016/17. Following regulatory changes, all companies are now required to submit their tax returns electronically. Electronic payments are now used by a majority of companies in El Salvador for profit taxes, value added taxes and labor taxes, including mandatory contributions. The tax administration also moved to a

different assessment criteria for selecting companies for a tax audit, with its focus now primarily on larger companies. Low-risk companies and small businesses would not be selected for a tax audit in the case of an underpayment or self-reporting an error in the corporate income tax return.

The most common feature of reforms in the area of paying taxes over the past year was the implementation or enhancement of electronic filing and payment systems. Besides El Salvador, 16 other economies—Botswana, Brunei Darussalam, India, Indonesia, Kenya, Lithuania, Maldives, Morocco, New Zealand, the Philippines, Rwanda, Saudi Arabia, Uruguay, Uzbekistan, Vietnam and Zambia-introduced or enhanced systems for filing and paying taxes online. India eased tax compliance on businesses by implementing an online platform for the electronic payment of the Employee Provident Fund and introducing administrative measures to ease corporate income tax compliance (figure 3.7).

The use of electronic tax filing and payment systems has increased substantially since 2006, with the most notable

progress in the economies of Europe and Central Asia. Sub-Saharan Africa remains the region with the smallest share of economies using electronic filing or payments. However, in 2016 the use of online systems for filing and payment of taxes resulted in efficiency gains in several economies in the region, including Botswana, Kenya, Rwanda and Zambia. Angola, Mauritania, Senegal and Togo are improving their systems to enable taxpayers to shift from manual to online filing of tax returns in the near future.

Other economies directed efforts at reducing the financial burden of taxes on businesses and keeping tax rates at a reasonable level to encourage private sector development. With the objective of promoting more stable employment conditions, Italy exempted employers from social security contributions for a maximum of 36 months for hires with open-ended contracts from January 1, 2015 to December 31, 2015. Japan reduced the corporate income tax rate at the national level from 25.5% to 23.9% for tax years beginning on or after April 1, 2015. The Bahamas reduced the rate of stamp duty on land sales from 10% in 2015 to 2.5% in 2016.

FIGURE 3.7 India made paying taxes faster by requiring the electronic payment of some taxes



FACILITATING INTERNATIONAL TRADE

International trade is a cornerstone of economic development, as access to international markets is strongly correlated with economic growth.11 Although tariffs on exports and imports have fallen on average in recent decades, non-tariff measures have gained increasing prominence.12 Optimizing time and costs in the trade sector is strongly associated with trade growth, diversification and economic expansion.¹³ Accordingly, global trade policies have shifted their focus from tariffs to trade facilitation, including the elimination of trade-related transactions costs. Doing Business tracks global trade policies and reforms that facilitate trade by implementing cost-effective, time-efficient and transparent regulatory practices (figure 3.8).

Of the 33 economies that undertook reforms making it easier to trade across borders in 2016/17, 22 improved their existing electronic systems for exports or imports, reducing the time

of documentary and border compliance by more than 760 hours overall. More than half of this time savings is associated with the enhancement of existing electronic systems. Zambia reduced the time to complete documentary and border compliance by about 30%, underscoring the impact of roll out of the ASYCUDA World system, an automated customs data management system, to multiple customs offices nationwide. In 2017 Zambia increased the functionality of the platform, enabling the electronic submission of declarations, supporting documents and the online payment of customs fees. Following its upgrade from ASYCUDA to the Sistema Único de Modernización Aduanera (Single Customs Modernization System: SUMA), Bolivia has enabled traders to clear their goods electronically, submitting customs declarations and supporting documents online and eliminating the need for visits to multiple government agencies to obtain clearance. As a result, Bolivia reduced the time required to prepare and submit all required documentation by 72 hours overall.

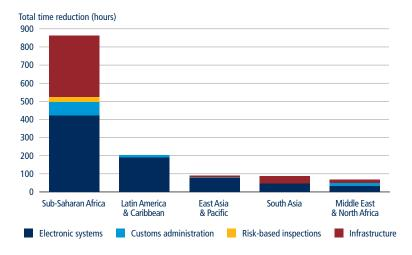
Eleven economies significantly upgraded their trade logistics infrastructure in 2016/17. Inadequate infrastructure is one of the main burdens in international trade. As part of its National Development Plan 2013-2017, Angola has significantly rehabilitated and upgraded the port of Luanda, expanding the terminals, adding new berths and acquiring equipment. This has resulted in improvements in handling processes and reduced border compliance time for both exports and imports.

The regions implementing the most reforms making it easier to trade across borders in 2016/17 were Sub-Saharan Africa (46% of reforms in this area) and East Asia and the Pacific (18%). Together, the economies in these two regions account for nearly 64% of reforms in this area as captured by *Doing Business 2018*. The remainder of reforms were made by economies in Latin America and the Caribbean (15%), the Middle East and North Africa (9%), South Asia (9%) and Europe and Central Asia (3%).

ENHANCING JUDICIAL EFFICIENCY

A judicial system that provides effective commercial dispute resolution is crucial to a healthy economy.15 Case management systems supporting manual case flow through forms and files contribute to the overall timeliness and efficiency of the justice system, especially when combined with increased court automation and information communication technology solutions.¹⁶ The introduction of new case management features, or the expansion of existing case management or court automation systems, was the most common reform feature recorded in 2016/17. Some economies—Guyana and Kazakhstan, for example-focused strengthening regulatory case management principles by introducing tighter time standards for key court events. Others-such as Switzerland and Taiwan, China-focused on the

FIGURE 3.8 Reforms affecting customs, especially those regarding the implementation of electronic systems, produce the highest time savings across regions



Source: Doing Business database.

Note: The time reduction captures reforms that were implemented and had a positive impact on time for the trading across borders indicator set from 2016 to 2017. The reforms recorded during this period are aggregated in four wide-ranging categories: electronic systems, customs administration, risk-based inspections and infrastructure. Regions with no reforms on time are excluded from the figure.

implementation of a platform for the electronic submission of the initial complaint. Hungary strengthened its existing electronic-filing system by integrating it with a platform that allows litigants to pay court fees electronically.

Namibia, the economy that improved most notably in the area of enforcing contracts in 2016/17, is witnessing the results of a seven-year reform process in case management and information communication technology systems that began with a peer learning exercise with some of the top-performing economies on the enforcing contracts indicators. The reform process led to the approval of new court rules in 2014 that incorporated many case management principles such as time limits for key court events, early case management through pretrial conferences, earlier intervention by the judge, tools to dispose of cases that have been "abandoned" by the parties and court-connected mediation. The court also upgraded its information communication technology systems and court users are now able to submit their initial complaint online, while judges and lawyers have access to a dedicated

online case management system. Today the Windhoek High Court has a case clearance rate of above 110% (figure 3.9), higher than some of the most sophisticated economies in the world, including Finland and Sweden.¹⁷

Other economies have strengthened judicial efficiency through the introduction of a specialized commercial court. Bhutan introduced dedicated benches that only hear commercial cases. Guyana, Nicaragua, the Slovak Republic and Vietnam strengthened their regulatory environment by introducing a new Code of Civil Procedure.

PROMOTING EFFICIENT BANKRUPTCY REGIMES

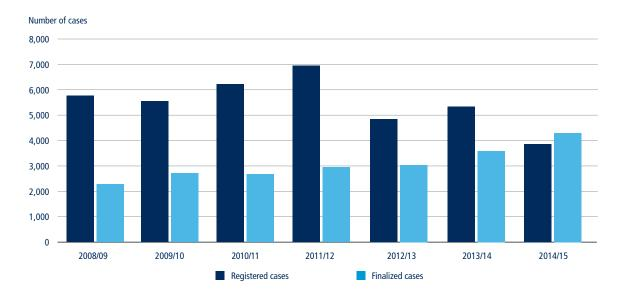
Efficient regulation of corporate insolvency is associated with increased access to credit for firms and on better terms. 18 Creditors are more willing to lend because they are more likely to recover their loans. Additionally, economies that reform their insolvency law to provide a mechanism for business rescue may reduce the failure rate among firms, help maintain

a higher overall level of entrepreneurship in the economy and preserve jobs.¹⁹ By facilitating the efficient business exit and liquidation of nonviable companies, an insolvency framework supports the efficient reallocation of resources across the economy.²⁰

In 2016/17 Doing Business recorded 13 reforms making it easier to resolve insolvency. The most common feature of reform was the introduction of a reorganization procedure as an alternative to liquidation. Cabo Verde, the Dominican Republic, Grenada, India, Kosovo, Liberia, Malawi, Panama, Singapore and the United Arab Emirates adopted legal regulations enabling parties to make use of reorganization procedures for the purpose of saving viable businesses where there is a prospect of financial recovery.

The reform in Kosovo is particularly noteworthy. A comprehensive insolvency law, which was adopted in July 2016, introduced a number of modern features that are aligned with international good practices. In addition to establishing reorganization and liquidation procedures, the law provided the debtor with

FIGURE 3.9 Namibia has reduced its case backlog by implementing a case management system



the option to submit a pre-packaged rehabilitation plan before the commencement of reorganization proceedings and established expedited insolvency proceedings for small and medium-size enterprises. These new elements not only streamline liquidation and reorganization proceedings in Kosovo in general, but are also likely to shorten the timeframe for resolving insolvency. The law also allows the debtor to obtain new financing after the commencement of insolvency proceedings to facilitate continued operations, regulates the treatment of contracts and establishes a cross-border insolvency regime (table 3.3).

Upper-middle-income and high-income economies mainly focused their efforts on strengthening the rights of creditors in insolvency proceedings in 2016/17. Azerbaijan, the Dominican Republic, Grenada, and Panama made important amendments to their legal frameworks to provide creditors with additional safeguards and enable their participation in important decisions that affect their interests. The Dominican Republic and Grenada granted creditors the right to approve the sale of substantial assets of the debtor. Azerbaijan and Grenada provided creditors with the right to request

information on the financial affairs of the debtor at any time. Additionally, Azerbaijan and Georgia granted creditors the right to object to the decision accepting or rejecting creditors' claims.

CHANGING LABOR MARKET REGULATION

Regulation of labor markets is essential for the achievement of primary economic goals, such as the efficient allocation of resources-that is, the distribution of resources to their most productive uses.21 Labor regulation is also indispensable in protecting vulnerable groups from market failures, such as forced labor and discrimination.²² In addition to these fundamental functions, smart labor regulation can help advance a myriad of economic and social goals, ranging from better responses to economic shocks to the promotion of equal opportunities and social cohesion. The challenge in developing labor policies is to prevent both over- and under-regulation by balancing labor flexibility with worker protection.²³

In 2016/17, *Doing Business* recorded 17 reforms in the areas covered by the indicators for labor market regulation,

TABLE 3.3 Kosovo's previous and new insolvency frameworks			
Previous framework	New framework		
Can a debtor initiate liquidation or reorganization procedures?			
No liquidation or reorganization available.	Yes. Debtors can initiate both procedures.		
Do creditors vote on the reorganization plan?			
No reorganization available.	Yes. Creditors whose rights are affected by the proposed plan vote on it.		
Can a court invalidate preferential and undervalued transactions concluded before insolvency proceedings?			
No provisions.	Yes.		
Can a debtor obtain credit after	commencement of insolvency proceedings?		
No provisions.	Yes. The debtor or the administrator may obtain new financing after the commencement of insolvency proceedings and the priorities of the new financing are clearly established.		
Can creditors participate in important decisions?			
No provisions.	Yes. Every creditor has the right to request information on the debtor's financial situation from the insolvency representative and may object to the decision regarding its own claims as well as claims of other creditors.		

Source: Doing Business database.

TABLE 3.4 Puerto Rico (U.S.)'s Transformation and Labor Flexibility Act (TLFA)			
Old framework	Labor reform		
Length of the maximum probationary period for permanent employees			
3 months	9 months		
Wage premium for daily overtime work and weekly holiday work			
100% premium rate	50% premium rate		
Mandatory paid annual leave, workers with 1 year tenure			
15 days	9 days		
Mandatory paid annual leave, workers with 5-10 years tenure			
15 days 12 days			

Source: Doing Business database.

including the hiring of workers, working hours, redundancy rules and job quality. Some economies made their labor regulation more rigid while others made it more flexible; in some economies, the changes were in both directions. Puerto Rico (U.S.), for example, undertook a substantial regulatory reform effort by adopting the Transformation and Labor Flexibility Act (TLFA), which introduced comprehensive changes to regulation in all areas measured by the indicator for labor market regulation (table 3.4). The TLFA increased the length of the maximum probationary period for permanent employees, decreased the premium for daily overtime work and the wage premium for weekly holiday, decreased the mandatory paid annual leave and established severance payments for all employees wrongfully made redundant.

Kiribati also implemented significant changes to labor regulation by approving the Employment and Industrial Relation Code (EIRC) which regulates the number of work hours per day, establishes paid annual leave and paid sick-leave and clarifies rules governing redundancies.

Changes to the regulation of working hours was a common feature of reform in 2016/17. Albania reduced the number of work hours to 48 per week. Similarly, the Democratic Republic of Congo

established a standard workday of eight hours per day and designated Sunday as a weekly rest day. Taiwan, China, increased the number of weekly rest days from one to two and also extended the length of mandatory paid annual leave. Bosnia and Herzegovina decreased wage premiums for overtime work, night work and weekly holiday work. Tajikistan abolished restrictions on night work by non-pregnant women and non-nursing mothers.

In addition, some economies made changes to legislation regulating redundancy rules and costs. Tajikistan increased the amount of severance pay that an employer must provide when making an employee redundant. The Bahamas amended its legislation to introduce priority rules that apply to reemployment and Singapore adopted legislation requiring employers to notify the Ministry of Manpower when terminating a group of nine redundant workers.

Economies also implemented legislation in the area of job quality in 2016/17. The United States (Los Angeles) established a maximum of six working days of paid sick leave a year. Colombia, the Dominican Republic, India and Paraguay increased the duration of paid maternity leave.

NOTES

- 1. Dabla-Norris and others 2013.
- Klapper and Love 2011.
- 3. IMF 2015.
- 4. IMF 2017.
- 5. Freund and Rocha 2011.
- 6. World Economic Forum 2017.
- 7. Enterprise Surveys database (http://www.enterprisesurveys.org/), World Bank.
- 8. Geginat and Ramalho 2015.
- 9. Grimm, Hartwig and Lay 2012.
- The economies that strengthened minority shareholder rights in 2016/17 are Azerbaijan, Bhutan, Brunei Darussalam, Costa Rica, Djibouti, Egypt, France, Georgia, India, Indonesia, Kazakhstan, Lithuania, Luxembourg, Malaysia, Nepal, Pakistan, Rwanda, Saudi Arabia, Thailand, Ukraine and Uzbekistan.
- 11. World Bank Group and WTO 2015.
- 12. Hoekman and Nicita 2011.
- 13. Arvis and others 2016.
- 14. Lanz, Roberts and Taal 2016.
- 15. Ramello and Voigt 2012.
- 16. Gramckow and others 2016.

- 17. CEPE J 2016.
- 18. Cirmizi, Klapper and Uttamchandani 2010.
- 19. Klapper and Love 2011.
- For more on how insolvency frameworks support the efficient reallocation of resources across the economy, see Djankov 2009, Funchal 2008, Klapper 2011 and Visaria 2009.
- 21. World Bank 2012.
- 22. Agell 1999.
- 23. Kuddo and others 2015.

Feature	Economies	Some highlights
Making it easier to start a l	pusiness	
Simplified preregistration and registration formalities (publication, notarization, inspection, and other requirements)	Bhutan; China; Democratic Republic of Congo; Republic of Congo; Czech Republic; Djibouti; Dominican Republic; Equatorial Guinea; Ethiopia; Gabon; Indonesia; Iraq; Jamaica; Kenya; Madagascar; Mauritius; Morocco; Nigeria; Pakistan; Saudi Arabia; Senegal; Serbia; Thailand; Uzbekistan	Djibouti made starting a business more affordable by reducing the fees to register and publish the notice of commencement of activity.
Cut or simplified postregistration procedures (tax registration, social security registration, licensing)	The Bahamas; Brunei Darussalam; Greece; India; Iraq; Kenya; Kosovo; Madagascar; Malta; Niger; Tajikistan; Thailand; Zimbabwe	The Bahamas made starting a business easier by merging the process of registerir for the business license and value added tax. Greece made starting a business easier by creating a unified social security institution.
Introduced or improved online procedures	India; Kuwait; Saudi Arabia	Saudi Arabia made starting a business easier through the use of an online system, which merges the name reservation and submission of the articles of association into one procedure. Saudi Arabia also improved the online payment system, removing the need to pay fees in person.
Created or improved one- stop shop	Democratic Republic of Congo; Kuwait; Mauritania; Moldova; Niger; Sierra Leone	Mauritania made starting a business easier by combining multiple registration procedures.
Abolished or reduced minimum capital requirement	or reduced Cameroon; Republic of Congo; Ethiopia; Gabon; Cameroon made starting a business easier by reducing the mi	
Making it easier to deal wi	th construction permits	
Reduced time for processing permit applications	Angola; Brunei Darussalam; Côte d'Ivoire; El Salvador; Gabon; India; Kenya; Lithuania; Mauritius; Niger; Nigeria; Tanzania; United Arab Emirates; Uzbekistan	Lithuania reduced the time it takes to obtain technical conditions and the building permit. Niger introduced new rules to obtain a water connection as well as service delivery objectives, resulting in a reduction in the time to obtain a water connection. The Waste Water Management Authority (WMA) in Mauritius outsourced the design and construction of sewage connection works to five private companies, thereby reducing the time to provide sewage connection.
Improved transparency	Benin; Cabo Verde; Gabon; Ghana; Niger; Nigeria; Seychelles	Gabon improved the transparency of information by publishing legislation related to the construction industry online. Nigeria (Kano and Lagos) increased transparency by publishing all relevant regulations, fee schedules and preapplication requirements online.
Streamlined procedures	Brunei Darussalam; Gabon; Niger; Nigeria; Uzbekistan	Brunei Darussalam eliminated the requirement to obtain a hoarding permit and to submit both the commencement and completion notice to the one-stop shop. Nig streamlined its internal processes and set up a building permit commission which meets every Thursday to rule on permit applications.
Adopted new building regulations	Djibouti; El Salvador; Niger; Rwanda; United Arab Emirates; Uzbekistan	Djibouti implemented a decree clearly establishing decennial liability for all professiona engaged in construction projects. Uzbekistan introduced a new system of allocating land through a competitive selection process for land plots of up to a hectare.
Reduced fees	Djibouti; Kenya; Malawi; Niger; Ukraine; United Arab Emirates	Kenya eliminated fees to obtain clearance from the National Environment Management Authority and the National Construction Authority. Malawi halved th fees to obtain a building permit. The National Laboratory of Djibouti published nev official fees for its services, reducing the cost of concrete inspections.
Improved or introduced electronic platforms or online services	Angola; El Salvador; India	El Salvador introduced a single window system, making preliminary construction fees payable online. The Municipality of Greater Mumbai introduced an online single window system that allows for the submission and approval of building plans prior to requesting the building permit along with various other services.
Introduced or improved one- stop shop	Côte d'Ivoire; Tanzania	Côte d'Ivoire created a one-stop shop for processing building permits. Tanzania increased the efficiency of its one-stop shop by improving coordination among agencie
Making it easier to get elec	tricity	
Facilitated more reliable power supply and transparency of tariff information	Dominican Republic; El Salvador; Jamaica; Kenya; Mexico; Montenegro; Senegal; Vietnam	Jamaica improved the reliability of supply in Kingston by investing in the distribution network through several initiatives, including the installation of smart meters and distribution automation switches.
Improved process efficiency	Angola; Armenia; Indonesia; Italy; Niger; Philippines	Armenia made getting electricity easier by imposing new deadlines for connection procedures and introducing a new geographic information system at the utility.
Streamlined approval process	Indonesia; Lithuania; Mozambique; Thailand; United Arab Emirates; Uzbekistan	Mozambique reduced the time to get an electricity connection by streamlining procedures through the utility instead of various agencies. Mozambique also reduced costs by eliminating the security deposit for large commercial clients.
Improved regulation of connection processes and	Georgia; Indonesia; Mozambique; United Arab Emirates	Georgia made getting electricity more affordable by reducing connection costs for new customers.

Feature	Economies	Some highlights	
Making it easier to register	r property		
Increased transparency of information	Benin; Brunei Darussalam; Djibouti; Hong Kong SAR, China; Kazakhstan; Kuwait; Mauritania; Mauritius; Nigeria; Pakistan; Seychelles; Suriname	Mauritania created a new section on the government website containing information on the services provided by the land registry. Kazakhstan made cadastral plans in Almaty available to the public and began publishing statistics on the number of land disputes.	
Increased administrative efficiency	Antigua and Barbuda; Costa Rica; Guyana; Kuwait; Nigeria; Russian Federation; Rwanda; Saudi Arabia; Senegal; Tajikistan	Saudi Arabia implemented an online system to check for property ownership and encumbrances. Rwanda reduced the time to complete a property transfer from 12 to seven days, by reducing the time needed to conduct a title search and registration.	
Reduced taxes or fees	Benin; Croatia; Indonesia; Mauritius; Myanmar; Niger; Senegal; Turkey	Niger decreased registration fees, effectively lowering the cost to register a property by 15%. Turkey made registering property easier by reducing mortar dues (property transfer registration fees) from 4% to 3%.	
Increased reliability of infrastructure	Hong Kong SAR, China; Romania; Serbia; Seychelles; Thailand	Serbia and Thailand improved the reliability of their land administration systems by implementing a geographic information system. Hong Kong SAR, China, linked information recorded by the Lands Department with that of the Land Registry. Romania digitized its land book system in Bucharest.	
Improved the accessibility of the land dispute resolution mechanism	Armenia; Brunei Darussalam; Kazakhstan; Saudi Arabia	Armenia, Brunei Darussalam, Kazakhstan and Saudi Arabia made their land disput mechanism more accessible by publishing statistics on land-related cases filed at the court of first instance.	
Strengthening legal rights	of borrowers and lenders		
Created a unified and/or modern collateral registry for movable property	Belarus; Brunei Darussalam; Kyrgyz Republic; Malaysia; Mongolia; Nepal; Nigeria; Russian Federation; Samoa; Turkey; West Bank and Gaza; Zambia	Zambia strengthened access to credit by adopting a new law on secured transactions that establishes a modern and centralized collateral registry.	
secured transactions system Samoa; West Bank and Gaza; Zambia Interests in Moveable Property Act. The new implements a functional secured transaction		West Bank and Gaza strengthened access to credit by adopting the Security Interests in Moveable Property Act. The new law on secured transactions implements a functional secured transactions system. The law regulates functional equivalents to loans secured with movable property, such as financial leases and retention-of-title sales.	
Allowed for general description of assets that can be used as collateral	Albania; Thailand; West Bank and Gaza	Albania implemented new laws allowing for the general description of assets that can be used as collateral.	
Expanded range of movable assets that can be used as collateral	Thailand; Vietnam	Thailand introduced a law that broadens the scope of assets which can be used as collateral to secure a loan.	
Granted absolute priority to secured creditors or allowed out-of-court enforcement	Albania; Brunei Darussalam; India; Kosovo; Malawi; Thailand; Turkey; West Bank and Gaza	Turkey introduced a law that allows out-of-court enforcement.	
Granted exemptions to secured creditors from automatic stay in insolvency proceedings	India; Kosovo; Thailand	Kosovo adopted a new bankruptcy law that includes protections for secured creditors during an automatic stay in reorganization proceedings.	
Improving the sharing of co	redit information		
Established a new credit bureau or registry	Burkina Faso; Cameroon; Guinea-Bissau; Indonesia; Iraq; Jordan; Malawi; Slovenia; Togo	Indonesia improved access to credit information by launching a new credit bureau.	
Improved regulatory framework for credit reporting	Azerbaijan; Benin; Djibouti; Guinea-Bissau; Kyrgyz Republic; Myanmar; Turkey	Djibouti improved access to credit information by adopting a law that creates a new credit information system.	
Expanded scope of information collected and reported by credit bureau or registry	Bhutan; Islamic Republic of Iran; Kenya; Netherlands	In Bhutan, two utility companies began submitting positive and negative information on consumer accounts to the credit bureau.	
Introduced bureau or registry credit scores as a value-added service	Nigeria; Qatar; United Arab Emirates	In the United Arab Emirates, the credit bureau began offering consumer credit scores to banks and financial institutions as a value-added service to help them assess the creditworthiness of borrowers.	
Guaranteed by law borrowers' right to inspect data	Nigeria; Swaziland	Swaziland adopted the Consumer Credit Act 2016 guaranteeing borrowers' right to inspect their own data.	
Expanded borrower coverage by credit bureau or registry	Madagascar	In Madagascar, the credit registry for microfinance institutions was consolidated with the registry for banks, expanding the number of borrowers listed in the registry's database with information on their borrowing history from the past five years to more than 5% of the adult population.	

Feature	Economies	Some highlights	
Strengthening minority inve	estor protections		
Expanded shareholders' role in company management	Azerbaijan; Bhutan; Brunei Darussalam; Djibouti; Arab Republic of Egypt; France; Georgia; Indonesia; Kazakhstan; Lithuania; Malaysia; Nepal; Rwanda; Saudi Arabia; Thailand; Uzbekistan	Lithuania enacted a law requiring the disclosure of information about board members' other directorships as well as basic information on their primary employment.	
Enhanced access to information in shareholder actions	Costa Rica; Djibouti; Georgia; Kazakhstan; Luxembourg; Rwanda; Thailand	Luxembourg adopted legislation allowing shareholders that represent at least 10% of the share capital to inspect transactions documents before filing a suit.	
Increased disclosure requirements for related-party transactions	Costa Rica; Djibouti; India; Saudi Arabia; Ukraine	Costa Rica adopted a law requiring board members who have a personal interest in a proposed transaction to clearly disclose it and not participate in the decision.	
ncreased director liability Djibouti; India; Luxembourg; Pakistan		Djibouti adopted a law allowing shareholders to hold interested directors (as well as other board members) liable when a transaction with interested parties is unfair or prejudicial to the company and to have them repay profits made from the transaction upon a successful claim.	
Making it easier to pay taxe	es		
Introduced or enhanced electronic systems	Botswana; Brunei Darussalam; El Salvador; India; Indonesia; Kenya; Lithuania; Maldives; Morocco; New Zealand; Philippines; Rwanda; Saudi Arabia; Uruguay; Uzbekistan; Vietnam; Zambia	El Salvador mandated all business taxpayers to file their annual income tax return through one of the available electronic methods (DET software or online processing). The general online tax processing and payment system was also consolidated.	
Reduced profit tax rate	Japan; Norway	Japan adopted the 2016 Tax Reform Bill on February 5, 2016, which reduced the corporate income tax rate at the national level from 25.5% to 23.9% for tax years beginning on or after April 1, 2015.	
Reduced labor taxes and mandatory contributions	Belgium; France; Italy; Japan; Ukraine	Ukraine introduced in 2016 a flat rate of 22% for the Unified Social Contribution tax paid by employers, which replaced the previous differentiated rates ranging from 36.76% to 49.7%.	
Reduce taxes other than profit and labor	The Bahamas; Indonesia; Thailand; Zambia	Indonesia reduced the statutory rate for capital gains tax from 5% to 2.5% in 2016.	
Simplified tax compliance processes or decreased number of tax filings or payments	China; India; Italy; Nigeria; Mauritania; Palau; Ukraine	India introduced the Income Computation and Disclosure Standards (ICDS) in 201 to standardize the methods of computing taxable income and other tax accounting standards. Data gathering became more automated in India due to the use of modern enterprise resource planning (ERP) software.	
Introduced a risk-based tax audit selection system	El Salvador; Thailand	Thailand implemented a new automatic risk-based system for selecting companies for a tax audit in 2016. The system does not flag for a tax audit in cases of self-reporting an error or an underpayment of tax liability due.	
Introduced time limits for processing VAT cash refunds	Senegal	Senegal mandated by law that value added tax refunds be paid within 90 days from the moment the tax authority receives the documents from the taxpayer and the request for value added tax credit refund must be taken into account by the administration within 30 days from the time the request has been submitted. These changes were applied in practice.	
Making it easier to trade ac	cross borders		
Introduced or improved electronic submission and processing of documents for exports	Bolivia; Botswana; Brazil; Brunei Darussalam; Cabo Verde; Comoros; Malawi; Mauritius; Oman; Pakistan; Sierra Leone; Sri Lanka; St. Kitts and Nevis; Swaziland; Taiwan, China; Uganda; Vietnam; Zambia	Bolivia upgraded its automated customs system (SUMA) and reduced documentar compliance time to export. Zambia expanded its customs management system nationwide, allowing electronic payments.	
Introduced or improved electronic submission and processing of documents for imports	Bolivia; Brazil; Brunei Darussalam; Cabo Verde; Comoros; Indonesia; Jamaica; Kenya; Malawi; Mauritius; Oman; Pakistan; Sri Lanka; Swaziland; Vietnam; Zambia	Due to improvements made to their respective electronic customs platforms, Cabo Verde and Kenya both reduced import documentary compliance time by 24 hours. Brazil made trading across borders faster by enhancing its electronic system—integrating customs, tax and administrative agencies—reducing import documentary compliance time by 72 hours.	
Strengthened transport or port infrastructure for exports	Angola; India; Malaysia; Mauritania; Mauritius; Mozambique; Pakistan; Qatar; Russian Federation; Singapore; Uganda	Angola rehabilitated the Port of Luanda, improving handling processes and reducing border compliance time. The Russian Federation opened a deep water po on the coast of the Gulf of Finland, increasing competition and reducing the cost of border compliance at the Port of St. Petersburg.	
Strengthened transport or port infrastructure for imports	Angola; India; Malaysia; Mauritania; Mauritius; Pakistan; Qatar; Russian Federation; Singapore	Qatar made trading across borders easier by inaugurating the Hamad Port. Expansio of existing ports in Singapore and Malaysia improved the terminal handling process.	
Facilitated customs administration for exports and imports	Botswana; Brunei Darussalam; El Salvador; Ethiopia; India; Mauritania; Mauritius; São Tomé e Príncipe; Saudi Arabia; Sierra Leone; Vietnam	El Salvador increased the number of customs officers for clearance and inspections reducing border compliance time. Mauritius decreased the number of intrusive inspections, which reduced border compliance time for both exports and imports by 10 hours.	

Feature	Economies	Some highlights	
Making it easier to enforce contracts			
Introduced significant changes to the applicable civil procedure or enforcement rules	Guyana; Kazakhstan; Nicaragua; Senegal; Serbia; Slovak Republic; Spain; Vietnam	Nicaragua and the Slovak Republic each introduced a new Code of Civil Procedure. Serbia adopted a new enforcement law that broadens and clarifies the responsibilities of enforcement agents. Spain reduced the fees to file new cases.	
Expanded court automation by introducing electronic payment or by publishing judgments	Azerbaijan; Hungary; Mauritania; Rwanda; Thailand	Azerbaijan, Hungary and Thailand implemented platforms to pay fees electronically. Mauritania and Rwanda made decisions rendered at all levels in commercial cases publicly available.	
Introduced or expanded the electronic case management system	Brunei Darussalam; India; Namibia; Saudi Arabia	India introduced the possibility of generating performance measurement reports. Brunei Darussalam, Namibia and Saudi Arabia introduced electronic case management systems.	
Introduced electronic filing	Namibia; Switzerland; Taiwan, China	Namibia, Switzerland and Taiwan, China, introduced electronic filing systems for commercial cases, allowing attorneys to submit the initial summons online.	
Introduced or expanded specialized commercial court	Bhutan	Bhutan introduced a dedicated bench to resolve commercial disputes.	
Expanded the alternative dispute resolution framework	Vietnam	Vietnam introduced a new law regulating voluntary mediation.	
Making it easier to resolve	insolvency		
Improved the likelihood of successful reorganization	Azerbaijan; Cabo Verde; Dominican Republic; Georgia; Grenada; India; Kosovo; Liberia; Malawi; Panama; Thailand; United Arab Emirates	Cabo Verde established the possibility for the debtor to receive new financing after the commencement of insolvency proceedings and introduced corresponding priority rules.	
Introduced a new restructuring procedure	Cabo Verde; Dominican Republic; Grenada; India; Kosovo; Liberia; Malawi; Panama; Singapore; United Arab Emirates	The United Arab Emirates introduced the option of reorganization for commercial entities as an alternative to liquidation.	
Strengthened creditors' rights	Azerbaijan; Cabo Verde; Dominican Republic; Georgia; Grenada; Kosovo; Liberia; Panama	The Dominican Republic granted creditors the right to object to decisions of special importance made by the insolvency representative, such as the sale of substantial assets of the debtor in the course of insolvency proceedings.	
Improved provisions on treatment of contracts during insolvency	Azerbaijan; Cabo Verde; Dominican Republic; Georgia; Kosovo; Liberia; Malawi; Panama; United Arab Emirates	Liberia allowed avoidance of preferential and undervalued transactions concluded prior to commencement of insolvency proceedings.	
Regulated the profession of insolvency administrators	India; Liberia; Malawi; Panama	Malawi regulated the profession of insolvency administrator, including its duties, powers and liabilities.	
Changing labor legislation			
Altered hiring rules and probationary period	Finland; Mongolia; Puerto Rico (U.S.)	Puerto Rico (U.S.) increased the length of the maximum probationary period for permanent employees, hired after the effective date of the Transformation and Labor Flexibility Act (TLFA).	
Amended regulation of working hours	Albania; Bosnia and Herzegovina; Democratic Republic of Congo; Kiribati; Taiwan, China; Tajikistan	Kiribati established rules for the number of work hours per day and the maximum number of working days per week.	
Changed redundancy rules and cost	The Bahamas; Kiribati; Puerto Rico (U.S.); Singapore; Tajikistan	Singapore adopted legislation requiring employers to notify the Ministry of Manpower when terminating a group of nine redundant workers.	
Reformed legislation regulating worker protection and social benefits	Albania; Colombia; Dominican Republic; India; Kiribati; Latvia; Paraguay; Puerto Rico (U.S.); United States	The United States (Los Angeles) adopted the Paid Sick Leave Ordinance, allowing for a maximum of six working days of paid sick leave a year upon the oral or written request of an employee.	

Source: Doing Business database.

Note: Reforms affecting the labor market regulation indicators are included here but do not affect the ranking on the ease of doing business.

Starting a Business

Transparency of information at business registries

Governments and civil society have come together in recent years to increase the transparency of business information. New regulations have been adopted to improve transparency, particularly regarding the dissemination of company data. These changes have been made in the wake of a series of revelations—such as the Panama papers and the Bahamas leaks—that showed the extent to which individuals take advantage of obscure company ownership structures to illicitly move money around the globe. There is now strong momentum behind expanding access to corporate information, including company ownership.

One way to increase transparency in the business environment is to disclose beneficial ownership information publicly—that is, to reveal the identity of individuals who ultimately enjoy the benefits of property rights in equity, even if they are not legal owners. Disclosure of beneficial ownership is useful in identifying suspected money laundering and potential terrorist financing.

To make ownership more transparent, Singapore amended its Companies Act to require locally-incorporated companies and foreign companies registered in Singapore to maintain beneficial ownership information and to make the data public upon request. Ghana amended its Companies Act in 2016 to regulate disclosure of information on beneficial ownership. In May 2017 Germany's parliament passed a law requiring that the owners of all German enterprises (including offshore entities) be identified in an electronic beneficial ownership registry. Access to corporate information is vital for individuals and institutions looking to make sound investment decisions. It is crucial for investors to know who they are doing business with in the global economy.

Providing public access to company information through business registries strengthens confidence in businesses and institutions, but it also helps to manage financial exposure and increase market stability, thereby reducing the risks associated with doing business. Improving transparency necessitates the drafting of laws that expand public access to additional corporate data, such as the identities of the company directors, shareholders and beneficial owners.

This year, Doing Business has collected preliminary data on the information gathered and shared by business registries in 190 economies. Doing Business collects data on the public availability of both detailed corporate information (such as company name, directors, shareholders, beneficial owners and so on) and the information needed to start a business (for example, a documents list, fee schedule, services standards and official statistics on firm creation). Each type of information obtained without the need for any personal interaction is assigned points to reflect greater transparency. The features of transparency of information range from 0 (least transparent) to 18

Doing Business 2018



- Transparent information provided to the public by business registries can reduce transactions costs and facilitate investment decisions.
- The most common types of information shared by business registries include the company's name, its legal address and the names of its directors.
- Information on beneficial ownership, corporate structure and annual financial returns is less commonly collected and made available to the public.
- Technological advances have greatly enhanced access to information.
- There is a strong association between a transparent business registry and higher efficiency, as well as a lower incidence of bribery.

(most transparent). The aim is to capture new and actionable aspects related to the business incorporation framework and to understand how transparency of information in business registration varies across regions and how it is associated with other institutional and economic outcomes.

HOW IMPORTANT IS TRANSPARENCY IN BUSINESS REGISTRIES?

As the principal agency responsible for registering firms, business registries allow companies to acquire a legal identity. This legal status enables a firm to enter into contracts with other firms, access formal financial systems and bid on public-sector contracts.¹ Business registries play a vital role by ensuring that the information they collect from these companies is not only captured within their systems but is also available to the public. Sharing information publicly makes it easier to ensure that the information is accurate.

Business registry transparency can increase the accountability of firms and public officials. By improving the

predictability of transactions, transparency can also benefit financial institutions and company services providers as it becomes easier for them to obtain the information they need to comply effectively with due diligence requirements.² Registries with clearly-stipulated requirements facilitate the process of registering and verifying information. There tends to be a culture of greater competition and economic growth in economies where it is easier for companies to enter the market.³

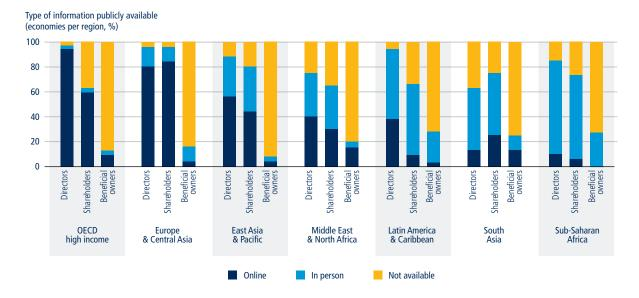
Transparency of information can broaden the pool of potential investors by reducing the need for personal connections. It can level the playing field for a budding entrepreneur who may lack the necessary connections to formally launch his or her company. By reducing the risk associated with an investment, transparency can help investors determine the viability of a transaction.4 Revealing public information to curb information asymmetry can also reduce a firm's cost of capital by attracting increased demand from large investors (due to increased liquidity of its securities).5 The financial cost of a lack of data transparency can be significant: in 2011 alone it is estimated that developing economies suffered nearly \$1 trillion in illicit financial outflows.⁶ Transparent data on company ownership are vital in combating money laundering, tax evasion, corruption and other illegal activities.

WHAT KIND OF BUSINESS INFORMATION IS AVAILABLE TO THE PUBLIC?

Most business registries share some data with the public about the companies registered with them. The types of information that are most commonly made public by the business registry are the company's name, legal address, year of incorporation, type of business activity and the names of its directors.⁷

Information regarding a firm's corporate structure, annual returns and beneficial ownership is less commonly made available to the public. It is possible to access information on a company's corporate structure—that is, whether it has subsidiaries or belongs to a holding company—and its beneficial ownership in only a few economies (figure 4.1).





Data on a firm's corporate structure, for example, is readily available in less than one-third of economies worldwide. Furthermore, the identity of a company's beneficial owners is made public in fewer than one-quarter of economies globally; only 8% of economies in East Asia and the Pacific and 15% of OECD high-income economies collect data on beneficial ownership and make it publicly available.

In general, the types of business registry information made available to the public vary little across economies. The names of a company's directors, for example, are publicly available in 92% of high-income economies covered by Doing Business; this figure is only slightly lower in low-income economies (84%). For other categories of information, however, public access is not equally provided across economies. In 75% of high-income economies, for example, one can verify the number and type of company shares. This information can be publicly accessed at business registries in fewer than half of low-income economies. Similarly, while businesses' annual accounts are available for public consultation in most high-income economies, these are available in only 10% of low-income economies. Registries in manv developing economies either do not require companies to file annual accounts with the business registry or provide limited access to businesses' annual accounts. As a result, the economy may be negatively impacted as poor quality corporate governance regimes can restrict access to information and reduce investment returns.8

Some kinds of business data are more accessible than others. In general, public access is greater when the information available is considered less sensitive. Basic data such as a company's type of activity or year of incorporation can be found easily in most economies, but for business reasons some companies

may prefer not to disclose their annual returns or annual accounts.

HOW IS INFORMATION MADE AVAILABLE TO THE PUBLIC?

During the past decade government agencies around the world have explored ways to increase business registry transparency. The need for access to corporate information in the name of greater transparency pushed many economies to digitize their business registries and publish data online. By allowing around-the-clock, online access to registry information, the need for personal visits has been reduced, significantly enhancing the utility of these registries.

Where company details can be searched remotely, information and transaction costs are reduced. Basic information underlying potential trade or business dealings—for example, whether an entity has the legal authority to commit to an export contract or whether a particular company is in good financial standing—can be obtained quickly. The majority of the business registries in the economies covered by *Doing Business* share some company information online. Business registries in OECD high-income

economies publish most of the information collected on their websites.

The business registry information most widely available online includes the name of the company, its identification number, its legal address and the year the company was incorporated. The most basic information—the company name—is the information most commonly made available online. The names of existing companies are available online in 62% of economies covered by Doing Business, primarily because a company name must be verified before it can be registered as a new business. The business registries in all OECD high-income economies offer online company name search. In contrast, business registries in fewer than 10 economies in Sub-Saharan Africaincluding Nigeria and Rwanda—offer this service (figure 4.2). More detailed information—such as information on a firm's shareholders, directors or beneficial ownership—is less commonly made available online.

Information on a company's directors, shareholders and beneficial owners is particularly important because it allows both business representatives and private individuals to identify the ownership of companies with which they may choose to do business or invest. In some

Not available

OECD high income

Europe & Central Asia

South Asia

East Asia & Pacific

Middle East & North Africa

Latin America & Caribbean

Sub-Saharan Africa

0 20 40 60 80 100

Share of economies offering name search, by method (%)

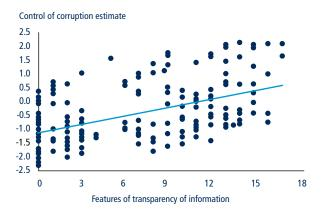
In person

FIGURE 4.2 Company name search is mostly done in person in Sub-Saharan Africa

regions, however, this information is either not available or can only be obtained in person. In South Asia, for example, business registries in 75% of economies only allow information about shareholders to be made available in person. In contrast. less than 20% of economies in Europe and Central Asia require that those seeking this information appear in person at the business registry; in the vast majority of economies in this region, shareholder information can be obtained online. In Sub-Saharan Africa, business registries in 77% of economies do not make the names of registered companies available online. In East Asia and the Pacific, onethird of economies do not publish the legal address or the names of company directors online. This type of information would allow a company, before doing business with an individual, to verify, for example, whether that person is a legitimate company representative.

Even when business registry information is published online, it is not always provided free of charge or made easily searchable. In many economies, online access to company information is only available after preregistration or the payment of a subscription fee, limiting the information to those people who can pay for it. In contrast, Denmark and the

FIGURE 4.3 Higher levels of transparency at the business registry are associated with higher overall levels of transparency in an economy



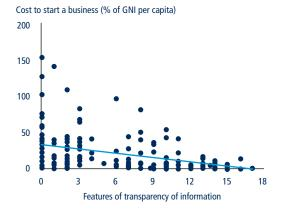
Sources: Doing Business database; Worldwide Governance Indicators (https://www.govindicators.org), World Bank. Note: The Worldwide Governance Indicators control of corruption indicator captures perceptions of the extent to which public power is exercised for private gain, including both petty and grand forms of corruption, as well as "capture" of the state by elites and private interests. Estimate gives the economy's score on the aggregate indicator in units of a standard normal distribution, ranging from approximately -2.5 to 2.5, with higher values representing lower corruption perceptions. The features of transparency of information range from 0 (not transparent) to 18 (transparent). The sample includes 189 economies covered by both Doing Business and the control of corruption estimate (data on control of corruption estimate not available for San Marino). The relationship is significant at the 1% level after controlling for income per capita.

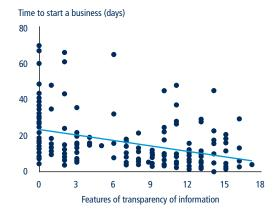
United Kingdom publish their entire business registry database free of charge.⁹ The presentation of the information can also be a barrier. If data are available only through record-by-record searches, for example, a person must begin their search with the company name or identification number to access information about it.

HOW IS TRANSPARENCY OF INFORMATION ASSOCIATED WITH EFFICIENCY AND CORRUPTION?

Business registries facilitate the operation of firms in the formal economy and they are often the first public institution

FIGURE 4.4 The time and cost to start a business tend to be lower in economies with higher transparency of information at the business registry





Source: Doing Business database.

Note: The cost of starting a business is recorded as percentage of GNI per capita. The time required to start a business is recorded in calendar days. The features of transparency of information range from 0 (not transparent) to 18 (transparent). Samples include 185 and 184 economies after the five highest cost estimates and the six highest time estimates are removed as outliers, respectively. The relationship between the cost of starting a business and the features of transparency of information is significant at the 1% level after controlling for income per capita. The same applies when the analysis is done using the time to start a business.

with which entrepreneurs interact. This first interaction can have a formative impact on the entrepreneur's perception of the efficacy of the public administration. Indeed, the level of transparency and trust in an economy has been shown to be highly correlated with the level of transparency of information at the business registry (figure 4.3). When business registry information is easily accessible and can be searched remotely, it can facilitate business transactions by removing unnecessary steps and reducing transactions costs.

The level of transparency of information at business registries is also associated with the time and cost to start a business. Data show that, on average, economies with greater transparency of information tend to have faster and less costly processes for starting a business (figure 4.4). In economies where official information on how to incorporate a business is not made readily available, entrepreneurs may have to seek legal advice from third parties or visit various government offices to find reliable information. In contrast, when the information is consolidated and easily obtained, entrepreneurs can spend less time and money finding it; they can dedicate more time to running their business.

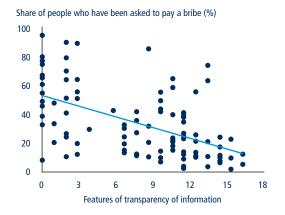
Transparency can be approached from multiple aspects. Beyond providing readily available and reliable information about existing companies, it is important that entrepreneurs can openly access information about the requirements to establish a business (such as a list of required documents, fee schedules and services standards). When public access to information on company incorporation requirements is limited, it can represent a substantial obstacle to entrepreneurs who want to start a business. However, when transparency is a priority for business registries and all requirements are made public, more firms are able to enter the formal sector. If anyone can easily obtain transparent information before a business transaction, it can increase the ability of companies to conduct proper Know-Your-Client procedures, raising the level of trust in transactions and counterparts. Easy access to relevant information is also correlated with increased transparency of interactions with public officials. Doing Business data show that economies with transparent business registries tend to have lower incidences of bribery, both asked and given (figure 4.5). Transparent information provides citizens with the data they need to hold their counterparts accountable and improves trust in public agencies (including business

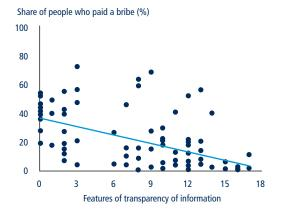
registries), particularly when transparency is conveyed on multiple levels (such as clearly stating business registration fees and the expected time to receive incorporation documents).

CONCLUSION

The transparency of the information provided by the business registry plays a vital role in an economy. Transparent business registries reduce information asymmetry among entrepreneurs and broaden the pool of potential investors by reducing the need for personal connections. Transparency can also raise the accountability of public officials and strengthen trust in public agencies. In the past decade, government agencies around the world have used technology to increase the transparency of public services. Technology can be utilized by governments to improve transparency of company ownership and the procedures to start a business. This case study has shown that the public availability of information on company ownership and starting a business is associated with an increase in an economy's overall level of transparency, an increase in the efficiency of business registration and a decrease in bribery.

FIGURE 4.5 Levels of bribery tend to be lower in economies with higher transparency of information at the business registry





Sources: Doing Business database; Transparency International database (https://www.transparency.org).

Note: The features of the transparency of information range from 0 (not transparent) to 18 (transparent). The samples include 100 and 89 economies covered by both the Doing Business database and the Transparency International database. The relationships are significant at the 1% level after controlling for income per capita.

NOTES

This case study was written by Cyriane Coste, Frederic Meunier, Nadia Novik, Morgann Reeves and Erick Tjong.

- 1. ASORLAC, CRF, ECRF and IACA 2016.
- 2. De Simone and Fagan 2014.
- 3. Klapper, Laeven and Rajan 2006.
- 4. Malesky, McCulloch and Duc Nhat 2015.
- 5. Diamond and Verrecchia 1991.
- 6. Palstra 2014.
- 7. Accessibility to 14 types of business information is included in this case study. These are the following: name of company, name of directors, name of shareholders, name of beneficial owners, articles of association, year of incorporation, company identification number, legal address, physical address, type of activity, annual accounts, annual returns, capital structure and corporate structure. In addition, the documents to start a business, fees, service standards and statistics are also included.
- 8. Bradley 2003.
- 9. Quintanilla and Darbishire 2016.

Dealing with Construction Permits

Private sector participation in construction regulation

The world has witnessed an unparalleled expansion of cities in recent decades. The urban population of developing economies is projected to double by 2030, while the area covered by cities could triple.¹ In tandem with this trend, the construction industry is forecast to grow by more than 70%,² reaching \$15 trillion by 2025.³ With the population of cities rising around the world, municipal authorities are struggling to keep up with increased demand for their services. In developing economies, in particular, building departments operating under tight budgets and resource constraints are finding it increasingly difficult to enforce building codes, ensure that quality standards are met and adhere to efficient service delivery processing times.

In some economies, local municipalities have partnered with the private sector to supplement their strained capacity to oversee construction. However, faster and more efficient services provided by third-party inspectors inevitably cost more. Doing Business data show that the need to hire qualified third-party professionals on construction projects raises the cost of regulatory compliance by 1% on average in lower-middle-income economies and by 1.3% on average in upper-middle-income economies. The average cost of regulatory compliance in low-income economies without thirdparty involvement is 7.8% lower: the tradeoff is that it takes longer than in those with third-party involvement.

The use of independent, private-sector entities in construction regulation has provided a conduit for the increased participation of the private sector in the regulatory process and—when appropriate safeguards are in place—has offered an innovative way of addressing regulatory gaps. Low compensation for public sector regulators has resulted in a scarcity of qualified building professionals in

local governments. Hiring private sector experts has addressed this critical gap while improving the efficiency of the regulatory process. When it solicits the experts of private third-party engineering and architectural firms, the public sector taps into specialized skills that enable more robust compliance checks. These firms play a key role in monitoring the enforcement of building regulations and ensuring adherence to adequate standards of quality control at various stages of construction.

Initially pioneered in high-income economies—such as Australia, Japan and the United Kingdom—the trend toward involving private third-party engineers or specialized construction firms in public service delivery has been gradually gaining traction in lower-middle-income and upper-middle-income economies. Modern construction systems increasingly involve licensed or approved private engineers or firms, often enabled by the municipality and local enforcement agencies, to fulfill a building control function. Indeed, data show that 93 out of the 190 economies covered by *Doing Business* use

Doing Business 2018



- Involving private sector engineers or firms in construction regulation is a trend that has been gaining traction in economies around the world.
- Some form of private sector participation in construction regulation is employed in 93 of the 190 economies covered by Doing Business.
- Private sector participation in building regulatory processes has shown positive results in achieving regulatory goals.
 However, the delegation of authority from the public to the private sector has generated significant challenges.
- Economies that employ some form of private sector involvement in construction regulation tend to have more efficient processes and better quality controls. Yet, they also exhibit higher costs and a propensity for conflicts of interest.
- The policy choice to integrate private sector entities in construction regulation should be accompanied by appropriate safeguards that favor the public interest over private profits.

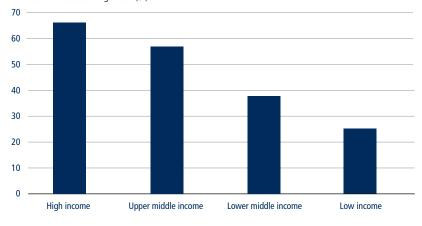
some form of private third-party service in construction regulation. Of high-income and upper-middle-income economies, 66.1% and 56.9%, respectively, use third-party services in construction regulation, while 37.7% of lower-middle-income economies use third-party services. In contrast, only 25% of low-income economies make use of private third-party services in construction regulation (figure 5.1).

THE PRIVATE SECTOR'S ROLE IN CONSTRUCTION REGULATION

Over the past two decades, several models of private sector participation in building regulatory processes have emerged in economies around the world. Private participation in construction regimes can range from a very limited role for the private sector—such as in the Arab Republic of Egypt, where the Syndicate of Licensed Engineers merely certifies the qualifications of the supervising engineer-to a more comprehensive role where a private firm has complete authority over the entire process—such as in Australia, where private building surveyors directly oversee building design, control and inspection. In the United Kingdom, builders are given the option of either working with an approved private inspector or completing the required procedures with the public authorities. In other economies, such as France and the Republic of Congo, building controls are associated with an insurance-driven regulatory regime in which insurance and warranty firms engage private inspection firms in third-party reviews. While these two economies share the same insurance regime, there is a large disparity in terms of their performance on the quality control index, where France scores significantly higher than the Republic of Congo. At least two parties are held liable for any construction failure for a period of 10 years in 32% of high-income economies allowing third-party involvement, but this figure falls to just 9% for

FIGURE 5.1 Private third-party services are more commonly used in construction regulation in high-income and upper-middle-income economies

Share of economies using private third-party services in construction regulation (%)



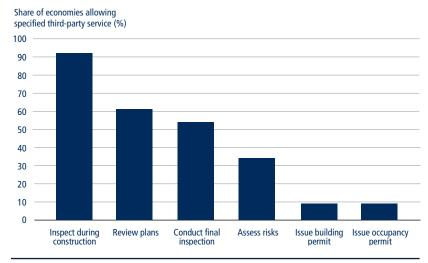
Source: Doing Business database.

low-income economies. Under this legal framework, only buildings deemed safe by independent third-party entities can be insured by an insurance company.

The degree to which the private sector is engaged in regulatory activities varies significantly across economies (figure 5.2). However, the primary function of private third-party entities involved in construction regulation tends to focus on

building inspections during project execution, as is the case in 92% of economies with private participation mechanisms. Of these economies, 61% engage private entities in reviewing building plans, 54% in conducting final inspections upon the completion of construction and 33% in conducting risk assessments of projects. Nonetheless, the issuance of building and occupancy permits remains largely under the purview of local authorities with only

FIGURE 5.2 Almost all economies employing private-sector regulatory support allow third-party inspections during construction



9% of economies delegating these regulatory roles to the private sector.

BENEFITS OF THIRD-PARTY INVOLVEMENT IN CONSTRUCTION REGULATION

Economies can reap numerous benefits when private sector involvement is carefully implemented within a coherent regulatory framework. In most EU economies, there has been a complete shift from public to private governance mechanisms in building regulation, reflecting a desire to improve the quality of regulation, reduce the administrative burden for applicants and support a greater focus on risk mitigation.⁴

Public-private collaboration on construction regulation has shown positive results including improved compliance with building regulations, more rigorous quality control throughout the project lifecycle and better processing efficiency. Doing Business data show that private third-party involvement is associated with better building quality in construction as measured by the building quality control index.5 Private sector involvement in construction regulation can support the enforcement of building codes and other applicable regulations. It effectively promotes compliance with the existing legal framework, particularly in economies where clear, transparent rules and specific technical instructions are prescribed.

Economies that integrated the private sector into regulatory functions decades ago have seen notable improvements in building quality control. Japan, for example, suffers from an extremely high exposure to natural hazards such as typhoons and earthquakes. The authorities reformed building regulations in 1998 by introducing private third-party services to significantly expand its capacity to carry out building inspections. By doing so, it managed to increase the rate of final inspections to more than 90% in 2016

compared with just 40% before June 2000. By establishing a successful regulatory system that relies on third-party checks, Japan increased its capacity to detect deficiencies in building design and construction, offering timely and appropriate remedies. Private third-party firms now play an instrumental and dominant role in inspection works (figure 5.3).

Similarly, to improve the energy efficiency of its large stock of new buildings, in 2005 the Chinese government introduced an innovative private third-party mechanism to carry out compliance checks of green building code provisions, effectively tapping a vast and readily-available pool of private sector expertise. Five years after the reform, compliance rates with regulatory requirements had effectively doubled.⁶

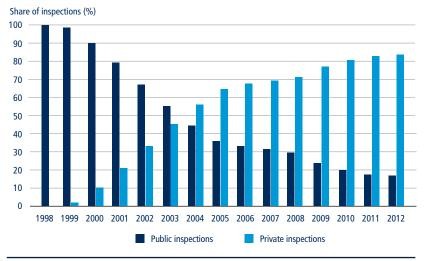
The former Yugoslav Republic of Macedonia initiated sweeping construction reforms in 2007/08 mandating the use of private engineers licensed by the Chamber of Engineers to undertake independent building plan reviews. Since then, FYR Macedonia has seen significant improvements in the efficiency of construction regulation as measured by *Doing Business*. The tradeoff has been an increase

in regulatory cost (figure 5.4). Even the Netherlands—one of the few EU economies that has maintained exclusive public enforcement of building regulation—is now preparing to shift toward a more hybrid system of enforcement involving private third-party mechanisms.

Introducing private third-party involvement in construction regimes can also expand regulatory capacity through efficiency gains. The use of private sector third-party services allows for the flexibility to hire specialized expertise that is usually scarce in local municipal governments, particularly in low- and middle-income economies. Local governments are often subject to hiring restrictions and operate with less competitive pay scales that limit their capacity to hire well-qualified staff or contain the high level of staff turnover. These limitations are usually compounded by a wide range of factors, including inadequate local tax bases to fund service delivery, limited transfers from national governments and institutional capacity constraints.

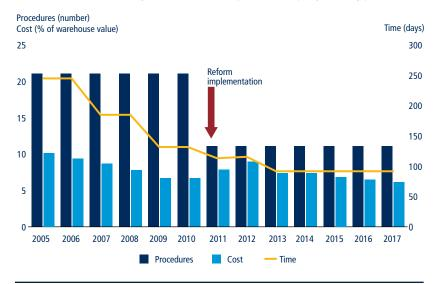
Doing Business data show that the process of dealing with construction permits tends to be faster in economies with private participation in construction

FIGURE 5.3 Private third-party inspection firms have become instrumental players in Japan



Source: Japan, Ministry of Land, Infrastructure, Transport and Tourism database (http://www.mlit.go.jp).

FIGURE 5.4 FYR Macedonia reduced the number of procedures and time it takes to build a warehouse following the introduction of private third-party building plan review



Source: Doing Business database.

regulation. High-income economies employing private sector regulatory support experience time savings of up to 60 days on average compared to economies that do not rely on third-party participation. Private sector involvement in building control activities has the potential to promote administrative efficiency, which in turn results in favorable economic outcomes. A study of the economic impact of expediting permit processing reveals that improving administrative efficiency results in a 16.5% increase in property tax collection, a 5.7% increase in construction spending and a 0.6% increase in the rate of financial return for the investor.7 In contrast, regulatory delays could undermine the profitability of building projects,8 adding a financial burden that amounts to 5% of total construction costs incurred by developers9 and reducing the likelihood of further investment.

Economies with the least efficient construction permitting procedures have enforcement systems that rely exclusively on public authorities. Conversely, some economies that have transitioned from a public approach to a more open system involving partnerships with the private sector have experienced significant

gains in efficiency. The planning office in Bogotá, Colombia, for example, reduced the average time needed to process a construction permit from three years in 1995 to 73 days in 2012 after it began using private professionals to carry out plan reviews and issue building permits. Given the successful integration of third-party professionals in building control activities, the authorities are now considering extending the use of specialized engineers to building inspections, which remain under the jurisdiction of local public officials.

CHALLENGES OF THIRD-PARTY INVOLVEMENT IN CONSTRUCTION REGULATION

Models of private sector participation in construction regimes vary. While third-party involvement in construction regulation can facilitate doing business in the construction industry by reducing the burden on local authorities, it comes with tradeoffs—including higher construction costs. Privatization of public services should be implemented carefully, with due regard to standards

of transparency and accountability. The delegation of such a key regulatory mandate to the private sector should always be coupled with strict oversight safeguards designed to hold public interest above private profits.

For the private sector to successfully assume such an important regulatory role, a robust vetting system should be in place. Private third-party entities carrying out controls on construction are entrusted to promote compliance with building codes and regulations and enforce rigorous safeguards in favor of the public interest. For such an arrangement to work as intended, the public sector should regulate private third-party professionals and firms. Public sector agencies do so by enforcing professional certification criteria that render individuals and firms eligible to take on a regulatory mandate. Insufficient qualifications of private individuals or firms would undermine the objective of such a regulatory mechanism as the quality of service provided by these professionals would fail to meet the required standards of safety.

Economies with third-party involvement in regulatory functions often adopt specific standards of eligibility for private sector entities to be able to fulfill such a critical regulatory role. These standards typically include a minimum number of years of professional experience, certification by a recognized professional body and proof of performance on previous contracts. When private certification requirements were not properly implemented in New Zealand in the 1990s, the authorities quickly abandoned the shift to private sector building controls and reverted to the traditional public sector regulatory role. New Zealand's attempt to adopt third-party inspections failed due to the lack of strong regulatory safeguards. This resulted in the "leaky building syndrome." In 2008, the cost to repair 42,000 leaky buildings was estimated around 11.3 billion New Zealand dollars (approximately \$8.3 billion).10 Third-party involvement in construction regulation holds the

promise of improving the regulatory framework, but it could also result in unintended adverse consequences if inadequately implemented. Although 22.2% of high-income economies with third-party involvement covered by *Doing Business* have standard eligibility requirements—including number of years of experience, a university degree and proof of performance on similar projects—only 3.3% of low-income economies require these standard qualifications.

Certifying agencies are mandated with monitoring the enforcement of professional standards. Government agencies represent the largest share of certifying bodies (68.5%) in those economies covered by Doing Business, followed by the national order of engineers (19.6%) and other independent bodies (13%) (table 5.1). In the United States, professional certification for third-party services is provided by the International Code Council (ICC), a non-governmental organization. Japan and China, by contrast, host this important function under central ministerial authorities.11 The United Kingdom has mandated an independent organization—the Construction Industry Council—to administer the registration system for Approved Inspectors (Als).

Having strict qualification standards in place is an essential and necessary element of a third-party regulatory regime, but this alone is insufficient to ensure that qualified professionals are delivering a satisfactory service. Special attention should be given to the effective enforcement of these professional certification

TABLE 5.1 Distribution of certifying bodies for third-party entities involved in construction regulation

Certification agency for third- party entities in construction	Number of economies
Government	63
Order of architects or engineers	18
Other independent body	12

Source: Doing Business database.

requirements. This may entail the introduction of oversight mechanisms, a liability and insurance regime and a disciplinary framework that accompanies the transfer of regulatory authority from public officials to third-party entities as part of an essential quality assurance mechanism of third-party providers. China, for example, directed the Ministry of Housing and Urban-Rural Development to certify private third-party companies to carry out compliance checks of green building code provisions. The ministry maintains a comprehensive online public database that contains information on certified third-party firms. It requires the management of construction inspection companies to maintain accountability and quality of service, enforcing penalties when violations are discovered by regular inspections of third-party firms.

When the regulatory framework clearly defines the roles and responsibilities of private service providers, third-party entities are aware of their rights and obligations under the law and can exercise their authority within a legally transparent environment. Furthermore, accountability provisions governing conflicts of interest should be put in place to minimize their incidence and promote unbiased and independent regulatory control. Regulations in 76% of economies that make use of thirdparty inspectors explicitly require the independence of third-party inspectors; they should have no financial interests in the project and should not be related to the investor or builder.

Without strong liability and insurance regimes and rigorous professional certification mechanisms, third-party involvement in construction regulation can become inefficient or fail to ensure high quality building standards. Moreover, builders could incur the high costs that often accompany private-sector regulatory control without fully benefiting from the advantages that this control is intended to offer. Some economies regulate the cost of such services to

acceptable levels by enforcing fee schedules (within suggested industry guidelines) or by requiring fewer external professionals to be engaged by investors or local construction companies. In the Republic of Korea, for example, an independent third-party may not charge more than 1.29% of the estimated construction cost, in accordance with the Regulation for Scope of Architect Services and Fee Standard. In other economies, the local building authority either conducts all construction oversight or absorbs the cost of engaging external third-party professionals in the process through outsourcing. In South Africa, local authorities can temporarily appoint external building inspectors to conduct inspections on behalf of the local authority.

CONCLUSION

Sound construction regulation can save human lives, improve health and safety and support a prosperous and sustainable building sector and economy.¹² It can help facilitate doing business by safeguarding lucrative investments, strengthening property rights and protecting the public from faulty building practices. Private sector involvement in the enforcement of building regulations has shown positive results in achieving regulatory goals.¹³ However, several challenges should be addressed before a policy of private sector involvement in construction regulation is pursued. The transfer of authority from the public to the private sphere could undermine the public interest. Public-private collaboration in building regulation has delivered successful results when authorities have enforced strict qualification requirements, effective oversight mechanisms and provisions on conflicts of interest, among other fundamental safeguards. A wealth of peer experience accumulated over the past 20 years is now available to economies considering integrating third-party entities in construction regulation.

NOTES

This case study was written by Baria Nabil Daye, Marie Lily Delion, Imane Fahli, Thomas Moullier, Keiko Sakoda, Jayashree Srinivasan and Yelizaveta Yanovich.

- 1. UN-Habitat 2016.
- 2. Moullier 2013.
- 3. Global Construction Perspectives and Oxford Economics 2013.
- 4. Meijer and Visscher 2005.
- 5. For more on the building quality control index, see the data notes.
- As reported by the American Council for an Energy-Efficient Economy. http://aceee.org /research-report/i121.
- 7. PricewaterhouseCoopers 2005.
- 8. Wrenn and Irwin 2015.
- 9. Hsueh 2010.
- 10. Lovegrove 2016.
- The Ministry of Land, Infrastructure, Transport and Tourism (MLIT) in Japan and the Ministry of Housing and Urban-Rural Development (MoHURD) in China.
- 12. Van der Heijden 2009.
- 13. Moullier 2017.

Registering

Using information to curb corruption

Transparency is a key element of the quality of land administration systems. Transparency eliminates asymmetrical information between users and officials with respect to services provided by the land administration, thereby increasing the efficiency of the real estate market. Transparent systems also strengthen public confidence in governments and facilitate substantial reductions in the cost of doing business.

In 2013 Transparency International reported that one in five users of land services globally claimed to have paid a bribe for services such as registering a land title or obtaining updated property ownership information. The prevalence of bribery in the land sector creates a substantial informal cost for those trying to register or transfer land. For those unable to afford illegal payments, it can also reduce access to land administration services, hindering property registration and increasing land tenure informality. In addition to bribes, corruption can take the form of land record fraud or alteration, land document forgery and multiple allocations of the same plot of land. Officials may also leverage their position to benefit from parties with an interest in acquiring, disposing of and developing land.1

Integral components of a transparent and efficient land administration system include easy access to clear and credible information on property ownership, open public access to information on procedures and fees for public services as well as active public dissemination of regulations affecting land rights. These measures can reduce corruption and increase accountability of land administration authorities.²

As a component of its registering property indicator set, *Doing Business* has measured the transparency of land administration systems for the past four years.³ This research has focused on whether information concerning the ownership and physical location of a property is public, whether essential information on the property transfer process is made accessible, if there is an independent and specific complaint mechanism to respond to issues raised by land registry users and whether statistics on property transfers in the largest business city of an economy are published.⁴

Since 2013, 25 economies have improved transparency by launching websites, publishing fee schedules, setting time limits and implementing specific complaint mechanisms. Senegal introduced a comprehensive website for its land administration system, which includes a list of procedures, required documents, service standards and official fees to complete any property transaction.5 Similarly, Qatar and Guyana have increased transparency in their land administration systems by expanding web-based land administration portals to include dedicated and comprehensive sections on the services provided.6,7

Doing Business 2018



- Transparency of information provided by land administration systems can reduce transaction costs and facilitate investment in immovable property.
- In economies where information on fee schedules and documentary requirements is easily available, the process of completing property transfers tends to be more efficient.
- Since 2013, 25 economies have become more transparent by launching websites, publishing fee schedules, setting time limits and implementing specific complaint mechanisms.
- In 51 economies, the only way to obtain information about documentary requirements for property registration is by having an in-person interaction with a public official.
- Property-specific and independent complaint mechanisms are not common around the globe, indicating an area for improvement to increase transparency.
- A transparent land administration system reduces opportunities for corruption.

ACCESS TO INFORMATION DURING DUE DILIGENCE

Information on the property, the parties and the transfer process is fundamental for a property transaction to occur. Buyers and sellers will only be able to make informed decisions when this information is widely available, either at a low cost or free of charge. The parties should know the costs, required documents and the expected duration of the transfer process before the transaction takes place. Although these conditions are necessary for a sound land administration, whether an agency can deliver its services with efficiency and accountability depends on other variables such as the capacity and reliability of its infrastructure.

Around the world, 158 economies publish fee schedules for services offered at the land registry. If a fee schedule is public, it is also likely to be available online. In 131 economies, this information can be accessed through a dedicated website. Although the use of online platforms is common in high-income economieswhere 80% publish fees on websitesonly a third of low-income economies have such portals. One example is Zimbabwe. In 2016, the economy launched an official website that includes a list of documents and fees required to complete a land transaction, as well as a specific time frame for delivering legally-binding documents proving property ownership.

The documentary requirements for land registration should also be made available to the public. Parties involved in a property transaction can streamline their interactions with the agency in charge of property registration if they know beforehand what documents they will be required to submit. This greatly reduces the risk of unforeseen delays or obstacles to submitting a property transfer—including the incidence of informal payments. When the list of required documents is public and complete, for example, the likelihood that the parties would be requested to come back with additional documents is reduced, expediting the registration process.

Transparency of documentary requirements may also simplify a transaction by potentially reducing the need to resort to third-party professionals to prepare a property transfer application (figure 6.1). In 51 economies, the only way to obtain information about documentary requirements for property registration is by having an in-person interaction with a public official. In Zambia, for example, where the list of required documents is not publicly available, a lawyer is hired to complete most of the property transfer steps for a commercial warehouse, costing an entrepreneur an additional 2.5% of the property value.

To promote full transparency, in addition to document and fee schedules, all services provided by land registries—such as title search, ownership certificate or

transfer of ownership—should be clearly specified, including the timeframes for their completion. This allows the public to know beforehand what level of service they can expect to receive, how much it will cost and how long it will take. Moreover, by providing clear public guidelines, governments set the standard for accountability of services offered by their land administration systems. Land registry services that lack established timeframes for completion can foster corruption in the form of bribes. An official might purposely delay registration, for example, to encourage clients to make facilitation payments to accelerate the process. Furthermore, in the absence of enforced time limits, land registry users are unable to monitor the status of their transactions.

Service standards at land registries are rare. Land registry users are not aware of any specific time limits promulgated by law in 122 economies covered by *Doing Business*. In addition, economies that do not establish service standards, such as specific time limits, tend to complete property transfers less efficiently (figure 6.2).

The Land Revenues Office charter, published in June 2013 by Nepal's Department of Land Reform and Management, provides a good example of how to set effective time limits. The charter contains a comprehensive list of services provided by the Land Revenue Office, the list of documents needed to

FIGURE 6.1 Transparency in land systems can bring efficiency gains





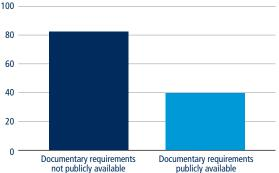
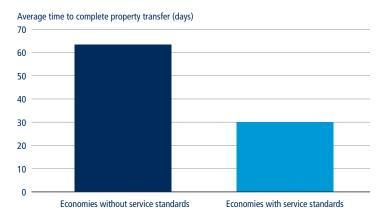


FIGURE 6.2 Economies that publish effective time limits tend to be more efficient in completing property transfers



Source: Doing Business database.

complete each service, the applicable fees and the effective deadline within which the agency commits to deliver specific services. Similarly, the government of Thailand established a one-day service standard to register property transactions. To comply with this commitment, the number of staff is determined based on the average number of transactions, preventing delays.⁸

ACCESS TO INFORMATION DURING A PROPERTY TRANSACTION

Land administration is defined by the United Nations Economic Commission for Europe (UNECE) as "the processes of determining, recording and disseminating information about the ownership, value and use of land when implementing land management policies." One of the major roles of a land registry is to make land transactions public. By doing so, it safeguards the interests of all parties involved in sales or leases.

When parties engage in a property transaction, it is essential that they obtain legally reliable information regarding the actual property involved in the transaction. The availability of information on the property—as well as

its owners or creditors—helps to eliminate uncertainty over property rights or obligations that may encumber the property. In the absence of any public records or any related rights to a property, the transaction costs can become overwhelming, risking that ownership becomes untraceable.

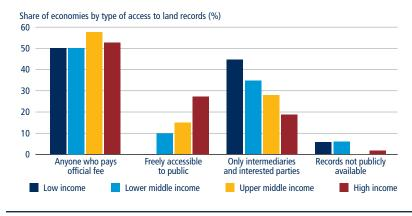
In 127 of the 190 economies covered by *Doing Business*, the information recorded by the land registry is openly available to the public. In the remaining economies, mainly because of privacy concerns, only owners or third parties who prove legitimate interest can access the information

kept in the land registry. In those economies, parties must hire an authorized professional to obtain ownership information, making the process more burdensome. In both cases, the agency in charge of registering immovable property can reject applications to access and retrieve ownership information on a discretionary basis. Public access should be embedded in land administration systems.

Among the economies covered by *Doing Business*, more than 70% of upper-middle -income and high-income economies make information on property ownership available to the public, whether for a nominal fee or free of charge. By contrast, only 50% of low-income economies open their records on land ownership to the public. Globally, information about land ownership is restricted to intermediaries and interested parties in 31% of economies. In 27 out of 190 economies—including Chile, Poland and the United States—this information is freely available (figure 6.3).

Because cadastral maps do not usually contain any personal information about the property owner, privacy concerns do not typically impact mapping agencies. However, the number of economies offering open access to maps is similar to the ones with open ownership information.¹⁰ Overall, among the economies covered by *Doing Business*, 33% do not

FIGURE 6.3 Citizens in low-income economies have limited access to land ownership information



make information on land boundaries publicly available. Sweden, on the other hand, has an online system allowing anyone to freely access property ownership information and maps dating back 400 years.¹¹

ACCESS TO INFORMATION AFTER COMPLETION OF A PROPERTY TRANSACTION

After property transactions are completed, it is important to provide citizens with a safe environment where they can register complaints. Unlike courts, an informal structure allows users to be more forthcoming about possible abuses, relieving the courts of additional cases. In addition to allowing citizens to contribute to a better business environment, an independent and specific mechanism for filing complaints would also help governments to track issues and respond accordingly.¹²

Such complaint mechanisms promote three desired outcomes. First, the rights of citizens are safeguarded against any sub-standard service—whether by mistake or fault-provided by the land registry. Consequently, citizens can expect the land registry to provide services in accordance with the applicable rules and service guidelines. Second, citizens can have more confidence in a land tenure governance system where information is transparent and the officials providing land transfer services are held accountable for their actions. Third, candid feedback can help improve the administrative tasks performed by the land registry, resulting in a higher quality of service.

Only 24 economies measured by *Doing Business* have established complaint mechanisms that improve the overall quality of land registries; half of these (12) are OECD high-income economies or East Asia and the Pacific economies. Such complaint mechanisms are not in place in any of the economies of South Asia or the Middle East and North Africa

(figure 6.4). Globally, 22 economies offer complaint mechanisms in their cadastre or mapping agency. *Doing Business* data suggest that this is one of the areas with the most room for improvement worldwide.

An independent and specific complaint mechanism is important in the fight against corruption. A study by Transparency International conducted in Burundi, Kenya, Rwanda, Tanzania and Uganda found that about 90% of respondents that encountered a bribery incident did not report it or make a complaint to any authority or official; the reasons differed from economy to economy. In Kenya, most of the respondents indicated that they did not know where to report the incident, while in Tanzania most felt that no action would be taken to resolve their complaint.13 As of June 2017 it was possible to file a complaint online in only 19 economies covered by Doing Business. The Singapore Land Authority recently introduced a web portal to file complaints about any issues related to their services. The Swedish Land and Cadastral Authority introduced a new mechanism for filing complaints regarding errors identified on maps of land plots.14 Similarly, Guatemala and Vanuatu have successfully implemented alternative offline solutions. In Guatemala, an agency within the public ministry investigates claims related to the land registry. In 2014 Vanuatu appointed the first Land's

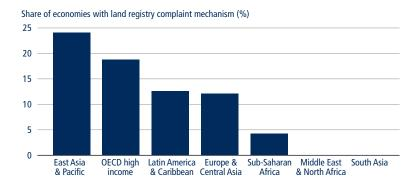
Ombudsman, an official responsible for following up on all complaints, whose duty is to report to the lands ministry as well as the client within 30 days.

Governments can keep their stakeholders engaged by collecting and publishing statistics on land transactions. Transaction statistics benefit regulators as well as the real estate sector, serving as a data analysis tool for policy makers to monitor the real estate market. Currently, 122 economies covered by *Doing Business* publish statistics on land transactions. In Japan, for example, data on land transactions are published monthly at the municipal level. In the United Arab Emirates, numbers on land transactions in Dubai are compiled daily and published on the land registry's web portal.

REDUCING OPPORTUNITIES FOR CORRUPTION THROUGH TRANSPARENCY

Transparency in a land administration system provides a defense against bribes intended to expedite the process of registering property, changing a title, acquiring information on land or processing cadastral surveys. Corruption in land administration can result in fraudulent land transfers, undermine public confidence in existing land rights while reducing investment and formal land

FIGURE 6.4 Most economies do not provide an independent and specific complaint mechanism for land registry issues



registration.¹⁵ Such corrupt behaviors spur inefficient land ownership, with land being owned by those most able to participate in corrupt activities.¹⁶

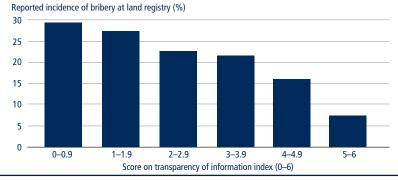
Furthermore, corruption and abuse of power can hinder the development of the real estate market. It can have adverse consequences on the business climate and economic activities by increasing the costs of doing business, thus undermining private sector confidence. High costs, together with inefficient procedures discourage people from registering land transactions, steering them instead into the informal land market. Corruption in land management can have a direct negative impact on business operations.

To be successfully deployed, full-fledged land reforms are time-consuming, costly, demanding an immense effort from governments and stakeholders. But a transparent land administration system—one in which all land-related information is publicly available, all procedures regarding property transactions are clearly documented and information on fees for public services is easy to access-minimizes the opportunities for informal payments and abuses of the system. Indeed, crosscountry data show that the greater the quality and transparency of a land administration system, the lower the incidence of bribery at the land registry (figure 6.5).

CONCLUSION

Transparency is one of the most important tools for combating corruption—it is the basic pillar of enhancing the quality of land administration.¹⁷ Moreover, rather than serving as a complementary tool, transparency should be considered as a key component when designing land policies. It is crucial that citizens have complete access to official land information, regulations and applicable fees. By establishing mechanisms that shield citizens from informal payments or other abuses, governments not only strengthen institutions but also increase the public's

FIGURE 6.5 A more transparent land administration system is associated with a lower incidence of bribery at the land registry



Sources: Doing Business database; Transparency International data (https://www.transparency.org/gcb2013).

Note: The analysis is based on data collected for the 95 economies covered in 2013/14 by both Doing Business and Transparency International's Global Corruption Barometer 2013. The relationship is significant at the 1% level after controlling for income per capita.

confidence in them. Having well-defined rules and standards—in addition to a safe environment to censure wrongdoing—is essential to ensure quality and efficiency in the administration of land tenure rights.

NOTES

This case study was written by Yuriy Valentinovich Avramov, Albert Nogués i Comas, Laura Diniz, Brendan Meighan, Esperanza Pastor Nunes and Geyi Zheng.

- 1. Kakai 2012; Obala and Mattingly 2014.
- 2. Zakout, Wehrmann and Törhönen 2006.
- For more information on the transparency of information index, see the data notes available at http://www.doingbusiness.org.
- In 11 economies with a population of more than 100 million as of 2013, *Doing Business* also collects data for the second largest business city.
- For more on Senegal's land administration system, see http://www.impotsetdomaines .gouv.sn/fr/demarches-affaires-domaniales -cadastres
- For more on Qatar's web portal, see https:// sak.gov.qa/.
- For more on Guyana's efforts to increase transparency in land administration, see http://minbusiness.gov.gy/doing-business/3 -how-to-get-property/.
- Zakout, Wehrmann and Törhönen 2006.
- 9. UNECE 1996.
- According to Doing Business data, 129
 economies provide for open access to maps
 recorded at the agency in charge of surveying
 privately held land plots, while 127 economies
 provide for open access to ownership
 information recorded at the land registry.
- For more information on Sweden's mapping, cadastral and land registration authority, see http://www.lantmateriet.se.

- 12. The registering property indicator set only considers dispute resolution mechanisms that (i) have been designed specifically to cover the services provided by the agency in charge of land registration and (ii) are managed by a body that is independent from the agency in charge. These requirements are essential in constituting an efficient, fair and legitimate governance system over land tenure rights.
- 13. Transparency International 2014.
- For more on Sweden's mechanism for filing complaints regarding errors identified on maps of land plots, see http://www.sla.gov.sg/.
- 15. Transparency International 2013.
- 16. Søreide and Williams 2014.
- 17. Peisakhin 2012; Rose-Ackerman 2004.

Doing Business 2018



- Since 2013/14, 19 economies have introduced reorganization procedures and another nine economies have improved their existing procedures.
 However, making them workable in practice can be challenging.
- France introduced a restructuring procedure—the procédure de sauvegarde (safeguard procedure) in 2005 to enable debtors to prevent economic and financial difficulties. Today, the procedure facilitates business survival in three out of four initiated cases.
- Slovenia brought its legal framework closer to international good practices in 2013. Greater access to the reorganization procedures for creditors has been accompanied by an impressive survival rate of viable companies.
- Although it took some time for stakeholders in Thailand to get accustomed to reorganization procedures, filings at the Central Bankruptcy Court increased steadily from 1% of total insolvency cases in 2011 to almost 9% in 2016.

Resolving

Insolvency

The challenges of successfully implementing insolvency reforms

Access to finance is key to the development of the private sector. Lenders need tools to assess not only the risk of non-repayment but also what happens if a debtor cannot repay debts as they mature. A good insolvency framework—one with clear rules, that efficiently rehabilitates viable companies and liquidates non-viable ones—provides entrepreneurs and lenders with tools to evaluate the consequences of a worst-case scenario.

Existing literature shows that legal protection of creditors and efficient enforcement are conducive to larger and more developed capital markets and that there is a link between insolvency reforms and access to credit.1 The specific features of an economy's insolvency regime and its enforcement are important aspects for the legal protection of creditors. Several studies show that reforms strengthening the insolvency framework may reduce the cost of credit, increase the level of credit and lower interest rates on large loans.² A study on the 2005 Brazilian bankruptcy reform found a reduction in the cost of debt together with a significant increase in the amount of total and long-term debt.3 A more recent study found that the same reform led to an increase in secured. loans, as well as an increase in investment and value of output in the years after the reform in Brazilian municipalities with less-congested courts.4 Another study shows that, across a sample of Organisation for Economic Co-operation and Development (OECD) countries, efficient bankruptcy procedures are associated with a higher proportion of new bank loans to large firms.5

Other studies show that insolvency reforms that introduce or promote reorganization procedures through the adoption of several international good practices

may decrease the failure rate of insolvent firms. Research on the 1999 Colombian bankruptcy reform shows that by reducing reorganization costs through, for example, streamlining the reorganization process and establishing mandatory deadlines on the length of proceedings, the new law enabled viable companies to reorganize and inefficient ones to liquidate (this was not possible before the reform).⁶

Doing Business tracks insolvency reforms across 190 economies. Since Doing Business 2005, 110 economies have introduced 205 changes aimed at facilitating the efficient resolution of corporate insolvency. This case study uses the specific examples of France, Slovenia and Thailand to illustrate successful insolvency reforms that can inspire similar efforts elsewhere.

HOW HAVE ECONOMIES REFORMED THEIR INSOLVENCY SYSTEMS?

Insolvency laws have traditionally focused on enabling the swift liquidation of insolvent companies while organizing the repayment of creditors. The focus of modern insolvency regimes has been to offer restructuring tools to companies that are economically viable but face temporary

financial distress in order to maintain the business activity. Recent reform efforts around the world have introduced this modern feature to insolvency frameworks while also allowing the speedy liquidation of nonviable businesses.

In 2013/14, the resolving insolvency indicators started measuring whether insolvency laws complied with certain international standards, including access to reorganization proceedings for debtors and creditors. Since then, the most common type of reform recorded by the indicators has been the introduction of or improvements to reorganization procedures. During this period, 19 economies introduced reorganization procedures and another nine economies improved their existing procedures.⁷

Providing creditors with greater access to and participation in insolvency proceedings has been another common area of reform. Economies including Cyprus, Jamaica, Kazakhstan, Mexico, Mozambique, St. Vincent and the Grenadines, Switzerland and Uganda have implemented reforms in this direction. Enabling creditors' meaningful participation in the process can make them more cooperative and less litigious, and it can result in shorter proceedings.

Many factors, however, can make it challenging to implement insolvency reforms. Doing so requires not only the adoption of an insolvency law or amendments to existing legislation but also changes to regulation to make the law workable in practice. An insolvency law often requires setting up new structures under the regulatory framework such as, for example, a professional body of insolvency administrators. Successful implementation also requires the buy-in and active participation of the judiciary.

WHAT DID SUCCESSFUL REFORMERS DO DIFFERENTLY?

Doing Business has recorded several notable insolvency reforms. However, France, Slovenia and Thailand were selected for this case study because they implemented insolvency reforms that brought them closer to internationally -recognized good practices—particularly through the introduction and improvement of restructuring procedures (table 7.1). There is also a significant amount of information available on the evolution of court procedures following these reforms. Business reorganization has become an increasingly utilized option for viable firms in financial distress in all three countries.

The case of France

Since the 1980s France has regularly assessed and updated its insolvency legal framework to encourage business rescue. In the mid-1980s-when the number of firms declaring bankruptcy doubled compared to the previous decade—liquidation was the only option available to companies in financial distress. The number of business liquidations rose from 11,000 in 1970 to 25,000 in 1984. Members of the legislature realized that some of these companies could have been saved had they been given the tools to restructure. The legislature subsequently adopted three laws in 1985 with the objective of saving viable businesses. A reorganization procedure, open to debtors in cessation of payments that had a prospect of survival, was introduced.

Many companies, however, still ended up stopping operations and being liquidated, mainly because they began the reorganization process when their financial situation was already severely compromised. In response, the government amended the insolvency law in 2005 to focus on preventing firms' economic and financial difficulties. A new restructuring tool—the procédure de sauvegarde (safeguard procedure)—was introduced. It allowed debtors that are facing difficulties (but which have not yet ceased payments) to apply for court protection while they negotiate a restructuring plan with creditors.

Contrary to initial expectations, the safeguard procedure was not widely used. When the procedure became available for the first time in 2006, only 509 safeguard applications were filed (compared to 16,046 judicial reorganizations and 31,045 judicial liquidations).8 One reason was that the criteria required to initiate the safeguard procedure were too strict. Debtors had to demonstrate that they were facing difficulties that would result in insolvency, which was challenging. Another reason was that the law did not clearly stipulate which party—the company managers or the court-appointed administrator—was responsible for the preparation of the safeguard plan, an issue which could deter managers from starting the proceedings.

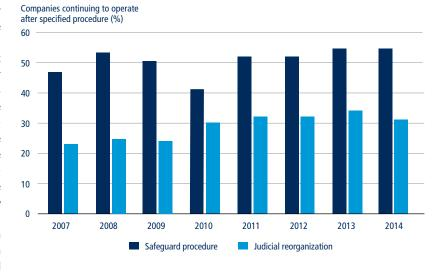
TABLE 7.1 France, Slovenia and Thailand successfully implemented insolvency reforms			
Country	Motivation	Reform content	Outcome
France	High number of bankruptcy cases; no possibility for companies to reorganize prior to the reform	Starting in 1985, introduced restructuring procedures with focus on preventing firms economic and financial difficulties	Increased number of initiated and successful reorganization cases
Slovenia	High number of insolvent companies as a result of the 2008 global financial crisis; features of restructuring procedures not suited; no preventive procedures available	Starting in 2008, introduced preventive restructuring procedure for medium and large-size companies and simplified reorganization procedure for micro and small-size companies; improved access to reorganization proceedings for creditors	Increased number of initiated and successful reorganization cases
Thailand	High number of non- performing loans in the context of the 1997 Asian financial crisis; no possibility for companies to reorganize prior to the reform	Starting in 1998, introduced reorganization procedure for corporate debtors; created specialized bankruptcy court	Increased number of initiated and successful reorganization cases

The insolvency law was amended again in 2008 to make the safeguard procedure more accessible and attractive to debtors by simplifying the eligibility criteria. Debtors had only to demonstrate difficulties—economic, financial, or legal —that they could not overcome, without having to define or qualify the gravity or extent of those difficulties. The 2008 amendment also made the procedure more attractive by clarifying that the managers of the company were responsible for preparing the safeguard plan with the assistance of the court-appointed administrator. Furthermore, in 2011 France introduced a procedure—the sauvegarde financière accélérée (accelerated financial safeguard)—under which a debtor can reach an out-of-court arrangement with a majority of its financial creditors and then initiate summary court proceedings to validate the agreement without negatively impacting non-financial creditors.

These changes led to a significant increase in the number of new safeguard procedures filed, to 1,386 cases in 2009. Since then the number of filings has risen steadily, to 1,620 new cases in 2014. Not only did the use of safeguard procedures increase, but three out of four cases terminated with an agreement with creditors to enable the company to continue operating (figure 7.1). However, the increased use of the safeguard procedure was accompanied by a significant number of filings for liquidation, which in 2014 amounted to 69% of all insolvency cases filed

By allowing viable companies to restructure and continue operating as going concerns, the amendments to the insolvency law aimed to support entrepreneurial risktaking and encourage enterprise creation. Insolvency reforms may have contributed in part to the surge in new businesses in France—525,000 companies were created in 2015, twice as many as in 2000. This growth underscores the connection made in the literature between sound insolvency systems and the level of entrepreneurship development as

FIGURE 7.1 A significant number of companies undergoing restructuring proceedings in France continue operating at the end of proceedings



Source: Deloitte and Altares 2016.

Note: Companies that continue operating include companies that adopted a reorganization or safeguard plan, or that were sold as a whole.

measured by the rate of new firm entry and entrepreneurship support.⁹

The case of Slovenia

The early 2000s were a period of significant reform in Slovenia as the country prepared to join the European Union in 2004. A new insolvency law was adopted in 2007, but it was insufficient to cope with the challenging economic and financial conditions brought on by the global financial crisis of 2008; many companies became insolvent. Firms suffered from over-indebtedness and had difficulties repaying their loans, leading to an increase in corporate non-performing loans to around 20% of total loans.10 Firms in Slovenia needed effective corporate restructuring procedures to guide the restructuring of their debt.

To address these needs and to bring the legal framework closer to international good practices, the government modified the corporate restructuring framework in 2013. The changes included the creation of a new pre-insolvency restructuring procedure for distressed medium and large-size companies to restructure their

financial claims, as well as a new simplified compulsory settlement procedure to offer a reorganization option for micro and small companies. A change was also made to the existing compulsory settlement procedure to enable creditors to initiate the reorganization of companies for the first time.

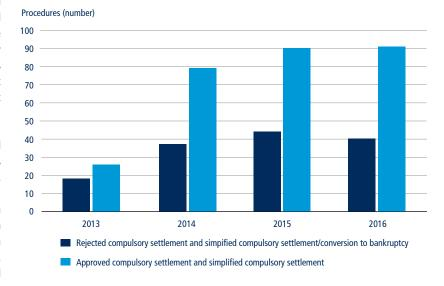
The procedures quickly became a popular option for debtors and creditors. In the first two years following the reform, the proportion of companies using one of the three procedures more than doubled, rising from 6% of total insolvency proceedings in 2013 to 14% in 2015.11 Microenterprises, however, underwent corporate liquidation proceedings in the vast majority of cases (96%) in 2016. Microenterprises have less capacity to face a reorganization and to secure resources to enable them to operate in a situation of financial distress. Despite these challenges, microenterprises have also benefited from the restructuring options. Indeed, the number of simplified compulsory settlement proceedings for the benefit of microenterprises increased from 59 cases in 2014 to 85 in 2016.

Creditors have progressively taken advantage of the enabled access to compulsory settlement proceedings granted to them in 2013; by 2016 they initiated almost one-third of all cases. During the same period, the number of successfully terminated reorganization proceedings increased significantly. In 2016, most ended with an approved settlement (figure 7.2).

One of the companies that benefited from the restructuring procedures was Pivovarna Laško, Slovenia's largest brewer. By the end of 2014, the company's total financial liabilities stood at 226.8 million euros (about \$268 million). It negotiated a restructuring plan with its creditors, which included a two-year debt rescheduling, the sale of shares in other companies and an intensive search for additional capital. Following the agreement, the company was bought by Heineken International BV, which committed to provide financial stability to the company. Following the sale of its assets in various corporations and entering into long-term loan agreements with Heineken, the company was able to repay its creditors in full in October 2015. Its value increased, the brewery was able to continue operating, saving hundreds of jobs.

Apart from increasing the likelihood of business survival—as shown by the rising number of successfully-terminated compulsory settlement and simplified settlement procedures—the insolvency reform may have contributed to broader positive economic effects. First, the level of entrepreneurship and company formation in Slovenia increased. One year after the reform was introduced, 6,243 new businesses were registered in Slovenia, the highest number in a decade (and similar to pre-crisis levels). Second, progress has been made in addressing Slovenia's high level of non-performing loans, which decreased from 15% of total loans in 2012 to 7.9% in 2016. While these results do not establish a causal relationship with the insolvency reform, they suggest that sound insolvency

FIGURE 7.2 Corporate reorganizations in Slovenia have become more successful over time



Source: Slovenia Ministry of Justice 2017.

regimes may encourage entrepreneurship and accelerate the speed of adjustment of non-performing loans.¹²

The case of Thailand

The 1997 Asian financial crisis prompted a major insolvency reform in Thailand. Non-performing loans had been increasing before the crisis, reaching a peak of 42.9% of total loans in 1998. Thailand's antiquated insolvency law needed to be revised and given the features necessary to perform. The 1940 Thai Bankruptcy Act established the procedure of judicial liquidation for debtors unable to meet their financial commitments. It relied on an agency within the Ministry of Justice the Legal Execution Department—to direct the proceedings. The only aim of the law was to organize the repayment of creditors through liquidation procedures; it did not offer a channel for viable companies to survive.

Amendments brought by the Bankruptcy Act of 1998 built on the existing legal and institutional framework. They introduced a reorganization procedure for corporate entities, giving insolvent debtors the chance to negotiate a reorganization

plan with creditors. A specialized bank-ruptcy court was established in 1999 to adjudicate cases. Also, the Business Reorganization Office (within the Legal Execution Department) was set up to administer new reorganization cases.

Considerable time was needed in Thailand for stakeholders to become accustomed to reorganization procedures. Finding expertise within Thailand to prepare reorganization plans proved challenging; it required the capacity to negotiate a plan with multiple creditors in a short period of time to return the company to profitability. Managers of companies in financial difficulties found it challenging to formulate a reorganization plan effectively. Debtors turned to large companies with foreign human capital that had expertise in drafting such plans. However, this approach was expensive, making reorganization procedures accessible to only a small number of large debtors.

As a result, in the years following the reform, the number of annual applications for reorganization was modest, averaging 30 to 70 (compared to approximately 700 annual applications for

liquidation).¹³ Realizing that the benefits of the procedure had to be explained to stakeholders, the government undertook outreach efforts. As local firms gained the necessary expertise to advise debtors during the reorganization process, reorganization practices progressively became more widespread in Bangkok. Consequently, all parties were able to experience the advantages of the new mechanism, enabling them to make use of it to save viable businesses. Together with a greater understanding of the law, reorganization filings rose to 3.5% of total insolvency cases in 2014 (from 1.1% in 2011).14 The share almost doubled in 2015 and continued to rise in 2016, when 8.5% of insolvency petitions received by the judiciary were reorganization cases (figure 7.3).

The rising use of reorganization proceedings in Thailand has driven an increase in the rate of successful reorganizations (that is, cases that end up with the approval of the reorganization plan, regardless of whether they continue operating in the longer term). The Central Bankruptcy Court's reorganization plan approval rate reached 25% in 2016, up from 20% in 2015.

The connection between the insolvency reform and the likelihood of business survival is reflected in *Doing Business* data. Resolving simple reorganization cases in Bangkok has become easier over time. Companies are now more likely to continue operating at the end of reorganization procedures. Also, today it takes 18 months on average, half the time it took in 2010, for a small company to go through reorganization, counted up to the moment the reorganization plan is approved by creditors.

Studies on the effect of insolvency reforms that accelerate the procedures find that they increase the aggregate level of credit. Other studies suggest that where insolvency regimes are most effective, creditors are more willing to lend because they are more likely to recoup a larger share of a troubled loan.15 Following the reform in Thailand, domestic credit to the private sector rose from 93% of GDP in 2001 to 147% of GDP in 2016.16 Banks are more willing to lend in Thailand than in other parts of East Asia and the Pacific. Data from the World Bank Enterprise Surveys show that only 2.4% of firms in Thailand identify access to finance as a major constraint to doing business, compared to 12.2% of firms in the region and 26.5% in all economies. While no causal relationship can be established between these results and the bankruptcy reform in Thailand, they do show that access to credit improved in the years following the reform.

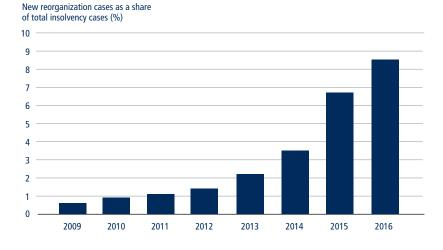
CONCLUSION

The successful implementation of insolvency reforms is not easy. Many factors must come into play for an insolvency reform to yield positive effects in both insolvency practice and the economy. Even in economies with strong legal frameworks and institutions, insolvency reforms take time. It is a complex area of law, which is why different agencies—including the judiciary as well as insolvency administrators—need to be trained and given the means to carry out the tasks envisioned in the law.

Lessons can be drawn from reforms implemented worldwide. The French and Slovenian examples show the importance of constantly assessing the insolvency system. Insolvency law is not a static field. Rather, it serves the economic system and needs to adapt as the structure of the economy evolves. Implementing and refining insolvency reform takes time; a quick fix will not bring positive long-term results. The example of Thailand illustrates the importance of utilizing the existing infrastructure to drive change—the focus should be on building on existing laws and institutions and creating new ones only when the existing system cannot be adapted. A new framework requires training along with patience. Amending the law should not be seen as a goal in itself, but rather as a first step to be followed by the thorough implementation of the amended law.

All in all, the three examples suggest that sound insolvency reforms can have a positive impact on an economy. Providing corporate debtors with the option to

FIGURE 7.3 Distressed businesses in Bangkok are more likely to pursue reorganization today than seven years ago



Source: Thailand Office of the Judiciary 2016.

reorganize increases the chances of debt recovery by creditors, positively influencing their willingness to lend. The availability of reorganization procedures also increases the likelihood that viable firms will continue operating despite financial difficulties, thus decreasing the failure rate of firms, preserving jobs and encouraging entrepreneurship.

NOTES

This case study was written by Faiza El Fezzazi El Maziani, Raman Maroz and María A. Quesada.

- La Porta and others 1997; La Porta and others 1998; Klapper 2011.
- 2. Visaria 2009; Funchal 2008; Rodano, Serrano-Velarde and Tarantino 2011.
- 3. Araujo, Ferreira and Funchal 2012.
- 4. Ponticelli and Alencar 2016.
- 5. Neira 2017.
- 6. Foley 1999; Dewaelheyns and Van Hulle 2006. For Colombia, Giné and Love 2008.
- 7. The 19 economies that have introduced reorganization procedures are Brunei Darussalam, Cabo Verde, Cyprus, the Dominican Republic, Grenada, India, Jamaica, Kenya, Kosovo, Liberia, Malawi, Mozambique, Panama, St. Kitts and Nevis, St. Vincent and the Grenadines, the Seychelles, Trinidad and Tobago, Uganda, and the United Arab Emirates. The nine economies that improved their existing reorganization procedures are Chile, Georgia, Kazakhstan, Kenya, Mexico, Romania, Slovenia, Thailand, and Switzerland.
- 8. Deloitte and Altares 2016.
- Lee and others 2011; Peng, Yamakawa and Lee 2010
- 10. IMF 2015.
- 11. Slovenia, Ministry of Justice 2017.
- 12. Carpus-Carcea and others 2015.
- 13. Wisitsora-at 2015.
- 14. Thailand, Office of the Judiciary 2016.
- 15. Visaria 2009; Funchal 2008.
- These data are from the World Development Indicators database (http://data.worldbank .org/indicator), World Bank.

Doing Business 2018



References

- Agell, Jonas. 1999. "On the Benefits from Rigid Labour Markets: Norms, Market Failures, and Social Insurance." *The Economic Journal* 109 (453): 143–64.
- Amin, Mohammad. 2007. "Are Labor Regulations Driving Computer Usage in India's Retail Stores?" Policy Research Working Paper 4274, World Bank, Washington, DC.
- Amin, Mohammad, and Hulya Ulku. 2017. "Corruption, Regulatory Burden and Firm Productivity." World Bank, Washington, DC.
- Amiti, Mary, and Amit K. Khandelwal. 2011. "Import Competition and Quality Upgrading." *Review of Statistics and Economics* 95 (2): 476–90.
- Araujo, Aloisio P., Rafael V. X. Ferreira, and Bruno Funchal. 2012. "The Brazilian Bankruptcy Law Experience." *Journal of Corporate Finance* 18 (4): 994–1004.
- Arlet, Jean. 2017. "Electricity Sector Constraints for Firms Across Economies: A Comparative Analysis." Doing Business Research Notes No.1, World Bank Group, Washington, DC.
- Arvis, Jean-François, Daniel Saslavsky, Lauri Ojala, Ben Shepherd, Christina Busch, Anasuya Raj, and Tapio Naula. 2016. Connecting to Compete 2016: Trade Logistics in the Global Economy— The Logistics Performance Index and Its Indicators. World Bank, Washington, DC.
- ASORLAC (Association of Registers of Latin America and the Caribbean), CRF (Corporate Registers Forum), ECRF (European Commerce Registers' Forum) and IACA (International Association of Commercial Administrators). 2016.

- The International Business Registers
 Report. Available from http://www
 .corporateregistersforum.org/wp-content
 /uploads/IBRR_2016_webb.pdf.
- Banerjee, Abhijit V., and Esther Duflo. 2011.

 Poor Economics: A Radical Rethinking of the
 Way to Fight Global Poverty. New York,
 NY: Public Affairs.
- Beck, Thorsten, Chen Lin, and Yue Ma. 2014. "Why Do Firms Evade Taxes? The Role of Information Sharing and Financial Sector Outreach." *Journal of Finance* 69: 763–817.
- Bradley, Nick. 2003. "Corporate Governance:
 A Risk Worth Measuring?" In Selected
 Issues in Corporate Governance: Regional
 and Country Experiences. New York and
 Geneva: UNCTAD (United Nations
 Conference on Trade and Development).
- Branstetter, Lee G., Francisco Lima, Lowell J. Taylor, and Ana Venâncio. 2014. "Do Entry Regulations Deter Entrepreneurship and Job Creation? Evidence from Recent Reforms in Portugal." *Economic Journal* 124 (577): 805–32. doi:10.1111//ecoj.12044.
- Bruhn, Miriam. 2011. "License to Sell: The Effect of Business Registration Reform on Entrepreneurial Activity in Mexico." Review of Economics and Statistics 93 (1): 382–86.
 - . 2013. "A Tale of Two Species: Revisiting the Effect of Registration Reform on Informal Business Owners in Mexico." *Journal of Development Economics* 103: 275–83.
- Burt, Alison, Barry Hughes, and Gary Milante. 2014. "Eradicating Poverty in Fragile States: Prospects of Reaching the 'High-Hanging' Fruit by 2030." Policy

- Research Working Paper 7002, World Bank, Washington, DC.
- Buvinic, M., and G. R. Gupta. 1997.

 "Female-Headed Households and
 Female-Maintained Families: Are They
 Worth Targeting to Reduce Poverty
 in Developing Countries?" *Economic*Development and Cultural Change 45 (2):
 259–80.
- Carpus-Carcea, Mihaela, Daria Ciriaci,
 Carlos Cuerpo, Dimitri Lorenzani,
 and Peter Pontuch. 2015. "The
 Economic Impact of Rescue and
 Recovery Frameworks in the EU." EU
 Discussion Paper 004, European Union,
 Luxembourg.
- CEPEJ (European Commission for the Efficiency of Justice). 2016. European Judicial Systems. Efficiency and Quality of Justice. Strasbourg: European Commission for the Efficiency of Justice.
- Chávez, Édgar. 2017. "Credit Information and Firms' Access to Finance: Evidence from an Alternative Measure of Credit Constraints." Doing Business Research Notes No. 2, World Bank Group, Washington, DC.
- Cirera, Xavier, Roberto N. Fattal Jaef, and Hibret B. Maemir. 2017. "Taxing the Good? Distortions, Misallocation, and Productivity in Sub-Saharan Africa." Policy Research Working Paper 7949, World Bank, Washington, DC.
- Cirmizi, Elena, Leora Klapper, and Mahesh Uttamchandani. 2010. "The Challenges of Bankruptcy Reform." Policy Research Working Paper 5448, World Bank, Washington, DC.
- Claessens, Stijn, Kenichi Ueda, and Yishay Yafeh. 2014. "Institutions and Financial Frictions: Estimating with Structural Restrictions on Firm Value and Investment." *Journal of Development Economics* 110: 107-22.
- Clark, Ximena, David Dollar, and Alejandro Micco. 2004. "Port Efficiency, Maritime Transport Costs and Bilateral Trade."

 Journal of Development Economics 75 (2): 417–50.
- Collier, Paul, and Anke Hoeffler. 2004. "Greed and Grievance in Civil War." Oxford Economic Papers 56 (2004): 563–95.

- Corcoran, Adrian, and Robert Gillanders. 2015. "Foreign Direct Investment and the Ease of Doing Business." *Review of World Economics* 151 (1): 103–26.
- Dabla-Norris, Era, Mark Gradstein, and Gabriela Inchauste. 2008. "What Causes Firms to Hide Output? The Determinants of Informality." *Journal of Development Economics* 85 (1–2): 1–27.
- Dabla-Norris, Era, Giang Ho, Kalpana Kochhar, Annette Kyobe, and Robert Tchaidze. 2013. "Anchoring Growth: The Importance of Productivity-Enhancing Reforms in Emerging Market and Developing Economies." IMF Staff Discussion Notes 13/08, International Monetary Fund, Washington, DC.
- Deloitte and Altares. 2016. L'entreprise en difficulté en France. Gagner plus de lisibilité pour aller de l'avant. 11th edition, March.
- De Simone, Matteo, and Craig Fagan. 2014. "Ending Secrecy to End Impunity: Tracing the Beneficial Owner." Transparency International Policy Brief 02/2014, Berlin: Transparency International.
- De Soto, H. 1989. The Other Path: The Invisible Revolution in the Third World. New York: Harper and Row.
- Dewaelheyns, Nico, and Cynthia Van Hulle. 2006. "Legal Reform and Aggregate Small and Micro Business Bankruptcy Rates: Evidence from the 1997 Belgian Bankruptcy Code." Small Business Economics 31 (4): 409-24.
- Diamond, Douglas, and Robert E. Verrecchia. 1991. "Disclosure, Liquidity, and the Cost of Capital." *Journal of Finance* (46): 1325–59.
- Djankov, Simeon. 2009. "Bankruptcy Regimes during Financial Distress." Working Paper 50332, World Bank, Washington, DC.
- _____. 2016. "The Doing Business

 Project: How It Started:

 Correspondence." Journal of Economic

 Perspectives 30 (1): 247-48.
- Djankov, Simeon, Caroline Freund, and Cong S. Pham. 2010. "Trading on Time." Review of Economics and Statistics 92 (1): 166–73.
- Djankov, Simeon, Dorina Georgieva, and Rita Ramalho. 2017a. "Determinants of Regulatory Reform." LSE Discussion

- Paper 765, Financial Management Group, London School of Economics, London. Available from http://www .lse.ac.uk/fmg/news/newsPDFs /DjankovDeterminantsOfRegulatoryReform .pdf.
- . 2017b. "Business Regulation and Poverty." LSE Discussion Paper 766, London School of Economics, London. Available from http://www.lse.ac.uk /fmg/dp/discussionPapers/fmgdps /DP766.pdf.
- Djankov, Simeon, Oliver Hart, Caralee McLiesh, and Andrei Shleifer. 2008. "Debt Enforcement around the World." *Journal of Political Economy* 116 (6): 1105–49.
- Djankov, Simeon, Darshini Manraj, Caralee McLiesh, and Rita Ramalho. 2005. "Doing Business Indicators: Why Aggregate, and How to Do It." World Bank, Washington, DC.
- Doblas-Madrid, Antonio, and Raoul Minetti. 2013. "Sharing Information in the Credit Market: Contract-Level Evidence from US firms." *Journal of Financial Economics* 109 (1): 198–223.
- Drazen, Allan, and Vittorio Grilli. 1993. "The Benefit of Crises for Economic Reforms." American Economic Review 83 (3): 598-607.
- Enikolopov, Ruben, Maria Petrova, and Sergey Stepanov. 2014. "Firm Value in Crisis: Effects of Firm-Level Transparency and Country-Level Institutions." *Journal of Banking and Finance* 46 (C): 72–84.
- Fajnzylber, P., W. Maloney, and G. Montes-Rojas. 2011. "Does Formality Improve Micro-Firm Performance? Evidence from the Brazilian SIMPLES Program." *Journal of Development Economics* 94 (2): 262–76.
- Foley, C. Fritz. 1999. "Going Bust in Bangkok: Lessons from Bankruptcy Law Reform in Thailand." Harvard Business School, Cambridge, MA. Available from http://www.people.hbs.edu/ffoley /ThaiBankruptcy.pdf.
- Franks, Julian, and Gyongyi Loranth. 2014. "A Study of Bankruptcy Costs and the Allocation of Control." *The Review of Finance* 18 (3): 961–97.

- Freund, Caroline, and Bineswaree Bolaky. 2008. "Trade, Regulations, and Income." Journal of Development Economics 87: 309–21.
- Freund, Caroline, and Nadia Rocha. 2011.

 "What Constrains Africa's Exports?"

 The World Bank Economic Review 25 (3):
 361–86
- Funchal, Bruno. 2008. "The Effects of the 2005 Bankruptcy Reform in Brazil." Economics Letters 101 (2008): 84–86.
- Geginat, Carolin, and Rita Ramalho. 2015.

 "Electricity Connections and Firm
 Performance in 183 Countries." Global
 Indicators Group, World Bank Group,
 Washington, DC. Available from
 http://www.doingbusiness
 .org/~/media/GIAWB/Doing%20
 Business/Documents/Special-Reports
 /DB15-Electricity-Connections-andFirm-Performance.pdf.
- Giné, Xavier, and Inessa Love. 2006.

 "Do Reorganization Costs Matter for
 Efficiency? Evidence from a Bankruptcy
 Reform in Colombia." Policy Research
 Working Paper 3970, World Bank,
 Washington, DC.
- Global Construction Perspectives and Oxford Economics. 2013. *Global Construction 2025*. London: Global Construction Perspectives.
- Gramckow, Heike, Omniah Ebeid, Erica Bosio, and Jorge Luis Silva Mendez. 2016. "Good Practices for Courts Report: Helpful Elements for Good Court Performance and the World Bank's Quality of Judicial Process Indicators—Key Elements, Lessons Learned, and Good Practice Examples." Working Paper 108234, World Bank, Washington, DC.
- Grimm, Michael, Renate Hartwig, and Jann Lay. 2012. "How Much Does Utility Access Matter for the Performance of Micro and Small Enterprises?" Policy Research Working Paper 77935, World Bank, Washington, DC.
- Guner, Nezih, Gustavo Ventura, and Yi Xu. 2008. "Macroeconomic Implications of Size-Dependent Policies." Review of Economic Dynamics 11: 721–44.
- Haggard, Stephan, and John Williamson. 1994. "The Political Conditions for

- Economic Reform." In *The Political Economy of Policy Reform*, edited by J. Williamson, 525–96. Washington, DC: Institute for International Economics.
- Hallward-Driemeier, Mary, and Lant Pritchett. 2015. "How Business Is Done in the Developing World: Deals versus Rules." *Journal of Economic Perspectives* 29 (3): 121–40.
- Hoekman, Bernard, and Alessandro Nicita. 2011. "Trade Policy, Trade Costs, and Developing Country Trade." World Development 39 (12): 2069–79.
- Hsieh, Chang-Tai, and Peter J. Klenow. 2009. "Misallocation and Manufacturing TFP in China and India." *Quarterly Journal of Economics* 124 (4): 1403–48.
- Hsueh, Natalie. 2010. "Philadelphia's

 Development Permit Review Process:

 Recommendations for Reform."

 Presented to the City of Philadelphia,

 Pennsylvania, January 2010.
- IMF (International Monetary Fund). 2015. Country Report No. 15/42, Republic of Slovenia. Washington, DC: International Monetary Fund.
- _____. 2017. Fiscal Monitor: Achieving More with Less. Washington, DC, April.
- Kakai, Sèdagban Hygin F. 2012. "Government and Land Corruption in Benin." Land Deal Politics Initiative Working Paper 12, The Land Deal Politics Initiative, International Institute of Social Studies, The Hague.
- Kawaguchi, Daiji, and Tetsushi Murao. 2014. "Labor-Market Institutions and Long-Term Effects of Youth Unemployment." Journal of Money Credit and Banking 46 (S2): 95–116.
- Kaplan, David, Eduardo Piedra, and Enrique Seira. 2011. "Entry Regulation and Business Start-ups: Evidence from Mexico." Journal of Public Economics 95 (11–12): 1501–15.
- Klapper, Leora. 2011. "Saving Viable Businesses." Public Policy Journal Note 328, World Bank Group, Washington DC.
- Klapper, Leora, Luc Laeven, and Raghuram Rajan. 2006. "Entry Regulation as a Barrier to Entrepreneurship." *Journal of Financial Economics* (82): 591–629.
- Klapper, Leora, and Inessa Love. 2011. "The Impact of Business Environment Reforms on New Firm Registration." Policy

- Research Working Paper 5493, World Bank, Washington, DC.
- Kraay, Aart, and David McKenzie. 2014. "Do Poverty Traps Exist? Assessing the Evidence." Journal of Economic Perspectives 28 (3): 127-48.
- Kuddo, Arvo, D. Robalino, and Michael Weber. 2015. "Balancing Regulations to Promote Jobs: from Employment Contracts to Unemployment Benefits." Working Paper 101596, World Bank, Washington, DC.
- Lanz, Rainer, Michael Roberts, and Sainabou Taal. 2016. "Reducing Trade Costs in LDCs: The Role of Aid for Trade." WTO Working Paper, World Trade Organization, Geneva.
- La Porta, Rafael, Florencio Lopez-de-Silanes, Andrei Shleifer, and Robert W. Vishny. 1997. "Legal Determinants of External Finance." The Journal of Finance (52): 1131–50.
- ______. 1998. "Law and Finance." Journal of Political Economy (106): 1113-55.
- La Porta, Rafael, and Andrei Shleifer. 2008.

 "The Unofficial Economy and Economic
 Development." Tuck School of Business
 Working Paper 2009-57, Dartmouth
 College, Hanover, NH. Available from
 Social Science Research Network (SSRN).
 http://ssrn.com/abstract=1304760.
- Lawless, Martina. 2013. "Do Complicated Tax Systems Prevent Foreign Direct Investment?" *Economica* 80 (317): 1–22.
- Lee, Seung-Hyun, Yasuhiro Yamakawa, Mike W. Peng, and Jay B. Barney. 2011. "How do Bankruptcy Laws Affect Entrepreneurship Development Around the World?" *Journal of Business Venturing* 26 (5): 505–20.
- Loayza, Norman, and Luis Serven. 2010.

 Business Regulation and Economic

 Performance. Washington,

 DC: World Bank.
- Love, Inessa, María Soledad Martínez Pería, and Sandeep Singh. 2013. "Collateral Registries for Movable Assets: Does Their Introduction Spur Firms' Access to Bank Finance?" Policy Research Working Paper 6477, World Bank, Washington, DC.
- Lovegrove, Kim. 2016. "Australasian Building Control: A Journey from Monopoly to Free Market to Benefits of Hindsight."

- Background paper, World Bank, Washington, DC.
- Malesky, Edmund, Neil McCulloch, and Nguyen Duc Nhat. 2015. "The Impact of Governance and Transparency on Firm Investment in Vietnam." *Economics of Transition* (23): 677–715.
- Martin, John P. P., and Stefano Scarpetta. 2012. "Setting It Right: Employment Protection, Labour Reallocation and Productivity." *De Economist* 160 (2): 89–116.
- Martincus, Christian Volpe, Jeronimo Carballo, and Alejandro Graziano. 2015. "Customs." Journal of International Economics 96 (2015): 119–37.
- Meijer, Frits, and Henk Visscher. 2005. "Building Control: Private Versus Public Responsibilities." Delft University, Delft.
- Monteiro, Joana, and Juliano J. Assunção. 2012. "Coming Out of the Shadows? Estimating the Impact of Bureaucracy Simplification and Tax Cut on Formality in Brazilian Microenterprises." Journal of Development Economics 99: 105–15.
- Montenegro, Claudio, and Carmen Pagés. 2003. "Who Benefits from Labor Market Regulations?" Policy Research Working Paper 3143, World Bank, Washington DC.
- Moscoso Boedo, Hernan J., and Toshihiko Mukoyama. 2012. "Evaluating the Effects of Entry Regulations and Firing Costs on International Income Differences." *Journal* of Economic Growth 17 (2): 143–70.
- Moullier, Thomas. 2013. "Good Practices for Construction Regulation and Enforcement Reform: Guidelines for Reformers." World Bank Working Paper 77100, World Bank, Washington, DC.
- Munemo, Jonathan. 2014. "Business Start-Up Regulations and the Complementarity Between Foreign and Domestic Investment" Review of World Economics 150 (4): 745–61.
- Neira, Julian. 2017. "Bankruptcy and Cross-Country Differences in Productivity." *Journal of Economic Behavior*

- and Organization (2017). Available from http://dx.doi.org/10.1016/j.jebo .2017.07.011.
- Norbäck, Pehr-Johan, Lars Persson, and Robin Douhan. 2014. "Entrepreneurship Policy and Globalization." *Journal of Development Economics* 110: 22–38
- Obala, Luke, and Michael Mattingly. 2014. "Ethnicity, Corruption and Violence in Urban Land Conflict in Kenya." *Urban Studies* 51: 2735–51.
- Palstra, Nienke. 2014. "Fighting Money Laundering in the EU: From Secret Ownership to Public Registries." EU Policy Paper 01/2014, Brussels: Transparency International.
- Peisakhin, Leonid. 2012. "Transparency and Corruption: Evidence from India." *The Journal of Law and Economics* 55 (1): 129-49.
- Peng, Mike W., Yasuhiro Yamakawa, and Seung-Hyun Lee. 2010. "Bankruptcy Laws and Entrepreneur-Friendliness." Entrepreneurship Theory and Practice (34): 517–30.
- Ponticelli, Jacopo, and Leonardo S. Alencar. 2016. "Court Enforcement, Bank Loans and Firm Investment: Evidence from a Bankruptcy Reform in Brazil." Working Paper 425, Research Department, Central Bank of Brazil.
- Portugal-Perez, Alberto, and John S. Wilson. 2011. "Export Performance and Trade Facilitation Reform: Hard and Soft Infrastructure." World Development 40 (7): 1295–1307.
- PricewaterhouseCoopers. 2005. "Economic Impact of Accelerating Permit Processes on Local Development and Government Revenues." Report prepared for the American Institute of Architects, Washington, DC.
- Quintanilla, Pamela Bartlett and Helen Darbishire. 2016. "It's None of Your Business! 10 Obstacles to Accessing Company Register Data Using the Right to Information." Access Info Europe and Organized Crime and Corruption Reporting Project. Available from http://slideflix.net/doc/4075921/%E2%80%9Cit%E2%80%99s-none-of-your-business-%E2%80%9D-10-obstacles-to-accessing-c.

- Ramello, Giovanni, and Stephen Voigt. 2012. "The Economics of Efficiency and the Judicial System." *International Review of Law and Economics* 32: 1–2.
- Ranciere, Romain, and Aaron Tornell. 2015.

 "Why Do Reforms Occur in Crises
 Times?" Economics Department Working
 Paper, University of California at Los
 Angeles (UCLA), Los Angeles.
- Rodano, Giacomo, Nicolas Andre Benigno Serrano-Velarde, and Emanuele Tarantino. 2011. "The Causal Effect of Bankruptcy Law on the Cost of Finance." Available from Social Science Research Network (SSRN): http://dx.doi .org/10.2139/ssrn.1967485.
- Rodrick, D., A. Subramanian, and F. Trebbi. 2004. "Institutions Rule: The Primacy of Institutions over Geography and Integration in Economic Development." Journal of Economic Growth 9 (2): 131–65.
- Rose-Ackerman, Susan. 2004. "Governance and Corruption." In *Global Crises, Global Solutions*, edited by Bjorn Lomborg, 301–38. Cambridge: Cambridge University Press.
- Schneider, Friedrich. 2005. "The Informal Sector in 145 Countries." Department of Economics, University Linz, Austria.
- Slovenia, Ministry of Justice. 2017.

 "Evaluation of the Implementation of ZFPPIPP after the enforcement of ZFPPIPP-E and ZFPPIPP-F Amending Acts, Including ZFPPIPP-G Amending act (January 2017) Preliminary Report."

 Ministry of Justice. Slovenia.
- Søreide, Tina, and Aled Williams, ed. 2014.

 Corruption, Grabbing and Development:

 Real World Problems. Edward Elgar:

 Cheltenham.
- Thailand, Office of the Judiciary. 2016.

 Annual Judicial Statistics (2008–2016).

 Statistics Division, Planning and Budget Department, Bangkok.
- Transparency International. 2013. *Global Corruption Barometer 2013*. Berlin:
 Transparency International. Available from http://www.wingia.com/web/files/news/61/file/61.pdf.
- ______. 2014. East African Bribery Index 2014.
 Nairobi: Transparency International Kenya.
 UNECE (United Nations Economic
 Commission for Europe). 1996. Land

Administration Guidelines with Special Reference to Countries in Transition. New York and Geneva: UNECE. UN-Habitat (United Nations Human Settlements Programme). 2016. World Cities Report 2016. Urbanization and Development: Emerging Futures. Nairobi:

UN-Habitat.

Van der Heijden, Jeroen. 2009. "Building
Regulatory Enforcement Regimes:
Comparative Analysis of Private Sector
Involvement in the Enforcement of Public
Building Regulations." PhD thesis, Delft

Visaria, Sujata. 2009. "Legal Reform and Loan Repayment: The Microeconomic Impact of Debt Recovery Tribunals in India." American Economic Journal: Applied Economics 1(3): 59–81.

University of Technology.

Wisitsora-at, Wisit. 2015. "Bankruptcy Reform in Thailand and the Lessons to be Learned from this." Assumption University 50 (2550): 129–135.

World Bank. 2011. World Development Report 2011. Washington DC: World Bank.

_____. 2012. World Development Report 2013: Jobs. Washington, DC: World Bank.

World Bank Group and World Trade
Organization (WTO). 2015. The Role of
Trade in Ending Poverty. Geneva: WTO.

World Economic Forum. 2017. Shaping the Future of Construction: Inspiring Innovators Redefine the Industry. Geneva: World Economic Forum.

WTO (World Trade Organization). 2015. World Trade Report 2015. Geneva: WTO.

Wrenn, Douglas H., and Elena G. Irwin. 2015. "Time is Money: An Empirical Examination of the Effects of Regulatory Delay on Residential Subdivision Development." *Regional Science and Urban Economics* (51): 25–36.

Zakout, Wael, Babette Wehrmann, and Mika-Petteri Törhönen. 2006. "Good Governance in Land Administration Principles and Good Practices." Food and Agriculture Organization of the United Nations (FAO), Rome, Italy.

Country Tables

✔ Reform making it easier to do business
★ Change making it more difficult to do business

AFGHANISTAN		South Asia		GNI per capita (US\$)	580
Ease of doing business rank (1–190)	183	Overall distance to frontier (DTF) score (0–100)	36.19	Population	34,656,032
Starting a business (rank)	107	Getting credit (rank)	105	Trading across borders (rank)	175
DTF score for starting a business (0–100)	84.28	DTF score for getting credit (0–100)	45.00	DTF score for trading across borders (0–100)	30.63
Procedures (number)	3.5	Strength of legal rights index (0–12)	9	Time to export	50.05
Time (days)	7.5	Depth of credit information index (0–8)	0	Documentary compliance (hours)	228
Cost (% of income per capita)	82.3	Credit bureau coverage (% of adults)	0.0	Border compliance (hours)	48
Minimum capital (% of income per capita)	0.0	Credit registry coverage (% of adults)	1.0	Cost to export	40
willillinum capital (% of income per capita)	0.0	Credit registry coverage (% or addits)	1.0	Documentary compliance (US\$)	344
Dealing with construction permits (rank)	185	Protecting minority investors (rank)	189	Border compliance (US\$)	453
DTF score for dealing with construction permits (0–100)	22.54	DTF score for protecting minority investors (0–100)	10.00	Time to import	
Procedures (number)	13	Extent of disclosure index (0–10)	1	Documentary compliance (hours)	324
Time (days)	354	Extent of disclosure index (0 10)	1	Border compliance (hours)	96
Cost (% of warehouse value)	89.8	Ease of shareholder suits index (0–10)	3	Cost to import	50
Building quality control index (0–15)	2.5	Extent of shareholder rights index (0–10)	0	Documentary compliance (US\$)	900
building quality control index (0=15)	2.3	Extent of smareholder rights index (0–10) Extent of ownership and control index (0–10)	0	Border compliance (US\$)	750
Cattle and a state (see 1)	160			Border compliance (US\$)	/50
Getting electricity (rank)	163	Extent of corporate transparency index (0–10)	1	5.6 ()	404
DTF score for getting electricity (0–100)	44.58			Enforcing contracts (rank)	181
Procedures (number)	6	Paying taxes (rank)	176	DTF score for enforcing contracts (0–100)	31.76
Time (days)	114	DTF score for paying taxes (0–100)	41.97	Time (days)	1,642
Cost (% of income per capita)	2,426.7	Payments (number per year)	19	Cost (% of claim)	29.0
Reliability of supply and transparency of tariffs index (0–8)	0	Time (hours per year)	275	Quality of judicial processes index (0–18)	5.0
		Total tax and contribution rate (% of profit)	71.4		
Registering property (rank)	186	Postfiling index (0–100)	0.00	Resolving insolvency (rank)	161
DTF score for registering property (0–100)	27.50	3		DTF score for resolving insolvency (0–100)	23.62
Procedures (number)	9			Time (years)	2.0
Time (days)	250			Cost (% of estate)	25.0
	230				
Cost (% of property value)	5.0			Recovery rate (cents on the dollar)	26.5
Cost (% of property value) Quality of land administration index (0–30)				Recovery rate (cents on the dollar) Strength of insolvency framework index (0–16)	3.0
Cost (% of property value) Quality of land administration index (0–30) ALBANIA	5.0 3.0	Europe & Central Asia		Strength of insolvency framework index (0–16) GNI per capita (US\$)	3.0 4,250
Cost (% of property value) Quality of land administration index (0–30)	5.0	Europe & Central Asia Overall distance to frontier (DTF) score (0–100)	68.70	Strength of insolvency framework index (0–16)	3.0
Cost (% of property value) Quality of land administration index (0–30) ALBANIA Ease of doing business rank (1–190) Starting a business (rank)	5.0 3.0 65	Overall distance to frontier (DTF) score (0–100) Getting credit (rank)	42	Strength of insolvency framework index (0–16) GNI per capita (USS) Population Trading across borders (rank)	3.0 4,250 2,876,101
Cost (% of property value) Quality of land administration index (0–30) ALBANIA Ease of doing business rank (1–190) Starting a business (rank) DTF score for starting a business (0–100)	5.0 3.0 65 45 91.49	Overall distance to frontier (DTF) score (0–100) Getting credit (rank) DTF score for getting credit (0–100)	42 70.00	Strength of insolvency framework index (0–16) GNI per capita (US\$) Population Trading across borders (rank) DTF score for trading across borders (0–100)	4,250 2,876,101
Cost (% of property value) Quality of land administration index (0–30) ALBANIA Ease of doing business rank (1–190) Starting a business (rank)	5.0 3.0 65 45 91.49 5	Overall distance to frontier (DTF) score (0–100) Getting credit (rank)	42 70.00 8	Strength of insolvency framework index (0–16) GNI per capita (USS) Population Trading across borders (rank)	3.0 4,250 2,876,101
Cost (% of property value) Quality of land administration index (0–30) ALBANIA Ease of doing business rank (1–190) Starting a business (rank) DTF score for starting a business (0–100)	5.0 3.0 65 45 91.49	Overall distance to frontier (DTF) score (0–100) Getting credit (rank) DTF score for getting credit (0–100)	42 70.00	Strength of insolvency framework index (0–16) GNI per capita (US\$) Population Trading across borders (rank) DTF score for trading across borders (0–100)	3.0 4,250 2,876,101 24 96.29
Cost (% of property value) Quality of land administration index (0–30) ALBANIA Ease of doing business rank (1–190) Starting a business (rank) DTF score for starting a business (0–100) Procedures (number) Time (days)	5.0 3.0 65 45 91.49 5	Overall distance to frontier (DTF) score (0–100) Getting credit (rank) DTF score for getting credit (0–100) Strength of legal rights index (0–12) Depth of credit information index (0–8)	42 70.00 8	Strength of insolvency framework index (0–16) GNI per capita (US\$) Population Trading across borders (rank) DTF score for trading across borders (0–100) Time to export	3.0 4,250 2,876,101 24 96.29
Cost (% of property value) Quality of land administration index (0–30) ALBANIA Ease of doing business rank (1–190) Starting a business (rank) DTF score for starting a business (0–100) Procedures (number) Time (days) Cost (% of income per capita)	5.0 3.0 65 45 91.49 5 5 12.0	Overall distance to frontier (DTF) score (0–100) Getting credit (rank) DTF score for getting credit (0–100) Strength of legal rights index (0–12) Depth of credit information index (0–8) Credit bureau coverage (% of adults)	70.00 8 6 0.0	Strength of insolvency framework index (0–16) GNI per capita (US\$) Population Trading across borders (rank) DTF score for trading across borders (0–100) Time to export Documentary compliance (hours) Border compliance (hours)	3.0 4,250 2,876,101 24 96.29
Cost (% of property value) Quality of land administration index (0–30) ALBANIA Ease of doing business rank (1–190) Starting a business (rank) DTF score for starting a business (0–100) Procedures (number) Time (days)	5.0 3.0 65 45 91.49 5	Overall distance to frontier (DTF) score (0–100) Getting credit (rank) DTF score for getting credit (0–100) Strength of legal rights index (0–12) Depth of credit information index (0–8)	42 70.00 8 6	Strength of insolvency framework index (0–16) GNI per capita (US\$) Population Trading across borders (rank) DTF score for trading across borders (0–100) Time to export Documentary compliance (hours) Border compliance (hours) Cost to export	3.0 4,250 2,876,101 24 96.29 6
Cost (% of property value) Quality of land administration index (0–30) ALBANIA Ease of doing business rank (1–190) Starting a business (rank) DTF score for starting a business (0–100) Procedures (number) Time (days) Cost (% of income per capita) Minimum capital (% of income per capita)	5.0 3.0 65 45 91.49 5 5 12.0 0.0	Overall distance to frontier (DTF) score (0–100) Getting credit (rank) DTF score for getting credit (0–100) Strength of legal rights index (0–12) Depth of credit information index (0–8) Credit bureau coverage (% of adults) Credit registry coverage (% of adults)	70.00 8 6 0.0 51.6	Strength of insolvency framework index (0–16) GNI per capita (USS) Population Trading across borders (rank) DTF score for trading across borders (0–100) Time to export Documentary compliance (hours) Border compliance (hours) Cost to export Documentary compliance (USS)	3.0 4,250 2,876,101 24 96.29 6 9
Cost (% of property value) Quality of land administration index (0–30) ALBANIA Ease of doing business rank (1–190) Starting a business (rank) DIF score for starting a business (0–100) Procedures (number) Time (days) Cost (% of income per capita) Minimum capital (% of income per capita) Dealing with construction permits (rank)	5.0 3.0 65 45 91.49 5 5 12.0 0.0	Overall distance to frontier (DTF) score (0–100) Getting credit (rank) DTF score for getting credit (0–100) Strength of legal rights index (0–12) Depth of credit information index (0–8) Credit bureau coverage (% of adults) Credit registry coverage (% of adults) Protecting minority investors (rank)	70.00 8 6 0.0 51.6	Strength of insolvency framework index (0–16) GNI per capita (US\$) Population Trading across borders (rank) DTF score for trading across borders (0–100) Time to export Documentary compliance (hours) Border compliance (hours) Cost to export Documentary compliance (US\$) Border compliance (US\$)	3.0 4,250 2,876,101 24 96.29 6
Cost (% of property value) Quality of land administration index (0–30) ALBANIA Ease of doing business rank (1–190) Starting a business (rank) DTF score for starting a business (0–100) Procedures (number) Time (days) Cost (% of income per capita) Minimum capital (% of income per capita) Dealing with construction permits (rank) DTF score for dealing with construction permits (0–100)	5.0 3.0 65 45 91.49 5 5 12.0 0.0	Overall distance to frontier (DTF) score (0–100) Getting credit (rank) DTF score for getting credit (0–100) Strength of legal rights index (0–12) Depth of credit information index (0–8) Credit bureau coverage (% of adults) Credit registry coverage (% of adults) Protecting minority investors (rank) DTF score for protecting minority investors (0–100)	42 70.00 8 6 0.0 51.6 20 71.67	Strength of insolvency framework index (0–16) GNI per capita (US\$) Population Trading across borders (rank) DTF score for trading across borders (0–100) Time to export Documentary compliance (hours) Cost to export Documentary compliance (US\$) Border compliance (US\$) Time to import	3.0 4,250 2,876,101 24 96.29 6 9
Cost (% of property value) Quality of land administration index (0–30) ALBANIA Ease of doing business rank (1–190) Starting a business (rank) DTF score for starting a business (0–100) Procedures (number) Time (days) Cost (% of income per capita) Minimum capital (% of income per capita) Dealing with construction permits (rank) DTF score for dealing with construction permits (0–100) Procedures (number)	5.0 3.0 65 91.49 5 5 12.0 0.0 106 66.27 17	Overall distance to frontier (DTF) score (0–100) Getting credit (rank) DTF score for getting credit (0–100) Strength of legal rights index (0–12) Depth of credit information index (0–8) Credit bureau coverage (% of adults) Credit registry coverage (% of adults) Protecting minority investors (rank) DTF score for protecting minority investors (0–100) Extent of disclosure index (0–10)	42 70.00 8 6 0.0 51.6 20 71.67 9	Strength of insolvency framework index (0–16) GNI per capita (USS) Population Trading across borders (rank) DTF score for trading across borders (0–100) Time to export Documentary compliance (hours) Border compliance (hours) Cost to export Documentary compliance (USS) Border compliance (USS) Time to import Documentary compliance (hours)	3.0 4,250 2,876,101 24 96.29 6 9 10 55
Cost (% of property value) Quality of land administration index (0–30) ALBANIA Ease of doing business rank (1–190) Starting a business (rank) DTF score for starting a business (0–100) Procedures (number) Time (days) Cost (% of income per capita) Minimum capital (% of income per capita) Dealing with construction permits (rank) DTF score for dealing with construction permits (0–100) Procedures (number) Time (days)	5.0 3.0 65 45 91.49 5 5 12.0 0.0 106 66.27 17 220	Overall distance to frontier (DTF) score (0–100) Fetting credit (rank) DTF score for getting credit (0–100) Strength of legal rights index (0–12) Depth of credit information index (0–8) Credit bureau coverage (% of adults) Credit registry coverage (% of adults) Protecting minority investors (rank) DTF score for protecting minority investors (0–100) Extent of director liability index (0–10)	70.00 8 6 0.0 51.6 20 71.67 9	Strength of insolvency framework index (0–16) GNI per capita (USS) Population Trading across borders (rank) DTF score for trading across borders (0–100) Time to export Documentary compliance (hours) Border compliance (hours) Cost to export Documentary compliance (US\$) Border compliance (US\$) Time to import Documentary compliance (hours) Border compliance (hours)	3.0 4,250 2,876,101 24 96.29 6 9
Cost (% of property value) Quality of land administration index (0–30) ALBANIA Ease of doing business rank (1–190) Starting a business (rank) DTF score for starting a business (0–100) Procedures (number) Time (days) Cost (% of income per capita) Minimum capital (% of income per capita) Dealing with construction permits (rank) DTF score for dealing with construction permits (0–100) Procedures (number) Time (days) Cost (% of warehouse value)	5.0 3.0 65 91.49 5 5 12.0 0.0 106 66.27 17 220 3.5	Overall distance to frontier (DTF) score (0–100) Getting credit (rank) DTF score for getting credit (0–100) Strength of legal rights index (0–12) Depth of credit information index (0–8) Credit bureau coverage (% of adults) Credit registry coverage (% of adults) Protecting minority investors (rank) DTF score for protecting minority investors (0–100) Extent of director liability index (0–10) Exent of director liability index (0–10) Ease of shareholder suits index (0–10)	70.00 8 6 0.0 51.6 20 71.67 9 7	Strength of insolvency framework index (0–16) GNI per capita (US\$) Population Trading across borders (rank) DTF score for trading across borders (0–100) Time to export Documentary compliance (hours) Border compliance (hours) Cost to export Documentary compliance (US\$) Border compliance (US\$) Time to import Documentary compliance (hours) Cost to import Cost to import	3.0 4,250 2,876,101 24 96.29 6 9 10 55 8 10
Cost (% of property value) Quality of land administration index (0–30) ALBANIA Ease of doing business rank (1–190) Starting a business (rank) DTF score for starting a business (0–100) Procedures (number) Time (days) Cost (% of income per capita) Minimum capital (% of income per capita) Dealing with construction permits (rank) DTF score for dealing with construction permits (0–100) Procedures (number) Time (days)	5.0 3.0 65 45 91.49 5 5 12.0 0.0 106 66.27 17 220	Overall distance to frontier (DTF) score (0–100) Fetting credit (rank) DTF score for getting credit (0–100) Strength of legal rights index (0–12) Depth of credit information index (0–8) Credit bureau coverage (% of adults) Credit registry coverage (% of adults) Protecting minority investors (rank) DTF score for protecting minority investors (0–100) Extent of disclosure index (0–10) Extent of director liability index (0–10) Ease of shareholder suits index (0–10) Extent of shareholder rights index (0–10)	70.00 8 6 0.0 51.6 20 71.67 9 7 6	Strength of insolvency framework index (0–16) GNI per capita (USS) Population Trading across borders (rank) DTF score for trading across borders (0–100) Time to export Documentary compliance (hours) Border compliance (hours) Cost to export Documentary compliance (USS) Border compliance (USS) Time to import Documentary compliance (hours) Border compliance (hours) Cost to import Documentary compliance (hours) Cost to import Documentary compliance (USS)	3.0 4,250 2,876,101 24 96.29 6 9 10 555 8 10
Cost (% of property value) Quality of land administration index (0–30) ALBANIA Ease of doing business rank (1–190) Starting a business (rank) DTF score for starting a business (0–100) Procedures (number) Time (days) Cost (% of income per capita) Minimum capital (% of income per capita) Dealing with construction permits (rank) DTF score for dealing with construction permits (0–100) Procedures (number) Time (days) Cost (% of warehouse value) Building quality control index (0–15)	5.0 3.0 65 45 91.49 5 5 12.0 0.0 106 66.27 17 220 3.5 13.0	Overall distance to frontier (DTF) score (0–100) Fetting credit (rank) DTF score for getting credit (0–100) Strength of legal rights index (0–12) Depth of credit information index (0–8) Credit bureau coverage (% of adults) Credit registry coverage (% of adults) Protecting minority investors (rank) DTF score for protecting minority investors (0–100) Extent of disclosure index (0–10) Extent of director liability index (0–10) Extent of shareholder suits index (0–10) Extent of shareholder rights index (0–10) Extent of ownership and control index (0–10)	70.00 8 6 0.0 51.6 20 71.67 9 7 7 6	Strength of insolvency framework index (0–16) GNI per capita (US\$) Population Trading across borders (rank) DTF score for trading across borders (0–100) Time to export Documentary compliance (hours) Border compliance (hours) Cost to export Documentary compliance (US\$) Border compliance (US\$) Time to import Documentary compliance (hours) Cost to import Cost to import	3.0 4,250 2,876,101 24 96.29 6 9 10 55 8 10
Cost (% of property value) Quality of land administration index (0–30) ALBANIA Ease of doing business rank (1–190) Starting a business (rank) DTF score for starting a business (0–100) Procedures (number) Time (days) Cost (% of income per capita) Minimum capital (% of income per capita) Dealing with construction permits (rank) DTF score for dealing with construction permits (0–100) Procedures (number) Time (days) Cost (% of warehouse value) Building quality control index (0–15) Getting electricity (rank)	5.0 3.0 65 91.49 5 5 12.0 0.0 106 66.27 17 220 3.5 13.0	Overall distance to frontier (DTF) score (0–100) Fetting credit (rank) DTF score for getting credit (0–100) Strength of legal rights index (0–12) Depth of credit information index (0–8) Credit bureau coverage (% of adults) Credit registry coverage (% of adults) Protecting minority investors (rank) DTF score for protecting minority investors (0–100) Extent of disclosure index (0–10) Extent of director liability index (0–10) Ease of shareholder suits index (0–10) Extent of shareholder rights index (0–10)	70.00 8 6 0.0 51.6 20 71.67 9 7 6	Strength of insolvency framework index (0–16) GNI per capita (US\$) Population Trading across borders (rank) DTF score for trading across borders (0–100) Time to export Documentary compliance (hours) Border compliance (hours) Cost to export Documentary compliance (US\$) Border compliance (US\$) Time to import Documentary compliance (hours) Cost to import Documentary compliance (hours) Cost to import Documentary compliance (US\$) Border compliance (US\$) Border compliance (US\$)	3.0 4,250 2,876,101 24 96.29 6 9 10 55 8 10 77
Cost (% of property value) Quality of land administration index (0–30) ALBANIA Ease of doing business rank (1–190) Starting a business (rank) DTF score for starting a business (0–100) Procedures (number) Time (days) Cost (% of income per capita) Minimum capital (% of income per capita) Dealing with construction permits (rank) DTF score for dealing with construction permits (0–100) Procedures (number) Time (days) Cost (% of warehouse value) Building quality control index (0–15) Getting electricity (rank) DTF score for getting electricity (0–100)	5.0 3.0 65 91.49 5 5 12.0 0.0 106 66.27 17 220 3.5 13.0	Overall distance to frontier (DTF) score (0–100) Getting credit (rank) DTF score for getting credit (0–100) Strength of legal rights index (0–12) Depth of credit information index (0–8) Credit bureau coverage (% of adults) Credit registry coverage (% of adults) Protecting minority investors (rank) DTF score for protecting minority investors (0–100) Extent of disclosure index (0–10) Extent of director liability index (0–10) Extent of shareholder suits index (0–10) Extent of shareholder rights index (0–10) Extent of ownership and control index (0–10) Extent of corporate transparency index (0–10)	70.00 8 6 0.0 51.6 20 71.67 9 7 6 6 8	Strength of insolvency framework index (0–16) GNI per capita (USS) Population Trading across borders (rank) DTF score for trading across borders (0–100) Time to export Documentary compliance (hours) Cost to export Documentary compliance (USS) Border compliance (USS) Time to import Documentary compliance (hours) Cost to import Documentary compliance (hours) Cost to import Documentary compliance (hours) Border compliance (hours) Cost to import Documentary compliance (USS) Border compliance (USS) Border compliance (USS)	3.0 4,250 2,876,101 24 96.29 6 9 10 55 8 10 77
Cost (% of property value) Quality of land administration index (0–30) ALBANIA Ease of doing business rank (1–190) Starting a business (rank) DTF score for starting a business (0–100) Procedures (number) Time (days) Cost (% of income per capita) Minimum capital (% of income per capita) Dealing with construction permits (rank) DTF score for dealing with construction permits (0–100) Procedures (number) Time (days) Cost (% of warehouse value) Building quality control index (0–15) Getting electricity (rank) DTF score for getting electricity (0–100) Procedures (number)	5.0 3.0 65 91.49 91.20 0.0 106 66.27 17 220 3.5 13.0 157 48.31 6	Overall distance to frontier (DTF) score (0–100) Fetting credit (rank) DTF score for getting credit (0–100) Strength of legal rights index (0–12) Depth of credit information index (0–8) Credit bureau coverage (% of adults) Credit registry coverage (% of adults) Protecting minority investors (rank) DTF score for protecting minority investors (0–100) Extent of disclosure index (0–10) Extent of disclosure index (0–10) Extent of shareholder suits index (0–10) Extent of ownership and control index (0–10) Extent of corporate transparency index (0–10) Paying taxes (rank)	42 70.00 8 6 0.0 51.6 20 71.67 9 7 7 6 6 8	Strength of insolvency framework index (0–16) GNI per capita (USS) Population Trading across borders (rank) DTF score for trading across borders (0–100) Time to export Documentary compliance (hours) Border compliance (hours) Cost to export Documentary compliance (US\$) Border compliance (US\$) Time to import Documentary compliance (hours) Border compliance (hours) Cost to import Documentary compliance (US\$) Border compliance (US\$) Border compliance (US\$) Enforcing contracts (rank) DTF score for enforcing contracts (0–100)	3.0 4,250 2,876,101 24 96.29 6 9 10 55 8 10 10 77
Cost (% of property value) Quality of land administration index (0–30) ALBANIA Ease of doing business rank (1–190) Starting a business (rank) DIF score for starting a business (0–100) Procedures (number) Time (days) Cost (% of income per capita) Minimum capital (% of income per capita) Dealing with construction permits (rank) DIF score for dealing with construction permits (0–100) Procedures (number) Time (days) Cost (% of warehouse value) Building quality control index (0–15) Getting electricity (rank) DIF score for getting electricity (0–100) Procedures (number) Time (days)	5.0 3.0 65 91.49 5 5 12.0 0.0 106 66.27 17 220 3.5 13.0 157 48.31 6 134	Overall distance to frontier (DTF) score (0–100) Fetting credit (rank) OTF score for getting credit (0–100) Strength of legal rights index (0–12) Depth of credit information index (0–8) Credit bureau coverage (% of adults) Credit registry coverage (% of adults) Protecting minority investors (rank) DTF score for protecting minority investors (0–100) Extent of disclosure index (0–10) Extent of director liability index (0–10) Extent of shareholder suits index (0–10) Extent of covership and control index (0–10) Extent of covership and control index (0–10) Extent of corporate transparency index (0–10) Paying taxes (rank) DTF score for paying taxes (0–100)	42 70.00 8 6 0.0 51.6 20 71.67 9 7 7 6 6 8	Strength of insolvency framework index (0–16) GNI per capita (US\$) Population Trading across borders (rank) DTF score for trading across borders (0–100) Time to export Documentary compliance (hours) Border compliance (hours) Cost to export Documentary compliance (US\$) Border compliance (US\$) Time to import Documentary compliance (hours) Cost to import Documentary compliance (hours) Border compliance (hours) Cost to import Documentary compliance (US\$) Border compliance (US\$) Border compliance (US\$) Border compliance (US\$) Time (days)	3.0 4,250 2,876,101 24 96.29 6 9 10 55 8 10 10 77 120 53.66 525
Cost (% of property value) Quality of land administration index (0–30) ALBANIA Ease of doing business rank (1–190) Starting a business (rank) DTF score for starting a business (0–100) Procedures (number) Time (days) Cost (% of income per capita) Minimum capital (% of income per capita) Dealing with construction permits (rank) DTF score for dealing with construction permits (0–100) Procedures (number) Time (days) Cost (% of warehouse value) Building quality control index (0–15) Getting electricity (rank) DTF score for getting electricity (0–100) Procedures (number) Time (days) Cost (% of income per capita)	5.0 3.0 65 91.49 5 5 12.0 0.0 106 66.27 17 220 3.5 13.0 157 48.31 6 134 513.0	Overall distance to frontier (DTF) score (0–100) Fetting credit (rank) OTF score for getting credit (0–100) Strength of legal rights index (0–12) Depth of credit information index (0–8) Credit bureau coverage (% of adults) Credit registry coverage (% of adults) Protecting minority investors (rank) DTF score for protecting minority investors (0–100) Extent of disclosure index (0–10) Extent of director liability index (0–10) Extent of shareholder suits index (0–10) Extent of ownership and control index (0–10) Extent of corporate transparency index (0–10) Paying taxes (rank) DTF score for paying taxes (0–100) Payments (number per year)	42 70.00 8 6 0.0 51.6 20 71.67 9 7 7 6 6 6 8	Strength of insolvency framework index (0–16) GNI per capita (US\$) Population Trading across borders (rank) DTF score for trading across borders (0–100) Time to export Documentary compliance (hours) Cost to export Documentary compliance (US\$) Border compliance (US\$) Time to import Documentary compliance (hours) Cost to import Documentary compliance (hours) Border compliance (hours) Cost to import Documentary compliance (US\$) Border compliance (US\$) Border compliance (US\$) Enforcing contracts (rank) DTF score for enforcing contracts (0–100) Time (days) Cost (% of daim)	3.0 4,250 2,876,101 24 96.29 6 9 10 55 8 10 10 77 120 53.66 525 34.9
Cost (% of property value) Quality of land administration index (0–30) ALBANIA Ease of doing business rank (1–190) Starting a business (rank) DIF score for starting a business (0–100) Procedures (number) Time (days) Cost (% of income per capita) Minimum capital (% of income per capita) Dealing with construction permits (rank) DIF score for dealing with construction permits (0–100) Procedures (number) Time (days) Cost (% of warehouse value) Building quality control index (0–15) Getting electricity (rank) DIF score for getting electricity (0–100) Procedures (number) Time (days)	5.0 3.0 65 91.49 5 5 12.0 0.0 106 66.27 17 220 3.5 13.0 157 48.31 6 134	Overall distance to frontier (DTF) score (0–100) Fetting credit (rank) OTF score for getting credit (0–100) Strength of legal rights index (0–12) Depth of credit information index (0–8) Credit bureau coverage (% of adults) Credit registry coverage (% of adults) Protecting minority investors (rank) DTF score for protecting minority investors (0–100) Extent of disclosure index (0–10) Extent of director liability index (0–10) Extent of shareholder suits index (0–10) Extent of covership and control index (0–10) Extent of covership and control index (0–10) Extent of corporate transparency index (0–10) Paying taxes (rank) DTF score for paying taxes (0–100)	42 70.00 8 6 0.0 51.6 20 71.67 9 7 7 6 6 8	Strength of insolvency framework index (0–16) GNI per capita (US\$) Population Trading across borders (rank) DTF score for trading across borders (0–100) Time to export Documentary compliance (hours) Border compliance (hours) Cost to export Documentary compliance (US\$) Border compliance (US\$) Time to import Documentary compliance (hours) Cost to import Documentary compliance (hours) Border compliance (hours) Cost to import Documentary compliance (US\$) Border compliance (US\$) Border compliance (US\$) Border compliance (US\$) Time (days)	3.0 4,250 2,876,101 24 96.29 6 9 10 55 8 10 10 77 120 53.66 525
Cost (% of property value) Quality of land administration index (0–30) ALBANIA Ease of doing business rank (1–190) Starting a business (rank) DTF score for starting a business (0–100) Procedures (number) Time (days) Cost (% of income per capita) Minimum capital (% of income per capita) Dealing with construction permits (rank) DTF score for dealing with construction permits (0–100) Procedures (number) Time (days) Cost (% of warehouse value) Building quality control index (0–15) Getting electricity (rank) DTF score for getting electricity (0–100) Procedures (number) Time (days) Cost (% of income per capita)	5.0 3.0 65 91.49 5 5 12.0 0.0 106 66.27 17 220 3.5 13.0 157 48.31 6 134 513.0	Overall distance to frontier (DTF) score (0–100) Fetting credit (rank) OTF score for getting credit (0–100) Strength of legal rights index (0–12) Depth of credit information index (0–8) Credit bureau coverage (% of adults) Credit registry coverage (% of adults) Protecting minority investors (rank) DTF score for protecting minority investors (0–100) Extent of disclosure index (0–10) Extent of director liability index (0–10) Extent of shareholder suits index (0–10) Extent of ownership and control index (0–10) Extent of corporate transparency index (0–10) Paying taxes (rank) DTF score for paying taxes (0–100) Payments (number per year)	42 70.00 8 6 0.0 51.6 20 71.67 9 7 7 6 6 6 8	Strength of insolvency framework index (0–16) GNI per capita (US\$) Population Trading across borders (rank) DTF score for trading across borders (0–100) Time to export Documentary compliance (hours) Cost to export Documentary compliance (US\$) Border compliance (US\$) Time to import Documentary compliance (hours) Cost to import Documentary compliance (hours) Border compliance (hours) Cost to import Documentary compliance (US\$) Border compliance (US\$) Border compliance (US\$) Enforcing contracts (rank) DTF score for enforcing contracts (0–100) Time (days) Cost (% of daim)	3.0 4,250 2,876,101 24 96.29 6 9 10 55 8 10 10 77 120 53.66 525 34.9
Cost (% of property value) Quality of land administration index (0–30) ALBANIA Ease of doing business rank (1–190) Starting a business (rank) DIF score for starting a business (0–100) Procedures (number) Time (days) Cost (% of income per capita) Minimum capital (% of income per capita) Dealing with construction permits (rank) DIF score for dealing with construction permits (0–100) Procedures (number) Time (days) Cost (% of warehouse value) Building quality control index (0–15) Getting electricity (rank) DIF score for getting electricity (0–100) Procedures (number) Time (days) Cost (% of income per capita) Reliability of supply and transparency of tariffs index (0–8)	5.0 3.0 65 91.49 5 5 12.0 0.0 106 66.27 17 220 3.5 13.0 157 48.31 6 134 513.0	Overall distance to frontier (DTF) score (0–100) Fetting credit (rank) DTF score for getting credit (0–100) Strength of legal rights index (0–12) Depth of credit information index (0–8) Credit bureau coverage (% of adults) Credit registry coverage (% of adults) Protecting minority investors (rank) DTF score for protecting minority investors (0–100) Extent of disclosure index (0–10) Extent of director liability index (0–10) Extent of shareholder suits index (0–10) Extent of swareholder sight index (0–10) Extent of corporate transparency index (0–10) Paying taxes (rank) DTF score for paying taxes (0–100) Payments (number per year) Time (hours per year) Total tax and contribution rate (% of profit)	42 70.00 8 6 0.0 51.6 20 71.67 9 7 7 6 6 8 8 125 63.94 35 261	Strength of insolvency framework index (0–16) GNI per capita (US\$) Population Trading across borders (rank) DTF score for trading across borders (0–100) Time to export Documentary compliance (hours) Border compliance (hours) Cost to export Documentary compliance (US\$) Border compliance (US\$) Time to import Documentary compliance (hours) Border compliance (hours) Cost to import Documentary compliance (US\$) Border compliance (US\$) Border compliance (US\$) Border compliance (US\$) Border compliance (US\$) Cost to import Documentary compliance (US\$) Border compliance (US\$) Cost to import Documentary compliance (US\$) Cost (% of daim) Quality of judicial processes index (0–18)	3.0 4,250 2,876,101 24 96.29 6 9 10 55 8 10 10 77 120 53.66 525 34.9
Cost (% of property value) Quality of land administration index (0–30) ALBANIA Ease of doing business rank (1–190) Starting a business (rank) DTF score for starting a business (0–100) Procedures (number) Time (days) Cost (% of income per capita) Minimum capital (% of income per capita) Dealing with construction permits (rank) DIF score for dealing with construction permits (0–100) Procedures (number) Time (days) Cost (% of warehouse value) Building quality control index (0–15) Getting electricity (rank) DTF score for getting electricity (0–100) Procedures (number) Time (days) Cost (% of income per capita) Reliability of supply and transparency of tariffs index (0–8) Registering property (rank)	5.0 3.0 45 91.49 5 5 12.0 0.0 106 66.27 17 220 3.5 13.0 157 48.31 6 134 513.0	Overall distance to frontier (DTF) score (0–100) Fetting credit (rank) OTF score for getting credit (0–100) Strength of legal rights index (0–12) Depth of credit information index (0–8) Credit bureau coverage (% of adults) Credit registry coverage (% of adults) Protecting minority investors (rank) DTF score for protecting minority investors (0–100) Extent of disclosure index (0–10) Extent of disclosure index (0–10) Extent of shareholder suits index (0–10) Extent of ownership and control index (0–10) Extent of corporate transparency index (0–10) Paying taxes (rank) DTF score for paying taxes (0–100) Payments (number per year) Time (hours per year)	42 70.00 8 6 0.0 51.6 20 71.67 9 7 7 6 6 8 8 125 63.94 35 261 37.3	Strength of insolvency framework index (0–16) GNI per capita (US\$) Population Trading across borders (rank) DTF score for trading across borders (0–100) Time to export Documentary compliance (hours) Cost to export Documentary compliance (US\$) Border compliance (US\$) Time to import Documentary compliance (hours) Cost to import Documentary compliance (US\$) Border compliance (hours) Cost to import Documentary compliance (US\$) Border compliance (US\$) Border compliance (US\$) Enforcing contracts (rank) DTF score for enforcing contracts (0–100) Time (days) Cost (% of daim) Quality of judicial processes index (0–18) Resolving insolvency (rank)	3.0 4,250 2,876,101 24 96.29 6 9 10 555 8 10 10 77 120 53.66 525 34.9 6.0
Cost (% of property value) Quality of land administration index (0–30) ALBANIA Ease of doing business rank (1–190) Starting a business (rank) DTF score for starting a business (0–100) Procedures (number) Time (days) Cost (% of income per capita) Minimum capital (% of income per capita) Dealing with construction permits (rank) DTF score for dealing with construction permits (0–100) Procedures (number) Time (days) Cost (% of warehouse value) Building quality control index (0–15) Getting electricity (rank) DTF score for getting electricity (0–100) Procedures (number) Time (days) Cost (% of income per capita) Reliability of supply and transparency of tariffs index (0–8) Registering property (rank) DTF score for registering property (0–100)	5.0 3.0 65 91.49 5 5 12.0 0.0 106 66.27 17 220 3.5 13.0 157 48.31 6 134,5 133.0 0	Overall distance to frontier (DTF) score (0–100) Fetting credit (rank) DTF score for getting credit (0–100) Strength of legal rights index (0–12) Depth of credit information index (0–8) Credit bureau coverage (% of adults) Credit registry coverage (% of adults) Protecting minority investors (rank) DTF score for protecting minority investors (0–100) Extent of disclosure index (0–10) Extent of director liability index (0–10) Extent of shareholder suits index (0–10) Extent of swareholder sight index (0–10) Extent of corporate transparency index (0–10) Paying taxes (rank) DTF score for paying taxes (0–100) Payments (number per year) Time (hours per year) Total tax and contribution rate (% of profit)	42 70.00 8 6 0.0 51.6 20 71.67 9 7 7 6 6 8 8 125 63.94 35 261 37.3	Strength of insolvency framework index (0–16) GNI per capita (US\$) Population Trading across borders (rank) DTF score for trading across borders (0–100) Time to export Documentary compliance (hours) Border compliance (hours) Cost to export Documentary compliance (US\$) Border compliance (US\$) Time to import Documentary compliance (hours) Border compliance (hours) Cost to import Documentary compliance (US\$) Border compliance (US\$) Border compliance (US\$) Border compliance (US\$) Border compliance (US\$) Cost (of to import) Documentary compliance (US\$) Border compliance (US\$) Border compliance (US\$) Enforcing contracts (rank) DTF score for enforcing contracts (0–100) Time (days) Cost (% of daim) Quality of judicial processes index (0–18) Resolving insolvency (rank) DTF score for resolving insolvency (0–100)	3.0 4,250 2,876,101 24 96.29 6 9 10 55 8 10 10 77 120 53.66 525 34.9 6.0
Cost (% of property value) Quality of land administration index (0–30) ALBANIA Ease of doing business rank (1–190) Starting a business (rank) DIF score for starting a business (0–100) Procedures (number) Time (days) Cost (% of income per capita) Minimum capital (% of income per capita) Dealing with construction permits (rank) DIF score for dealing with construction permits (0–100) Procedures (number) Time (days) Cost (% of warehouse value) Building quality control index (0–15) Getting electricity (rank) DIF score for getting electricity (0–100) Procedures (number) Time (days) Cost (% of income per capita) Reliability of supply and transparency of tariffs index (0–8) Registering property (rank) DIF score for registering property (0–100) Procedures (number)	5.0 3.0 65 45 91.49 5 5 12.0 0.0 106 66.27 17 220 3.5 13.0 157 48.31 6 134 513.0 0	Overall distance to frontier (DTF) score (0–100) Fetting credit (rank) DTF score for getting credit (0–100) Strength of legal rights index (0–12) Depth of credit information index (0–8) Credit bureau coverage (% of adults) Credit registry coverage (% of adults) Protecting minority investors (rank) DTF score for protecting minority investors (0–100) Extent of disclosure index (0–10) Extent of director liability index (0–10) Extent of shareholder suits index (0–10) Extent of swareholder sight index (0–10) Extent of corporate transparency index (0–10) Paying taxes (rank) DTF score for paying taxes (0–100) Payments (number per year) Time (hours per year) Total tax and contribution rate (% of profit)	42 70.00 8 6 0.0 51.6 20 71.67 9 7 7 6 6 8 8 125 63.94 35 261 37.3	Strength of insolvency framework index (0–16) GNI per capita (US\$) Population Trading across borders (rank) DTF score for trading across borders (0–100) Time to export Documentary compliance (hours) Border compliance (hours) Cost to export Documentary compliance (US\$) Border compliance (US\$) Time to import Documentary compliance (hours) Border compliance (hours) Cost to import Documentary compliance (US\$) Border compliance (US\$)	3.0 4,250 2,876,101 24 96.29 6 9 10 55 8 10 10 77 120 53.66 525 34.9 6.0 41 66.13 2.0
Cost (% of property value) Quality of land administration index (0–30) ALBANIA Ease of doing business rank (1–190) Starting a business (rank) DTF score for starting a business (0–100) Procedures (number) Time (days) Cost (% of income per capita) Minimum capital (% of income per capita) Dealing with construction permits (rank) DTF score for dealing with construction permits (0–100) Procedures (number) Time (days) Cost (% of warehouse value) Building quality control index (0–15) Getting electricity (rank) DTF score for getting electricity (0–100) Procedures (number) Time (days) Cost (% of income per capita) Reliability of supply and transparency of tariffs index (0–8) Registering property (rank) DTF score for registering property (0–100) Procedures (number) Time (days)	5.0 3.0 45 91.49 5 5 12.0 0.0 106 66.27 17 220 3.5 13.0 157 48.31 6 134 513.0 0	Overall distance to frontier (DTF) score (0–100) Fetting credit (rank) DTF score for getting credit (0–100) Strength of legal rights index (0–12) Depth of credit information index (0–8) Credit bureau coverage (% of adults) Credit registry coverage (% of adults) Protecting minority investors (rank) DTF score for protecting minority investors (0–100) Extent of disclosure index (0–10) Extent of director liability index (0–10) Extent of shareholder suits index (0–10) Extent of swareholder sight index (0–10) Extent of corporate transparency index (0–10) Paying taxes (rank) DTF score for paying taxes (0–100) Payments (number per year) Time (hours per year) Total tax and contribution rate (% of profit)	42 70.00 8 6 0.0 51.6 20 71.67 9 7 7 6 6 8 8 125 63.94 35 261 37.3	Strength of insolvency framework index (0–16) GNI per capita (US\$) Population Trading across borders (rank) DTF score for trading across borders (0–100) Time to export Documentary compliance (hours) Border compliance (hours) Cost to export Documentary compliance (US\$) Border compliance (US\$) Time to import Documentary compliance (hours) Cost to import Documentary compliance (US\$) Border compliance (hours) Cost to import Documentary compliance (US\$) Border compliance (US\$) Enforcing contracts (rank) DTF score for enforcing contracts (0–100) Time (days) Cost (% of claim) Quality of judicial processes index (0–18) Resolving insolvency (rank) DTF score for resolving insolvency (0–100) Time (years) Cost (% of estate)	3.0 4,250 2,876,101 24 96.29 6 9 10 555 8 10 10 77 120 53.66 525 34.9 6.0 41 66.13 2.0 10.0
Cost (% of property value) Quality of land administration index (0–30) ALBANIA Ease of doing business rank (1–190) Starting a business (rank) DIF score for starting a business (0–100) Procedures (number) Time (days) Cost (% of income per capita) Minimum capital (% of income per capita) Dealing with construction permits (rank) DIF score for dealing with construction permits (0–100) Procedures (number) Time (days) Cost (% of warehouse value) Building quality control index (0–15) Getting electricity (rank) DIF score for getting electricity (0–100) Procedures (number) Time (days) Cost (% of income per capita) Reliability of supply and transparency of tariffs index (0–8) Registering property (rank) DIF score for registering property (0–100) Procedures (number)	5.0 3.0 65 45 91.49 5 5 12.0 0.0 106 66.27 17 220 3.5 13.0 157 48.31 6 134 513.0 0	Overall distance to frontier (DTF) score (0–100) Fetting credit (rank) DTF score for getting credit (0–100) Strength of legal rights index (0–12) Depth of credit information index (0–8) Credit bureau coverage (% of adults) Credit registry coverage (% of adults) Protecting minority investors (rank) DTF score for protecting minority investors (0–100) Extent of disclosure index (0–10) Extent of director liability index (0–10) Extent of shareholder suits index (0–10) Extent of swareholder sight index (0–10) Extent of corporate transparency index (0–10) Paying taxes (rank) DTF score for paying taxes (0–100) Payments (number per year) Time (hours per year) Total tax and contribution rate (% of profit)	42 70.00 8 6 0.0 51.6 20 71.67 9 7 7 6 6 8 8 125 63.94 35 261 37.3	Strength of insolvency framework index (0–16) GNI per capita (US\$) Population Trading across borders (rank) DTF score for trading across borders (0–100) Time to export Documentary compliance (hours) Border compliance (hours) Cost to export Documentary compliance (US\$) Border compliance (US\$) Time to import Documentary compliance (hours) Border compliance (hours) Cost to import Documentary compliance (US\$) Border compliance (US\$)	3.0 4,250 2,876,101 24 96.29 6 9 10 55 8 10 10 77 120 53.66 525 34.9 6.0 41 66.13 2.0

Note: Most indicator sets refer to a case scenario in the largest business city of an economy, though for 11 economies the data are a population-weighted average for the two largest business cities. For some indicators a result of "no practice" may be recorded for an economy; see the data notes for more details. In starting a business, procedures (number), time (days) and cost (% of income per capita) are calculated as the average of both men and women. For the postfiling index, a result of "not applicable" may be recorded for an economy.

ALGERIA		Middle East & North Africa		GNI per capita (US\$)	4,270
Ease of doing business rank (1–190)	166	Overall distance to frontier (DTF) score (0–100)	46.71	Population	40,606,052
Starting a business (rank)	145	Getting credit (rank)	177	Trading across borders (rank)	181
DTF score for starting a business (0–100) Procedures (number)	77.54 12	DTF score for getting credit (0–100) Strength of legal rights index (0–12)	10.00	DTF score for trading across borders (0–100) Time to export	24.15
Time (days)	20	Depth of credit information index (0–12)	0	Documentary compliance (hours)	149
Cost (% of income per capita)	11.1	Credit bureau coverage (% of adults)	0.0	Border compliance (hours)	118
Minimum capital (% of income per capita)	0.0	Credit registry coverage (% of adults)	2.9	Cost to export	
Dealing with construction permits (rank)	146	Protecting minority investors (rank)	170	Documentary compliance (US\$) Border compliance (US\$)	374 593
DTF score for dealing with construction permits (0–100)	58.89	DTF score for protecting minority investors (0–100)	33.33	Time to import	393
Procedures (number)	19	Extent of disclosure index (0–10)	4	Documentary compliance (hours)	249
Time (days)	146	Extent of director liability index (0–10)	1	Border compliance (hours)	327
Cost (% of warehouse value) Building quality control index (0–15)	8.1 10.0	Ease of shareholder suits index (0–10) Extent of shareholder rights index (0–10)	5 3	Cost to import Documentary compliance (US\$)	400
Building quality control index (0-13)	10.0	Extent of smaleholder rights index (0–10) Extent of ownership and control index (0–10)	4	Border compliance (US\$)	466
Getting electricity (rank)	120	Extent of corporate transparency index (0–10)	3		
DTF score for getting electricity (0–100)	60.56	• • • • • • •	457	Enforcing contracts (rank)	103
Procedures (number) Time (days)	5 180	Paying taxes (rank) DTF score for paying taxes (0–100)	157 54.11	DTF score for enforcing contracts (0–100) Time (days)	55.49 630
Cost (% of income per capita)	1,335.3	Payments (number per year)	27	Cost (% of claim)	19.9
Reliability of supply and transparency of tariffs index (0-8)	5	Time (hours per year)	265	Quality of judicial processes index (0-18)	5.5
		Total tax and contribution rate (% of profit)	65.6		
Registering property (rank)	163	Postfiling index (0–100)	49.77	Resolving insolvency (rank)	71
DTF score for registering property (0–100)	43.83 10			DTF score for resolving insolvency (0–100)	49.24
Procedures (number) Time (days)	55			Time (years) Cost (% of estate)	1.3 7.0
Cost (% of property value)	7.1			Recovery rate (cents on the dollar)	50.8
Quality of land administration index (0–30)	7.0			Strength of insolvency framework index (0–16)	7.0
ANGOLA		Sub-Saharan Africa		GNI per capita (US\$)	3,440
Ease of doing business rank (1–190)	175	Overall distance to frontier (DTF) score (0–100)	41.49	Population	28,813,463
Starting a business (rank)	134	Getting credit (rank)	183	✓ Trading across borders (rank)	180
DTF score for starting a business (0–100)	80.09	DTF score for getting credit (0–100)	5.00	DTF score for trading across borders (0–100)	25.28
Procedures (number)	7	Strength of legal rights index (0–12)	1	Time to export	160
Time (days) Cost (% of income per capita)	36 17.4	Depth of credit information index (0–8) Credit bureau coverage (% of adults)	0 0.0	Documentary compliance (hours) Border compliance (hours)	169 192
Minimum capital (% of income per capita)	0.0	Credit bureau coverage (% of adults) Credit registry coverage (% of adults)	1.9	Cost to export	192
		,		Documentary compliance (US\$)	240
✓ Dealing with construction permits (rank)	80	Protecting minority investors (rank)	81	Border compliance (US\$)	825
DTF score for dealing with construction permits (0–100)	68.80	DTF score for protecting minority investors (0–100)	55.00	Time to import	100
Procedures (number) Time (days)	10 173	Extent of disclosure index (0–10) Extent of director liability index (0–10)	4 6	Documentary compliance (hours) Border compliance (hours)	180 96
Cost (% of warehouse value)	0.5	Ease of shareholder suits index (0–10)	6	Cost to import	30
Building quality control index (0–15)	6.0	Extent of shareholder rights index (0–10)	7	Documentary compliance (US\$)	460
Cattle and Landside (cont.)	165	Extent of ownership and control index (0–10)	6	Border compliance (US\$)	1,030
Getting electricity (rank) DTF score for getting electricity (0–100)	165 44.08	Extent of corporate transparency index (0–10)	4	Enforcing contracts (rank)	186
Procedures (number)	7	Paying taxes (rank)	103	DTF score for enforcing contracts (0–100)	26.26
Time (days)	121	DTF score for paying taxes (0–100)	69.54	Time (days)	1,296
Cost (% of income per capita)					
D. C. L. Ch	990.1	Payments (number per year)	31	Cost (% of claim)	44.4
Reliability of supply and transparency of tariffs index (0–8)	990.1 0	Time (hours per year)	287	Cost (% of claim) Quality of judicial processes index (0–18)	44.4 4.5
		Time (hours per year) Total tax and contribution rate (% of profit)		Quality of judicial processes index (0–18)	
Registering property (rank) DTF score for registering property (0–100)	172 40.86	Time (hours per year)	287 49.1	Quality of judicial processes index (0–18) Resolving insolvency (rank) DTF score for resolving insolvency (0–100)	4.5 168 0.00
Registering property (rank) DTF score for registering property (0–100) Procedures (number)	172 40.86 7	Time (hours per year) Total tax and contribution rate (% of profit)	287 49.1	Quality of judicial processes index (0–18) Resolving insolvency (rank) DTF score for resolving insolvency (0–100) Time (years)	4.5 168 0.00 no practice
Registering property (rank) DTF score for registering property (0–100) Procedures (number) Time (days)	172 40.86 7 190	Time (hours per year) Total tax and contribution rate (% of profit)	287 49.1	Quality of judicial processes index (0–18) Resolving insolvency (rank) DTF score for resolving insolvency (0–100) Time (years) Cost (% of estate)	4.5 168 0.00 no practice no practice
Registering property (rank) DTF score for registering property (0–100) Procedures (number) Time (days) Cost (% of property value)	172 40.86 7 190 2.9	Time (hours per year) Total tax and contribution rate (% of profit)	287 49.1	Quality of judicial processes index (0–18) Resolving insolvency (rank) DTF score for resolving insolvency (0–100) Time (years) Cost (% of estate) Recovery rate (cents on the dollar)	4.5 168 0.00 no practice no practice 0.0
Registering property (rank) DTF score for registering property (0–100) Procedures (number) Time (days) Cost (% of property value) Quality of land administration index (0–30)	172 40.86 7 190	Time (hours per year) Total tax and contribution rate (% of profit) Postfiling index (0–100)	287 49.1	Quality of judicial processes index (0–18) Resolving insolvency (rank) DTF score for resolving insolvency (0–100) Time (years) Cost (% of estate) Recovery rate (cents on the dollar) Strength of insolvency framework index (0–16)	4.5 168 0.00 no practice no practice 0.0 0.0
Registering property (rank) DTF score for registering property (0–100) Procedures (number) Time (days) Cost (% of property value) Quality of land administration index (0–30) ANTIGUA AND BARBUDA	172 40.86 7 190 2.9 7.0	Time (hours per year) Total tax and contribution rate (% of profit) Postfiling index (0–100) Latin America & Caribbean	287 49.1 94.95	Quality of judicial processes index (0–18) Resolving insolvency (rank) DTF score for resolving insolvency (0–100) Time (years) Cost (% of estate) Recovery rate (cents on the dollar) Strength of insolvency framework index (0–16) GNI per capita (USS)	4.5 168 0.00 no practice no practice 0.0 0.0 13,400
Registering property (rank) DTF score for registering property (0–100) Procedures (number) Time (days) Cost (% of property value) Quality of land administration index (0–30) ANTIGUA AND BARBUDA Ease of doing business rank (1–190)	172 40.86 7 190 2.9 7.0	Time (hours per year) Total tax and contribution rate (% of profit) Postfiling index (0–100) Latin America & Caribbean Overall distance to frontier (DTF) score (0–100)	287 49.1 94.95	Quality of judicial processes index (0–18) Resolving insolvency (rank) DTF score for resolving insolvency (0–100) Time (years) Cost (% of estate) Recovery rate (cents on the dollar) Strength of insolvency framework index (0–16) GNI per capita (USS) Population	4.5 168 0.00 no practice no practice 0.0 0.0 13,400 100,963
Registering property (rank) DTF score for registering property (0–100) Procedures (number) Time (days) Cost (% of property value) Quality of land administration index (0–30) ANTIGUA AND BARBUDA Ease of doing business rank (1–190) Starting a business (rank)	172 40.86 7 190 2.9 7.0	Time (hours per year) Total tax and contribution rate (% of profit) Postfiling index (0–100) Latin America & Caribbean Overall distance to frontier (DTF) score (0–100) Getting credit (rank)	287 49.1 94.95 59.63	Quality of judicial processes index (0–18) Resolving insolvency (rank) DTF score for resolving insolvency (0–100) Time (years) Cost (% of estate) Recovery rate (cents on the dollar) Strength of insolvency framework index (0–16) GNI per capita (USS) Population Trading across borders (rank)	4.5 168 0.00 no practice no practice 0.0 0.0 13,400 100,963
Registering property (rank) DTF score for registering property (0–100) Procedures (number) Time (days) Cost (% of property value) Quality of land administration index (0–30) ANTIGUA AND BARBUDA Ease of doing business rank (1–190)	172 40.86 7 190 2.9 7.0	Time (hours per year) Total tax and contribution rate (% of profit) Postfiling index (0–100) Latin America & Caribbean Overall distance to frontier (DTF) score (0–100)	287 49.1 94.95	Quality of judicial processes index (0–18) Resolving insolvency (rank) DTF score for resolving insolvency (0–100) Time (years) Cost (% of estate) Recovery rate (cents on the dollar) Strength of insolvency framework index (0–16) GNI per capita (USS) Population	4.5 168 0.00 no practice no practice 0.0 0.0 13,400 100,963
Registering property (rank) DTF score for registering property (0–100) Procedures (number) Time (days) Cost (% of property value) Quality of land administration index (0–30) ANTIGUA AND BARBUDA Ease of doing business rank (1–190) Starting a business (rank) DTF score for starting a business (0–100) Procedures (number) Time (days)	172 40.86 7 190 2.9 7.0 107 126 81.69 9 22	Time (hours per year) Total tax and contribution rate (% of profit) Postfiling index (0–100) Latin America & Caribbean Overall distance to frontier (DTF) score (0–100) Getting credit (rank) DTF score for getting credit (0–100) Strength of legal rights index (0–12) Depth of credit information index (0–8)	287 49.1 94.95 59.63 159 25.00 5	Quality of judicial processes index (0–18) Resolving insolvency (rank) DTF score for resolving insolvency (0–100) Time (years) Cost (% of estate) Recovery rate (cents on the dollar) Strength of insolvency framework index (0–16) GNI per capita (USS) Population Trading across borders (rank) DTF score for trading across borders (0–100) Time to export Documentary compliance (hours)	4.5 168 0.00 no practice no practice 10.0 0.0 13,400 100,963 101 68.73
Registering property (rank) DTF score for registering property (0–100) Procedures (number) Time (days) Cost (% of property value) Quality of land administration index (0–30) ANTIGUA AND BARBUDA Ease of doing business rank (1–190) Starting a business (rank) DTF score for starting a business (0–100) Procedures (number) Time (days) Cost (% of income per capita)	0 172 40.86 7 190 2.9 7.0 107 126 81.69 9 22 9.1	Time (hours per year) Total tax and contribution rate (% of profit) Postfiling index (0–100) Latin America & Caribbean Overall distance to frontier (DTF) score (0–100) Getting credit (rank) DTF score for getting credit (0–100) Strength of legal rights index (0–12) Depth of credit information index (0–8) Credit bureau coverage (% of adults)	287 49.1 94.95 59.63 159 25.00 5 0	Quality of judicial processes index (0–18) Resolving insolvency (rank) DTF score for resolving insolvency (0–100) Time (years) Cost (% of estate) Recovery rate (cents on the dollar) Strength of insolvency framework index (0–16) GNI per capita (USS) Population Trading across borders (rank) DTF score for trading across borders (0–100) Time to export Documentary compliance (hours) Border compliance (hours)	4.5 168 0.00 no practice no practice 10.00 0.0 13,400 100,963 101 68.73
Registering property (rank) DTF score for registering property (0–100) Procedures (number) Time (days) Cost (% of property value) Quality of land administration index (0–30) ANTIGUA AND BARBUDA Ease of doing business rank (1–190) Starting a business (rank) DTF score for starting a business (0–100) Procedures (number) Time (days)	172 40.86 7 190 2.9 7.0 107 126 81.69 9 22	Time (hours per year) Total tax and contribution rate (% of profit) Postfiling index (0–100) Latin America & Caribbean Overall distance to frontier (DTF) score (0–100) Getting credit (rank) DTF score for getting credit (0–100) Strength of legal rights index (0–12) Depth of credit information index (0–8)	287 49.1 94.95 59.63 159 25.00 5	Quality of judicial processes index (0–18) Resolving insolvency (rank) DTF score for resolving insolvency (0–100) Time (years) Cost (% of estate) Recovery rate (cents on the dollar) Strength of insolvency framework index (0–16) GNI per capita (USS) Population Trading across borders (rank) DTF score for trading across borders (0–100) Time to export Documentary compliance (hours) Border compliance (hours) Cost to export	4.5 168 0.00 no practice no practice no practice 10.0 0.0 13,400 100,963 101 68.73 51 61
Registering property (rank) DTF score for registering property (0–100) Procedures (number) Time (days) Cost (% of property value) Quality of land administration index (0–30) ANTIGUA AND BARBUDA Ease of doing business rank (1–190) Starting a business (rank) DTF score for starting a business (0–100) Procedures (number) Time (days) Cost (% of income per capita)	0 172 40.86 7 190 2.9 7.0 107 126 81.69 9 22 9.1	Time (hours per year) Total tax and contribution rate (% of profit) Postfiling index (0–100) Latin America & Caribbean Overall distance to frontier (DTF) score (0–100) Getting credit (rank) DTF score for getting credit (0–100) Strength of legal rights index (0–12) Depth of credit information index (0–8) Credit bureau coverage (% of adults) Credit registry coverage (% of adults)	287 49.1 94.95 59.63 159 25.00 5 0	Quality of judicial processes index (0–18) Resolving insolvency (rank) DTF score for resolving insolvency (0–100) Time (years) Cost (% of estate) Recovery rate (cents on the dollar) Strength of insolvency framework index (0–16) GNI per capita (USS) Population Trading across borders (rank) DTF score for trading across borders (0–100) Time to export Documentary compliance (hours) Cost to export Documentary compliance (US\$)	4.5 168 0.00 no practice no practice 10.0 0.0 13,400 100,963 101 68.73
Registering property (rank) DTF score for registering property (0–100) Procedures (number) Time (days) Cost (% of property value) Quality of land administration index (0–30) ANTIGUA AND BARBUDA Ease of doing business rank (1–190) Starting a business (rank) DTF score for starting a business (0–100) Procedures (number) Time (days) Cost (% of income per capita) Minimum capital (% of income per capita) Dealing with construction permits (rank) DTF score for dealing with construction permits (0–100)	0 172 40.86 7 190 2.9 7.0 107 126 81.69 9 22 9.1 0.0	Time (hours per year) Total tax and contribution rate (% of profit) Postfiling index (0–100) Latin America & Caribbean Overall distance to frontier (DTF) score (0–100) Getting credit (rank) DTF score for getting credit (0–100) Strength of legal rights index (0–12) Depth of credit information index (0–8) Credit bureau coverage (% of adults) Credit registry coverage (% of adults) Protecting minority investors (rank) DTF score for protecting minority investors (0–100)	287 49.1 94.95 59.63 159 25.00 5 0 0.0	Quality of judicial processes index (0–18) Resolving insolvency (rank) DTF score for resolving insolvency (0–100) Time (years) Cost (% of estate) Recovery rate (cents on the dollar) Strength of insolvency framework index (0–16) GNI per capita (USS) Population Trading across borders (rank) DTF score for trading across borders (0–100) Time to export Documentary compliance (hours) Border compliance (hours) Cost to export	4.5 168 0.00 no practice no practice 10.00 0.0 13,400 100,963 101 68.73 51 61
Registering property (rank) DTF score for registering property (0–100) Procedures (number) Time (days) Cost (% of property value) Quality of land administration index (0–30) ANTIGUA AND BARBUDA Ease of doing business rank (1–190) Starting a business (rank) DTF score for starting a business (0–100) Procedures (number) Time (days) Cost (% of income per capita) Minimum capital (% of income per capita) Dealing with construction permits (rank) DTF score for dealing with construction permits (0–100) Procedures (number)	0 172 40.86 7 190 2.9 7.0 107 126 81.69 9 22 9.1 0.0	Time (hours per year) Total tax and contribution rate (% of profit) Postfiling index (0–100) Latin America & Caribbean Overall distance to frontier (DTF) score (0–100) Getting credit (rank) DTF score for getting credit (0–100) Strength of legal rights index (0–12) Depth of credit information index (0–8) Credit bureau coverage (% of adults) Credit registry coverage (% of adults) Protecting minority investors (rank) DTF score for protecting minority investors (0–100) Extent of disclosure index (0–10)	287 49.1 94.95 59.63 159 25.00 0.0 0.0 96 51.67 4	Quality of judicial processes index (0–18) Resolving insolvency (rank) DTF score for resolving insolvency (0–100) Time (years) Cost (% of estate) Recovery rate (cents on the dollar) Strength of insolvency framework index (0–16) GNI per capita (USS) Population Trading across borders (rank) DTF score for trading across borders (0–100) Time to export Documentary compliance (hours) Cost to export Documentary compliance (USS) Border compliance (USS) Border compliance (USS) Time to import Documentary compliance (hours)	4.5 168 0.00 no practice no practice 10.0 0.0 13,400 100,963 101 68.73 51 61 121 546
Registering property (rank) DTF score for registering property (0–100) Procedures (number) Time (days) Cost (% of property value) Quality of land administration index (0–30) ANTIGUA AND BARBUDA Ease of doing business rank (1–190) Starting a business (rank) DTF score for starting a business (0–100) Procedures (number) Time (days) Cost (% of income per capita) Minimum capital (% of income per capita) Dealing with construction permits (rank) DTF score for dealing with construction permits (0–100) Procedures (number) Time (days)	172 40.86 7 190 2.9 7.0 107 126 81.69 9 22 9.1 0.0 99 67.09 19	Time (hours per year) Total tax and contribution rate (% of profit) Postfiling index (0–100) Latin America & Caribbean Overall distance to frontier (DTF) score (0–100) Getting credit (rank) DTF score for getting credit (0–100) Strength of legal rights index (0–12) Depth of credit information index (0–8) Credit bureau coverage (% of adults) Credit registry coverage (% of adults) Protecting minority investors (rank) DTF score for protecting minority investors (0–100) Extent of disclosure index (0–10) Extent of director liability index (0–10)	287 49.1 94.95 59.63 159 25.00 5 0.0 0.0 96 51.67 4 8	Quality of judicial processes index (0–18) Resolving insolvency (rank) DTF score for resolving insolvency (0–100) Time (years) Cost (% of estate) Recovery rate (cents on the dollar) Strength of insolvency framework index (0–16) GNI per capita (USS) Population Trading across borders (rank) DTF score for trading across borders (0–100) Time to export Documentary compliance (hours) Border compliance (uSS) Border compliance (USS) Border compliance (USS) Time to import Documentary compliance (hours) Border compliance (hours) Border compliance (hours) Border compliance (hours)	4.5 168 0.00 no practice no practice no practice 10.0 0.0 13,400 100,963 101 68.73 51 61 121 546
Registering property (rank) DTF score for registering property (0–100) Procedures (number) Time (days) Cost (% of property value) Quality of land administration index (0–30) ANTIGUA AND BARBUDA Ease of doing business rank (1–190) Starting a business (rank) DTF score for starting a business (0–100) Procedures (number) Time (days) Cost (% of income per capita) Minimum capital (% of income per capita) Dealing with construction permits (rank) DTF score for dealing with construction permits (0–100) Procedures (number) Time (days) Time (days) Cost (% of warehouse value)	0 172 40.86 7 190 2.9 7.0 107 126 81.69 9 22 9.1 0.0 99 67.09 195 195 195 195 195 195 195 19	Time (hours per year) Total tax and contribution rate (% of profit) Postfiling index (0–100) Latin America & Caribbean Overall distance to frontier (DTF) score (0–100) Getting credit (rank) DTF score for getting credit (0–100) Strength of legal rights index (0–12) Depth of credit information index (0–8) Credit bureau coverage (% of adults) Credit registry coverage (% of adults) Protecting minority investors (rank) DTF score for protecting minority investors (0–100) Extent of disclosure index (0–10) Extent of director liability index (0–10) Ease of shareholder suits index (0–10)	287 49.1 94.95 59.63 159 25.00 0.0 0.0 96 51.67 4	Quality of judicial processes index (0–18) Resolving insolvency (rank) DTF score for resolving insolvency (0–100) Time (years) Cost (% of estate) Recovery rate (cents on the dollar) Strength of insolvency framework index (0–16) GNI per capita (USS) Population Trading across borders (rank) DTF score for trading across borders (0–100) Time to export Documentary compliance (hours) Cost to export Documentary compliance (USS) Border compliance (USS) Border compliance (USS) Time to import Documentary compliance (hours)	4.5 168 0.00 no practice no practice 10.0 0.0 13,400 100,963 101 68.73 51 61 121 546
Registering property (rank) DTF score for registering property (0–100) Procedures (number) Time (days) Cost (% of property value) Quality of land administration index (0–30) ANTIGUA AND BARBUDA Ease of doing business rank (1–190) Starting a business (rank) DTF score for starting a business (0–100) Procedures (number) Time (days) Cost (% of income per capita) Minimum capital (% of income per capita) Dealing with construction permits (rank) DTF score for dealing with construction permits (0–100) Procedures (number) Time (days) Cost (% of warehouse value) Building quality control index (0–15)	0 172 40.86 7 190 2.9 7.0 107 126 81.69 9 22 9.1 0.0 99 67.09 19 135 0.8 9.0	Time (hours per year) Total tax and contribution rate (% of profit) Postfiling index (0–100) Latin America & Caribbean Overall distance to frontier (DTF) score (0–100) Getting credit (rank) DTF score for getting credit (0–100) Strength of legal rights index (0–12) Depth of credit information index (0–8) Credit bureau coverage (% of adults) Credit registry coverage (% of adults) Protecting minority investors (rank) DTF score for protecting minority investors (0–100) Extent of disclosure index (0–10) Extent of director liability index (0–10) Extent of shareholder suits index (0–10) Extent of shareholder rights index (0–10) Extent of swareholder rights index (0–10) Extent of ownership and control index (0–10)	287 49.1 94.95 59.63 159 25.00 5 0 0.0 0.0 96 51.67 4 8 8 4 4	Quality of judicial processes index (0–18) Resolving insolvency (rank) DTF score for resolving insolvency (0–100) Time (years) Cost (% of estate) Recovery rate (cents on the dollar) Strength of insolvency framework index (0–16) GNI per capita (USS) Population Trading across borders (rank) DTF score for trading across borders (0–100) Time to export Documentary compliance (hours) Border compliance (hours) Cost to export Documentary compliance (US\$) Border compliance (US\$) Time to import Documentary compliance (hours) Border compliance (hours) Border compliance (hours) Cost to import Documentary compliance (hours) Border compliance (hours)	4.5 168 0.00 no practice no practice no practice 10.0 0.0 13,400 100,963 101 68.73 51 61 121 546 48 61
Registering property (rank) DTF score for registering property (0–100) Procedures (number) Time (days) Cost (% of property value) Quality of land administration index (0–30) ANTIGUA AND BARBUDA Ease of doing business rank (1–190) Starting a business (rank) DTF score for starting a business (0–100) Procedures (number) Time (days) Cost (% of income per capita) Minimum capital (% of income per capita) Dealing with construction permits (rank) DTF score for dealing with construction permits (0–100) Procedures (number) Time (days) Cost (% of warehouse value) Building quality control index (0–15) Getting electricity (rank)	0 172 40.86 7 190 2.9 7.0 107 126 81.69 9 22 9.1 0.0 99 67.09 195 0.8 9.0	Time (hours per year) Total tax and contribution rate (% of profit) Postfiling index (0–100) Latin America & Caribbean Overall distance to frontier (DTF) score (0–100) Getting credit (rank) DTF score for getting credit (0–100) Strength of legal rights index (0–12) Depth of credit information index (0–8) Credit bureau coverage (% of adults) Credit registry coverage (% of adults) Protecting minority investors (rank) DTF score for protecting minority investors (0–100) Extent of disclosure index (0–10) Extent of director liability index (0–10) Ease of shareholder suits index (0–10) Extent of shareholder rights index (0–10) Extent of shareholder rights index (0–10) Extent of shareholder rights index (0–10)	287 49.1 94.95 59.63 159 25.00 0.0 0.0 96 51.67 4 8 8 8	Quality of judicial processes index (0–18) Resolving insolvency (rank) DTF score for resolving insolvency (0–100) Time (years) Cost (% of estate) Recovery rate (cents on the dollar) Strength of insolvency framework index (0–16) GNI per capita (USS) Population Trading across borders (rank) DTF score for trading across borders (0–100) Time to export Documentary compliance (hours) Border compliance (hours) Cost to export Documentary compliance (USS) Time to import Documentary compliance (hours) Border compliance (hours) Cost to import Documentary compliance (hours) Cost to import Documentary compliance (USS) Border compliance (USS) Border compliance (USS)	4.5 168 0.00 no practice no practice no practice 10.0 0.0 13,400 100,963 101 68.73 51 61 121 546 48 61 100 546
Registering property (rank) DTF score for registering property (0–100) Procedures (number) Time (days) Cost (% of property value) Quality of land administration index (0–30) ANTIGUA AND BARBUDA Ease of doing business rank (1–190) Starting a business (rank) DTF score for starting a business (0–100) Procedures (number) Time (days) Cost (% of income per capita) Minimum capital (% of income per capita) Dealing with construction permits (rank) DTF score for dealing with construction permits (0–100) Procedures (number) Time (days) Cost (% of warehouse value) Building quality control index (0–15) Getting electricity (rank) DTF score for getting electricity (0–100)	0 172 40.86 7 190 2.9 7.0 107 126 81.69 9 22 9.1 1.0 0.0 99 67.09 19 135 0.8 9.0	Time (hours per year) Total tax and contribution rate (% of profit) Postfiling index (0–100) Latin America & Caribbean Overall distance to frontier (DTF) score (0–100) Getting credit (rank) DTF score for getting credit (0–100) Strength of legal rights index (0–12) Depth of credit information index (0–8) Credit bureau coverage (% of adults) Credit registry coverage (% of adults) Protecting minority investors (rank) DTF score for protecting minority investors (0–100) Extent of disclosure index (0–10) Extent of director liability index (0–10) Ease of shareholder suits index (0–10) Extent of ownership and control index (0–10) Extent of ownership and control index (0–10) Extent of corporate transparency index (0–10)	287 49.1 94.95 59.63 159 25.00 0.0 0.0 96 51.67 4 8 8 8 4 4 4	Quality of judicial processes index (0–18) Resolving insolvency (rank) DTF score for resolving insolvency (0–100) Time (years) Cost (% of estate) Recovery rate (cents on the dollar) Strength of insolvency framework index (0–16) GNI per capita (USS) Population Trading across borders (rank) DTF score for trading across borders (0–100) Time to export Documentary compliance (hours) Border compliance (USS) Border compliance (USS) Border compliance (USS) Time to import Documentary compliance (hours) Cost to import Documentary compliance (hours) Cost to import Documentary compliance (USS) Border compliance (USS) Border compliance (USS) Border compliance (USS)	4.5 168 0.00 no practice no practice 10.0 0.0 13,400 100,963 101 68.73 51 61 121 546 48 61 100 546
Registering property (rank) DTF score for registering property (0–100) Procedures (number) Time (days) Cost (% of property value) Quality of land administration index (0–30) ANTIGUA AND BARBUDA Ease of doing business rank (1–190) Starting a business (rank) DTF score for starting a business (0–100) Procedures (number) Time (days) Cost (% of income per capita) Minimum capital (% of income per capita) Dealing with construction permits (rank) DTF score for dealing with construction permits (0–100) Procedures (number) Time (days) Cost (% of warehouse value) Building quality control index (0–15) Getting electricity (rank)	0 172 40.86 7 190 2.9 7.0 107 126 81.69 9 22 9.1 0.0 99 67.09 195 0.8 9.0	Time (hours per year) Total tax and contribution rate (% of profit) Postfiling index (0–100) Latin America & Caribbean Overall distance to frontier (DTF) score (0–100) Getting credit (rank) DTF score for getting credit (0–100) Strength of legal rights index (0–12) Depth of credit information index (0–8) Credit bureau coverage (% of adults) Credit registry coverage (% of adults) Protecting minority investors (rank) DTF score for protecting minority investors (0–100) Extent of disclosure index (0–10) Extent of director liability index (0–10) Extent of shareholder suits index (0–10) Extent of shareholder rights index (0–10) Extent of swareholder rights index (0–10) Extent of ownership and control index (0–10)	287 49.1 94.95 59.63 159 25.00 5 0 0.0 0.0 96 51.67 4 8 8 4 4	Quality of judicial processes index (0–18) Resolving insolvency (rank) DTF score for resolving insolvency (0–100) Time (years) Cost (% of estate) Recovery rate (cents on the dollar) Strength of insolvency framework index (0–16) GNI per capita (USS) Population Trading across borders (rank) DTF score for trading across borders (0–100) Time to export Documentary compliance (hours) Border compliance (hours) Cost to export Documentary compliance (USS) Time to import Documentary compliance (hours) Border compliance (hours) Cost to import Documentary compliance (hours) Cost to import Documentary compliance (USS) Border compliance (USS) Border compliance (USS)	4.5 168 0.00 no practice no practice no practice 10.0 0.0 13,400 100,963 101 68.73 51 61 121 546 48 61 100 546
Registering property (rank) DTF score for registering property (0–100) Procedures (number) Time (days) Cost (% of property value) Quality of land administration index (0–30) ANTIGUA AND BARBUDA Ease of doing business rank (1–190) Starting a business (rank) DTF score for starting a business (0–100) Procedures (number) Time (days) Cost (% of income per capita) Minimum capital (% of income per capita) Dealing with construction permits (rank) DTF score for dealing with construction permits (0–100) Procedures (number) Time (days) Cost (% of warehouse value) Building quality control index (0–15) Getting electricity (rank) DTF score for getting electricity (0–100) Procedures (number) Time (days) Cost (% of income per capita)	0 172 40.86 7 190 2.9 7.0 107 166 81.69 9 22 9.1 1.0 0.0 99 67.09 19 135 0.8 9.0 39 83.50 4 42 114.9	Time (hours per year) Total tax and contribution rate (% of profit) Postfiling index (0–100) Latin America & Caribbean Overall distance to frontier (DTF) score (0–100) Getting credit (rank) DTF score for getting credit (0–100) Strength of legal rights index (0–12) Depth of credit information index (0–8) Credit bureau coverage (% of adults) Credit registry coverage (% of adults) Protecting minority investors (rank) DTF score for protecting minority investors (0–100) Extent of director liability index (0–10) Ease of shareholder suits index (0–10) Extent of shareholder sits index (0–10) Extent of ownership and control index (0–10) Extent of covership and control index (0–10) Extent of covership and control index (0–10) Extent of corporate transparency index (0–10) Paying taxes (rank) DTF score for paying taxes (0–100) Payments (number per year)	287 49.1 94.95 59.63 159 25.00 0.0 0.0 96 51.67 4 8 8 4 4 4 3 3 144 58.69 57	Quality of judicial processes index (0–18) Resolving insolvency (rank) DTF score for resolving insolvency (0–100) Time (years) Cost (% of estate) Recovery rate (cents on the dollar) Strength of insolvency framework index (0–16) GNI per capita (USS) Population Trading across borders (rank) DTF score for trading across borders (0–100) Time to export Documentary compliance (hours) Border compliance (hours) Cost to export Documentary compliance (US\$) Border compliance (US\$) Border compliance (hours) Cost to import Documentary compliance (hours) Border compliance (hours) Cost to import Documentary compliance (US\$) Border compliance (US\$)	4.5 168 0.00 no practice no practice 10.0 0.0 13,400 100,963 101 68.73 51 61 121 546 48 61 100 546 33 68.11 476 62.7.1
Registering property (rank) DTF score for registering property (0–100) Procedures (number) Time (days) Cost (% of property value) Quality of land administration index (0–30) ANTIGUA AND BARBUDA Ease of doing business rank (1–190) Starting a business (rank) DTF score for starting a business (0–100) Procedures (number) Time (days) Cost (% of income per capita) Minimum capital (% of income per capita) Dealing with construction permits (rank) DTF score for dealing with construction permits (0–100) Procedures (number) Time (days) Cost (% of warehouse value) Building quality control index (0–15) Getting electricity (rank) DTF score for getting electricity (0–100) Procedures (number) Time (days) Tost (mark) Time (days) Tost (mark) Time (days) Time (days) Time (days)	0 172 40.86 7 190 2.9 7.0 107 126 81.69 9 22 9.1 0.0 99 67.09 195 0.8 9.0 39 39 442	Time (hours per year) Total tax and contribution rate (% of profit) Postfiling index (0–100) Latin America & Caribbean Overall distance to frontier (DTF) score (0–100) Getting credit (rank) DTF score for getting credit (0–100) Strength of legal rights index (0–12) Depth of credit information index (0–8) Credit bureau coverage (% of adults) Credit registry coverage (% of adults) Protecting minority investors (rank) DTF score for protecting minority investors (0–100) Extent of disclosure index (0–10) Extent of director liability index (0–10) Extent of shareholder suits index (0–10) Extent of shareholder rights index (0–10) Extent of comporate transparency index (0–10) Extent of corporate transparency index (0–10) Paying taxes (rank) DTF score for paying taxes (0–100) Payments (number per year) Time (hours per year)	287 49.1 94.95 59.63 159 25.00 0.0 0.0 0.0 96 51.67 4 8 8 4 4 4 3 144 58.69 57 71 192	Quality of judicial processes index (0–18) Resolving insolvency (rank) DTF score for resolving insolvency (0–100) Time (years) Cost (% of estate) Recovery rate (cents on the dollar) Strength of insolvency framework index (0–16) GNI per capita (USS) Population Trading across borders (rank) DTF score for trading across borders (0–100) Time to export Documentary compliance (hours) Border compliance (hours) Cost to export Documentary compliance (US\$) Border compliance (US\$) Time to import Documentary compliance (hours) Cost to import Documentary compliance (hours) Border compliance (hours) Cost to import Documentary compliance (US\$) Border compliance (US\$)	4.5 168 0.00 no practice no practice no practice 10.0 0.0 13,400 100,963 101 68.73 51 61 121 546 48 61 100 546 33 68.11 476
Registering property (rank) DTF score for registering property (0–100) Procedures (number) Time (days) Cost (% of property value) Quality of land administration index (0–30) ANTIGUA AND BARBUDA Ease of doing business rank (1–190) Starting a business (rank) DTF score for starting a business (0–100) Procedures (number) Time (days) Cost (% of income per capita) Minimum capital (% of income per capita) Dealing with construction permits (rank) DTF score for dealing with construction permits (0–100) Procedures (number) Time (days) Cost (% of warehouse value) Building quality control index (0–15) Getting electricity (rank) DTF score for getting electricity (0–100) Procedures (number) Time (days) Cost (% of income per capita) Reliability of supply and transparency of tariffs index (0–8)	0 172 40.86 7 190 2.9 7.0 107 126 81.69 9 22 9.1 0.0 99 67.09 19 135 0.8 9.0 39 39 42 114.9 5	Time (hours per year) Total tax and contribution rate (% of profit) Postfiling index (0–100) Latin America & Caribbean Overall distance to frontier (DTF) score (0–100) Getting credit (rank) DTF score for getting credit (0–100) Strength of legal rights index (0–12) Depth of credit information index (0–8) Credit bureau coverage (% of adults) Credit registry coverage (% of adults) Protecting minority investors (rank) DTF score for protecting minority investors (0–100) Extent of director liability index (0–10) Extent of director liability index (0–10) Extent of shareholder suits index (0–10) Extent of ownership and control index (0–10) Extent of corporate transparency index (0–10) Paying taxes (rank) DTF score for paying taxes (0–100) Payments (number per year) Time (hours per year) Time (hours per year) Total tax and contribution rate (% of profit)	287 49.1 94.95 59.63 159 25.00 0.0 0.0 96 51.67 4 8 8 4 4 3 3 144 58.69 57 192 41.9	Quality of judicial processes index (0–18) Resolving insolvency (rank) DTF score for resolving insolvency (0–100) Time (years) Cost (% of estate) Recovery rate (cents on the dollar) Strength of insolvency framework index (0–16) GNI per capita (USS) Population Trading across borders (rank) DTF score for trading across borders (0–100) Time to export Documentary compliance (hours) Border compliance (hours) Cost to export Documentary compliance (US\$) Border compliance (US\$) Time to import Documentary compliance (hours) Border compliance (hours) Cost to import Documentary compliance (hours) Border compliance (US\$)	4.5 168 0.00 no practice no practice no practice 13,400 100,963 101 68.73 51 61 121 546 48 61 100 546 33 68.11 476 27.1 11.5
Registering property (rank) DIF score for registering property (0–100) Procedures (number) Time (days) Cost (% of property value) Quality of land administration index (0–30) ANTIGUA AND BARBUDA Ease of doing business rank (1–190) Starting a business (rank) DIF score for starting a business (0–100) Procedures (number) Time (days) Cost (% of income per capita) Minimum capital (% of income per capita) Dealing with construction permits (rank) DIF score for dealing with construction permits (0–100) Procedures (number) Time (days) Cost (% of warehouse value) Building quality control index (0–15) Getting electricity (rank) DIF score for getting electricity (0–100) Procedures (number) Time (days) Cost (% of income per capita) Reliability of supply and transparency of tariffs index (0–8) Registering property (rank)	0 172 40.86 7 190 2.9 7.0 107 166 81.69 9 22 9.1 0.0 99 67.09 19 135 0.8 9.0 39 83.50 4 42 114.9 5	Time (hours per year) Total tax and contribution rate (% of profit) Postfiling index (0–100) Latin America & Caribbean Overall distance to frontier (DTF) score (0–100) Getting credit (rank) DTF score for getting credit (0–100) Strength of legal rights index (0–12) Depth of credit information index (0–8) Credit bureau coverage (% of adults) Credit registry coverage (% of adults) Protecting minority investors (rank) DTF score for protecting minority investors (0–100) Extent of disclosure index (0–10) Extent of director liability index (0–10) Extent of shareholder suits index (0–10) Extent of shareholder rights index (0–10) Extent of comporate transparency index (0–10) Extent of corporate transparency index (0–10) Paying taxes (rank) DTF score for paying taxes (0–100) Payments (number per year) Time (hours per year)	287 49.1 94.95 59.63 159 25.00 0.0 0.0 0.0 96 51.67 4 8 8 4 4 4 3 144 58.69 57 71 192	Quality of judicial processes index (0–18) Resolving insolvency (rank) DTF score for resolving insolvency (0–100) Time (years) Cost (% of estate) Recovery rate (cents on the dollar) Strength of insolvency framework index (0–16) GNI per capita (USS) Population Trading across borders (rank) DTF score for trading across borders (0–100) Time to export Documentary compliance (hours) Border compliance (hours) Cost to export Documentary compliance (US\$) Border compliance (hours) Cost to import Documentary compliance (hours) Cost to import Documentary compliance (US\$) Border compliance (US\$) Cost (% of claim) Quality of judicial processes index (0–18) Resolving insolvency (rank)	4.5 168 0.00 no practice no practice 10.0 0.0 13,400 100,963 101 68.73 51 61 121 546 48 61 100 546 33 68.11 476 27.1 11.5
Registering property (rank) DTF score for registering property (0–100) Procedures (number) Time (days) Cost (% of property value) Quality of land administration index (0–30) ANTIGUA AND BARBUDA Ease of doing business rank (1–190) Starting a business (rank) DTF score for starting a business (0–100) Procedures (number) Time (days) Cost (% of income per capita) Minimum capital (% of income per capita) Dealing with construction permits (rank) DTF score for dealing with construction permits (0–100) Procedures (number) Time (days) Cost (% of warehouse value) Building quality control index (0–15) Getting electricity (rank) DTF score for getting electricity (0–100) Procedures (number) Time (days) Cost (% of income per capita) Reliability of supply and transparency of tariffs index (0–8) Registering property (rank) DTF score for registering property (0–100) Procedures (number)	0 172 40.86 7 190 2.9 7.0 107 126 81.69 9 22 9.1 0.0 99 67.09 19 135 0.8 9.0 39 142 142 142 142 142 142 142 143 143 143 143 143 143 143 143	Time (hours per year) Total tax and contribution rate (% of profit) Postfiling index (0–100) Latin America & Caribbean Overall distance to frontier (DTF) score (0–100) Getting credit (rank) DTF score for getting credit (0–100) Strength of legal rights index (0–12) Depth of credit information index (0–8) Credit bureau coverage (% of adults) Credit registry coverage (% of adults) Protecting minority investors (rank) DTF score for protecting minority investors (0–100) Extent of director liability index (0–10) Extent of director liability index (0–10) Extent of shareholder suits index (0–10) Extent of ownership and control index (0–10) Extent of corporate transparency index (0–10) Paying taxes (rank) DTF score for paying taxes (0–100) Payments (number per year) Time (hours per year) Time (hours per year) Total tax and contribution rate (% of profit)	287 49.1 94.95 59.63 159 25.00 0.0 0.0 96 51.67 4 8 8 4 4 3 3 144 58.69 57 192 41.9	Quality of judicial processes index (0–18) Resolving insolvency (rank) DTF score for resolving insolvency (0–100) Time (years) Cost (% of estate) Recovery rate (cents on the dollar) Strength of insolvency framework index (0–16) GNI per capita (USS) Population Trading across borders (rank) DTF score for trading across borders (0–100) Time to export Documentary compliance (hours) Border compliance (hours) Cost to export Documentary compliance (US\$) Border compliance (US\$) Time to import Documentary compliance (hours) Border compliance (hours) Cost to import Documentary compliance (hours) Border compliance (hours) Cost to import Documentary compliance (US\$) Border compliance (US\$)	4.5 168 0.00 no practice no practice 10.0 0.0 13,400 100,963 101 68.73 51 61 121 546 48 61 100 546 33 68.11 476 27.1 11.5 128 35.26 3.0
Registering property (rank) DIF score for registering property (0–100) Procedures (number) Time (days) Cost (% of property value) Quality of land administration index (0–30) ANTIGUA AND BARBUDA Ease of doing business rank (1–190) Starting a business (rank) DIF score for starting a business (0–100) Procedures (number) Time (days) Cost (% of income per capita) Minimum capital (% of income per capita) Dealing with construction permits (rank) DIF score for dealing with construction permits (0–100) Procedures (number) Time (days) Cost (% of warehouse value) Building quality control index (0–15) Getting electricity (rank) DIF score for getting electricity (0–100) Procedures (number) Time (days) Cost (% of income per capita) Reliability of supply and transparency of tariffs index (0–8) Registering property (rank) DIF score for registering property (0–100) Procedures (number) Time (days)	0 172 40.86 7 190 2.9 7.0 107 126 81.69 9 22 9.1 0.0 99 67.09 19 135 0.8 9.0 39 83.50 4 42 114.9 5 118 56.61 7 32	Time (hours per year) Total tax and contribution rate (% of profit) Postfiling index (0–100) Latin America & Caribbean Overall distance to frontier (DTF) score (0–100) Getting credit (rank) DTF score for getting credit (0–100) Strength of legal rights index (0–12) Depth of credit information index (0–8) Credit bureau coverage (% of adults) Credit registry coverage (% of adults) Protecting minority investors (rank) DTF score for protecting minority investors (0–100) Extent of director liability index (0–10) Extent of director liability index (0–10) Extent of shareholder suits index (0–10) Extent of ownership and control index (0–10) Extent of corporate transparency index (0–10) Paying taxes (rank) DTF score for paying taxes (0–100) Payments (number per year) Time (hours per year) Time (hours per year) Total tax and contribution rate (% of profit)	287 49.1 94.95 59.63 159 25.00 0.0 0.0 96 51.67 4 8 8 4 4 3 3 144 58.69 57 192 41.9	Quality of judicial processes index (0–18) Resolving insolvency (rank) DTF score for resolving insolvency (0–100) Time (years) Cost (% of estate) Recovery rate (cents on the dollar) Strength of insolvency framework index (0–16) GNI per capita (USS) Population Trading across borders (rank) DTF score for trading across borders (0–100) Time to export Documentary compliance (hours) Border compliance (hours) Cost to export Documentary compliance (US\$) Border compliance (US\$) Time to import Documentary compliance (hours) Border compliance (bours) Cost to import Documentary compliance (US\$) Border compliance (US\$) Border compliance (US\$) Border compliance (US\$) Border compliance (US\$) Enforcing contracts (rank) DTF score for enforcing contracts (0–100) Time (days) Cost (% of claim) Quality of judicial processes index (0–18) Resolving insolvency (rank) DTF score for resolving insolvency (0–100) Time (years)	4.5 168 0.00 no practice no practice 100.00 13,400 100,963 101 68.73 51 61 121 546 48 61 100 546 33 68.11 476 27.1 11.5 128 35.26 3.0 7.0
Registering property (rank) DTF score for registering property (0–100) Procedures (number) Time (days) Cost (% of property value) Quality of land administration index (0–30) ANTIGUA AND BARBUDA Ease of doing business rank (1–190) Starting a business (rank) DTF score for starting a business (0–100) Procedures (number) Time (days) Cost (% of income per capita) Minimum capital (% of income per capita) Dealing with construction permits (rank) DTF score for dealing with construction permits (0–100) Procedures (number) Time (days) Cost (% of warehouse value) Building quality control index (0–15) Getting electricity (rank) DTF score for getting electricity (0–100) Procedures (number) Time (days) Cost (% of income per capita) Reliability of supply and transparency of tariffs index (0–8) Registering property (rank) DTF score for registering property (0–100) Procedures (number)	0 172 40.86 7 190 2.9 7.0 107 126 81.69 9 22 9.1 0.0 99 67.09 19 135 0.8 9.0 39 142 142 142 142 142 142 142 143 143 143 143 143 143 143 143	Time (hours per year) Total tax and contribution rate (% of profit) Postfiling index (0–100) Latin America & Caribbean Overall distance to frontier (DTF) score (0–100) Getting credit (rank) DTF score for getting credit (0–100) Strength of legal rights index (0–12) Depth of credit information index (0–8) Credit bureau coverage (% of adults) Credit registry coverage (% of adults) Protecting minority investors (rank) DTF score for protecting minority investors (0–100) Extent of director liability index (0–10) Extent of director liability index (0–10) Extent of shareholder suits index (0–10) Extent of ownership and control index (0–10) Extent of corporate transparency index (0–10) Paying taxes (rank) DTF score for paying taxes (0–100) Payments (number per year) Time (hours per year) Time (hours per year) Total tax and contribution rate (% of profit)	287 49.1 94.95 59.63 159 25.00 0.0 0.0 96 51.67 4 8 8 4 4 3 3 144 58.69 57 192 41.9	Quality of judicial processes index (0–18) Resolving insolvency (rank) DTF score for resolving insolvency (0–100) Time (years) Cost (% of estate) Recovery rate (cents on the dollar) Strength of insolvency framework index (0–16) GNI per capita (USS) Population Trading across borders (rank) DTF score for trading across borders (0–100) Time to export Documentary compliance (hours) Border compliance (hours) Cost to export Documentary compliance (US\$) Border compliance (US\$) Time to import Documentary compliance (hours) Border compliance (hours) Cost to import Documentary compliance (hours) Border compliance (hours) Cost to import Documentary compliance (US\$) Border compliance (US\$)	4.5 168 0.00 no practice no practice 10.0 0.0 13,400 100,963 101 68.73 51 61 121 546 48 61 100 546 33 68.11 476 27.1 11.5 128 35.26 3.0

Note: Most indicator sets refer to a case scenario in the largest business city of an economy, though for 11 economies the data are a population-weighted average for the two largest business cities. For some indicators a result of "no practice" may be recorded for an economy; see the data notes for more details. In starting a business, procedures (number), time (days) and cost (% of income per capita) are calculated as the average of both men and women. For the postfiling index, a result of "not applicable" may be recorded for an economy.

✗ Change making it more difficult to do business

	ARGENTINA Ease of doing business rank (1–190)	117	Latin America & Caribbean Overall distance to frontier (DTF) score (0–100)	58.11	GNI per capita (US\$) Population	11,960 43,847,430
			` ' ' '		•	
	Starting a business (rank) DTF score for starting a business (0–100)	75.15	Getting credit (rank) DTF score for getting credit (0–100)	77 55.00	Trading across borders (rank) DTF score for trading across borders (0–100)	116 65.36
	Procedures (number)	13	Strength of legal rights index (0–12)	33.00	Time to export	05.50
	Time (days)	24	Depth of credit information index (0–8)	8	Documentary compliance (hours)	30
	Cost (% of income per capita)	10.4	Credit bureau coverage (% of adults)	80.0	Border compliance (hours)	21
	Minimum capital (% of income per capita)	0.0	Credit registry coverage (% of adults)	44.8	Cost to export	
	Dealing with construction require (cont.)	171	Durate stime union suite increateur (see b)	43	Documentary compliance (US\$)	60
×	Dealing with construction permits (rank) DTF score for dealing with construction permits (0–100)	49.27	Protecting minority investors (rank) DTF score for protecting minority investors (0–100)	63.33	Border compliance (US\$) Time to import	150
	Procedures (number)	22	Extent of disclosure index (0–10)	7	Documentary compliance (hours)	192
	Time (days)	347	Extent of director liability index (0-10)	2	Border compliance (hours)	60
	Cost (% of warehouse value)	3.1	Ease of shareholder suits index (0-10)	6	Cost to import	
	Building quality control index (0–15)	11.0	Extent of shareholder rights index (0–10)	9	Documentary compliance (US\$)	120
	Getting electricity (rank)	95	Extent of ownership and control index (0–10)	7 7	Border compliance (US\$)	1,200
	DTF score for getting electricity (0–100)	70.01	Extent of corporate transparency index (0–10)	/	Enforcing contracts (rank)	102
	Procedures (number)	6	Paying taxes (rank)	169	DTF score for enforcing contracts (0–100)	55.66
	Time (days)	92	DTF score for paying taxes (0–100)	49.34	Time (days)	995
	Cost (% of income per capita)	24.5	Payments (number per year)	9	Cost (% of claim)	22.5
	Reliability of supply and transparency of tariffs index (0–8)	5	Time (hours per year)	311.5	Quality of judicial processes index (0–18)	11.5
	Devistante and the facility	117	Total tax and contribution rate (% of profit)	106.0	Describing to the second	101
	Registering property (rank)	117	Postfiling index (0–100)	47.94	Resolving insolvency (rank)	101
	DTF score for registering property (0–100)	56.75			DTF score for resolving insolvency (0–100)	41.24
	Procedures (number) Time (days)	7 51.5			Time (years) Cost (% of estate)	2.4 16.5
	Cost (% of property value)	6.6			Recovery rate (cents on the dollar)	21.5
	Quality of land administration index (0–30)	13.5			Strength of insolvency framework index (0–16)	9.5
	ARMENIA		Europe & Central Asia		GNI per capita (US\$)	3,760
	Ease of doing business rank (1–190)	47	Overall distance to frontier (DTF) score (0–100)	72.51	Population	2,924,816
					•	
	Starting a business (rank)	15	Getting credit (rank)	42	Trading across borders (rank)	52
	DTF score for starting a business (0–100) Procedures (number)	94.47 4	DTF score for getting credit (0–100) Strength of legal rights index (0–12)	70.00 6	DTF score for trading across borders (0–100) Time to export	86.45
	Time (days)	4.5	Depth of credit information index (0–8)	8	Documentary compliance (hours)	2
	Cost (% of income per capita)	0.9	Credit bureau coverage (% of adults)	77.2	Border compliance (hours)	39
	Minimum capital (% of income per capita)	0.0	Credit registry coverage (% of adults)	0.0	Cost to export	33
			, , , , , , , , , , , , , , , , , , ,		Documentary compliance (US\$)	150
	Dealing with construction permits (rank)	89	Protecting minority investors (rank)	62	Border compliance (US\$)	100
	DTF score for dealing with construction permits (0–100)	67.99	DTF score for protecting minority investors (0–100)	58.33	Time to import	
	Procedures (number)	19	Extent of disclosure index (0–10)	5	Documentary compliance (hours)	2
	Time (days) Cost (% of warehouse value)	98 0.9	Extent of director liability index (0–10) Ease of shareholder suits index (0–10)	6 8	Border compliance (hours) Cost to import	41
	Building quality control index (0–15)	8.0	Extent of shareholder rights index (0–10)	7	Documentary compliance (US\$)	100
	ballaling quality control mack (o 15)	0.0	Extent of smarrholder rights index (0 –10)	2	Border compliance (US\$)	100
V	Getting electricity (rank)	66	Extent of corporate transparency index (0-10)	7	,	
	DTF score for getting electricity (0–100)	78.53			Enforcing contracts (rank)	47
	Procedures (number)	3	Paying taxes (rank)	87	DTF score for enforcing contracts (0–100)	66.00
	Time (days)	127	DTF score for paying taxes (0–100)	72.49	Time (days)	570
	Cost (% of income per capita) Reliability of supply and transparency of tariffs index (0–8)	78.9 5	Payments (number per year) Time (hours per year)	14 313	Cost (% of claim) Quality of judicial processes index (0–18)	16.0 9.5
	reliability of supply and transparency of tarins index (o o)	,	Total tax and contribution rate (% of profit)	18.5	Quality of Judicial processes fluex (o 16)	5.5
J	Registering property (rank)	13	Postfiling index (0–100)	49.08	Resolving insolvency (rank)	97
Ť	DTF score for registering property (0–100)	87.78			DTF score for resolving insolvency (0–100)	43.01
	Procedures (number)	3			Time (years)	1.9
	Time (days)	7			Cost (% of estate)	11.0
	Cost (% of property value)	0.2			Recovery rate (cents on the dollar) Strength of insolvency framework index (0–16)	36.4
	Quality of land administration index (0–30)	21.5			, , , ,	7.5
	AUSTRALIA Ease of doing business rank (1–190)		OECD high income	00.44	GNI per capita (US\$)	54,420
	Ease of doing business rank (1–190)	14	Overall distance to frontier (DTF) score (0–100)	80.14	Population	24,127,159
	Starting a business (rank)	7	Getting credit (rank)	6	Trading across borders (rank)	95
	DTF score for starting a business (0–100)	96.47	DTF score for getting credit (0–100)	90.00	DTF score for trading across borders (0–100)	70.65
	Procedures (number) Time (days)	3	Strength of legal rights index (0–12) Depth of credit information index (0–8)	11 7	Time to export	7
	Cost (% of income per capita)	2.5 0.7	Credit bureau coverage (% of adults)	100.0	Documentary compliance (hours) Border compliance (hours)	36
	Minimum capital (% of income per capita)	0.0	Credit bureau coverage (% of adults)	0.0	Cost to export	50
	William capital (70 of income per capita)	0.0	creatingistry coverage (70 or addits)	0.0	Documentary compliance (US\$)	264
	Dealing with construction permits (rank)	6	Protecting minority investors (rank)	57	Border compliance (US\$)	749
	DTF score for dealing with construction permits (0–100)	84.39	DTF score for protecting minority investors (0–100)	60.00	Time to import	
		11	Extent of disclosure index (0–10)	8	Documentary compliance (hours)	4
	Procedures (number)					39
	Procedures (number) Time (days)	121	Extent of director liability index (0-10)	2	Border compliance (hours)	
	Procedures (number) Time (days) Cost (% of warehouse value)	121 0.9	Extent of director liability index (0–10) Ease of shareholder suits index (0–10)	2	Cost to import	100
	Procedures (number) Time (days)	121	Extent of director liability index (0-10)	2		100 525
	Procedures (number) Time (days) Cost (% of warehouse value) Building quality control index (0–15) Getting electricity (rank)	121 0.9 14.0	Extent of director liability index (0–10) Ease of shareholder suits index (0–10) Extent of shareholder rights index (0–10)	2 8 5	Cost to import Documentary compliance (US\$) Border compliance (US\$)	525
	Procedures (number) Time (days) Cost (% of warehouse value) Building quality control index (0–15) Getting electricity (rank) DTF score for getting electricity (0–100)	121 0.9 14.0 47 82.31	Extent of director liability index (0–10) Ease of shareholder suits index (0–10) Extent of shareholder rights index (0–10) Extent of ownership and control index (0–10) Extent of corporate transparency index (0–10)	2 8 5 4 9	Cost to import Documentary compliance (US\$) Border compliance (US\$) Enforcing contracts (rank)	525 3
	Procedures (number) Time (days) Cost (% of warehouse value) Building quality control index (0–15) Getting electricity (rank) DTF score for getting electricity (0–100) Procedures (number)	121 0.9 14.0 47 82.31 5	Extent of director liability index (0–10) Ease of shareholder suits index (0–10) Extent of shareholder rights index (0–10) Extent of ownership and control index (0–10) Extent of corporate transparency index (0–10) Paying taxes (rank)	2 8 5 4 9	Cost to import Documentary compliance (US\$) Border compliance (US\$) Enforcing contracts (rank) DTF score for enforcing contracts (0–100)	525 3 79.00
	Procedures (number) Time (days) Cost (% of warehouse value) Building quality control index (0–15) Getting electricity (rank) DTF score for getting electricity (0–100) Procedures (number) Time (days)	121 0.9 14.0 47 82.31 5 75	Extent of director liability index (0–10) Ease of shareholder suits index (0–10) Extent of shareholder rights index (0–10) Extent of ownership and control index (0–10) Extent of corporate transparency index (0–10) Paying taxes (rank) DTF score for paying taxes (0–100)	2 8 5 4 9	Cost to import Documentary compliance (US\$) Border compliance (US\$) Enforcing contracts (rank) DTF score for enforcing contracts (0–100) Time (days)	525 3 79.00 402
	Procedures (number) Time (days) Cost (% of warehouse value) Building quality control index (0–15) Getting electricity (rank) DTF score for getting electricity (0–100) Procedures (number) Time (days) Cost (% of income per capita)	121 0.9 14.0 47 82.31 5 75 12.4	Extent of director liability index (0–10) Ease of shareholder suits index (0–10) Extent of shareholder rights index (0–10) Extent of ownership and control index (0–10) Extent of corporate transparency index (0–10) Paying taxes (rank) DTF score for paying taxes (0–100) Payments (number per year)	2 8 5 4 9 26 85.62 11	Cost to import Documentary compliance (US\$) Border compliance (US\$) Enforcing contracts (rank) DTF score for enforcing contracts (0–100) Time (days) Cost (% of claim)	525 3 79.00 402 23.2
	Procedures (number) Time (days) Cost (% of warehouse value) Building quality control index (0–15) Getting electricity (rank) DTF score for getting electricity (0–100) Procedures (number) Time (days)	121 0.9 14.0 47 82.31 5 75	Extent of director liability index (0–10) Ease of shareholder suits index (0–10) Extent of shareholder rights index (0–10) Extent of ownership and control index (0–10) Extent of corporate transparency index (0–10) Paying taxes (rank) DTF score for paying taxes (0–100)	2 8 5 4 9	Cost to import Documentary compliance (US\$) Border compliance (US\$) Enforcing contracts (rank) DTF score for enforcing contracts (0–100) Time (days)	525 3 79.00 402
	Procedures (number) Time (days) Cost (% of warehouse value) Building quality control index (0–15) Getting electricity (rank) DTF score for getting electricity (0–100) Procedures (number) Time (days) Cost (% of income per capita)	121 0.9 14.0 47 82.31 5 75 12.4	Extent of director liability index (0–10) Ease of shareholder suits index (0–10) Extent of shareholder rights index (0–10) Extent of ownership and control index (0–10) Extent of corporate transparency index (0–10) Paying taxes (rank) DTF score for paying taxes (0–100) Payments (number per year) Time (hours per year)	2 8 5 4 9 26 85.62 11 105	Cost to import Documentary compliance (US\$) Border compliance (US\$) Enforcing contracts (rank) DTF score for enforcing contracts (0–100) Time (days) Cost (% of claim)	525 3 79.00 402 23.2
	Procedures (number) Time (days) Cost (% of warehouse value) Building quality control index (0–15) Getting electricity (rank) DTF score for getting electricity (0–100) Procedures (number) Time (days) Cost (% of income per capita) Reliability of supply and transparency of tariffs index (0–8) Registering property (rank) DTF score for registering property (0–100)	121 0.9 14.0 47 82.31 5 75 12.4 7	Extent of director liability index (0–10) Ease of shareholder suits index (0–10) Extent of shareholder rights index (0–10) Extent of compership and control index (0–10) Extent of corporate transparency index (0–10) Paying taxes (rank) DTF score for paying taxes (0–100) Payments (number per year) Time (hours per year) Total tax and contribution rate (% of profit)	2 8 5 4 9 26 85.62 11 105 47.5	Cost to import Documentary compliance (US\$) Border compliance (US\$) Enforcing contracts (rank) DTF score for enforcing contracts (0–100) Time (days) Cost (% of claim) Quality of judicial processes index (0–18) Resolving insolvency (rank) DTF score for resolving insolvency (0–100)	525 3 79.00 402 23.2 15.5 18 78.79
	Procedures (number) Time (days) Cost (% of warehouse value) Building quality control index (0–15) Getting electricity (rank) DTF score for getting electricity (0–100) Procedures (number) Time (days) Cost (% of income per capita) Regiability of supply and transparency of tariffs index (0–8) Registering property (rank) DTF score for registering property (0–100) Procedures (number)	121 0.9 14.0 47 82.31 5 75 12.4 7	Extent of director liability index (0–10) Ease of shareholder suits index (0–10) Extent of shareholder rights index (0–10) Extent of compership and control index (0–10) Extent of corporate transparency index (0–10) Paying taxes (rank) DTF score for paying taxes (0–100) Payments (number per year) Time (hours per year) Total tax and contribution rate (% of profit)	2 8 5 4 9 26 85.62 11 105 47.5	Cost to import Documentary compliance (US\$) Border compliance (US\$) Enforcing contracts (rank) DTF score for enforcing contracts (0–100) Time (days) Cost (% of claim) Quality of judicial processes index (0–18) Resolving insolvency (rank) DTF score for resolving insolvency (0–100) Time (years)	525 3 79.00 402 23.2 15.5 18 78.79 1.0
	Procedures (number) Time (days) Cost (% of warehouse value) Building quality control index (0–15) Getting electricity (rank) DTF score for getting electricity (0–100) Procedures (number) Time (days) Cost (% of income per capita) Reliability of supply and transparency of tariffs index (0–8) Registering property (rank) DTF score for registering property (0–100) Procedures (number) Time (days)	121 0.9 14.0 47 82.31 5 75 12.4 7	Extent of director liability index (0–10) Ease of shareholder suits index (0–10) Extent of shareholder rights index (0–10) Extent of compership and control index (0–10) Extent of corporate transparency index (0–10) Paying taxes (rank) DTF score for paying taxes (0–100) Payments (number per year) Time (hours per year) Total tax and contribution rate (% of profit)	2 8 5 4 9 26 85.62 11 105 47.5	Cost to import Documentary compliance (US\$) Border compliance (US\$) Enforcing contracts (rank) DTF score for enforcing contracts (0–100) Time (days) Cost (% of claim) Quality of judicial processes index (0–18) Resolving insolvency (rank) DTF score for resolving insolvency (0–100) Time (years) Cost (% of estate)	525 79.00 402 23.2 15.5 18 78.79 1.0 8.0
	Procedures (number) Time (days) Cost (% of warehouse value) Building quality control index (0–15) Getting electricity (rank) DTF score for getting electricity (0–100) Procedures (number) Time (days) Cost (% of income per capita) Regiability of supply and transparency of tariffs index (0–8) Registering property (rank) DTF score for registering property (0–100) Procedures (number)	121 0.9 14.0 47 82.31 5 75 12.4 7	Extent of director liability index (0–10) Ease of shareholder suits index (0–10) Extent of shareholder rights index (0–10) Extent of compership and control index (0–10) Extent of corporate transparency index (0–10) Paying taxes (rank) DTF score for paying taxes (0–100) Payments (number per year) Time (hours per year) Total tax and contribution rate (% of profit)	2 8 5 4 9 26 85.62 11 105 47.5	Cost to import Documentary compliance (US\$) Border compliance (US\$) Enforcing contracts (rank) DTF score for enforcing contracts (0–100) Time (days) Cost (% of claim) Quality of judicial processes index (0–18) Resolving insolvency (rank) DTF score for resolving insolvency (0–100) Time (years)	525 3 79.00 402 23.2 15.5 18 78.79 1.0

X Change making it more difficult to do business

AUSTRIA Ease of doing business rank (1–190)	22	OECD high income Overall distance to frontier (DTF) score (0–100)	78.54	GNI per capita (US\$) Population	45,230 8,747,358
				•	0,747,330
Starting a business (rank) DTF score for starting a business (0–100)	118 83.13	Getting credit (rank) DTF score for getting credit (0–100)	55.00	Trading across borders (rank) DTF score for trading across borders (0–100)	100.00
Procedures (number)	8	Strength of legal rights index (0–12)	4	Time to export	100.00
Time (days)	21	Depth of credit information index (0–8)	7	Documentary compliance (hours)	1
Cost (% of income per capita) Minimum capital (% of income per capita)	5.1 12.5	Credit bureau coverage (% of adults) Credit registry coverage (% of adults)	52.8 2.2	Border compliance (hours) Cost to export	0
Willimum Capital (70 of income per Capita)	12.3	Credit registry coverage (// or addits)	2.2	Documentary compliance (US\$)	0
Dealing with construction permits (rank)	42	Protecting minority investors (rank)	29	Border compliance (US\$)	0
DTF score for dealing with construction permits (0–100)	75.00	DTF score for protecting minority investors (0–100)	68.33	Time to import	
Procedures (number) Time (days)	11 222	Extent of disclosure index (0–10) Extent of director liability index (0–10)	5 5	Documentary compliance (hours) Border compliance (hours)	1 0
Cost (% of warehouse value)	1.2	Ease of shareholder suits index (0–10)	7	Cost to import	· ·
Building quality control index (0-15)	13.0	Extent of shareholder rights index (0–10)	7	Documentary compliance (US\$)	0
Getting electricity (rank)	22	Extent of ownership and control index (0–10) Extent of corporate transparency index (0–10)	9 8	Border compliance (US\$)	0
DTF score for getting electricity (0–100)	87.71	Extent of corporate transparency index (0–10)	0	Enforcing contracts (rank)	9
Procedures (number)	5	Paying taxes (rank)	39	DTF score for enforcing contracts (0–100)	75.49
Time (days)	23	DTF score for paying taxes (0–100)	83.34	Time (days)	397
Cost (% of income per capita) Reliability of supply and transparency of tariffs index (0–8)	93.5 7	Payments (number per year) Time (hours per year)	12 131	Cost (% of claim) Quality of judicial processes index (0–18)	20.6 13.0
Reliability of Supply and transparency of tarms mack (o 'o)	,	Total tax and contribution rate (% of profit)	51.8	Quality of Judicial processes flues (o 10)	13.0
Registering property (rank)	31	Postfiling index (0–100)	98.54	Resolving insolvency (rank)	23
DTF score for registering property (0–100)	79.97			DTF score for resolving insolvency (0–100)	77.43
Procedures (number)	3			Time (years)	1.1
Time (days) Cost (% of property value)	20.5 4.6			Cost (% of estate) Recovery rate (cents on the dollar)	10.0 80.0
Quality of land administration index (0–30)	23.0			Strength of insolvency framework index (0–16)	11.0
AZERBAIJAN		Europe & Central Asia		GNI per capita (US\$)	4,760
Ease of doing business rank (1–190)	57	Overall distance to frontier (DTF) score (0–100)	70.19	Population	9,762,274
Starting a business (rank)	18	✓ Getting credit (rank)	122	Trading across borders (rank)	83
DTF score for starting a business (0–100)	94.36	DTF score for getting credit (0–100)	40.00	Trading across borders (rank) DTF score for trading across borders (0–100)	73.56
Procedures (number)	4	Strength of legal rights index (0–12)	2	Time to export	75.50
Time (days)	4.5	Depth of credit information index (0–8)	6	Documentary compliance (hours)	33
Cost (% of income per capita)	1.8	Credit bureau coverage (% of adults)	0.0	Border compliance (hours)	29
Minimum capital (% of income per capita)	0.0	Credit registry coverage (% of adults)	37.5	Cost to export Documentary compliance (US\$)	300
Dealing with construction permits (rank)	161	✓ Protecting minority investors (rank)	10	Border compliance (US\$)	214
DTF score for dealing with construction permits (0–100)	54.90	DTF score for protecting minority investors (0–100)	75.00	Time to import	
Procedures (number)	21	Extent of disclosure index (0–10)	10	Documentary compliance (hours)	38
Time (days) Cost (% of warehouse value)	242 6.8	Extent of director liability index (0–10) Ease of shareholder suits index (0–10)	5 8	Border compliance (hours) Cost to import	30
Building quality control index (0–15)	12.0	Extent of shareholder rights index (0–10)	8	Documentary compliance (US\$)	200
		Extent of ownership and control index (0–10)	6	Border compliance (US\$)	300
Getting electricity (rank)	102	Extent of corporate transparency index (0–10)	8	Fufacion contratto (cont.)	20
DTF score for getting electricity (0–100) Procedures (number)	67.98 7	Paying taxes (rank)	35	✓ Enforcing contracts (rank) DTF score for enforcing contracts (0−100)	38 67.51
Time (days)	69	DTF score for paying taxes (0–100)	84.21	Time (days)	277
Cost (% of income per capita)	141.4	Payments (number per year)	6	Cost (% of claim)	18.5
Reliability of supply and transparency of tariffs index (0–8)	5	Time (hours per year)	195	Quality of judicial processes index (0–18)	6.5
Registering property (rank)	21	Total tax and contribution rate (% of profit) Postfiling index (0–100)	39.8 83.79	✓ Resolving insolvency (rank)	47
DTF score for registering property (0–100)	82.07	rostiming mack (or ros)	05.75	DTF score for resolving insolvency (0–100)	62.27
Procedures (number)	3			Time (years)	1.5
Time (days)	5.5 0.2			Cost (% of estate) Recovery rate (cents on the dollar)	12.0 40.2
Cost (% of property value) Quality of land administration index (0–30)	14.5			Strength of insolvency framework index (0–16)	13.0
BAHAMAS, THE	1 11.5	Latin America & Caribbana		, , , , , , , , , , , , , , , , , , , ,	
Ease of doing business rank (1–190)	119	Latin America & Caribbean Overall distance to frontier (DTF) score (0–100)	57.47	GNI per capita (US\$)	21,020 391,232
					55.,252
✓ Starting a business (rank) DTF score for starting a business (0–100)	108 84.18	Getting credit (rank) DTF score for getting credit (0–100)	142 30.00	Trading across borders (rank) DTF score for trading across borders (0–100)	157 53.07
Procedures (number)	7	Strength of legal rights index (0–12)	6	Time to export	33.07
Time (days)	21.5	Depth of credit information index (0–8)	0	Documentary compliance (hours)	12
Cost (% of income per capita)	13.8	Credit bureau coverage (% of adults)	0.0	Border compliance (hours)	36
Minimum capital (% of income per capita)	0.0	Credit registry coverage (% of adults)	0.0	Cost to export	550
Dealing with construction permits (rank)	86	Protecting minority investors (rank)	129	Documentary compliance (US\$) Border compliance (US\$)	512
DTF score for dealing with construction permits (0–100)	68.30	DTF score for protecting minority investors (0–100)	45.00	Time to import	312
		Extent of disclosure index (0-10)	2	Documentary compliance (hours)	6
Procedures (number)	16			Border compliance (hours)	51
Procedures (number) Time (days)	180	Extent of director liability index (0–10)	5		
Procedures (number) Time (days) Cost (% of warehouse value)	180 1.0	Ease of shareholder suits index (0-10)	8	Cost to import	550
Procedures (number) Time (days)	180 1.0 10.0		8 8 1		550 1,385
Procedures (number) Time (days) Cost (% of warehouse value) Building quality control index (0–15) Getting electricity (rank)	180 1.0 10.0	Ease of shareholder suits index (0–10) Extent of shareholder rights index (0–10)	8 8	Cost to import Documentary compliance (US\$) Border compliance (US\$)	1,385
Procedures (number) Time (days) Cost (% of warehouse value) Building quality control index (0–15) Getting electricity (rank) DTF score for getting electricity (0–100)	180 1.0 10.0 117 60.96	Ease of shareholder suits index (0–10) Extent of shareholder rights index (0–10) Extent of ownership and control index (0–10) Extent of corporate transparency index (0–10)	8 8 1 3	Cost to import Documentary compliance (US\$) Border compliance (US\$) Enforcing contracts (rank)	1,385 74
Procedures (number) Time (days) Cost (% of warehouse value) Building quality control index (0–15) Getting electricity (rank) DTF score for getting electricity (0–100) Procedures (number)	180 1.0 10.0 117 60.96 5	Ease of shareholder suits index (0–10) Extent of shareholder rights index (0–10) Extent of ownership and control index (0–10) Extent of corporate transparency index (0–10) Paying taxes (rank)	8 8 1 3	Cost to import Documentary compliance (US\$) Border compliance (US\$) Enforcing contracts (rank) DTF score for enforcing contracts (0–100)	1,385 74 59.43
Procedures (number) Time (days) Cost (% of warehouse value) Building quality control index (0–15) Getting electricity (rank) DTF score for getting electricity (0–100)	180 1.0 10.0 117 60.96 5 67 124.1	Ease of shareholder suits index (0–10) Extent of shareholder rights index (0–10) Extent of ownership and control index (0–10) Extent of corporate transparency index (0–10) Paying taxes (rank) DTF score for paying taxes (0–100) Payments (number per year)	8 8 1 3 55 78.09 31	Cost to import Documentary compliance (US\$) Border compliance (US\$) Enforcing contracts (rank) DTF score for enforcing contracts (0–100) Time (days) Cost (% of claim)	1,385 74
Procedures (number) Time (days) Cost (% of warehouse value) Building quality control index (0–15) Getting electricity (rank) DTF score for getting electricity (0–100) Procedures (number) Time (days)	180 1.0 10.0 117 60.96 5 67	Ease of shareholder suits index (0–10) Extent of shareholder rights index (0–10) Extent of ownership and control index (0–10) Extent of corporate transparency index (0–10) Paying taxes (rank) DTF score for paying taxes (0–100) Payments (number per year) Time (hours per year)	8 8 1 3 55 78.09 31 233	Cost to import Documentary compliance (US\$) Border compliance (US\$) Enforcing contracts (rank) DTF score for enforcing contracts (0–100) Time (days)	1,385 74 59.43 532
Procedures (number) Time (days) Cost (% of warehouse value) Building quality control index (0–15) Getting electricity (rank) DTF score for getting electricity (0–100) Procedures (number) Time (days) Cost (% of income per capita) Reliability of supply and transparency of tariffs index (0–8)	180 1.0 10.0 117 60.96 5 67 124.1 0	Ease of shareholder suits index (0–10) Extent of shareholder rights index (0–10) Extent of ownership and control index (0–10) Extent of corporate transparency index (0–10) Paying taxes (rank) DTF score for paying taxes (0–100) Payments (number per year) Time (hours per year) Total tax and contribution rate (% of profit)	8 8 1 3 55 78.09 31 233 31.5	Cost to import Documentary compliance (US\$) Border compliance (US\$) Enforcing contracts (rank) DTF score for enforcing contracts (0–100) Time (days) Cost (% of claim) Quality of judicial processes index (0–18)	1,385 74 59.43 532 28.9 8.0
Procedures (number) Time (days) Cost (% of warehouse value) Building quality control index (0–15) Getting electricity (rank) DTF score for getting electricity (0–100) Procedures (number) Time (days) Cost (% of income per capita) Reliability of supply and transparency of tariffs index (0–8) Registering property (rank)	180 1.0 10.0 117 60.96 5 67 124.1 0	Ease of shareholder suits index (0–10) Extent of shareholder rights index (0–10) Extent of ownership and control index (0–10) Extent of corporate transparency index (0–10) Paying taxes (rank) DTF score for paying taxes (0–100) Payments (number per year) Time (hours per year)	8 8 1 3 55 78.09 31 233	Cost to import Documentary compliance (US\$) Border compliance (US\$) Enforcing contracts (rank) DTF score for enforcing contracts (0–100) Time (days) Cost (% of claim) Quality of judicial processes index (0–18) Resolving insolvency (rank)	1,385 74 59,43 532 28.9 8.0
Procedures (number) Time (days) Cost (% of warehouse value) Building quality control index (0–15) Getting electricity (rank) DTF score for getting electricity (0–100) Procedures (number) Time (days) Cost (% of income per capita) Reliability of supply and transparency of tariffs index (0–8)	180 1.0 10.0 117 60.96 5 67 124.1 0	Ease of shareholder suits index (0–10) Extent of shareholder rights index (0–10) Extent of ownership and control index (0–10) Extent of corporate transparency index (0–10) Paying taxes (rank) DTF score for paying taxes (0–100) Payments (number per year) Time (hours per year) Total tax and contribution rate (% of profit)	8 8 1 3 55 78.09 31 233 31.5	Cost to import Documentary compliance (US\$) Border compliance (US\$) Enforcing contracts (rank) DTF score for enforcing contracts (0–100) Time (days) Cost (% of claim) Quality of judicial processes index (0–18) Resolving insolvency (rank) DTF score for resolving insolvency (0–100) Time (years)	1,385 74 59.43 532 28.9 8.0
Procedures (number) Time (days) Cost (% of warehouse value) Building quality control index (0–15) Getting electricity (rank) DTF score for getting electricity (0–100) Procedures (number) Time (days) Cost (% of income per capita) Reliability of supply and transparency of tariffs index (0–8) Registering property (rank) DTF score for registering property (0–100) Procedures (number) Time (days)	180 1.0 10.0 117 60.96 5 67 124.1 0	Ease of shareholder suits index (0–10) Extent of shareholder rights index (0–10) Extent of ownership and control index (0–10) Extent of corporate transparency index (0–10) Paying taxes (rank) DTF score for paying taxes (0–100) Payments (number per year) Time (hours per year) Total tax and contribution rate (% of profit)	8 8 1 3 55 78.09 31 233 31.5	Cost to import Documentary compliance (US\$) Border compliance (US\$) Enforcing contracts (rank) DTF score for enforcing contracts (0–100) Time (days) Cost (% of claim) Quality of judicial processes index (0–18) Resolving insolvency (rank) DTF score for resolving insolvency (0–100) Time (years) Cost (% of estate)	1,385 74 59.43 532 28.9 8.0 64 52.93 3.0 12.0
Procedures (number) Time (days) Cost (% of warehouse value) Building quality control index (0–15) Getting electricity (rank) DTF score for getting electricity (0–100) Procedures (number) Time (days) Cost (% of income per capita) Reliability of supply and transparency of tariffs index (0–8) Registering property (rank) DTF score for registering property (0–100) Procedures (number)	180 1.0 10.0 117 60.96 5 67 124.1 0 167 42.71	Ease of shareholder suits index (0–10) Extent of shareholder rights index (0–10) Extent of ownership and control index (0–10) Extent of corporate transparency index (0–10) Paying taxes (rank) DTF score for paying taxes (0–100) Payments (number per year) Time (hours per year) Total tax and contribution rate (% of profit)	8 8 1 3 55 78.09 31 233 31.5	Cost to import Documentary compliance (US\$) Border compliance (US\$) Enforcing contracts (rank) DTF score for enforcing contracts (0–100) Time (days) Cost (% of claim) Quality of judicial processes index (0–18) Resolving insolvency (rank) DTF score for resolving insolvency (0–100) Time (years)	1,385 74 59.43 532 28.9 8.0 64 52.93 3.0

Note: Most indicator sets refer to a case scenario in the largest business city of an economy, though for 11 economies the data are a population-weighted average for the two largest business cities. For some indicators a result of "no practice" may be recorded for an economy; see the data notes for more details. In starting a business, procedures (number), time (days) and cost (% of income per capita) are calculated as the average of both men and women. For the postfiling index, a result of "not applicable" may be recorded for an economy.

✗ Change making it more difficult to do business

		Middle East & North Africa		GNI per capita (US\$)	22,858
Ease of doing business rank (1–190)	66	Overall distance to frontier (DTF) score (0–100)	68.13	Population	1,425,171
Starting a business (rank)	75	Getting credit (rank)	105	Trading across borders (rank)	78
OTF score for starting a business (0–100)	87.87	DTF score for getting credit (0–100)	45.00	DTF score for trading across borders (0–100)	75.97
Procedures (number)	7.5 9.5	Strength of legal rights index (0–12)	1	Time to export	24
īme (days) Cost (% of income per capita)	9.5 1.0	Depth of credit information index (0–8) Credit bureau coverage (% of adults)	8 27.8	Documentary compliance (hours) Border compliance (hours)	24 71
Minimum capital (% of income per capita)	2.9	Credit buleau coverage (% of adults) Credit registry coverage (% of adults)	0.0	Cost to export	71
minimum capital (70 of meome per capita)	2.5	creativegistry coverage (70 or addits)	0.0	Documentary compliance (US\$)	100
Dealing with construction permits (rank)	47	Protecting minority investors (rank)	108	Border compliance (US\$)	47
OTF score for dealing with construction permits (0–100)	73.73	DTF score for protecting minority investors (0–100)	50.00	Time to import	
Procedures (number)	11	Extent of disclosure index (0–10)	8	Documentary compliance (hours)	84
īme (days) Cost (% of warehouse value)	174 3.7	Extent of director liability index (0–10) Ease of shareholder suits index (0–10)	4	Border compliance (hours)	54
Suilding quality control index (0–15)	12.0	Extent of shareholder rights index (0–10)	5	Cost to import Documentary compliance (US\$)	130
duality control index (6 13)	12.0	Extent of single-holder rights index (0 10) Extent of ownership and control index (0–10)	4	Border compliance (US\$)	397
Getting electricity (rank)	79	Extent of corporate transparency index (0–10)	5	Border compilance (054)	337
DTF score for getting electricity (0–100)	74.83			Enforcing contracts (rank)	111
Procedures (number)	5	X Paying taxes (rank)	5	DTF score for enforcing contracts (0–100)	54.53
ime (days)	85	DTF score for paying taxes (0–100)	93.89	Time (days)	635
Cost (% of income per capita) Reliability of supply and transparency of tariffs index (0–8)	57.0 5	Payments (number per year) Time (hours per year)	14 28.5	Cost (% of claim) Quality of judicial processes index (0–18)	14.7 4.0
reliability of supply and transparency of tarilis index (0–6)	3	Total tax and contribution rate (% of profit)	13.8	Quality of Judicial processes fildex (0–16)	4.0
Registering property (rank)	25	Postfiling index (0–100)	not applicable	Resolving insolvency (rank)	90
DTF score for registering property (0–100)	81.07	restaming mack (e-ree)	пос аррисавіс	DTF score for resolving insolvency (0–100)	44.42
Procedures (number)	2			Time (years)	2.5
ime (days)	31			Cost (% of estate)	9.5
Cost (% of property value)	1.7			Recovery rate (cents on the dollar)	41.9
Quality of land administration index (0–30)	17.5			Strength of insolvency framework index (0–16)	7.0
BANGLADESH		South Asia		GNI per capita (US\$)	1,330
ase of doing business rank (1–190)	177	Overall distance to frontier (DTF) score (0–100)	40.99	Population	162,951,560
Starting a business (rank)	121	Cassing and dis (cont.)	150	Trading agrees bondons (reals)	173
OTF score for starting a business (0—100)	131 80.67	Getting credit (rank) DTF score for getting credit (0–100)	159 25.00	Trading across borders (rank) DTF score for trading across borders (0–100)	34.86
Procedures (number)	9	Strength of legal rights index (0–12)	5	Time to export	34.00
Time (days)	19.5	Depth of credit information index (0–12)	0	Documentary compliance (hours)	147
Cost (% of income per capita)	22.3	Credit bureau coverage (% of adults)	0.0	Border compliance (hours)	99.7
/inimum capital (% of income per capita)	0.0	Credit registry coverage (% of adults)	0.9	Cost to export	
				Documentary compliance (US\$)	225
Dealing with construction permits (rank)	130	Protecting minority investors (rank)	76	Border compliance (US\$)	408.2
OTF score for dealing with construction permits (0–100)	61.97	DTF score for protecting minority investors (0–100)	56.67	Time to import	
rocedures (number)	14.2	Extent of disclosure index (0–10)	6	Documentary compliance (hours)	144
īme (days) Cost (% of warehouse value)	269 2.4	Extent of director liability index (0–10) Ease of shareholder suits index (0–10)	7 6	Border compliance (hours)	183
Building quality control index (0—15)	10.0	Extent of shareholder rights index (0–10)	5	Cost to import Documentary compliance (US\$)	370
duling quality control index (0-13)	10.0	Extent of smareholder rights index (0–10) Extent of ownership and control index (0–10)	4	Border compliance (US\$)	1,293.8
Getting electricity (rank)	185	Extent of corporate transparency index (0–10)	6	Border compilance (054)	1,233.0
OTF score for getting electricity (0–100)	16.97			Enforcing contracts (rank)	189
Procedures (number)	9	Paying taxes (rank)	152	DTF score for enforcing contracts (0–100)	22.21
Time (days)	428.9	DTF score for paying taxes (0–100)	56.13	Time (days)	1,442
Cost (% of income per capita)	2,602.9	Payments (number per year)	33	Cost (% of claim)	66.8
Reliability of supply and transparency of tariffs index (0–8)	0	Time (hours per year) Total tax and contribution rate (% of profit)	435 33.4	Quality of judicial processes index (0–18)	7.5
Registering property (rank)	185	Postfiling index (0–100)	44.36	Resolving insolvency (rank)	152
DTF score for registering property (0–100)	27.67	resulting mack (o 100)	44.50	DTF score for resolving insolvency (0–100)	27.71
Procedures (number)	8			Time (years)	4.0
Time (days)	244			Cost (% of estate)	8.0
Cost (% of property value)	6.9			Recovery rate (cents on the dollar)	28.3
Quality of land administration index (0-30)	4.5				
quality of land duministration mack to 50,				Strength of insolvency framework index (0–16)	4.0
BARBADOS		Latin America & Caribbean		Strength of insolvency framework index (0–16) GNI per capita (US\$)	4.0 14,830
BARBADOS	132	Latin America & Caribbean Overall distance to frontier (DTF) score (0–100)	55.20	,	4.0 14,830
BARBADOS Ease of doing business rank (1–190)		Overall distance to frontier (DTF) score (0–100)		GNI per capita (US\$) Population	4.0 14,83 0 284,99 6
BARBADOS case of doing business rank (1–190) starting a business (rank)	99 85.11		55.20 133 35.00	GNI per capita (US\$)	4.0 14,830 284,996
SARBADOS case of doing business rank (1–190) starting a business (rank) TF score for starting a business (0–100)	99 85.11 8	Overall distance to frontier (DTF) score (0–100) Getting credit (rank) DTF score for getting credit (0–100) Strength of legal rights index (0–12)	133 35.00 7	GNI per capita (USS) Population Trading across borders (rank) DTF score for trading across borders (0–100) Time to export	4.0 14,830 284,996
BARBADOS ase of doing business rank (1–190) starting a business (rank) off score for starting a business (0–100) rocedures (number) ime (days)	99 85.11 8 15	Overall distance to frontier (DTF) score (0–100) Getting credit (rank) DTF score for getting credit (0–100) Strength of legal rights index (0–12) Depth of credit information index (0–8)	133 35.00 7 0	GNI per capita (USS) Population Trading across borders (rank) DTF score for trading across borders (0–100) Time to export Documentary compliance (hours)	4.0 14,830 284,996 129 61.88
ARBADOS ase of doing business rank (1–190) tarting a business (rank) TF score for starting a business (0–100) rocedures (number) ime (days) ost (% of income per capita)	99 85.11 8 15 7.6	Overall distance to frontier (DTF) score (0–100) Getting credit (rank) DTF score for getting credit (0–100) Strength of legal rights index (0–12) Depth of credit information index (0–8) Credit bureau coverage (% of adults)	133 35.00 7 0	GNI per capita (USS) Population Trading across borders (rank) DTF score for trading across borders (0–100) Time to export Documentary compliance (hours) Border compliance (hours)	4.0 14,830 284,996 129 61.88
ARBADOS case of doing business rank (1–190) Itarting a business (rank) OFF score for starting a business (0–100) rocedures (number) ime (days) ost (% of income per capita)	99 85.11 8 15	Overall distance to frontier (DTF) score (0–100) Getting credit (rank) DTF score for getting credit (0–100) Strength of legal rights index (0–12) Depth of credit information index (0–8)	133 35.00 7 0	GNI per capita (USS) Population Trading across borders (rank) DTF score for trading across borders (0–100) Time to export Documentary compliance (hours) Border compliance (hours) Cost to export	4.0 14,830 284,996 129 61.88 54
GARBADOS Gase of doing business rank (1–190) Garting a business (rank) OTF score for starting a business (0–100) Orocedures (number) Time (days) Cost (% of income per capita) Cost imum capital (% of income per capita)	99 85.11 8 15 7.6 0.0	Overall distance to frontier (DTF) score (0–100) Getting credit (rank) DTF score for getting credit (0–100) Strength of legal rights index (0–12) Depth of credit information index (0–8) Credit bureau coverage (% of adults) Credit registry coverage (% of adults)	133 35.00 7 0 0.0 0.0	GNI per capita (USS) Population Trading across borders (rank) DTF score for trading across borders (0–100) Time to export Documentary compliance (hours) Border compliance (hours) Cost to export Documentary compliance (USS)	4.0 14,830 284,996 125 61.88 54 41
SARBADOS Ease of doing business rank (1–190) Starting a business (rank) OTF score for starting a business (0–100) Trocedures (number) Time (days) Cost (% of income per capita) Ainimum capital (% of income per capita) Dealing with construction permits (rank)	99 85.11 8 15 7.6 0.0	Overall distance to frontier (DTF) score (0–100) Getting credit (rank) DTF score for getting credit (0–100) Strength of legal rights index (0–12) Depth of credit information index (0–8) Credit bureau coverage (% of adults) Credit registry coverage (% of adults) Protecting minority investors (rank)	133 35.00 7 0 0.0 0.0	GNI per capita (USS) Population Trading across borders (rank) DTF score for trading across borders (0–100) Time to export Documentary compliance (hours) Border compliance (hours) Cost to export Documentary compliance (US\$) Border compliance (US\$)	4.0 14,830 284,996 125 61.88 54 41
BARBADOS Ease of doing business rank (1–190) Starting a business (rank) DTF score for starting a business (0–100) Procedures (number) Time (days) Cost (% of income per capita) Minimum capital (% of income per capita) Dealing with construction permits (rank) DTF score for dealing with construction permits (0–100)	99 85.11 8 15 7.6 0.0	Overall distance to frontier (DTF) score (0–100) Getting credit (rank) DTF score for getting credit (0–100) Strength of legal rights index (0–12) Depth of credit information index (0–8) Credit bureau coverage (% of adults) Credit registry coverage (% of adults) Protecting minority investors (rank) DTF score for protecting minority investors (0–100)	133 35.00 7 0 0.0 0.0 167 35.00	GNI per capita (USS) Population Trading across borders (rank) DTF score for trading across borders (0–100) Time to export Documentary compliance (hours) Cost to export Documentary compliance (US\$) Border compliance (US\$) Border compliance (US\$) Time to import	4.0 14,830 284,996 129 61.88 54 41 109 350
BARBADOS Ease of doing business rank (1–190) Starting a business (rank) OFF score for starting a business (0–100) OFF score for starting a business (0–100) OFF score for starting a business (0–100) OFF score for forme per capita) OFF score for dealing with construction permits (0–100) OFF score for dealing with construction permits (0–100) OFF score for dealing with construction permits (0–100)	99 85.11 8 15 7.6 0.0 155 56.63	Overall distance to frontier (DTF) score (0–100) Getting credit (rank) DTF score for getting credit (0–100) Strength of legal rights index (0–12) Depth of credit information index (0–8) Credit bureau coverage (% of adults) Credit registry coverage (% of adults) Protecting minority investors (rank) DTF score for protecting minority investors (0–100) Extent of disclosure index (0–10)	133 35.00 7 0 0.0 0.0 167 35.00 2	GNI per capita (USS) Population Trading across borders (rank) DIF score for trading across borders (0–100) Time to export Documentary compliance (hours) Border compliance (hours) Cost to export Documentary compliance (US\$) Border compliance (US\$) Time to import Documentary compliance (hours)	4.0 14,830 284,996 129 61.88 54 41 109 350
BARBADOS Ease of doing business rank (1–190) Starting a business (rank) DTF score for starting a business (0–100) Procedures (number) Time (days) Cost (% of income per capita) Minimum capital (% of income per capita) Dealing with construction permits (rank) DTF score for dealing with construction permits (0–100)	99 85.11 8 15 7.6 0.0 155 56.63 9 442	Overall distance to frontier (DTF) score (0–100) Getting credit (rank) DTF score for getting credit (0–100) Strength of legal rights index (0–12) Depth of credit information index (0–8) Credit bureau coverage (% of adults) Credit registry coverage (% of adults) Protecting minority investors (rank) DTF score for protecting minority investors (0–100)	133 35.00 7 0 0.0 0.0 167 35.00	GNI per capita (USS) Population Trading across borders (rank) DTF score for trading across borders (0–100) Time to export Documentary compliance (hours) Cost to export Documentary compliance (US\$) Border compliance (US\$) Border compliance (US\$) Time to import	4.0 14,830 284,996 129 61.88 54 41 109 350
BARBADOS Ease of doing business rank (1–190) Starting a business (rank) DIF score for starting a business (0–100) Procedures (number) Time (days) Cost (% of income per capita) Minimum capital (% of income per capita) Dealing with construction permits (rank) DIF score for dealing with construction permits (0–100) Procedures (number) Time (days)	99 85.11 8 15 7.6 0.0 155 56.63	Overall distance to frontier (DTF) score (0–100) Getting credit (rank) DTF score for getting credit (0–100) Strength of legal rights index (0–12) Depth of credit information index (0–8) Credit bureau coverage (% of adults) Credit registry coverage (% of adults) Protecting minority investors (rank) DTF score for protecting minority investors (0–100) Extent of disclosure index (0–10) Extent of director liability index (0–10) Ease of shareholder suits index (0–10) Extent of shareholder rights index (0–10)	133 35.00 7 0 0.0 0.0 167 35.00 2	GNI per capita (USS) Population Trading across borders (rank) DTF score for trading across borders (0–100) Time to export Documentary compliance (hours) Border compliance (hours) Cost to export Documentary compliance (US\$) Border compliance (US\$) Time to import Documentary compliance (hours) Border compliance (hours) Cost to import Documentary compliance (hours) Border compliance (hours) Cost to import Documentary compliance (US\$)	4.0 14,830 284,996 129 61.88 54 41 109 350 74
BARBADOS Ease of doing business rank (1–190) Starting a business (rank) OFF score for starting a business (0–100) Procedures (number) Time (days) Cost (% of income per capita) Minimum capital (% of income per capita) OPE score for dealing with construction permits (rank) OFF score for dealing with construction permits (0–100) Procedures (number) Time (days) Cost (% of warehouse value) Suilding quality control index (0–15)	99 85.11 8 15 7.6 0.0 155 56.63 9 442 0.2 6.5	Overall distance to frontier (DTF) score (0–100) Getting credit (nank) DTF score for getting credit (0–100) Strength of legal rights index (0–12) Depth of credit information index (0–8) Credit bureau coverage (% of adults) Credit registry coverage (% of adults) Protecting minority investors (rank) DTF score for protecting minority investors (0–100) Extent of director liability index (0–10) Extent of director liability index (0–10) Extent of shareholder suits index (0–10) Extent of shareholder rights index (0–10) Extent of ownership and control lindex (0–10)	133 35.00 7 0 0.0 0.0 167 35.00 2 2 7 4	GNI per capita (USS) Population Trading across borders (rank) DTF score for trading across borders (0–100) Time to export Documentary compliance (hours) Cost to export Documentary compliance (US\$) Border compliance (US\$) Fime to import Documentary compliance (hours) Cost to export Cost to export Cost to import	4.0 14,830 284,996 129 61.88 54 41 109 350 74 104
BARBADOS Ease of doing business rank (1–190) Starting a business (rank) DTF score for starting a business (0–100) Procedures (number) Time (days) Cost (% of income per capita) Winimum capital (% of income per capita) Dealing with construction permits (rank) DTF score for dealing with construction permits (0–100) Procedures (number) Time (days) Cost (% of warehouse value) Building quality control index (0–15) Getting electricity (rank)	99 85.11 8 15 7.6 0.0 155 56.63 9 442 0.2 6.5	Overall distance to frontier (DTF) score (0–100) Getting credit (rank) DTF score for getting credit (0–100) Strength of legal rights index (0–12) Depth of credit information index (0–8) Credit bureau coverage (% of adults) Credit registry coverage (% of adults) Protecting minority investors (rank) DTF score for protecting minority investors (0–100) Extent of disclosure index (0–10) Extent of director liability index (0–10) Ease of shareholder suits index (0–10) Extent of shareholder rights index (0–10)	133 35.00 7 0 0.0 0.0 2 2 2 7 4	GNI per capita (USS) Population Trading across borders (rank) DTF score for trading across borders (0–100) Time to export Documentary compliance (hours) Cost to export Documentary compliance (USS) Border compliance (USS) Time to import Documentary compliance (hours) Border compliance (hours) Cost to import Documentary compliance (hours) Border compliance (hours) Cost to import Documentary compliance (USS) Border compliance (USS)	4.0 14,830 284,996 61.88 54 41 109 350 74 104 1,585
BARBADOS Ease of doing business rank (1–190) Starting a business (rank) DTF score for starting a business (0–100) Procedures (number) Time (days) Cost (% of income per capita) Winimum capital (% of income per capita) Dealing with construction permits (rank) DTF score for dealing with construction permits (0–100) Procedures (number) Time (days) Cost (% of warehouse value) Building quality control index (0–15) Setting electricity (rank) DTF score for getting electricity (0–100)	99 85.11 8 15 7.6 0.0 155 56.63 9 442 0.2 6.5	Overall distance to frontier (DTF) score (0–100) Getting credit (rank) DTF score for getting credit (0–100) Strength of legal rights index (0–12) Depth of credit information index (0–8) Credit bureau coverage (% of adults) Credit registry coverage (% of adults) Protecting minority investors (rank) DTF score for protecting minority investors (0–100) Extent of disclosure index (0–10) Extent of director liability index (0–10) Ease of shareholder suits index (0–10) Extent of ownership and control index (0–10) Extent of corporate transparency index (0–10)	133 35.00 7 0.0 0.0 0.0 167 35.00 2 2 7 4 1 5	GNI per capita (USS) Population Trading across borders (rank) DTF score for trading across borders (0–100) Time to export Documentary compliance (hours) Cost to export Documentary compliance (USS) Border compliance (USS) Time to import Documentary compliance (hours) Cost to import Documentary compliance (hours) Border compliance (hours) Cost to import Documentary compliance (USS) Border compliance (USS) Border compliance (USS)	4.0 14,830 284,996 129 61.88 54 41 109 350 74 104 1,585
BARBADOS Ease of doing business rank (1–190) Starting a business (rank) OFF score for starting a business (0–100) Procedures (number) Time (days) Cost (% of income per capita) Minimum capital (% of income per capita) Oealing with construction permits (rank) Or score for dealing with construction permits (0–100) Or score for dealing with construction permits (0–100) Forcedures (number) Time (days) Sost (% of warehouse value) Suididing quality control index (0–15) Getting electricity (rank) OTF score for getting electricity (0–100) Procedures (number)	99 85.11 8 15 7.6 0.0 155 56.63 9 442 0.2 6.5	Overall distance to frontier (DTF) score (0–100) Getting credit (rank) DTF score for getting credit (0–100) Strength of legal rights index (0–12) Depth of credit information index (0–8) Credit bureau coverage (% of adults) Credit registry coverage (% of adults) Protecting minority investors (rank) DTF score for protecting minority investors (0–100) Extent of disclosure index (0–10) Extent of disclosure index (0–10) Extent of shareholder suits index (0–10) Extent of shareholder rights index (0–10) Extent of comership and control index (0–10) Extent of corporate transparency index (0–10) X Paying taxes (rank)	133 35.00 7 0 0.0 0.0 167 35.00 2 2 7 4 1 5	GNI per capita (USS) Population Trading across borders (rank) DTF score for trading across borders (0–100) Time to export Documentary compliance (hours) Border compliance (hours) Cost to export Documentary compliance (US\$) Border compliance (US\$) Time to import Documentary compliance (hours) Border compliance (hours) Cost to import Documentary compliance (US\$) Border compliance (US\$) Border compliance (US\$) Brif score for enforcing contracts (0–100)	4.0 14,830 284,996 129 61.86 54 41 109 350 74 104 1,589 163 38.02
BARBADOS Ease of doing business rank (1–190) Starting a business (rank) DTF score for starting a business (0–100) Procedures (number) Time (days) Cost (% of income per capita) Dealing with construction permits (rank) DTF score for dealing with construction permits (0–100) Drocedures (number) Time (days) Cost (% of warehouse value) Suliding quality control index (0–15) Getting electricity (rank) DTF score for getting electricity (0–100) Procedures (number) Time (days) Tost (% of warehouse value) Topic electricity (rank) Topic electricity (rank) Topic electricity (number) Time (days)	99 85.11 8 15 7.6 0.0 155 56.63 9 442 0.2 6.5	Overall distance to frontier (DTF) score (0–100) Getting credit (rank) DTF score for getting credit (0–100) Strength of legal rights index (0–12) Depth of credit information index (0–8) Credit bureau coverage (% of adults) Credit registry coverage (% of adults) Protecting minority investors (rank) DTF score for protecting minority investors (0–100) Extent of disclosure index (0–10) Extent of director liability index (0–10) Extent of shareholder suits index (0–10) Extent of womership and control index (0–10) Extent of compens transparency index (0–10) Extent of corporate transparency index (0–10) X Paying taxes (rank) DTF score for paying taxes (0–100)	133 35.00 7 0 0.0 0.0 0.0 167 35.00 2 2 7 4 1 5	GNI per capita (USS) Population Trading across borders (rank) DTF score for trading across borders (0–100) Time to export Documentary compliance (hours) Border compliance (hours) Cost to export Documentary compliance (US\$) Border compliance (US\$) Time to import Documentary compliance (hours) Cost to import Documentary compliance (US\$) Border compliance (hours) Border compliance (hours) Cost to import Documentary compliance (US\$) Border compliance (US\$) Border compliance (US\$) Border compliance (US\$)	4.0 14,830 284,996 129 61.88 4' 100 350 74 100 1,589 166 38.00 1,340
BARBADOS Ease of doing business rank (1–190) Starting a business (rank) DTF score for starting a business (0–100) Procedures (number) Time (days) Tost (% of income per capita) Winimum capital (% of income per capita) Dealing with construction permits (rank) DTF score for dealing with construction permits (0–100) Procedures (number) Time (days) Tost (% of warehouse value) Suilding quality control index (0–15) Setting electricity (rank) DTF score for getting electricity (0–100) Procedures (number) Time (days) Tost (% of income per capita)	99 85.11 8 15 7.6 0.0 155 56.63 9 442 0.2 6.5	Overall distance to frontier (DTF) score (0–100) Getting credit (rank) DTF score for getting credit (0–100) Strength of legal rights index (0–12) Depth of credit information index (0–8) Credit bureau coverage (% of adults) Credit registry coverage (% of adults) Protecting minority investors (rank) DTF score for protecting minority investors (0–100) Extent of disclosure index (0–10) Extent of director liability index (0–10) Extent of shareholder suits index (0–10) Extent of shareholder rights index (0–10) Extent of ownership and control index (0–10) Extent of corporate transparency index (0–10) X Paying taxes (rank) DTF score for paying taxes (0–100) Payments (number per year)	133 35.00 7 0 0.0 0.0 0.0 2 2 2 7 4 1 5 89 71.90 29	GNI per capita (USS) Population Trading across borders (rank) DTF score for trading across borders (0–100) Time to export Documentary compliance (hours) Cost to export Documentary compliance (US\$) Border compliance (US\$) Time to import Documentary compliance (hours) Border compliance (hours) Cost to import Documentary compliance (hours) Border compliance (hours) Border compliance (US\$) Border compliance (US\$) Border compliance (US\$) Border compliance (US\$) Cost to import Documentary compliance (US\$) Border compliance (US\$) Cost (% of claim)	4.0 14,830 284,996 125 61.88 54 41 109 350 74 104 1,585 167 38.00 1,340 1,97
BARBADOS Ease of doing business rank (1–190) Starting a business (rank) DTF score for starting a business (0–100) Procedures (number) Time (days) Cost (% of income per capita) Dealing with construction permits (rank) DTF score for dealing with construction permits (0–100) Drocedures (number) Time (days) Cost (% of warehouse value) Suliding quality control index (0–15) Getting electricity (rank) DTF score for getting electricity (0–100) Procedures (number) Time (days) Tost (% of warehouse value) Topic electricity (rank) Topic electricity (rank) Topic electricity (number) Time (days)	99 85.11 8 15 7.6 0.0 155 56.63 9 442 0.2 6.5	Overall distance to frontier (DTF) score (0–100) Getting credit (rank) DTF score for getting credit (0–100) Strength of legal rights index (0–12) Depth of credit information index (0–8) Credit bureau coverage (% of adults) Credit registry coverage (% of adults) Protecting minority investors (rank) DTF score for protecting minority investors (0–100) Extent of disclosure index (0–10) Extent of disclosure index (0–10) Extent of shareholder suits index (0–10) Extent of shareholder rights index (0–10) Extent of compership and control index (0–10) Extent of corporate transparency index (0–10) X Paying taxes (rank) DTF score for paying taxes (0–100) Payments (number per year) Time (hours per year)	133 35.00 7 0 0.0 0.0 167 35.00 2 2 2 7 4 1 5 89 71.90 29 245	GNI per capita (USS) Population Trading across borders (rank) DTF score for trading across borders (0–100) Time to export Documentary compliance (hours) Border compliance (hours) Cost to export Documentary compliance (US\$) Border compliance (US\$) Time to import Documentary compliance (hours) Cost to import Documentary compliance (US\$) Border compliance (hours) Border compliance (hours) Cost to import Documentary compliance (US\$) Border compliance (US\$) Border compliance (US\$) Border compliance (US\$)	4.0 14,830 284,996 129 61.88 54 41 109 350 74 104 1,585 167 38.02 1,340 19.7
BARBADOS Ease of doing business rank (1–190) Starting a business (rank) DTF score for starting a business (0–100) Procedures (number) Time (days) Cost (% of income per capita) Minimum capital (% of income per capita) Dealing with construction permits (rank) DTF score for dealing with construction permits (0–100) DTF score for dealing with construction permits (0–100) Procedures (number) Time (days) Cost (% of warehouse value) Building quality control index (0–15) Setting electricity (rank) DTF score for getting electricity (0–100) Procedures (number) Time (days) Cost (% of income per capita) Reliability of supply and transparency of tariffs index (0–8)	99 85.11 8 15 7.6 0.0 155 56.63 9 442 0.2 6.5 160 46.36 8 8 88 64.0	Overall distance to frontier (DTF) score (0–100) Getting credit (rank) DTF score for getting credit (0–100) Strength of legal rights index (0–12) Depth of credit information index (0–8) Credit bureau coverage (% of adults) Credit registry coverage (% of adults) Protecting minority investors (rank) DTF score for protecting minority investors (0–100) Extent of disclosure index (0–10) Extent of director liability index (0–10) Extent of shareholder suits index (0–10) Extent of shareholder rights index (0–10) Extent of shareholder rights index (0–10) Extent of corporate transparency index (0–10) Extent of corporate transparency index (0–10) X Paying taxes (rank) DTF score for paying taxes (0–100) Payments (number per year) Time (hours per year) Time (hours per year) Total tax and contribution rate (% of profit)	133 35.00 7 0 0.0 0.0 0.0 2 2 2 7 4 1 5 89 71.90 29	GNI per capita (USS) Population Trading across borders (rank) DTF score for trading across borders (0–100) Time to export Documentary compliance (hours) Cost to export Documentary compliance (US\$) Border compliance (US\$) Time to import Documentary compliance (hours) Border compliance (hours) Cost to import Documentary compliance (hours) Border compliance (hours) Border compliance (US\$) Border compliance (US\$) Border compliance (US\$) Border compliance (US\$) Cost to import Documentary compliance (US\$) Border compliance (US\$) Cost (% of claim)	4.0 14,830 284,996 61.88 54 41 109 350 74 104 146 1,585 167 38.02 1,340 19.7 6.5
BARBADOS Ease of doing business rank (1–190) Starting a business (rank) DTF score for starting a business (0–100) Procedures (number) Time (days) Tost (% of income per capita) Winimum capital (% of income per capita) Dealing with construction permits (rank) DTF score for dealing with construction permits (0–100) Procedures (number) Time (days) Tost (% of warehouse value) Suilding quality control index (0–15) Setting electricity (rank) DTF score for getting electricity (0–100) Procedures (number) Time (days) Tost (% of income per capita)	99 85.11 8 15 7.6 0.0 155 56.63 9 442 0.2 6.5	Overall distance to frontier (DTF) score (0–100) Getting credit (rank) DTF score for getting credit (0–100) Strength of legal rights index (0–12) Depth of credit information index (0–8) Credit bureau coverage (% of adults) Credit registry coverage (% of adults) Protecting minority investors (rank) DTF score for protecting minority investors (0–100) Extent of disclosure index (0–10) Extent of disclosure index (0–10) Extent of shareholder suits index (0–10) Extent of shareholder rights index (0–10) Extent of compership and control index (0–10) Extent of corporate transparency index (0–10) X Paying taxes (rank) DTF score for paying taxes (0–100) Payments (number per year) Time (hours per year)	133 35.00 7 0 0.0 0.0 0.0 167 35.00 2 2 7 4 1 5 89 71.90 29 245 35.3	GNI per capita (USS) Population Trading across borders (rank) DTF score for trading across borders (0–100) Time to export Documentary compliance (hours) Border compliance (hours) Cost to export Documentary compliance (US\$) Border compliance (US\$) Time to import Documentary compliance (hours) Cost to import Documentary compliance (US\$) Border compliance (US\$) Cost to import Documentary compliance (US\$) Border compliance (US\$) Cost (Wo for claim) Quality of judicial processes index (0–18)	4.0 14,830 284,996 129 61.88 54 41 109 350 74 104 146 1,585 167 38.02 1,340 19.7 6.5
BARBADOS Ease of doing business rank (1–190) Starting a business (rank) OTF score for starting a business (0–100) Procedures (number) Time (days) Cost (% of income per capita) Otealing with construction permits (rank) Otealing with construction permits (0–100) Orecedures (number) Time (days) Cost (% of warehouse value) Otealing quality control index (0–15) Setting electricity (rank) OTF score for getting electricity (0–100) Time (days) Cost (% of income per capita) Reliability of supply and transparency of tariffs index (0–8) OTF score for registering property (0–100) OTF score for registering property (0–100) OTF score for registering property (0–100)	99 85.11 8 15 7.6 0.0 155 56.63 9 442 0.2 6.5 160 46.36 8 88 64.0 0	Overall distance to frontier (DTF) score (0–100) Getting credit (rank) DTF score for getting credit (0–100) Strength of legal rights index (0–12) Depth of credit information index (0–8) Credit bureau coverage (% of adults) Credit registry coverage (% of adults) Protecting minority investors (rank) DTF score for protecting minority investors (0–100) Extent of disclosure index (0–10) Extent of director liability index (0–10) Extent of shareholder suits index (0–10) Extent of shareholder rights index (0–10) Extent of shareholder rights index (0–10) Extent of corporate transparency index (0–10) Extent of corporate transparency index (0–10) X Paying taxes (rank) DTF score for paying taxes (0–100) Payments (number per year) Time (hours per year) Time (hours per year) Total tax and contribution rate (% of profit)	133 35.00 7 0 0.0 0.0 0.0 167 35.00 2 2 7 4 1 5 89 71.90 29 245 35.3	GNI per capita (USS) Population Trading across borders (rank) DTF score for trading across borders (0–100) Time to export Documentary compliance (hours) Border compliance (hours) Cost to export Documentary compliance (US\$) Border compliance (US\$) Time to import Documentary compliance (hours) Cost to import Documentary compliance (hours) Border compliance (US\$)	4.0 14,830 284,996 61.88 54 41 109 350 74 104 1,585 167 38.02 1,340 19.7 6.5
BARBADOS Ease of doing business rank (1–190) Starting a business (rank) OFF score for starting a business (0–100) Procedures (number) Poeling with construction permits (rank) Oelaing with construction permits (rank) Oelaing with construction permits (0–100) Procedures (number) Time (days) Cost (% of warehouse value) Suilding quality control index (0–15) Getting electricity (rank) OFF score for getting electricity (0–100) Procedures (number) Time (days) Cost (% of income per capita) Procedures (number) Time (days) Cost (% of income per capita) Reliability of supply and transparency of tariffs index (0–8) Registering property (rank) OFF score for registering property (0–100)	99 85.11 8 15 7.6 0.0 155 56.63 9 44.2 0.2 6.5 160 46.36 8 8 88 64.0 0	Overall distance to frontier (DTF) score (0–100) Getting credit (rank) DTF score for getting credit (0–100) Strength of legal rights index (0–12) Depth of credit information index (0–8) Credit bureau coverage (% of adults) Credit registry coverage (% of adults) Protecting minority investors (rank) DTF score for protecting minority investors (0–100) Extent of disclosure index (0–10) Extent of director liability index (0–10) Extent of shareholder suits index (0–10) Extent of shareholder rights index (0–10) Extent of shareholder rights index (0–10) Extent of corporate transparency index (0–10) Extent of corporate transparency index (0–10) X Paying taxes (rank) DTF score for paying taxes (0–100) Payments (number per year) Time (hours per year) Time (hours per year) Total tax and contribution rate (% of profit)	133 35.00 7 0 0.0 0.0 0.0 167 35.00 2 2 7 4 1 5 89 71.90 29 245 35.3	GNI per capita (USS) Population Trading across borders (rank) DTF score for trading across borders (0–100) Time to export Documentary compliance (hours) Border compliance (hours) Cost to export Documentary compliance (US\$) Border compliance (US\$) Time to import Documentary compliance (hours) Border compliance (hours) Cost to import Documentary compliance (hours) Border compliance (Hours) Border compliance (US\$)	4.0

✗ Change making it more difficult to do business

Ease of doing business rank (1–190)	38	Europe & Central Asia Overall distance to frontier (DTF) score (0–100)	75.06	GNI per capita (US\$) Population	5,600 9,507,120
Starting a business (rank)	30	✓ Getting credit (rank)	90	Trading across borders (rank)	30
DTF score for starting a business (0–100)	92.91	DTF score for getting credit (0–100)	50.00	DTF score for trading across borders (0–100)	93.71
Procedures (number)	5	Strength of legal rights index (0–12)	3	Time to export	
Time (days)	5	Depth of credit information index (0–8)	7	Documentary compliance (hours)	4
Cost (% of income per capita) Minimum capital (% of income per capita)	0.6 0.0	Credit bureau coverage (% of adults) Credit registry coverage (% of adults)	0.0 72.2	Border compliance (hours) Cost to export	5
Willimidili Capital (// or income per capita)	0.0	Credit registry coverage (// or addits)	12.2	Documentary compliance (US\$)	140
Dealing with construction permits (rank)	22	Protecting minority investors (rank)	40	Border compliance (US\$)	108
DTF score for dealing with construction permits (0–100)	78.34	DTF score for protecting minority investors (0–100)	65.00	Time to import	
Procedures (number)	16	Extent of disclosure index (0–10)	7	Documentary compliance (hours)	4
Time (days) Cost (% of warehouse value)	115 0.7	Extent of director liability index (0-10) Ease of shareholder suits index (0-10)	2 8	Border compliance (hours) Cost to import	1
Building quality control index (0—15)	13.0	Extent of shareholder rights index (0–10)	6	Documentary compliance (US\$)	0
		Extent of ownership and control index (0–10)	8	Border compliance (US\$)	0
Getting electricity (rank)	25	Extent of corporate transparency index (0–10)	8		
DTF score for getting electricity (0–100)	86.04	Design Association (A)	0.0	Enforcing contracts (rank)	24
Procedures (number) Time (days)	4 105	Paying taxes (rank) DTF score for paying taxes (0–100)	96 70.81	DTF score for enforcing contracts (0–100) Time (days)	70.36 275
Cost (% of income per capita)	110.0	Payments (number per year)	70.01	Cost (% of claim)	23.4
Reliability of supply and transparency of tariffs index (0–8)	8	Time (hours per year)	184	Quality of judicial processes index (0–18)	9.0
		Total tax and contribution rate (% of profit)	52.9		
Registering property (rank)	5	Postfiling index (0–100)	50.00	Resolving insolvency (rank)	68
DTF score for registering property (0–100)	92.19			DTF score for resolving insolvency (0–100)	51.26
Procedures (number)	2			Time (years)	1.5 17.0
Time (days) Cost (% of property value)	0.0			Cost (% of estate) Recovery rate (cents on the dollar)	17.0 37.2
Quality of land administration index (0–30)	23.5			Strength of insolvency framework index (0–16)	10.0
BELGIUM		OECD high income		GNI per capita (US\$)	41,860
Ease of doing business rank (1–190)	52	Overall distance to frontier (DTF) score (0–100)	71.69	Population	11.348.159
		` ' ` '		•	,5 .6, .55
Starting a business (rank)	16	Getting credit (rank)	105	Trading across borders (rank)	1
DTF score for starting a business (0–100) Procedures (number)	94.43	DTF score for getting credit (0–100) Strength of legal rights index (0–12)	45.00 4	DTF score for trading across borders (0–100) Time to export	100.00
Time (days)	4	Depth of credit information index (0–8)	5	Documentary compliance (hours)	1
Cost (% of income per capita)	5.6	Credit bureau coverage (% of adults)	0.0	Border compliance (hours)	0
Minimum capital (% of income per capita)	16.8	Credit registry coverage (% of adults)	95.5	Cost to export	
				Documentary compliance (US\$)	0
Dealing with construction permits (rank)	39	Protecting minority investors (rank)	57	Border compliance (US\$)	0
DTF score for dealing with construction permits (0–100) Procedures (number)	75.36 10	DTF score for protecting minority investors (0–100) Extent of disclosure index (0–10)	60.00	Time to import Documentary compliance (hours)	1
Time (days)	212	Extent of disclosure index (0—10) Extent of director liability index (0—10)	6	Border compliance (hours)	0
Cost (% of warehouse value)	1.0	Ease of shareholder suits index (0-10)	7	Cost to import	
Building quality control index (0–15)	12.0	Extent of shareholder rights index (0–10)	4	Documentary compliance (US\$)	0
	400	Extent of ownership and control index (0–10)	4	Border compliance (US\$)	0
Getting electricity (rank) DTF score for getting electricity (0–100)	103 67.30	Extent of corporate transparency index (0–10)	7	Enforcing contracts (rank)	52
Procedures (number)		✓ Paying taxes (rank)	59	DTF score for enforcing contracts (0–100)	64.25
Time (days)	201	DTF score for paying taxes (0–100)	77.69	Time (days)	505
Cost (% of income per capita)	101.1	Payments (number per year)	11	Cost (% of claim)	18.0
Reliability of supply and transparency of tariffs index (0–8)	8	Time (hours per year)	136	Quality of judicial processes index (0–18)	8.0
Registering property (rank)	138	Total tax and contribution rate (% of profit) Postfiling index (0—100)	57.1 83.45	Resolving insolvency (rank)	11
DTF score for registering property (0–100)	51.40	rostning index (0–100)	05.45	DTF score for resolving insolvency (0–100)	81.46
Procedures (number)	8			Time (years)	0.9
Time (days)	56			Cost (% of estate)	3.5
Cost (% of property value)	12.7			Recovery rate (cents on the dollar)	84.6
Quality of land administration index (0–30)	22.5			Strength of insolvency framework index (0–16)	11.5
BELIZE		Latin America & Caribbean		GNI per capita (US\$)	4,410
Ease of doing business rank (1–190)	121	Overall distance to frontier (DTF) score (0–100)	57.11	Population	366,954
Starting a business (rank)	161	Getting credit (rank)	170	Trading across borders (rank)	104
DTF score for starting a business (0–100)	73.24	DTF score for getting credit (0–100)	20.00	DTF score for trading across borders (0–100)	68.13
Procedures (number)	9	Strength of legal rights index (0–12)	4	Time to export	
Time (days)	43	Depth of credit information index (0–8)	0	Documentary compliance (hours)	38
Cost (% of income per capita)	34.6	Credit presistant coverage (% of adults)	0.0	Border compliance (hours)	96
Minimum capital (% of income per capita)	0.0	Credit registry coverage (% of adults)	0.0	Cost to export Documentary compliance (US\$)	28
		Protecting minority investors (rank)	132	Border compliance (US\$)	710
Dealing with construction permits (rank)	114				, 10
Dealing with construction permits (rank) DTF score for dealing with construction permits (0–100)	114 65.28	DTF score for protecting minority investors (0–100)	43.33	Time to import	
DTF score for dealing with construction permits (0–100) Procedures (number)	65.28 16	DTF score for protecting minority investors (0–100) Extent of disclosure index (0–10)	43.33 3	Documentary compliance (hours)	36
DTF score for dealing with construction permits (0–100) Procedures (number) Time (days)	65.28 16 127	DTF score for protecting minority investors (0–100) Extent of disclosure index (0–10) Extent of director liability index (0–10)	43.33 3 4	Documentary compliance (hours) Border compliance (hours)	36 48
DTF score for dealing with construction permits (0–100) Procedures (number) Time (days) Cost (% of warehouse value)	65.28 16 127 2.5	DTF score for protecting minority investors (0–100) Extent of disclosure index (0–10) Extent of director liability index (0–10) Ease of shareholder suits index (0–10)	43.33 3 4 7	Documentary compliance (hours) Border compliance (hours) Cost to import	48
DTF score for dealing with construction permits (0–100) Procedures (number) Time (days)	65.28 16 127	DTF score for protecting minority investors (0–100) Extent of disclosure index (0–10) Extent of director liability index (0–10) Ease of shareholder suits index (0–10) Extent of shareholder rights index (0–10)	43.33 3 4 7 6	Documentary compliance (hours) Border compliance (hours) Cost to import Documentary compliance (US\$)	48 75
DTF score for dealing with construction permits (0–100) Procedures (number) Time (days) Cost (% of warehouse value)	65.28 16 127 2.5	DTF score for protecting minority investors (0–100) Extent of disclosure index (0–10) Extent of director liability index (0–10) Ease of shareholder suits index (0–10)	43.33 3 4 7	Documentary compliance (hours) Border compliance (hours) Cost to import	48
DTF score for dealing with construction permits (0–100) Procedures (number) Time (days) Cost (% of warehouse value) Building quality control index (0–15) Getting electricity (rank) DTF score for getting electricity (0–100)	65.28 16 127 2.5 7.0	DTF score for protecting minority investors (0–100) Extent of disclosure index (0–10) Extent of director liability index (0–10) Ease of shareholder suits index (0–10) Extent of shareholder rights index (0–10) Extent of ownership and control index (0–10) Extent of corporate transparency index (0–10)	43.33 3 4 7 6 1 5	Documentary compliance (hours) Border compliance (hours) Cost to import Documentary compliance (US\$) Border compliance (US\$) Enforcing contracts (rank)	48 75
DTF score for dealing with construction permits (0–100) Procedures (number) Time (days) Cost (% of warehouse value) Building quality control index (0–15) Getting electricity (rank) DTF score for getting electricity (0–100) Procedures (number)	65.28 16 127 2.5 7.0 83 72.97 5	DTF score for protecting minority investors (0–100) Extent of disclosure index (0–10) Extent of director liability index (0–10) Ease of shareholder suits index (0–10) Extent of shareholder rights index (0–10) Extent of ownership and control index (0–10) Extent of corporate transparency index (0–10) Paying taxes (rank)	43.33 3 4 7 6 1 5	Documentary compliance (hours) Border compliance (hours) Cost to import Documentary compliance (US\$) Border compliance (US\$) Enforcing contracts (rank) DTF score for enforcing contracts (0–100)	48 75 688 132 50.11
DTF score for dealing with construction permits (0–100) Procedures (number) Time (days) Cost (% of warehouse value) Building quality control index (0–15) Getting electricity (rank) DTF score for getting electricity (0–100) Procedures (number) Time (days)	65.28 16 127 2.5 7.0 83 72.97 5 66	DTF score for protecting minority investors (0–100) Extent of disclosure index (0–10) Extent of director liability index (0–10) Ease of shareholder suits index (0–10) Extent of shareholder rights index (0–10) Extent of ownership and control index (0–10) Extent of corporate transparency index (0–10) Paying taxes (rank) DTF score for paying taxes (0–100)	43.33 3 4 7 6 1 5	Documentary compliance (hours) Border compliance (hours) Cost to import Documentary compliance (US\$) Border compliance (US\$) Enforcing contracts (rank) DTF score for enforcing contracts (0–100) Time (days)	48 75 688 132 50.11 892
DTF score for dealing with construction permits (0–100) Procedures (number) Time (days) Cost (% of warehouse value) Building quality control index (0–15) Getting electricity (rank) DTF score for getting electricity (0–100) Procedures (number) Time (days) Cost (% of income per capita)	65.28 16 127 2.5 7.0 83 72.97 5 66 317.7	DTF score for protecting minority investors (0–100) Extent of disclosure index (0–10) Extent of director liability index (0–10) Ease of shareholder suits index (0–10) Extent of shareholder rights index (0–10) Extent of ownership and control index (0–10) Extent of corporate transparency index (0–10) Paying taxes (rank) DTF score for paying taxes (0–100) Payments (number per year)	43.33 3 4 7 6 1 5 48 79.90 29	Documentary compliance (hours) Border compliance (hours) Cost to import Documentary compliance (US\$) Border compliance (US\$) Enforcing contracts (rank) DTF score for enforcing contracts (0–100) Time (days) Cost (% of claim)	48 75 688 132 50.11 892 27.5
DTF score for dealing with construction permits (0–100) Procedures (number) Time (days) Cost (% of warehouse value) Building quality control index (0–15) Getting electricity (rank) DTF score for getting electricity (0–100) Procedures (number) Time (days)	65.28 16 127 2.5 7.0 83 72.97 5 66	DTF score for protecting minority investors (0–100) Extent of disclosure index (0–10) Extent of director liability index (0–10) Ease of shareholder suits index (0–10) Extent of shareholder rights index (0–10) Extent of ownership and control index (0–10) Extent of corporate transparency index (0–10) Paying taxes (rank) DTF score for paying taxes (0–100) Payments (number per year) Time (hours per year)	43.33 3 4 7 6 1 5 48 79.90 29 147	Documentary compliance (hours) Border compliance (hours) Cost to import Documentary compliance (US\$) Border compliance (US\$) Enforcing contracts (rank) DTF score for enforcing contracts (0–100) Time (days)	48 75 688 132 50.11 892
DTF score for dealing with construction permits (0–100) Procedures (number) Time (days) Cost (% of warehouse value) Building quality control index (0–15) Getting electricity (rank) DTF score for getting electricity (0–100) Procedures (number) Time (days) Cost (% of income per capita)	65.28 16 127 2.5 7.0 83 72.97 5 66 317.7	DTF score for protecting minority investors (0–100) Extent of disclosure index (0–10) Extent of director liability index (0–10) Ease of shareholder suits index (0–10) Extent of shareholder rights index (0–10) Extent of ownership and control index (0–10) Extent of corporate transparency index (0–10) Paying taxes (rank) DTF score for paying taxes (0–100) Payments (number per year)	43.33 3 4 7 6 1 5 48 79.90 29	Documentary compliance (hours) Border compliance (hours) Cost to import Documentary compliance (US\$) Border compliance (US\$) Enforcing contracts (rank) DTF score for enforcing contracts (0–100) Time (days) Cost (% of claim)	48 75 688 132 50.11 892 27.5
DTF score for dealing with construction permits (0–100) Procedures (number) Time (days) Cost (% of warehouse value) Building quality control index (0–15) Getting electricity (rank) DTF score for getting electricity (0–100) Procedures (number) Time (days) Cost (% of income per capita) Reliability of supply and transparency of tariffs index (0–8) Registering property (rank) DTF score for registering property (0–100)	65.28 16 127 2.5 7.0 83 72.97 5 66 317.7 4	DTF score for protecting minority investors (0–100) Extent of disclosure index (0–10) Extent of director liability index (0–10) Ease of shareholder suits index (0–10) Extent of shareholder rights index (0–10) Extent of ownership and control index (0–10) Extent of corporate transparency index (0–10) Paying taxes (rank) DTF score for paying taxes (0–100) Payments (number per year) Time (hours per year) Total tax and contribution rate (% of profit)	43.33 3 4 7 6 1 5 48 79.90 29 147 31.1	Documentary compliance (hours) Border compliance (hours) Cost to import Documentary compliance (US\$) Border compliance (US\$) Border compliance (US\$) Enforcing contracts (rank) DTF score for enforcing contracts (0–100) Time (days) Cost (% of claim) Quality of judicial processes index (0–18) Resolving insolvency (rank) DTF score for resolving insolvency (0–100)	48 75 688 132 50.11 892 27.5 8.0
DTF score for dealing with construction permits (0–100) Procedures (number) Time (days) Cost (% of warehouse value) Building quality control index (0–15) Getting electricity (rank) DTF score for getting electricity (0–100) Procedures (number) Time (days) Cost (% of income per capita) Reliability of supply and transparency of tariffs index (0–8) Registering property (rank) DTF score for registering property (0–100) Procedures (number)	65.28 16 127 2.5 7.0 83 72.97 5 66 317.7 4 132 52.42 9	DTF score for protecting minority investors (0–100) Extent of disclosure index (0–10) Extent of director liability index (0–10) Ease of shareholder suits index (0–10) Extent of shareholder rights index (0–10) Extent of ownership and control index (0–10) Extent of corporate transparency index (0–10) Paying taxes (rank) DTF score for paying taxes (0–100) Payments (number per year) Time (hours per year) Total tax and contribution rate (% of profit)	43.33 3 4 7 6 1 5 48 79.90 29 147 31.1	Documentary compliance (hours) Border compliance (hours) Cost to import Documentary compliance (US\$) Border compliance (US\$) Border compliance (US\$) Enforcing contracts (rank) DTF score for enforcing contracts (0–100) Time (days) Cost (% of claim) Quality of judicial processes index (0–18) Resolving insolvency (rank) DTF score for resolving insolvency (0–100) Time (years)	48 75 688 132 50.11 892 27.5 8.0 83 45.74 2.0
DTF score for dealing with construction permits (0–100) Procedures (number) Time (days) Cost (% of warehouse value) Building quality control index (0–15) Getting electricity (rank) DTF score for getting electricity (0–100) Procedures (number) Time (days) Cost (% of income per capita) Reliability of supply and transparency of tariffs index (0–8) Registering property (rank) DTF score for registering property (0–100)	65.28 16 127 2.5 7.0 83 72.97 5 66 317.7 4	DTF score for protecting minority investors (0–100) Extent of disclosure index (0–10) Extent of director liability index (0–10) Ease of shareholder suits index (0–10) Extent of shareholder rights index (0–10) Extent of ownership and control index (0–10) Extent of corporate transparency index (0–10) Paying taxes (rank) DTF score for paying taxes (0–100) Payments (number per year) Time (hours per year) Total tax and contribution rate (% of profit)	43.33 3 4 7 6 1 5 48 79.90 29 147 31.1	Documentary compliance (hours) Border compliance (hours) Cost to import Documentary compliance (US\$) Border compliance (US\$) Border compliance (US\$) Enforcing contracts (rank) DTF score for enforcing contracts (0–100) Time (days) Cost (% of claim) Quality of judicial processes index (0–18) Resolving insolvency (rank) DTF score for resolving insolvency (0–100)	48 75 688 132 50.11 892 27.5 8.0

✗ Change making it more difficult to do business

BENIN Ease of doing business rank (1–190)	151	Sub-Saharan Africa Overall distance to frontier (DTF) score (0–100)	50.47	GNI per capita (US\$) Population	820 10,872,298
Starting a business (rank)	56	✓ Getting credit (rank)	142	Trading across borders (rank)	136
DTF score for starting a business (0–100)	90.58	DTF score for getting credit (0–100)	30.00	DTF score for trading across borders (0–100)	60.78
Procedures (number)	5.5 8.5	Strength of legal rights index (0–12)	6 0	Time to export Documentary compliance (hours)	48
Time (days) Cost (% of income per capita)	3.7	Depth of credit information index (0–8) Credit bureau coverage (% of adults)	0.0	Border compliance (hours)	78
Minimum capital (% of income per capita)	5.4	Credit registry coverage (% of adults)	0.7	Cost to export	, ,
				Documentary compliance (US\$)	80
Dealing with construction permits (rank)	46 73.85	Protecting minority investors (rank) DTF score for protecting minority investors (0–100)	146 40.00	Border compliance (US\$) Time to import	412
DTF score for dealing with construction permits (0–100) Procedures (number)	13	Extent of disclosure index (0–10)	40.00	Documentary compliance (hours)	59
Time (days)	88	Extent of director liability index (0–10)	1	Border compliance (hours)	82
Cost (% of warehouse value)	2.9	Ease of shareholder suits index (0-10)	5	Cost to import	
Building quality control index (0—15)	9.0	Extent of shareholder rights index (0–10)	4	Documentary compliance (US\$)	529
Getting electricity (rank)	174	Extent of ownership and control index (0–10) Extent of corporate transparency index (0–10)	3 4	Border compliance (US\$)	599
DTF score for getting electricity (0–100)	33.84	Extent of corporate transparency index (0-10)	4	Enforcing contracts (rank)	170
Procedures (number)	5	Paying taxes (rank)	174	DTF score for enforcing contracts (0–100)	36.34
Time (days)	90	DTF score for paying taxes (0–100)	44.73	Time (days)	750
	12,304.6	Payments (number per year)	57	Cost (% of claim)	64.7
Reliability of supply and transparency of tariffs index (0–8)	0	Time (hours per year) Total tax and contribution rate (% of profit)	270 57.4	Quality of judicial processes index (0–18)	6.0
Registering property (rank)	127	Postfiling index (0–100)	49.31	Resolving insolvency (rank)	105
DTF score for registering property (0–100)	54.14	3,		DTF score for resolving insolvency (0–100)	40.46
Procedures (number)	4			Time (years)	4.0
Time (days)	120			Cost (% of estate)	21.5
Cost (% of property value)	3.5			Recovery rate (cents on the dollar)	22.9
Quality of land administration index (0–30)	6.5			Strength of insolvency framework index (0–16)	9.0
BHUTAN		South Asia		GNI per capita (US\$)	2,510
Ease of doing business rank (1–190)	75	Overall distance to frontier (DTF) score (0-100)	66.27	Population	797,765
✓ Starting a business (rank)	88	✓ Getting credit (rank)	77	Trading across borders (rank)	26
DTF score for starting a business (0–100)	86.33	DTF score for getting credit (0–100)	55.00	DTF score for trading across borders (0–100)	94.25
Procedures (number)	8	Strength of legal rights index (0–12)	4	Time to export	_
Time (days)	12	Depth of credit information index (0–8)	7	Documentary compliance (hours)	9
Cost (% of income per capita) Minimum capital (% of income per capita)	3.9 0.0	Credit bureau coverage (% of adults) Credit registry coverage (% of adults)	25.9 0.0	Border compliance (hours) Cost to export	5
William capital (70 of meonic per capita)	0.0	create registry coverage (70 or addits)	0.0	Documentary compliance (US\$)	50
Dealing with construction permits (rank)	82		124	Border compliance (US\$)	59
DTF score for dealing with construction permits (0–100)	68.69	DTF score for protecting minority investors (0–100)	46.67	Time to import	
Procedures (number) Time (days)	21 150	Extent of disclosure index (0–10) Extent of director liability index (0–10)	4	Documentary compliance (hours) Border compliance (hours)	8 5
Cost (% of warehouse value)	1.1	Ease of shareholder suits index (0–10)	6	Cost to import	3
Building quality control index (0–15)	12.0	Extent of shareholder rights index (0–10)	4	Documentary compliance (US\$)	50
		Extent of ownership and control index (0-10)	5	Border compliance (US\$)	110
Getting electricity (rank)	56	Extent of corporate transparency index (0–10)	5		
DTF score for getting electricity (0–100) Procedures (number)	80.36 4	Paving taxes (rank)	17	✓ Enforcing contracts (rank) DTF score for enforcing contracts (0–100)	25 69.99
Time (days)	61	Paying taxes (rank) DTF score for paying taxes (0—100)	88.00	Time (days)	225
Cost (% of income per capita)	461.4	Payments (number per year)	18	Cost (% of claim)	23.1
Reliability of supply and transparency of tariffs index (0-8)	5	Time (hours per year)	85	Quality of judicial processes index (0-18)	8.0
		Total tax and contribution rate (% of profit)	35.3		
Registering property (rank)	56 72.41	Postfiling index (0–100)	95.50	Resolving insolvency (rank)	168 0.00
DTF score for registering property (0–100) Procedures (number)	73.41 3			DTF score for resolving insolvency (0–100) Time (years)	no practice
Time (days)	77			Cost (% of estate)	no practice
Cost (% of property value)	5.0			Recovery rate (cents on the dollar)	0.0
Quality of land administration index (0–30)	24.0			Strength of insolvency framework index (0–16)	0.0
BOLIVIA		Latin America & Caribbean		GNI per capita (US\$)	3,070
Ease of doing business rank (1–190)	152	Overall distance to frontier (DTF) score (0–100)	50.18	Population	10,887,882
Starting a business (rank)	179	Getting credit (rank)	133	✓ Trading across borders (rank)	89
DTF score for starting a business (0–100)	62.95	DTF score for getting credit (0–100)	35.00	DTF score for trading across borders (0–100)	71.59
Procedures (number)	14	Strength of legal rights index (0–12)	0	Time to export	
Time (days)	45	Depth of credit information index (0–8)	7	Documentary compliance (hours)	144
Cost (% of income per capita)	54.0	Credit bureau coverage (% of adults)	49.8	Border compliance (hours)	48
Minimum capital (% of income per capita)	0.0	Credit registry coverage (% of adults)	16.1	Cost to export	25
	158	Protecting minority investors (rank)	146	Documentary compliance (US\$) Border compliance (US\$)	25 65
Dealing with construction permits (rank)		DTF score for protecting minority investors (0–100)	40.00	Time to import	03
Dealing with construction permits (rank) DTF score for dealing with construction permits (0–100)					
Dealing with construction permits (rank) DTF score for dealing with construction permits (0–100) Procedures (number)	55.56 13	Extent of disclosure index (0–10)	1	Documentary compliance (hours)	72
DTF score for dealing with construction permits (0–100) Procedures (number) Time (days)	55.56 13 322	Extent of disclosure index (0–10) Extent of director liability index (0–10)	5	Border compliance (hours)	72 114
DTF score for dealing with construction permits (0–100) Procedures (number) Time (days) Cost (% of warehouse value)	55.56 13 322 1.4	Extent of disclosure index (0–10) Extent of director liability index (0–10) Ease of shareholder suits index (0–10)	5	Border compliance (hours) Cost to import	114
DTF score for dealing with construction permits (0–100) Procedures (number) Time (days)	55.56 13 322	Extent of disclosure index (0–10) Extent of director liability index (0–10) Ease of shareholder suits index (0–10) Extent of shareholder rights index (0–10)	5 6 6	Border compliance (hours) Cost to import Documentary compliance (US\$)	114 30
DTF score for dealing with construction permits (0–100) Procedures (number) Time (days) Cost (% of warehouse value)	55.56 13 322 1.4	Extent of disclosure index (0–10) Extent of director liability index (0–10) Ease of shareholder suits index (0–10)	5	Border compliance (hours) Cost to import	114
DTF score for dealing with construction permits (0–100) Procedures (number) Time (days) Cost (% of warehouse value) Building quality control index (0–15) Getting electricity (rank) DTF score for getting electricity (0–100)	55.56 13 322 1.4 7.0 101 68.18	Extent of disclosure index (0–10) Extent of director liability index (0–10) Ease of shareholder suits index (0–10) Extent of shareholder rights index (0–10) Extent of ownership and control index (0–10) Extent of corporate transparency index (0–10)	5 6 6 2 4	Border compliance (hours) Cost to import Documentary compliance (US\$) Border compliance (US\$) Enforcing contracts (rank)	114 30 315
DTF score for dealing with construction permits (0–100) Procedures (number) Time (days) Cost (% of warehouse value) Building quality control index (0–15) Getting electricity (rank) DTF score for getting electricity (0–100) Procedures (number)	55.56 13 322 1.4 7.0 101 68.18 8	Extent of disclosure index (0–10) Extent of director liability index (0–10) Ease of shareholder suits index (0–10) Extent of shareholder rights index (0–10) Extent of ownership and control index (0–10) Extent of corporate transparency index (0–10) Paying taxes (rank)	5 6 6 2 4	Border compliance (hours) Cost to import Documentary compliance (US\$) Border compliance (US\$) Enforcing contracts (rank) DTF score for enforcing contracts (0–100)	114 30 315 109 54.65
DTF score for dealing with construction permits (0–100) Procedures (number) Time (days) Cost (% of warehouse value) Building quality control index (0–15) Getting electricity (rank) DTF score for getting electricity (0–100) Procedures (number) Time (days)	55.56 13 322 1.4 7.0 101 68.18 8 42	Extent of disclosure index (0–10) Extent of director liability index (0–10) Ease of shareholder suits index (0–10) Extent of shareholder rights index (0–10) Extent of ownership and control index (0–10) Extent of corporate transparency index (0–10) Paying taxes (rank) DTF score for paying taxes (0–100)	5 6 6 2 4 186 21.62	Border compliance (hours) Cost to import Documentary compliance (US\$) Border compliance (US\$) Enforcing contracts (rank) DTF score for enforcing contracts (0–100) Time (days)	114 30 315 109 54.65 591
DTF score for dealing with construction permits (0–100) Procedures (number) Time (days) Cost (% of warehouse value) Building quality control index (0–15) Getting electricity (rank) DTF score for getting electricity (0–100) Procedures (number) Time (days) Cost (% of income per capita)	55.56 13 322 1.4 7.0 101 68.18 8 42 689.0	Extent of disclosure index (0–10) Extent of director liability index (0–10) Ease of shareholder suits index (0–10) Extent of shareholder rights index (0–10) Extent of ownership and control index (0–10) Extent of corporate transparency index (0–10) Paying taxes (rank) DTF score for paying taxes (0–100) Payments (number per year)	5 6 6 2 4 186 21.62 42	Border compliance (hours) Cost to import Documentary compliance (US\$) Border compliance (US\$) Enforcing contracts (rank) DTF score for enforcing contracts (0–100) Time (days) Cost (% of claim)	114 30 315 109 54.65 591 25.0
DTF score for dealing with construction permits (0–100) Procedures (number) Time (days) Cost (% of warehouse value) Building quality control index (0–15) Getting electricity (rank) DTF score for getting electricity (0–100) Procedures (number) Time (days)	55.56 13 322 1.4 7.0 101 68.18 8 42	Extent of disclosure index (0–10) Extent of director liability index (0–10) Ease of shareholder suits index (0–10) Extent of shareholder rights index (0–10) Extent of ownership and control index (0–10) Extent of corporate transparency index (0–10) Paying taxes (rank) DTF score for paying taxes (0–100)	5 6 6 2 4 186 21.62	Border compliance (hours) Cost to import Documentary compliance (US\$) Border compliance (US\$) Enforcing contracts (rank) DTF score for enforcing contracts (0–100) Time (days)	114 30 315 109 54.65 591
DTF score for dealing with construction permits (0–100) Procedures (number) Time (days) Cost (% of warehouse value) Building quality control index (0–15) Getting electricity (rank) DTF score for getting electricity (0–100) Procedures (number) Time (days) Cost (% of income per capita) Reliability of supply and transparency of tariffs index (0–8) Registering property (rank)	55.56 13 322 1.4 7.0 101 68.18 8 42 689.0 6	Extent of disclosure index (0–10) Extent of director liability index (0–10) Ease of shareholder suits index (0–10) Extent of shareholder rights index (0–10) Extent of ownership and control index (0–10) Extent of corporate transparency index (0–10) Paying taxes (rank) DTF score for paying taxes (0–100) Payments (number per year) Time (hours per year)	186 21.62 42 1,025	Border compliance (hours) Cost to import Documentary compliance (US\$) Border compliance (US\$) Enforcing contracts (rank) DTF score for enforcing contracts (0–100) Time (days) Cost (% of claim) Quality of judicial processes index (0–18) Resolving insolvency (rank)	114 30 315 109 54.65 591 25.0 5.5
DTF score for dealing with construction permits (0–100) Procedures (number) Time (days) Cost (% of warehouse value) Building quality control index (0–15) Getting electricity (rank) DTF score for getting electricity (0–100) Procedures (number) Time (days) Cost (% of income per capita) Reliability of supply and transparency of tariffs index (0–8) Registering property (rank) DTF score for registering property (0–100)	55.56 13 322 1.4 7.0 101 68.18 8 42 689.0 6	Extent of disclosure index (0–10) Extent of director liability index (0–10) Ease of shareholder suits index (0–10) Extent of shareholder rights index (0–10) Extent of ownership and control index (0–10) Extent of corporate transparency index (0–10) Paying taxes (rank) DTF score for paying taxes (0–100) Payments (number per year) Time (hours per year) Total tax and contribution rate (% of profit)	186 21.62 42 1,025 83.7	Border compliance (hours) Cost to import Documentary compliance (US\$) Border compliance (US\$) Enforcing contracts (rank) DTF score for enforcing contracts (0–100) Time (days) Cost (% of claim) Quality of judicial processes index (0–18) Resolving insolvency (rank) DTF score for resolving insolvency (0–100)	114 30 315 109 54.65 591 25.0 5.5
DTF score for dealing with construction permits (0–100) Procedures (number) Time (days) Cost (% of warehouse value) Building quality control index (0–15) Getting electricity (rank) DTF score for getting electricity (0–100) Procedures (number) Time (days) Cost (% of income per capita) Reliability of supply and transparency of tariffs index (0–8) Registering property (rank) DTF score for registering property (0–100) Procedures (number)	55.56 13 322 1.4 7.0 101 68.18 8 42 689.0 6	Extent of disclosure index (0–10) Extent of director liability index (0–10) Ease of shareholder suits index (0–10) Extent of shareholder rights index (0–10) Extent of ownership and control index (0–10) Extent of corporate transparency index (0–10) Paying taxes (rank) DTF score for paying taxes (0–100) Payments (number per year) Time (hours per year) Total tax and contribution rate (% of profit)	186 21.62 42 1,025 83.7	Border compliance (hours) Cost to import Documentary compliance (US\$) Border compliance (US\$) Enforcing contracts (rank) DTF score for enforcing contracts (0–100) Time (days) Cost (% of claim) Quality of judicial processes index (0–18) Resolving insolvency (rank) DTF score for resolving insolvency (0–100) Time (years)	114 30 315 109 54.65 591 25.0 5.5 99 42.32 1.8
DTF score for dealing with construction permits (0–100) Procedures (number) Time (days) Cost (% of warehouse value) Building quality control index (0–15) Getting electricity (rank) DTF score for getting electricity (0–100) Procedures (number) Time (days) Cost (% of income per capita) Reliability of supply and transparency of tariffs index (0–8) Registering property (rank) DTF score for registering property (0–100)	55.56 13 322 1.4 7.0 101 68.18 8 42 689.0 6	Extent of disclosure index (0–10) Extent of director liability index (0–10) Ease of shareholder suits index (0–10) Extent of shareholder rights index (0–10) Extent of ownership and control index (0–10) Extent of corporate transparency index (0–10) Paying taxes (rank) DTF score for paying taxes (0–100) Payments (number per year) Time (hours per year) Total tax and contribution rate (% of profit)	186 21.62 42 1,025 83.7	Border compliance (hours) Cost to import Documentary compliance (US\$) Border compliance (US\$) Enforcing contracts (rank) DTF score for enforcing contracts (0–100) Time (days) Cost (% of claim) Quality of judicial processes index (0–18) Resolving insolvency (rank) DTF score for resolving insolvency (0–100)	114 30 315 109 54.65 591 25.0 5.5

BOSNIA AND HERZEGOVINA Ease of doing business rank (1–190)	86	Europe & Central Asia Overall distance to frontier (DTF) score (0–100)	64.20	GNI per capita (US\$) Population	4,880 3,516,816
Starting a business (rank)	175	Getting credit (rank)	55	Trading across borders (rank)	37
DTF score for starting a business (0–100)	65.91	DTF score for getting credit (0–100)	65.00	DTF score for trading across borders (0–100)	91.87
Procedures (number)	12	Strength of legal rights index (0–12)	7	Time to export	
Time (days)	65	Depth of credit information index (0–8)	6	Documentary compliance (hours)	4
Cost (% of income per capita)	7.7	Credit bureau coverage (% of adults)	12.1	Border compliance (hours)	5
Minimum capital (% of income per capita)	12.0	Credit registry coverage (% of adults)	41.5	Cost to export	0.2
Dealing with construction normits (rank)	166	Drotocting minority investors (reals)	62	Documentary compliance (US\$) Border compliance (US\$)	92 106
Dealing with construction permits (rank) DTF score for dealing with construction permits (0–100)	51.77	Protecting minority investors (rank) DTF score for protecting minority investors (0–100)	58.33	Time to import	100
Procedures (number)	16	Extent of disclosure index (0–10)	3	Documentary compliance (hours)	8
Time (days)	193	Extent of director liability index (0–10)	6	Border compliance (hours)	6
Cost (% of warehouse value)	17.5	Ease of shareholder suits index (0–10)	5	Cost to import	
Building quality control index (0-15)	13.0	Extent of shareholder rights index (0-10)	8	Documentary compliance (US\$)	97
		Extent of ownership and control index (0-10)	6	Border compliance (US\$)	109
Getting electricity (rank)	122	Extent of corporate transparency index (0–10)	7		
DTF score for getting electricity (0–100)	60.18			Enforcing contracts (rank)	71
Procedures (number)	8	Paying taxes (rank)	137	DTF score for enforcing contracts (0–100)	59.67
Time (days) Cost (% of income per capita)	125 357.7	DTF score for paying taxes (0–100) Payments (number per year)	60.43	Time (days) Cost (% of claim)	595 36.0
Reliability of supply and transparency of tariffs index (0–8)	357.7	Time (hours per year)	33 411	Quality of judicial processes index (0–18)	10.5
iteliability of supply and transparency of tallits index (0-6)	U	Total tax and contribution rate (% of profit)	23.7	Quality of Judicial processes fildex (0-16)	10.5
Registering property (rank)	97	Postfiling index (0–100)	47.68	Resolving insolvency (rank)	40
DTF score for registering property (0–100)	61.56	resulting mack (o 100)	17.00	DTF score for resolving insolvency (0–100)	67.28
Procedures (number)	7			Time (years)	3.3
Time (days)	24			Cost (% of estate)	9.0
Cost (% of property value)	5.2			Recovery rate (cents on the dollar)	37.9
Quality of land administration index (0–30)	12.5			Strength of insolvency framework index (0–16)	15.0
BOTSWANA		Sub-Saharan Africa		GNI per capita (US\$)	6,610
Ease of doing business rank (1–190)	81	Overall distance to frontier (DTF) score (0–100)	64.94	Population	2.250.260
Lase of dolling business fallk (1-190)	01	Overall distance to Hontier (DTF) score (0=100)	04.54	ropulation	2,230,200
Starting a business (rank)	153	Getting credit (rank)	77	✓ Trading across borders (rank)	50
DTF score for starting a business (0–100)	76.22	DTF score for getting credit (0–100)	55.00	DTF score for trading across borders (0–100)	86.65
Procedures (number)	9	Strength of legal rights index (0–12)	5	Time to export	
Time (days)	48	Depth of credit information index (0–8)	6	Documentary compliance (hours)	18
Cost (% of income per capita)	0.7	Credit bureau coverage (% of adults)	54.0	Border compliance (hours)	5
Minimum capital (% of income per capita)	0.0	Credit registry coverage (% of adults)	0.0	Cost to export	170
Dealing with construction permits (rank)	59	Durata atiu u uniu a vitu iuu saata va (samla)	76	Documentary compliance (US\$) Border compliance (US\$)	179 317
DTF score for dealing with construction permits (0–100)	72.27	Protecting minority investors (rank) DTF score for protecting minority investors (0–100)	56.67	Time to import	317
Procedures (number)	19	Extent of disclosure index (0–10)	7	Documentary compliance (hours)	3
Time (days)	106	Extent of director liability index (0–10)	8	Border compliance (hours)	4
Cost (% of warehouse value)	0.4	Ease of shareholder suits index (0-10)	3	Cost to import	
Building quality control index (0-15)	10.5	Extent of shareholder rights index (0-10)	6	Documentary compliance (US\$)	67
		Extent of ownership and control index (0–10)	3	Border compliance (US\$)	98
Getting electricity (rank)	124	Extent of corporate transparency index (0–10)	7		
DTF score for getting electricity (0–100)	59.38			Enforcing contracts (rank)	133
Procedures (number)		Paying taxes (rank)	47	DTF score for enforcing contracts (0–100)	49.99
Time (days)	77 283.8	DTF score for paying taxes (0–100)	80.01 34	Time (days) Cost (% of claim)	660 39.8
Cost (% of income per capita) Reliability of supply and transparency of tariffs index (0–8)	283.8	Payments (number per year) Time (hours per year)	120	Quality of judicial processes index (0–18)	7.0
iteliability of supply and transparency of tallits index (0-6)	U	Total tax and contribution rate (% of profit)	25.1	Quality of Judicial processes fildex (0-16)	7.0
Registering property (rank)	81	Postfiling index (0–100)	82.70	Resolving insolvency (rank)	79
DTF score for registering property (0–100)	65.45	restring mack (or roo)	02.70	DTF score for resolving insolvency (0–100)	47.76
Procedures (number)	4			Time (years)	1.7
Time (days)	27			Cost (% of estate)	18.0
Cost (% of property value)	5.1			Recovery rate (cents on the dollar)	65.5
Quality of land administration index (0–30)	10.0			Strength of insolvency framework index (0–16)	4.0
BRAZIL		Latin America & Caribbean		GNI per capita (US\$)	8,840
Ease of doing business rank (1–190)	125	Overall distance to frontier (DTF) score (0–100)	56.45	Population	207.652.865
Starting a business (rank)	176	Getting credit (rank)		Trading across borders (rank)	139
DTF score for starting a business (0–100)	65.05	DTF score for getting credit (0–100)	45.00	DTF score for trading across borders (0–100)	59.78
Procedures (number)	11	Strength of legal rights index (0–12)	2	Time to export	42
Time (days)	79.5	Depth of credit information index (0–8)	7	Documentary compliance (hours)	12
Cost (% of income per capita) Minimum capital (% of income per capita)	5.0 0.0	Credit bureau coverage (% of adults) Credit registry coverage (% of adults)	79.3	Border compliance (hours) Cost to export	49
willillium capital (% of income per capita)	0.0	Credit registry coverage (% or addits)	75.6	Documentary compliance (US\$)	226.4
Dealing with construction permits (rank)	170	Protecting minority investors (rank)	43	Border compliance (US\$)	958.7
DTF score for dealing with construction permits (0–100)	49.83	DTF score for protecting minority investors (0–100)	63.33	Time to import	330.7
Procedures (number)	19.2	Extent of disclosure index (0–10)	5	Documentary compliance (hours)	48
Time (days)	434	Extent of director liability index (0–10)	8	Border compliance (hours)	63.1
Cost (% of warehouse value)	0.8	Ease of shareholder suits index (0-10)	4	Cost to import	
Building quality control index (0–15)	9.0	Extent of shareholder rights index (0-10)	7	Documentary compliance (US\$)	106.9
		Extent of ownership and control index (0–10)	6	Border compliance (US\$)	969.6
Getting electricity (rank)	45	Extent of corporate transparency index (0–10)	8		
DTF score for getting electricity (0–100)	82.46			Enforcing contracts (rank)	47
Procedures (number)	4	Paying taxes (rank)	184	DTF score for enforcing contracts (0–100)	66.00
Time (days)	64.4	DTF score for paying taxes (0–100)	32.97	Time (days)	731
Cost (% of income per capita)	54.5 5.4	Payments (number per year)	9.6	Cost (% of claim)	22.0
Reliability of supply and transparency of tariffs index (0–8)	5.4	Time (hours per year) Total tax and contribution rate (% of profit)	1,958 68.4	Quality of judicial processes index (0–18)	13.1
	131	Postfiling index (0–100)	58.4 7.80	Resolving insolvency (rank)	80
Registering property (rank)	101	1 03011111g 1110EX (0 = 100)	7.00		47.46
Registering property (rank) DTE score for registering property (0–100)	52.60			DIF Score for resolving insolvency (II— IIII)	
DTF score for registering property (0–100)	52.60 13.6			DTF score for resolving insolvency (0-100) Time (years)	
	52.60 13.6 31.4			Time (years) Cost (% of estate)	4.0 12.0
DTF score for registering property (0–100) Procedures (number)	13.6			Time (years)	4.0

					m making it ea	asier to do business X Change making it more diffic	
	RUSSALAM usiness rank (1–190)	56		East Asia & Pacific Overall distance to frontier (DTF) score (0–100)	70.60	GNI per capita (US\$) Population	32,840 423,196
Starting a busin DTF score for start	ess (rank) ing a business (0–100)	58 90.23	~	Getting credit (rank) DTF score for getting credit (0–100)	2 95.00	✓ Trading across borders (rank) DTF score for trading across borders (0–100)	144 58.70
Procedures (numb Time (days) Cost (% of income		5.5 12.5 1.1		Strength of legal rights index (0–12) Depth of credit information index (0–8) Credit bureau coverage (% of adults)	12 7 0.0	Time to export Documentary compliance (hours) Border compliance (hours)	155 117
	% of income per capita)	0.0		Credit registry coverage (% of adults)	71.9	Cost to export Documentary compliance (US\$)	90
DTF score for deali	nstruction permits (rank) ng with construction permits (0—100)	48 73.62	~	Protecting minority investors (rank) DTF score for protecting minority investors (0–100)	40 65.00	Border compliance (US\$) Time to import	340
Procedures (numb Time (days)		20 83		Extent of disclosure index (0–10) Extent of director liability index (0–10)	4 8	Documentary compliance (hours) Border compliance (hours)	132 48
	ntrol index (0–15)	1.8 12.0		Ease of shareholder suits index (0–10) Extent of shareholder rights index (0–10) Extent of ownership and control index (0–10)	8 7 4	Cost to import Documentary compliance (US\$) Border compliance (US\$)	50 395
DTF score for getti Procedures (numb	ng electricity (0–100)	86.46		Extent of corporate transparency index (0–10)	104	✓ Enforcing contracts (rank) DTF score for enforcing contracts (0–100)	61 60.95
Time (days)		5 36	~	Paying taxes (rank) DTF score for paying taxes (0–100)	69.41	Time (days)	540
Cost (% of income Reliability of supply	e per capita) and transparency of tariffs index (0–8)	41.5 7		Payments (number per year) Time (hours per year) Total tax and contribution rate (% of profit)	15 64.2 8.0	Cost (% of claim) Quality of judicial processes index (0–18)	36.6 10.5
Registering prop DTF score for regis	perty (rank) stering property (0–100)	136 51.48		Postfiling index (0–100)	0.00	Resolving insolvency (rank) DTF score for resolving insolvency (0–100)	55.11
Procedures (numb Time (days)	er)	7 298.5				Time (years) Cost (% of estate)	2.5 3.5
Cost (% of proper	ty value) ministration index (0–30)	0.6 18.0				Recovery rate (cents on the dollar) Strength of insolvency framework index (0–16)	47.2 9.5
BULGARIA Ease of doing bu	ısiness rank (1–190)	50		Europe & Central Asia Overall distance to frontier (DTF) score (0–100)	71.91	GNI per capita (US\$) Population	7,470 7,127,822
Starting a busin		95		Getting credit (rank)	42 70.00	Trading across borders (rank)	21 97.41
Procedures (numb Time (days)	ing a business (0–100) er)	85.37 7 23		DTF score for getting credit (0–100) Strength of legal rights index (0–12) Depth of credit information index (0–8)	70.00 9 5	DTF score for trading across borders (0–100) Time to export Documentary compliance (hours)	97.41
Cost (% of income	e per capita) % of income per capita)	1.2 0.0		Credit bureau coverage (% of adults) Credit registry coverage (% of adults)	0.0 74.3	Border compliance (hours) Cost to export	4
	nstruction permits (rank)	51		Protecting minority investors (rank)	24	Documentary compliance (US\$) Border compliance (US\$)	52 55
	ng with construction permits (0–100)	73.35 18		DTF score for protecting minority investors (0–100) Extent of disclosure index (0–10)	70.00 10	Time to import Documentary compliance (hours)	1
Time (days) Cost (% of wareho		97 4.2		Extent of director liability index (0–10) Ease of shareholder suits index (0–10)	2	Border compliance (hours) Cost to import	1
	ntrol index (0–15)	13.0		Extent of shareholder rights index (0–10) Extent of ownership and control index (0–10)	8 5	Documentary compliance (US\$) Border compliance (US\$)	0
	ng electricity (0–100)	141 54.80		Extent of corporate transparency index (0–10)	9	Enforcing contracts (rank)	40
Procedures (numb Time (days)		6 262		Paying taxes (rank) DTF score for paying taxes (0–100)	90 71.78	DTF score for enforcing contracts (0–100) Time (days)	67.04 564
Cost (% of income Reliability of supply	e per capita) and transparency of tariffs index (0–8)	468.4 6		Payments (number per year) Time (hours per year) Total tax and contribution rate (% of profit)	14 453 27.1	Cost (% of claim) Quality of judicial processes index (0–18)	18.6 10.5
Registering prop	perty (rank) stering property (0–100)	67 69.30		Postfiling index (0–100)	69.30	Resolving insolvency (rank) DTF score for resolving insolvency (0–100)	50 60.02
Procedures (numb Time (days)		8 19				Time (years) Cost (% of estate)	3.3 9.0
Cost (% of proper	ty value) ministration index (0–30)	2.9 19.0				Recovery rate (cents on the dollar) Strength of insolvency framework index (0–16)	36.0 13.0
BURKINA F	ASO			Sub-Saharan Africa		GNI per capita (US\$)	640
	usiness rank (1–190)	148		Overall distance to frontier (DTF) score (0–100)	51.54	Population To discuss to add and (cont.)	18,646,433
Starting a busin DTF score for start Procedures (numb	ing a business (0–100)	74 88.17 3	•	Getting credit (rank) DTF score for getting credit (0–100) Strength of legal rights index (0–12)	142 30.00 6	Trading across borders (rank) DTF score for trading across borders (0–100) Time to expect	113 66.58
Time (days) Cost (% of income		13 42.6		Depth of credit information index (0–8) Credit bureau coverage (% of adults)	0 0.3	Time to export Documentary compliance (hours) Border compliance (hours)	84 75
Minimum capital (% of income per capita)	6.7		Credit registry coverage (% of adults)	0.4	Cost to export Documentary compliance (US\$)	86
DTF score for deali	nstruction permits (rank) ng with construction permits (0–100)	73.20		Protecting minority investors (rank) DTF score for protecting minority investors (0–100)	146 40.00	Border compliance (US\$) Time to import	261
Procedures (numb Time (days)		14 121		Extent of disclosure index (0–10) Extent of director liability index (0–10) Ease of shareholder suits index (0–10)	7 1	Documentary compliance (hours) Border compliance (hours)	96 102
Cost (% of wareho Building quality co	ntrol index (0–15)	4.8 12.0		Extent of shareholder rights index (0–10) Extent of ownership and control index (0–10)	5 4 3	Cost to import Documentary compliance (US\$) Border compliance (US\$)	197 265
	ng electricity (0–100)	179 29.42		Extent of corporate transparency index (0–10)	4	Enforcing contracts (rank)	163
Procedures (numb Time (days)		4 169		Paying taxes (rank) DTF score for paying taxes (0–100)	153 55.89	DTF score for enforcing contracts (0–100) Time (days)	41.05 446
Cost (% of income Reliability of supply	e per capita) and transparency of tariffs index (0–8)	9,438.4 0		Payments (number per year) Time (hours per year) Total tax and contribution rate (% of profit)	45 270 41.3	Cost (% of claim) Quality of judicial processes index (0–18)	81.7 7.5
	tering property (0–100)	140 50.44		Postfiling index (0–100)	49.31	Resolving insolvency (rank) DTF score for resolving insolvency (0–100)	104 40.68
Procedures (numb Time (days)		4 67				Time (years) Cost (% of estate)	4.0 21.0
Cost (% of proper Quality of land ad	ty value) ministration index (0–30)	12.0 11.5				Recovery rate (cents on the dollar) Strength of insolvency framework index (0–16)	23.3 9.0

	BURUNDI		Sub-Saharan Africa		GNI per capita (US\$)	280
	Ease of doing business rank (1–190)	164	Overall distance to frontier (DTF) score (0–100)	46.92	Population	10,524,117
×	Starting a business (rank)	42	Getting credit (rank)	177	Trading across borders (rank)	164
	DTF score for starting a business (0–100)	91.94 3	DTF score for getting credit (0–100) Strength of legal rights index (0–12)	10.00	DTF score for trading across borders (0–100)	47.02
	Procedures (number) Time (days)	4	Depth of credit information index (0–8)	0	Time to export Documentary compliance (hours)	120
	Cost (% of income per capita)	33.9	Credit bureau coverage (% of adults)	0.0	Border compliance (hours)	59
	Minimum capital (% of income per capita)	0.0	Credit registry coverage (% of adults)	4.6	Cost to export	150
	Dealing with construction permits (rank)	168	Protecting minority investors (rank)	132	Documentary compliance (US\$) Border compliance (US\$)	150 136
	DTF score for dealing with construction permits (0–100)	51.16	DTF score for protecting minority investors (0–100)	43.33	Time to import	150
	Procedures (number)	15	Extent of disclosure index (0–10)	8	Documentary compliance (hours)	180
	Time (days) Cost (% of warehouse value)	70 12.5	Extent of director liability index (0–10) Ease of shareholder suits index (0–10)	7 2	Border compliance (hours) Cost to import	154
	Building quality control index (0–15)	3.0	Extent of shareholder rights index (0–10)	6	Documentary compliance (US\$)	1,025
			Extent of ownership and control index (0-10)	1	Border compliance (US\$)	444
	Getting electricity (rank)	182	Extent of corporate transparency index (0–10)	2	Forface and a second second	150
	DTF score for getting electricity (0–100) Procedures (number)	26.45 5	Paying taxes (rank)	138	Enforcing contracts (rank) DTF score for enforcing contracts (0–100)	150 45.74
	Time (days)	158	DTF score for paying taxes (0–100)	60.34	Time (days)	832
	Cost (% of income per capita)	15,517.3	Payments (number per year)	25	Cost (% of claim)	38.6
	Reliability of supply and transparency of tariffs index (0–8)	0	Time (hours per year) Total tax and contribution rate (% of profit)	232 41.5	Quality of judicial processes index (0–18)	7.0
	Registering property (rank)	95	Postfiling index (0–100)	28.21	Resolving insolvency (rank)	144
	DTF score for registering property (0–100)	62.54	3		DTF score for resolving insolvency (0–100)	30.71
	Procedures (number)	5			Time (years)	5.0
	Time (days)	23			Cost (% of estate)	30.0
	Cost (% of property value) Quality of land administration index (0–30)	3.1 4.5			Recovery rate (cents on the dollar) Strength of insolvency framework index (0—16)	7.7 8.5
	CABO VERDE		Sub-Saharan Africa		GNI per capita (US\$)	2,970
	Ease of doing business rank (1–190)	127	Overall distance to frontier (DTF) score (0–100)	56.24	Population	539,560
	Starting a business (rank) DTF score for starting a business (0–100)	98 85.14	Getting credit (rank) DTF score for getting credit (0–100)	40.00	Trading across borders (rank) DTF score for trading across borders (0–100)	107 67.41
	Procedures (number)	8	Strength of legal rights index (0–12)	2	Time to export	07.11
	Time (days)	11	Depth of credit information index (0–8)	6	Documentary compliance (hours)	24
	Cost (% of income per capita) Minimum capital (% of income per capita)	15.4 0.0	Credit bureau coverage (% of adults)	0.0 19.6	Border compliance (hours)	72
	Millimum capital (% of income per capita)	0.0	Credit registry coverage (% of adults)	19.0	Cost to export Documentary compliance (US\$)	125
V	Dealing with construction permits (rank)	67	Protecting minority investors (rank)	164	Border compliance (US\$)	780
	DTF score for dealing with construction permits (0–100)	71.25	DTF score for protecting minority investors (0–100)	36.67	Time to import	
	Procedures (number) Time (days)	16 107	Extent of disclosure index (0–10) Extent of director liability index (0–10)	1 5	Documentary compliance (hours) Border compliance (hours)	24 60
	Cost (% of warehouse value)	4.2	Ease of shareholder suits index (0–10)	6	Cost to import	00
	Building quality control index (0-15)	11.0	Extent of shareholder rights index (0-10)	3	Documentary compliance (US\$)	125
	6 1 (1)	4.45	Extent of ownership and control index (0–10)	5	Border compliance (US\$)	588
	Getting electricity (rank) DTF score for getting electricity (0–100)	145 53.47	Extent of corporate transparency index (0–10)	2	Enforcing contracts (rank)	43
	Procedures (number)	7	Paying taxes (rank)	75	DTF score for enforcing contracts (0–100)	66.69
	Time (days)	88	DTF score for paying taxes (0–100)	75.15	Time (days)	425
	Cost (% of income per capita)	1,136.3	Payments (number per year)	30	Cost (% of claim)	19.8
	Reliability of supply and transparency of tariffs index (0–8)	2	Time (hours per year) Total tax and contribution rate (% of profit)	180 36.6	Quality of judicial processes index (0–18)	8.5
	Registering property (rank)	71	Postfiling index (0–100)	80.65	Resolving insolvency (rank)	168
	DTF score for registering property (0–100)	66.57			DTF score for resolving insolvency (0–100)	0.00
	Procedures (number) Time (days)	6 22			Time (years) Cost (% of estate)	no practice no practice
	Cost (% of property value)	2.3			Recovery rate (cents on the dollar)	0.0
	Quality of land administration index (0–30)	10.0			Strength of insolvency framework index (0–16)	0.0
	CAMBODIA		East Asia & Pacific		GNI per capita (US\$)	1,140
	Ease of doing business rank (1–190)	135	Overall distance to frontier (DTF) score (0–100)	54.47	Population	15,762,370
	Starting a business (rank)	183	Getting credit (rank)	20	Trading across borders (rank)	108
	DTF score for starting a business (0–100)	51.91	DTF score for getting credit (0–100)	80.00	DTF score for trading across borders (0–100)	67.28
	Procedures (number) Time (days)	9 99	Strength of legal rights index (0–12) Depth of credit information index (0–8)	10 6	Time to export Documentary compliance (hours)	132
	Cost (% of income per capita)	51.3	Credit bureau coverage (% of adults)	49.9	Border compliance (hours)	48
	Minimum capital (% of income per capita)	82.5	Credit registry coverage (% of adults)	0.0	Cost to export	
	5 P. M. C. M. M. C. M.	470		400	Documentary compliance (US\$)	100
	Dealing with construction permits (rank) DTF score for dealing with construction permits (0–100)	179 41.73	Protecting minority investors (rank) DTF score for protecting minority investors (0–100)	108 50.00	Border compliance (US\$) Time to import	375
	Procedures (number)	20	Extent of disclosure index (0–10)	6	Documentary compliance (hours)	132
	Time (days)	652	Extent of director liability index (0-10)	10	Border compliance (hours)	8
	Cost (% of warehouse value)	5.3	Ease of shareholder suits index (0–10)	4	Cost to import	120
	Building quality control index (0–15)	8.0	Extent of shareholder rights index (0–10) Extent of ownership and control index (0–10)	1 3	Documentary compliance (US\$) Border compliance (US\$)	120 240
	Getting electricity (rank)	137	Extent of corporate transparency index (0–10)	6		
	DTF score for getting electricity (0–100)	56.56	Produce Assess (cont.)	400	Enforcing contracts (rank)	179
	Procedures (number) Time (days)	4 179	Paying taxes (rank) DTF score for paying taxes (0–100)	136 61.28	DTF score for enforcing contracts (0–100) Time (days)	32.67 483
	Cost (% of income per capita)	1,993.2	Payments (number per year)	40	Cost (% of claim)	103.4
	Reliability of supply and transparency of tariffs index (0–8)	3	Time (hours per year)	173	Quality of judicial processes index (0–18)	5.0
	Posistaving property (carl-)	122	Total tax and contribution rate (% of profit)	21.7	Possiving insolvency (7.4
	Registering property (rank) DTF score for registering property (0–100)	123 55.00	Postfiling index (0–100)	25.97	Resolving insolvency (rank) DTF score for resolving insolvency (0–100)	74 48.25
	Procedures (number)	7			Time (years)	6.0
	Time (days)	56			Cost (% of estate)	18.0
	Cost (% of property value) Quality of land administration index (0–30)	4.3 7.5			Recovery rate (cents on the dollar) Strength of insolvency framework index (0–16)	14.2 13.0
	gaant, or idite editionational HideA (U. DU)	1.3			sa engar or insorvency numerous index (0-10)	13.0

✗ Change making it more difficult to do business

	CAMEROON Ease of doing business rank (1–190)	163	Sub-Saharan Africa Overall distance to frontier (DTF) score (0–100)	47.23	GNI per capita (US\$) Population	1,200 23,439,189
V	Starting a business (rank)	122	✓ Getting credit (rank)	68	Trading across borders (rank)	186
	DTF score for starting a business (0–100)	82.39	DTF score for getting credit (0–100)	60.00	DTF score for trading across borders (0–100)	15.99
	Procedures (number)	6.5	Strength of legal rights index (0–12)	6	Time to export	.5.55
	Time (days)	16.5	Depth of credit information index (0–8)	6	Documentary compliance (hours)	66
	Cost (% of income per capita)	35.7	Credit bureau coverage (% of adults)	0.0	Border compliance (hours)	202
	Minimum capital (% of income per capita)	16.6	Credit registry coverage (% of adults)	8.0	Cost to export	205
	Design with a section of the feet of	1.40	Durch office with a site in contains (see 1)	120	Documentary compliance (US\$)	306
	Dealing with construction permits (rank) DTF score for dealing with construction permits (0–100)	140 59.74	Protecting minority investors (rank) DTF score for protecting minority investors (0–100)	138 41.67	Border compliance (US\$) Time to import	983
	Procedures (number)	15	Extent of disclosure index (0–10)	7	Documentary compliance (hours)	163
	Time (days)	135	Extent of director liability index (0–10)	1	Border compliance (hours)	271
	Cost (% of warehouse value)	15.3	Ease of shareholder suits index (0-10)	6	Cost to import	
	Building quality control index (0-15)	13.0	Extent of shareholder rights index (0-10)	4	Documentary compliance (US\$)	849
			Extent of ownership and control index (0–10)	3	Border compliance (US\$)	1,407
	Getting electricity (rank)	121	Extent of corporate transparency index (0–10)	4		
	DTF score for getting electricity (0–100)	60.35	Davidson Association (1)	100	Enforcing contracts (rank)	162
	Procedures (number) Time (days)	4 64	Paying taxes (rank) DTF score for paying taxes (0–100)	183 36.34	DTF score for enforcing contracts (0–100) Time (days)	41.76 800
	Cost (% of income per capita)	1,776.9	Payments (number per year)	44	Cost (% of claim)	46.6
	Reliability of supply and transparency of tariffs index (0–8)	0	Time (hours per year)	624	Quality of judicial processes index (0–18)	6.0
	Transmity of supply and dansparency of tarms mack (or o)	•	Total tax and contribution rate (% of profit)	57.7	quanty or judicial processes mack to 10,	0.0
	Registering property (rank)	176	Postfiling index (0–100)	49.31	Resolving insolvency (rank)	125
	DTF score for registering property (0–100)	37.33			DTF score for resolving insolvency (0-100)	36.73
	Procedures (number)	5			Time (years)	2.8
	Time (days)	86			Cost (% of estate)	33.5
	Cost (% of property value)	19.0			Recovery rate (cents on the dollar)	16.0
	Quality of land administration index (0–30)	7.0			Strength of insolvency framework index (0–16)	9.0
	CANADA		OECD high income		GNI per capita (US\$)	43,660
	Ease of doing business rank (1–190)	18	Overall distance to frontier (DTF) score (0-100)	79.29	Population	36,286,425
					•	
	Starting a business (rank)	200.22	Getting credit (rank)	12	Trading across borders (rank)	46
	DTF score for starting a business (0–100)	98.23	DTF score for getting credit (0–100)	85.00	DTF score for trading across borders (0–100)	88.36
	Procedures (number)	2	Strength of legal rights index (0–12)	9 8	Time to export	1
	Time (days) Cost (% of income per capita)	1.5 0.4	Depth of credit information index (0–8) Credit bureau coverage (% of adults)	100.0	Documentary compliance (hours) Border compliance (hours)	2
	Minimum capital (% of income per capita)	0.0	Credit buleau coverage (% of adults) Credit registry coverage (% of adults)	0.0	Cost to export	2
	minimum capital (70 of meonie per capita)	0.0	ereactegistry coverage (70 or addits)	0.0	Documentary compliance (US\$)	156
×	Dealing with construction permits (rank)	54	Protecting minority investors (rank)	8	Border compliance (US\$)	167
•	DTF score for dealing with construction permits (0–100)	72.87	DTF score for protecting minority investors (0–100)	78.33	Time to import	
	Procedures (number)	12	Extent of disclosure index (0-10)	8	Documentary compliance (hours)	1
	Time (days)	249	Extent of director liability index (0–10)	9	Border compliance (hours)	2
	Cost (% of warehouse value)	1.9	Ease of shareholder suits index (0–10)	9	Cost to import	463
	Building quality control index (0–15)	14.0	Extent of shareholder rights index (0–10)	6	Documentary compliance (US\$)	163
	Getting electricity (rank)	105	Extent of ownership and control index (0–10) Extent of corporate transparency index (0–10)	7 8	Border compliance (US\$)	172
	DTF score for getting electricity (0–100)	66.89	Extent of corporate transparency index (0–10)	0	Enforcing contracts (rank)	114
	Procedures (number)	7	Paying taxes (rank)	16	DTF score for enforcing contracts (0–100)	54.35
	Time (days)	137	DTF score for paying taxes (0–100)	88.05	Time (days)	910
	Cost (% of income per capita)	125.3	Payments (number per year)	8	Cost (% of claim)	22.3
	Reliability of supply and transparency of tariffs index (0-8)	7	Time (hours per year)	131	Quality of judicial processes index (0-18)	9.5
			Total tax and contribution rate (% of profit)	20.9		
	Registering property (rank)	33	Postfiling index (0–100)	73.23	Resolving insolvency (rank)	11
	DTF score for registering property (0–100)	79.31			DTF score for resolving insolvency (0–100)	81.46
	Procedures (number)	5			Time (years)	0.8
	Time (days)	4 2.9			Cost (% of estate) Recovery rate (cents on the dollar)	7.0 87.5
	Cost (% of property value) Quality of land administration index (0–30)	2.9			Strength of insolvency framework index (0—16)	11.0
		21.3			, , ,	
	CENTRAL AFRICAN REPUBLIC		Sub-Saharan Africa		GNI per capita (US\$)	370
	Ease of doing business rank (1–190)	184	Overall distance to frontier (DTF) score (0–100)	34.86	Population	4,594,621
	Starting a business (rank)	188	Getting credit (rank)	142	Trading across borders (rank)	145
	DTF score for starting a business (0–100)	37.02	DTF score for getting credit (0–100)	30.00	DTF score for trading across borders (0–100)	58.64
	Procedures (number)	10	Strength of legal rights index (0–12)	6	Time to export	
	Time (days)	22	Depth of credit information index (0-8)	0	Documentary compliance (hours)	48
	Cost (% of income per capita)	154.7	Credit bureau coverage (% of adults)	0.0	Border compliance (hours)	141
	Minimum capital (% of income per capita)	446.7	Credit registry coverage (% of adults)	3.3	Cost to export	
					Documentary compliance (US\$)	60
	Dealing with construction permits (rank)	180	Protecting minority investors (rank)	146	Border compliance (US\$)	280
		38.86 16	DTF score for protecting minority investors (0–100) Extent of disclosure index (0–10)	40.00 7	Time to import Documentary compliance (hours)	120
	DTF score for dealing with construction permits (0–100) Procedures (number)				Border compliance (hours)	98
	Procedures (number)		Extent of director liability index (0=10)			20
	Procedures (number) Time (days)	219	Extent of director liability index (0–10) Ease of shareholder suits index (0–10)	1 5		
	Procedures (number)		Extent of director liability index (0—10) Ease of shareholder suits index (0—10) Extent of shareholder rights index (0—10)	5 4	Cost to import Documentary compliance (US\$)	500
	Procedures (number) Time (days) Cost (% of warehouse value)	219 17.0	Ease of shareholder suits index (0-10)	5	Cost to import	500 209
	Procedures (number) Time (days) Cost (% of warehouse value) Building quality control index (0–15) Getting electricity (rank)	219 17.0 6.0	Ease of shareholder suits index (0–10) Extent of shareholder rights index (0–10)	5 4	Cost to import Documentary compliance (US\$) Border compliance (US\$)	209
	Procedures (number) Time (days) Cost (% of warehouse value) Building quality control index (0–15) Getting electricity (rank) DTF score for getting electricity (0–100)	219 17.0 6.0 183 24.64	Ease of shareholder suits index (0–10) Extent of shareholder rights index (0–10) Extent of ownership and control index (0–10) Extent of corporate transparency index (0–10)	5 4 3 4	Cost to import Documentary compliance (US\$) Border compliance (US\$) Enforcing contracts (rank)	209 182
	Procedures (number) Time (days) Cost (% of warehouse value) Building quality control index (0–15) Getting electricity (rank) DTF score for getting electricity (0–100) Procedures (number)	219 17.0 6.0 183 24.64 7	Ease of shareholder suits index (0–10) Extent of shareholder rights index (0–10) Extent of ownership and control index (0–10) Extent of corporate transparency index (0–10) Paying taxes (rank)	5 4 3 4	Cost to import Documentary compliance (US\$) Border compliance (US\$) Enforcing contracts (rank) DTF score for enforcing contracts (0–100)	209 182 30.46
	Procedures (number) Time (days) Cost (% of warehouse value) Building quality control index (0–15) Getting electricity (rank) DTF score for getting electricity (0–100) Procedures (number) Time (days)	219 17.0 6.0 183 24.64 7 98	Ease of shareholder suits index (0–10) Extent of shareholder rights index (0–10) Extent of ownership and control index (0–10) Extent of corporate transparency index (0–10) Paying taxes (rank) DTF score for paying taxes (0–100)	5 4 3 4 187 18.89	Cost to import Documentary compliance (US\$) Border compliance (US\$) Enforcing contracts (rank) DTF score for enforcing contracts (0–100) Time (days)	209 182 30.46 660
	Procedures (number) Time (days) Cost (% of warehouse value) Building quality control index (0–15) Getting electricity (rank) DTF score for getting electricity (0–100) Procedures (number) Time (days) Cost (% of income per capita)	219 17.0 6.0 183 24.64 7 98 12,688.1	Ease of shareholder suits index (0–10) Extent of shareholder rights index (0–10) Extent of ownership and control index (0–10) Extent of corporate transparency index (0–10) Paying taxes (rank) DTF score for paying taxes (0–100) Payments (number per year)	5 4 3 4 187 18.89 56	Cost to import Documentary compliance (US\$) Border compliance (US\$) Enforcing contracts (rank) DTF score for enforcing contracts (0–100) Time (days) Cost (% of claim)	182 30.46 660 82.0
	Procedures (number) Time (days) Cost (% of warehouse value) Building quality control index (0–15) Getting electricity (rank) DTF score for getting electricity (0–100) Procedures (number) Time (days)	219 17.0 6.0 183 24.64 7 98	Ease of shareholder suits index (0–10) Extent of shareholder rights index (0–10) Extent of ownership and control index (0–10) Extent of corporate transparency index (0–10) Paying taxes (rank) DTF score for paying taxes (0–100) Payments (number per year) Time (hours per year)	5 4 3 4 187 18.89 56 483	Cost to import Documentary compliance (US\$) Border compliance (US\$) Enforcing contracts (rank) DTF score for enforcing contracts (0–100) Time (days)	209 182 30.46 660
	Procedures (number) Time (days) Cost (% of warehouse value) Building quality control index (0–15) Getting electricity (rank) DTF score for getting electricity (0–100) Procedures (number) Time (days) Cost (% of income per capita) Reliability of supply and transparency of tariffs index (0–8)	219 17.0 6.0 183 24.64 7 98 12,688.1	Ease of shareholder suits index (0–10) Extent of shareholder rights index (0–10) Extent of ownership and control index (0–10) Extent of comership and control index (0–10) Extent of corporate transparency index (0–10) Paying taxes (rank) DTF score for paying taxes (0–100) Payments (number per year) Time (hours per year) Total tax and contribution rate (% of profit)	5 4 3 4 187 18.89 56 483 73.3	Cost to import Documentary compliance (US\$) Border compliance (US\$) Enforcing contracts (rank) DTF score for enforcing contracts (0–100) Time (days) Cost (% of claim) Quality of judicial processes index (0–18)	209 182 30.46 660 82.0 5.0
	Procedures (number) Time (days) Cost (% of warehouse value) Building quality control index (0–15) Getting electricity (rank) DTF score for getting electricity (0–100) Procedures (number) Time (days) Cost (% of income per capita) Reliability of supply and transparency of tariffs index (0–8) Registering property (rank)	219 17.0 6.0 183 24.64 7 98 12,688.1 0	Ease of shareholder suits index (0–10) Extent of shareholder rights index (0–10) Extent of ownership and control index (0–10) Extent of corporate transparency index (0–10) Paying taxes (rank) DTF score for paying taxes (0–100) Payments (number per year) Time (hours per year)	5 4 3 4 187 18.89 56 483	Cost to import Documentary compliance (US\$) Border compliance (US\$) Enforcing contracts (rank) DTF score for enforcing contracts (0–100) Time (days) Cost (% of claim) Quality of judicial processes index (0–18) Resolving insolvency (rank)	209 182 30.46 660 82.0 5.0
	Procedures (number) Time (days) Cost (% of warehouse value) Building quality control index (0–15) Getting electricity (rank) DTF score for getting electricity (0–100) Procedures (number) Time (days) Cost (% of income per capita) Reliability of supply and transparency of tariffs index (0–8)	219 17.0 6.0 183 24.64 7 98 12,688.1	Ease of shareholder suits index (0–10) Extent of shareholder rights index (0–10) Extent of ownership and control index (0–10) Extent of comership and control index (0–10) Extent of corporate transparency index (0–10) Paying taxes (rank) DTF score for paying taxes (0–100) Payments (number per year) Time (hours per year) Total tax and contribution rate (% of profit)	5 4 3 4 187 18.89 56 483 73.3	Cost to import Documentary compliance (US\$) Border compliance (US\$) Enforcing contracts (rank) DTF score for enforcing contracts (0–100) Time (days) Cost (% of claim) Quality of judicial processes index (0–18)	209 182 30.46 660 82.0 5.0
	Procedures (number) Time (days) Cost (% of warehouse value) Building quality control index (0–15) Getting electricity (rank) DTF score for getting electricity (0–100) Procedures (number) Time (days) Cost (% of income per capita) Reliability of supply and transparency of tariffs index (0–8) Registering property (rank) DTF score for registering property (0–100)	219 17.0 6.0 183 24.64 7 98 12,688.1 0	Ease of shareholder suits index (0–10) Extent of shareholder rights index (0–10) Extent of ownership and control index (0–10) Extent of comership and control index (0–10) Extent of corporate transparency index (0–10) Paying taxes (rank) DTF score for paying taxes (0–100) Payments (number per year) Time (hours per year) Total tax and contribution rate (% of profit)	5 4 3 4 187 18.89 56 483 73.3	Cost to import Documentary compliance (US\$) Border compliance (US\$) Enforcing contracts (rank) DTF score for enforcing contracts (0–100) Time (days) Cost (% of claim) Quality of judicial processes index (0–18) Resolving insolvency (rank) DTF score for resolving insolvency (0–100)	209 182 30.46 660 82.0 5.0
	Procedures (number) Time (days) Cost (% of warehouse value) Building quality control index (0–15) Getting electricity (rank) DTF score for getting electricity (0–100) Procedures (number) Time (days) Cost (% of income per capita) Reliability of supply and transparency of tariffs index (0–8) Registering property (rank) DTF score for registering property (0–100) Procedures (number)	219 17.0 6.0 183 24.64 7 98 12,688.1 0	Ease of shareholder suits index (0–10) Extent of shareholder rights index (0–10) Extent of ownership and control index (0–10) Extent of comership and control index (0–10) Extent of corporate transparency index (0–10) Paying taxes (rank) DTF score for paying taxes (0–100) Payments (number per year) Time (hours per year) Total tax and contribution rate (% of profit)	5 4 3 4 187 18.89 56 483 73.3	Cost to import Documentary compliance (US\$) Border compliance (US\$) Enforcing contracts (rank) DTF score for enforcing contracts (0–100) Time (days) Cost (% of claim) Quality of judicial processes index (0–18) Resolving insolvency (rank) DTF score for resolving insolvency (0–100) Time (years)	209 182 30.46 660 82.0 5.0 150 28.13 4.8

✗ Change making it more difficult to do business

CHAD Ease of doing business rank (1–190)	180	Sub-Saharan Africa Overall distance to frontier (DTF) score (0–100)	38.30	GNI per capita (US\$) Population	720 14,452,543
Starting a business (rank)	185	Getting credit (rank)	142	Trading across borders (rank)	172
DTF score for starting a business (0–100)	50.26	DTF score for getting credit (0–100)	30.00	DTF score for trading across borders (0–100)	40.12
Procedures (number)	9	Strength of legal rights index (0–12)	6	Time to export	
Time (days)	60	Depth of credit information index (0–8)	0	Documentary compliance (hours)	87
Cost (% of income per capita) Minimum capital (% of income per capita)	171.3 25.8	Credit bureau coverage (% of adults) Credit registry coverage (% of adults)	0.0 2.4	Border compliance (hours) Cost to export	106
Millimum capital (% of income per capita)	23.0	Credit registry coverage (% or addits)	2.4	Documentary compliance (US\$)	188
Dealing with construction permits (rank)	153	Protecting minority investors (rank)	160	Border compliance (US\$)	319
DTF score for dealing with construction permits (0–100)	56.79	DTF score for protecting minority investors (0–100)	38.33	Time to import	
Procedures (number)	13	Extent of disclosure index (0–10)	7	Documentary compliance (hours)	172
Time (days)	226	Extent of director liability index (0–10)	1	Border compliance (hours)	242
Cost (% of warehouse value) Building quality control index (0—15)	12.0 11.5	Ease of shareholder suits index (0–10) Extent of shareholder rights index (0–10)	4 4	Cost to import Documentary compliance (US\$)	500
ballaring quality control index (0 15)	11.5	Extent of single-induct rights index (0 –10)	3	Border compliance (US\$)	669
Getting electricity (rank)	177	Extent of corporate transparency index (0–10)	4		
DTF score for getting electricity (0–100)	32.17			Enforcing contracts (rank)	154
Procedures (number)	6	Paying taxes (rank)	188	DTF score for enforcing contracts (0–100)	44.58
Time (days) Cost (% of income per capita)	67 9,821.1	DTF score for paying taxes (0–100) Payments (number per year)	17.92 54	Time (days) Cost (% of claim)	743 45.7
Reliability of supply and transparency of tariffs index (0–8)	9,021.1	Time (hours per year)	766	Quality of judicial processes index (0–18)	6.5
reliability of supply and dansparency of tallins index (o 'o)	·	Total tax and contribution rate (% of profit)	63.5	quality of judicial processes mack to 107	0.5
Registering property (rank)	159	Postfiling index (0–100)	13.07	Resolving insolvency (rank)	150
DTF score for registering property (0–100)	44.67			DTF score for resolving insolvency (0–100)	28.13
Procedures (number)	6			Time (years)	4.0
Time (days)	44			Cost (% of estate)	60.0
Cost (% of property value)	12.9			Recovery rate (cents on the dollar)	0.0
Quality of land administration index (0–30)	8.0			Strength of insolvency framework index (0–16)	9.0
CHILE		OECD high income		GNI per capita (US\$)	13,530
Ease of doing business rank (1–190)	55	Overall distance to frontier (DTF) score (0–100)	71.22	Population	17,909,754
Starting a business (rank)	65	Getting credit (rank)	90	Trading across borders (rank)	68
DTF score for starting a business (0–100)	89.55	DTF score for getting credit (0–100)	50.00	DTF score for trading across borders (0–100)	80.56
Procedures (number)	7	Strength of legal rights index (0–12)	4	Time to export	
Time (days)	5.5	Depth of credit information index (0–8)	6	Documentary compliance (hours)	24
Cost (% of income per capita)	3.0	Credit bureau coverage (% of adults)	14.3	Border compliance (hours)	60
Minimum capital (% of income per capita)	0.0	Credit registry coverage (% of adults)	49.5	Cost to export Documentary compliance (US\$)	50
Dealing with construction permits (rank)	15	Protecting minority investors (rank)	57	Border compliance (US\$)	290
DTF score for dealing with construction permits (0–100)	80.28	DTF score for protecting minority investors (0–100)	60.00	Time to import	250
Procedures (number)	12	Extent of disclosure index (0–10)	8	Documentary compliance (hours)	36
Time (days)	133	Extent of director liability index (0-10)	6	Border compliance (hours)	54
Cost (% of warehouse value)	1.3	Ease of shareholder suits index (0–10)	7	Cost to import	
Building quality control index (0–15)	13.0	Extent of shareholder rights index (0–10)	9	Documentary compliance (US\$)	50
Getting electricity (rank)	44	Extent of ownership and control index (0–10) Extent of corporate transparency index (0–10)	4 2	Border compliance (US\$)	290
DTF score for getting electricity (0–100)	82.49	Extent of corporate transparency index (0-10)	2	Enforcing contracts (rank)	56
Procedures (number)	5	Paying taxes (rank)	72	DTF score for enforcing contracts (0–100)	62.81
Time (days)	43	DTF score for paying taxes (0–100)	76.17	Time (days)	480
Cost (% of income per capita)	68.1	Payments (number per year)	7	Cost (% of claim)	28.6
Reliability of supply and transparency of tariffs index (0–8)	6	Time (hours per year)	291	Quality of judicial processes index (0–18)	9.0
Registering property (rank)	61	Total tax and contribution rate (% of profit) Postfiling index (0–100)	33.0 58.36	Resolving insolvency (rank)	52
DTF score for registering property (0–100)	70.90	rostning index (0–100)	30.30	DTF score for resolving insolvency (0–100)	59.47
Procedures (number)	6			Time (years)	2.0
Time (days)	28.5			Cost (% of estate)	14.5
Cost (% of property value)	1.2			Recovery rate (cents on the dollar)	40.8
Quality of land administration index (0–30)	14.0			Strength of insolvency framework index (0–16)	12.0
CHINA		East Asia & Pacific		GNI per capita (US\$)	8,260
Ease of doing business rank (1–190)	78	Overall distance to frontier (DTF) score (0-100)	65.29	Population	1,378,665,000
✓ Starting a business (rank)	93	Getting credit (rank)	68	Trading across borders (rank)	97
DTF score for starting a business (0–100)	85.47	DTF score for getting credit (0–100)	60.00	DTF score for trading across borders (0–100)	69.91
Procedures (number)	7	Strength of legal rights index (0–12)	4	Time to export	
Time (days)	22.9	Depth of credit information index (0–8)	8	Documentary compliance (hours)	21.2
Cost (% of income per capita)	0.6	Credit bureau coverage (% of adults)	21.4	Border compliance (hours)	25.9
Minimum capital (% of income per capita)	0.0	Credit registry coverage (% of adults)	95.3	Cost to export	04.6
Dealing with construction permits (rank)	172	Protecting minority investors (rank)	119	Documentary compliance (US\$) Border compliance (US\$)	84.6 484.1
DTF score for dealing with construction permits (0–100)	47.28	DTF score for protecting minority investors (0–100)	48.33	Time to import	404.1
Procedures (number)	23	Extent of disclosure index (0–10)	10	Documentary compliance (hours)	65.7
Time (days)	247.1	Extent of director liability index (0-10)	1	Border compliance (hours)	92.3
Cost (% of warehouse value)	7.8	Ease of shareholder suits index (0–10)	4	Cost to import	
Building quality control index (0–15)	9.6	Extent of shareholder rights index (0–10)	3	Documentary compliance (US\$)	170.9
	98	Extent of ownership and control index (0–10) Extent of corporate transparency index (0–10)	2 9	Border compliance (US\$)	745
Getting electricity (rank)		Extent or corporate transparency illuex (0-10)	9	Enforcing contracts (rank)	5
Getting electricity (rank) DTE score for getting electricity (0–100)					78.23
Getting electricity (rank) DTF score for getting electricity (0–100) Procedures (number)	68.83 5.5	✓ Paying taxes (rank)	130	DTF score for enforcing contracts (0–100)	
DTF score for getting electricity (0–100)	68.83	✓ Paying taxes (rank) DTF score for paying taxes (0–100)	130 62.90	Time (days)	496
DTF score for getting electricity (0–100) Procedures (number) Time (days) Cost (% of income per capita)	68.83 5.5 143.2 356.0	DTF score for paying taxes (0–100) Payments (number per year)	62.90 9	Time (days) Cost (% of claim)	16.2
DTF score for getting electricity (0–100) Procedures (number) Time (days)	68.83 5.5 143.2	DTF score for paying taxes (0–100) Payments (number per year) Time (hours per year)	62.90 9 207	Time (days)	
DTF score for getting electricity (0–100) Procedures (number) Time (days) Cost (% of income per capita) Reliability of supply and transparency of tariffs index (0–8)	68.83 5.5 143.2 356.0 6	DTF score for paying taxes (0–100) Payments (number per year) Time (hous per year) Total tax and contribution rate (% of profit)	62.90 9 207 67.3	Time (days) Cost (% of claim) Quality of judicial processes index (0–18)	16.2 15.1
DTF score for getting electricity (0–100) Procedures (number) Time (days) Cost (% of income per capita) Reliability of supply and transparency of tariffs index (0–8) Registering property (rank)	68.83 5.5 143.2 356.0 6	DTF score for paying taxes (0–100) Payments (number per year) Time (hours per year)	62.90 9 207	Time (days) Cost (% of claim) Quality of judicial processes index (0–18) Resolving insolvency (rank)	16.2 15.1 56
DTF score for getting electricity (0–100) Procedures (number) Time (days) Cost (% of income per capita) Reliability of supply and transparency of tariffs index (0–8) Registering property (rank) DTF score for registering property (0–100)	68.83 5.5 143.2 356.0 6 41 76.15	DTF score for paying taxes (0–100) Payments (number per year) Time (hous per year) Total tax and contribution rate (% of profit)	62.90 9 207 67.3	Time (days) Cost (% of claim) Quality of judicial processes index (0–18) Resolving insolvency (rank) DTF score for resolving insolvency (0–100)	16.2 15.1 56 55.82
DTF score for getting electricity (0–100) Procedures (number) Time (days) Cost (% of income per capita) Reliability of supply and transparency of tariffs index (0–8) Registering property (rank)	68.83 5.5 143.2 356.0 6	DTF score for paying taxes (0–100) Payments (number per year) Time (hous per year) Total tax and contribution rate (% of profit)	62.90 9 207 67.3	Time (days) Cost (% of claim) Quality of judicial processes index (0–18) Resolving insolvency (rank)	16.2 15.1 56
DTF score for getting electricity (0–100) Procedures (number) Time (days) Cost (% of income per capita) Reliability of supply and transparency of tariffs index (0–8) Registering property (rank) DTF score for registering property (0–100) Procedures (number)	68.83 5.5 143.2 356.0 6 41 76.15	DTF score for paying taxes (0–100) Payments (number per year) Time (hous per year) Total tax and contribution rate (% of profit)	62.90 9 207 67.3	Time (days) Cost (% of daim) Quality of judicial processes index (0–18) Resolving insolvency (rank) DTF score for resolving insolvency (0–100) Time (years)	16.2 15.1 56 55.82 1.7

✗ Change making it more difficult to do business

COLOMBIA Ease of doing business rank (1–190)	59	Latin America & Caribbean Overall distance to frontier (DTF) score (0–100)	69.41	GNI per capita (US\$) Population	6,320 48,653,419
Starting a business (rank)	96	Getting credit (rank)	2	Trading across borders (rank)	125
DTF score for starting a business (0–100)	85.32	DTF score for getting credit (0–100)	95.00	DTF score for trading across borders (0–100)	62.83
Procedures (number)	8	Strength of legal rights index (0–12)	12	Time to export	
Time (days)	11	Depth of credit information index (0–8)	7	Documentary compliance (hours)	60
Cost (% of income per capita)	14.0	Credit bureau coverage (% of adults)	94.5	Border compliance (hours)	112
Minimum capital (% of income per capita)	0.0	Credit registry coverage (% of adults)	0.0	Cost to export	00
Dealing with construction permits (rank)	81	Protecting minority investors (rapk)	16	Documentary compliance (US\$) Border compliance (US\$)	90 545
DTF score for dealing with construction permits (0–100)	68.71	Protecting minority investors (rank) DTF score for protecting minority investors (0–100)	73.33	Time to import	545
Procedures (number)	13	Extent of disclosure index (0–10)	73.33	Documentary compliance (hours)	64
Time (days)	132	Extent of director liability index (0–10)	7	Border compliance (hours)	112
Cost (% of warehouse value)	7.2	Ease of shareholder suits index (0-10)	8	Cost to import	
Building quality control index (0-15)	11.0	Extent of shareholder rights index (0-10)	6	Documentary compliance (US\$)	50
		Extent of ownership and control index (0–10)	8	Border compliance (US\$)	545
Getting electricity (rank)	81	Extent of corporate transparency index (0–10)	6		
DTF score for getting electricity (0–100)	74.18		4.42	Enforcing contracts (rank)	177
Procedures (number)	5 106	Paying taxes (rank)	142 59.12	DTF score for enforcing contracts (0–100)	34.29 1,288
Time (days) Cost (% of income per capita)	542.3	DTF score for paying taxes (0–100) Payments (number per year)	12	Time (days) Cost (% of claim)	45.8
Reliability of supply and transparency of tariffs index (0–8)	6	Time (hours per year)	239	Quality of judicial processes index (0–18)	9.0
reliability of supply and dansparency of tallins index (or o)		Total tax and contribution rate (% of profit)	69.7	quality of judicial processes mack to 107	5.0
Registering property (rank)	60	Postfiling index (0–100)	48.17	Resolving insolvency (rank)	33
DTF score for registering property (0–100)	71.34	3		DTF score for resolving insolvency (0–100)	70.02
Procedures (number)	7			Time (years)	1.7
Time (days)	15			Cost (% of estate)	8.5
Cost (% of property value)	1.9			Recovery rate (cents on the dollar)	66.2
Quality of land administration index (0-30)	16.5			Strength of insolvency framework index (0–16)	11.0
COMOROS		Sub-Saharan Africa		GNI per capita (US\$)	760
Ease of doing business rank (1–190)	158	Overall distance to frontier (DTF) score (0–100)	48.52	Population	795,601
				•	
Starting a business (rank)	166	Getting credit (rank)	122		111
DTF score for starting a business (0–100)	72.01	DTF score for getting credit (0–100)	40.00	DTF score for trading across borders (0–100)	66.87
Procedures (number) Time (days)	9 16	Strength of legal rights index (0–12)	6 2	Time to export	50
Cost (% of income per capita)	84.1	Depth of credit information index (0–8) Credit bureau coverage (% of adults)	0.0	Documentary compliance (hours) Border compliance (hours)	50 51
Minimum capital (% of income per capita)	29.1	Credit buleau coverage (% of adults)	9.8	Cost to export	31
minimum capital (70 of meonic per capita)	23	creativegistly coverage (70 or addits)	5.0	Documentary compliance (US\$)	124
Dealing with construction permits (rank)	79	Protecting minority investors (rank)	146	Border compliance (US\$)	651
DTF score for dealing with construction permits (0–100)	69.19	DTF score for protecting minority investors (0–100)	40.00	Time to import	
Procedures (number)	10	Extent of disclosure index (0-10)	7	Documentary compliance (hours)	26
Time (days)	108	Extent of director liability index (0–10)	1	Border compliance (hours)	70
Cost (% of warehouse value)	1.3	Ease of shareholder suits index (0–10)	5	Cost to import	22
Building quality control index (0–15)	4.0	Extent of shareholder rights index (0–10)	4	Documentary compliance (US\$)	93
Getting electricity (rank)	135	Extent of ownership and control index (0–10) Extent of corporate transparency index (0–10)	3 4	Border compliance (US\$)	765
DTF score for getting electricity (0–100)	57.58	Extent of corporate transparency index (0–10)	4	Enforcing contracts (rank)	180
Procedures (number)	37.30	Paying taxes (rank)	168	DTF score for enforcing contracts (0–100)	32.05
Time (days)	120	DTF score for paying taxes (0–100)	49.86	Time (days)	506
Cost (% of income per capita)	2,050.5	Payments (number per year)	33	Cost (% of claim)	89.4
Reliability of supply and transparency of tariffs index (0-8)	0	Time (hours per year)	100	Quality of judicial processes index (0–18)	5.0
		Total tax and contribution rate (% of profit)	216.5		
Registering property (rank)	111	Postfiling index (0–100)	57.33	Resolving insolvency (rank)	168
DTF score for registering property (0–100)	57.66			DTF score for resolving insolvency (0–100)	0.00
Procedures (number)	4 30			Time (years)	no practice no practice
Time (days) Cost (% of property value)	8.1			Cost (% of estate) Recovery rate (cents on the dollar)	0.0
Quality of land administration index (0–30)	7.0			Strength of insolvency framework index (0–16)	0.0
•	7.0				
CONGO, DEM. REP.		Sub-Saharan Africa		GNI per capita (US\$)	420
Ease of doing business rank (1–190)	182	Overall distance to frontier (DTF) score (0–100)	37.65	Population	78,736,153
✓ Starting a business (rank)	62	Getting credit (rank)	142	Trading across borders (rank)	188
DTF score for starting a business (0–100)	89.78	DTF score for getting credit (0–100)	30.00	DTF score for trading across borders (0–100)	1.26
Procedures (number)	4	Strength of legal rights index (0–12)	6	Time to export	
Time (days)	7	Depth of credit information index (0–8)	0	Documentary compliance (hours)	698
Cost (% of income per capita)	28.6	Credit bureau coverage (% of adults)	0.0	Border compliance (hours)	515
Minimum capital (% of income per capita)	9.7	Credit registry coverage (% of adults)	0.7	Cost to export	
	424		454	Documentary compliance (US\$)	2,500
★ Dealing with construction permits (rank) DTF score for dealing with construction permits (0-100) Output Dealing with construction permits (0-100) DTF score for dealing with construction permits (0-100) DTF scor	121	Protecting minority investors (rank)	164	Border compliance (US\$) Time to import	2,223
	63.91 12	DTF score for protecting minority investors (0–100) Extent of disclosure index (0–10)	36.67 7	Documentary compliance (hours)	216
		Extent of disclosure index (0–10) Extent of director liability index (0–10)	1	Border compliance (hours)	588
Procedures (number) Time (days)		EALERS OF UNICESOF HUDBING HINCA (U. 10)		Cost to import	500
Time (days)	122 8.4	Ease of shareholder suits index (0-10)	3		875
	8.4 8.0	Ease of shareholder suits index (0–10) Extent of shareholder rights index (0–10)	3 4	Documentary compliance (US\$)	
Time (days) Cost (% of warehouse value)	8.4 8.0	Extent of shareholder rights index (0–10) Extent of ownership and control index (0–10)			3,039
Time (days) Cost (% of warehouse value) Building quality control index (0–15) Getting electricity (rank)	8.4 8.0	Extent of shareholder rights index (0–10)	4	Documentary compliance (US\$) Border compliance (US\$)	3,039
Time (days) Cost (% of warehouse value) Building quality control index (0–15) Getting electricity (rank) DTF score for getting electricity (0–100)	8.4 8.0 175 33.59	Extent of shareholder rights index (0–10) Extent of ownership and control index (0–10) Extent of corporate transparency index (0–10)	4 3 4	Documentary compliance (US\$) Border compliance (US\$) Enforcing contracts (rank)	3,039 172
Time (days) Cost (% of warehouse value) Building quality control index (0–15) Getting electricity (rank) DTF score for getting electricity (0–100) Procedures (number)	8.4 8.0 175 33.59 6	Extent of shareholder rights index (0–10) Extent of ownership and control index (0–10) Extent of corporate transparency index (0–10) Paying taxes (rank)	4 3 4	Documentary compliance (US\$) Border compliance (US\$) Enforcing contracts (rank) DTF score for enforcing contracts (0–100)	3,039 172 36.06
Time (days) Cost (% of warehouse value) Building quality control index (0–15) Getting electricity (rank) DTF score for getting electricity (0–100) Procedures (number) Time (days)	8.4 8.0 175 33.59 6 54	Extent of shareholder rights index (0-10) Extent of ownership and control index (0-10) Extent of corporate transparency index (0-10) Paying taxes (rank) DTF score for paying taxes (0-100)	4 3 4 181 39.40	Documentary compliance (US\$) Border compliance (US\$) Enforcing contracts (rank) DTF score for enforcing contracts (0–100) Time (days)	3,039 172 36.06 610
Time (days) Cost (% of warehouse value) Building quality control index (0–15) Getting electricity (rank) DTF score for getting electricity (0–100) Procedures (number) Time (days) Cost (% of income per capita)	8.4 8.0 175 33.59 6 54 14,885.8	Extent of shareholder rights index (0-10) Extent of ownership and control index (0-10) Extent of corporate transparency index (0-10) Paying taxes (rank) DTF score for paying taxes (0-100) Payments (number per year)	4 3 4 181 39.40 52	Documentary compliance (US\$) Border compliance (US\$) Enforcing contracts (rank) DTF score for enforcing contracts (0–100) Time (days) Cost (% of claim)	3,039 172 36.06 610 80.6
Time (days) Cost (% of warehouse value) Building quality control index (0–15) Getting electricity (rank) DTF score for getting electricity (0–100) Procedures (number) Time (days)	8.4 8.0 175 33.59 6 54	Extent of shareholder rights index (0–10) Extent of ownership and control index (0–10) Extent of corporate transparency index (0–10) Paying taxes (rank) DTs score for paying taxes (0–100) Payments (number per year) Time (hours per year)	4 3 4 181 39.40 52 346	Documentary compliance (US\$) Border compliance (US\$) Enforcing contracts (rank) DTF score for enforcing contracts (0–100) Time (days)	3,039 172 36.06 610
Time (days) Cost (% of warehouse value) Building quality control index (0–15) Getting electricity (rank) DTF score for getting electricity (0–100) Procedures (number) Time (days) Cost (% of income per capita) Reliability of supply and transparency of tariffs index (0–8)	8.4 8.0 175 33.59 6 54 14,885.8 0	Extent of shareholder rights index (0–10) Extent of ownership and control index (0–10) Extent of corporate transparency index (0–10) Paying taxes (rank) DTF score for paying taxes (0–100) Payments (number per year) Time (hours per year) Total tax and contribution rate (% of profit)	4 3 4 181 39.40 52 346 54.6	Documentary compliance (US\$) Border compliance (US\$) Enforcing contracts (rank) DTF score for enforcing contracts (0–100) Time (days) Cost (% of claim) Quality of judicial processes index (0–18)	3,039 172 36.06 610 80.6 7.0
Time (days) Cost (% of warehouse value) Building quality control index (0–15) Getting electricity (rank) DTF score for getting electricity (0–100) Procedures (number) Time (days) Cost (% of income per capita) Reliability of supply and transparency of tariffs index (0–8) Registering property (rank)	8.4 8.0 175 33.59 6 54 14,885.8 0	Extent of shareholder rights index (0–10) Extent of ownership and control index (0–10) Extent of corporate transparency index (0–10) Paying taxes (rank) DTs score for paying taxes (0–100) Payments (number per year) Time (hours per year)	4 3 4 181 39.40 52 346	Documentary compliance (US\$) Border compliance (US\$) Enforcing contracts (rank) DTF score for enforcing contracts (0–100) Time (days) Cost (% of claim) Quality of judicial processes index (0–18) Resolving insolvency (rank)	3,039 172 36.06 610 80.6 7.0
Time (days) Cost (% of warehouse value) Building quality control index (0–15) Getting electricity (rank) DTF score for getting electricity (0–100) Procedures (number) Time (days) Cost (% of income per capita) Reliability of supply and transparency of tariffs index (0–8)	8.4 8.0 175 33.59 6 54 14,885.8 0	Extent of shareholder rights index (0–10) Extent of ownership and control index (0–10) Extent of corporate transparency index (0–10) Paying taxes (rank) DTF score for paying taxes (0–100) Payments (number per year) Time (hours per year) Total tax and contribution rate (% of profit)	4 3 4 181 39.40 52 346 54.6	Documentary compliance (US\$) Border compliance (US\$) Enforcing contracts (rank) DTF score for enforcing contracts (0–100) Time (days) Cost (% of claim) Quality of judicial processes index (0–18)	3,039 172 36.06 610 80.6 7.0
Time (days) Cost (% of warehouse value) Building quality control index (0–15) Getting electricity (rank) DTF score for getting electricity (0–100) Procedures (number) Time (days) Cost (% of income per capita) Reliability of supply and transparency of tariffs index (0–8) Registering property (rank) DTF score for registering property (0–100) Procedures (number) Time (days)	8.4 8.0 175 33.59 6 54 14,885.8 0	Extent of shareholder rights index (0–10) Extent of ownership and control index (0–10) Extent of corporate transparency index (0–10) Paying taxes (rank) DTF score for paying taxes (0–100) Payments (number per year) Time (hours per year) Total tax and contribution rate (% of profit)	4 3 4 181 39.40 52 346 54.6	Documentary compliance (US\$) Border compliance (US\$) Enforcing contracts (rank) DTF score for enforcing contracts (0–100) Time (days) Cost (% of claim) Quality of judicial processes index (0–18) Resolving insolvency (rank) DTF score for resolving insolvency (0–100) Time (years) Cost (% of estate)	3,039 172 36.06 610 80.6 7.0
Time (days) Cost (% of warehouse value) Building quality control index (0–15) Getting electricity (rank) DTF score for getting electricity (0–100) Procedures (number) Time (days) Cost (% of income per capita) Reliability of supply and transparency of tariffs index (0–8) Registering property (rank) DTF score for registering property (0–100) Procedures (number)	8.4 8.0 175 33.59 6 54 14,885.8 0	Extent of shareholder rights index (0–10) Extent of ownership and control index (0–10) Extent of corporate transparency index (0–10) Paying taxes (rank) DTF score for paying taxes (0–100) Payments (number per year) Time (hours per year) Total tax and contribution rate (% of profit)	4 3 4 181 39.40 52 346 54.6	Documentary compliance (US\$) Border compliance (US\$) Enforcing contracts (rank) DTF score for enforcing contracts (0–100) Time (days) Cost (% of claim) Quality of judicial processes index (0–18) Resolving insolvency (rank) DTF score for resolving insolvency (0–100) Time (years)	3,039 172 36.06 610 80.6 7.0 168 0.00 no practice

	CONGO, REP.		Sub-Saharan Africa	, J	GNI per capita (US\$)	1,710
	Ease of doing business rank (1–190)	179	Overall distance to frontier (DTF) score (0–100)	39.57	Population	5,125,821
V	Starting a business (rank)	177	Getting credit (rank)	133	Trading across borders (rank)	184
	DTF score for starting a business (0–100)	64.69	DTF score for getting credit (0–100)	35.00	DTF score for trading across borders (0–100)	19.68
	Procedures (number) Time (days)	10 49	Strength of legal rights index (0–12) Depth of credit information index (0–8)	6 1	Time to export Documentary compliance (hours)	120
	Cost (% of income per capita)	77.7	Credit bureau coverage (% of adults)	0.0	Border compliance (hours)	276
	Minimum capital (% of income per capita)	2.9	Credit registry coverage (% of adults)	11.9	Cost to export	165
	Dealing with construction permits (rank)	125	Protecting minority investors (rank)	146	Documentary compliance (US\$) Border compliance (US\$)	1,975
	DTF score for dealing with construction permits (0–100)	63.07	DTF score for protecting minority investors (0–100)	40.00	Time to import	
	Procedures (number) Time (days)	12 164	Extent of disclosure index (0–10) Extent of director liability index (0–10)	7 1	Documentary compliance (hours) Border compliance (hours)	208 397
	Cost (% of warehouse value)	8.0	Ease of shareholder suits index (0–10)	5	Cost to import	337
	Building quality control index (0–15)	9.0	Extent of shareholder rights index (0–10)	4	Documentary compliance (US\$)	310
	Getting electricity (rank)	181	Extent of ownership and control index (0–10) Extent of corporate transparency index (0–10)	3 4	Border compliance (US\$)	1,581
	DTF score for getting electricity (0–100)	28.42	Extent of corporate dansparency mack (o 10)		Enforcing contracts (rank)	155
	Procedures (number)	6	Paying taxes (rank)	185	DTF score for enforcing contracts (0–100)	43.99 560
	Time (days) Cost (% of income per capita)	134 6,957.7	DTF score for paying taxes (0–100) Payments (number per year)	26.79 50	Time (days) Cost (% of claim)	53.2
	Reliability of supply and transparency of tariffs index (0-8)	0	Time (hours per year)	602	Quality of judicial processes index (0–18)	5.0
	Registering property (rank)	177	Total tax and contribution rate (% of profit) Postfiling index (0–100)	54.3 12.29	Resolving insolvency (rank)	118
	DTF score for registering property (0–100)	36.04	rostilling index (0=100)	12.23	DTF score for resolving insolvency (0–100)	37.98
	Procedures (number)	6			Time (years)	3.3
	Time (days)	55			Cost (% of estate)	25.0
	Cost (% of property value) Quality of land administration index (0–30)	16.1 3.5			Recovery rate (cents on the dollar) Strength of insolvency framework index (0–16)	18.3 9.0
	COSTA RICA		Latin America & Caribbean		GNI per capita (US\$)	10,840
	Ease of doing business rank (1–190)	61	Overall distance to frontier (DTF) score (0–100)	69.13	Population	4,857,274
	Starting a business (rank)	127	Getting credit (rank)	12	Trading across borders (rank)	73
	DTF score for starting a business (0–100)	81.65	DTF score for getting credit (0–100)	85.00	DTF score for trading across borders (0–100)	79.32
	Procedures (number)	9	Strength of legal rights index (0–12)	10	Time to export	2.4
	Time (days) Cost (% of income per capita)	22.5 8.5	Depth of credit information index (0–8) Credit bureau coverage (% of adults)	7 100.0	Documentary compliance (hours) Border compliance (hours)	24 20
	Minimum capital (% of income per capita)	0.0	Credit registry coverage (% of adults)	32.2	Cost to export	20
					Documentary compliance (US\$)	80
	Dealing with construction permits (rank)	71 02	Protecting minority investors (rank)	119 48.33	Border compliance (US\$)	375
	DTF score for dealing with construction permits (0–100) Procedures (number)	71.02 17	DTF score for protecting minority investors (0–100) Extent of disclosure index (0–10)	48.33	Time to import Documentary compliance (hours)	26
	Time (days)	135	Extent of director liability index (0-10)	5	Border compliance (hours)	80
	Cost (% of warehouse value) Building quality control index (0–15)	2.0 11.0	Ease of shareholder suits index (0–10) Extent of shareholder rights index (0–10)	8 4	Cost to import Documentary compliance (US\$)	75
	Building quality control index (0-15)	11.0	Extent of smareholder rights index (0–10) Extent of ownership and control index (0–10)	4	Border compliance (US\$)	420
	Getting electricity (rank)	21	Extent of corporate transparency index (0–10)	3		
	DTF score for getting electricity (0–100) Procedures (number)	88.21 5	Paying taxes (rank)	60	Enforcing contracts (rank) DTF score for enforcing contracts (0–100)	129 51.48
	Time (days)	45	DTF score for paying taxes (0–100)	77.46	Time (days)	852
	Cost (% of income per capita)	168.1	Payments (number per year)	10	Cost (% of claim)	24.3
	Reliability of supply and transparency of tariffs index (0–8)	8	Time (hours per year) Total tax and contribution rate (% of profit)	151 58.3	Quality of judicial processes index (0–18)	7.5
V	Registering property (rank)	49	Postfiling index (0–100)	85.06	Resolving insolvency (rank)	131
	DTF score for registering property (0–100)	74.36 5			DTF score for resolving insolvency (0–100)	34.42 3.0
	Procedures (number) Time (days)	11			Time (years) Cost (% of estate)	14.5
	Cost (% of property value)	3.4			Recovery rate (cents on the dollar)	29.1
	Quality of land administration index (0–30)	17.5			Strength of insolvency framework index (0–16)	6.0
	CÔTE D'IVOIRE Ease of doing business rank (1–190)	139	Sub-Saharan Africa Overall distance to frontier (DTF) score (0–100)	53.71	GNI per capita (US\$) Population	1,520 23.695.919
	(,				1	.,
	Starting a business (rank) DTF score for starting a business (0–100)	91.72	Getting credit (rank) DTF score for getting credit (0–100)	142 30.00	Trading across borders (rank) DTF score for trading across borders (0–100)	155 54.15
	Procedures (number)	4	Strength of legal rights index (0-12)	6	Time to export	
	Time (days)	7	Depth of credit information index (0–8)	0	Documentary compliance (hours)	120
	Cost (% of income per capita) Minimum capital (% of income per capita)	16.5 2.8	Credit bureau coverage (% of adults) Credit registry coverage (% of adults)	4.0 0.3	Border compliance (hours) Cost to export	110
	willing capital (70 of income per capita)	2.0	Credit registry coverage (70 or addits)	0.5	Documentary compliance (US\$)	136
V	Dealing with construction permits (rank)	152	Protecting minority investors (rank)	146	Border compliance (US\$)	387
	DTF score for dealing with construction permits (0–100) Procedures (number)	57.50 21	DTF score for protecting minority investors (0–100) Extent of disclosure index (0–10)	40.00 7	Time to import Documentary compliance (hours)	89
	Time (days)	162	Extent of director liability index (0-10)	1	Border compliance (hours)	125
	Cost (% of warehouse value)	5.4	Ease of shareholder suits index (0–10)	5	Cost to import	267
	Building quality control index (0–15)	9.0	Extent of shareholder rights index (0–10) Extent of ownership and control index (0–10)	4	Documentary compliance (US\$) Border compliance (US\$)	267 456
	Getting electricity (rank)	129	Extent of corporate transparency index (0–10)	4		
	DTF score for getting electricity (0–100)	58.73	Paying tayor (raph)	175	Enforcing contracts (rank)	101
	Procedures (number) Time (days)	8 55	Paying taxes (rank) DTF score for paying taxes (0–100)	175 43.88	DTF score for enforcing contracts (0–100) Time (days)	55.74 525
	Cost (% of income per capita)	2,280.8	Payments (number per year)	63	Cost (% of claim)	41.7
	Reliability of supply and transparency of tariffs index (0–8)	5	Time (hours per year) Total tax and contribution rate (% of profit)	270	Quality of judicial processes index (0–18)	8.5
	Registering property (rank)	113	Postfiling index (0—100)	50.1 44.50	Resolving insolvency (rank)	77
	DTF score for registering property (0–100)	57.56	3		DTF score for resolving insolvency (0–100)	47.81
	Procedures (number) Time (days)	6 30			Time (years) Cost (% of estate)	2.2 18.0
	Cost (% of property value)	7.4			Recovery rate (cents on the dollar)	18.0 36.6
	Quality of land administration index (0–30)	10.5			Strength of insolvency framework index (0–16)	9.0
_			page city of an acanomy though for 11 acanomics the data a		n weighted average for the two largest business cities	

✗ Change making it more difficult to do business

	CROATIA Ease of doing business rank (1–190)	51	Europe & Central Asia Overall distance to frontier (DTF) score (0–100)	71.70	GNI per capita (US\$) Population	12,110 4,170,600
	Starting a business (rank)	87	Getting credit (rank)	77	Trading across borders (rank)	1
	DTF score for starting a business (0–100)	86.39	DTF score for getting credit (0–100)	55.00	DTF score for trading across borders (0–100)	100.00
	Procedures (number)	8	Strength of legal rights index (0–12)	5	Time to export	
	Time (days) Cost (% of income per capita)	7 7.2	Depth of credit information index (0–8) Credit bureau coverage (% of adults)	6 100.0	Documentary compliance (hours) Border compliance (hours)	1
	Minimum capital (% of income per capita)	12.5	Credit registry coverage (% of adults)	0.0	Cost to export	Ŭ
					Documentary compliance (US\$)	0
×	Dealing with construction permits (rank) DTF score for dealing with construction permits (0–100)	126 63.00	Protecting minority investors (rank) DTF score for protecting minority investors (0–100)	29 68.33	Border compliance (US\$) Time to import	0
	Procedures (number)	18	Extent of disclosure index (0–10)	5	Documentary compliance (hours)	1
	Time (days)	126	Extent of director liability index (0-10)	6	Border compliance (hours)	0
	Cost (% of warehouse value) Building quality control index (0—15)	9.4 12.0	Ease of shareholder suits index (0–10) Extent of shareholder rights index (0–10)	6 8	Cost to import Documentary compliance (US\$)	0
	Building quality control index (0–13)	12.0	Extent of shareholder rights index (0–10) Extent of ownership and control index (0–10)	9	Border compliance (US\$)	0
	Getting electricity (rank)	75	Extent of corporate transparency index (0–10)	7		
	DTF score for getting electricity (0–100)	76.26	Daving taxas (reals)	٥٢	Enforcing contracts (rank)	23
	Procedures (number) Time (days)	5 65	Paying taxes (rank) DTF score for paying taxes (0–100)	95 70.90	DTF score for enforcing contracts (0–100) Time (days)	70.60 650
	Cost (% of income per capita)	298.5	Payments (number per year)	35	Cost (% of claim)	15.2
	Reliability of supply and transparency of tariffs index (0–8)	5	Time (hours per year)	206	Quality of judicial processes index (0–18)	13.0
.,	Registering property (rank)	59	Total tax and contribution rate (% of profit) Postfiling index (0–100)	20.6 61.20	Resolving insolvency (rank)	60
•	DTF score for registering property (0–100)	71.44	r ostrining mack (o Too)	01.20	DTF score for resolving insolvency (0–100)	55.11
	Procedures (number)	5			Time (years)	3.1
	Time (days)	62			Cost (% of estate)	14.5
	Cost (% of property value) Quality of land administration index (0–30)	4.0 22.5			Recovery rate (cents on the dollar) Strength of insolvency framework index (0–16)	32.7 12.0
	CYPRUS		Europe & Central Asia		GNI per capita (US\$)	23.680
	Ease of doing business rank (1–190)	53	Overall distance to frontier (DTF) score (0–100)	71.63	Population	1,170,125
	Starting a business (rank)	50	Getting credit (rank)	68	Trading across borders (rank)	45
	DTF score for starting a business (0–100)	91.19	DTF score for getting credit (0–100)	60.00	DTF score for trading across borders (0–100)	88.44
	Procedures (number)	5	Strength of legal rights index (0–12)	7	Time to export	
	Time (days) Cost (% of income per capita)	6 12.4	Depth of credit information index (0–8) Credit bureau coverage (% of adults)	5 72.9	Documentary compliance (hours) Border compliance (hours)	2 18
	Minimum capital (% of income per capita)	0.0	Credit registry coverage (% of adults)	0.0	Cost to export	10
					Documentary compliance (US\$)	50
	Dealing with construction permits (rank)	120 63.99	Protecting minority investors (rank)	43	Border compliance (US\$) Time to import	300
	DTF score for dealing with construction permits (0–100) Procedures (number)	8	DTF score for protecting minority investors (0–100) Extent of disclosure index (0–10)	63.33 8	Documentary compliance (hours)	2
	Time (days)	507	Extent of director liability index (0-10)	4	Border compliance (hours)	15
	Cost (% of warehouse value)	1.1	Ease of shareholder suits index (0–10)	7	Cost to import	F0
	Building quality control index (0–15)	11.0	Extent of shareholder rights index (0–10) Extent of ownership and control index (0–10)	6 6	Documentary compliance (US\$) Border compliance (US\$)	50 335
	Getting electricity (rank)	67	Extent of corporate transparency index (0–10)	7	Border compilance (054)	
	DTF score for getting electricity (0–100)	78.32	M. Davida at town (coal)	44	Enforcing contracts (rank)	138
	Procedures (number) Time (days)	5 137	X Paying taxes (rank) DTF score for paying taxes (0–100)	80.59	DTF score for enforcing contracts (0–100) Time (days)	48.59 1,100
	Cost (% of income per capita)	133.2	Payments (number per year)	28	Cost (% of claim)	16.4
	Reliability of supply and transparency of tariffs index (0–8)	8	Time (hours per year)	127	Quality of judicial processes index (0–18)	8.0
	Registering property (rank)	92	Total tax and contribution rate (% of profit) Postfiling index (0–100)	22.7 76.07	Resolving insolvency (rank)	21
	DTF score for registering property (0–100)	63.41	restaming mack (or ree)	70.07	DTF score for resolving insolvency (0–100)	78.46
	Procedures (number)	7			Time (years)	1.5
	Time (days) Cost (% of property value)	9 10.4			Cost (% of estate) Recovery rate (cents on the dollar)	14.5 73.2
	Quality of land administration index (0–30)	23.0			Strength of insolvency framework index (0–16)	12.5
	CZECH REPUBLIC		OFCD high income			
	Ease of doing business rank (1–190)		OECD nian income		GNI per capita (USS)	17.570
	Lase of dolling business fallk (1-130)	30	OECD high income Overall distance to frontier (DTF) score (0–100)	76.27	GNI per capita (US\$) Population	17,570 10,561,633
~	Starting a business (rank)	30 81	Overall distance to frontier (DTF) score (0–100) Getting credit (rank)	76.27	GNI per capita (USS) Population Trading across borders (rank)	17,570 10,561,633
~	Starting a business (rank) DTF score for starting a business (0–100)	81 87.44	Overall distance to frontier (DTF) score (0–100) Getting credit (rank) DTF score for getting credit (0–100)	42 70.00	Population Trading across borders (rank) DTF score for trading across borders (0–100)	17,570 10,561,633 1 100.00
~	Starting a business (rank) DTF score for starting a business (0–100) Procedures (number)	81 87.44 8	Overall distance to frontier (DTF) score (0–100) Getting credit (rank) DTF score for getting credit (0–100) Strength of legal rights index (0–12)	42 70.00 7	Population Trading across borders (rank) DTF score for trading across borders (0–100) Time to export	10,561,633 1 100.00
~	Starting a business (rank) DTF score for starting a business (0–100) Procedures (number) Time (days)	81 87.44 8 9	Overall distance to frontier (DTF) score (0–100) Getting credit (rank) DTF score for getting credit (0–100) Strength of legal rights index (0–12) Depth of credit information index (0–8)	42 70.00 7 7	Population Trading across borders (rank) DIF score for trading across borders (0–100) Time to export Documentary compliance (hours)	10,561,633 1 100.00
~	Starting a business (rank) DTF score for starting a business (0–100) Procedures (number)	81 87.44 8	Overall distance to frontier (DTF) score (0–100) Getting credit (rank) DTF score for getting credit (0–100) Strength of legal rights index (0–12)	42 70.00 7	Population Trading across borders (rank) DTF score for trading across borders (0–100) Time to export Documentary compliance (hours) Border compliance (hours) Cost to export	10,561,633 1 100.00 1 0
~	Starting a business (rank) DTF score for starting a business (0–100) Procedures (number) Time (days) Cost (% of income per capita) Minimum capital (% of income per capita)	81 87.44 8 9 1.0 0.0	Overall distance to frontier (DTF) score (0–100) Getting credit (rank) DTF score for getting credit (0–100) Strength of legal rights index (0–12) Depth of credit information index (0–8) Credit bureau coverage (% of adults) Credit registry coverage (% of adults)	70.00 7 7 7 79.5 7.0	Population Trading across borders (rank) DIF score for trading across borders (0–100) Time to export Documentary compliance (hours) Border compliance (hours) Cost to export Documentary compliance (US\$)	10,561,633 100.00 1 0
~	Starting a business (rank) DTF score for starting a business (0–100) Procedures (number) Time (days) Cost (% of income per capita) Minimum capital (% of income per capita) Dealing with construction permits (rank)	81 87.44 8 9 1.0 0.0	Overall distance to frontier (DTF) score (0–100) Getting credit (rank) DTF score for getting credit (0–100) Strength of legal rights index (0–12) Depth of credit information index (0–8) Credit bureau coverage (% of adults) Credit registry coverage (% of adults) Protecting minority investors (rank)	70.00 7 7 7 79.5 7.0	Population Trading across borders (rank) DTF score for trading across borders (0–100) Time to export Documentary compliance (hours) Border compliance (hours) Cost to export Documentary compliance (US\$) Border compliance (US\$)	10,561,633 1 100.00 1 0
~	Starting a business (rank) DTF score for starting a business (0–100) Procedures (number) Time (days) Cost (% of income per capita) Minimum capital (% of income per capita)	81 87.44 8 9 1.0 0.0	Overall distance to frontier (DTF) score (0–100) Getting credit (rank) DTF score for getting credit (0–100) Strength of legal rights index (0–12) Depth of credit information index (0–8) Credit bureau coverage (% of adults) Credit registry coverage (% of adults)	70.00 7 7 7 79.5 7.0	Population Trading across borders (rank) DIF score for trading across borders (0–100) Time to export Documentary compliance (hours) Border compliance (hours) Cost to export Documentary compliance (US\$)	10,561,633 100.00 1 0
~	Starting a business (rank) DTF score for starting a business (0–100) Procedures (number) Time (days) Cost (% of income per capita) Minimum capital (% of income per capita) Dealing with construction permits (rank) DTF score for dealing with construction permits (0–100) Procedures (number) Time (days)	81 87.44 8 9 1.0 0.0	Overall distance to frontier (DTF) score (0–100) Getting credit (rank) DTF score for getting credit (0–100) Strength of legal rights index (0–12) Depth of credit information index (0–8) Credit bureau coverage (% of adults) Credit registry coverage (% of adults) Protecting minority investors (rank) DTF score for protecting minority investors (0–100) Extent of disclosure index (0–10) Extent of director liability index (0–10)	42 70.00 7 7 79.5 7.0 62 58.33 2 6	Population Trading across borders (rank) DTF score for trading across borders (0–100) Time to export Documentary compliance (hours) Border compliance (hours) Cost to export Documentary compliance (US\$) Border compliance (US\$) Time to import Documentary compliance (hours) Border compliance (hours)	10,561,633 100.00 1 0
~	Starting a business (rank) DTF score for starting a business (0–100) Procedures (number) Time (days) Cost (% of income per capita) Minimum capital (% of income per capita) Dealing with construction permits (rank) DTF score for dealing with construction permits (0–100) Procedures (number) Time (days) Cost (% of warehouse value)	81 87.44 8 9 1.0 0.0 127 62.77 21 247 0.2	Overall distance to frontier (DTF) score (0–100) Getting credit (rank) DTF score for getting credit (0–100) Strength of legal rights index (0–12) Depth of credit information index (0–8) Credit bureau coverage (% of adults) Credit registry coverage (% of adults) Protecting minority investors (rank) DTF score for protecting minority investors (0–100) Extent of disclosure index (0–10) Extent of director liability index (0–10) Ease of shareholder suits index (0–10)	77.00 77.79.5 7.0 62 58.33 2 6	Population Trading across borders (rank) DTF score for trading across borders (0–100) Time to export Documentary compliance (hours) Border compliance (hours) Cost to export Documentary compliance (US\$) Border compliance (US\$) Time to import Documentary compliance (hours) Border compliance (hours) Cost to import	10,561,633 100.00 1 0 0 0 1 0
V	Starting a business (rank) DTF score for starting a business (0–100) Procedures (number) Time (days) Cost (% of income per capita) Minimum capital (% of income per capita) Dealing with construction permits (rank) DTF score for dealing with construction permits (0–100) Procedures (number) Time (days)	81 87.44 8 9 1.0 0.0	Overall distance to frontier (DTF) score (0–100) Getting credit (rank) DTF score for getting credit (0–100) Strength of legal rights index (0–12) Depth of credit information index (0–8) Credit bureau coverage (% of adults) Credit registry coverage (% of adults) Protecting minority investors (rank) DTF score for protecting minority investors (0–100) Extent of disclosure index (0–10) Extent of director liability index (0–10)	42 70.00 7 7 79.5 7.0 62 58.33 2 6	Population Trading across borders (rank) DTF score for trading across borders (0–100) Time to export Documentary compliance (hours) Border compliance (hours) Cost to export Documentary compliance (US\$) Border compliance (US\$) Time to import Documentary compliance (hours) Border compliance (hours)	10,561,633 1 100.00 1 0 0 0
V	Starting a business (rank) DTF score for starting a business (0–100) Procedures (number) Time (days) Cost (% of income per capita) Minimum capital (% of income per capita) Dealing with construction permits (rank) DTF score for dealing with construction permits (0–100) Procedures (number) Time (days) Cost (% of warehouse value) Building quality control index (0–15) Getting electricity (rank)	81 87.44 8 9 1.0 0.0 127 62.77 21 247 0.2 12.0	Overall distance to frontier (DTF) score (0–100) Getting credit (rank) DTF score for getting credit (0–100) Strength of legal rights index (0–12) Depth of credit information index (0–8) Credit bureau coverage (% of adults) Credit registry coverage (% of adults) Protecting minority investors (rank) DTF score for protecting minority investors (0–100) Extent of disclosure index (0–10) Extent of director liability index (0–10) Ease of shareholder suits index (0–10) Extent of shareholder rights index (0–10)	42 70.00 7 7 79.5 7.0 62 58.33 2 6 9 6	Trading across borders (rank) DTF score for trading across borders (0–100) Time to export Documentary compliance (hours) Border compliance (hours) Cost to export Documentary compliance (US\$) Border compliance (US\$) Time to import Documentary compliance (hours) Border compliance (hours) Cost to import Documentary compliance (US\$) Border compliance (hours)	10,561,633 100.00 1 0 0 0 1 0 0
	Starting a business (rank) DTF score for starting a business (0–100) Procedures (number) Time (days) Cost (% of income per capita) Minimum capital (% of income per capita) Dealing with construction permits (rank) DTF score for dealing with construction permits (0–100) Procedures (number) Time (days) Cost (% of warehouse value) Building quality control index (0–15) Getting electricity (rank) DTF score for getting electricity (0–100)	81 87.44 8 9 1.0 0.0 127 62.77 21 247 0.2 12.0	Overall distance to frontier (DTF) score (0–100) Getting credit (rank) DTF score for getting credit (0–100) Strength of legal rights index (0–12) Depth of credit information index (0–8) Credit bureau coverage (% of adults) Credit registry coverage (% of adults) Protecting minority investors (rank) DTF score for protecting minority investors (0–100) Extent of disclosure index (0–10) Extent of director liability index (0–10) Extent of shareholder suits index (0–10) Extent of shareholder rights index (0–10) Extent of ownership and control index (0–10) Extent of corporate transparency index (0–10)	42 70.00 7 7 79.5 7.0 62 58.33 2 6 9 6 7	Population Trading across borders (rank) DTF score for trading across borders (0–100) Time to export Documentary compliance (hours) Border compliance (hours) Cost to export Documentary compliance (US\$) Border compliance (US\$) Time to import Documentary compliance (hours) Border compliance (hours) Cost to import Documentary compliance (buss) Border compliance (buss) Border compliance (US\$) Border compliance (US\$)	10,561,633 100.00 1 0 0 0 1 0 0 0 0 0 91
~	Starting a business (rank) DTF score for starting a business (0–100) Procedures (number) Time (days) Cost (% of income per capita) Minimum capital (% of income per capita) Dealing with construction permits (rank) DTF score for dealing with construction permits (0–100) Procedures (number) Time (days) Cost (% of warehouse value) Building quality control index (0–15) Getting electricity (rank)	81 87.44 8 9 1.0 0.0 127 62.77 21 247 0.2 12.0	Overall distance to frontier (DTF) score (0–100) Getting credit (rank) DTF score for getting credit (0–100) Strength of legal rights index (0–12) Depth of credit information index (0–8) Credit bureau coverage (% of adults) Credit registry coverage (% of adults) Protecting minority investors (rank) DTF score for protecting minority investors (0–100) Extent of disclosure index (0–10) Extent of director liability index (0–10) Extent of shareholder suits index (0–10) Extent of shareholder rights index (0–10) Extent of ownership and control index (0–10)	77.00 77.79.5 7.00 62 58.33 2 6 9 6	Trading across borders (rank) DTF score for trading across borders (0–100) Time to export Documentary compliance (hours) Border compliance (hours) Cost to export Documentary compliance (US\$) Border compliance (US\$) Time to import Documentary compliance (hours) Border compliance (hours) Cost to import Documentary compliance (US\$) Border compliance (hours)	10,561,633 100.00 1 0 0 0 1 0 0
	Starting a business (rank) DTF score for starting a business (0–100) Procedures (number) Time (days) Cost (% of income per capita) Minimum capital (% of income per capita) Dealing with construction permits (rank) DTF score for dealing with construction permits (0–100) Procedures (number) Time (days) Cost (% of warehouse value) Building quality control index (0–15) Getting electricity (rank) DTF score for getting electricity (0–100) Procedures (number) Time (days) Cost (% of income per capita)	81 87.44 8 9 1.0 0.0 127 62.77 21 247 0.2 12.0 15 90.33 4 68 8 23.8	Overall distance to frontier (DTF) score (0–100) Getting credit (rank) DTF score for getting credit (0–100) Strength of legal rights index (0–12) Depth of credit information index (0–8) Credit bureau coverage (% of adults) Credit registry coverage (% of adults) Protecting minority investors (rank) DTF score for protecting minority investors (0–100) Extent of disclosure index (0–10) Extent of director liability index (0–10) Extent of shareholder sults index (0–10) Extent of ownership and control index (0–10) Extent of corporate transparency index (0–10) X Paying taxes (rank) DTF score for paying taxes (0–100) Payments (number per year)	42 70.00 7 7 79.5 7.0 62 58.33 2 6 9 6 7 7 5 5 3	Population Trading across borders (rank) DTF score for trading across borders (0–100) Time to export Documentary compliance (hours) Border compliance (hours) Cost to export Documentary compliance (US\$) Border compliance (US\$) Time to import Documentary compliance (hours) Border compliance (hours) Cost to import Documentary compliance (buss) Border compliance (buss) Border compliance (US\$) Border compliance (US\$) Border compliance (US\$) Cost (many compliance (US\$) Enforcing contracts (rank) DTF score for enforcing contracts (0–100) Time (days) Cost (% of claim)	10,561,633 100.00 1 0 0 0 1 0 0 0 91 58.21 611 33.8
	Starting a business (rank) DTF score for starting a business (0–100) Procedures (number) Time (days) Cost (% of income per capita) Minimum capital (% of income per capita) Dealing with construction permits (rank) DTF score for dealing with construction permits (0–100) Procedures (number) Time (days) Cost (% of warehouse value) Building quality control index (0–15) Getting electricity (rank) DTF score for getting electricity (0–100) Procedures (number) Time (days)	81 87.44 8 9 1.0 0.0 127 62.77 21 247 0.2 12.0 15 90.33 4 4 68	Overall distance to frontier (DTF) score (0–100) Getting credit (rank) DTF score for getting credit (0–100) Strength of legal rights index (0–12) Depth of credit information index (0–8) Credit bureau coverage (% of adults) Credit registry coverage (% of adults) Protecting minority investors (rank) DTF score for protecting minority investors (0–100) Extent of disclosure index (0–10) Extent of disclosure index (0–10) Extent of dishareholder suits index (0–10) Extent of shareholder rights index (0–10) Extent of ownership and control index (0–10) Extent of corporate transparency index (0–10) X Paying taxes (rank) DTF score for paying taxes (0–100) Payments (number per year) Time (hours per year)	42 70.00 7 7 79.5 7.0 62 58.33 2 6 9 6 7 5 5	Population Trading across borders (rank) DTF score for trading across borders (0–100) Time to export Documentary compliance (hours) Border compliance (hours) Cost to export Documentary compliance (US\$) Border compliance (US\$) Time to import Documentary compliance (hours) Border compliance (hours) Cost to import Documentary compliance (hours) Border compliance (US\$)	10,561,633 1 100.00 1 0 0 0 1 1 0 0 0 0 91 58.21 611
~	Starting a business (rank) DTF score for starting a business (0–100) Procedures (number) Time (days) Cost (% of income per capita) Minimum capital (% of income per capita) Dealing with construction permits (rank) DTF score for dealing with construction permits (0–100) Procedures (number) Time (days) Cost (% of warehouse value) Building quality control index (0–15) Getting electricity (rank) DTF score for getting electricity (0–100) Procedures (number) Time (days) Cost (% of income per capita)	81 87.44 8 9 1.0 0.0 127 62.77 21 247 0.2 12.0 15 90.33 4 68 8 23.8	Overall distance to frontier (DTF) score (0–100) Getting credit (rank) DTF score for getting credit (0–100) Strength of legal rights index (0–12) Depth of credit information index (0–8) Credit bureau coverage (% of adults) Credit registry coverage (% of adults) Protecting minority investors (rank) DTF score for protecting minority investors (0–100) Extent of disclosure index (0–10) Extent of director liability index (0–10) Extent of shareholder sults index (0–10) Extent of ownership and control index (0–10) Extent of corporate transparency index (0–10) X Paying taxes (rank) DTF score for paying taxes (0–100) Payments (number per year)	42 70.00 7 7 79.5 7.0 62 58.33 2 6 9 6 7 7 5 5 3	Population Trading across borders (rank) DTF score for trading across borders (0–100) Time to export Documentary compliance (hours) Border compliance (hours) Cost to export Documentary compliance (US\$) Border compliance (US\$) Time to import Documentary compliance (hours) Border compliance (hours) Cost to import Documentary compliance (buss) Border compliance (buss) Border compliance (US\$) Border compliance (US\$) Border compliance (US\$) Cost (many compliance (US\$) Enforcing contracts (rank) DTF score for enforcing contracts (0–100) Time (days) Cost (% of claim)	10,561,633 100.00 1 0 0 0 1 0 0 0 91 58.21 611 33.8
~	Starting a business (rank) DTF score for starting a business (0–100) Procedures (number) Time (days) Cost (% of income per capita) Minimum capital (% of income per capita) Dealing with construction permits (rank) DTF score for dealing with construction permits (0–100) Procedures (number) Time (days) Cost (% of warehouse value) Building quality control index (0–15) Getting electricity (rank) DTF score for getting electricity (0–100) Procedures (number) Time (days) Cost (% of income per capita) Reliability of supply and transparency of tariffs index (0–8) Registering property (rank) DTF score for registering property (0–100)	81 87,44 8 9 1.0 0.0 127 62.77 21 247 0.2 12.0 15 90.33 4 68 23.8 8	Overall distance to frontier (DTF) score (0–100) Getting credit (rank) DTF score for getting credit (0–100) Strength of legal rights index (0–12) Depth of credit information index (0–8) Credit bureau coverage (% of adults) Credit registry coverage (% of adults) Protecting minority investors (rank) DTF score for protecting minority investors (0–100) Extent of disclosure index (0–10) Extent of director liability index (0–10) Extent of ownership and control index (0–10) Extent of corporate transparency index (0–10) Extent of corporate transparency index (0–10) X Paying taxes (rank) DTF score for paying taxes (0–100) Payments (number per year) Time (hours per year) Total tax and contribution rate (% of profit)	42 70.00 7 7 7 79.5 7.0 62 58.33 2 6 9 6 6 7 5 5 3 79.26 8 2 8 2 8 8 8 9 9 9 9 9 9 9 9 9 9 9 9 9	Trading across borders (rank) DTF score for trading across borders (0–100) Time to export Documentary compliance (hours) Border compliance (hours) Cost to export Documentary compliance (US\$) Border compliance (US\$) Time to import Documentary compliance (hours) Border compliance (hours) Cost to import Documentary compliance (US\$) Border compliance (US\$) Border compliance (US\$) Border compliance (US\$) Border compliance (US\$) Cost (moreover in the compliance (US\$) DTF score for enforcing contracts (0–100) Time (days) Cost (% of claim) Quality of judicial processes index (0–18) Resolving insolvency (rank) DTF score for resolving insolvency (0–100)	10,561,633 1 100.00 1 0 0 0 0 1 0 0 0 0 91 58.21 611 33.8 9.5 25 76.69
V	Starting a business (rank) DTF score for starting a business (0–100) Procedures (number) Time (days) Cost (% of income per capita) Minimum capital (% of income per capita) Dealing with construction permits (rank) DTF score for dealing with construction permits (0–100) Procedures (number) Time (days) Cost (% of warehouse value) Building quality control index (0–15) Getting electricity (rank) DTF score for getting electricity (0–100) Procedures (number) Time (days) Cost (% of income per capita) Reliability of supply and transparency of tariffs index (0–8) Registering property (rank) DTF score for gestering property (0–100) Procedures for procedures (number)	81 87,44 8 9 1.0 0.0 127 62.77 21 247 0.2 12.0 15 90.33 4 68 23.8 8	Overall distance to frontier (DTF) score (0–100) Getting credit (rank) DTF score for getting credit (0–100) Strength of legal rights index (0–12) Depth of credit information index (0–8) Credit bureau coverage (% of adults) Credit registry coverage (% of adults) Protecting minority investors (rank) DTF score for protecting minority investors (0–100) Extent of disclosure index (0–10) Extent of director liability index (0–10) Extent of ownership and control index (0–10) Extent of corporate transparency index (0–10) Extent of corporate transparency index (0–10) X Paying taxes (rank) DTF score for paying taxes (0–100) Payments (number per year) Time (hours per year) Total tax and contribution rate (% of profit)	42 70.00 7 7 7 79.5 7.0 62 58.33 2 6 9 6 6 7 5 5 3 79.26 8 2 8 2 8 8 8 9 9 9 9 9 9 9 9 9 9 9 9 9	Trading across borders (rank) DTF score for trading across borders (0–100) Time to export Documentary compliance (hours) Border compliance (hours) Cost to export Documentary compliance (US\$) Border compliance (US\$) Time to import Documentary compliance (hours) Border compliance (hours) Border compliance (hours) Border compliance (hours) Border compliance (US\$) Enforcing contracts (rank) DTF score for enforcing contracts (0–100) Time (days) Cost (% of claim) Quality of judicial processes index (0–18) Resolving insolvency (rank) DTF score for resolving insolvency (0–100) Time (years)	10,561,633 100.00 1 0 0 0 0 0 1 0 0 0 0 0 91 58.21 611 33.8 9.5 25 76.69 2.1
~	Starting a business (rank) DTF score for starting a business (0–100) Procedures (number) Time (days) Cost (% of income per capita) Minimum capital (% of income per capita) Dealing with construction permits (rank) DTF score for dealing with construction permits (0–100) Procedures (number) Time (days) Cost (% of warehouse value) Building quality control index (0–15) Getting electricity (rank) DTF score for getting electricity (0–100) Procedures (number) Time (days) Cost (% of income per capita) Reliability of supply and transparency of tariffs index (0–8) Registering property (rank) DTF score for registering property (0–100)	81 87,44 8 9 1.0 0.0 127 62.77 21 247 0.2 12.0 15 90.33 4 68 23.8 8	Overall distance to frontier (DTF) score (0–100) Getting credit (rank) DTF score for getting credit (0–100) Strength of legal rights index (0–12) Depth of credit information index (0–8) Credit bureau coverage (% of adults) Credit registry coverage (% of adults) Protecting minority investors (rank) DTF score for protecting minority investors (0–100) Extent of disclosure index (0–10) Extent of director liability index (0–10) Extent of ownership and control index (0–10) Extent of corporate transparency index (0–10) Extent of corporate transparency index (0–10) X Paying taxes (rank) DTF score for paying taxes (0–100) Payments (number per year) Time (hours per year) Total tax and contribution rate (% of profit)	42 70.00 7 7 7 79.5 7.0 62 58.33 2 6 9 6 6 7 5 5 3 79.26 8 2 8 2 8 8 8 9 9 9 9 9 9 9 9 9 9 9 9 9	Trading across borders (rank) DTF score for trading across borders (0–100) Time to export Documentary compliance (hours) Border compliance (hours) Cost to export Documentary compliance (US\$) Border compliance (US\$) Time to import Documentary compliance (hours) Border compliance (hours) Cost to import Documentary compliance (US\$) Border compliance (US\$) Border compliance (US\$) Border compliance (US\$) Border compliance (US\$) Cost (moreover in the compliance (US\$) DTF score for enforcing contracts (0–100) Time (days) Cost (% of claim) Quality of judicial processes index (0–18) Resolving insolvency (rank) DTF score for resolving insolvency (0–100)	10,561,633 1 100.00 1 0 0 0 0 1 0 0 0 0 91 58.21 611 33.8 9.5 25 76.69

DENMARK		OECD high income	ii iiidaang it ed	GNI per capita (US\$)	56,730
Ease of doing business rank (1–190)	3	Overall distance to frontier (DTF) score (0–100)	84.06	Population	5,731,118
Starting a business (rank)	34	Getting credit (rank)	42	Trading across borders (rank)	1
DTF score for starting a business (0–100)	92.50	DTF score for getting credit (0–100)	70.00	DTF score for trading across borders (0–100)	100.00
Procedures (number) Time (days)	5 3.5	Strength of legal rights index (0–12) Depth of credit information index (0–8)	8 6	Time to export Documentary compliance (hours)	1
Cost (% of income per capita)	0.2	Credit bureau coverage (% of adults)	7.4	Border compliance (hours)	0
Minimum capital (% of income per capita)	13.5	Credit registry coverage (% of adults)	0.0	Cost to export	0
★ Dealing with construction permits (rank)	1	Protecting minority investors (rank)	33	Documentary compliance (US\$) Border compliance (US\$)	0
DTF score for dealing with construction permits (0–100)	86.79	DTF score for protecting minority investors (0–100)	66.67	Time to import	
Procedures (number)	7 64	Extent of disclosure index (0–10)	7 5	Documentary compliance (hours)	1
Time (days) Cost (% of warehouse value)	1.4	Extent of director liability index (0–10) Ease of shareholder suits index (0–10)	8	Border compliance (hours) Cost to import	U
Building quality control index (0-15)	11.0	Extent of shareholder rights index (0-10)	6	Documentary compliance (US\$)	0
Getting electricity (rank)	16	Extent of ownership and control index (0–10)	5 9	Border compliance (US\$)	0
DTF score for getting electricity (0–100)	90.21	Extent of corporate transparency index (0–10)	9	Enforcing contracts (rank)	32
Procedures (number)	4	Paying taxes (rank)	8	DTF score for enforcing contracts (0–100)	68.37
Time (days) Cost (% of income per capita)	38 106.2	DTF score for paying taxes (0–100) Payments (number per year)	91.22 10	Time (days) Cost (% of claim)	485 23.3
Reliability of supply and transparency of tariffs index (0–8)	7	Time (hours per year)	130	Quality of judicial processes index (0–18)	11.0
		Total tax and contribution rate (% of profit)	24.2		
Registering property (rank)	20.00	Postfiling index (0–100)	89.06	Resolving insolvency (rank)	7
DTF score for registering property (0–100) Procedures (number)	89.88			DTF score for resolving insolvency (0–100) Time (years)	84.93 1.0
Time (days)	4			Cost (% of estate)	4.0
Cost (% of property value)	0.6			Recovery rate (cents on the dollar)	88.1
Quality of land administration index (0–30)	24.5			Strength of insolvency framework index (0–16)	12.0
Ease of doing business rank (1–190)	154	Middle East & North Africa Overall distance to frontier (DTF) score (0–100)	49.58	GNI per capita (US\$) Population	1,908 942,333
				•	
Starting a business (rank) DTF score for starting a business (0–100)	115 83.38	✓ Getting credit (rank) DTF score for getting credit (0—100)	183 5.00	Trading across borders (rank) DTF score for trading across borders (0–100)	159 51.87
Procedures (number)	7	Strength of legal rights index (0–12)	1	Time to export	
Time (days)	14	Depth of credit information index (0–8)	0	Documentary compliance (hours)	72
Cost (% of income per capita) Minimum capital (% of income per capita)	35.2 0.0	Credit bureau coverage (% of adults) Credit registry coverage (% of adults)	0.0 0.4	Border compliance (hours) Cost to export	109
William Capital (70 of income per capita)	0.0	credit registry coverage (70 or addres)	0.4	Documentary compliance (US\$)	95
✓ Dealing with construction permits (rank)	84	✓ Protecting minority investors (rank)	96	Border compliance (US\$)	944
DTF score for dealing with construction permits (0–100) Procedures (number)	68.48 17	DTF score for protecting minority investors (0–100) Extent of disclosure index (0–10)	51.67 7	Time to import Documentary compliance (hours)	50
Time (days)	111	Extent of disclosure findex (0 10)	7	Border compliance (hours)	78
Cost (% of warehouse value)	5.4	Ease of shareholder suits index (0–10)	3	Cost to import	100
Building quality control index (0–15)	11.0	Extent of shareholder rights index (0–10) Extent of ownership and control index (0–10)	6 5	Documentary compliance (US\$) Border compliance (US\$)	100 1,209
Getting electricity (rank)	169	Extent of corporate transparency index (0–10)	3	border compilance (054)	
DTF score for getting electricity (0–100) Procedures (number)	40.75 4	Paying taxes (rank)	108	Enforcing contracts (rank) DTF score for enforcing contracts (0–100)	175 34.78
Time (days)	125	DTF score for paying taxes (0–100)	68.91	Time (days)	1,025
Cost (% of income per capita)	5,979.9	Payments (number per year)	35	Cost (% of claim)	34.0
Reliability of supply and transparency of tariffs index (0–8)	0	Time (hours per year) Total tax and contribution rate (% of profit)	76 37.7	Quality of judicial processes index (0–18)	3.0
✓ Registering property (rank)	168	Postfiling index (0–100)	49.57	Resolving insolvency (rank)	73
DTF score for registering property (0–100)	42.65			DTF score for resolving insolvency (0–100)	48.32
Procedures (number) Time (days)	6 39			Time (years) Cost (% of estate)	2.3 11.0
Cost (% of property value)	12.7			Recovery rate (cents on the dollar)	37.5
Quality of land administration index (0–30)	4.5			Strength of insolvency framework index (0–16)	9.0
DOMINICA	00	Latin America & Caribbean	50.05	GNI per capita (US\$)	6,750
Ease of doing business rank (1–190)	98	Overall distance to frontier (DTF) score (0-100)	60.96	Population	73,543
Starting a business (rank) DTF score for starting a business (0–100)	67 89.29	Getting credit (rank) DTF score for getting credit (0–100)	142 30.00	Trading across borders (rank) DTF score for trading across borders (0–100)	74.26
Procedures (number)	5	Strength of legal rights index (0–12)	6	Time to export	74.20
Time (days)	. 12	Depth of credit information index (0–8)	0	Documentary compliance (hours)	12
Cost (% of income per capita) Minimum capital (% of income per capita)	15.5 0.0	Credit bureau coverage (% of adults) Credit registry coverage (% of adults)	0.0 0.0	Border compliance (hours) Cost to export	36
Millillium capital (% of income per capita)	0.0	Credit registry coverage (% or addits)	0.0	Documentary compliance (US\$)	50
Dealing with construction permits (rank)	74	Protecting minority investors (rank)	96	Border compliance (US\$)	625
DTF score for dealing with construction permits (0–100) Procedures (number)	70.07 11	DTF score for protecting minority investors (0–100) Extent of disclosure index (0–10)	51.67 4	Time to import Documentary compliance (hours)	24
Time (days)	191	Extent of disclosure findex (0 10)	8	Border compliance (hours)	39
Cost (% of warehouse value)	0.3	Ease of shareholder suits index (0-10)	8	Cost to import	
Building quality control index (0–15)	8.0	Extent of shareholder rights index (0–10) Extent of ownership and control index (0–10)	4 4	Documentary compliance (US\$) Border compliance (US\$)	50 906
Getting electricity (rank)	46	Extent of ownership and control index (0–10) Extent of corporate transparency index (0–10)	3		
DTF score for getting electricity (0–100)	82.43	Paving taxas (vanla)	77	Enforcing contracts (rank)	79
Procedures (number) Time (days)	5 61	Paying taxes (rank) DTF score for paying taxes (0–100)	77 74.91	DTF score for enforcing contracts (0–100) Time (days)	59.17 681
Cost (% of income per capita)	466.1	Payments (number per year)	37	Cost (% of claim)	36.0
Reliability of supply and transparency of tariffs index (0–8)	7	Time (hours per year)	117	Quality of judicial processes index (0–18)	11.5
Registering property (rank)	164	Total tax and contribution rate (% of profit) Postfiling index (0–100)	35.2 79.66	Resolving insolvency (rank)	132
DTF score for registering property (0–100)	43.40		. 5.00	DTF score for resolving insolvency (0–100)	34.41
Procedures (number)	5			Time (years) Cost (% of estate)	4.0
Time (days)	42			Cost (% of estate) Recovery rate (cents on the dollar)	10.0 29.1
Cost (% or property value)	13.3			Recovery rate (cents on the dollar)	29.1
Cost (% of property value) Quality of land administration index (0–30)	13.3 4.5			Strength of insolvency framework index (0–16)	6.0

✗ Change making it more difficult to do business

DOMINICAN REPUBLIC Ease of doing business rank (1–190)	99		Latin America & Caribbean Overall distance to frontier (DTF) score (0–100)	60.93	GNI per capita (US\$) Population	6,390 10,648,791
✓ Starting a business (rank)	116		Getting credit (rank)	105	Trading across borders (rank)	59
DTF score for starting a business (0–100)	83.23		DTF score for getting credit (0–100)	45.00	DTF score for trading across borders (0–100)	83.51
Procedures (number) Time (days)	7 16.5		Strength of legal rights index (0–12) Depth of credit information index (0–8)	1 8	Time to export Documentary compliance (hours)	10
Cost (% of income per capita)	14.5		Credit bureau coverage (% of adults)	68.3	Border compliance (hours)	16
Minimum capital (% of income per capita)	33.9		Credit registry coverage (% of adults)	26.4	Cost to export	15
Dealing with construction permits (rank)	62		Protecting minority investors (rank)	96	Documentary compliance (US\$) Border compliance (US\$)	15 488
DTF score for dealing with construction permits (0–100)	71.73		DTF score for protecting minority investors (0–100)	51.67	Time to import	
Procedures (number) Time (days)	15 184		Extent of disclosure index (0–10) Extent of director liability index (0–10)	5 4	Documentary compliance (hours) Border compliance (hours)	14 24
Cost (% of warehouse value)	2.8		Ease of shareholder suits index (0–10)	8	Cost to import	24
Building quality control index (0-15)	13.0		Extent of shareholder rights index (0-10)	7	Documentary compliance (US\$)	40
✓ Getting electricity (rank)	108		Extent of ownership and control index (0–10) Extent of corporate transparency index (0–10)	2 5	Border compliance (US\$)	579
DTF score for getting electricity (0–100)	64.74		Extent of corporate transparency index (0–10)	,	Enforcing contracts (rank)	136
Procedures (number)	7	×	Paying taxes (rank)	149	DTF score for enforcing contracts (0–100)	48.71
Time (days) Cost (% of income per capita)	67 248.6		DTF score for paying taxes (0–100) Payments (number per year)	57.45 7	Time (days) Cost (% of claim)	590 40.9
Reliability of supply and transparency of tariffs index (0–8)	248.0		Time (hours per year)	317	Quality of judicial processes index (0–18)	5.5
nemating of supply and dansparency of dams mack (or o)			Total tax and contribution rate (% of profit)	48.8	quanty or judicial processes mack to 107	3.3
Registering property (rank)	79		Postfiling index (0–100)	10.71	Resolving insolvency (rank)	121
DTF score for registering property (0–100)	65.67				DTF score for resolving insolvency (0–100)	37.59
Procedures (number) Time (days)	6 45				Time (years) Cost (% of estate)	3.5 38.0
Cost (% of property value)	3.4				Recovery rate (cents on the dollar)	8.9
Quality of land administration index (0–30)	14.5				Strength of insolvency framework index (0–16)	10.5
ECUADOR			Latin America & Caribbean		GNI per capita (US\$)	5,820
Ease of doing business rank (1–190)	118		Overall distance to frontier (DTF) score (0-100)	57.83	Population	16,385,068
Starting a business (rank)	168		Getting credit (rank)	105	Trading across borders (rank)	102
DTF score for starting a business (0–100)	70.50		DTF score for getting credit (0–100)	45.00	DTF score for trading across borders (0–100)	68.65
Procedures (number)	11 48.5		Strength of legal rights index (0–12) Depth of credit information index (0–8)	1 8	Time to export	24
Time (days) Cost (% of income per capita)	21.9		Credit bureau coverage (% of adults)	71.0	Documentary compliance (hours) Border compliance (hours)	24 96
Minimum capital (% of income per capita)	0.0		Credit registry coverage (% of adults)	0.0	Cost to export	30
	405			424	Documentary compliance (US\$)	140
Dealing with construction permits (rank) DTF score for dealing with construction permits (0–100)	105 66.32		Protecting minority investors (rank) DTF score for protecting minority investors (0–100)	124 46.67	Border compliance (US\$) Time to import	560
Procedures (number)	17		Extent of disclosure index (0–10)	2	Documentary compliance (hours)	120
Time (days)	132		Extent of director liability index (0-10)	5	Border compliance (hours)	24
Cost (% of warehouse value)	1.9 8.0		Ease of shareholder suits index (0–10)	6 9	Cost to import	75
Building quality control index (0–15)	8.0		Extent of shareholder rights index (0–10) Extent of ownership and control index (0–10)	3	Documentary compliance (US\$) Border compliance (US\$)	75 250
Getting electricity (rank)	85		Extent of corporate transparency index (0–10)	3	border compliance (654)	
DTF score for getting electricity (0–100)	72.16		Device of Association (Association	1.45	Enforcing contracts (rank)	75
Procedures (number) Time (days)	7 74	×	Paying taxes (rank) DTF score for paying taxes (0–100)	145 58.39	DTF score for enforcing contracts (0–100) Time (days)	59.38 523
Cost (% of income per capita)	636.1		Payments (number per year)	10	Cost (% of claim)	27.2
Reliability of supply and transparency of tariffs index (0-8)	7		Time (hours per year)	666	Quality of judicial processes index (0–18)	7.5
x Registering property (rank)	74		Total tax and contribution rate (% of profit) Postfiling index (0–100)	32.5 49.54	Resolving insolvency (rank)	157
DTF score for registering property (0–100)	66.18		rostilling linex (0=100)	43.34	DTF score for resolving insolvency (0–100)	
Procedures (number)					DTF SCORE TO DESORVITIO INSOLVENCY (0-100)	25.01
	8				Time (years)	25.01 5.3
Time (days)	8 38				Time (years) Cost (% of estate)	5.3 18.0
Cost (% of property value)	8 38 2.1				Time (years) Cost (% of estate) Recovery rate (cents on the dollar)	5.3 18.0 17.4
Cost (% of property value) Quality of land administration index (0–30)	8 38		Middle Ford O North Africa		Time (years) Cost (% of estate) Recovery rate (cents on the dollar) Strength of insolvency framework index (0–16)	5.3 18.0 17.4 5.0
Cost (% of property value) Quality of land administration index (0–30) EGYPT, ARAB REP.	8 38 2.1 16.5		Middle East & North Africa Overall distance to frontier (DTF) score (0–100)	56.22	Time (years) Cost (% of estate) Recovery rate (cents on the dollar) Strength of insolvency framework index (0–16) GNI per capita (USS)	5.3 18.0 17.4 5.0 3,460
Cost (% of property value) Quality of land administration index (0–30) EGYPT, ARAB REP. Ease of doing business rank (1–190)	8 38 2.1 16.5	_	Overall distance to frontier (DTF) score (0–100)	56.22	Time (years) Cost (% of estate) Recovery rate (cents on the dollar) Strength of insolvency framework index (0–16) GNI per capita (USS) Population	5.3 18.0 17.4 5.0 3,460 95,688,681
Cost (% of property value) Quality of land administration index (0–30) EGYPT, ARAB REP. Ease of doing business rank (1–190) Starting a business (rank)	8 38 2.1 16.5 128		Overall distance to frontier (DTF) score (0–100) Getting credit (rank)	90	Time (years) Cost (% of estate) Recovery rate (cents on the dollar) Strength of insolvency framework index (0–16) GNI per capita (USS) Population Trading across borders (rank)	5.3 18.0 17.4 5.0 3,460 95,688,681
Cost (% of property value) Quality of land administration index (0–30) EGYPT, ARAB REP. Ease of doing business rank (1–190)	8 38 2.1 16.5		Overall distance to frontier (DTF) score (0–100) Getting credit (rank) DTF score for getting credit (0–100) Strength of legal rights index (0–12)	90 50.00 2	Time (years) Cost (% of estate) Recovery rate (cents on the dollar) Strength of insolvency framework index (0–16) GNI per capita (USS) Population	5.3 18.0 17.4 5.0 3,460 95,688,681
Cost (% of property value) Quality of land administration index (0–30) EGYPT, ARAB REP. Ease of doing business rank (1–190) Starting a business (rank) DTF score for starting a business (0–100) Procedures (number) Time (days)	8 38 2.1 16.5 128 103 84.53 8.5 14.5		Overall distance to frontier (DTF) score (0–100) Getting credit (rank) DTF score for getting credit (0–100) Strength of legal rights index (0–12) Depth of credit information index (0–8)	90 50.00 2 8	Time (years) Cost (% of estate) Recovery rate (cents on the dollar) Strength of insolvency framework index (0–16) GNI per capita (USS) Population Trading across borders (rank) DIF score for trading across borders (0–100) Time to export Documentary compliance (hours)	5.3 18.0 17.4 5.0 3,460 95,688,681 170 42.23
Cost (% of property value) Quality of land administration index (0–30) EGYPT, ARAB REP. Ease of doing business rank (1–190) Starting a business (rank) DTF score for starting a business (0–100) Procedures (number) Time (days) Cost (% of income per capita)	8 38 2.1 16.5 128 103 84.53 8.5 14.5 7.4		Overall distance to frontier (DTF) score (0–100) Getting credit (rank) DTF score for getting credit (0–100) Strength of legal rights index (0–12) Depth of credit information index (0–8) Credit bureau coverage (% of adults)	90 50.00 2 8 25.3	Time (years) Cost (% of estate) Recovery rate (cents on the dollar) Strength of insolvency framework index (0–16) GNI per capita (USS) Population Trading across borders (rank) DTF score for trading across borders (0–100) Time to export Documentary compliance (hours) Border compliance (hours)	5.3 18.0 17.4 5.0 3,460 95,688,681 170 42.23
Cost (% of property value) Quality of land administration index (0–30) EGYPT, ARAB REP. Ease of doing business rank (1–190) Starting a business (rank) DTF score for starting a business (0–100) Procedures (number) Time (days)	8 38 2.1 16.5 128 103 84.53 8.5 14.5		Overall distance to frontier (DTF) score (0–100) Getting credit (rank) DTF score for getting credit (0–100) Strength of legal rights index (0–12) Depth of credit information index (0–8)	90 50.00 2 8	Time (years) Cost (% of estate) Recovery rate (cents on the dollar) Strength of insolvency framework index (0–16) GNI per capita (USS) Population Trading across borders (rank) DIF score for trading across borders (0–100) Time to export Documentary compliance (hours)	5.3 18.0 17.4 5.0 3,460 95,688,681 170 42.23
Cost (% of property value) Quality of land administration index (0–30) EGYPT, ARAB REP. Ease of doing business rank (1–190) Starting a business (rank) DTF score for starting a business (0–100) Procedures (number) Time (days) Cost (% of income per capita) Minimum capital (% of income per capita) Dealing with construction permits (rank)	8 38 2.1 16.5 128 103 84.53 8.5 14.5 7.4 0.0	V	Overall distance to frontier (DTF) score (0–100) Getting credit (rank) DTF score for getting credit (0–100) Strength of legal rights index (0–12) Depth of credit information index (0–8) Credit bureau coverage (% of adults) Credit registry coverage (% of adults) Protecting minority investors (rank)	90 50.00 2 8 25.3 7.8	Time (years) Cost (% of estate) Recovery rate (cents on the dollar) Strength of insolvency framework index (0–16) GNI per capita (USS) Population Trading across borders (rank) DTF score for trading across borders (0–100) Time to export Documentary compliance (hours) Border compliance (hours) Cost to export Documentary compliance (USS) Border compliance (USS)	5.3 18.0 17.4 5.0 3,460 95,688,681 170 42.23
Cost (% of property value) Quality of land administration index (0–30) EGYPT, ARAB REP. Ease of doing business rank (1–190) Starting a business (rank) DTF score for starting a business (0–100) Procedures (number) Time (days) Cost (% of income per capita) Minimum capital (% of income per capita) Dealing with construction permits (rank) DTF score for dealing with construction permits (0–100)	8 38 2.1 16.5 128 103 84.53 8.55 14.5 7.4 0.0 666 71.43	~	Overall distance to frontier (DTF) score (0–100) Getting credit (rank) DTF score for getting credit (0–100) Strength of legal rights index (0–12) Depth of credit information index (0–8) Credit bureau coverage (% of adults) Credit registry coverage (% of adults) Protecting minority investors (rank) DTF score for protecting minority investors (0–100)	90 50.00 2 8 25.3 7.8 81 55.00	Time (years) Cost (% of estate) Recovery rate (cents on the dollar) Strength of insolvency framework index (0–16) GNI per capita (USS) Population Trading across borders (rank) DTF score for trading across borders (0–100) Time to export Documentary compliance (hours) Border compliance (hours) Cost to export Documentary compliance (US\$) Border compliance (US\$) Border compliance (US\$) Time to import	5.3 18.0 17.4 5.0 3,460 95,688,681 170 42.23 88 48
Cost (% of property value) Quality of land administration index (0–30) EGYPT, ARAB REP. Ease of doing business rank (1–190) Starting a business (rank) DTF score for starting a business (0–100) Procedures (number) Time (days) Cost (% of income per capita) Minimum capital (% of income per capita) Dealing with construction permits (rank)	8 38 2.1 16.5 128 103 84.53 8.5 14.5 7.4 0.0	~	Overall distance to frontier (DTF) score (0–100) Getting credit (rank) DTF score for getting credit (0–100) Strength of legal rights index (0–12) Depth of credit information index (0–8) Credit bureau coverage (% of adults) Credit registry coverage (% of adults) Protecting minority investors (rank)	90 50.00 2 8 25.3 7.8	Time (years) Cost (% of estate) Recovery rate (cents on the dollar) Strength of insolvency framework index (0–16) GNI per capita (USS) Population Trading across borders (rank) DTF score for trading across borders (0–100) Time to export Documentary compliance (hours) Border compliance (hours) Cost to export Documentary compliance (USS) Border compliance (USS)	5.3 18.0 17.4 5.0 3,460 95,688,681 170 42.23 88 48
Cost (% of property value) Quality of land administration index (0–30) EGYPT, ARAB REP. Ease of doing business rank (1–190) Starting a business (rank) DTF score for starting a business (0–100) Procedures (number) Time (days) Cost (% of income per capita) Minimum capital (% of income per capita) Dealing with construction permits (rank) DTF score for dealing with construction permits (0–100) Procedures (number) Time (days) Cost (% of warehouse value)	8 38 2.1 16.5 10.5 10.5 10.5 10.5 10.5 10.5 10.5 10	V	Overall distance to frontier (DTF) score (0–100) Getting credit (rank) DTF score for getting credit (0–100) Strength of legal rights index (0–12) Depth of credit information index (0–8) Credit bureau coverage (% of adults) Credit registry coverage (% of adults) Protecting minority investors (rank) DTF score for protecting minority investors (0–100) Extent of disclosure index (0–10) Ease of shareholder suits index (0–10) Ease of shareholder suits index (0–10)	90 50.00 2 8 25.3 7.8 81 55.00 8 3	Time (years) Cost (% of estate) Recovery rate (cents on the dollar) Strength of insolvency framework index (0–16) GNI per capita (USS) Population Trading across borders (rank) DTF score for trading across borders (0–100) Time to export Documentary compliance (hours) Border compliance (nours) Cost to export Documentary compliance (US\$) Border compliance (US\$) Time to import Documentary compliance (hours) Border compliance (US\$) Time to import Documentary compliance (hours) Cost to import	5.3 18.0 17.4 5.0 3,460 95,688,681 170 42.23 88 48 100 258 265 240
Cost (% of property value) Quality of land administration index (0–30) EGYPT, ARAB REP. Ease of doing business rank (1–190) Starting a business (rank) DTF score for starting a business (0–100) Procedures (number) Time (days) Cost (% of income per capita) Minimum capital (% of income per capita) Dealing with construction permits (rank) DTF score for dealing with construction permits (0–100) Procedures (number) Time (days)	8 38 2.1 16.5 128 103 84.53 8.5 14.5 7.4 0.0 666 71.43 172	V	Overall distance to frontier (DTF) score (0–100) Getting credit (rank) DTF score for getting credit (0–100) Strength of legal rights index (0–12) Depth of credit information index (0–8) Credit bureau coverage (% of adults) Credit registry coverage (% of adults) Protecting minority investors (rank) DTF score for protecting minority investors (0–100) Extent of disclosure index (0–10) Extent of director liability index (0–10) Ease of shareholder suits index (0–10) Extent of shareholder rights index (0–10)	90 50.00 2 8 25.3 7.8 81 55.00 8 3 3	Time (years) Cost (% of estate) Recovery rate (cents on the dollar) Strength of insolvency framework index (0–16) GNI per capita (USS) Population Trading across borders (rank) DIF score for trading across borders (0–100) Time to export Documentary compliance (hours) Border compliance (hours) Cost to export Documentary compliance (US\$) Border compliance (US\$) Time to import Documentary compliance (hours) Border compliance (hours) Cost to import Documentary compliance (hours) Cost to import Documentary compliance (hours) Cost to import Documentary compliance (hours)	5.3 18.0 17.4 5.0 3,460 95,688,681 170 42.23 88 48 100 258 265 240
Cost (% of property value) Quality of land administration index (0–30) EGYPT, ARAB REP. Ease of doing business rank (1–190) Starting a business (rank) DTF score for starting a business (0–100) Procedures (number) Time (days) Cost (% of income per capita) Minimum capital (% of income per capita) Dealing with construction permits (rank) DTF score for dealing with construction permits (0–100) Procedures (number) Time (days) Cost (% of warehouse value)	8 38 2.1 16.5 10.5 10.5 10.5 10.5 10.5 10.5 10.5 10	V	Overall distance to frontier (DTF) score (0–100) Getting credit (rank) DTF score for getting credit (0–100) Strength of legal rights index (0–12) Depth of credit information index (0–8) Credit bureau coverage (% of adults) Credit registry coverage (% of adults) Protecting minority investors (rank) DTF score for protecting minority investors (0–100) Extent of disclosure index (0–10) Ease of shareholder suits index (0–10) Ease of shareholder suits index (0–10)	90 50.00 2 8 25.3 7.8 81 55.00 8 3	Time (years) Cost (% of estate) Recovery rate (cents on the dollar) Strength of insolvency framework index (0–16) GNI per capita (USS) Population Trading across borders (rank) DTF score for trading across borders (0–100) Time to export Documentary compliance (hours) Border compliance (nours) Cost to export Documentary compliance (US\$) Border compliance (US\$) Time to import Documentary compliance (hours) Border compliance (US\$) Time to import Documentary compliance (hours) Cost to import	5.3 18.0 17.4 5.0 3,460 95,688,681 170 42.23 88 48 100 258 265 240
Cost (% of property value) Quality of land administration index (0–30) EGYPT, ARAB REP. Ease of doing business rank (1–190) Starting a business (rank) DTF score for starting a business (0–100) Procedures (number) Time (days) Cost (% of income per capita) Minimum capital (% of income per capita) Dealing with construction permits (rank) DTF score for dealing with construction permits (0–100) Procedures (number) Time (days) Cost (% of warehouse value) Building quality control index (0–15) Getting electricity (rank) DTF score for getting electricity (0–100)	8 38 2.1 16.5 128 10.5 10.5 10.5 10.5 10.5 10.5 10.5 10.5	V	Overall distance to frontier (DTF) score (0–100) Getting credit (rank) DTF score for getting credit (0–100) Strength of legal rights index (0–12) Depth of credit information index (0–8) Credit bureau coverage (% of adults) Credit registry coverage (% of adults) Protecting minority investors (rank) DTF score for protecting minority investors (0–100) Extent of disclosure index (0–10) Extent of director liability index (0–10) Exse of shareholder suits index (0–10) Extent of ownership and control index (0–10) Extent of corporate transparency index (0–10)	90 50.00 2 8 25.3 7.8 81 55.00 8 3 5 7	Time (years) Cost (% of estate) Recovery rate (cents on the dollar) Strength of insolvency framework index (0–16) GNI per capita (USS) Population Trading across borders (rank) DTF score for trading across borders (0–100) Time to export Documentary compliance (hours) Border compliance (hours) Cost to export Documentary compliance (US\$) Border compliance (US\$) Time to import Documentary compliance (hours) Border compliance (hours) Cost to import Documentary compliance (hours) Border compliance (hours) Cost to import Documentary compliance (hours) Border compliance (hours) Enforcing contracts (rank)	5.3 18.0 17.4 5.0 3,460 95,688,681 170 42.23 88 48 100 258 265 240 1,000 554
Cost (% of property value) Quality of land administration index (0–30) EGYPT, ARAB REP. Ease of doing business rank (1–190) Starting a business (rank) DTF score for starting a business (0–100) Procedures (number) Time (days) Cost (% of income per capita) Minimum capital (% of income per capita) Dealing with construction permits (rank) DTF score for dealing with construction permits (0–100) Procedures (number) Time (days) Cost (% of warehouse value) Building quality control index (0–15) Getting electricity (rank) DTF score for getting electricity (0–100) Procedures (number)	8 38 2.1 16.5 128 10.5 10.5 10.5 10.5 10.5 10.5 10.5 10.5	V	Overall distance to frontier (DTF) score (0–100) Getting credit (rank) DTF score for getting credit (0–100) Strength of legal rights index (0–12) Depth of credit information index (0–8) Credit bureau coverage (% of adults) Credit registry coverage (% of adults) Protecting minority investors (rank) DTF score for protecting minority investors (0–100) Extent of disclosure index (0–10) Extent of disraeholder rights index (0–10) Extent of ownership and control index (0–10) Extent of ownership and control index (0–10) Extent of corporate transparency index (0–10) Paying taxes (rank)	90 50.00 2 8 25.3 7.8 81 55.00 8 3 3 5 7 7	Time (years) Cost (% of estate) Recovery rate (cents on the dollar) Strength of insolvency framework index (0–16) GNI per capita (USS) Population Trading across borders (rank) DIF score for trading across borders (0–100) Time to export Documentary compliance (hours) Border compliance (hours) Cost to export Documentary compliance (US\$) Border compliance (US\$) Time to import Documentary compliance (hours) Border compliance (hours) Cost to import Documentary compliance (hours) Border compliance (hours) Border compliance (hours) Ender compliance (US\$) Border compliance (US\$) Border compliance (US\$)	5.3 18.0 17.4 5.0 3.460 95,688,681 170 42.23 88 48 100 258 265 240 1,000 554
Cost (% of property value) Quality of land administration index (0–30) EGYPT, ARAB REP. Ease of doing business rank (1–190) Starting a business (rank) DTF score for starting a business (0–100) Procedures (number) Time (days) Cost (% of income per capita) Minimum capital (% of income per capita) Dealing with construction permits (rank) DTF score for dealing with construction permits (0–100) Procedures (number) Time (days) Cost (% of warehouse value) Building quality control index (0–15) Getting electricity (rank) DTF score for getting electricity (0–100) Procedures (number) Time (days)	8 38 2.1 16.5 128 103 84.53 8.5 14.5 14.5 14.5 14.5 14.5 14.5 14.5 14	V	Overall distance to frontier (DTF) score (0–100) Getting credit (rank) DTF score for getting credit (0–100) Strength of legal rights index (0–12) Depth of credit information index (0–8) Credit bureau coverage (% of adults) Credit registry coverage (% of adults) Protecting minority investors (rank) DTF score for protecting minority investors (0–100) Extent of disclosure index (0–10) Extent of director liability index (0–10) Extent of shareholder suits index (0–10) Extent of shareholder rights index (0–10) Extent of covnership and control index (0–10) Extent of covnership and control index (0–10) Extent of covnership and control index (0–10) Paying taxes (rank) DTF score for paying taxes (0–100)	90 50.00 2 8 25.3 7.8 81 55.00 8 3 3 5 7 7	Time (years) Cost (% of estate) Recovery rate (cents on the dollar) Strength of insolvency framework index (0–16) GNI per capita (USS) Population Trading across borders (rank) DTF score for trading across borders (0–100) Time to export Documentary compliance (hours) Border compliance (hours) Cost to export Documentary compliance (US\$) Border compliance (US\$) Time to import Documentary compliance (hours) Cost to import Documentary compliance (US\$) Border compliance (US\$) Forder compliance (US\$) Border compliance (US\$)	5.3 18.0 17.4 5.0 3,460 95,688,681 170 42.23 88 48 100 258 265 240 1,000 554
Cost (% of property value) Quality of land administration index (0–30) EGYPT, ARAB REP. Ease of doing business rank (1–190) Starting a business (rank) DTF score for starting a business (0–100) Procedures (number) Time (days) Cost (% of income per capita) Minimum capital (% of income per capita) Dealing with construction permits (rank) DTF score for dealing with construction permits (0–100) Procedures (number) Time (days) Cost (% of warehouse value) Building quality control index (0–15) Getting electricity (rank) DTF score for getting electricity (0–100) Procedures (number)	8 38 2.1 16.5 128 10.5 10.5 10.5 10.5 10.5 10.5 10.5 10.5	V	Overall distance to frontier (DTF) score (0–100) Getting credit (rank) DTF score for getting credit (0–100) Strength of legal rights index (0–12) Depth of credit information index (0–8) Credit bureau coverage (% of adults) Credit registry coverage (% of adults) Protecting minority investors (rank) DTF score for protecting minority investors (0–100) Extent of disclosure index (0–10) Extent of disraeholder rights index (0–10) Extent of ownership and control index (0–10) Extent of ownership and control index (0–10) Extent of corporate transparency index (0–10) Paying taxes (rank)	90 50.00 2 8 25.3 7.8 81 55.00 8 3 3 5 7 7	Time (years) Cost (% of estate) Recovery rate (cents on the dollar) Strength of insolvency framework index (0–16) GNI per capita (USS) Population Trading across borders (rank) DIF score for trading across borders (0–100) Time to export Documentary compliance (hours) Border compliance (hours) Cost to export Documentary compliance (US\$) Border compliance (US\$) Time to import Documentary compliance (hours) Border compliance (hours) Cost to import Documentary compliance (hours) Border compliance (hours) Border compliance (hours) Ender compliance (US\$) Border compliance (US\$) Border compliance (US\$)	5.3 18.0 17.4 5.0 3.460 95,688,681 170 42.23 88 48 100 258 265 240 1,000 554
Cost (% of property value) Quality of land administration index (0–30) EGYPT, ARAB REP. Ease of doing business rank (1–190) Starting a business (rank) DTF score for starting a business (0–100) Procedures (number) Time (days) Cost (% of income per capita) Minimum capital (% of income per capita) Dealing with construction permits (rank) DTF score for dealing with construction permits (0–100) Procedures (number) Time (days) Cost (% of warehouse value) Building quality control index (0–15) Getting electricity (rank) DTF score for getting electricity (0–100) Procedures (number) Time (days) Cost (% of income per capita) Reliability of supply and transparency of tariffs index (0–8)	8 38 2.1 16.5 10.5 10.5 10.5 10.5 10.5 10.5 10.5 10	~	Overall distance to frontier (DTF) score (0–100) Getting credit (rank) DTF score for getting credit (0–100) Strength of legal rights index (0–12) Depth of credit information index (0–8) Credit bureau coverage (% of adults) Credit registry coverage (% of adults) Protecting minority investors (rank) DTF score for protecting minority investors (0–100) Extent of disclosure index (0–10) Extent of director liability index (0–10) Extent of shareholder suits index (0–10) Extent of shareholder rights index (0–10) Extent of ownership and control index (0–10) Extent of corporate transparency index (0–10) Paying taxes (rank) DTF score for paying taxes (0–100) Payments (number per year) Time (hours per year) Total tax and contribution rate (% of profit)	90 50.00 2 8 25.3 7.8 81 55.00 8 3 3 5 7 7 7 167 50.67 29 392 45.3	Time (years) Cost (% of estate) Recovery rate (cents on the dollar) Strength of insolvency framework index (0–16) GNI per capita (USS) Population Trading across borders (rank) DTF score for trading across borders (0–100) Time to export Documentary compliance (hours) Border compliance (hours) Cost to export Documentary compliance (US\$) Border compliance (US\$) Time to import Documentary compliance (hours) Cost to emport Documentary compliance (bours) Border compliance (US\$) Cost to import Documentary compliance (US\$) Enforcing contracts (rank) DTF score for enforcing contracts (0–100) Time (days) Cost (% of claim) Quality of judicial processes index (0–18)	5.3 18.0 17.4 5.0 3,460 95,688,681 170 42.23 88 48 100 258 265 240 1,000 554 1,010 26.2 5.5
Cost (% of property value) Quality of land administration index (0–30) EGYPT, ARAB REP. Ease of doing business rank (1–190) Starting a business (rank) DTF score for starting a business (0–100) Procedures (number) Time (days) Cost (% of income per capita) Minimum capital (% of income per capita) Dealing with construction permits (rank) DTF score for dealing with construction permits (0–100) Procedures (number) Time (days) Cost (% of warehouse value) Building quality control index (0–15) Getting electricity (rank) DTF score for getting electricity (0–100) Procedures (number) Time (days) Cost (% of income per capita) Reliability of supply and transparency of tariffs index (0–8) **Registering property (rank)	8 38 2.1 16.5 16.5 128 16.5 14.5 7.4 0.0 666 71.43 19 17.2 1.9 14.0 89 71.24 5 5 33 324.7 3	~	Overall distance to frontier (DTF) score (0–100) Getting credit (rank) DTF score for getting credit (0–100) Strength of legal rights index (0–12) Depth of credit information index (0–8) Credit bureau coverage (% of adults) Credit registry coverage (% of adults) Protecting minority investors (rank) DTF score for protecting minority investors (0–100) Extent of disclosure index (0–10) Extent of disclosure index (0–10) Extent of shareholder rights index (0–10) Extent of ownership and control index (0–10) Extent of corporate transparency index (0–10) Paying taxes (rank) DTF score for paying taxes (0–100) Payments (number per year) Time (hours per year)	90 50.00 2 8 25.3 7.8 81 55.00 8 3 3 5 7 7 167 50.67 29 392	Time (years) Cost (% of estate) Recovery rate (cents on the dollar) Strength of insolvency framework index (0–16) GNI per capita (USS) Population Trading across borders (rank) DTF score for trading across borders (0–100) Time to export Documentary compliance (hours) Border compliance (hours) Cost to export Documentary compliance (US\$) Border compliance (US\$) Time to import Documentary compliance (hours) Cost to import Documentary compliance (hours) Border compliance (hours) Cost to import Documentary compliance (hours) Border compliance (hours) Cost to import Documentary compliance (US\$) Border compliance (US\$) Border compliance (US\$) Border compliance (US\$) Cost (% of claim) Quality of judicial processes index (0–18) Resolving insolvency (rank)	5.3 18.0 17.4 5.0 3,460 95,688,681 170 42.23 88 48 100 258 265 240 1,000 554 160 42.75 1,010 26.2 5.5
Cost (% of property value) Quality of land administration index (0–30) EGYPT, ARAB REP. Ease of doing business rank (1–190) Starting a business (nank) DTF score for starting a business (0–100) Procedures (number) Time (days) Cost (% of income per capita) Minimum capital (% of income per capita) Dealing with construction permits (rank) DTF score for dealing with construction permits (0–100) Procedures (number) Time (days) Cost (% of warehouse value) Building quality control index (0–15) Getting electricity (rank) DTF score for getting electricity (0–100) Procedures (number) Time (days) Cost (% of income per capita) Reliability of supply and transparency of tariffs index (0–8)	8 38 2.1 16.5 10.5 10.5 10.5 10.5 10.5 10.5 10.5 10	V	Overall distance to frontier (DTF) score (0–100) Getting credit (rank) DTF score for getting credit (0–100) Strength of legal rights index (0–12) Depth of credit information index (0–8) Credit bureau coverage (% of adults) Credit registry coverage (% of adults) Protecting minority investors (rank) DTF score for protecting minority investors (0–100) Extent of disclosure index (0–10) Extent of director liability index (0–10) Extent of shareholder suits index (0–10) Extent of shareholder rights index (0–10) Extent of ownership and control index (0–10) Extent of corporate transparency index (0–10) Paying taxes (rank) DTF score for paying taxes (0–100) Payments (number per year) Time (hours per year) Total tax and contribution rate (% of profit)	90 50.00 2 8 25.3 7.8 81 55.00 8 3 3 5 7 7 7 167 50.67 29 392 45.3	Time (years) Cost (% of estate) Recovery rate (cents on the dollar) Strength of insolvency framework index (0–16) GNI per capita (USS) Population Trading across borders (rank) DTF score for trading across borders (0–100) Time to export Documentary compliance (hours) Border compliance (hours) Cost to export Documentary compliance (US\$) Border compliance (US\$) Time to import Documentary compliance (hours) Cost to emport Documentary compliance (bours) Border compliance (US\$) Cost to import Documentary compliance (US\$) Enforcing contracts (rank) DTF score for enforcing contracts (0–100) Time (days) Cost (% of claim) Quality of judicial processes index (0–18)	5.3 18.0 17.4 5.0 3,460 95,688,681 170 42.23 88 48 100 258 265 240 1,000 554 1,010 26.2 5.5
Cost (% of property value) Quality of land administration index (0–30) EGYPT, ARAB REP. Ease of doing business rank (1–190) Starting a business (rank) DTF score for starting a business (0–100) Procedures (number) Time (days) Cost (% of income per capita) Minimum capital (% of income per capita) Dealing with construction permits (rank) DTF score for dealing with construction permits (0–100) Procedures (number) Time (days) Cost (% of warehouse value) Building quality control index (0–15) Getting electricity (rank) DTF score for getting electricity (0–100) Procedures (number) Time (days) Cost (% of income per capita) Reliability of supply and transparency of tariffs index (0–8) X Registering property (rank) DTF score for registering property (0–100) Procedures (number) Time (days)	8 38 2.1 16.5 16.5 128 16.5 14.5 7.4 0.0 666 71.43 19 17.2 1.9 14.0 89 71.24 5 53 324.7 3 119 55.50 8 8 75	~	Overall distance to frontier (DTF) score (0–100) Getting credit (rank) DTF score for getting credit (0–100) Strength of legal rights index (0–12) Depth of credit information index (0–8) Credit bureau coverage (% of adults) Credit registry coverage (% of adults) Protecting minority investors (rank) DTF score for protecting minority investors (0–100) Extent of disclosure index (0–10) Extent of director liability index (0–10) Extent of shareholder suits index (0–10) Extent of shareholder rights index (0–10) Extent of ownership and control index (0–10) Extent of corporate transparency index (0–10) Paying taxes (rank) DTF score for paying taxes (0–100) Payments (number per year) Time (hours per year) Total tax and contribution rate (% of profit)	90 50.00 2 8 25.3 7.8 81 55.00 8 3 3 5 7 7 7 167 50.67 29 392 45.3	Time (years) Cost (% of estate) Recovery rate (cents on the dollar) Strength of insolvency framework index (0–16) GNI per capita (USS) Population Trading across borders (rank) DTF score for trading across borders (0–100) Time to export Documentary compliance (hours) Border compliance (hours) Cost to export Documentary compliance (US\$) Border compliance (US\$) Time to import Documentary compliance (hours) Cost to export Documentary compliance (US\$) Border compliance (Hours) Cost to import Documentary compliance (hours) Cost to import Documentary compliance (US\$) Border compliance (US\$) Border compliance (US\$) Border compliance (US\$) Border compliance (US\$) Enforcing contracts (rank) DTF score for enforcing contracts (0–100) Time (days) Cost (% of claim) Quality of judicial processes index (0–18) Resolving insolvency (rank) DTF score for resolving insolvency (0–100) Time (years) Cost (% of estate)	5.3 18.0 17.4 5.0 3,460 95,688,681 170 42.23 88 48 100 258 265 240 1,000 554 160 42.75 1,010 26.2 5.5
Cost (% of property value) Quality of land administration index (0–30) EGYPT, ARAB REP. Ease of doing business rank (1–190) Starting a business (rank) DTF score for starting a business (0–100) Procedures (number) Time (days) Cost (% of income per capita) Minimum capital (% of income per capita) Dealing with construction permits (rank) DTF score for dealing with construction permits (0–100) Procedures (number) Time (days) Cost (% of warehouse value) Building quality control index (0–15) Getting electricity (rank) DTF score for getting electricity (0–100) Procedures (number) Time (days) Cost (% of income per capita) Reliability of supply and transparency of tariffs index (0–8) Registering property (rank) DTF score for registering property (0–100) Procedures (number)	8 38 38 2.1 16.5 10.5 10.5 10.5 10.5 10.5 10.5 10.5 10	~	Overall distance to frontier (DTF) score (0–100) Getting credit (rank) DTF score for getting credit (0–100) Strength of legal rights index (0–12) Depth of credit information index (0–8) Credit bureau coverage (% of adults) Credit registry coverage (% of adults) Protecting minority investors (rank) DTF score for protecting minority investors (0–100) Extent of disclosure index (0–10) Extent of director liability index (0–10) Extent of shareholder suits index (0–10) Extent of shareholder rights index (0–10) Extent of ownership and control index (0–10) Extent of corporate transparency index (0–10) Paying taxes (rank) DTF score for paying taxes (0–100) Payments (number per year) Time (hours per year) Total tax and contribution rate (% of profit)	90 50.00 2 8 25.3 7.8 81 55.00 8 3 3 5 7 7 7 167 50.67 29 392 45.3	Time (years) Cost (% of estate) Recovery rate (cents on the dollar) Strength of insolvency framework index (0–16) GNI per capita (USS) Population Trading across borders (rank) DIF score for trading across borders (0–100) Time to export Documentary compliance (hours) Border compliance (hours) Cost to export Documentary compliance (US\$) Border compliance (US\$) Border compliance (Hours) Cost to export Documentary compliance (hours) Border compliance (US\$) Border compliance (Hours) Cost to import Documentary compliance (hours) Border compliance (US\$) Enforcing contracts (rank) DIF score for enforcing contracts (0–100) Time (days) Cost (% of claim) Quality of judicial processes index (0–18) Resolving insolvency (rank) DIF score for resolving insolvency (0–100) Time (years)	5.3 18.0 17.4 5.0 3,460 95,688,681 170 42.23 88 48 100 258 265 240 1,000 554 160 42,75 1,010 26.2 5.5 115 38.89 2.5

Section Processing (content) 7.8 Section 7.8 Secti		EL SALVADOR Ease of doing business rank (1–190)	73		Latin America & Caribbean Overall distance to frontier (DTF) score (0–100)	66.42	GNI per capita (US\$) Population	3,920 6,344,722
Difference for transing a business (24-10-10) 20-10-10-10-10-10-10-10-10-10-10-10-10-10								
Production interest interest 9 Secretary registers designed in place (2011) 1 1 1 1 1 1 1 1 1								43
Time for any								89.29
Cost 19 of comp ex cacto)								9
December								30
Declaring with construction permits (Carlo) 6018 5019 101		Minimum capital (% of income per capita)	2.5		Credit registry coverage (% of adults)	28.6		
Dif sour for freeding with convolution permit (D-10) 0.16								50
Processes jumined: 22 Sent of discover single (0-10) 3 Documents organizate (bord) Building coally control rinder (6-13) 10 East of of discretis shiply rinder (1-10) 10 Documents organizate (bord) 10 East of discover shiply rinder (1-10) 10 Documents organizate (bord) 10 East of discover shiply rinder (1-10) 10 Documents organizate (bord) 10 East of discover shiply rinder (1-10) 10 Documents organizate (bord) 10 East of discovers shiply rinder (1-10) 10 Documents organizate (bord) 10 East of discovers shiply rinder (1-10) 10 East of discovers shiply rinder	~							128
Earnet defaults and any analyst control index of 1-10 10 10 10 10 10 10 10								13
Coor For Americans and Coordinates 5.2 Ease of International Index (1-10) 7.2 Control to provide producting (1-10) 7.2 Control to provide (1-10) 7.2 Control								36
Cart No of income per capital price (%) 1.00						7		
Description percentage processing (p-100) 7.14 7.25 7.15		Building quality control index (0–15)	10.0			6		67
Discrete the specified periodic philip (1-10) 71,40		Cattle and a state to (and)	00			1	Border compliance (US\$)	128
Processors furnished 7	~				Extent of corporate transparency index (U=10)	ь	Enforcing contracts (rank)	105
Time (dept)				V	Paving taxes (rank)	61		55.20
Rediction of protecting with strangeworthy family of supply and trangeworthy family of the strain of								786
Total Las and contribution are (% lef property (arxiv) 49-54 54-			502.0		Payments (number per year)			19.2
Partiting index (P-100) F-22		Reliability of supply and transparency of tariffs index (0–8)	6				Quality of judicial processes index (0–18)	7.5
Dif Source for registering property (0-100) 6.7.52		Paristonian managements (mall)	CO				D k.d d (1)	0.4
Procedure (number) 31 1 1 1 1 1 1 1 1					Postfiling index (0–100)	49.54		84
Time (days)								45.69
Cost (% of property value) Cost (% of property value) Cost (% of property value) Sate (with red deal) Sate (% of property value) Sate (% of property								3.5 12.0
Quality faired administration index (0-10) 13.5								32.6
EQUIATORIAL CULINE Sub-Shazon Africa Solid place and includes and k(1-90) 173 Overall distance to fontier (DTF) score (0-100) 41.65 Population 122.14 Diff score for starting a business (ank) 132 Getting credit (ank) 132 Trading across borders (ank) 133 Trading across borders (ank) 134 Trading across borders (9.0
Starting a business rank (1-199) 173 Overall distance to frontier (DTF) score (0-100) 4.166 Population 1,221,4		<u> </u>			Sub-Saharan Africa		,	6,550
Variage a business (anix) 182 Diff score for stanting a business (anix) 54.96 Diff score for stanting a business (anix) 54.96 Diff score for stanting a business (anix) 54.96 Diff score for stanting a business (anix) 33.2 Cost (% of nome per optia) 103.4 Cost (% of nome per optia) 118.5 Cost (% of nome per optia) 12.5 Cost (173			41.66		1,221,490
OFF score for Stanting a Business (0-100) 54.96							•	
Procedures (number)	~							174
Depth of credit information index (0-8) 2 Decumentary compliance (flours) 1								32.05
Credit burses or ceptage 10.3.4 Credit burses or coverage (% of adults) 0.0 Credit burses or coverage (% of adults)								154
Dealing with construction permits (rank) 160 161 162								132
Dealing with construction permits (rank) 160 Diff score for dealing with construction permits (0-100) 54.95 Diff score for protecting minority investors (0-100) 40.00 Time to import								132
DIF sock for dealing with construction permits (0-100) 5.4 ps								85
Procedures (number) 13								760
Time (days)								
Cost (% of varehouse value)								240
Bauliding quality control index (0-15) 1.0 Extent of Abareholder rights index (0-10) 4 Documentary compliance (USS) 9								240
Extent of cownership and control index (0-10) 3 a Boader compliance (US) 9								70
Extent of corporate transparency index (0—10) 4 2 2 4 2 4 2 4 2 4 2 4 2 4 2 4 4		building quality control mack (6-15)	1.0					985
Procedures (number) 10		Getting electricity (rank)	146				, , , , , , , , , , , , , , , , , , , ,	
Time (days) Cost (% of income per capita) Reliability of supply and transparency of tariffs index (0-8) Reliability of supply and transparency of tariffs index (0-8) Reliability of supply and transparency of tariffs index (0-8) Registering property (rank) DIF score for registering property (rank) DIF score for registering property (rank) DIF score for registering property (rank) Cost (% of property value) 12.5 Recovery rate (cents on the dollar) Cost (% of property value) 12.5 Recovery rate (cents on the dollar) Strength of insolvency framework index (0-16) Recovery rate (cents on the dollar) Strength of insolvency framework index (0-16) Recovery rate (cents on the dollar) Strength of insolvency framework index (0-16) Recovery rate (cents on the dollar) Strength of insolvency framework index (0-16) Recovery rate (cents on the dollar) Strength of insolvency framework index (0-16) Recovery rate (cents on the dollar) Strength of insolvency framework index (0-16) Recovery rate (cents on the dollar) Strength of insolvency framework index (0-16) Recovery rate (cents on the dollar) Strength of insolvency framework index (0-16) Recovery rate (cents on the dollar) Strength of insolvency framework index (0-16) Recovery rate (cents on the dollar) Strength of insolvency framework index (0-16) Recovery rate (cents on the dollar) Strength of insolvency framework index (0-10) Strength of insolvency framework index (0-10) Recover rate of starting a business (on the dollar) Strength of insolvency framework index (0-10) Recover rate of starting a business of the dollar) Strength of insolvency framework index (0-10) Recover rate of starting a business (on the dollar) Strength of insolvency framework index (0-10) Recover rate of starting a business (on the dollar) Strength of insolvency framework index (0-10) Recover rate of starting a business (on the dollar) Recover rate of starting a business (on the dollar) Recover rate								104
Cost (% of income per capital) Registering property (rank) DIF score for registering property (0-100) A4.45 Procedures (number) 12.5 Quality of judicial processes index (0-18) 15. Starring a business rank (1-190) 188 Ease of doing business rank (1-190) 189 Overall distance to frontier (DTF) score for registering property (ank) DIF score for registering part (certification) 180 Develous (number) 180 Overall distance to frontier (DTF) score for for starting a business (ank) DIF score for starting a business (ank) DIF score for starting a business (ank) DIF score for fedeling with construction permits (ank) DIF								55.25
Registering property (rank) DTF score for registering property (bell to the control of the contr								475 19.5
Registering property (rank) DIF score for registering property (0-100) 44.45 ITIME (days) Cost (% of property value) Cost (% of income per capita) Cost (% of income per capita) Cost (% of income per capita) Cost (% of wavehouse value) Cost (% of varehouse value) Cost (% of wavehouse value) Cost (% of wavehouse value) Cost (% of wavehouse value) Cost (% of varehouse value) Cost (% of va								3.0
Registering property (rank) DIF score for registering property (70–100) 44.45 Procedures (number) 6 Time (days) Cost (% of property value) 12.5 Quality of land administration index (0–30) 4.0 Sub-Saharan Africa Cost (% of property value) Quality of land administration index (0–30) 4.0 Sub-Saharan Africa GNI per capita (USS) 8 Starting a business (rank) DIF score for starting a business (ank) DIF score for starting a business (0–100) 5.0660 DIF score for starting a business (0–100) Frocedures (number) 13 Strength of lines oberony framework index (0–16) 13 Strength of lines oberony framework index (0–16) Getting credit (rank) DIF score for starting a business (0–100) DIF score for dealing with construction permits (rank) DIF score for dealing with construction permits (rank) DIF score for dealing with construction permits (nank) DIF score for dealing with construction permits (nank) DIF score for dealing with construction permits (0–100) DIF score for		reclassify of supply and dansparency of tarins index (o. o,	·				quality of judicial processes mack to "roy	5.0
Procedures (number) 6 Time (spars) 23 Cost (% of property value) 23 Cost (% of property value) 12.5 Cost (% of property (value) 12.5 Cost (% of estate) 12.5		Registering property (rank)	162				Resolving insolvency (rank)	168
Time (days) Cost (% of property value) 12.5 Quality of land administration index (0–30) 4.0 ERITREA Ease of doing business rank (1–190) 189 Overall distance to frontier (DTF) score (0–100) 22.87 Population Strength of insolvency framework index (0–16) 5,669,8 Starting a business (ank) Diff score for starting a business (ank) Procedures (number) 13 Strength of legal rights index (0–10) 0.00 Procedures (number) 13 Strength of legal rights index (0–10) 0.00 Diff score for getting credit (0–100) 0.00 Diff score for trading across borders (ank) Diff score for getting credit (0–100) 0.00 Diff score for trading across borders (onk) 0.00 Diff score for getting credit (0–100) 0.00 Diff score for getting credit (0–100) 0.00 Diff score for dealing with construction permits (onk) 0.01 Diff score for dealing with construction permits (onk) 0.00 Diff score for dealing with construction permits (onk) 0.00 Diff score for dealing with construction permits (onk) 0.00 Diff score for getting electricity (one) 0.00 Diff score for protecting minority investors (ank) 0.00 Diff score for getting electricity (one) 0.								0.00
Cost (% of property value) Quality of land administration index (0–30) 4.0 ERITREA Ease of doing business rank (1–190) 189 Overall distance to frontier (DTF) score (0–100) 22.87 Population 5,869,8 Starting a business (rank) DTF score for starting a business (0–100) 184 Getting credit (rank) DTF score for starting a business (0–100) 185 Starting a business (rank) DTF score for starting a business (0–100) 186 Getting credit (rank) DTF score for getting credit (0–100) 187 Cost (% of income per capita) 188 Depth of credit information index (0–8) DEaling with construction permits (rank) DTF score for dealing with construction permits (0–100) DTF score for getting permits (0–100) DTF score for getting permits (0–100) DTF score for getting permits (0–10								no practice
Quality of land administration index (0–30) 4.0 ERITREA Ease of doing business rank (1–190) 189 Overall distance to frontier (DTF) score (0–100) 22.87 Population 5,869,8 Starting a business (rank) 184 DTF score for starting a business (0–100) 50.60 Procedures (number) 13 Strength of legal rights index (0–12) 0 17 ime to export 17 ime (days) 84 Dealing with construction permits (rank) 118.5 Dealing with construction permits (rank) 118.5 DF score for dealing with construction permits (o–100) 0.00 Procedures (number) 187 DF score for dealing with construction permits (o–100) 0.00 Procedures (number) 187 DF score for dealing with construction permits (o–100) 0.00 Procedures (number) 187 DF score for dealing with construction permits (o–100) 0.00 Procedures (number) 187 DF score for getting credit (0–100) 31 Getting electricity (rank) 187 DF score for getting credit (o–100) 31 Strength of insolvency framework index (0–16) 0.00 DF score for getting credit (p–100) 0.00 DF score for getting credit (p–100) 0.00 Extent of disclosure index (0–10) 3 3 DF score for getting across borders (rank) 11 DF score for protecting minority investors (o–100) 0.00 DF score for getting credit (p–100) 0.00 DF score for getting credit (p–100) 0.00 Extent of disclosure index (0–10) 3 3 DF score for protecting minority investors (0–100) 31 Fetting days) no practice 10 score for dealing with construction permits (p–100) 0.00 Extent of disclosure index (0–10) 3 3 DF score for getting electricity (rank) 187 DF score for getting electricity (rank) 197 DF score for getting rank 197 DF score for getting rank 197 DF score for getting rank 197 DF score for								no practice
Ease of doing business rank (1–190) 189 Overall distance to frontier (DTF) score (0–100) 22.87 Population 5,869,8 Starting a business (rank) DTF score for starting a business (0–100) 5,060 Procedures (number) 133 Strength of legal rights index (0–12) 0 0 0.00 Time to export 1 0 0 0.00 Time to export 1 0 0 0 0 0 0 0 0 0 0 0 0 0 0 0 0 0 0 0								0.0 0.0
Starting a business (rank) 184 Getting credit (rank) 186 DTF score for starting a business (policy (policy) 189 Getting credit (rank) 186 DTF score for starting a business (policy (policy) 189 DTF score for getting credit (policy) 180 DTF score for starting a business (policy) 180 DTF score for getting credit (policy) 180 DTF score for getting a dusiness (policy) 180 DTF score for getting a dusiness (policy) 180 DTF score for getting credit (policy) 180 DTF score for getting a dusiness (policy) 180 DTF score for dealing with construction permits (policy) 180 DPF score for dealing with construction permits (policy) 180 DPF score for dealing with construction permits (policy) 180 DPF score for getting dealing with construction permits (policy) 180 DPF score for protecting minority investors (policy) 180 DPF score for policy (policy) 180 DPF score for protecting minority investors (policy) 180 DPF score for policy (policy)			4.0				, , , , , , , , , , , , , , , , , , , ,	
Starting a business (rank) DTF score for starting a business (0-100) Procedures (number) 13 Strength of legal rights index (0-12) On Time (days) All Minimum capital (% of income per capita) Dealing with construction permits (0-100) Procedures (number) Documentary compliance (luS\$) no practice Building quality control index (0-15) Outper (0-10) Dealing with construction permits (0-100) DIF score for getting index (0-10) Extent of disclosure index (0-10) Extent of disclosure index (0-10) Extent of shareholder rights index (0-10) Extent of shareholder rights index (0-10) Extent of shareholder rights index (0-10) Extent of corporate transparency index (0-10) Extent of unmer or partice Paying taxes (nank) DIF score for getting electricity (0-100) DIF score for paying taxes (0-100) Procedures (number) Time (days) DIF score for resistering property (rank) DIF score for protecting minority investors (fank) DIF score for protecting minority investors (fank) DIF score for protecting minority investors (fank) DIF score for getting electricity (0-100) Documentary compliance (lusts) no practice Extent of disclosure index (0-10) Extent of idisclosure index (0-10) Extent of corporate			100			22.07		823
DTF score for starting a business (0–100) 50.60 Procedures (number) 13 Strength of legal rights index (0–12) 0 Time to export Time (days) 84 Depth of credit information index (0–8) 0 Documentary compliance (hours) no pract Dealing with construction permits (rank) 185 DTF score for getting (edit) (0–10) 0.00 Procedures (number) no practice Building quality control index (0–15) 0.00 Procedures (number) no practice Cost (% of income per capita) no practice Cost (% of income per capita) 187 DTF score for getting electricity (rank) 187 DTF score for getting electricity (rank) 187 DTF score for getting electricity (nank) 187 DTF score for getting electricity (nank) 187 DTF score for getting electricity (nank) 178 DTF score for getting property (rank) 178 DTF score for registering property (rank) 178 DTF score for registering property (rank) 178 DTF score for registering property (nank) 178 DTF score for registering property (number)		Ease of doing business rank (1–190)	189		Overall distance to frontier (DTF) score (0–100)	22.87	ropulation	2,809,809
Procedures (number) Time (days) 84 Depth of reddit information index (0-12) 85 Depth of reddit information index (0-12) 86 Depth of reddit information index (0-12) 87 Dealing with construction permits (rank) 88 Depth of reddit information index (0-12) 89 Dealing with construction permits (rank) 80 Dealing with construction permits (rank) 81 Protecting minority investors (rank) 82 Protecting minority investors (rank) 83 DTF score for dealing with control index (0-15) 84 Depth of credit information index (0-10) 85 DTF score for dealing with construction permits (0-100) 86 DTF score for dealing with construction permits (0-100) 80 Protecting minority investors (rank) 81 DTF score for dealing with construction permits (0-100) 80 DTF score for getting electricity (rank) 81 DTF score for getting electricity (rank) 81 DTF score for getting electricity (0-100) 82 Payments (number) 83 DTF score for getting electricity (0-100) 84 DEPth of credit information index (0-10) 85 DECEMBER 1 DECEMBER 2								189
Time (days) 84 Depth of credit information index (0–8) 0 Documentary compliance (hours) no pract Cost (% of income per capita) 27.0 Credit bureau coverage (% of adults) 0.0 Border compliance (hours) no pract Dealing with construction permits (rank) 118.5 Credit registry coverage (% of adults) 0.0 Cost to export Documentary compliance (US\$) no pract Documentary compliance (hours) no pract								0.00
Cost (% of income per capita) 27.0 Credit bureau coverage (% of adults) 0.0 Border compliance (hours) no pract finding with construction permits (rank) 186 DTF score for protecting minority investors (rank) 172 Border compliance (US\$) no practice (adys) no practice Building quality control index (0–15) 0.0 Extent of shareholder rights index (0–10) 3 Border compliance (US\$) no practice (adys) no practice Extent of shareholder rights index (0–10) 5 Documentary compliance (hours) no practice (adys) no practice Building quality control index (0–15) 0.0 Extent of shareholder rights index (0–10) 5 Documentary compliance (hours) no practice (asse of shareholder rights index (0–10) 5 Documentary compliance (hours) no practice (base of shareholder rights index (0–10) 5 Documentary compliance (hours) no practice (asse of shareholder rights index (0–10) 5 Documentary compliance (hours) no practice (base of shareholder rights index (0–10) 5 Documentary compliance (hours) no practice (base of shareholder rights index (0–10) 5 Documentary compliance (hours) no practice (base of shareholder rights index (0–10) 5 Documentary compliance (hours) no practice (base of shareholder rights index (0–10) 5 Documentary compliance (hours) no practice (base of shareholder rights index (0–10) 3 Border compliance (hours) no practice (base of shareholder rights index (0–10) 3 Border compliance (US\$) no practice (base of shareholder rights index (0–10) 3 Border compliance (US\$) no practice (base of shareholder rights index (0–10) 3 Border compliance (US\$) no practice (base of shareholder rights index (0–10) 3 Border compliance (US\$) no practice (base of shareholder rights index (0–10) 3 Border compliance (US\$) no practice (base of shareholder rights index (0–10) 3 Border compliance (US\$) no practice (base of shareholder rights index (0–10) 3 Border compliance (US\$) no practice (base of shareholder rights index (0–10) 3 Border compliance (US\$) no practice (base of shareholder rights index (0–10) 3 Border compliance (US\$) no practice (base of s								no practice
Minimum capital (% of income per capita) 118.5 Credit registry coverage (% of adults) 0.0 Cost to export Documentary compliance (US\$) no practice protecting minority investors (rank) Procedures (number) Time (days) Cost (% of warehouse value) Building quality control index (0–15) DTF score for getting electricity (rank) DTF score for getting electricity (rank) Time (days) DTF score for getting electricity (rank) Procedures (number) Time (days) DTF score for practice steen of ownership and control index (0–10) Procedures (number) Time (days) DTF score for protecting minority investors (rank) DTF score for protecting minority investors (0–100) DTF score for protecting minority investors (0–100) Socumentary compliance (hours) no practice steen of director liability index (0–10) Extent of shareholder rights index (0–10) Extent of shareholder rights index (0–10) Extent of ownership and control index (0–10) Extent of ownership and control index (0–10) DTF score for getting electricity (rank) DTF score for getting electricity (rank) DTF score for getting electricity (0–100) Procedures (number) Time (days) DTF score for patches (patches (
Dealing with construction permits (rank) 186 DTF score for dealing with construction permits (0-100) 0.00 DTF score for protecting minority investors (0-100) 31.67 Procedures (number) no practice Time (days) no practice Building quality control index (0-15) 0.0 Extent of director liability index (0-10) 5 Cost (% of warehouse value) no practice Ease of shareholder rights index (0-10) 5 Documentary compliance (hours) no practice Extent of director liability index (0-10) 5 Cost (import Documentary compliance (hours) no practice Extent of director liability index (0-10) 5 Cost (import Documentary compliance (hours) no practice Extent of director liability index (0-10) 5 Documentary compliance (hours) no practice Extent of shareholder rights index (0-10) 3 Border compliance (US\$) no practice Extent of ownership and control index (0-10) 3 Border compliance (US\$) no practice Extent of ownership and control index (0-10) 3 Border compliance (US\$) no practice Time (days) no practice Or practice Paying taxes (ank) 11 DTF score for getting electricity (rank) 12 Extent of corporate transparency index (0-10) 3 Border compliance (US\$) no practice Extent of ownership and control index (0-10) 3 Border compliance (US\$) no practice Extent of ownership and control index (0-10) 3 Border compliance (US\$) no practice Extent of ownership and control index (0-10) 3 Border compliance (US\$) no practice Extent of ownership and control index (0-10) 3 Border compliance (US\$) no practice Extent of ownership and control index (0-10) 3 Border compliance (hours) no practice Extent of director liability index (0-10) 3 Border compliance (US\$) no practice Extent of director liability index (0-10) 3 Border compliance (US\$) no practice Extent of director liability index (0-10) 3 Border compliance (US\$) no practice (and the provided index (0-10) 3 Border compliance (US\$) no practice (and the provided index (0-10) 3 Border compliance (US\$) no practice (and the provided index (0-10) 3 Border compliance (US\$) no practice (and the provided index (0-10) 3								no practice
Dealing with construction permits (rank) 186 DTF score for protecting minority investors (rank) 172 DTF score for dealing with construction permits (0–100) 0.00 DTF score for protecting minority investors (0–100) 31.67 Time to import Time (days) no practice Time (days) no practice Cost (% of warehouse value) no practice Base of shareholder suits index (0–10) 5 Cost to import Getting electricity (rank) 187 Extent of ownership and control index (0–10) 3 Border compliance (hours) no practice Ease of shareholder suits index (0–10) 5 Cost to import Extent of ownership and control index (0–10) 3 Border compliance (hours) no practice Ease of shareholder suits index (0–10) 5 Cost to import Extent of ownership and control index (0–10) 3 Border compliance (US\$) no practice Invested of Shareholder suits index (0–10) 3 Border compliance (US\$) no practice Invested of Shareholder suits index (0–10) 3 Border compliance (US\$) no practice Invested of Shareholder suits index (0–10) 3 Border compliance (US\$) no practice Invested of Shareholder suits index (0–10) 3 Border compliance (US\$) no practice Invested of Shareholder suits index (0–10) 3 Border compliance (US\$) no practice Invested of Shareholder suits index (0–10) 3 Border compliance (US\$) no practice Invested of Shareholder suits index (0–10) 3 Border compliance (US\$) no practice Invested of Shareholder suits index (0–10) 3 Border compliance (US\$) no practice Invested of Shareholder suits index (0–10) 3 Border compliance (US\$) no practice Invested of Shareholder suits index (0–10) 3 Border compliance (US\$) no practice Invested of Shareholder suits index (0–10) 3 Border compliance (US\$) no practice Invested of Shareholder suits index (0–10) 3 Border compliance (US\$) no practice Invested of Shareholder suits index (0–10) 3 Border compliance (US\$) no practice Invested of Shareholder suits index (0–10) Shareholder suits		(,				0.0	Documentary compliance (US\$)	no practice
Procedures (number) no practice Time (days) no practice Building quality control index (0—10) 1 3 Documentary compliance (hours) no pract Cost (% of warehouse value) no practice Base of shareholder suits index (0—10) 5 Cost to import Documentary compliance (hours) no practice Extent of director liability index (0—10) 5 Cost to import Documentary compliance (hours) no practice Extent of shareholder rights index (0—10) 5 Documentary compliance (US\$) no practice Extent of ownership and control index (0—10) 3 Border compliance (US\$) no practice Time (days) no practice Paying taxes (sank) 148 DIF score for getting electricity (rank) no practice Time (days) no practice Cost (% of income per capita) no practice Reliability of supply and transparency of tariffs index (0—8) 178 DIF score for registering property (rank) 78 DIF score for registering property (rank) 198.7 DIF score for resolving insolvency (rank) 198.7 DIF score for resolving insolvency (rank) 198.7 DIF score for resolving insolvency (rank) 199.54 DIF score for resolving insol							Border compliance (US\$)	no practice
Time (days) no practice Cost (% of warehouse value) no practice Building quality control index (0–15) no practice Building quality control index (0–15)								
Cost (% of warehouse value) Building quality control index (0–15) Cost (w of warehouse value) Building quality control index (0–15) Extent of shareholder suits index (0–10) Extent of shareholder rights index (0–10) Extent of ownership and control index (0–10) Boutmentary compliance (US\$) Border compliance (US\$) Border compliance (US\$) Poster of ownership and control index (0–10) Border compliance (US\$) Borde								no practice
Building quality control index (0–15) Cettent of shareholder rights index (0–10) Extent of shareholder rights index (0–10) Getting electricity (rank) DTF score for getting electricity (0–100) Procedures (number) Time (days) Registering property (rank) DTF score for registering property (0–100) 178 DTF score for getting electricity (0–100) Paying taxes (rank) Paying taxes (rank) Paying taxes (rank) Paying taxes (0–100) Procedures (number) Paying taxes (0–100) Procedures (number) Total tax and control index (0–5) Time (days) Procedures (number) Total tax and contribution rate (% of profit) Time (days) Procedures (number) Time (days) Total tax and contribution rate (% of profit) Time (days) Total tax and contribution rate (% of profit) Time (days) Total tax and contribution rate (% of profit) Time (days) Total tax and contribution rate (% of profit) Time (days) Total tax and contribution rate (% of profit) Time (days) Total tax and contribution rate (% of profit) Time (days) Total tax and contribution rate (% of profit) Time (days) Total tax and contribution rate (% of profit) Time (days) Total tax and contribution rate (% of profit) Time (days) Total tax and contribution rate (% of profit) Time (days) Total tax and contribution rate (% of profit) Time (days) Total tax and contribution rate (% of profit) Time (days) Total tax and contribution rate (% of profit) Time (days) Total tax and contribution rate (% of profit) Total tax and contribution rate (% of								no practice
Extent of ownership and control index (0–10) 3 Border compliance (US\$) no practice procedures (number) no practice no practice cost (% of income per capita) no practice neliability of supply and transparency of tariffs index (0–8) 176 September 197 Procedures (number) 178 Postfiling index (0–100) 178 Procedures (number) 178 Procedures (numb								no practice
DTF score for getting electricity (0–100) 0.00 Procedures (number) no practice 1 mic (days) no practice Reliability of supply and transparency of tariffs index (0–8) 178 DTF score for paying taxes (rank) 148 DTF score for paying taxes (0–100) 57.50 178 Time (flours per year) 216 Total tax and contribution rate (% of profit) 83.7 Postfiling index (0–100) 99.54 DTF score for registering property (0–100) 35.29 Procedures (number) 11 Time (days) 78 DTF score for registering property (0–100) 378 DTF score for registering property (0–100) 0.0 DTF score for resolving insolvency (0–100) 0.0					Extent of ownership and control index (0-10)	3		no practice
Procedures (number) no practice Time (days) no practice Cost (% of income per capita) no practice Reliability of supply and transparency of tariffs index (0–8) 0 Time (hours per year) 216 Quality of judicial processes index (0–18) 27 Total tax and contribution rate (% of profit) 83.7 Registering property (rank) 178 DFF score for registering property (0–100) 35.29 Procedures (number) 11 Time (days) 78 Features (11 to 12 to 13 to 14 to 14 to 15 to					Extent of corporate transparency index (0–10)	3		
Time (days) no practice Cost (% of income per capita) no practice Reliability of supply and transparency of tariffs index (0–8) 176 Payments (number per year) 216 Ouglity of judicial processes index (0–18) 277 Registering property (rank) 178 Procedures (number) 178 Procedures (number) 178 Imme (days) 78 Procedures (number) 78 Procedures (numb					Devines tours (reals)	1.40		119
Cost (% of income per capita) no practice Reliability of supply and transparency of tariffs index (0–8) 0 Time (hours per year) 216 Quality of judicial processes index (0–18) 3 Registering property (rank) 178 Postfiling index (0–100) 99.54 Resolving insolvency (rank) 1 DIF score for registering property (0–100) 35.29 Procedures (number) 11 Time (days) 78 Cost (% of claim) 22 Quality of judicial processes index (0–18) 3 Resolving insolvency (rank) 1 DIF score for resolving insolvency (rank) 1 Time (years) no practice (days) 78 Cost (% of claim) 22 Cost (% of claim) 22 Resolving insolvency (rank) 1 DIF score for resolving insolvency (0–100) 0. Cost (% of claim) 22 Cost (% of claim) 22 Cost (% of claim) 22 Resolving insolvency (rank) 1 DIF score for resolving insolvency (0–100) 0. Cost (% of claim) 22 Cost (% of claim) 23 Cost (% of claim) 24 Cost (% of								53.68 490
Reliability of supply and transparency of tariffs index (0–8) 0 Time (hours per year) 216 Quality of judicial processes index (0–18) 3.7 Registering property (rank) 178 Postfiling index (0–100) 99.54 Resolving insolvency (rank) 17 DTF score for registering property (0–100) 35.29 Procedures (number) 11 Time (days) 78 Cost (% of estate) 78 Cost (% of								22.6
Total tax and contribution rate (% of profit) Registering property (rank) DTF score for registering property (0–100) 35.29 Procedures (number) Time (days) Total tax and contribution rate (% of profit) Postfiling index (0–100) 99.54 Resolving insolvency (rank) DTF score for resolving insolvency (0–100) 0. Time (vears) Time (vears) Cost (% of estate) no pract								3.0
Registering property (rank) 178 Postfiling index (0-100) 99.54 Resolving insolvency (rank) 1 DIF score for registering property (0-100) 35.29 DIF score for resolving insolvency (0-100) 0. Procedures (number) 11 Ine (years) no pract Time (days) 78 Cost (% of estate) cost (% of estate)		,			Total tax and contribution rate (% of profit)	83.7	. 7 . 7	
Procedures (number) 11 Time (years) no pract Time (days) 78 Cost (% of estate) no pract					Postfiling index (0–100)	99.54		168
Time (days) 78 Cost (% of estate) no pract								0.00
								no practice
COSECTA OF DISCOVERY VALUE) 9.0 Kecovery rate (cents on the dollar)		Cost (% of property value)	78 9.0				Recovery rate (cents on the dollar)	0.0
								0.0

Note: Most indicator sets refer to a case scenario in the largest business city of an economy, though for 11 economies the data are a population-weighted average for the two largest business cities. For some indicators a result of "no practice" may be recorded for an economy; see the data notes for more details. In starting a business, procedures (number), time (days) and cost (% of income per capita) are calculated as the average of both men and women. For the postfiling index, a result of "not applicable" may be recorded for an economy.

✗ Change making it more difficult to do business

Ease of doing business rank (1–190)	12	OECD high income Overall distance to frontier (DTF) score (0–100)	80.80	GNI per capita (US\$) Population	17,750 1,316,481
Starting a business (rank)	12	Getting credit (rank)	42	Trading across borders (rank)	17
DTF score for starting a business (0–100)	95.15	DTF score for getting credit (0–100)	70.00	DTF score for trading across borders (0–100)	99.92
Procedures (number)	3	Strength of legal rights index (0–12)	7	Time to export	
Time (days)	3.5	Depth of credit information index (0–8)	7	Documentary compliance (hours)	1
Cost (% of income per capita)	1.2	Credit bureau coverage (% of adults)	35.2	Border compliance (hours)	2
Minimum capital (% of income per capita)	16.0	Credit registry coverage (% of adults)	0.0	Cost to export	0
Dealing with construction require (cont.)	8	Due to ation a main a vitus increate up (76	Documentary compliance (US\$)	0
Dealing with construction permits (rank) DTF score for dealing with construction permits (0–100)	82.50	Protecting minority investors (rank) DTF score for protecting minority investors (0–100)	56.67	Border compliance (US\$) Time to import	U
Procedures (number)	10	Extent of disclosure index (0–10)	8	Documentary compliance (hours)	1
Time (days)	103	Extent of director liability index (0–10)	3	Border compliance (hours)	0
Cost (% of warehouse value)	0.2	Ease of shareholder suits index (0–10)	6	Cost to import	
Building quality control index (0-15)	11.0	Extent of shareholder rights index (0-10)	8	Documentary compliance (US\$)	0
		Extent of ownership and control index (0-10)	3	Border compliance (US\$)	0
Getting electricity (rank)	41	Extent of corporate transparency index (0–10)	6		
DTF score for getting electricity (0–100)	83.21			Enforcing contracts (rank)	11
Procedures (number)	5	Paying taxes (rank)	14	DTF score for enforcing contracts (0–100)	74.34
Time (days)	91	DTF score for paying taxes (0–100)	89.56	Time (days)	455
Cost (% of income per capita)	168.8 8	Payments (number per year)	8 50	Cost (% of claim)	21.9
Reliability of supply and transparency of tariffs index (0–8)	٥	Time (hours per year) Total tax and contribution rate (% of profit)	48.7	Quality of judicial processes index (0–18)	13.5
Registering property (rank)	6	Postfiling index (0–100)	99.38	Resolving insolvency (rank)	44
	91.02	rostilling index (0—100)	33.30	DTF score for resolving insolvency (0–100)	65.62
DTF score for registering property (0–100)					
Procedures (number) Time (days)	3 17.5			Time (years) Cost (% of estate)	3.0 9.0
Cost (% of property value)	0.5			Recovery rate (cents on the dollar)	40.6
Quality of land administration index (0–30)	27.5			Strength of insolvency framework index (0–16)	14.0
. ,				, , , , , , , , , , , , , , , , , , , ,	
ETHIOPIA	161	Sub-Saharan Africa	42.22	GNI per capita (US\$)	660
Ease of doing business rank (1–190)	161	Overall distance to frontier (DTF) score (0–100)	47.77	Population	102,403,196
✓ Starting a business (rank)	174	Getting credit (rank)	173	✓ Trading across borders (rank)	167
DTF score for starting a business (0–100)	68.43	DTF score for getting credit (0–100)	15.00	DTF score for trading across borders (0–100)	45.34
Procedures (number)	12	Strength of legal rights index (0–12)	3	Time to export	
Time (days)	33	Depth of credit information index (0-8)	0	Documentary compliance (hours)	76
Cost (% of income per capita)	57.8	Credit bureau coverage (% of adults)	0.0	Border compliance (hours)	51
Minimum capital (% of income per capita)	0.0	Credit registry coverage (% of adults)	0.3	Cost to export	
				Documentary compliance (US\$)	175
Dealing with construction permits (rank)	169	Protecting minority investors (rank)	176	Border compliance (US\$)	172
DTF score for dealing with construction permits (0–100)	50.55	DTF score for protecting minority investors (0–100)	28.33	Time to import	
Procedures (number)	13	Extent of disclosure index (0–10)	3	Documentary compliance (hours)	194
Time (days)	130	Extent of director liability index (0–10)	0	Border compliance (hours)	166
Cost (% of warehouse value)	16.5	Ease of shareholder suits index (0–10)	2	Cost to import	750
Building quality control index (0–15)	7.0	Extent of shareholder rights index (0–10)	5	Documentary compliance (US\$)	750
Getting electricity (rank)	125	Extent of ownership and control index (0–10) Extent of corporate transparency index (0–10)	3 4	Border compliance (US\$)	738
DTF score for getting electricity (0–100)	59.29	Extent of corporate transparency index (0–10)	4	Enforcing contracts (rank)	68
Procedures (number)	4	Paying taxes (rank)	133	DTF score for enforcing contracts (0–100)	59.99
Time (days)	95	DTF score for paying taxes (0–100)	62.14	Time (days)	530
Cost (% of income per capita)	1,027.9	Payments (number per year)	30	Cost (% of claim)	15.2
Reliability of supply and transparency of tariffs index (0-8)	. 0	Time (hours per year)	306	Quality of judicial processes index (0-18)	5.5
		Total tax and contribution rate (% of profit)	38.6		
Registering property (rank)	139	Postfiling index (0–100)	50.89	Resolving insolvency (rank)	122
DTF score for registering property (0–100)	51.32			DTF score for resolving insolvency (0–100)	37.31
Procedures (number)	7			Time (years)	3.0
Time (days)	52			Cost (% of estate)	14.5
Cost (% of property value)	6.0			Recovery rate (cents on the dollar) Strength of insolvency framework index (0–16)	28.7
Quality of land administration index (0–30)	6.0			Strength of insolvency framework index (0=16)	7.0
FIJI		East Asia & Pacific		GNI per capita (US\$)	4,840
Ease of doing business rank (1–190)	101	Overall distance to frontier (DTF) score (0–100)	60.74	Population	898,760
Starting a business (rank)	160	Getting credit (rank)	159	Trading across borders (rank)	70
DTF score for starting a business (0–100)	73.26	DTF score for getting credit (0–100)	25.00	DTF score for trading across borders (0–100)	75 77.57
Procedures (number)	11	Strength of legal rights index (0–12)	5	Time to export	11.37
Time (days)	40	Depth of credit information index (0–12)	0	Documentary compliance (hours)	56
Cost (% of income per capita)	16.9	Credit bureau coverage (% of adults)	0.0	Border compliance (hours)	56
Minimum capital (% of income per capita)	0.0	Credit registry coverage (% of adults)	0.0	Cost to export	30
		,		Documentary compliance (US\$)	76
Dealing with construction permits (rank)	92	Protecting minority investors (rank)	96	Border compliance (US\$)	317
DTF score for dealing with construction permits (0–100)	67.69	DTF score for protecting minority investors (0–100)	51.67	Time to import	
Procedures (number)	15	Extent of disclosure index (0–10)	2	Documentary compliance (hours)	34
Time (days)	141	Extent of director liability index (0–10)	8	Border compliance (hours)	42
Cost (% of warehouse value)	0.6	Ease of shareholder suits index (0–10)	7	Cost to import	
Building quality control index (0–15)	7.0	Extent of shareholder rights index (0–10)	5	Documentary compliance (US\$)	58
Cotting electricity (reals)	0.4	Extent of ownership and control index (0–10) Extent of corporate transparency index (0–10)	4 5	Border compliance (US\$)	320
Getting electricity (rank) DTF score for getting electricity (0—100)	72.19	Extent of corporate transparency index (0-10)	Э	Enforcing contracts (rank)	89
Procedures (number)	72.19	Paying taxes (rank)	120	DTF score for enforcing contracts (0–100)	58.44
Time (days)	81	DTF score for paying taxes (0–100)	66.00	Time (days)	397
Cost (% of income per capita)	1,391.9	Payments (number per year)	38	Cost (% of claim)	38.9
Reliability of supply and transparency of tariffs index (0–8)	4	Time (hours per year)	247	Quality of judicial processes index (0–18)	7.5
	•	Total tax and contribution rate (% of profit)	33.0	y angular production to	5
Registering property (rank)	58	Postfiling index (0–100)	62.62	Resolving insolvency (rank)	92
	71.86	•		DTF score for resolving insolvency (0–100)	43.72
DTF score for registering property (0–100)					1.8
DTF score for registering property (0–100) Procedures (number)	4			Time (years)	
DTF score for registering property (0–100) Procedures (number) Time (days)	4 69			Cost (% of estate)	10.0
DTF score for registering property (0–100) Procedures (number)	4				

Ease of doing business rank (1–190)	13	OECD high income Overall distance to frontier (DTF) score (0–100)	80.37	GNI per capita (US\$) Population	44,730 5,495,096
Starting a business (rank)	26	Getting credit (rank)	55	Trading across borders (rank)	34
DTF score for starting a business (0–100)	93.15	DTF score for getting credit (0–100)	65.00	DTF score for trading across borders (0–100)	92.44
Procedures (number)	3	Strength of legal rights index (0-12)	7	Time to export	
Time (days)	14	Depth of credit information index (0–8)	6	Documentary compliance (hours)	2
Cost (% of income per capita)	1.0	Credit bureau coverage (% of adults)	20.9	Border compliance (hours)	36
Minimum capital (% of income per capita)	6.4	Credit registry coverage (% of adults)	0.0	Cost to export	70
Dealing with construction permits (rank)	37	Protecting minority investors (rapk)	62	Documentary compliance (US\$) Border compliance (US\$)	70 213
DTF score for dealing with construction permits (0–100)	75.74	Protecting minority investors (rank) DTF score for protecting minority investors (0–100)	58.33	Time to import	213
Procedures (number)	17	Extent of disclosure index (0–10)	6	Documentary compliance (hours)	1
Time (days)	65	Extent of director liability index (0–10)	4	Border compliance (hours)	2
Cost (% of warehouse value)	0.9	Ease of shareholder suits index (0-10)	8	Cost to import	
Building quality control index (0-15)	10.0	Extent of shareholder rights index (0-10)	6	Documentary compliance (US\$)	0
		Extent of ownership and control index (0-10)	2	Border compliance (US\$)	0
Getting electricity (rank)	20	Extent of corporate transparency index (0–10)	9		
DTF score for getting electricity (0–100)	88.97	P	4.2	Enforcing contracts (rank)	46
Procedures (number)	5 42	Paying taxes (rank)	90.14	DTF score for enforcing contracts (0–100)	66.40 485
Time (days) Cost (% of income per capita)	27.1	DTF score for paying taxes (0–100) Payments (number per year)	90.14	Time (days) Cost (% of claim)	16.2
Reliability of supply and transparency of tariffs index (0–8)	8	Time (hours per year)	93	Quality of judicial processes index (0–18)	8.5
reliability of supply and darisparency of tarilis index (o 'o)	o	Total tax and contribution rate (% of profit)	38.4	quality of Judicial processes mack to 107	0.5
Registering property (rank)	27	Postfiling index (0–100)	93.09	Resolving insolvency (rank)	2
DTF score for registering property (0–100)	80.73	3		DTF score for resolving insolvency (0–100)	92.82
Procedures (number)	3			Time (years)	0.9
Time (days)	47			Cost (% of estate)	3.5
Cost (% of property value)	4.0			Recovery rate (cents on the dollar)	88.3
Quality of land administration index (0–30)	26.5			Strength of insolvency framework index (0–16)	14.5
FRANCE		OECD high income		GNI per capita (US\$)	38,950
Ease of doing business rank (1–190)	31	Overall distance to frontier (DTF) score (0–100)	76.13	Population	66,896,109
`		• • • • • • • • • • • • • • • • • • • •		•	,
Starting a business (rank)	25	Getting credit (rank)	90	Trading across borders (rank)	1
DTF score for starting a business (0–100)	93.28	DTF score for getting credit (0–100)	50.00	DTF score for trading across borders (0–100)	100.00
Procedures (number)	5	Strength of legal rights index (0–12)	4	Time to export	
Time (days)	3.5	Depth of credit information index (0–8)	6	Documentary compliance (hours)	1 0
Cost (% of income per capita) Minimum capital (% of income per capita)	0.7 0.0	Credit bureau coverage (% of adults) Credit registry coverage (% of adults)	0.0 47.2	Border compliance (hours) Cost to export	U
willing capital (70 of income per capita)	0.0	Credit registry coverage (70 or addits)	47.2	Documentary compliance (US\$)	0
Dealing with construction permits (rank)	18	✓ Protecting minority investors (rank)	33	Border compliance (US\$)	0
DTF score for dealing with construction permits (0–100)	79.29	DTF score for protecting minority investors (0–100)	66.67	Time to import	-
Procedures (number)	9	Extent of disclosure index (0–10)	8	Documentary compliance (hours)	1
Time (days)	183	Extent of director liability index (0-10)	3	Border compliance (hours)	0
Cost (% of warehouse value)	3.0	Ease of shareholder suits index (0–10)	6	Cost to import	
Building quality control index (0–15)	14.0	Extent of shareholder rights index (0–10)	5	Documentary compliance (US\$)	0
	2.0	Extent of ownership and control index (0–10)	8	Border compliance (US\$)	0
Getting electricity (rank)	26	Extent of corporate transparency index (0–10)	10	Fufousing contrasts (soul)	15
DTF score for getting electricity (0–100) Procedures (number)	85.89 5	✓ Paying taxes (rank)	54	Enforcing contracts (rank) DTF score for enforcing contracts (0–100)	73.04
Time (days)	71	DTF score for paying taxes (0–100)	78.55	Time (days)	395
Cost (% of income per capita)	6.0	Payments (number per year)	9	Cost (% of claim)	17.4
Reliability of supply and transparency of tariffs index (0–8)	8	Time (hours per year)	139	Quality of judicial processes index (0–18)	11.0
· · · · · · · · · · · · · · · · · · ·		Total tax and contribution rate (% of profit)	62.2	, , , , , , , , , , , , , , , , , , ,	
Registering property (rank)	100	Postfiling index (0–100)	92.40	Resolving insolvency (rank)	28
DTF score for registering property (0–100)	60.69			DTF score for resolving insolvency (0–100)	73.91
Procedures (number)	8			Time (years)	1.9
Time (days)	64			Cost (% of estate)	9.0
Cost (% of property value)	7.3			Recovery rate (cents on the dollar)	73.5
Quality of land administration index (0–30)	24.0			Strength of insolvency framework index (0–16)	11.0
GABON		Sub-Saharan Africa		GNI per capita (US\$)	7,210
Ease of doing business rank (1–190)	167	Overall distance to frontier (DTF) score (0-100)	46.19	Population	1,979,786
✓ Starting a business (rank)	132	Catting and it (mal)	122	Trading across borders (rank)	169
	80.48	Getting credit (rank) DTF score for getting credit (0–100)	40.00	DTF score for trading across borders (0–100)	43.94
DTF score for starting a husiness (0_100)					73.34
DTF score for starting a business (0–100) Procedures (number)				lime to export	
Procedures (number)	8	Strength of legal rights index (0–12) Depth of credit information index (0–8)	6	Time to export Documentary compliance (hours)	60
		Strength of legal rights index (0-12)		Documentary compliance (hours) Border compliance (hours)	60 96
Procedures (number) Time (days)	8 33	Strength of legal rights index (0–12) Depth of credit information index (0–8)	6 2	Documentary compliance (hours)	
Procedures (number) Time (days) Cost (% of income per capita) Minimum capital (% of income per capita)	8 33 7.2 2.5	Strength of legal rights index (0–12) Depth of credit information index (0–8) Credit bureau coverage (% of adults) Credit registry coverage (% of adults)	6 2 0.0 28.9	Documentary compliance (hours) Border compliance (hours) Cost to export Documentary compliance (US\$)	96 200
Procedures (number) Time (days) Cost (% of income per capita) Minimum capital (% of income per capita) Dealing with construction permits (rank)	8 33 7.2 2.5	Strength of legal rights index (0–12) Depth of credit information index (0–8) Credit bureau coverage (% of adults) Credit registry coverage (% of adults) Protecting minority investors (rank)	6 2 0.0 28.9	Documentary compliance (hours) Border compliance (hours) Cost to export Documentary compliance (US\$) Border compliance (US\$)	96
Procedures (number) Time (days) Cost (% of income per capita) Minimum capital (% of income per capita) Pealing with construction permits (rank) DTF score for dealing with construction permits (0–100)	8 33 7.2 2.5 149 58.33	Strength of legal rights index (0–12) Depth of credit information index (0–8) Credit bureau coverage (% of adults) Credit registry coverage (% of adults) Protecting minority investors (rank) DTF score for protecting minority investors (0–100)	6 2 0.0 28.9 160 38.33	Documentary compliance (hours) Border compliance (hours) Cost to export Documentary compliance (US\$) Border compliance (US\$) Time to import	96 200 1,633
Procedures (number) Time (days) Cost (% of income per capita) Minimum capital (% of income per capita) Pealing with construction permits (rank) DTF score for dealing with construction permits (0–100) Procedures (number)	8 33 7.2 2.5 149 58.33 14	Strength of legal rights index (0–12) Depth of credit information index (0–8) Credit bureau coverage (% of adults) Credit registry coverage (% of adults) Protecting minority investors (rank) DTF score for protecting minority investors (0–100) Extent of disclosure index (0–10)	6 2 0.0 28.9 160 38.33 7	Documentary compliance (hours) Border compliance (hours) Cost to export Documentary compliance (US\$) Border compliance (US\$) Time to import Documentary compliance (hours)	96 200 1,633
Procedures (number) Time (days) Cost (% of income per capita) Minimum capital (% of income per capita) Dealing with construction permits (rank) DTF score for dealing with construction permits (0–100) Procedures (number) Time (days)	8 33 7.2 2.5 149 58.33 14 276	Strength of legal rights index (0–12) Depth of credit information index (0–8) Credit bureau coverage (% of adults) Credit registry coverage (% of adults) Protecting minority investors (rank) DTF score for protecting minority investors (0–100) Extent of disclosure index (0–10) Extent of director liability index (0–10)	6 2 0.0 28.9 160 38.33 7	Documentary compliance (hours) Border compliance (hours) Cost to export Documentary compliance (US\$) Border compliance (US\$) Time to import Documentary compliance (hours) Border compliance (hours)	96 200 1,633
Procedures (number) Time (days) Cost (% of income per capita) Minimum capital (% of income per capita) Pealing with construction permits (rank) DTF score for dealing with construction permits (0–100) Procedures (number) Time (days) Cost (% of warehouse value)	8 33 7.2 2.5 149 58.33 14 276 1.1	Strength of legal rights index (0–12) Depth of credit information index (0–8) Credit bureau coverage (% of adults) Credit registry coverage (% of adults) Protecting minority investors (rank) DTF score for protecting minority investors (0–100) Extent of disclosure index (0–10) Extent of director liability index (0–10) Ease of shareholder suits index (0–10)	6 2 0.0 28.9 160 38.33 7 1	Documentary compliance (hours) Border compliance (hours) Cost to export Documentary compliance (US\$) Border compliance (US\$) Time to import Documentary compliance (hours) Border compliance (hours) Cost to import	96 200 1,633 120 84
Procedures (number) Time (days) Cost (% of income per capita) Minimum capital (% of income per capita) Dealing with construction permits (rank) DTF score for dealing with construction permits (0–100) Procedures (number) Time (days)	8 33 7.2 2.5 149 58.33 14 276	Strength of legal rights index (0–12) Depth of credit information index (0–8) Credit bureau coverage (% of adults) Credit registry coverage (% of adults) Protecting minority investors (rank) DTF score for protecting minority investors (0–100) Extent of disclosure index (0–10) Extent of director liability index (0–10) Ease of shareholder suits index (0–10) Extent of shareholder rights index (0–10)	6 2 0.0 28.9 160 38.33 7 1 4	Documentary compliance (hours) Border compliance (hours) Cost to export Documentary compliance (US\$) Border compliance (US\$) Time to import Documentary compliance (hours) Border compliance (hours) Cost to import Documentary compliance (value)	96 200 1,633 120 84 170
Procedures (number) Time (days) Cost (% of income per capita) Minimum capital (% of income per capita) Pealing with construction permits (rank) DTF score for dealing with construction permits (0–100) Procedures (number) Time (days) Cost (% of warehouse value) Building quality control index (0–15)	8 33 7.2 2.5 149 58.33 14 276 1.1 7.0	Strength of legal rights index (0–12) Depth of credit information index (0–8) Credit bureau coverage (% of adults) Credit registry coverage (% of adults) Protecting minority investors (rank) DTF score for protecting minority investors (0–100) Extent of disclosure index (0–10) Extent of director liability index (0–10) Ease of shareholder suits index (0–10)	6 2 0.0 28.9 160 38.33 7 1	Documentary compliance (hours) Border compliance (hours) Cost to export Documentary compliance (US\$) Border compliance (US\$) Time to import Documentary compliance (hours) Border compliance (hours) Cost to import	96 200 1,633 120 84
Procedures (number) Time (days) Cost (% of income per capita) Minimum capital (% of income per capita) Pealing with construction permits (rank) DTF score for dealing with construction permits (0–100) Procedures (number) Time (days) Cost (% of warehouse value)	8 33 7.2 2.5 149 58.33 14 276 1.1	Strength of legal rights index (0–12) Depth of credit information index (0–8) Credit bureau coverage (% of adults) Credit registry coverage (% of adults) Protecting minority investors (rank) DTF score for protecting minority investors (0–100) Extent of disclosure index (0–10) Extent of director liability index (0–10) Extent of shareholder suits index (0–10) Extent of shareholder rights index (0–10) Extent of ownership and control index (0–10)	6 2 0.0 28.9 160 38.33 7 1 4 4 3	Documentary compliance (hours) Border compliance (hours) Cost to export Documentary compliance (US\$) Border compliance (US\$) Time to import Documentary compliance (hours) Border compliance (hours) Cost to import Documentary compliance (value)	96 200 1,633 120 84 170
Procedures (number) Time (days) Cost (% of income per capita) Minimum capital (% of income per capita) Dealing with construction permits (rank) DTF score for dealing with construction permits (0–100) Procedures (number) Time (days) Cost (% of warehouse value) Building quality control index (0–15) Getting electricity (rank)	8 33 7.2 2.5 149 58.33 14 276 1.1 7.0	Strength of legal rights index (0–12) Depth of credit information index (0–8) Credit bureau coverage (% of adults) Credit registry coverage (% of adults) Protecting minority investors (rank) DTF score for protecting minority investors (0–100) Extent of disclosure index (0–10) Extent of director liability index (0–10) Extent of shareholder suits index (0–10) Extent of shareholder rights index (0–10) Extent of ownership and control index (0–10)	6 2 0.0 28.9 160 38.33 7 1 4 4 3	Documentary compliance (hours) Border compliance (hours) Cost to export Documentary compliance (US\$) Border compliance (US\$) Time to import Documentary compliance (hours) Border compliance (hours) Cost to import Documentary compliance (US\$) Border compliance (US\$)	96 200 1,633 120 84 170 1,320
Procedures (number) Time (days) Cost (% of income per capita) Minimum capital (% of income per capita) Dealing with construction permits (rank) DTF score for dealing with construction permits (0–100) Procedures (number) Time (days) Cost (% of warehouse value) Building quality control index (0–15) Getting electricity (rank) DTF score for getting electricity (0–100) Procedures (number) Time (days)	8 33 7.2 2.5 149 58.33 14 276 6 1.1 7.0	Strength of legal rights index (0–12) Depth of credit information index (0–8) Credit brevau coverage (% of adults) Credit registry coverage (% of adults) Protecting minority investors (rank) DTF score for protecting minority investors (0–100) Extent of disclosure index (0–10) Extent of director liability index (0–10) Ease of shareholder suits index (0–10) Extent of shareholder rights index (0–10) Extent of ownership and control index (0–10) Extent of corporate transparency index (0–10) Paying taxes (rank) DTF score for paying taxes (0–100)	6 2 0.0 28.9 160 38.33 7 1 4 4 3 4 165 51.64	Documentary compliance (hours) Border compliance (hours) Cost to export Documentary compliance (US\$) Border compliance (US\$) Time to import Documentary compliance (hours) Border compliance (hours) Cost to import Documentary compliance (US\$) Border compliance (US\$) Border compliance (US\$) Border compliance (US\$) Border compliance (US\$)	96 200 1,633 120 84 170 1,320 178 32,84 1,160
Procedures (number) Time (days) Cost (% of income per capita) Minimum capital (% of income per capita) Dealing with construction permits (rank) DTF score for dealing with construction permits (0–100) Procedures (number) Time (days) Cost (% of warehouse value) Building quality control index (0–15) Getting electricity (rank) DTF score for getting electricity (0–100) Procedures (number) Time (days) Cost (% of income per capita)	8 33 7.2 2.5 149 58.33 14 276 1.1 7,0 40.21 7 148 1,294.5	Strength of legal rights index (0–12) Depth of credit information index (0–8) Credit bureau coverage (% of adults) Credit registry coverage (% of adults) Protecting minority investors (rank) DTF score for protecting minority investors (0–100) Extent of disclosure index (0–10) Extent of director liability index (0–10) Extent of shareholder suits index (0–10) Extent of shareholder rights index (0–10) Extent of ownership and control index (0–10) Extent of corporate transparency index (0–10) Paying taxes (rank) DTF score for paying taxes (0–100) Payments (number per year)	6 2 2 0.0 28.9 160 38.33 7 1 4 4 3 3 4 165 51.64 26	Documentary compliance (hours) Border compliance (hours) Cost to export Documentary compliance (US\$) Border compliance (US\$) Time to import Documentary compliance (hours) Border compliance (hours) Cost to import Documentary compliance (US\$) Border compliance (US\$) Border compliance (US\$) Border compliance (US\$) Time (days) Cost (% of claim)	96 200 1,633 120 84 170 1,320 178 32.84 1,160 34.3
Procedures (number) Time (days) Cost (% of income per capita) Minimum capital (% of income per capita) Dealing with construction permits (rank) DTF score for dealing with construction permits (0–100) Procedures (number) Time (days) Cost (% of warehouse value) Building quality control index (0–15) Getting electricity (rank) DTF score for getting electricity (0–100) Procedures (number) Time (days)	8 33 7.2 2.5 149 58.33 14 276 6 1.1 7.0	Strength of legal rights index (0–12) Depth of credit information index (0–8) Credit bureau coverage (% of adults) Credit registry coverage (% of adults) Protecting minority investors (rank) DTF score for protecting minority investors (0–100) Extent of disclosure index (0–10) Extent of director liability index (0–10) Extent of shareholder suits index (0–10) Extent of shareholder rights index (0–10) Extent of ownership and control index (0–10) Extent of corporate transparency index (0–10) Paying taxes (rank) DTF score for paying taxes (0–100) Payments (number per year) Time (hours per year)	6 2 2 0.0 28.9 160 38.33 7 1 4 4 3 3 4 165 51.65 4 26 488	Documentary compliance (hours) Border compliance (hours) Cost to export Documentary compliance (US\$) Border compliance (US\$) Time to import Documentary compliance (hours) Border compliance (hours) Cost to import Documentary compliance (US\$) Border compliance (US\$) Border compliance (US\$) Border compliance (US\$) Border compliance (US\$)	96 200 1,633 120 84 170 1,320 178 32,84 1,160
Procedures (number) Time (days) Cost (% of income per capita) Minimum capital (% of income per capita) Dealing with construction permits (rank) DTF score for dealing with construction permits (0–100) Procedures (number) Time (days) Cost (% of warehouse value) Building quality control index (0–15) Getting electricity (rank) DTF score for getting electricity (0–100) Procedures (number) Time (days) Cost (% of income per capita) Reliability of supply and transparency of tariffs index (0–8)	8 33 7.2 2.5 149 58.33 14 276 1.1 7.0 40.21 7 148 1,294.5 0	Strength of legal rights index (0–12) Depth of credit information index (0–8) Credit brevau coverage (% of adults) Credit registry coverage (% of adults) Protecting minority investors (rank) DTF score for protecting minority investors (0–100) Extent of disclosure index (0–10) Extent of director liability index (0–10) Extent of shareholder suits index (0–10) Extent of shareholder rights index (0–10) Extent of ownership and control index (0–10) Extent of corporate transparency index (0–10) Paying taxes (rank) DTF score for paying taxes (0–100) Payments (number per year) Time (hours per year) Total tax and contribution rate (% of profit)	6 2 0.0 28.9 160 38.33 7 1 4 4 4 3 4 165 51.64 26 488 46.8	Documentary compliance (hours) Border compliance (hours) Cost to export Documentary compliance (US\$) Border compliance (US\$) Time to import Documentary compliance (hours) Border compliance (hours) Cost to import Documentary compliance (US\$) Border compliance (US\$) Border compliance (US\$) Border compliance (US\$) Cost to import Documentary compliance (US\$) Border compliance (US\$) Cost (% of claim) Quality of judicial processes index (0–18)	96 200 1,633 120 84 170 1,320 178 32,84 1,160 34,3 4.0
Procedures (number) Time (days) Cost (% of income per capita) Minimum capital (% of income per capita) Dealing with construction permits (rank) DTF score for dealing with construction permits (0–100) Procedures (number) Time (days) Cost (% of warehouse value) Building quality control index (0–15) Getting electricity (rank) DTF score for getting electricity (0–100) Procedures (number) Time (days) Cost (% of income per capita) Reliability of supply and transparency of tariffs index (0–8) Registering property (rank)	8 33 7.2 2.5 149 58.33 14 276 1.1 7.0 170 40.21 7 148 1,294.5 0	Strength of legal rights index (0–12) Depth of credit information index (0–8) Credit bureau coverage (% of adults) Credit registry coverage (% of adults) Protecting minority investors (rank) DTF score for protecting minority investors (0–100) Extent of disclosure index (0–10) Extent of director liability index (0–10) Extent of shareholder suits index (0–10) Extent of shareholder rights index (0–10) Extent of ownership and control index (0–10) Extent of corporate transparency index (0–10) Paying taxes (rank) DTF score for paying taxes (0–100) Payments (number per year) Time (hours per year)	6 2 2 0.0 28.9 160 38.33 7 1 4 4 3 3 4 165 51.65 4 26 488	Documentary compliance (hours) Border compliance (hours) Cost to export Documentary compliance (US\$) Border compliance (US\$) Birme to import Documentary compliance (hours) Border compliance (hours) Cost to import Documentary compliance (US\$) Border compliance (US\$) Cost (% of claim) Quality of judicial processes index (0–18) Resolving insolvency (rank)	96 200 1,633 120 84 170 1,320 178 32.84 1,160 34.3 4.0
Procedures (number) Time (days) Cost (% of income per capita) Minimum capital (% of income per capita) **Dealing with construction permits (rank) DTF score for dealing with construction permits (0–100) Procedures (number) Time (days) Cost (% of warehouse value) Building quality control index (0–15) **Getting electricity (rank) DTF score for getting electricity (0–100) Procedures (number) Time (days) Cost (% of income per capita) Reliability of supply and transparency of tariffs index (0–8) **Registering property (rank) DTF score for registering property (0–100)	8 33 7.2 2.5 149 58.33 14 276 1.1 7.0 40.21 7 148 1,294.5 0	Strength of legal rights index (0–12) Depth of credit information index (0–8) Credit brevau coverage (% of adults) Credit registry coverage (% of adults) Protecting minority investors (rank) DTF score for protecting minority investors (0–100) Extent of disclosure index (0–10) Extent of director liability index (0–10) Extent of shareholder suits index (0–10) Extent of shareholder rights index (0–10) Extent of ownership and control index (0–10) Extent of corporate transparency index (0–10) Paying taxes (rank) DTF score for paying taxes (0–100) Payments (number per year) Time (hours per year) Total tax and contribution rate (% of profit)	6 2 0.0 28.9 160 38.33 7 1 4 4 4 3 4 165 51.64 26 488 46.8	Documentary compliance (hours) Border compliance (hours) Cost to export Documentary compliance (US\$) Border compliance (US\$) Time to import Documentary compliance (hours) Border compliance (hours) Cost to import Documentary compliance (US\$) Border compliance (US\$) Border compliance (US\$) Border compliance (US\$) Enforcing contracts (rank) DTF score for enforcing contracts (0–100) Time (days) Cost (% of claim) Quality of judicial processes index (0–18) Resolving insolvency (rank) DTF score for resolving insolvency (0–100)	96 200 1,633 120 84 170 1,320 178 32,84 1,160 34,3 4,0
Procedures (number) Time (days) Cost (% of income per capita) Minimum capital (% of income per capita) Dealing with construction permits (rank) DTF score for dealing with construction permits (0–100) Procedures (number) Time (days) Cost (% of warehouse value) Building quality control index (0–15) Getting electricity (rank) DTF score for getting electricity (0–100) Procedures (number) Time (days) Cost (% of income per capita) Reliability of supply and transparency of tariffs index (0–8) Registering property (rank) DTF score for registering property (0–100) Procedures (number)	8 33 7.2 2.5 149 58.33 14 276 1.1 7.0 40.21 7 148 1,294.5 0	Strength of legal rights index (0–12) Depth of credit information index (0–8) Credit brevau coverage (% of adults) Credit registry coverage (% of adults) Protecting minority investors (rank) DTF score for protecting minority investors (0–100) Extent of disclosure index (0–10) Extent of director liability index (0–10) Extent of shareholder suits index (0–10) Extent of shareholder rights index (0–10) Extent of ownership and control index (0–10) Extent of corporate transparency index (0–10) Paying taxes (rank) DTF score for paying taxes (0–100) Payments (number per year) Time (hours per year) Total tax and contribution rate (% of profit)	6 2 0.0 28.9 160 38.33 7 1 4 4 4 3 4 165 51.64 26 488 46.8	Documentary compliance (hours) Border compliance (hours) Cost to export Documentary compliance (US\$) Border compliance (US\$) Time to import Documentary compliance (hours) Border compliance (hours) Cost to import Documentary compliance (US\$) Border compliance (US\$) Enforcing contracts (rank) DTF score for enforcing contracts (0–100) Time (days) Cost (% of claim) Quality of judicial processes index (0–18) Resolving insolvency (rank) DTF score for resolving insolvency (0–100) Time (years)	96 200 1,633 120 84 170 1,320 178 32,84 1,160 34,3 4.0 126 36,11 5.0
Procedures (number) Time (days) Cost (% of income per capita) Minimum capital (% of income per capita) **Dealing with construction permits (rank) DTF score for dealing with construction permits (0–100) Procedures (number) Time (days) Cost (% of warehouse value) Building quality control index (0–15) **Getting electricity (rank) DTF score for getting electricity (0–100) Procedures (number) Time (days) Cost (% of income per capita) Reliability of supply and transparency of tariffs index (0–8) **Registering property (rank) DTF score for registering property (0–100)	8 33 7.2 2.5 149 58.33 14 276 1.1 7.0 40.21 7 148 1,294.5 0	Strength of legal rights index (0–12) Depth of credit information index (0–8) Credit brevau coverage (% of adults) Credit registry coverage (% of adults) Protecting minority investors (rank) DTF score for protecting minority investors (0–100) Extent of disclosure index (0–10) Extent of director liability index (0–10) Extent of shareholder suits index (0–10) Extent of shareholder rights index (0–10) Extent of ownership and control index (0–10) Extent of corporate transparency index (0–10) Paying taxes (rank) DTF score for paying taxes (0–100) Payments (number per year) Time (hours per year) Total tax and contribution rate (% of profit)	6 2 0.0 28.9 160 38.33 7 1 4 4 4 3 4 165 51.64 26 488 46.8	Documentary compliance (hours) Border compliance (hours) Cost to export Documentary compliance (US\$) Border compliance (US\$) Time to import Documentary compliance (hours) Border compliance (hours) Cost to import Documentary compliance (US\$) Border compliance (US\$) Border compliance (US\$) Border compliance (US\$) Enforcing contracts (rank) DTF score for enforcing contracts (0–100) Time (days) Cost (% of claim) Quality of judicial processes index (0–18) Resolving insolvency (rank) DTF score for resolving insolvency (0–100)	96 200 1,633 120 84 170 1,320 178 32,84 1,160 34,3 4,0

Note: Most indicator sets refer to a case scenario in the largest business city of an economy, though for 11 economies the data are a population-weighted average for the two largest business cities. For some indicators a result of "no practice" may be recorded for an economy; see the data notes for more details. In starting a business, procedures (number), time (days) and cost (% of income per capita) are calculated as the average of both men and women. For the postfiling index, a result of "not applicable" may be recorded for an economy.

✗ Change making it more difficult to do business

Н	GAMBIA, THE Ease of doing business rank (1–190)	146	Sub-Saharan Africa Overall distance to frontier (DTF) score (0–100)	51.92	GNI per capita (US\$) Population	440 2,038,501
	Starting a business (rank)	171	Getting credit (rank)	122	Trading across borders (rank)	105
	DTF score for starting a business (0–100)	69.00	DTF score for getting credit (0–100)	40.00	DTF score for trading across borders (0–100)	67.81
	Procedures (number)	7	Strength of legal rights index (0–12)	8	Time to export	07.01
	Time (days)	25	Depth of credit information index (0–8)	0	Documentary compliance (hours)	48
	Cost (% of income per capita)	128.2	Credit bureau coverage (% of adults)	0.0	Border compliance (hours)	109
	Minimum capital (% of income per capita)	0.0	Credit registry coverage (% of adults)	0.0	Cost to export	422
	Dealing with construction permits (rank)	118	Protecting minority investors (rank)	164	Documentary compliance (US\$) Border compliance (US\$)	133 381
	DTF score for dealing with construction permits (0–100)	64.31	DTF score for protecting minority investors (0–100)	36.67	Time to import	301
	Procedures (number)	12	Extent of disclosure index (0–10)	2	Documentary compliance (hours)	32
	Time (days)	144	Extent of director liability index (0-10)	5	Border compliance (hours)	87
	Cost (% of warehouse value)	2.2	Ease of shareholder suits index (0–10)	5	Cost to import	
	Building quality control index (0–15)	4.5	Extent of shareholder rights index (0–10)	4	Documentary compliance (US\$)	152
	Cattle or all atolicity (see 1)	150	Extent of ownership and control index (0–10)	1	Border compliance (US\$)	326
	Getting electricity (rank) DTF score for getting electricity (0–100)	156 49.29	Extent of corporate transparency index (0–10)	5	Enforcing contracts (rank)	107
	Procedures (number)	49.29	Paying taxes (rank)	169	Enforcing contracts (rank) DTF score for enforcing contracts (0–100)	54.84
	Time (days)	78	DTF score for paying taxes (0–100)	49.34	Time (days)	407
	Cost (% of income per capita)	3,517.9	Payments (number per year)	49	Cost (% of claim)	37.9
	Reliability of supply and transparency of tariffs index (0-8)	0	Time (hours per year)	326	Quality of judicial processes index (0-18)	5.5
			Total tax and contribution rate (% of profit)	51.3		
	Registering property (rank)	129	Postfiling index (0–100)	53.46	Resolving insolvency (rank)	130
	DTF score for registering property (0–100)	53.28			DTF score for resolving insolvency (0–100)	34.71
	Procedures (number)	5			Time (years)	2.0
	Time (days)	66			Cost (% of estate)	14.5
	Cost (% of property value) Quality of land administration index (0–30)	7.6 8.5			Recovery rate (cents on the dollar) Strength of insolvency framework index (0–16)	26.8 6.5
	•	6.5				
	GEORGIA		Europe & Central Asia		GNI per capita (US\$)	3,810
	Ease of doing business rank (1–190)	9	Overall distance to frontier (DTF) score (0–100)	82.04	Population	3,719,300
	Starting a business (rank)	4	Getting credit (rank)	12	Trading across borders (rank)	62
	DTF score for starting a business (0–100)	97.84	DTF score for getting credit (0–100)	85.00	DTF score for trading across borders (0-100)	82.43
	Procedures (number)	2	Strength of legal rights index (0–12)	9	Time to export	
	Time (days)	2	Depth of credit information index (0-8)	8	Documentary compliance (hours)	2
	Cost (% of income per capita)	2.5	Credit bureau coverage (% of adults)	95.7	Border compliance (hours)	48
	Minimum capital (% of income per capita)	0.0	Credit registry coverage (% of adults)	0.0	Cost to export	
	Dealing with a section of the (section)	20	Don't stimm with the investment (see 1)	2	Documentary compliance (US\$)	35
	Dealing with construction permits (rank) DTF score for dealing with construction permits (0–100)	77.57	✓ Protecting minority investors (rank) DTF score for protecting minority investors (0–100)	81.67	Border compliance (US\$) Time to import	383
	Procedures (number)	11	Extent of disclosure index (0–10)	9	Documentary compliance (hours)	2
	Time (days)	63	Extent of director liability index (0–10)	6	Border compliance (hours)	15
	Cost (% of warehouse value)	0.3	Ease of shareholder suits index (0-10)	9	Cost to import	
	Building quality control index (0-15)	7.0	Extent of shareholder rights index (0-10)	7	Documentary compliance (US\$)	189
			Extent of ownership and control index (0–10)	9	Border compliance (US\$)	396
~	Getting electricity (rank)	30	Extent of corporate transparency index (0–10)	9		
	DTF score for getting electricity (0–100)	84.32	Paying tayes (rank)	22	Enforcing contracts (rank)	7 75.97
	Procedures (number) Time (days)	3 71	Paying taxes (rank) DTF score for paying taxes (0–100)	87.14	DTF score for enforcing contracts (0–100) Time (days)	285
	Cost (% of income per capita)	176.8	Payments (number per year)	5	Cost (% of claim)	25.0
	Reliability of supply and transparency of tariffs index (0–8)	5	Time (hours per year)	269	Quality of judicial processes index (0–18)	12.5
	, , , , , , , , , , , , , , , , , , , ,		Total tax and contribution rate (% of profit)	16.4	. , , , , , , , , , , , , , , , , , , ,	
	Registering property (rank)	4	Postfiling index (0–100)	85.89	✓ Resolving insolvency (rank)	57
	DTF score for registering property (0–100)	92.85			DTF score for resolving insolvency (0–100)	55.59
	Procedures (number)	1			Time (years)	2.0
	Time (days)	1			Cost (% of estate)	10.0
	Cost (% of property value) Quality of land administration index (0–30)	0.0 21.5			Recovery rate (cents on the dollar) Strength of insolvency framework index (0–16)	39.4 11.0
		21.3			, , , , , , , , , , , , , , , , , , , ,	
	GERMANY	20	OECD high income	70.00	GNI per capita (US\$)	43,660
	Ease of doing business rank (1–190)	20	Overall distance to frontier (DTF) score (0–100)	79.00	Population	82,667,685
	Starting a business (rank)	113	Getting credit (rank)	42	Trading across borders (rank)	39
	DTF score for starting a business (0–100)	83.46	DTF score for getting credit (0–100)	70.00	DTF score for trading across borders (0–100)	91.77
	Procedures (number)	9	Strength of legal rights index (0–12)	6	Time to export	
	Time (days)	10.5	Depth of credit information index (0–8)	8	Documentary compliance (hours)	1
	Cost (% of income per capita)	1.9	Credit bureau coverage (% of adults)	100.0	Border compliance (hours)	36
	Minimum capital (% of income per capita)	32.4	Credit registry coverage (% of adults)	1.9	Cost to export	45
	Dealing with construction permits (rank)	24	Protecting minority investors (rank)	62	Documentary compliance (US\$) Border compliance (US\$)	45 345
	DTF score for dealing with construction permits (0–100)	78.16	DTF score for protecting minority investors (0–100)	58.33	Time to import	243
			Extent of disclosure index (0–10)	50.55	Documentary compliance (hours)	1
		9				0
	Procedures (number) Time (days)	9 126	Extent of director liability index (0–10)	5	Border compliance (hours)	U
	Procedures (number) Time (days) Cost (% of warehouse value)	126 1.2	Extent of director liability index (0–10) Ease of shareholder suits index (0–10)	5 5	Cost to import	
	Procedures (number) Time (days)	126	Extent of director liability index (0–10) Ease of shareholder suits index (0–10) Extent of shareholder rights index (0–10)	5 5 7	Cost to import Documentary compliance (US\$)	0
	Procedures (number) Time (days) Cost (% of warehouse value) Building quality control index (0–15)	126 1.2 9.5	Extent of director liability index (0–10) Ease of shareholder suits index (0–10) Extent of shareholder rights index (0–10) Extent of ownership and control index (0–10)	5 5 7 6	Cost to import	
	Procedures (number) Time (days) Cost (% of warehouse value) Building quality control index (0–15) Getting electricity (rank)	126 1.2 9.5	Extent of director liability index (0–10) Ease of shareholder suits index (0–10) Extent of shareholder rights index (0–10)	5 5 7	Cost to import Documentary compliance (US\$) Border compliance (US\$)	0
	Procedures (number) Time (days) Cost (% of warehouse value) Building quality control index (0–15) Getting electricity (rank) DTF score for getting electricity (0–100)	126 1.2 9.5 5 98.79	Extent of director liability index (0–10) Ease of shareholder suits index (0–10) Extent of shareholder rights index (0–10) Extent of ownership and control index (0–10) Extent of corporate transparency index (0–10)	5 5 7 6 7	Cost to import Documentary compliance (US\$) Border compliance (US\$) Enforcing contracts (rank)	0 0
	Procedures (number) Time (days) Cost (% of warehouse value) Building quality control index (0–15) Getting electricity (rank) DTF score for getting electricity (0–100) Procedures (number)	126 1.2 9.5 5 98.79 3	Extent of director liability index (0–10) Ease of shareholder suits index (0–10) Extent of shareholder rights index (0–10) Extent of ownership and control index (0–10) Extent of corporate transparency index (0–10) Paying taxes (rank)	5 5 7 6 7	Cost to import Documentary compliance (US\$) Border compliance (US\$) Enforcing contracts (rank) DTF score for enforcing contracts (0–100)	0 0 22 71.32
	Procedures (number) Time (days) Cost (% of warehouse value) Building quality control index (0–15) Getting electricity (rank) DTF score for getting electricity (0–100)	126 1.2 9.5 5 98.79	Extent of director liability index (0–10) Ease of shareholder suits index (0–10) Extent of shareholder rights index (0–10) Extent of ownership and control index (0–10) Extent of corporate transparency index (0–10)	5 5 7 6 7	Cost to import Documentary compliance (US\$) Border compliance (US\$) Enforcing contracts (rank)	0 0
	Procedures (number) Time (days) Cost (% of warehouse value) Building quality control index (0–15) Getting electricity (rank) DTF score for getting electricity (0–100) Procedures (number) Time (days)	126 1.2 9.5 5 98.79 3 28	Extent of director liability index (0–10) Ease of shareholder suits index (0–10) Extent of shareholder rights index (0–10) Extent of compership and control index (0–10) Extent of corporate transparency index (0–10) Paying taxes (rank) DTF score for paying taxes (0–100)	5 5 7 6 7 41 82.14	Cost to import Documentary compliance (US\$) Border compliance (US\$) Enforcing contracts (rank) DTF score for enforcing contracts (0–100) Time (days)	0 0 22 71.32 499
	Procedures (number) Time (days) Cost (% of warehouse value) Building quality control index (0–15) Getting electricity (rank) DTF score for getting electricity (0–100) Procedures (number) Time (days) Cost (% of income per capita) Reliability of supply and transparency of tariffs index (0–8)	126 1.2 9.5 5 98.79 3 28 40.2 8	Extent of director liability index (0–10) Ease of shareholder suits index (0–10) Extent of shareholder rights index (0–10) Extent of comership and control index (0–10) Extent of corporate transparency index (0–10) Paying taxes (rank) DTF score for paying taxes (0–100) Payments (number per year) Time (hours per year) Total tax and contribution rate (% of profit)	5 5 7 6 7 41 82.14 9 218 48.9	Cost to import Documentary compliance (US\$) Border compliance (US\$) Enforcing contracts (rank) DTF score for enforcing contracts (0–100) Time (days) Cost (% of claim) Quality of judicial processes index (0–18)	0 0 22 71.32 499 14.4
	Procedures (number) Time (days) Getting electricity (rank) DTF score for getting electricity (0–100) Procedures (number) Time (days) Cost (% of income per capita) Reliability of supply and transparency of tariffs index (0–8) Registering property (rank)	126 1.2 9.5 5 98.79 3 28 40.2 8	Extent of director liability index (0–10) Ease of shareholder suits index (0–10) Extent of shareholder rights index (0–10) Extent of ownership and control index (0–10) Extent of corporate transparency index (0–10) Paying taxes (rank) DTF score for paying taxes (0–100) Payments (number per year) Time (hours per year)	5 5 7 6 7 41 82.14 9 218	Cost to import Documentary compliance (US\$) Border compliance (US\$) Enforcing contracts (rank) DTF score for enforcing contracts (0–100) Time (days) Cost (% of claim) Quality of judicial processes index (0–18) Resolving insolvency (rank)	0 0 22 71.32 499 14.4 11.0
	Procedures (number) Time (days) Cost (% of warehouse value) Building quality control index (0–15) Getting electricity (rank) DTF score for getting electricity (0–100) Procedures (number) Time (days) Cost (% of income per capita) Reliability of supply and transparency of tariffs index (0–8) Registering property (rank) DTF score for registering property (0–100)	126 1.2 9.5 5 98.79 3 28 40.2 8	Extent of director liability index (0–10) Ease of shareholder suits index (0–10) Extent of shareholder rights index (0–10) Extent of comership and control index (0–10) Extent of corporate transparency index (0–10) Paying taxes (rank) DTF score for paying taxes (0–100) Payments (number per year) Time (hours per year) Total tax and contribution rate (% of profit)	5 5 7 6 7 41 82.14 9 218 48.9	Cost to import Documentary compliance (US\$) Border compliance (US\$) Enforcing contracts (rank) DTF score for enforcing contracts (0–100) Time (days) Cost (% of claim) Quality of judicial processes index (0–18) Resolving insolvency (rank) DTF score for resolving insolvency (0–100)	0 0 22 71.32 499 14.4 11.0
	Procedures (number) Time (days) Cost (% of warehouse value) Building quality control index (0–15) Getting electricity (rank) DTF score for getting electricity (0–100) Procedures (number) Time (days) Cost (% of income per capita) Reliability of supply and transparency of tariffs index (0–8) Registering property (rank) DTF score for registering property (0–100) Procedures (number)	126 1.2 9.5 5 98.79 3 28 40.2 8	Extent of director liability index (0–10) Ease of shareholder suits index (0–10) Extent of shareholder rights index (0–10) Extent of comership and control index (0–10) Extent of corporate transparency index (0–10) Paying taxes (rank) DTF score for paying taxes (0–100) Payments (number per year) Time (hours per year) Total tax and contribution rate (% of profit)	5 5 7 6 7 41 82.14 9 218 48.9	Cost to import Documentary compliance (US\$) Border compliance (US\$) Enforcing contracts (rank) DTF score for enforcing contracts (0–100) Time (days) Cost (% of claim) Quality of judicial processes index (0–18) Resolving insolvency (rank) DTF score for resolving insolvency (0–100) Time (years)	0 0 22 71.32 499 14.4 11.0 4 90.27
	Procedures (number) Time (days) Getting electricity (rank) DTF score for getting electricity (0–100) Procedures (number) Time (days) Cost (% of income per capita) Reliability of supply and transparency of tariffs index (0–8) Registering property (rank) DTF score for registering property (0–100) Procedures (number) Time (days)	126 1.2 9.5 5 98.79 3 28 40.2 8 77 65.71 6	Extent of director liability index (0–10) Ease of shareholder suits index (0–10) Extent of shareholder rights index (0–10) Extent of comership and control index (0–10) Extent of corporate transparency index (0–10) Paying taxes (rank) DTF score for paying taxes (0–100) Payments (number per year) Time (hours per year) Total tax and contribution rate (% of profit)	5 5 7 6 7 41 82.14 9 218 48.9	Cost to import Documentary compliance (US\$) Border compliance (US\$) Border compliance (US\$) Enforcing contracts (rank) DTF score for enforcing contracts (0–100) Time (days) Cost (% of claim) Quality of judicial processes index (0–18) Resolving insolvency (rank) DTF score for resolving insolvency (0–100) Time (years) Cost (% of estate)	0 0 71.32 499 14.4 11.0 4 90.27 1.2 8.0
	Procedures (number) Time (days) Cost (% of warehouse value) Building quality control index (0–15) Getting electricity (rank) DTF score for getting electricity (0–100) Procedures (number) Time (days) Cost (% of income per capita) Reliability of supply and transparency of tariffs index (0–8) Registering property (rank) DTF score for registering property (0–100) Procedures (number)	126 1.2 9.5 5 98.79 3 28 40.2 8	Extent of director liability index (0–10) Ease of shareholder suits index (0–10) Extent of shareholder rights index (0–10) Extent of comership and control index (0–10) Extent of corporate transparency index (0–10) Paying taxes (rank) DTF score for paying taxes (0–100) Payments (number per year) Time (hours per year) Total tax and contribution rate (% of profit)	5 5 7 6 7 41 82.14 9 218 48.9	Cost to import Documentary compliance (US\$) Border compliance (US\$) Enforcing contracts (rank) DTF score for enforcing contracts (0–100) Time (days) Cost (% of claim) Quality of judicial processes index (0–18) Resolving insolvency (rank) DTF score for resolving insolvency (0–100) Time (years)	0 0 22 71.32 499 14.4 11.0 4 90.27

GHANA Ease of doing business rank (1–190)	120	Sub-Saharan Africa Overall distance to frontier (DTF) score (0–100)	57.24	GNI per capita (US\$) Population	1,380 28,206,728
Starting a business (rank)	110	Getting credit (rank)	55	Trading across borders (rank)	158
DTF score for starting a business (0–100)	84.02	DTF score for getting credit (0–100)	65.00	DTF score for trading across borders (0–100)	52.32
Procedures (number)	8	Strength of legal rights index (0–12)	7	Time to export	00
Time (days) Cost (% of income per capita)	14 17.5	Depth of credit information index (0–8) Credit bureau coverage (% of adults)	6 16.5	Documentary compliance (hours) Border compliance (hours)	89 108
Minimum capital (% of income per capita)	1.7	Credit bureau coverage (% of adults) Credit registry coverage (% of adults)	0.0	Cost to export	100
		,		Documentary compliance (US\$)	155
✓ Dealing with construction permits (rank)	131	Protecting minority investors (rank)	96	Border compliance (US\$)	490
DTF score for dealing with construction permits (0–100)	61.90	DTF score for protecting minority investors (0–100)	51.67	Time to import	7.5
Procedures (number) Time (days)	16 170	Extent of disclosure index (0–10) Extent of director liability index (0–10)	7 5	Documentary compliance (hours) Border compliance (hours)	76 89
Cost (% of warehouse value)	5.4	Ease of shareholder suits index (0–10)	7	Cost to import	03
Building quality control index (0–15)	9.0	Extent of shareholder rights index (0–10)	6	Documentary compliance (US\$)	474
		Extent of ownership and control index (0-10)	3	Border compliance (US\$)	553
Getting electricity (rank)	136	Extent of corporate transparency index (0–10)	3		
DTF score for getting electricity (0–100) Procedures (number)	56.81 5	Paying tayes (rank)	116	Enforcing contracts (rank) DTF score for enforcing contracts (0–100)	116 54.00
Time (days)	78	Paying taxes (rank) DTF score for paying taxes (0–100)	66.47	Time (days)	710
Cost (% of income per capita)	1,080.5	Payments (number per year)	31	Cost (% of claim)	23.0
Reliability of supply and transparency of tariffs index (0-8)	. 0	Time (hours per year)	224	Quality of judicial processes index (0–18)	6.5
		Total tax and contribution rate (% of profit)	33.2		
Registering property (rank)	119	Postfiling index (0–100)	49.54	Resolving insolvency (rank)	158
DTF score for registering property (0–100)	55.50			DTF score for resolving insolvency (0–100)	24.77
Procedures (number)	6 47			Time (years) Cost (% of estate)	1.9 22.0
Time (days) Cost (% of property value)	6.2			Recovery rate (cents on the dollar)	22.8
Quality of land administration index (0–30)	8.0			Strength of insolvency framework index (0–16)	4.0
GREECE		OECD high income		GNI per capita (US\$)	18,960
Ease of doing business rank (1–190)	67	Overall distance to frontier (DTF) score (0–100)	68.02	Population	10,746,740
				•	
Starting a business (rank)	37	Getting credit (rank)	90	Trading across borders (rank)	29
DTF score for starting a business (0–100) Procedures (number)	92.30 4	DTF score for getting credit (0–100) Strength of legal rights index (0–12)	50.00	DTF score for trading across borders (0–100) Time to export	93.72
Time (days)	12.5	Depth of credit information index (0–8)	3 7	Documentary compliance (hours)	1
Cost (% of income per capita)	2.2	Credit bureau coverage (% of adults)	78.3	Border compliance (hours)	24
Minimum capital (% of income per capita)	0.0	Credit registry coverage (% of adults)	0.0	Cost to export	=
				Documentary compliance (US\$)	30
Dealing with construction permits (rank)	58	Protecting minority investors (rank)	43	Border compliance (US\$)	300
DTF score for dealing with construction permits (0–100)	72.48	DTF score for protecting minority investors (0–100)	63.33	Time to import	1
Procedures (number) Time (days)	18 124	Extent of disclosure index (0–10) Extent of director liability index (0–10)	7 4	Documentary compliance (hours) Border compliance (hours)	1
Cost (% of warehouse value)	2.0	Ease of shareholder suits index (0–10)	5	Cost to import	
Building quality control index (0-15)	12.0	Extent of shareholder rights index (0-10)	7	Documentary compliance (US\$)	0
		Extent of ownership and control index (0–10)	7	Border compliance (US\$)	0
Getting electricity (rank)	76	Extent of corporate transparency index (0–10)	8		
DTF score for getting electricity (0–100) Procedures (number)	75.97 7	Paying tayes (rank)	65	Enforcing contracts (rank) DTF score for enforcing contracts (0–100)	131
Time (days)	55	Paying taxes (rank) DTF score for paying taxes (0–100)	76.97	Time (days)	50.19 1,580
Cost (% of income per capita)	70.1	Payments (number per year)	8	Cost (% of claim)	14.4
Reliability of supply and transparency of tariffs index (0-8)	7	Time (hours per year)	193	Quality of judicial processes index (0–18)	12.0
		Total tax and contribution rate (% of profit)	51.7		
Registering property (rank) DTF score for registering property (0–100)	145	Postfiling index (0–100)	75.70	Resolving insolvency (rank)	57
Procedures (number)	49.67 10			DTF score for resolving insolvency (0—100) Time (years)	55.59 3.5
Time (days)	20			Cost (% of estate)	9.0
Cost (% of property value)	4.8			Recovery rate (cents on the dollar)	33.6
Quality of land administration index (0–30)	4.5			Strength of insolvency framework index (0–16)	12.0
GRENADA		Latin America & Caribbean		GNI per capita (US\$)	8,830
Ease of doing business rank (1–190)	142	Overall distance to frontier (DTF) score (0–100)	52.94	Population	107,317
	82	Catting and the (mails)	142	Trading across borders (rank)	121
Starting a business (rank) DTF score for starting a business (0–100)	87.09	Getting credit (rank) DTF score for getting credit (0–100)	142 30.00	DTF score for trading across borders (0–100)	131 61.52
Procedures (number)	6	Strength of legal rights index (0–12)	6	Time to export	01.52
Time (days)	15	Depth of credit information index (0-8)	0	Documentary compliance (hours)	13
Cost (% of income per capita)	15.3	Credit bureau coverage (% of adults)	0.0	Border compliance (hours)	101
Minimum capital (% of income per capita)	0.0	Credit registry coverage (% of adults)	0.0	Cost to export	
Dealing with construction name to (ver)	120	Durate ations well a with a linear target (result)	122	Documentary compliance (US\$)	40
Dealing with construction permits (rank) DTF score for dealing with construction permits (0–100)	128 62.22	Protecting minority investors (rank) DTF score for protecting minority investors (0–100)	132 43.33	Border compliance (US\$) Time to import	1,034
Procedures (number)	15	Extent of disclosure index (0–10)	43.33	Documentary compliance (hours)	24
Time (days)	146	Extent of director liability index (0-10)	8	Border compliance (hours)	37
Cost (% of warehouse value)	2.0	Ease of shareholder suits index (0-10)	8	Cost to import	
Building quality control index (0–15)	5.0	Extent of shareholder rights index (0–10)	3	Documentary compliance (US\$)	50
Getting electricity (rank)	73	Extent of ownership and control index (0–10) Extent of corporate transparency index (0–10)	2 1	Border compliance (US\$)	1,745
Getting electricity (rank) DTF score for getting electricity (0–100)	76.41	Extent of corporate transparency index (0-10)	1	Enforcing contracts (rank)	76
Procedures (number)		X Paying taxes (rank)	141	DTF score for enforcing contracts (0–100)	59.33
Time (days)	38	DTF score for paying taxes (0–100)	59.39	Time (days)	688
Cost (% of income per capita)	187.8	Payments (number per year)	42	Cost (% of claim)	32.6
Reliability of supply and transparency of tariffs index (0–8)	4	Time (hours per year)	140	Quality of judicial processes index (0–18)	11.0
Registering property (rank)	141	Total tax and contribution rate (% of profit) Postfiling index (0–100)	48.4 48.85	Resolving insolvency (rank)	168
DTF score for registering property (0—100)	50.15	rostning index (0-100)	+0.60 (DTF score for resolving insolvency (0–100)	0.00
Procedures (number)	8			Time (years)	no practice
Time (days)	32			Cost (% of estate)	no practice
				December 1 - April 1 - April 1 - April 2 - Apr	. 00
Cost (% of property value) Quality of land administration index (0–30)	7.4 7.0			Recovery rate (cents on the dollar) Strength of insolvency framework index (0–16)	0.0 0.0

✗ Change making it more difficult to do business

GUATEMALA Ease of doing business rank (1–190)	97	Latin America & Caribbean Overall distance to frontier (DTF) score (0–100)	61.18	GNI per capita (US\$) Population	3,790 16,582,469
Starting a business (rank)	139	Getting credit (rank)	20	Trading across borders (rank)	79
DTF score for starting a business (0–100)	79.30	DTF score for getting credit (0–100)	80.00	DTF score for trading across borders (0–100)	75.31
Procedures (number)	8	Strength of legal rights index (0–12)	9	Time to export	
Time (days)	26.5	Depth of credit information index (0–8)	7	Documentary compliance (hours)	48
Cost (% of income per capita) Minimum capital (% of income per capita)	22.9 16.3	Credit bureau coverage (% of adults) Credit registry coverage (% of adults)	7.4 17.5	Border compliance (hours) Cost to export	36
willimum capital (70 of income per capita)	10.5	Credit registry coverage (70 or addits)	17.5	Documentary compliance (US\$)	105
✗ Dealing with construction permits (rank)	116	Protecting minority investors (rank)	172	Border compliance (US\$)	310
DTF score for dealing with construction permits (0–100)	64.63	DTF score for protecting minority investors (0–100)	31.67	Time to import	22
Procedures (number) Time (days)	12 205	Extent of disclosure index (0–10) Extent of director liability index (0–10)	3 2	Documentary compliance (hours) Border compliance (hours)	32 72
Cost (% of warehouse value)	7.0	Ease of shareholder suits index (0–10)	5	Cost to import	72
Building quality control index (0-15)	11.0	Extent of shareholder rights index (0-10)	5	Documentary compliance (US\$)	140
- · · · · · · · · · · · · · · · · · · ·		Extent of ownership and control index (0–10)	1	Border compliance (US\$)	405
Getting electricity (rank) DTF score for getting electricity (0–100)	36	Extent of corporate transparency index (0–10)	3	Fufacion contra de (contr	176
Procedures (number)	84.02 5	Paying taxes (rank)	100	Enforcing contracts (rank) DTF score for enforcing contracts (0–100)	34.55
Time (days)	44	DTF score for paying taxes (0–100)	70.30	Time (days)	1,402
Cost (% of income per capita)	550.6	Payments (number per year)	8	Cost (% of claim)	26.5
Reliability of supply and transparency of tariffs index (0–8)	7	Time (hours per year)	248	Quality of judicial processes index (0–18)	6.0
Posistoring proporty (rapk)	85	Total tax and contribution rate (% of profit) Postfiling index (0–100)	35.2 33.04	Pacalying incolvency (rank)	153
Registering property (rank) DTF score for registering property (0–100)	64.44	rostilling index (0–100)	33.04	Resolving insolvency (rank) DTF score for resolving insolvency (0–100)	27.57
Procedures (number)	7			Time (years)	3.0
Time (days)	24			Cost (% of estate)	14.5
Cost (% of property value)	3.7			Recovery rate (cents on the dollar)	28.0
Quality of land administration index (0–30)	13.0			Strength of insolvency framework index (0–16)	4.0
GUINEA		Sub-Saharan Africa		GNI per capita (US\$)	490
Ease of doing business rank (1–190)	153	Overall distance to frontier (DTF) score (0-100)	49.80	Population	12,395,924
Starting a business (rank)	125	Catting cradit (rank)	142	Trading across harders (rank)	165
DTF score for starting a business (0–100)	81.77	Getting credit (rank) DTF score for getting credit (0–100)	30.00	Trading across borders (rank) DTF score for trading across borders (0–100)	46.24
Procedures (number)	6	Strength of legal rights index (0–12)	6	Time to export	40.24
Time (days)	8	Depth of credit information index (0-8)	0	Documentary compliance (hours)	139
Cost (% of income per capita)	67.5	Credit bureau coverage (% of adults)	0.0	Border compliance (hours)	72
Minimum capital (% of income per capita)	8.9	Credit registry coverage (% of adults)	0.0	Cost to export	120
★ Dealing with construction permits (rank)	75	Protecting minority investors (rank)	146	Documentary compliance (US\$) Border compliance (US\$)	128 778
DTF score for dealing with construction permits (0–100)	69.92	DTF score for protecting minority investors (0–100)	40.00	Time to import	770
Procedures (number)	15	Extent of disclosure index (0–10)	7	Documentary compliance (hours)	156
Time (days)	161	Extent of director liability index (0-10)	1	Border compliance (hours)	91
Cost (% of warehouse value)	4.3	Ease of shareholder suits index (0–10)	5	Cost to import	100
Building quality control index (0–15)	12.0	Extent of shareholder rights index (0–10) Extent of ownership and control index (0–10)	4	Documentary compliance (US\$) Border compliance (US\$)	180 909
Getting electricity (rank)	158	Extent of comporate transparency index (0—10)	4	Border compilance (03\$)	303
DTF score for getting electricity (0–100)	47.88	Extent or corporate dansparency mack (o 10)	·	Enforcing contracts (rank)	117
Procedures (number)	4	Paying taxes (rank)	182	DTF score for enforcing contracts (0–100)	53.87
Time (days)	69	DTF score for paying taxes (0–100)	38.93	Time (days)	311
Cost (% of income per capita) Reliability of supply and transparency of tariffs index (0–8)	5,639.8 0	Payments (number per year) Time (hours per year)	33 400	Cost (% of claim) Quality of judicial processes index (0–18)	45.0 5.0
Reliability of supply and transparency of tarilis index (0–6)	U	Total tax and contribution rate (% of profit)	61.4	Quality of Judicial processes fluex (0–16)	5.0
Registering property (rank)	143	Postfiling index (0–100)	12.77	Resolving insolvency (rank)	111
DTF score for registering property (0–100)	50.07			DTF score for resolving insolvency (0–100)	39.27
Procedures (number)	6			Time (years)	3.8
Time (days) Cost (% of property value)	44 8.9			Cost (% of estate) Recovery rate (cents on the dollar)	8.0 20.7
Quality of land administration index (0–30)	6.5			Strength of insolvency framework index (0–16)	9.0
	0.5	Cub Cabanan Africa		, , ,	
GUINEA-BISSAU Ease of doing business rank (1–190)	176	Sub-Saharan Africa Overall distance to frontier (DTF) score (0–100)	41.45	GNI per capita (US\$) Population	620 1.815.698
Lase of doing business falls (1-190)	170	Overall distance to frontier (DTF) score (0-100)	41.43	ropulation	1,013,030
Starting a business (rank)		Getting credit (rank)	142	Trading across borders (rank)	141
DTF score for starting a business (0–100)	63.76	DTF score for getting credit (0–100) Strength of legal rights index (0–12)	30.00	DTF score for trading across borders (0–100) Time to export	59.60
Procedures (number) Time (days)	8.5 8.5	Depth of credit information index (0–8)	6 0	Documentary compliance (hours)	60
Cost (% of income per capita)	48.9	Credit bureau coverage (% of adults)	0.3	Border compliance (hours)	118
Minimum capital (% of income per capita)	273.4	Credit registry coverage (% of adults)	0.1	Cost to export	
				Documentary compliance (US\$)	160
Dealing with construction permits (rank)	176	Protecting minority investors (rank)	138	Border compliance (US\$)	585
DTF score for dealing with construction permits (0–100) Procedures (number)	44.40	DTF score for protecting minority investors (0–100) Extent of disclosure index (0–10)	41.67 7	Time to import Documentary compliance (hours)	26
Flocedules (liulibel)		Extern of disclosure maex (0-10)	/		36 84
	13 143	Extent of director liability index (0-10)	1	Rorder compliance (hours)	0-1
Time (days) Cost (% of warehouse value)	143	Extent of director liability index (0–10) Ease of shareholder suits index (0–10)	1 6	Border compliance (hours) Cost to import	
Time (days)		Ease of shareholder suits index (0–10) Extent of shareholder rights index (0–10)	6 4	Cost to import Documentary compliance (US\$)	205
Time (days) Cost (% of warehouse value) Building quality control index (0—15)	143 28.2 6.5	Ease of shareholder suits index (0–10) Extent of shareholder rights index (0–10) Extent of ownership and control index (0–10)	6 4 3	Cost to import	205 550
Time (days) Cost (% of warehouse value) Building quality control index (0–15) Getting electricity (rank)	143 28.2 6.5	Ease of shareholder suits index (0–10) Extent of shareholder rights index (0–10)	6 4	Cost to import Documentary compliance (US\$) Border compliance (US\$)	550
Time (days) Cost (% of warehouse value) Building quality control index (0–15) Getting electricity (rank) DTF score for getting electricity (0–100)	143 28.2 6.5 180 29.01	Ease of shareholder suits index (0–10) Extent of shareholder rights index (0–10) Extent of ownership and control index (0–10) Extent of corporate transparency index (0–10)	6 4 3 4	Cost to import Documentary compliance (US\$) Border compliance (US\$) Enforcing contracts (rank)	550 168
Time (days) Cost (% of warehouse value) Building quality control index (0–15) Getting electricity (rank)	143 28.2 6.5	Ease of shareholder suits index (0–10) Extent of shareholder rights index (0–10) Extent of ownership and control index (0–10)	6 4 3	Cost to import Documentary compliance (US\$) Border compliance (US\$)	550
Time (days) Cost (% of warehouse value) Building quality control index (0–15) Getting electricity (rank) DTF score for getting electricity (0–100) Procedures (number) Time (days) Cost (% of income per capita)	143 28.2 6.5 180 29.01 7 257 1,399.8	Ease of shareholder suits index (0–10) Extent of shareholder rights index (0–10) Extent of ownership and control index (0–10) Extent of corporate transparency index (0–10) Paying taxes (rank) DTF score for paying taxes (0–100) Payments (number per year)	155 54.93 46	Cost to import Documentary compliance (US\$) Border compliance (US\$) Enforcing contracts (rank) DTF score for enforcing contracts (0–100) Time (days) Cost (% of claim)	168 36.76 1,785 28.0
Time (days) Cost (% of warehouse value) Building quality control index (0–15) Getting electricity (rank) DTF score for getting electricity (0–100) Procedures (number) Time (days)	143 28.2 6.5 180 29.01 7 257	Ease of shareholder suits index (0–10) Extent of shareholder rights index (0–10) Extent of ownership and control index (0–10) Extent of corporate transparency index (0–10) Paying taxes (rank) DTF score for paying taxes (0–100) Payments (number per year) Time (hours per year)	155 54.93 46 218	Cost to import Documentary compliance (US\$) Border compliance (US\$) Enforcing contracts (rank) DTF score for enforcing contracts (0–100) Time (days)	168 36.76 1,785
Time (days) Cost (% of warehouse value) Building quality control index (0–15) Getting electricity (rank) DTF score for getting electricity (0–100) Procedures (number) Time (days) Cost (% of income per capita) Reliability of supply and transparency of tariffs index (0–8)	143 28.2 6.5 180 29.01 7 257 1,399.8 0	Ease of shareholder suits index (0–10) Extent of shareholder rights index (0–10) Extent of ownership and control index (0–10) Extent of comporate transparency index (0–10) Paying taxes (rank) DTF score for paying taxes (0–100) Payments (number per year) Time (hours per year) Total tax and contribution rate (% of profit)	155 54.93 46 218 45.5	Cost to import Documentary compliance (US\$) Border compliance (US\$) Enforcing contracts (rank) DTF score for enforcing contracts (0–100) Time (days) Cost (% of claim) Quality of judicial processes index (0–18)	550 168 36.76 1,785 28.0 7.5
Time (days) Cost (% of warehouse value) Building quality control index (0–15) Getting electricity (rank) DTF score for getting electricity (0–100) Procedures (number) Time (days) Cost (% of income per capita) Reliability of supply and transparency of tariffs index (0–8) Registering property (rank)	143 28.2 6.5 180 29.01 7 257 1,399.8 0	Ease of shareholder suits index (0–10) Extent of shareholder rights index (0–10) Extent of ownership and control index (0–10) Extent of corporate transparency index (0–10) Paying taxes (rank) DTF score for paying taxes (0–100) Payments (number per year) Time (hours per year)	155 54.93 46 218	Cost to import Documentary compliance (US\$) Border compliance (US\$) Enforcing contracts (rank) DTF score for enforcing contracts (0–100) Time (days) Cost (% of claim) Quality of judicial processes index (0–18) Resolving insolvency (rank)	550 168 36.76 1,785 28.0 7.5
Time (days) Cost (% of warehouse value) Building quality control index (0–15) Getting electricity (rank) DTF score for getting electricity (0–100) Procedures (number) Time (days) Cost (% of income per capita) Reliability of supply and transparency of tariffs index (0–8)	143 28.2 6.5 180 29.01 7 257 1,399.8 0	Ease of shareholder suits index (0–10) Extent of shareholder rights index (0–10) Extent of ownership and control index (0–10) Extent of comporate transparency index (0–10) Paying taxes (rank) DTF score for paying taxes (0–100) Payments (number per year) Time (hours per year) Total tax and contribution rate (% of profit)	155 54.93 46 218 45.5	Cost to import Documentary compliance (US\$) Border compliance (US\$) Enforcing contracts (rank) DTF score for enforcing contracts (0–100) Time (days) Cost (% of claim) Quality of judicial processes index (0–18)	550 168 36.76 1,785 28.0 7.5
Time (days) Cost (% of warehouse value) Building quality control index (0–15) Getting electricity (rank) DTF score for getting electricity (0–100) Procedures (number) Time (days) Cost (% of income per capita) Reliability of supply and transparency of tariffs index (0–8) Registering property (rank) DTF score for registering property (0–100) Procedures (number) Time (days)	143 28.2 6.5 180 29.01 7 257 1,399.8 0 126 54.41 5	Ease of shareholder suits index (0–10) Extent of shareholder rights index (0–10) Extent of ownership and control index (0–10) Extent of comporate transparency index (0–10) Paying taxes (rank) DTF score for paying taxes (0–100) Payments (number per year) Time (hours per year) Total tax and contribution rate (% of profit)	155 54.93 46 218 45.5	Cost to import Documentary compliance (US\$) Border compliance (US\$) Enforcing contracts (rank) DTF score for enforcing contracts (0–100) Time (days) Cost (% of claim) Quality of judicial processes index (0–18) Resolving insolvency (rank) DTF score for resolving insolvency (0–100) Time (years) Cost (% of estate)	550 168 36.76 1,785 28.0 7.5 168 0.00 no practice no practice
Time (days) Cost (% of warehouse value) Building quality control index (0–15) Getting electricity (rank) DTF score for getting electricity (0–100) Procedures (number) Time (days) Cost (% of income per capita) Reliability of supply and transparency of tariffs index (0–8) Registering property (rank) DTF score for registering property (0–100) Procedures (number)	143 28.2 6.5 180 29.01 7 257 1,399.8 0	Ease of shareholder suits index (0–10) Extent of shareholder rights index (0–10) Extent of ownership and control index (0–10) Extent of comporate transparency index (0–10) Paying taxes (rank) DTF score for paying taxes (0–100) Payments (number per year) Time (hours per year) Total tax and contribution rate (% of profit)	155 54.93 46 218 45.5	Cost to import Documentary compliance (US\$) Border compliance (US\$) Enforcing contracts (rank) DTF score for enforcing contracts (0–100) Time (days) Cost (% of claim) Quality of judicial processes index (0–18) Resolving insolvency (rank) DTF score for resolving insolvency (0–100) Time (years)	550 168 36.76 1,785 28.0 7.5 168 0.00 no practice

GUYANA Ease of doing business rank (1–190)	126	Latin America & Caribbean Overall distance to frontier (DTF) score (0–100)	56.28	GNI per capita (US\$) Population	4,250 773,303
Starting a business (rank)	92	Getting credit (rank)	90	Trading across borders (rank)	142
DTF score for starting a business (0–100)	85.55	DTF score for getting credit (0–100)	50.00	DTF score for trading across borders (0–100)	59.33
Procedures (number)	.7	Strength of legal rights index (0–12)	3	Time to export	
Time (days)	18	Depth of credit information index (0–8)	7	Documentary compliance (hours)	200
Cost (% of income per capita) Minimum capital (% of income per capita)	9.8 0.0	Credit bureau coverage (% of adults) Credit registry coverage (% of adults)	52.8 0.0	Border compliance (hours) Cost to export	72
William Capital (70 of income per capita)	0.0	Credit registry coverage (// or addits)	0.0	Documentary compliance (US\$)	78
Dealing with construction permits (rank)	163	Protecting minority investors (rank)	96	Border compliance (US\$)	378
DTF score for dealing with construction permits (0–100)	54.66	DTF score for protecting minority investors (0–100)	51.67	Time to import	
Procedures (number)	17	Extent of disclosure index (0–10)	5	Documentary compliance (hours)	156
Time (days)	208	Extent of director liability index (0–10)	5	Border compliance (hours)	84
Cost (% of warehouse value) Building quality control index (0—15)	1.5 4.0	Ease of shareholder suits index (0–10) Extent of shareholder rights index (0–10)	8 6	Cost to import Documentary compliance (US\$)	63
building quality control index (0-13)	4.0	Extent of smareholder rights index (0–10) Extent of ownership and control index (0–10)	2	Border compliance (US\$)	265
Getting electricity (rank)	132	Extent of corporate transparency index (0–10)	5	border compliance (054)	203
DTF score for getting electricity (0–100)	58.35			✓ Enforcing contracts (rank)	93
Procedures (number)	8	Paying taxes (rank)	123	DTF score for enforcing contracts (0–100)	57.87
Time (days)	82	DTF score for paying taxes (0–100)	65.08	Time (days)	581
Cost (% of income per capita)	441.7	Payments (number per year)	35	Cost (% of claim)	27.0
Reliability of supply and transparency of tariffs index (0–8)	4	Time (hours per year) Total tax and contribution rate (% of profit)	256 32.3	Quality of judicial processes index (0–18)	7.5
Registering property (rank)	110	Postfiling index (0–100)	54.24	Resolving insolvency (rank)	162
DTF score for registering property (0–100)	57.90	. Saming mack to 100/	54.44	DTF score for resolving insolvency (0–100)	22.38
Procedures (number)	6			Time (years)	3.0
Time (days)	45			Cost (% of estate)	28.5
Cost (% of property value)	4.6			Recovery rate (cents on the dollar)	18.4
Quality of land administration index (0–30)	7.5			Strength of insolvency framework index (0–16)	4.0
HAITI		Latin America & Caribbean		GNI per capita (US\$)	780
Ease of doing business rank (1–190)	181	Overall distance to frontier (DTF) score (0–100)	38.24	Population	10,847,334
•				·	
Starting a business (rank)	189	Getting credit (rank)	177	Trading across borders (rank)	77
DTF score for starting a business (0–100)	33.70	DTF score for getting credit (0–100) Strength of legal rights index (0–12)	10.00	DTF score for trading across borders (0–100)	76.90
Procedures (number) Time (days)	12 97	Depth of credit information index (0–8)	0	Time to export Documentary compliance (hours)	22
Cost (% of income per capita)	200.2	Credit bureau coverage (% of adults)	0.0	Border compliance (hours)	28
Minimum capital (% of income per capita)	14.0	Credit registry coverage (% of adults)	1.5	Cost to export	20
,				Documentary compliance (US\$)	48
Dealing with construction permits (rank)	177	Protecting minority investors (rank)	188	Border compliance (US\$)	368
DTF score for dealing with construction permits (0–100)	44.15	DTF score for protecting minority investors (0–100)	20.00	Time to import	
Procedures (number)	14	Extent of disclosure index (0–10)	2	Documentary compliance (hours)	28
Time (days)	98	Extent of director liability index (0–10)	3 4	Border compliance (hours)	83
Cost (% of warehouse value) Building quality control index (0—15)	21.6 5.0	Ease of shareholder suits index (0–10) Extent of shareholder rights index (0–10)	2	Cost to import Documentary compliance (US\$)	150
Building quality control index (0–13)	5.0	Extent of shareholder rights index (0–10) Extent of ownership and control index (0–10)	1	Border compliance (US\$)	563
Getting electricity (rank)	138	Extent of corporate transparency index (0–10)	0	border compliance (054)	303
DTF score for getting electricity (0–100)	55.40			Enforcing contracts (rank)	125
Procedures (number)	4	✗ Paying taxes (rank)	147	DTF score for enforcing contracts (0–100)	52.49
Time (days)	60	DTF score for paying taxes (0–100)	57.55	Time (days)	530
Cost (% of income per capita)	3,522.0	Payments (number per year)	47	Cost (% of claim)	42.6
Reliability of supply and transparency of tariffs index (0–8)	0	Time (hours per year) Total tax and contribution rate (% of profit)	184 42.8	Quality of judicial processes index (0–18)	7.0
Registering property (rank)	180	Postfiling index (0–100)	48.17	Resolving insolvency (rank)	168
DTF score for registering property (0–100)	32.22	restning mack (or ree)	40.17	DTF score for resolving insolvency (0–100)	0.00
Procedures (number)	5			Time (years)	no practice
Time (days)	312			Cost (% of estate)	no practice
Cost (% of property value)	6.9			Recovery rate (cents on the dollar)	0.0
Quality of land administration index (0–30)	2.5			Strength of insolvency framework index (0–16)	0.0
HONDURAS		Latin America & Caribbean		GNI per capita (US\$)	2,150
Ease of doing business rank (1–190)	115	Overall distance to frontier (DTF) score (0–100)	58.46	Population	9,112,867
Starting a business (rank)	150	Getting credit (rank)	12	Trading across borders (rank)	115
DTF score for starting a business (0–100)	76.98	DTF score for getting credit (0–100)	85.00	DTF score for trading across borders (0–100)	65.85
Procedures (number)	11	Strength of legal rights index (0–12)	9	Time to export	
Time (days)	13	Depth of credit information index (0-8)	8	Documentary compliance (hours)	48
Cost (% of income per capita)	41.3	Credit bureau coverage (% of adults)	44.9	Border compliance (hours)	88
Minimum capital (% of income per capita)	0.0	Credit registry coverage (% of adults)	20.9	Cost to export	
5 B 14 4 4 1 1 (1)	442		420	Documentary compliance (US\$)	80
Dealing with construction permits (rank) DTF score for dealing with construction permits (0–100)	113 65.44	Protecting minority investors (rank) DTF score for protecting minority investors (0–100)	129 45.00	Border compliance (US\$) Time to import	601
Procedures (number)	17	Extent of disclosure index (0–10)	45.00	Documentary compliance (hours)	72
Time (days)	94	Extent of disclosure index (0–10) Extent of director liability index (0–10)	8	Border compliance (hours)	96
Cost (% of warehouse value)	7.5	Ease of shareholder suits index (0-10)	6	Cost to import	30
Building quality control index (0–15)	10.0	Extent of shareholder rights index (0–10)	5	Documentary compliance (US\$)	70
		Extent of ownership and control index (0–10)	2	Border compliance (US\$)	483
Getting electricity (rank)	144	Extent of corporate transparency index (0–10)	3	Fuffered and according to the	455
DTF score for getting electricity (0–100)	53.61	Paving taxes (rapk)	164	Enforcing contracts (rank) DTF score for enforcing contracts (0–100)	152
Procedures (number) Time (days)	7 39	Paying taxes (rank) DTF score for paying taxes (0–100)	51.74	Time (days)	45.54 920
	790.8	Payments (number per year)	48	Cost (% of claim)	35.2
	0	Time (hours per year)	224	Quality of judicial processes index (0–18)	7.5
Cost (% of income per capita) Reliability of supply and transparency of tariffs index (0–8)		Total tax and contribution rate (% of profit)	44.4	. , , , , , , , , , , , , , , , , , , ,	
Cost (% of income per capita)		rotal tax and contribution rate (70 or pront)			142
Cost (% of income per capita) Reliability of supply and transparency of tariffs index (0–8) ** Registering property (rank)	91	Postfiling index (0–100)	35.14	Resolving insolvency (rank)	
Cost (% of income per capita) Reliability of supply and transparency of tariffs index (0–8) **Registering property (rank) DTF score for registering property (0–100)	91 63.42		35.14	DTF score for resolving insolvency (0–100)	32.07
Cost (% of income per capita) Reliability of supply and transparency of tariffs index (0–8) ** Registering property (rank) DTF score for registering property (0–100) Procedures (number)	91 63.42 6		35.14	DTF score for resolving insolvency (0–100) Time (years)	32.07 3.8
Cost (% of income per capita) Reliability of supply and transparency of tariffs index (0–8) ** Registering property (rank) DTF score for registering property (0–100) Procedures (number) Time (days)	91 63.42 6 29		35.14	DTF score for resolving insolvency (0–100) Time (years) Cost (% of estate)	32.07 3.8 14.5
Cost (% of income per capita) Reliability of supply and transparency of tariffs index (0–8) ** Registering property (rank) DTF score for registering property (0–100) Procedures (number)	91 63.42 6		35.14	DTF score for resolving insolvency (0–100) Time (years)	32.07 3.8

✗ Change making it more difficult to do business

	HONG YOUG CAR CHINA			n making it ea		
	HONG KONG SAR, CHINA Ease of doing business rank (1–190)	5	East Asia & Pacific Overall distance to frontier (DTF) score (0–100)	83.44	GNI per capita (US\$) Population	43,240 7,346,700
×	Starting a business (rank)	3	Getting credit (rank)	29	Trading across borders (rank)	31
	DTF score for starting a business (0–100)	98.14	DTF score for getting credit (0–100)	75.00	DTF score for trading across borders (0–100)	93.56
	Procedures (number) Time (days)	2 1.5	Strength of legal rights index (0-12) Depth of credit information index (0-8)	8 7	Time to export Documentary compliance (hours)	1
	Cost (% of income per capita)	1.1	Credit bureau coverage (% of adults)	100.0	Border compliance (hours)	2
	Minimum capital (% of income per capita)	0.0	Credit registry coverage (% of adults)	0.0	Cost to export	
	Dealing with construction permits (rank)	5	Protecting minority investors (rank)	9	Documentary compliance (US\$) Border compliance (US\$)	57 0
	DTF score for dealing with construction permits (0–100)	84.86	DTF score for protecting minority investors (0–100)	76.67	Time to import	Ü
	Procedures (number)	11	Extent of disclosure index (0–10)	10 8	Documentary compliance (hours) Border compliance (hours)	1 19
	Time (days) Cost (% of warehouse value)	72 0.7	Extent of director liability index (0–10) Ease of shareholder suits index (0–10)	9	Cost to import	19
	Building quality control index (0–15)	12.0	Extent of shareholder rights index (0-10)	7	Documentary compliance (US\$)	57
	Getting electricity (rank)	4	Extent of ownership and control index (0–10) Extent of corporate transparency index (0–10)	4 8	Border compliance (US\$)	266
	DTF score for getting electricity (0–100)	99.02	Extent of corporate transparency index (or 10)	O	Enforcing contracts (rank)	28
	Procedures (number)	3	Paying taxes (rank)	3	DTF score for enforcing contracts (0–100)	69.13
	Time (days) Cost (% of income per capita)	27 1.4	DTF score for paying taxes (0–100) Payments (number per year)	98.82 3	Time (days) Cost (% of claim)	385 23.6
	Reliability of supply and transparency of tariffs index (0–8)	8	Time (hours per year)	72	Quality of judicial processes index (0–18)	10.0
	2		Total tax and contribution rate (% of profit)	22.9	5 1:	42
~	Registering property (rank) DTF score for registering property (0–100)	55 73.54	Postfiling index (0–100)	98.85	Resolving insolvency (rank) DTF score for resolving insolvency (0–100)	43 65.69
	Procedures (number)	73.34			Time (years)	0.8
	Time (days)	27.5			Cost (% of estate)	5.0
	Cost (% of property value)	7.7 27.5			Recovery rate (cents on the dollar)	87.2
	Quality of land administration index (0–30)	21.5	0.500		Strength of insolvency framework index (0–16)	6.0
	HUNGARY Ease of doing business rank (1–190)	48	OECD high income Overall distance to frontier (DTF) score (0–100)	72.39	GNI per capita (US\$) Population	12,570 9,817,958
		79	Getting credit (rank)	29	Trading across borders (rank)	1
	Starting a business (rank) DTF score for starting a business (0–100)	87.60	DTF score for getting credit (0–100)	75.00	DTF score for trading across borders (0–100)	100.00
	Procedures (number)	6	Strength of legal rights index (0–12)	10	Time to export	
	Time (days)	7	Depth of credit information index (0–8)	5	Documentary compliance (hours)	1
	Cost (% of income per capita) Minimum capital (% of income per capita)	5.4 43.8	Credit bureau coverage (% of adults) Credit registry coverage (% of adults)	89.8 0.0	Border compliance (hours) Cost to export	0
	willing a pital (70 of meonie per capita)	45.0	credit registry coverage (70 or addres)	0.0	Documentary compliance (US\$)	0
	Dealing with construction permits (rank)	90	Protecting minority investors (rank)	108	Border compliance (US\$)	0
	DTF score for dealing with construction permits (0–100) Procedures (number)	67.93 20	DTF score for protecting minority investors (0–100) Extent of disclosure index (0–10)	50.00 2	Time to import Documentary compliance (hours)	1
	Time (days)	205.5	Extent of director liability index (0–10)	4	Border compliance (hours)	0
	Cost (% of warehouse value)	0.6	Ease of shareholder suits index (0–10)	6	Cost to import	
	Building quality control index (0–15)	13.0	Extent of shareholder rights index (0–10) Extent of ownership and control index (0–10)	6 5	Documentary compliance (US\$) Border compliance (US\$)	0
	Getting electricity (rank)	110	Extent of corporate transparency index (0–10)	7	Border compliance (033)	Ü
	DTF score for getting electricity (0–100)	63.26		02	Enforcing contracts (rank)	13
	Procedures (number) Time (days)	5 257	Paying taxes (rank) DTF score for paying taxes (0–100)	93 71.49	DTF score for enforcing contracts (0–100) Time (days)	73.75 605
	Cost (% of income per capita)	90.3	Payments (number per year)	11	Cost (% of claim)	15.0
	Reliability of supply and transparency of tariffs index (0–8)	7	Time (hours per year)	277	Quality of judicial processes index (0–18)	14.0
	Registering property (rank)	29	Total tax and contribution rate (% of profit) Postfiling index (0–100)	46.5 63.94	Resolving insolvency (rank)	62
	DTF score for registering property (0–100)	80.09	rostning mack (o roo)	03.54	DTF score for resolving insolvency (0–100)	54.75
	Procedures (number)	4			Time (years)	2.0
	Time (days) Cost (% of property value)	17.5 5.0			Cost (% of estate) Recovery rate (cents on the dollar)	14.5 43.7
	Quality of land administration index (0–30)	26.0			Strength of insolvency framework index (0–16)	10.0
	ICELAND		OECD high income		GNI per capita (US\$)	56,990
	Ease of doing business rank (1–190)	23	Overall distance to frontier (DTF) score (0–100)	78.50	Population	334,252
	Starting a business (rank)	55	Getting credit (rank)	68	Trading across borders (rank)	69
	DTF score for starting a business (0–100)	90.71	DTF score for getting credit (0–100)	60.00	DTF score for trading across borders (0–100)	80.27
	Procedures (number) Time (days)	5 11.5	Strength of legal rights index (0—12) Depth of credit information index (0—8)	5 7	Time to export Documentary compliance (hours)	2
	Cost (% of income per capita)	1.8	Credit bureau coverage (% of adults)	100.0	Border compliance (hours)	36
	Minimum capital (% of income per capita)	6.8	Credit registry coverage (% of adults)	0.0	Cost to export	
	Dealing with construction permits (rank)	64	Protecting minority investors (rank)	29	Documentary compliance (US\$) Border compliance (US\$)	40 655
	DTF score for dealing with construction permits (0–100)	71.72	DTF score for protecting minority investors (0–100)	68.33	Time to import	033
	Procedures (number)				Documentary compliance (hours)	3
		17	Extent of disclosure index (0–10)	7		
	Time (days)	84	Extent of director liability index (0-10)	5	Border compliance (hours)	24
					Border compliance (hours) Cost to import Documentary compliance (US\$)	24
	Time (days) Cost (% of warehouse value) Building quality control index (0–15)	84 0.3 8.0	Extent of director liability index (0–10) Ease of shareholder suits index (0–10) Extent of shareholder rights index (0–10) Extent of ownership and control index (0–10)	5 8 6 7	Border compliance (hours) Cost to import	
	Time (days) Cost (% of warehouse value) Building quality control index (0–15) Getting electricity (rank)	84 0.3 8.0	Extent of director liability index (0–10) Ease of shareholder suits index (0–10) Extent of shareholder rights index (0–10)	5 8 6	Border compliance (hours) Cost to import Documentary compliance (US\$) Border compliance (US\$)	0 655
	Time (days) Cost (% of warehouse value) Building quality control index (0–15)	84 0.3 8.0 11 92.24 4	Extent of director liability index (0–10) Ease of shareholder suits index (0–10) Extent of shareholder rights index (0–10) Extent of ownership and control index (0–10) Extent of corporate transparency index (0–10) Paying taxes (rank)	5 8 6 7 8	Border compliance (hours) Cost to import Documentary compliance (US\$)	0
	Time (days) Cost (% of warehouse value) Building quality control index (0–15) Getting electricity (rank) DIF score for getting electricity (0–100) Procedures (number) Time (days)	84 0.3 8.0 11 92.24 4 22	Extent of director liability index (0–10) Ease of shareholder suits index (0–10) Extent of shareholder rights index (0–10) Extent of comership and control index (0–10) Extent of corporate transparency index (0–10) Paying taxes (rank) DTF score for paying taxes (0–100)	5 8 6 7 8 33 84.54	Border compliance (hours) Cost to import Documentary compliance (US\$) Border compliance (US\$) Enforcing contracts (rank) DTF score for enforcing contracts (0–100) Time (days)	0 655 29 69.10 417
	Time (days) Cost (% of warehouse value) Building quality control index (0–15) Getting electricity (rank) DTF score for getting electricity (0–100) Procedures (number) Time (days) Cost (% of income per capita)	84 0.3 8.0 11 92.24 4 22 9.4	Extent of director liability index (0–10) Ease of shareholder suits index (0–10) Extent of shareholder rights index (0–10) Extent of swareholder rights index (0–10) Extent of corporate transparency index (0–10) Paying taxes (rank) DTF score for paying taxes (0–100) Payments (number per year)	5 8 6 7 8 33 84.54 21	Border compliance (hours) Cost to import Documentary compliance (US\$) Border compliance (US\$) Enforcing contracts (rank) DTF score for enforcing contracts (0–100) Time (days) Cost (% of claim)	0 655 29 69.10 417 9.0
	Time (days) Cost (% of warehouse value) Building quality control index (0–15) Getting electricity (rank) DIF score for getting electricity (0–100) Procedures (number) Time (days)	84 0.3 8.0 11 92.24 4 22 9.4 7	Extent of director liability index (0–10) Ease of shareholder suits index (0–10) Extent of shareholder rights index (0–10) Extent of comership and control index (0–10) Extent of corporate transparency index (0–10) Paying taxes (rank) DTF score for paying taxes (0–100)	5 8 6 7 8 33 84.54	Border compliance (hours) Cost to import Documentary compliance (US\$) Border compliance (US\$) Enforcing contracts (rank) DTF score for enforcing contracts (0–100) Time (days)	0 655 29 69.10 417
	Time (days) Cost (% of warehouse value) Building quality control index (0–15) Getting electricity (rank) DTF score for getting electricity (0–100) Procedures (number) Time (days) Cost (% of income per capita) Reliability of supply and transparency of tariffs index (0–8) Registering property (rank)	84 0.3 8.0 11 92.24 4 22 9.4 7	Extent of director liability index (0–10) Ease of shareholder suits index (0–10) Extent of shareholder rights index (0–10) Extent of ownership and control index (0–10) Extent of corporate transparency index (0–10) Paying taxes (rank) DTF score for paying taxes (0–100) Payments (number per year) Time (hours per year)	5 8 6 7 8 8 33 84.54 21 140	Border compliance (hours) Cost to import Documentary compliance (US\$) Border compliance (US\$) Enforcing contracts (rank) DTF score for enforcing contracts (0–100) Time (days) Cost (% of claim) Quality of judicial processes index (0–18) Resolving insolvency (rank)	0 655 29 69.10 417 9.0 7.5
	Time (days) Cost (% of warehouse value) Building quality control index (0–15) Getting electricity (rank) DTF score for getting electricity (0–100) Procedures (number) Time (days) Cost (% of income per capita) Reliability of supply and transparency of tariffs index (0–8) Registering property (rank) DTF score for registering property (0–100)	84 0.3 8.0 11 92.24 4 22 9.4 7	Extent of director liability index (0–10) Ease of shareholder suits index (0–10) Extent of shareholder rights index (0–10) Extent of swareship and control index (0–10) Extent of corporate transparency index (0–10) Paying taxes (rank) DTF score for paying taxes (0–100) Payments (number per year) Time (hours per year) Total tax and contribution rate (% of profit)	5 8 6 7 8 33 84.54 21 140 29.7	Border compliance (hours) Cost to import Documentary compliance (US\$) Border compliance (US\$) Enforcing contracts (rank) DTF score for enforcing contracts (0–100) Time (days) Cost (% of claim) Quality of judicial processes index (0–18) Resolving insolvency (rank) DTF score for resolving insolvency (0–100)	0 655 29 69.10 417 9.0 7.5
	Time (days) Cost (% of warehouse value) Building quality control index (0–15) Getting electricity (rank) DTF score for getting electricity (0–100) Procedures (number) Time (days) Cost (% of income per capita) Reliability of supply and transparency of tariffs index (0–8) Registering property (rank)	84 0.3 8.0 11 92.24 4 22 9.4 7	Extent of director liability index (0–10) Ease of shareholder suits index (0–10) Extent of shareholder rights index (0–10) Extent of swareship and control index (0–10) Extent of corporate transparency index (0–10) Paying taxes (rank) DTF score for paying taxes (0–100) Payments (number per year) Time (hours per year) Total tax and contribution rate (% of profit)	5 8 6 7 8 33 84.54 21 140 29.7	Border compliance (hours) Cost to import Documentary compliance (US\$) Border compliance (US\$) Enforcing contracts (rank) DTF score for enforcing contracts (0–100) Time (days) Cost (% of claim) Quality of judicial processes index (0–18) Resolving insolvency (rank)	0 655 29 69.10 417 9.0 7.5
	Time (days) Cost (% of warehouse value) Building quality control index (0–15) Getting electricity (rank) DTF score for getting electricity (0–100) Procedures (number) Time (days) Cost (% of income per capita) Reliability of supply and transparency of tariffs index (0–8) Registering property (rank) DTF score for registering property (0–100) Procedures (number)	84 0.3 8.0 11 92.24 4 22 9.4 7	Extent of director liability index (0–10) Ease of shareholder suits index (0–10) Extent of shareholder rights index (0–10) Extent of swareship and control index (0–10) Extent of corporate transparency index (0–10) Paying taxes (rank) DTF score for paying taxes (0–100) Payments (number per year) Time (hours per year) Total tax and contribution rate (% of profit)	5 8 6 7 8 33 84.54 21 140 29.7	Border compliance (hours) Cost to import Documentary compliance (US\$) Border compliance (US\$) Enforcing contracts (rank) DTF score for enforcing contracts (0–100) Time (days) Cost (% of claim) Quality of judicial processes index (0–18) Resolving insolvency (rank) DTF score for resolving insolvency (0–100) Time (years)	0 655 29 69.10 417 9.0 7.5

INDIA Ease of doing business rank (1–190)	100		South Asia Overall distance to frontier (DTF) score (0–100)	60.76	GNI per capita (US\$) Population	1,680 1,324,171,354
✓ Starting a business (rank)	156	V	Getting credit (rank)	29	✓ Trading across borders (rank)	146
DTF score for starting a business (0–100)	75.40		DTF score for getting credit (0–100)	75.00	DTF score for trading across borders (0–100)	58.56
Procedures (number) Time (days)	11.5 29.8		Strength of legal rights index (0–12) Depth of credit information index (0–8)	8 7	Time to export Documentary compliance (hours)	38.4
Cost (% of income per capita)	14.8		Credit bureau coverage (% of adults)	43.5	Border compliance (hours)	106.1
Minimum capital (% of income per capita)	0.0		Credit registry coverage (% of adults)	0.0	Cost to export Documentary compliance (US\$)	91.9
✓ Dealing with construction permits (rank)	181	V	Protecting minority investors (rank)	4	Border compliance (US\$)	382.4
DTF score for dealing with construction permits (0–100)	38.80		DTF score for protecting minority investors (0–100)	80.00	Time to import	64.3
Procedures (number) Time (days)	30.1 143.9		Extent of disclosure index (0–10) Extent of director liability index (0–10)	8 7	Documentary compliance (hours) Border compliance (hours)	61.3 264.5
Cost (% of warehouse value)	23.2		Ease of shareholder suits index (0–10)	7	Cost to import	201.3
Building quality control index (0–15)	11.5		Extent of shareholder rights index (0–10)	10	Documentary compliance (US\$)	134.8
Getting electricity (rank)	29		Extent of ownership and control index (0–10) Extent of corporate transparency index (0–10)	8 8	Border compliance (US\$)	543.2
DTF score for getting electricity (0–100)	85.21				Enforcing contracts (rank)	164
Procedures (number) Time (days)	5 45.9	~	Paying taxes (rank) DTF score for paying taxes (0–100)	119 66.06	DTF score for enforcing contracts (0–100) Time (days)	40.76 1,445
Cost (% of income per capita)	96.7		Payments (number per year)	13	Cost (% of claim)	31.0
Reliability of supply and transparency of tariffs index (0–8)	7		Time (hours per year)	214	Quality of judicial processes index (0–18)	10.3
Registering property (rank)	154		Total tax and contribution rate (% of profit) Postfiling index (0–100)	55.3 49.31	Resolving insolvency (rank)	103
DTF score for registering property (0–100)	47.08		rostning index (o 100)	45.51	DTF score for resolving insolvency (0–100)	40.75
Procedures (number)	8				Time (years)	4.3
Time (days)	53				Cost (% of estate)	9.0
Cost (% of property value) Quality of land administration index (0–30)	8.4 8.2				Recovery rate (cents on the dollar) Strength of insolvency framework index (0–16)	26.4 8.5
INDONESIA	0.2		East Asia & Pacific		GNI per capita (US\$)	3,400
Ease of doing business rank (1–190)	72		Overall distance to frontier (DTF) score (0–100)	66.47	Population	261,115,456
	144	.,	Getting credit (rank)	55	·	112
✓ Starting a business (rank) DTF score for starting a business (0−100)	77.93	~	DTF score for getting credit (0–100)	65.00	Trading across borders (rank) DTF score for trading across borders (0–100)	66.59
Procedures (number)	11.2		Strength of legal rights index (0–12)	6	Time to export	
Time (days)	23.1		Depth of credit information index (0–8)	7	Documentary compliance (hours)	61.3
Cost (% of income per capita) Minimum capital (% of income per capita)	10.9 0.0		Credit bureau coverage (% of adults) Credit registry coverage (% of adults)	18.3 55.3	Border compliance (hours) Cost to export	53.3
William capital (78 of meonic per capita)	0.0		credit registry coverage (% or addres)	33.3	Documentary compliance (US\$)	138.8
Dealing with construction permits (rank)	108	~	Protecting minority investors (rank)	43	Border compliance (US\$)	253.7
DTF score for dealing with construction permits (0–100) Procedures (number)	66.08 17		DTF score for protecting minority investors (0–100) Extent of disclosure index (0–10)	63.33 10	Time to import Documentary compliance (hours)	119.2
Time (days)	200.2		Extent of director liability index (0–10)	5	Border compliance (hours)	99.4
Cost (% of warehouse value)	4.8		Ease of shareholder suits index (0–10)	2	Cost to import	
Building quality control index (0–15)	13.0		Extent of shareholder rights index (0–10) Extent of ownership and control index (0–10)	7 7	Documentary compliance (US\$) Border compliance (US\$)	164.4 382.6
✓ Getting electricity (rank)	38		Extent of corporate transparency index (0–10)	7	Border compliance (033)	302.0
DTF score for getting electricity (0–100)	83.87		P	111	Enforcing contracts (rank)	145
Procedures (number) Time (days)	4 34	~	Paying taxes (rank) DTF score for paying taxes (0–100)	114 68.04	DTF score for enforcing contracts (0–100) Time (days)	47.23 403
Cost (% of income per capita)	276.1		Payments (number per year)	43	Cost (% of claim)	70.3
Reliability of supply and transparency of tariffs index (0–8)	5		Time (hours per year)	207.5	Quality of judicial processes index (0–18)	7.9
Registering property (rank)	106		Total tax and contribution rate (% of profit) Postfiling index (0–100)	30.0 68.82	Resolving insolvency (rank)	38
DTF score for registering property (0–100)	59.01				DTF score for resolving insolvency (0–100)	67.61
Procedures (number)	5 27.6				Time (years) Cost (% of estate)	1.1 21.6
Time (days) Cost (% of property value)	8.3				Recovery rate (cents on the dollar)	64.7
Quality of land administration index (0-30)	11.3				Strength of insolvency framework index (0–16)	10.5
IRAN, ISLAMIC REP.			Middle East & North Africa		GNI per capita (US\$)	4,683
Ease of doing business rank (1–190)	124		Overall distance to frontier (DTF) score (0–100)	56.48	Population	80,277,428
Starting a business (rank)	97	V	Getting credit (rank)	90	Trading across borders (rank)	166
DTF score for starting a business (0–100)	85.16		DTF score for getting credit (0–100)	50.00	DTF score for trading across borders (0–100)	46.11
Procedures (number) Time (days)	8.5 15		Strength of legal rights index (0–12) Depth of credit information index (0–8)	2 8	Time to export Documentary compliance (hours)	120
Cost (% of income per capita)	1.4		Credit bureau coverage (% of adults)	55.8	Border compliance (hours)	101
Minimum capital (% of income per capita)	0.0		Credit registry coverage (% of adults)	54.7	Cost to export	
Dealing with construction permits (rank)	25		Protecting minority investors (rank)	170	Documentary compliance (US\$) Border compliance (US\$)	125 565
DTF score for dealing with construction permits (0–100)	78.07		DTF score for protecting minority investors (0–100)	33.33	Time to import	505
Procedures (number)	15		Extent of disclosure index (0-10)	7	Documentary compliance (hours)	192
Time (days) Cost (% of warehouse value)	99 2.0		Extent of director liability index (0–10) Ease of shareholder suits index (0–10)	4 1	Border compliance (hours) Cost to import	141
Building quality control index (0–15)	12.5		Extent of shareholder rights index (0-10)	3	Documentary compliance (US\$)	197
Catting all atticites (1991)	0.0		Extent of ownership and control index (0–10)	3	Border compliance (US\$)	660
Getting electricity (rank) DTF score for getting electricity (0–100)	68.43		Extent of corporate transparency index (0–10)	2	Enforcing contracts (rank)	80
Procedures (number)	6		Paying taxes (rank)	150	DTF score for enforcing contracts (0–100)	59.07
Time (days)	1 064 0		DTF score for paying taxes (0–100)	56.57	Time (days)	505
Cost (% of income per capita) Reliability of supply and transparency of tariffs index (0–8)	1,064.9 5		Payments (number per year) Time (hours per year)	20 344	Cost (% of claim) Quality of judicial processes index (0–18)	17.0 5.0
			Total tax and contribution rate (% of profit)	44.7		
Registering property (rank)	87		Postfiling index (0–100)	26.88	Resolving insolvency (rank)	160
	64.16				DTF score for resolving insolvency (0–100) Time (years)	23.93 4.5
DTF score for registering property (0–100) Procedures (number)	7					
Procedures (number) Time (days)	7 12				Cost (% of estate)	15.0
Procedures (number)						

✗ Change making it more difficult to do business

	IRAQ	460	Middle East & North Africa		GNI per capita (US\$)	5,430
	Ease of doing business rank (1–190)	168	Overall distance to frontier (DTF) score (0–100)	44.87	Population	37,202,572
~	Starting a business (rank)		Getting credit (rank)	186	Trading across borders (rank)	179
	DTF score for starting a business (0–100) Procedures (number)	75.87 8.5	DTF score for getting credit (0–100) Strength of legal rights index (0–12)	0.00	DTF score for trading across borders (0–100) Time to export	25.33
	Time (days)	26.5	Depth of credit information index (0-8)	0	Documentary compliance (hours)	504
	Cost (% of income per capita)	43.3	Credit bureau coverage (% of adults)	0.0	Border compliance (hours)	85
	Minimum capital (% of income per capita)	18.5	Credit registry coverage (% of adults)	1.2	Cost to export Documentary compliance (US\$)	1,800
	Dealing with construction permits (rank)	93	Protecting minority investors (rank)	124	Border compliance (US\$)	1,118
	DTF score for dealing with construction permits (0–100)	67.66	DTF score for protecting minority investors (0–100)	46.67	Time to import	
	Procedures (number)	11	Extent of disclosure index (0–10)	4	Documentary compliance (hours)	176
	Time (days) Cost (% of warehouse value)	167 0.3	Extent of director liability index (0–10) Ease of shareholder suits index (0–10)	5 5	Border compliance (hours) Cost to import	131
	Building quality control index (0–15)	5.5	Extent of shareholder rights index (0–10)	8	Documentary compliance (US\$)	500
			Extent of ownership and control index (0–10)	3	Border compliance (US\$)	644
	Getting electricity (rank) DTF score for getting electricity (0–100)	116	Extent of corporate transparency index (0–10)	3	Fufausina contracto (contr	144
	Procedures (number)	61.64 5	Paying taxes (rank)	129	Enforcing contracts (rank) DTF score for enforcing contracts (0–100)	48.02
	Time (days)	51	DTF score for paying taxes (0–100)	63.55	Time (days)	520
	Cost (% of income per capita)	466.6	Payments (number per year)	15	Cost (% of claim)	28.1
	Reliability of supply and transparency of tariffs index (0–8)	0	Time (hours per year) Total tax and contribution rate (% of profit)	312 30.8	Quality of judicial processes index (0–18)	1.5
	Registering property (rank)	101	Postfiling index (0–100)	21.43	Resolving insolvency (rank)	168
	DTF score for registering property (0–100)	59.97	rossiming mack (c. 1887)	211.15	DTF score for resolving insolvency (0–100)	0.00
	Procedures (number)	5			Time (years)	no practice
	Time (days)	51			Cost (% of estate)	no practice
	Cost (% of property value)	5.7			Recovery rate (cents on the dollar)	0.0
	Quality of land administration index (0–30)	10.5			Strength of insolvency framework index (0–16)	0.0
	IRELAND		OECD high income		GNI per capita (US\$)	52,560
	Ease of doing business rank (1–190)	17	Overall distance to frontier (DTF) score (0–100)	79.51	Population	4,773,095
	Starting a business (rank)	8	Getting credit (rank)	42	Trading across borders (rank)	47
	DTF score for starting a business (0–100)	95.91	DTF score for getting credit (0–100)	70.00	DTF score for trading across borders (0–100)	87.25
	Procedures (number)	3	Strength of legal rights index (0–12)	7	Time to export	1
	Time (days) Cost (% of income per capita)	5 0.2	Depth of credit information index (0–8) Credit bureau coverage (% of adults)	7 100.0	Documentary compliance (hours) Border compliance (hours)	1 24
	Minimum capital (% of income per capita)	0.2	Credit buleau coverage (% of adults)	0.0	Cost to export	24
					Documentary compliance (US\$)	75
	Dealing with construction permits (rank)	30	Protecting minority investors (rank)	10	Border compliance (US\$)	305
	DTF score for dealing with construction permits (0–100) Procedures (number)	76.99 10	DTF score for protecting minority investors (0–100) Extent of disclosure index (0–10)	75.00 9	Time to import Documentary compliance (hours)	1
	Time (days)	149.5	Extent of disclosure index (0–10) Extent of director liability index (0–10)	8	Border compliance (hours)	1 24
	Cost (% of warehouse value)	4.6	Ease of shareholder suits index (0–10)	9	Cost to import	
	Building quality control index (0-15)	13.0	Extent of shareholder rights index (0–10)	7	Documentary compliance (US\$)	75
	Catting alactuicity (contr)	25	Extent of ownership and control index (0–10)	4	Border compliance (US\$)	253
	Getting electricity (rank) DTF score for getting electricity (0–100)	35 84.22	Extent of corporate transparency index (0–10)	8	Enforcing contracts (rank)	98
	Procedures (number)	5	Paying taxes (rank)	4	DTF score for enforcing contracts (0–100)	56.03
	Time (days)	85	DTF score for paying taxes (0–100)	94.46	Time (days)	650
	Cost (% of income per capita)	52.8	Payments (number per year)	9	Cost (% of claim)	26.9
	Reliability of supply and transparency of tariffs index (0–8)	8	Time (hours per year) Total tax and contribution rate (% of profit)	82 26.0	Quality of judicial processes index (0–18)	7.5
	Registering property (rank)	40	Postfiling index (0–100)	92.93	Resolving insolvency (rank)	17
	DTF score for registering property (0–100)	76.29	, , , , , , , , , , , , , , , , , , ,		DTF score for resolving insolvency (0–100)	79.00
	Procedures (number)	5			Time (years)	0.4
	Time (days) Cost (% of property value)	31.5 2.5			Cost (% of estate)	9.0 85.8
	Quality of land administration index (0–30)	2.5			Recovery rate (cents on the dollar) Strength of insolvency framework index (0–16)	10.5
	ISRAEL	21.0	OECD high income		GNI per capita (US\$)	36,190
	Ease of doing business rank (1–190)	54	Overall distance to frontier (DTF) score (0–100)	71.42	Population	8.547.100
	Stanting a business (reals)	27	Catting and the (mark)		Trading course bondons (souls)	
	Starting a business (rank) DTF score for starting a business (0–100)	92.30	Getting credit (rank) DTF score for getting credit (0–100)	55 65.00	Trading across borders (rank) DTF score for trading across borders (0–100)	82.85
	Procedures (number)	4	Strength of legal rights index (0–12)	6	Time to export	02.03
	Time (days)	12	Depth of credit information index (0-8)	7	Documentary compliance (hours)	13
	Cost (% of income per capita)	3.2	Credit bureau coverage (% of adults)	71.4	Border compliance (hours)	36
	Minimum capital (% of income per capita)	0.0	Credit registry coverage (% of adults)	0.0	Cost to export Documentary compliance (US\$)	70
	Dealing with construction permits (rank)	65	Protecting minority investors (rank)	16	Border compliance (US\$)	73 150
	DTF score for dealing with construction permits (0–100)	71.69	DTF score for protecting minority investors (0–100)	73.33	Time to import	.50
	Procedures (number)	15	Extent of disclosure index (0–10)	7	Documentary compliance (hours)	44
	Time (days)	209	Extent of director liability index (0–10) Ease of shareholder suits index (0–10)	9 9	Border compliance (hours)	64
	Cost (% of warehouse value) Building quality control index (0–15)	1.4 13.0	Extent of shareholder rights index (0—10)	7	Cost to import Documentary compliance (US\$)	70
		.5.0	Extent of ownership and control index (0-10)	3	Border compliance (US\$)	307
	Getting electricity (rank)	77	Extent of corporate transparency index (0–10)	9		
	DTF score for getting electricity (0–100)	75.20			Enforcing contracts (rank)	92
	DTF score for getting electricity (0–100) Procedures (number)	75.20 6	Paying taxes (rank)	99	DTF score for enforcing contracts (0–100)	57.93
	DTF score for getting electricity (0–100) Procedures (number) Time (days)	75.20 6 102	Paying taxes (rank) DTF score for paying taxes (0–100)		DTF score for enforcing contracts (0–100) Time (days)	
	DTF score for getting electricity (0–100) Procedures (number)	75.20 6	Paying taxes (rank) DTF score for paying taxes (0–100) Payments (number per year) Time (hours per year)	99 70.35	DTF score for enforcing contracts (0–100)	57.93 975
	DTF score for getting electricity (0–100) Procedures (number) Time (days) Cost (% of income per capita) Reliability of supply and transparency of tariffs index (0–8)	75.20 6 102 14.1 7	Paying taxes (rank) DTF score for paying taxes (0–100) Payments (number per year) Time (hours per year) Total tax and contribution rate (% of profit)	99 70.35 33 235 27.0	DTF score for enforcing contracts (0–100) Time (days) Cost (% of claim) Quality of judicial processes index (0–18)	57.93 975 25.3 13.0
	DTF score for getting electricity (0–100) Procedures (number) Time (days) Cost (% of income per capita) Reliability of supply and transparency of tariffs index (0–8) Registering property (rank)	75.20 6 102 14.1 7	Paying taxes (rank) DTF score for paying taxes (0–100) Payments (number per year) Time (hours per year)	99 70.35 33 235	DTF score for enforcing contracts (0–100) Time (days) Cost (% of claim) Quality of judicial processes index (0–18) Resolving insolvency (rank)	57.93 975 25.3 13.0
	DTF score for getting electricity (0–100) Procedures (number) Time (days) Cost (% of income per capita) Reliability of supply and transparency of tariffs index (0–8) Registering property (rank) DTF score for registering property (0–100)	75.20 6 102 14.1 7	Paying taxes (rank) DTF score for paying taxes (0–100) Payments (number per year) Time (hours per year) Total tax and contribution rate (% of profit)	99 70.35 33 235 27.0	DTF score for enforcing contracts (0–100) Time (days) Cost (% of claim) Quality of judicial processes index (0–18) Resolving insolvency (rank) DTF score for resolving insolvency (0–100)	57.93 975 25.3 13.0 29 72.74
	DTF score for getting electricity (0–100) Procedures (number) Time (days) Cost (% of income per capita) Reliability of supply and transparency of tariffs index (0–8) Registering property (rank)	75.20 6 102 14.1 7	Paying taxes (rank) DTF score for paying taxes (0–100) Payments (number per year) Time (hours per year) Total tax and contribution rate (% of profit)	99 70.35 33 235 27.0	DTF score for enforcing contracts (0–100) Time (days) Cost (% of claim) Quality of judicial processes index (0–18) Resolving insolvency (rank)	57.93 975 25.3 13.0
	DTF score for getting electricity (0–100) Procedures (number) Time (days) Cost (% of income per capita) Reliability of supply and transparency of tariffs index (0–8) Registering property (rank) DTF score for registering property (0–100) Procedures (number)	75.20 6 102 14.1 7 130 52.84 6	Paying taxes (rank) DTF score for paying taxes (0–100) Payments (number per year) Time (hours per year) Total tax and contribution rate (% of profit)	99 70.35 33 235 27.0	DTF score for enforcing contracts (0–100) Time (days) Cost (% of claim) Quality of judicial processes index (0–18) Resolving insolvency (rank) DTF score for resolving insolvency (0–100) Time (years)	57.93 975 25.3 13.0 29 72.74 2.0

	ITALY		OECD high income		GNI per capita (US\$)	31,590
	Ease of doing business rank (1–190)	46	Overall distance to frontier (DTF) score (0–100)	72.70	Population	60,600,590
	Starting a business (rank)	66	Getting credit (rank)	105	Trading across borders (rank)	1
	DTF score for starting a business (0–100)	89.42	DTF score for getting credit (0–100)	45.00	DTF score for trading across borders (0–100)	100.00
	Procedures (number) Time (days)	6 6.5	Strength of legal rights index (0–12) Depth of credit information index (0–8)	2 7	Time to export Documentary compliance (hours)	1
	Cost (% of income per capita)	13.7	Credit bureau coverage (% of adults)	100.0	Border compliance (hours)	0
	Minimum capital (% of income per capita)	0.0	Credit registry coverage (% of adults)	30.1	Cost to export Documentary compliance (US\$)	0
	Dealing with construction permits (rank)	96	Protecting minority investors (rank)	62	Border compliance (US\$)	0
	DTF score for dealing with construction permits (0–100)	67.26	DTF score for protecting minority investors (0–100)	58.33	Time to import	
	Procedures (number) Time (days)	12 227.5	Extent of disclosure index (0–10) Extent of director liability index (0–10)	7 4	Documentary compliance (hours) Border compliance (hours)	1 0
	Cost (% of warehouse value)	3.6	Ease of shareholder suits index (0-10)	6	Cost to import	
	Building quality control index (0–15)	11.0	Extent of shareholder rights index (0–10)	6 4	Documentary compliance (US\$)	0
0	Getting electricity (rank)	28	Extent of ownership and control index (0–10) Extent of corporate transparency index (0–10)	8	Border compliance (US\$)	U
Ť	DTF score for getting electricity (0–100)	85.27			Enforcing contracts (rank)	108
	Procedures (number) Time (days)	4 82	✓ Paying taxes (rank) DTF score for paying taxes (0–100)	112 68.29	DTF score for enforcing contracts (0–100) Time (days)	54.79 1,120
	Cost (% of income per capita)	156.5	Payments (number per year)	14	Cost (% of claim)	23.1
	Reliability of supply and transparency of tariffs index (0–8)	7	Time (hours per year)	238	Quality of judicial processes index (0–18)	13.0
	Registering property (rank)	23	Total tax and contribution rate (% of profit) Postfiling index (0—100)	48.0 52.39	Resolving insolvency (rank)	24
	DTF score for registering property (0–100)	81.70			DTF score for resolving insolvency (0–100)	76.97
	Procedures (number)	4			Time (years)	1.8
	Time (days) Cost (% of property value)	16 4.4			Cost (% of estate) Recovery rate (cents on the dollar)	22.0 64.6
	Quality of land administration index (0–30)	26.5			Strength of insolvency framework index (0–16)	13.5
	JAMAICA		Latin America & Caribbean		GNI per capita (US\$)	4,660
	Ease of doing business rank (1–190)	70	Overall distance to frontier (DTF) score (0–100)	67.27	Population	2,881,355
V	Starting a business (rank)	5	Getting credit (rank)	20	✓ Trading across borders (rank)	130
	DTF score for starting a business (0–100)	97.30	DTF score for getting credit (0–100)	80.00	DTF score for trading across borders (0–100)	61.54
	Procedures (number) Time (days)	2	Strength of legal rights index (0–12) Depth of credit information index (0–8)	9 7	Time to export Documentary compliance (hours)	47
	Cost (% of income per capita)	4.8	Credit bureau coverage (% of adults)	24.1	Border compliance (hours)	58
	Minimum capital (% of income per capita)	0.0	Credit registry coverage (% of adults)	0.0	Cost to export	
	Dealing with construction permits (rank)	98	Protecting minority investors (rank)	81	Documentary compliance (US\$) Border compliance (US\$)	90 876
	DTF score for dealing with construction permits (0–100)	67.22	DTF score for protecting minority investors (0–100)	55.00	Time to import	070
	Procedures (number)	19	Extent of disclosure index (0–10)	4	Documentary compliance (hours)	56
	Time (days) Cost (% of warehouse value)	141.5 1.7	Extent of director liability index (0–10) Ease of shareholder suits index (0–10)	8 5	Border compliance (hours) Cost to import	80
	Building quality control index (0–15)	10.0	Extent of shareholder rights index (0-10)	6	Documentary compliance (US\$)	90
	Catting alastoista (sould	0.1	Extent of ownership and control index (0–10)	4	Border compliance (US\$)	906
~	Getting electricity (rank) DTF score for getting electricity (0–100)	91 71.11	Extent of corporate transparency index (0–10)	6	Enforcing contracts (rank)	127
	Procedures (number)	7	Paying taxes (rank)	122	DTF score for enforcing contracts (0–100)	51.87
	Time (days) Cost (% of income per capita)	95 237.3	DTF score for paying taxes (0–100) Payments (number per year)	65.67 11	Time (days) Cost (% of claim)	550 50.2
	Reliability of supply and transparency of tariffs index (0–8)	7	Time (hours per year)	268	Quality of judicial processes index (0–18)	8.5
	Devision was set (val)	120	Total tax and contribution rate (% of profit)	33.1	Paralaina in a kaomina (mala)	25
	Registering property (rank) DTF score for registering property (0–100)	128 53.70	Postfiling index (0–100)	19.68	Resolving insolvency (rank) DTF score for resolving insolvency (0–100)	35 69.31
	Procedures (number)	8			Time (years)	1.1
	Time (days) Cost (% of property value)	18 9.8			Cost (% of estate)	18.0
	Quality of land administration index (0–30)	14.0			Recovery rate (cents on the dollar) Strength of insolvency framework index (0–16)	64.9 11.0
	Quality of land administration index (0–30)		OECD high income		Strength of insolvency framework index (0–16)	64.9 11.0
	Quality of land administration index (0–30) JAPAN Ease of doing business rank (1–190)		OECD high income Overall distance to frontier (DTF) score (0–100)	75.68		64.9
	JAPAN Ease of doing business rank (1–190)	14.0		75.68	Strength of insolvency framework index (0–16) GNI per capita (USS) Population	64.9 11.0 38,000
	JAPAN Ease of doing business rank (1–190) Starting a business (rank) DTF score for starting a business (0–100)	14.0 34 106 84.37	Overall distance to frontier (DTF) score (0–100) Getting credit (rank) DTF score for getting credit (0–100)	77 55.00	Strength of insolvency framework index (0–16) GNI per capita (USS) Population Trading across borders (rank) DTF score for trading across borders (0–100)	64.9 11.0 38,000 126,994,511
	JAPAN Ease of doing business rank (1–190) Starting a business (rank) DTF score for starting a business (0–100) Procedures (number)	14.0 34 106 84.37 9	Overall distance to frontier (DTF) score (0–100) Getting credit (rank) DTF score for getting credit (0–100) Strength of legal rights index (0–12)	77 55.00 5	Strength of insolvency framework index (0–16) GNI per capita (USS) Population Trading across borders (rank) DTF score for trading across borders (0–100) Time to export	64.9 11.0 38,000 126,994,511 51 86.51
	JAPAN Ease of doing business rank (1–190) Starting a business (rank) DTF score for starting a business (0–100) Procedures (number) Time (days)	14.0 34 106 84.37	Overall distance to frontier (DTF) score (0–100) Getting credit (rank) DTF score for getting credit (0–100) Strength of legal rights index (0–12) Depth of credit information index (0–8)	77 55.00	Strength of insolvency framework index (0–16) GNI per capita (USS) Population Trading across borders (rank) DIF score for trading across borders (0–100) Time to export Documentary compliance (hours)	64.9 11.0 38,000 126,994,511
	JAPAN Ease of doing business rank (1–190) Starting a business (rank) DTF score for starting a business (0–100) Procedures (number)	14.0 34 106 84.37 9 12.2	Overall distance to frontier (DTF) score (0–100) Getting credit (rank) DTF score for getting credit (0–100) Strength of legal rights index (0–12)	77 55.00 5 6	Strength of insolvency framework index (0–16) GNI per capita (USS) Population Trading across borders (rank) DTF score for trading across borders (0–100) Time to export Documentary compliance (hours) Border compliance (hours) Cost to export	64.9 11.0 38,000 126,994,511 51 86.51 2.4 22.6
	JAPAN Ease of doing business rank (1–190) Starting a business (rank) DTF score for starting a business (0–100) Procedures (number) Time (days) Cost (% of income per capita) Minimum capital (% of income per capita)	14.0 34 106 84.37 9 12.2 7.5 0.0	Overall distance to frontier (DTF) score (0–100) Getting credit (rank) DTF score for getting credit (0–100) Strength of legal rights index (0–12) Depth of credit information index (0–8) Credit bureau coverage (% of adults) Credit registry coverage (% of adults)	77 55.00 5 6 100.0 0.0	Strength of insolvency framework index (0–16) GNI per capita (USS) Population Trading across borders (rank) DTF score for trading across borders (0–100) Time to export Documentary compliance (hours) Border compliance (hours) Cost to export Documentary compliance (USS)	64.9 11.0 38,000 126,994,511 51 86.51 2.4 22.6
	JAPAN Ease of doing business rank (1–190) Starting a business (rank) DTF score for starting a business (0–100) Procedures (number) Time (days) Cost (% of income per capita)	14.0 34 106 84.37 9 12.2 7.5	Overall distance to frontier (DTF) score (0–100) Getting credit (rank) DTF score for getting credit (0–100) Strength of legal rights index (0–12) Depth of credit information index (0–8) Credit bureau coverage (% of adults)	77 55.00 5 6 100.0	Strength of insolvency framework index (0–16) GNI per capita (USS) Population Trading across borders (rank) DTF score for trading across borders (0–100) Time to export Documentary compliance (hours) Border compliance (hours) Cost to export	64.9 11.0 38,000 126,994,511 51 86.51 2.4 22.6
	JAPAN Ease of doing business rank (1–190) Starting a business (rank) DTF score for starting a business (0–100) Procedures (number) Time (days) Cost (% of income per capita) Minimum capital (% of income per capita) Dealing with construction permits (rank) DTF score for dealing with construction permits (0–100) Procedures (number)	14.0 34 106 84.37 9 12.2 7.5 0.0 50 73.36	Overall distance to frontier (DTF) score (0–100) Getting credit (rank) DTF score for getting credit (0–100) Strength of legal rights index (0–12) Depth of credit information index (0–8) Credit bureau coverage (% of adults) Credit registry coverage (% of adults) Protecting minority investors (rank) DTF score for protecting minority investors (0–100) Extent of disclosure index (0–10)	77 55.00 5 6 100.0 0.0 62 58.33 7	Strength of insolvency framework index (0–16) GNI per capita (USS) Population Trading across borders (rank) DTF score for trading across borders (0–100) Time to export Documentary compliance (hours) Border compliance (hours) Cost to export Documentary compliance (US\$) Border compliance (US\$) Time to import Documentary compliance (hours)	64.9 11.0 38,000 126,994,511 51 86.51 2.4 22.6 54 264.9
	JAPAN Ease of doing business rank (1–190) Starting a business (rank) DTF score for starting a business (0–100) Procedures (number) Time (days) Cost (% of income per capita) Minimum capital (% of income per capita) Dealing with construction permits (rank) DTF score for dealing with construction permits (0–100) Procedures (number) Time (days)	14.0 34 106 84.37 9 12.2 7.5 0.0 73.36 12 197	Overall distance to frontier (DTF) score (0–100) Getting credit (rank) DTF score for getting credit (0–100) Strength of legal rights index (0–12) Depth of credit information index (0–8) Credit bureau coverage (% of adults) Credit registry coverage (% of adults) Protecting minority investors (rank) DTF score for protecting minority investors (0–100) Extent of disclosure index (0–10) Extent of director liability index (0–10)	77 55.00 5 6 100.0 0.0 62 58.33 7 6	Strength of insolvency framework index (0–16) GNI per capita (USS) Population Trading across borders (rank) DIF score for trading across borders (0–100) Time to export Documentary compliance (hours) Border compliance (hours) Cost to export Documentary compliance (US\$) Border compliance (US\$) Time to import Documentary compliance (hours) Border compliance (hours)	64.9 11.0 38,000 126,994,511 51 86.51 2.4 22.6 54 264.9
	JAPAN Ease of doing business rank (1–190) Starting a business (rank) DTF score for starting a business (0–100) Procedures (number) Time (days) Cost (% of income per capita) Minimum capital (% of income per capita) Dealing with construction permits (rank) DTF score for dealing with construction permits (0–100) Procedures (number)	14.0 34 106 84.37 9 12.2 7.5 0.0 50 73.36	Overall distance to frontier (DTF) score (0–100) Getting credit (rank) DTF score for getting credit (0–100) Strength of legal rights index (0–12) Depth of credit information index (0–8) Credit bureau coverage (% of adults) Credit registry coverage (% of adults) Protecting minority investors (rank) DTF score for protecting minority investors (0–100) Extent of disclosure index (0–10) Extent of director liability index (0–10) Ease of shareholder suits index (0–10) Extent of shareholder rights index (0–10)	77 55.00 5 6 100.0 0.0 62 58.33 7 6 8 8	Strength of insolvency framework index (0–16) GNI per capita (USS) Population Trading across borders (rank) DTF score for trading across borders (0–100) Time to export Documentary compliance (hours) Border compliance (hours) Cost to export Documentary compliance (USS) Border compliance (USS) Border compliance (USS) Time to import Documentary compliance (hours) Border compliance (hours) Cost to import Documentary compliance (hours) Cost to import Documentary compliance (USS)	64.9 11.0 38,000 126,994,511 51 86.51 2.4 22.6 54 264.9 3.4 39.6
	JAPAN Ease of doing business rank (1–190) Starting a business (rank) DTF score for starting a business (0–100) Procedures (number) Time (days) Cost (% of income per capita) Minimum capital (% of income per capita) Dealing with construction permits (rank) DTF score for dealing with construction permits (0–100) Procedures (number) Time (days) Cost (% of warehouse value) Building quality control index (0–15)	14.0 34 106 84.37 9 12.2 7.5 0.0 50 73.36 12 197 0.5 11.0	Overall distance to frontier (DTF) score (0–100) Getting credit (rank) DTF score for getting credit (0–100) Strength of legal rights index (0–12) Depth of credit information index (0–8) Credit bureau coverage (% of adults) Credit registry coverage (% of adults) Protecting minority investors (rank) DTF score for protecting minority investors (0–100) Extent of disclosure index (0–10) Extent of director liability index (0–10) Extent of shareholder suits index (0–10) Extent of shareholder rights index (0–10) Extent of ownership and control index (0–10)	77 55.00 5 6 100.0 0.0 62 58.33 7 6 8 8 6 3	Strength of insolvency framework index (0–16) GNI per capita (USS) Population Trading across borders (rank) DTF score for trading across borders (0–100) Time to export Documentary compliance (hours) Border compliance (hours) Cost to export Documentary compliance (US\$) Border compliance (US\$) Time to import Documentary compliance (hours) Border compliance (US\$) Time to import Documentary compliance (hours) Border compliance (hours)	64.9 11.0 38,000 126,994,511 51 86.51 2.4 22.6 54 264.9 3.4 39.6
	JAPAN Ease of doing business rank (1–190) Starting a business (rank) DTF score for starting a business (0–100) Procedures (number) Time (days) Cost (% of income per capita) Minimum capital (% of income per capita) Dealing with construction permits (rank) DTF score for dealing with construction permits (0–100) Procedures (number) Time (days) Cost (% of warehouse value) Building quality control index (0–15) Getting electricity (rank)	14.0 34 106 84.37 9 12.2 7.5 0.0 50 73.36 12 197 0.5 11.0	Overall distance to frontier (DTF) score (0–100) Getting credit (rank) DTF score for getting credit (0–100) Strength of legal rights index (0–12) Depth of credit information index (0–8) Credit bureau coverage (% of adults) Credit registry coverage (% of adults) Protecting minority investors (rank) DTF score for protecting minority investors (0–100) Extent of disclosure index (0–10) Extent of director liability index (0–10) Ease of shareholder suits index (0–10) Extent of shareholder rights index (0–10)	77 55.00 5 6 100.0 0.0 62 58.33 7 6 8 8	Strength of insolvency framework index (0–16) GNI per capita (USS) Population Trading across borders (rank) DTF score for trading across borders (0–100) Time to export Documentary compliance (hours) Border compliance (hours) Cost to export Documentary compliance (US\$) Border compliance (US\$) Time to import Documentary compliance (hours) Cost to import Documentary compliance (US\$) Border compliance (hours) Border compliance (hours) Cost to import Documentary compliance (US\$) Border compliance (US\$)	64.9 11.0 38,000 126,994,511 86.51 2.4 22.6 54 264.9 3.4 39.6 107 299.2
•	JAPAN Ease of doing business rank (1–190) Starting a business (rank) DTF score for starting a business (0–100) Procedures (number) Time (days) Cost (% of income per capita) Minimum capital (% of income per capita) Dealing with construction permits (rank) DTF score for dealing with construction permits (0–100) Procedures (number) Time (days) Cost (% of warehouse value) Building quality control index (0–15) Getting electricity (rank) DTF score for getting electricity (0–100) Procedures (number)	14.0 34 106 84.37 9 12.2 7.5 0.0 50 73.36 12 197 0.5 11.0 17 89.88 3.4	Overall distance to frontier (DTF) score (0–100) Getting credit (rank) DTF score for getting credit (0–100) Strength of legal rights index (0–12) Depth of credit information index (0–8) Credit bureau coverage (% of adults) Credit registry coverage (% of adults) Protecting minority investors (rank) DTF score for protecting minority investors (0–100) Extent of disclosure index (0–10) Extent of director liability index (0–10) Extent of shareholder sufts index (0–10) Extent of ownership and control index (0–10) Extent of corporate transparency index (0–10) V Paying taxes (rank)	77 55.00 5 6 100.0 0.0 62 58.33 7 6 8 8 6 3 5	Strength of insolvency framework index (0–16) GNI per capita (USS) Population Trading across borders (rank) DTF score for trading across borders (0–100) Time to export Documentary compliance (hours) Border compliance (hours) Cost to export Documentary compliance (US\$) Border compliance (US\$) Time to import Documentary compliance (hours) Cost to import Documentary compliance (US\$) Border compliance (US\$)	64.9 11.0 38,000 126,994,511 51 86.51 2.4 22.6 54 264.9 3.4 39.6 107 299.2
	JAPAN Ease of doing business rank (1–190) Starting a business (rank) DTF score for starting a business (0–100) Procedures (number) Time (days) Cost (% of income per capita) Minimum capital (% of income per capita) Dealing with construction permits (rank) DTF score for dealing with construction permits (0–100) Procedures (number) Time (days) Cost (% of warehouse value) Building quality control index (0–15) Getting electricity (rank) DTF score for getting electricity (0–100) Procedures (number) Time (days)	14.0 34 106 84.37 9 12.2 7.5 0.0 73.36 12 197 0.5 11.0 17 89.88 3.44 97.7	Overall distance to frontier (DTF) score (0–100) Getting credit (rank) DTF score for getting credit (0–100) Strength of legal rights index (0–12) Depth of credit information index (0–8) Credit bureau coverage (% of adults) Credit registry coverage (% of adults) Protecting minority investors (rank) DTF score for protecting minority investors (0–100) Extent of disclosure index (0–10) Extent of director liability index (0–10) Extent of shareholder suits index (0–10) Extent of ownership and control index (0–10) Extent of comporate transparency index (0–10) Extent of corporate transparency index (0–10) V Paying taxes (rank) DTF score for paying taxes (0–100)	77 55.00 5 6 100.0 0.0 62 58.33 7 6 8 6 6 3 5	Strength of insolvency framework index (0–16) GNI per capita (USS) Population Trading across borders (rank) DTF score for trading across borders (0–100) Time to export Documentary compliance (hours) Border compliance (hours) Cost to export Documentary compliance (US\$) Border compliance (US\$) Time to import Documentary compliance (hours) Cost to import Documentary compliance (hours) Border compliance (hours) Cost to import Documentary compliance (US\$) Border compliance (US\$)	64.9 11.0 38,000 126,994,511 86.51 2.4 22.6 54 264.9 3.4 39.6 107 299.2
	JAPAN Ease of doing business rank (1–190) Starting a business (rank) DTF score for starting a business (0–100) Procedures (number) Time (days) Cost (% of income per capita) Minimum capital (% of income per capita) Dealing with construction permits (rank) DTF score for dealing with construction permits (0–100) Procedures (number) Time (days) Cost (% of warehouse value) Building quality control index (0–15) Getting electricity (rank) DTF score for getting electricity (0–100) Procedures (number) Time (days) Cost (% of income per capita)	14.0 34 106 84.37 9 12.2 7.5 0.0 50 73.36 12 197 0.5 11.0 17 89.88 3.4 97.7 0.0	Overall distance to frontier (DTF) score (0–100) Getting credit (rank) DTF score for getting credit (0–100) Strength of legal rights index (0–12) Depth of credit information index (0–8) Credit bureau coverage (% of adults) Credit registry coverage (% of adults) Protecting minority investors (rank) DTF score for protecting minority investors (0–100) Extent of director liability index (0–10) Extent of director liability index (0–10) Extent of shareholder suits index (0–10) Extent of ownership and control index (0–10) Extent of corporate transparency index (0–10) For paying taxes (rank) DTF score for paying taxes (0–100) Payments (number per year)	77 55.00 5 6 100.0 0.0 62 58.33 7 6 8 8 6 3 5	Strength of insolvency framework index (0–16) GNI per capita (USS) Population Trading across borders (rank) DTF score for trading across borders (0–100) Time to export Documentary compliance (hours) Border compliance (hours) Cost to export Documentary compliance (US\$) Border compliance (US\$) Time to import Documentary compliance (hours) Cost to import Documentary compliance (hours) Border compliance (hours) Cost to import Documentary compliance (US\$) Border compliance (US\$) Border compliance (US\$) Border compliance (US\$) Tocumentary compliance (US\$) Border compliance (US\$) Border compliance (US\$) Enforcing contracts (rank) DTF score for enforcing contracts (0–100) Time (days) Cost (% of claim)	64.9 11.0 38,000 126,994,511 51 86.51 2.4 22.6 54 264.9 3.4 39.6 107 299.2
	JAPAN Ease of doing business rank (1–190) Starting a business (rank) DTF score for starting a business (0–100) Procedures (number) Time (days) Cost (% of income per capita) Minimum capital (% of income per capita) Dealing with construction permits (rank) DTF score for dealing with construction permits (0–100) Procedures (number) Time (days) Cost (% of warehouse value) Building quality control index (0–15) Getting electricity (rank) DTF score for getting electricity (0–100) Procedures (number) Time (days) Cost (% of income per capita) Reliability of supply and transparency of tariffs index (0–8)	14.0 34 106 84.37 9 12.2 7.5 0.0 73.36 11.0 17 89.88 3.4 97.7 0.0 8	Overall distance to frontier (DTF) score (0–100) Getting credit (rank) DTF score for getting credit (0–100) Strength of legal rights index (0–12) Depth of credit information index (0–8) Credit bureau coverage (% of adults) Credit registry coverage (% of adults) Protecting minority investors (rank) DTF score for protecting minority investors (0–100) Extent of disclosure index (0–10) Exae of shareholder suits index (0–10) Extent of director liability index (0–10) Extent of ownership and control index (0–10) Extent of corporate transparency index (0–10) Extent of corporate transparency index (0–10) Payments (number per year) Time (hours per year) Time (hours per year) Total tax and contribution rate (% of profit)	77 55.00 5 6 100.0 0.0 62 58.33 7 6 8 6 3 5 68 76.71 14 151 47.4	Strength of insolvency framework index (0–16) GNI per capita (USS) Population Trading across borders (rank) DTF score for trading across borders (0–100) Time to export Documentary compliance (hours) Border compliance (hours) Cost to export Documentary compliance (US\$) Border compliance (US\$) Time to import Documentary compliance (hours) Border compliance (hours) Cost to import Documentary compliance (US\$) Border compliance (US\$) Border compliance (US\$) Border compliance (US\$) Border compliance (US\$) Cost to import Documentary compliance (US\$) Border compliance (US\$) Cost (% of claim) Quality of judicial processes index (0–18)	64.9 11.0 38,000 126,994,511 51 86.51 2.4 22.6 54 264.9 3.4 39.6 107 299.2 51 65.26 360 23.4
	JAPAN Ease of doing business rank (1–190) Starting a business (rank) DTF score for starting a business (0–100) Procedures (number) Time (days) Cost (% of income per capita) Minimum capital (% of income per capita) Dealing with construction permits (rank) DTF score for dealing with construction permits (0–100) Procedures (number) Time (days) Cost (% of warehouse value) Building quality control index (0–15) Getting electricity (rank) DTF score for getting electricity (0–100) Procedures (number) Time (days) Cost (% of income per capita) Reliability of supply and transparency of tariffs index (0–8) Registering property (rank)	14.0 34 106 84.37 9 12.2 7.5 0.0 50 73.36 12 197 0.5 11.0 17 89.88 3.4 97.7 0.0 8	Overall distance to frontier (DTF) score (0–100) Getting credit (rank) DTF score for getting credit (0–100) Strength of legal rights index (0–12) Depth of credit information index (0–8) Credit bureau coverage (% of adults) Credit registry coverage (% of adults) Protecting minority investors (rank) DTF score for protecting minority investors (0–100) Extent of disclosure index (0–10) Extent of disclosure index (0–10) Extent of shareholder suits index (0–10) Extent of ownership and control index (0–10) Extent of corporate transparency index (0–10) V Paying taxes (rank) DTF score for paying taxes (0–100) Payments (number per year) Time (hours per year)	77 55.00 5 6 100.0 0.0 62 58.33 7 6 8 6 3 5 6 8 76.71 14	Strength of insolvency framework index (0–16) GNI per capita (USS) Population Trading across borders (rank) DTF score for trading across borders (0–100) Time to export Documentary compliance (hours) Border compliance (hours) Cost to export Documentary compliance (US\$) Border compliance (US\$) Time to import Documentary compliance (hours) Cost to import Documentary compliance (hours) Border compliance (hours) Cost to import Documentary compliance (US\$) Border compliance (US\$) Border compliance (US\$) Border compliance (US\$) Cost (% of claim) Quality of judicial processes index (0–18) Resolving insolvency (rank)	64.9 11.0 38,000 126,994,511 86.51 2.4 22.6 54 264.9 3.4 39.6 107 299.2 51 65.26 360 23.4 7.5
	JAPAN Ease of doing business rank (1–190) Starting a business (rank) DTF score for starting a business (0–100) Procedures (number) Time (days) Cost (% of income per capita) Minimum capital (% of income per capita) Dealing with construction permits (rank) DTF score for dealing with construction permits (0–100) Procedures (number) Time (days) Cost (% of warehouse value) Building quality control index (0–15) Getting electricity (rank) DTF score for getting electricity (0–100) Procedures (number) Time (days) Cost (% of income per capita) Reliability of supply and transparency of tariffs index (0–8)	14.0 34 106 84.37 9 12.2 7.5 0.0 73.36 11.0 17 89.88 3.4 97.7 0.0 8	Overall distance to frontier (DTF) score (0–100) Getting credit (rank) DTF score for getting credit (0–100) Strength of legal rights index (0–12) Depth of credit information index (0–8) Credit bureau coverage (% of adults) Credit registry coverage (% of adults) Protecting minority investors (rank) DTF score for protecting minority investors (0–100) Extent of disclosure index (0–10) Exae of shareholder suits index (0–10) Extent of director liability index (0–10) Extent of ownership and control index (0–10) Extent of corporate transparency index (0–10) Extent of corporate transparency index (0–10) Payments (number per year) Time (hours per year) Time (hours per year) Total tax and contribution rate (% of profit)	77 55.00 5 6 100.0 0.0 62 58.33 7 6 8 6 3 5 68 76.71 14 151 47.4	Strength of insolvency framework index (0–16) GNI per capita (USS) Population Trading across borders (rank) DTF score for trading across borders (0–100) Time to export Documentary compliance (hours) Border compliance (hours) Cost to export Documentary compliance (US\$) Border compliance (US\$) Time to import Documentary compliance (hours) Border compliance (hours) Cost to import Documentary compliance (US\$) Border compliance (US\$) Border compliance (US\$) Border compliance (US\$) Border compliance (US\$) Cost to import Documentary compliance (US\$) Border compliance (US\$) Cost (% of claim) Quality of judicial processes index (0–18)	64.9 11.0 38,000 126,994,511 51 86.51 2.4 22.6 54 264.9 3.4 39.6 107 299.2 51 65.26 360 23.4
	JAPAN Ease of doing business rank (1–190) Starting a business (rank) DTF score for starting a business (0–100) Procedures (number) Time (days) Cost (% of income per capita) Minimum capital (% of income per capita) Dealing with construction permits (rank) DTF score for dealing with construction permits (0–100) Procedures (number) Time (days) Cost (% of warehouse value) Building quality control index (0–15) Getting electricity (rank) DTF score for getting electricity (0–100) Procedures (number) Time (days) Cost (% of income per capita) Reliability of supply and transparency of tariffs index (0–8) Registering property (rank) DTF score for registering property (0–100) Procedures (number) Time (days)	14.0 34 106 84.37 9 12.2 7.5 0.0 50 73.36 12 197 0.5 11.0 17 89.88 3.4 97.7 0.0 8	Overall distance to frontier (DTF) score (0–100) Getting credit (rank) DTF score for getting credit (0–100) Strength of legal rights index (0–12) Depth of credit information index (0–8) Credit bureau coverage (% of adults) Credit registry coverage (% of adults) Protecting minority investors (rank) DTF score for protecting minority investors (0–100) Extent of disclosure index (0–10) Exae of shareholder suits index (0–10) Extent of director liability index (0–10) Extent of ownership and control index (0–10) Extent of corporate transparency index (0–10) Extent of corporate transparency index (0–10) Payments (number per year) Time (hours per year) Time (hours per year) Total tax and contribution rate (% of profit)	77 55.00 5 6 100.0 0.0 62 58.33 7 6 8 6 3 5 68 76.71 14 151 47.4	Strength of insolvency framework index (0–16) GNI per capita (USS) Population Trading across borders (rank) DTF score for trading across borders (0–100) Time to export Documentary compliance (hours) Border compliance (hours) Cost to export Documentary compliance (US\$) Border compliance (US\$) Border compliance (US\$) Time to import Documentary compliance (hours) Cost to import Documentary compliance (US\$) Border compliance (US\$)	64.9 11.0 38,000 126,994,511 51 86.51 2.4 22.6 264.9 3.4 39.6 107 299.2 51 65.26 360 23.4 7.5
	JAPAN Ease of doing business rank (1–190) Starting a business (rank) DTF score for starting a business (0–100) Procedures (number) Time (days) Cost (% of income per capita) Minimum capital (% of income per capita) Dealing with construction permits (rank) DTF score for dealing with construction permits (0–100) Procedures (number) Time (days) Cost (% of warehouse value) Building quality control index (0–15) Getting electricity (rank) DTF score for getting electricity (0–100) Procedures (number) Time (days) Cost (% of income per capita) Reliability of supply and transparency of tariffs index (0–8) Registering property (rank) DTF score for registering property (0–100) Procedures (number)	14.0 34 106 84.37 9 12.2 7.5 0.0 73.36 122 197 0.5 11.0 17 89.88 3.4 97.7 0.0 8 52 73.92 6	Overall distance to frontier (DTF) score (0–100) Getting credit (rank) DTF score for getting credit (0–100) Strength of legal rights index (0–12) Depth of credit information index (0–8) Credit bureau coverage (% of adults) Credit registry coverage (% of adults) Protecting minority investors (rank) DTF score for protecting minority investors (0–100) Extent of disclosure index (0–10) Exae of shareholder suits index (0–10) Extent of director liability index (0–10) Extent of ownership and control index (0–10) Extent of corporate transparency index (0–10) Extent of corporate transparency index (0–10) Payments (number per year) Time (hours per year) Time (hours per year) Total tax and contribution rate (% of profit)	77 55.00 5 6 100.0 0.0 62 58.33 7 6 8 6 3 5 68 76.71 14 151 47.4	Strength of insolvency framework index (0–16) GNI per capita (USS) Population Trading across borders (rank) DTF score for trading across borders (0–100) Time to export Documentary compliance (hours) Border compliance (hours) Cost to export Documentary compliance (USS) Border compliance (USS) Time to import Documentary compliance (hours) Border compliance (hours) Cost to import Documentary compliance (USS) Border compliance (USS) Enforcing contracts (rank) DTF score for enforcing contracts (0–100) Time (days) Cost (% of claim) Quality of judicial processes index (0–18) Resolving insolvency (rank) DTF score for resolving insolvency (0–100) Time (years)	64.9 11.0 38,000 126,994,511 86.51 2.4 22.6 54 264.9 3.4 39.6 107 299.2 51 65,26 360 23.4 7.5

Note: Most indicator sets refer to a case scenario in the largest business city of an economy, though for 11 economies the data are a population-weighted average for the two largest business cities. For some indicators a result of "no practice" may be recorded for an economy; see the data notes for more details. In starting a business, procedures (number), time (days) and cost (% of income per capita) are calculated as the average of both men and women. For the postfiling index, a result of "not applicable" may be recorded for an economy.

✗ Change making it more difficult to do business

	LODDAN			Middle From C North Africa		CNI non sonite (LICE)	2.020
	JORDAN Ease of doing business rank (1–190)	103		Middle East & North Africa Overall distance to frontier (DTF) score (0–100)	60.58	GNI per capita (US\$) Population	3,920 9,455,802
	Starting a business (rank)	105	-	Getting credit (rank)	159	Trading across borders (rank)	53
	DTF score for starting a business (0–100)	84.40	Ť	DTF score for getting credit (0–100)	25.00	DTF score for trading across borders (0–100)	85.93
	Procedures (number)	7.5		Strength of legal rights index (0–12)	0	Time to export	-
	Time (days) Cost (% of income per capita)	12.5 24.2		Depth of credit information index (0–8) Credit bureau coverage (% of adults)	5 15.3	Documentary compliance (hours) Border compliance (hours)	6 38
	Minimum capital (% of income per capita)	0.1		Credit buleau coverage (% of adults) Credit registry coverage (% of adults)	2.2	Cost to export	36
						Documentary compliance (US\$)	16
	Dealing with construction permits (rank)	110		Protecting minority investors (rank)	146	Border compliance (US\$)	131
	DTF score for dealing with construction permits (0–100) Procedures (number)	65.74 15		DTF score for protecting minority investors (0–100) Extent of disclosure index (0–10)	40.00 4	Time to import Documentary compliance (hours)	55
	Time (days)	62		Extent of director liability index (0–10)	4	Border compliance (hours)	79
	Cost (% of warehouse value)	12.0		Ease of shareholder suits index (0–10)	2	Cost to import	
	Building quality control index (0–15)	11.0		Extent of shareholder rights index (0–10)	2	Documentary compliance (US\$)	30
	Getting electricity (rank)	40		Extent of ownership and control index (0–10) Extent of corporate transparency index (0–10)	5 7	Border compliance (US\$)	181
	DTF score for getting electricity (0–100)	83.33		Extent of corporate transparency index (o 10)	,	Enforcing contracts (rank)	118
	Procedures (number)	5		Paying taxes (rank)	97	DTF score for enforcing contracts (0–100)	53.71
	Time (days)	55		DTF score for paying taxes (0–100)	70.75	Time (days)	642
	Cost (% of income per capita) Reliability of supply and transparency of tariffs index (0–8)	384.1 7		Payments (number per year) Time (hours per year)	25 128.5	Cost (% of claim) Quality of judicial processes index (0–18)	31.2 7.0
	reliability of supply and transparency of tarilis fluex (0–6)	,		Total tax and contribution rate (% of profit)	28.1	Quality of Judicial processes fildex (0–18)	7.0
	Registering property (rank)	72		Postfiling index (0–100)	34.69	Resolving insolvency (rank)	146
	DTF score for registering property (0–100)	66.40				DTF score for resolving insolvency (0-100)	30.53
	Procedures (number)	6				Time (years)	3.0
	Time (days) Cost (% of property value)	17 9.0				Cost (% of estate) Recovery rate (cents on the dollar)	20.0 27.7
	Quality of land administration index (0–30)	22.5				Strength of insolvency framework index (0—16)	5.0
	· ·	22.0		Farmer & Control Asia			
	KAZAKHSTAN Ease of doing business rank (1–190)	36		Europe & Central Asia Overall distance to frontier (DTF) score (0–100)	75.44	GNI per capita (US\$) Population	8,710 17,797,032
	Stanting a keeping of (1991)	41		Cattle or and the formal of	77	·	422
	Starting a business (rank) DTF score for starting a business (0–100)	91.95		Getting credit (rank) DTF score for getting credit (0–100)	55.00	Trading across borders (rank) DTF score for trading across borders (0–100)	123 63.19
	Procedures (number)	51.55		Strength of legal rights index (0–12)	4	Time to export	03.13
	Time (days)	9		Depth of credit information index (0-8)	7	Documentary compliance (hours)	128
	Cost (% of income per capita)	0.3		Credit bureau coverage (% of adults)	54.4	Border compliance (hours)	133
	Minimum capital (% of income per capita)	0.0		Credit registry coverage (% of adults)	0.0	Cost to export	320
	Dealing with construction permits (rank)	52	~	Protecting minority investors (rank)	1	Documentary compliance (US\$) Border compliance (US\$)	574
	DTF score for dealing with construction permits (0–100)	73.30	Ť	DTF score for protecting minority investors (0–100)	85.00	Time to import	374
	Procedures (number)	19		Extent of disclosure index (0-10)	9	Documentary compliance (hours)	6
	Time (days)	123		Extent of director liability index (0–10)	6	Border compliance (hours)	2
	Cost (% of warehouse value) Building quality control index (0—15)	1.9 13.0		Ease of shareholder suits index (0–10) Extent of shareholder rights index (0–10)	9 10	Cost to import Documentary compliance (US\$)	0
	Building quality control index (0–13)	13.0		Extent of smarrholder rights index (0–10) Extent of ownership and control index (0–10)	8	Border compliance (US\$)	0
	Getting electricity (rank)	70		Extent of corporate transparency index (0–10)	9	border compliance (654)	Ü
	DTF score for getting electricity (0–100)	76.77				Enforcing contracts (rank)	6
	Procedures (number)	7		Paying taxes (rank)	50	DTF score for enforcing contracts (0–100)	77.55
	Time (days) Cost (% of income per capita)	77 47.4		DTF score for paying taxes (0–100) Payments (number per year)	79.47 7	Time (days) Cost (% of claim)	370 22.0
	Reliability of supply and transparency of tariffs index (0–8)	8		Time (hours per year)	178	Quality of judicial processes index (0–18)	14.0
				Total tax and contribution rate (% of profit)	29.2		
	Registering property (rank)	17		Postfiling index (0–100)	48.85	Resolving insolvency (rank)	39
	DTF score for registering property (0–100) Procedures (number)	84.61				DTF score for resolving insolvency (0–100) Time (years)	67.52 1.5
	Time (days)	3.5				Cost (% of estate)	15.0
	Cost (% of property value)	0.1				Recovery rate (cents on the dollar)	38.3
	Quality of land administration index (0–30)	17.0				Strength of insolvency framework index (0–16)	15.0
I	KENYA			Sub-Saharan Africa		GNI per capita (US\$)	1,380
	Ease of doing business rank (1–190)	80		Overall distance to frontier (DTF) score (0–100)	65.15	Population	48,461,567
	Starting a business (rank)	117	V	Getting credit (rank)	29	✓ Trading across borders (rank)	106
	DTF score for starting a business (0–100)	83.20		DTF score for getting credit (0–100)	75.00	DTF score for trading across borders (0–100)	67.63
	Procedures (number) Time (days)	6 25		Strength of legal rights index (0–12) Depth of credit information index (0–8)	7 8	Time to export Documentary compliance (hours)	19
	Cost (% of income per capita)			Credit bureau coverage (% of adults)	30.4	Border compliance (hours)	21
		263				border compliance (nodis)	
	Minimum capital (% of income per capita)	26.3 0.0		Credit registry coverage (% of adults)	0.0	Cost to export	21
	Minimum capital (% of income per capita)	0.0			0.0	Documentary compliance (US\$)	191
V	Minimum capital (% of income per capita) Dealing with construction permits (rank)	0.0		Protecting minority investors (rank)	0.0 62	Documentary compliance (US\$) Border compliance (US\$)	
V	Minimum capital (% of income per capita) Dealing with construction permits (rank) DTF score for dealing with construction permits (0–100)	0.0 124 63.16		Protecting minority investors (rank) DTF score for protecting minority investors (0–100)	0.0 62 58.33	Documentary compliance (US\$) Border compliance (US\$) Time to import	191 143
~	Minimum capital (% of income per capita) Dealing with construction permits (rank) DTF score for dealing with construction permits (0–100) Procedures (number)	0.0 124 63.16 16		Protecting minority investors (rank) DTF score for protecting minority investors (0–100) Extent of disclosure index (0–10)	0.0 62	Documentary compliance (US\$) Border compliance (US\$) Time to import Documentary compliance (hours)	191 143 60
V	Minimum capital (% of income per capita) Dealing with construction permits (rank) DTF score for dealing with construction permits (0–100) Procedures (number) Time (days) Cost (% of warehouse value)	0.0 124 63.16 16 159 5.0		Protecting minority investors (rank) DTF score for protecting minority investors (0–100) Extent of disclosure index (0–10) Extent of director liability index (0–10) Ease of shareholder suits index (0–10)	0.0 62 58.33 6 5	Documentary compliance (US\$) Border compliance (US\$) Time to import Documentary compliance (hours) Border compliance (hours) Cost to import	191 143 60 180
V	Minimum capital (% of income per capita) Dealing with construction permits (rank) DTF score for dealing with construction permits (0–100) Procedures (number) Time (days)	0.0 124 63.16 16 159		Protecting minority investors (rank) DTF score for protecting minority investors (0–100) Extent of disclosure index (0–10) Extent of director liability index (0–10) Ease of shareholder suits index (0–10) Extent of shareholder rights index (0–10)	0.0 62 58.33 6 5 9	Documentary compliance (US\$) Border compliance (US\$) Time to import Documentary compliance (hours) Border compliance (hours) Cost to import Documentary compliance (US\$)	191 143 60 180
~	Minimum capital (% of income per capita) Dealing with construction permits (rank) DTF score for dealing with construction permits (0–100) Procedures (number) Time (days) Cost (% of warehouse value) Building quality control index (0–15)	0.0 124 63.16 16 159 5.0 9.0		Protecting minority investors (rank) DTF score for protecting minority investors (0–100) Extent of disclosure index (0–10) Exent of director liability index (0–10) Exent of shareholder rights index (0–10) Extent of shareholder rights index (0–10) Extent of ownership and control index (0–10)	0.0 62 58.33 6 5 9 5	Documentary compliance (US\$) Border compliance (US\$) Time to import Documentary compliance (hours) Border compliance (hours) Cost to import	191 143 60 180
v v	Minimum capital (% of income per capita) Dealing with construction permits (rank) DTF score for dealing with construction permits (0–100) Procedures (number) Time (days) Cost (% of warehouse value) Building quality control index (0–15) Getting electricity (rank)	0.0 124 63.16 16 159 5.0 9.0		Protecting minority investors (rank) DTF score for protecting minority investors (0–100) Extent of disclosure index (0–10) Extent of director liability index (0–10) Ease of shareholder suits index (0–10) Extent of shareholder rights index (0–10)	0.0 62 58.33 6 5 9	Documentary compliance (US\$) Border compliance (US\$) Time to import Documentary compliance (hours) Border compliance (hours) Cost to import Documentary compliance (US\$) Border compliance (US\$)	191 143 60 180
v	Minimum capital (% of income per capita) Dealing with construction permits (rank) DTF score for dealing with construction permits (0–100) Procedures (number) Time (days) Cost (% of warehouse value) Building quality control index (0–15) Getting electricity (rank) DTF score for getting electricity (0–100) Procedures (number)	0.0 124 63.16 16 159 5.0 9.0 71 76.68	V	Protecting minority investors (rank) DTF score for protecting minority investors (0–100) Extent of disclosure index (0–10) Extent of director liability index (0–10) Extent of shareholder suits index (0–10) Extent of shareholder rights index (0–10) Extent of ownership and control index (0–10) Extent of corporate transparency index (0–10) Paying taxes (rank)	0.0 62 58.33 6 5 9 5 6 4	Documentary compliance (US\$) Border compliance (US\$) Time to import Documentary compliance (hours) Border compliance (hours) Cost to import Documentary compliance (US\$) Border compliance (US\$) Border compliance (US\$) Enforcing contracts (rank) DTF score for enforcing contracts (0–100)	191 143 60 180 115 833 90 58.27
v	Minimum capital (% of income per capita) Dealing with construction permits (rank) DTF score for dealing with construction permits (0–100) Procedures (number) Time (days) Cost (% of warehouse value) Building quality control index (0–15) Getting electricity (rank) DTF score for getting electricity (0–100) Procedures (number) Time (days)	0.0 124 63.16 16 159 5.0 9.0 71 76.68 3 97	V	Protecting minority investors (rank) DTF score for protecting minority investors (0–100) Extent of disclosure index (0–10) Exent of director liability index (0–10) Extent of shareholder rights index (0–10) Extent of shareholder rights index (0–10) Extent of covporate transparency index (0–10) Paying taxes (rank) DTF score for paying taxes (0–100)	0.0 62 58.33 6 5 9 5 6 4	Documentary compliance (US\$) Border compliance (US\$) Time to import Documentary compliance (hours) Border compliance (hours) Cost to import Documentary compliance (US\$) Border compliance (US\$) Border compliance (US\$) Border compliance (US\$) Enforcing contracts (rank) DTF score for enforcing contracts (0–100) Time (d3ys)	191 143 60 180 115 833 90 58.27 465
v	Minimum capital (% of income per capita) Dealing with construction permits (rank) DTF score for dealing with construction permits (0–100) Procedures (number) Time (days) Cost (% of warehouse value) Building quality control index (0–15) Getting electricity (rank) DTF score for getting electricity (0–100) Procedures (number) Time (days) Cost (% of income per capita)	0.0 124 63.16 16 159 5.0 9.0 71 76.68 3 97 724.7	V	Protecting minority investors (rank) DTF score for protecting minority investors (0–100) Extent of disclosure index (0–10) Extent of director liability index (0–10) Exse of shareholder suits index (0–10) Extent of shareholder rights index (0–10) Extent of ownership and control index (0–10) Extent of corporate transparency index (0–10) Paying taxes (rank) DTF score for paying taxes (0–100) Payments (number per year)	0.0 62 58.33 6 5 9 5 6 4 92 71.67 26	Documentary compliance (US\$) Border compliance (US\$) Time to import Documentary compliance (hours) Border compliance (hours) Cost to import Documentary compliance (US\$) Border compliance (US\$) Border compliance (US\$) Enforcing contracts (rank) DTF score for enforcing contracts (0–100) Time (days) Cost (% of claim)	191 143 60 180 115 833 90 58.27 465 41.8
v	Minimum capital (% of income per capita) Dealing with construction permits (rank) DTF score for dealing with construction permits (0–100) Procedures (number) Time (days) Cost (% of warehouse value) Building quality control index (0–15) Getting electricity (rank) DTF score for getting electricity (0–100) Procedures (number) Time (days)	0.0 124 63.16 16 159 5.0 9.0 71 76.68 3 97	V	Protecting minority investors (rank) DTF score for protecting minority investors (0–100) Extent of disclosure index (0–10) Extent of director liability index (0–10) Extent of shareholder suits index (0–10) Extent of shareholder rights index (0–10) Extent of ownership and control index (0–10) Extent of corporate transparency index (0–10) Paying taxes (rank) DTF score for paying taxes (0–100) Payments (number per year) Time (hours per year)	0.0 62 58.33 6 5 9 5 6 4 92 71.67 26 185.5	Documentary compliance (US\$) Border compliance (US\$) Time to import Documentary compliance (hours) Border compliance (hours) Cost to import Documentary compliance (US\$) Border compliance (US\$) Border compliance (US\$) Border compliance (US\$) Enforcing contracts (rank) DTF score for enforcing contracts (0–100) Time (d3ys)	191 143 60 180 115 833 90 58.27 465
V	Minimum capital (% of income per capita) Dealing with construction permits (rank) DTF score for dealing with construction permits (0–100) Procedures (number) Time (days) Cost (% of warehouse value) Building quality control index (0–15) Getting electricity (rank) DTF score for getting electricity (0–100) Procedures (number) Time (days) Cost (% of income per capita)	0.0 124 63.16 16 159 5.0 9.0 71 76.68 3 97 724.7	V	Protecting minority investors (rank) DTF score for protecting minority investors (0–100) Extent of disclosure index (0–10) Extent of director liability index (0–10) Exse of shareholder suits index (0–10) Extent of shareholder rights index (0–10) Extent of ownership and control index (0–10) Extent of corporate transparency index (0–10) Paying taxes (rank) DTF score for paying taxes (0–100) Payments (number per year)	0.0 62 58.33 6 5 9 5 6 4 92 71.67 26	Documentary compliance (US\$) Border compliance (US\$) Time to import Documentary compliance (hours) Border compliance (hours) Cost to import Documentary compliance (US\$) Border compliance (US\$) Border compliance (US\$) Enforcing contracts (rank) DTF score for enforcing contracts (0–100) Time (days) Cost (% of claim)	191 143 60 180 115 833 90 58.27 465 41.8
V	Minimum capital (% of income per capita) Dealing with construction permits (rank) DTF score for dealing with construction permits (0–100) Procedures (number) Time (days) Cost (% of warehouse value) Building quality control index (0–15) Getting electricity (rank) DTF score for getting electricity (0–100) Procedures (number) Time (days) Cost (% of income per capita) Reliability of supply and transparency of tariffs index (0–8) Registering property (rank) DTF score for registering property (0–100)	0.0 124 63.16 16 159 5.0 9.0 71 76.68 3 97 724.7 4	V	Protecting minority investors (rank) DTF score for protecting minority investors (0–100) Extent of disclosure index (0–10) Extent of director liability index (0–10) Extent of shareholder suits index (0–10) Extent of shareholder rights index (0–10) Extent of ownership and control index (0–10) Extent of corporate transparency index (0–10) Paying taxes (rank) DTF score for paying taxes (0–100) Payments (number per year) Time (hours per year) Total tax and contribution rate (% of profit)	0.0 62 58.33 6 5 9 5 6 4 92 71.67 26 185.5 37.4	Documentary compliance (US\$) Border compliance (US\$) Time to import Documentary compliance (hours) Border compliance (hours) Cost to import Documentary compliance (US\$) Border compliance (US\$) Border compliance (US\$) Enforcing contracts (rank) DTF score for enforcing contracts (0–100) Time (days) Cost (% of claim) Quality of judicial processes index (0–18) Resolving insolvency (rank) DTF score for resolving insolvency (0–100)	191 143 60 180 115 833 90 58.27 465 41.8 9.0
V	Minimum capital (% of income per capita) Dealing with construction permits (rank) DTF score for dealing with construction permits (0–100) Procedures (number) Time (days) Cost (% of warehouse value) Building quality control index (0–15) Getting electricity (rank) DTF score for getting electricity (0–100) Procedures (number) Time (days) Cost (% of income per capita) Reliability of supply and transparency of tariffs index (0–8) Registering property (rank) DTF score for registering property (0–100) Procedures for unimality of procedures (number)	0.0 124 63.16 159 5.0 9.0 71 76.68 3 97 724.7 4 125 54.49	V	Protecting minority investors (rank) DTF score for protecting minority investors (0–100) Extent of disclosure index (0–10) Extent of director liability index (0–10) Extent of shareholder suits index (0–10) Extent of shareholder rights index (0–10) Extent of ownership and control index (0–10) Extent of corporate transparency index (0–10) Paying taxes (rank) DTF score for paying taxes (0–100) Payments (number per year) Time (hours per year) Total tax and contribution rate (% of profit)	0.0 62 58.33 6 5 9 5 6 4 92 71.67 26 185.5 37.4	Documentary compliance (US\$) Border compliance (US\$) Time to import Documentary compliance (hours) Border compliance (hours) Cost to import Documentary compliance (US\$) Border compliance (US\$) Border compliance (US\$) Border compliance (US\$) Enforcing contracts (rank) DTF score for enforcing contracts (0–100) Time (days) Cost (% of claim) Quality of judicial processes index (0–18) Resolving insolvency (rank) DTF score for resolving insolvency (0–100) Time (years)	191 143 60 180 115 833 90 58.27 465 41.8 9.0
V	Minimum capital (% of income per capita) Dealing with construction permits (rank) DTF score for dealing with construction permits (0–100) Procedures (number) Time (days) Cost (% of warehouse value) Building quality control index (0–15) Getting electricity (rank) DTF score for getting electricity (0–100) Procedures (number) Time (days) Cost (% of income per capita) Reliability of supply and transparency of tariffs index (0–8) Registering property (rank) DTF score for registering property (0–100)	0.0 124 63.16 16 159 5.0 9.0 71 76.68 3 97 724.7 4	V	Protecting minority investors (rank) DTF score for protecting minority investors (0–100) Extent of disclosure index (0–10) Extent of director liability index (0–10) Extent of shareholder suits index (0–10) Extent of shareholder rights index (0–10) Extent of ownership and control index (0–10) Extent of corporate transparency index (0–10) Paying taxes (rank) DTF score for paying taxes (0–100) Payments (number per year) Time (hours per year) Total tax and contribution rate (% of profit)	0.0 62 58.33 6 5 9 5 6 4 92 71.67 26 185.5 37.4	Documentary compliance (US\$) Border compliance (US\$) Time to import Documentary compliance (hours) Border compliance (hours) Cost to import Documentary compliance (US\$) Border compliance (US\$) Border compliance (US\$) Enforcing contracts (rank) DTF score for enforcing contracts (0–100) Time (days) Cost (% of claim) Quality of judicial processes index (0–18) Resolving insolvency (rank) DTF score for resolving insolvency (0–100)	191 143 60 180 115 833 90 58.27 465 41.8 9.0

✗ Change making it more difficult to do business

			in making it et	asier to do business	
KIRIBATI Ease of doing business rank (1–190)	157	East Asia & Pacific Overall distance to frontier (DTF) score (0–100)	48.74	GNI per capita (US\$) Population	2,380 114,395
Starting a business (rank)	147	Getting credit (rank)	170	Trading across borders (rank)	127
DTF score for starting a business (0–100)	77.47	DTF score for getting credit (0–100)	20.00	DTF score for trading across borders (0–100)	62.08
Procedures (number) Time (days)	7 31	Strength of legal rights index (0–12)	4 0	Time to export	24
Cost (% of income per capita)	40.2	Depth of credit information index (0–8) Credit bureau coverage (% of adults)	0.0	Documentary compliance (hours) Border compliance (hours)	24 72
Minimum capital (% of income per capita)	16.2	Credit registry coverage (% of adults)	0.0	Cost to export	
Dealing with construction permits (rank)	111	Protecting minority investors (rank)	124	Documentary compliance (US\$) Border compliance (US\$)	310 420
DTF score for dealing with construction permits (0–100)	65.72	DTF score for protecting minority investors (0–100)	46.67	Time to import	420
Procedures (number)	15	Extent of disclosure index (0–10)	6	Documentary compliance (hours)	48
Time (days) Cost (% of warehouse value)	150 0.3	Extent of director liability index (0–10) Ease of shareholder suits index (0–10)	5 8	Border compliance (hours) Cost to import	96
Building quality control index (0–15)	6.0	Extent of shareholder rights index (0–10)	5	Documentary compliance (US\$)	120
		Extent of ownership and control index (0-10)	2	Border compliance (US\$)	685
Getting electricity (rank) DTF score for getting electricity (0–100)	168 41.50	Extent of corporate transparency index (0–10)	2	Enforcing contracts (rank)	121
Procedures (number)	6	Paying taxes (rank)	94	DTF score for enforcing contracts (0–100)	53.39
Time (days)	97	DTF score for paying taxes (0–100)	71.42	Time (days)	660
Cost (% of income per capita)	4,022.3	Payments (number per year)	11 168	Cost (% of claim)	25.8
Reliability of supply and transparency of tariffs index (0–8)	0	Time (hours per year) Total tax and contribution rate (% of profit)	32.7	Quality of judicial processes index (0–18)	6.0
Registering property (rank)	146	Postfiling index (0–100)	26.68	Resolving insolvency (rank)	168
DTF score for registering property (0–100)	49.12			DTF score for resolving insolvency (0–100)	0.00
Procedures (number)	5 513			Time (years)	no practice
Time (days) Cost (% of property value)	0.0			Cost (% of estate) Recovery rate (cents on the dollar)	no practice 0.0
Quality of land administration index (0–30)	9.0			Strength of insolvency framework index (0–16)	0.0
KOREA, REP.		OECD high income		GNI per capita (US\$)	27,600
Ease of doing business rank (1–190)	4	Overall distance to frontier (DTF) score (0-100)	83.92	Population	51,245,707
Starting a business (rank)	9	Getting credit (rank)	55	Trading across borders (rank)	33
DTF score for starting a business (0–100)	95.83	DTF score for getting credit (0–100)	65.00	DTF score for trading across borders (0–100)	92.52
Procedures (number)	2	Strength of legal rights index (0–12)	5	Time to export	
Time (days) Cost (% of income per capita)	4 14.6	Depth of credit information index (0–8) Credit bureau coverage (% of adults)	8 100.0	Documentary compliance (hours) Border compliance (hours)	1 13
Minimum capital (% of income per capita)	0.0	Credit registry coverage (% of adults)	0.0	Cost to export	15
				Documentary compliance (US\$)	11
Dealing with construction permits (rank) DTF score for dealing with construction permits (0–100)	28 77.74	Protecting minority investors (rank) DTF score for protecting minority investors (0–100)	71.67	Border compliance (US\$) Time to import	185
Procedures (number)	10	Extent of disclosure index (0–10)	71.07	Documentary compliance (hours)	1
Time (days)	27.5	Extent of director liability index (0-10)	6	Border compliance (hours)	6
Cost (% of warehouse value) Building quality control index (0—15)	4.4 8.0	Ease of shareholder suits index (0–10) Extent of shareholder rights index (0–10)	8 7	Cost to import Documentary compliance (US\$)	27
Building quality control index (0–15)	8.0	Extent of snareholder rights index (0–10) Extent of ownership and control index (0–10)	6	Border compliance (US\$)	315
Getting electricity (rank)	2	Extent of corporate transparency index (0–10)	9		
DTF score for getting electricity (0–100)	99.89	Devine towns (seek)	2.4	Enforcing contracts (rank)	1
Procedures (number) Time (days)	3 13	Paying taxes (rank) DTF score for paying taxes (0–100)	24 86.69	DTF score for enforcing contracts (0–100) Time (days)	84.15 290
Cost (% of income per capita)	37.0	Payments (number per year)	12	Cost (% of claim)	12.7
Reliability of supply and transparency of tariffs index (0–8)	8	Time (hours per year)	188	Quality of judicial processes index (0–18)	14.5
Registering property (rank)	39	Total tax and contribution rate (% of profit) Postfiling index (0–100)	33.1 93.04	Resolving insolvency (rank)	5
DTF score for registering property (0–100)	76.34	restaming mack (or root)	33.01	DTF score for resolving insolvency (0–100)	89.33
Procedures (number)	7			Time (years)	1.5
Time (days) Cost (% of property value)	5.5 5.1			Cost (% of estate) Recovery rate (cents on the dollar)	3.5 84.7
Quality of land administration index (0–30)	27.5			Strength of insolvency framework index (0–16)	14.0
KOSOVO		Europe & Central Asia		GNI per capita (US\$)	3,850
Ease of doing business rank (1–190)	40	Overall distance to frontier (DTF) score (0–100)	73.49	Population	1,816,200
✓ Starting a business (rank)	10	✓ Getting credit (rank)	12	Trading across borders (rank)	48
DTF score for starting a business (0–100)	95.67	DTF score for getting credit (0–100)	85.00	DTF score for trading across borders (0–100)	86.87
Procedures (number)	3	Strength of legal rights index (0–12)	11	Time to export	
Time (days) Cost (% of income per capita)	5.5 1.0	Depth of credit information index (0–8) Credit bureau coverage (% of adults)	6 0.0	Documentary compliance (hours) Border compliance (hours)	38 28
Minimum capital (% of income per capita)	0.0	Credit registry coverage (% of adults)	40.5	Cost to export	20
				Documentary compliance (US\$)	127
Dealing with construction permits (rank) DTF score for dealing with construction permits (0–100)	122 63.72	Protecting minority investors (rank) DTF score for protecting minority investors (0–100)	89 53.33	Border compliance (US\$)	105
Procedures (number)	15	Extent of disclosure index (0–10)	6	Time to import Documentary compliance (hours)	6
Time (days)	152	Extent of director liability index (0-10)	6	Border compliance (hours)	16
Cost (% of warehouse value)	5.8 9.0	Ease of shareholder suits index (0–10)	4 9	Cost to import Documentary compliance (US\$)	42
Building quality control index (0–15)	9.0	Extent of shareholder rights index (0–10) Extent of ownership and control index (0–10)	2	Border compliance (US\$)	42 128
Getting electricity (rank)	106	Extent of corporate transparency index (0–10)	5		
DTE ((0.400)	66.12	Devines Across (sec.1)	45	Enforcing contracts (rank)	49
DTF score for getting electricity (0–100)	6	Paying taxes (rank)	45 80.28	DTF score for enforcing contracts (0–100) Time (days)	65.66 330
Procedures (number)	6 36	DIE SCORE for Daving Taxes (II—1111)		(44,5)	
	36 219.1	DTF score for paying taxes (0–100) Payments (number per year)	10	Cost (% of claim)	34.4
Procedures (number) Time (days)	36	Payments (number per year) Time (hours per year)	10 155	Cost (% of claim) Quality of judicial processes index (0–18)	34.4 9.5
Procedures (number) Time (days) Cost (% of income per capita) Reliability of supply and transparency of tariffs index (0–8)	36 219.1 2	Payments (number per year) Time (hours per year) Total tax and contribution rate (% of profit)	10 155 15.2	Quality of judicial processes index (0–18)	9.5
Procedures (number) Time (days) Cost (% of income per capita) Reliability of supply and transparency of tariffs index (0–8) Registering property (rank)	36 219.1 2	Payments (number per year) Time (hours per year)	10 155 15.2	Quality of judicial processes index (0–18) Resolving insolvency (rank)	9.5 49
Procedures (number) Time (days) Cost (% of income per capita) Reliability of supply and transparency of tariffs index (0–8) Registering property (rank) DTF score for registering property (0–100) Procedures (number)	36 219.1 2 34 78.12 6	Payments (number per year) Time (hours per year) Total tax and contribution rate (% of profit)	10 155 15.2	Quality of judicial processes index (0–18) Resolving insolvency (rank) DTF score for resolving insolvency (0–100) Time (years)	9.5 49 60.13 2.0
Procedures (number) Time (days) Cost (% of income per capita) Reliability of supply and transparency of tariffs index (0–8) Registering property (rank) DTF score for registering property (0–100) Procedures (number) Time (days)	36 219.1 2 34 78.12 6 27	Payments (number per year) Time (hours per year) Total tax and contribution rate (% of profit)	10 155 15.2	Quality of judicial processes index (0–18) Resolving insolvency (rank) DTF score for resolving insolvency (0–100) Time (years) Cost (% of estate)	9.5 49 60.13 2.0 15.0
Procedures (number) Time (days) Cost (% of income per capita) Reliability of supply and transparency of tariffs index (0–8) Registering property (rank) DTF score for registering property (0–100) Procedures (number)	36 219.1 2 34 78.12 6	Payments (number per year) Time (hours per year) Total tax and contribution rate (% of profit)	10 155 15.2	Quality of judicial processes index (0–18) Resolving insolvency (rank) DTF score for resolving insolvency (0–100) Time (years)	9.5 49 60.13 2.0

✗ Change making it more difficult to do business

KUWAIT Ease of doing business rank (1–190)	96	Middle East & North Africa Overall distance to frontier (DTF) score (0–100)	61.23	GNI per capita (US\$) Population	39,050 4,052,584
✓ Starting a business (rank)	149	Getting credit (rank)	133	Trading across borders (rank)	154
DTF score for starting a business (0–100)	77.21	DTF score for getting credit (0–100)	35.00	DTF score for trading across borders (0–100)	54.24
Procedures (number)	9.5	Strength of legal rights index (0–12)	1	Time to export	72
Time (days)	38.5 1.7	Depth of credit information index (0–8) Credit bureau coverage (% of adults)	6	Documentary compliance (hours)	72 96
Cost (% of income per capita) Minimum capital (% of income per capita)	1.7 8.5	Credit bureau coverage (% of adults) Credit registry coverage (% of adults)	31.0 15.0	Border compliance (hours) Cost to export	96
Millimum capital (// or income per capita)	0.5	Credit registry coverage (/o or addits/	13.0	Documentary compliance (US\$)	191
Dealing with construction permits (rank)	129	Protecting minority investors (rank)	81	Border compliance (US\$)	602
DTF score for dealing with construction permits (0–100)	62.20	DTF score for protecting minority investors (0–100)	55.00	Time to import	
Procedures (number)	23	Extent of disclosure index (0–10)	4	Documentary compliance (hours)	96
Time (days) Cost (% of warehouse value)	236 1.1	Extent of director liability index (0–10) Ease of shareholder suits index (0–10)	9 4	Border compliance (hours) Cost to import	89
Building quality control index (0–15)	13.0	Extent of shareholder rights index (0–10)	3	Documentary compliance (US\$)	332
building quality control mack (o 15)	15.0	Extent of ownership and control index (0–10)	5	Border compliance (US\$)	491
Getting electricity (rank)	97	Extent of corporate transparency index (0-10)	8	, , , ,	
DTF score for getting electricity (0–100)	69.60			Enforcing contracts (rank)	73
Procedures (number)	7	Paying taxes (rank)	6	DTF score for enforcing contracts (0–100)	59.58
Time (days) Cost (% of income per capita)	85 64.2	DTF score for paying taxes (0–100) Payments (number per year)	92.48 12	Time (days) Cost (% of claim)	566 18.6
Reliability of supply and transparency of tariffs index (0–8)	6	Time (hours per year)	98	Quality of judicial processes index (0–18)	6.5
reliability of supply and dansparency of tarms mack to by	Ü	Total tax and contribution rate (% of profit)	13.0	quality of judicial processes mack (o 10)	0.5
✓ Registering property (rank)	70	Postfiling index (0–100)	not applicable	Resolving insolvency (rank)	110
DTF score for registering property (0–100)	67.55			DTF score for resolving insolvency (0–100)	39.44
Procedures (number)	9			Time (years)	4.2
Time (days)	35			Cost (% of estate)	10.0
Cost (% of property value)	0.5			Recovery rate (cents on the dollar)	32.6
Quality of land administration index (0–30)	17.0			Strength of insolvency framework index (0–16)	7.0
KYRGYZ REPUBLIC		Europe & Central Asia		GNI per capita (US\$)	1,100
Ease of doing business rank (1–190)	77	Overall distance to frontier (DTF) score (0–100)	65.70	Population	6,082,700
Starting a business (rank)	29	✓ Getting credit (rank)	29	Trading across borders (rank)	84
DTF score for starting a business (0–100)	92.94	DTF score for getting credit (0–100)	75.00	DTF score for trading across borders (0–100)	73.34
Procedures (number)	4	Strength of legal rights index (0–12)	9	Time to export	
Time (days)	10	Depth of credit information index (0-8)	6	Documentary compliance (hours)	21
Cost (% of income per capita)	2.1	Credit bureau coverage (% of adults)	37.0	Border compliance (hours)	20
Minimum capital (% of income per capita)	0.0	Credit registry coverage (% of adults)	0.0	Cost to export	4.5
Dealing with assaturation name to (val)	21	Durate ation or union suite insurate on (see 1)	Г1	Documentary compliance (US\$)	145
Dealing with construction permits (rank) DTF score for dealing with construction permits (0–100)	76.85	Protecting minority investors (rank) DTF score for protecting minority investors (0–100)	51 61.67	Border compliance (US\$) Time to import	445
Procedures (number)	11	Extent of disclosure index (0–10)	7	Documentary compliance (hours)	36
Time (days)	142	Extent of director liability index (0–10)	5	Border compliance (hours)	72
Cost (% of warehouse value)	1.7	Ease of shareholder suits index (0-10)	8	Cost to import	
Building quality control index (0–15)	11.0	Extent of shareholder rights index (0–10)	4	Documentary compliance (US\$)	200
		Extent of ownership and control index (0–10)	6	Border compliance (US\$)	512
Getting electricity (rank)	164	Extent of corporate transparency index (0–10)	7	Fufausina antuanta (-)	120
DTF score for getting electricity (0–100) Procedures (number)	44.19 7	Paying taxes (rank)	151	Enforcing contracts (rank) DTF score for enforcing contracts (0–100)	139 48.57
Time (days)	125	DTF score for paying taxes (0–100)	56.55	Time (days)	410
Cost (% of income per capita)	814.4	Payments (number per year)	51	Cost (% of claim)	47.0
Reliability of supply and transparency of tariffs index (0-8)	0	Time (hours per year)	225	Quality of judicial processes index (0-18)	4.0
		Total tax and contribution rate (% of profit)	29.0		
Registering property (rank)	8	Postfiling index (0–100)	37.38	Resolving insolvency (rank)	119
DTF score for registering property (0–100)	90.21			DTF score for resolving insolvency (0–100)	37.67
Procedures (number) Time (days)	3 3.5			Time (years) Cost (% of estate)	1.5 15.0
Cost (% of property value)	0.2			Recovery rate (cents on the dollar)	35.2
Quality of land administration index (0–30)	24.0			Strength of insolvency framework index (0–16)	6.0
LAO PDR		East Asia & Pacific		GNI per capita (US\$)	2,150
Ease of doing business rank (1–190)	141	Overall distance to frontier (DTF) score (0–100)	53.01	Population	6.758.353
					-,,
Starting a business (rank)	164	Getting credit (rank)	77	Trading across borders (rank)	124
DTF score for starting a business (0–100) Procedures (number)	72.56 8	DTF score for getting credit (0–100) Strength of legal rights index (0–12)	55.00 6	DTF score for trading across borders (0–100) Time to export	62.98
Time (days)	67	Depth of credit information index (0–12)	5	Documentary compliance (hours)	216
Cost (% of income per capita)	3.5	Credit bureau coverage (% of adults)	0.0	Border compliance (hours)	12
Minimum capital (% of income per capita)	0.0	Credit registry coverage (% of adults)	11.2	Cost to export	
				Documentary compliance (US\$)	235
Dealing with construction permits (rank)	40	Protecting minority investors (rank)	172	Border compliance (US\$)	73
DTF score for dealing with construction permits (0–100)	75.25	DTF score for protecting minority investors (0–100)	31.67	Time to import	246
Procedures (number) Time (days)	11 83	Extent of disclosure index (0–10) Extent of director liability index (0–10)	6 1	Documentary compliance (hours) Border compliance (hours)	216 14
Cost (% of warehouse value)	0.4	Extent of director liability index (0–10) Ease of shareholder suits index (0–10)	3	Cost to import	14
	6.5	Extent of shareholder rights index (0–10)	4	Documentary compliance (US\$)	115
Building quality control index (0-15)		Extent of ownership and control index (0-10)	4	Border compliance (US\$)	153
Building quality control index (0—15)		Extent of corporate transparency index (0-10)	1		
Getting electricity (rank)	149			Enforcing contracts (rank)	97
Getting electricity (rank) DTF score for getting electricity (0–100)	52.65				56.22
Getting electricity (rank) DTF score for getting electricity (0–100) Procedures (number)	52.65 6	Paying taxes (rank)	156	DTF score for enforcing contracts (0–100)	4.47
Getting electricity (rank) DTF score for getting electricity (0–100) Procedures (number) Time (days)	52.65 6 134	DTF score for paying taxes (0–100)	54.18	DTF score for enforcing contracts (0–100) Time (days)	443 31.6
Getting electricity (rank) DTF score for getting electricity (0–100) Procedures (number) Time (days) Cost (% of income per capita)	52.65 6 134 1,132.5	DTF score for paying taxes (0–100) Payments (number per year)	54.18 35	DTF score for enforcing contracts (0–100) Time (days) Cost (% of claim)	31.6
Getting electricity (rank) DTF score for getting electricity (0–100) Procedures (number) Time (days)	52.65 6 134	DTF score for paying taxes (0–100) Payments (number per year) Time (hours per year)	54.18	DTF score for enforcing contracts (0–100) Time (days)	
Getting electricity (rank) DTF score for getting electricity (0–100) Procedures (number) Time (days) Cost (% of income per capita)	52.65 6 134 1,132.5	DTF score for paying taxes (0–100) Payments (number per year)	54.18 35 362	DTF score for enforcing contracts (0–100) Time (days) Cost (% of claim)	31.6
Getting electricity (rank) DTF score for getting electricity (0–100) Procedures (number) Time (days) Cost (% of income per capita) Reliability of supply and transparency of tariffs index (0–8) Registering property (rank) DTF score for registering property (0–100)	52.65 6 134 1,132.5 2	DTF score for paying taxes (0–100) Payments (number per year) Time (hours per year) Total tax and contribution rate (% of profit)	54.18 35 362 26.2	DTF score for enforcing contracts (0–100) Time (days) Cost (% of claim) Quality of judicial processes index (0–18) Resolving insolvency (rank) DTF score for resolving insolvency (0–100)	31.6 5.5 168 0.00
Getting electricity (rank) DTF score for getting electricity (0–100) Procedures (number) Time (days) Cost (% of income per capita) Reliability of supply and transparency of tariffs index (0–8) Registering property (rank) DTF score for registering property (0–100) Procedures (number)	52.65 6 134 1,132.5 2 65 69.55 4	DTF score for paying taxes (0–100) Payments (number per year) Time (hours per year) Total tax and contribution rate (% of profit)	54.18 35 362 26.2	DTF score for enforcing contracts (0–100) Time (days) Cost (% of claim) Quality of judicial processes index (0–18) Resolving insolvency (rank) DTF score for resolving insolvency (0–100) Time (years)	31.6 5.5 168 0.00 no practice
Getting electricity (rank) DTF score for getting electricity (0–100) Procedures (number) Time (days) Cost (% of income per capita) Reliability of supply and transparency of tariffs index (0–8) Registering property (rank) DTF score for registering property (0–100) Procedures (number) Time (days)	52.65 6 134 1,132.5 2 65 69.55 4 53	DTF score for paying taxes (0–100) Payments (number per year) Time (hours per year) Total tax and contribution rate (% of profit)	54.18 35 362 26.2	DTF score for enforcing contracts (0–100) Time (days) Cost (% of claim) Quality of judicial processes index (0–18) Resolving insolvency (rank) DTF score for resolving insolvency (0–100) Time (years) Cost (% of estate)	31.6 5.5 168 0.00 no practice no practice
Getting electricity (rank) DTF score for getting electricity (0–100) Procedures (number) Time (days) Cost (% of income per capita) Reliability of supply and transparency of tariffs index (0–8) Registering property (rank) DTF score for registering property (0–100) Procedures (number)	52.65 6 134 1,132.5 2 65 69.55 4	DTF score for paying taxes (0–100) Payments (number per year) Time (hours per year) Total tax and contribution rate (% of profit)	54.18 35 362 26.2	DTF score for enforcing contracts (0–100) Time (days) Cost (% of claim) Quality of judicial processes index (0–18) Resolving insolvency (rank) DTF score for resolving insolvency (0–100) Time (years)	31.6 5.5 168 0.00 no practice

✗ Change making it more difficult to do business

LATVIA Ease of doing business rank (1–190)	19	OECD high income Overall distance to frontier (DTF) score (0–100)	79.26	GNI per capita (US\$) Population	14,630 1,960,424
Starting a business (rank)	21	Getting credit (rank)	12	Trading across borders (rank)	25
DTF score for starting a business (0–100)	94.11	DTF score for getting credit (0–100)	85.00	DTF score for trading across borders (0–100)	95.26
Procedures (number)	4	Strength of legal rights index (0–12)	9	Time to export	
Time (days)	5.5	Depth of credit information index (0–8)	8	Documentary compliance (hours)	2
Cost (% of income per capita)	1.8	Credit bureau coverage (% of adults)	43.1	Border compliance (hours)	24
Minimum capital (% of income per capita)	0.0	Credit registry coverage (% of adults)	88.8	Cost to export	
Design with a section of the first	40	Durch other marks and the large of the large	42	Documentary compliance (US\$)	35
Dealing with construction permits (rank)	49 72 41	Protecting minority investors (rank)	43 63.33	Border compliance (US\$)	150
DTF score for dealing with construction permits (0–100) Procedures (number)	73.41 14	DTF score for protecting minority investors (0–100) Extent of disclosure index (0–10)	5	Time to import Documentary compliance (hours)	1
Time (days)	192	Extent of disclosure index (0 10) Extent of director liability index (0—10)	4	Border compliance (hours)	0
Cost (% of warehouse value)	0.5	Ease of shareholder suits index (0–10)	9	Cost to import	Ŭ
Building quality control index (0–15)	12.0	Extent of shareholder rights index (0–10)	7	Documentary compliance (US\$)	0
34 - 9		Extent of ownership and control index (0-10)	5	Border compliance (US\$)	0
Getting electricity (rank)	62	Extent of corporate transparency index (0-10)	8		
DTF score for getting electricity (0–100)	79.05			Enforcing contracts (rank)	20
Procedures (number)	4	Paying taxes (rank)	13	DTF score for enforcing contracts (0–100)	71.66
Time (days)	107	DTF score for paying taxes (0–100)	89.79	Time (days)	469
Cost (% of income per capita)	278.1	Payments (number per year)	7	Cost (% of claim)	23.1
Reliability of supply and transparency of tariffs index (0–8)	6	Time (hours per year)	168.5	Quality of judicial processes index (0–18)	12.5
Posistaving property (rapk)	22	Total tax and contribution rate (% of profit) Postfiling index (0–100)	35.9 98.11	Posolving insolvency (rapk)	53
Registering property (rank)		rostilling lindex (0=100)	90.11	Resolving insolvency (rank)	
DTF score for registering property (0–100)	81.87			DTF score for resolving insolvency (0–100)	59.10
Procedures (number)	4			Time (years)	1.5
Time (days) Cost (% of property value)	16.5 2.0			Cost (% of estate) Recovery rate (cents on the dollar)	10.0 40.1
Quality of land administration index (0–30)	2.0			Strength of insolvency framework index (0–16)	12.0
. ,	44.0				
LEBANON		Middle East & North Africa		GNI per capita (US\$)	7,680
Ease of doing business rank (1–190)	133	Overall distance to frontier (DTF) score (0–100)	54.67	Population	6,006,668
Starting a business (rank)	143	Getting credit (rank)	122	Trading across borders (rank)	140
DTF score for starting a business (0–100)	78.17	DTF score for getting credit (0–100)	40.00	DTF score for trading across borders (0–100)	59.71
Procedures (number)	8	Strength of legal rights index (0–12)	2	Time to export	33.7 1
Time (days)	15	Depth of credit information index (0–8)	6	Documentary compliance (hours)	48
Cost (% of income per capita)	42.0	Credit bureau coverage (% of adults)	0.0	Border compliance (hours)	96
Minimum capital (% of income per capita)	42.3	Credit registry coverage (% of adults)	22.9	Cost to export	
		3 , 3		Documentary compliance (US\$)	100
Dealing with construction permits (rank)	142	Protecting minority investors (rank)	138	Border compliance (US\$)	410
DTF score for dealing with construction permits (0–100)	59.66	DTF score for protecting minority investors (0–100)	41.67	Time to import	
Procedures (number)	19	Extent of disclosure index (0-10)	9	Documentary compliance (hours)	72
Time (days)	249	Extent of director liability index (0–10)	1	Border compliance (hours)	180
Cost (% of warehouse value)	5.6	Ease of shareholder suits index (0–10)	5	Cost to import	
Building quality control index (0–15)	13.0	Extent of shareholder rights index (0–10)	4	Documentary compliance (US\$)	135
Catting alastoisite (cont.)	122	Extent of ownership and control index (0–10)	1	Border compliance (US\$)	695
Getting electricity (rank) DTF score for getting electricity (0—100)	123 60.07	Extent of corporate transparency index (0–10)	5	Enforcing contracts (rank)	134
Procedures (number)	5	Paying taxes (rank)	113	DTF score for enforcing contracts (0–100)	49.85
Time (days)	75	DTF score for paying taxes (0–100)	68.21	Time (days)	721
Cost (% of income per capita)	130.2	Payments (number per year)	20	Cost (% of claim)	30.8
Reliability of supply and transparency of tariffs index (0–8)	0	Time (hours per year)	181	Quality of judicial processes index (0–18)	6.0
		Total tax and contribution rate (% of profit)	30.3		
Registering property (rank)	102	Postfiling index (0–100)	27.48	Resolving insolvency (rank)	147
DTF score for registering property (0–100)	59.93			DTF score for resolving insolvency (0–100)	29.42
Procedures (number)	8			Time (years)	3.0
Time (days)	34			Cost (% of estate)	15.0
Cost (% of property value)	5.9			Recovery rate (cents on the dollar)	31.4
Quality of land administration index (0–30)	16.0			Strength of insolvency framework index (0–16)	4.0
LESOTHO		Sub-Saharan Africa		GNI per capita (US\$)	1,210
Ease of doing business rank (1–190)	104	Overall distance to frontier (DTF) score (0-100)	60.42	Population	2,203,821
Starting a hucinose (rank)	119	Gotting cradit (rapk)	77	Trading across barders (rank)	40
Starting a business (rank) DTF score for starting a business (0–100)	83.06	Getting credit (rank) DTF score for getting credit (0–100)	55.00	Trading across borders (rank) DTF score for trading across borders (0–100)	91.60
Procedures (number)	7	Strength of legal rights index (0–12)	55.00	Time to export	51.00
Time (days)	29	Depth of credit information index (0–8)	6	Documentary compliance (hours)	3
Cost (% of income per capita)	7.7	Credit bureau coverage (% of adults)	7.5	Border compliance (hours)	4
Minimum capital (% of income per capita)	0.0	Credit registry coverage (% of adults)	0.0	Cost to export	7
sapina (, o or meonie per cupita)	0.0	j age (// or addic/	0.0	Documentary compliance (US\$)	90
Dealing with construction permits (rank)	167	Protecting minority investors (rank)	108	Border compliance (US\$)	150
DTF score for dealing with construction permits (0–100)	51.57	DTF score for protecting minority investors (0–100)	50.00	Time to import	
Procedures (number)	10	Extent of disclosure index (0-10)	3	Documentary compliance (hours)	3
	183	Extent of director liability index (0–10)	4	Border compliance (hours)	5
Time (days)		Ease of shareholder suits index (0–10)	9	Cost to import	
Time (days) Cost (% of warehouse value)	12.4			Documentary compliance (US\$)	90
Time (days)	12.4 5.0	Extent of shareholder rights index (0–10)	6		150
Time (days) Cost (% of warehouse value) Building quality control index (0—15)	5.0	Extent of ownership and control index (0-10)	3	Border compliance (US\$)	130
Time (days) Cost (% of warehouse value) Building quality control index (0–15) Getting electricity (rank)	5.0 152			Border compliance (US\$)	
Time (days) Cost (% of warehouse value) Building quality control index (0–15) Getting electricity (rank) DTF score for getting electricity (0–100)	5.0 152 52.09	Extent of ownership and control index (0–10) Extent of corporate transparency index (0–10)	3 5	Border compliance (US\$) Enforcing contracts (rank)	95
Time (days) Cost (% of warehouse value) Building quality control index (0–15) Getting electricity (rank) DTF score for getting electricity (0–100) Procedures (number)	5.0 152 52.09 5	Extent of ownership and control index (0–10) Extent of corporate transparency index (0–10) Paying taxes (rank)	3 5 111	Border compliance (US\$) Enforcing contracts (rank) DTF score for enforcing contracts (0–100)	95 57.18
Time (days) Cost (% of warehouse value) Building quality control index (0–15) Getting electricity (rank) DIF score for getting electricity (0–100) Procedures (number) Time (days)	5.0 152 52.09 5 114	Extent of ownership and control index (0–10) Extent of corporate transparency index (0–10) Paying taxes (rank) DTF score for paying taxes (0–100)	3 5 111 68.68	Border compliance (US\$) Enforcing contracts (rank) DTF score for enforcing contracts (0–100) Time (days)	95 57.18 615
Time (days) Cost (% of warehouse value) Building quality control index (0–15) Getting electricity (rank) DTF score for getting electricity (0–100) Procedures (number) Time (days) Cost (% of income per capita)	5.0 152 52.09 5 114 1,341.8	Extent of ownership and control index (0–10) Extent of corporate transparency index (0–10) Paying taxes (rank) DTF score for paying taxes (0–100) Payments (number per year)	3 5 111 68.68 32	Border compliance (US\$) Enforcing contracts (rank) DTF score for enforcing contracts (0–100) Time (days) Cost (% of claim)	95 57.18 615 31.3
Time (days) Cost (% of warehouse value) Building quality control index (0–15) Getting electricity (rank) DIF score for getting electricity (0–100) Procedures (number) Time (days)	5.0 152 52.09 5 114	Extent of ownership and control index (0–10) Extent of corporate transparency index (0–10) Paying taxes (rank) DTF score for paying taxes (0–100) Payments (number per year) Time (hours per year)	3 5 111 68.68 32 333	Border compliance (US\$) Enforcing contracts (rank) DTF score for enforcing contracts (0–100) Time (days)	95 57.18 615
Time (days) Cost (% of warehouse value) Building quality control index (0–15) Getting electricity (rank) DTF score for getting electricity (0–100) Procedures (number) Time (days) Cost (% of income per capita) Reliability of supply and transparency of tariffs index (0–8)	5.0 152 52.09 5 114 1,341.8 0	Extent of ownership and control index (0–10) Extent of corporate transparency index (0–10) Paying taxes (rank) DTF score for paying taxes (0–100) Payments (number per year) Time (hours per year) Total tax and contribution rate (% of profit)	3 5 111 68.68 32 333 13.6	Border compliance (US\$) Enforcing contracts (rank) DTF score for enforcing contracts (0–100) Time (days) Cost (% of claim) Quality of judicial processes index (0–18)	95 57.18 615 31.3 8.5
Time (days) Cost (% of warehouse value) Building quality control index (0–15) Getting electricity (rank) DIF score for getting electricity (0–100) Procedures (number) Time (days) Cost (% of income per capita) Reliability of supply and transparency of tariffs index (0–8) Registering property (rank)	5.0 152 52.09 5 114 1,341.8 0	Extent of ownership and control index (0–10) Extent of corporate transparency index (0–10) Paying taxes (rank) DTF score for paying taxes (0–100) Payments (number per year) Time (hours per year)	3 5 111 68.68 32 333	Border compliance (US\$) Enforcing contracts (rank) DTF score for enforcing contracts (0–100) Time (days) Cost (% of claim) Quality of judicial processes index (0–18) Resolving insolvency (rank)	95 57.18 615 31.3 8.5
Time (days) Cost (% of warehouse value) Building quality control index (0–15) Getting electricity (rank) DTF score for getting electricity (0–100) Procedures (number) Time (days) Cost (% of income per capita) Reliability of supply and transparency of tariffs index (0–8)	5.0 152 52.09 5 114 1,341.8 0	Extent of ownership and control index (0–10) Extent of corporate transparency index (0–10) Paying taxes (rank) DTF score for paying taxes (0–100) Payments (number per year) Time (hours per year) Total tax and contribution rate (% of profit)	3 5 111 68.68 32 333 13.6	Border compliance (US\$) Enforcing contracts (rank) DTF score for enforcing contracts (0–100) Time (days) Cost (% of claim) Quality of judicial processes index (0–18)	95 57.18 615 31.3 8.5
Time (days) Cost (% of warehouse value) Building quality control index (0–15) Getting electricity (rank) DTF score for getting electricity (0–100) Procedures (number) Time (days) Cost (% of income per capita) Reliability of supply and transparency of tariffs index (0–8) Registering property (rank) DTF score for registering property (0–100)	5.0 152 52.09 5 114 1,341.8 0 109 58.12	Extent of ownership and control index (0–10) Extent of corporate transparency index (0–10) Paying taxes (rank) DTF score for paying taxes (0–100) Payments (number per year) Time (hours per year) Total tax and contribution rate (% of profit)	3 5 111 68.68 32 333 13.6	Border compliance (US\$) Enforcing contracts (rank) DTF score for enforcing contracts (0–100) Time (days) Cost (% of claim) Quality of judicial processes index (0–18) Resolving insolvency (rank) DTF score for resolving insolvency (0–100)	95 57.18 615 31.3 8.5
Time (days) Cost (% of warehouse value) Building quality control index (0–15) Getting electricity (rank) DTF score for getting electricity (0–100) Procedures (number) Time (days) Cost (% of income per capita) Reliability of supply and transparency of tariffs index (0–8) Registering property (rank) DTF score for registering property (0–100) Procedures (number)	5.0 152 52.09 5 114 1,341.8 0 109 58.12 4	Extent of ownership and control index (0–10) Extent of corporate transparency index (0–10) Paying taxes (rank) DTF score for paying taxes (0–100) Payments (number per year) Time (hours per year) Total tax and contribution rate (% of profit)	3 5 111 68.68 32 333 13.6	Border compliance (US\$) Enforcing contracts (rank) DTF score for enforcing contracts (0–100) Time (days) Cost (% of claim) Quality of judicial processes index (0–18) Resolving insolvency (rank) DTF score for resolving insolvency (0–100) Time (years)	95 57.18 615 31.3 8.5 124 36.91 2.6

✗ Change making it more difficult to do business

LIBERIA		Sub-Saharan Africa		GNI per capita (US\$)	370
Ease of doing business rank (1–190)	172	Overall distance to frontier (DTF) score (0–100)	43.55	Population	4,613,823
Starting a business (rank)	54	Getting credit (rank)	105	Trading across borders (rank)	177
DTF score for starting a business (0–100)	90.77	DTF score for getting credit (0–100)	45.00	DTF score for trading across borders (0–100)	27.77
Procedures (number) Time (days)	5 6	Strength of legal rights index (0–12) Depth of credit information index (0–8)	9	Time to export Documentary compliance (hours)	144
Cost (% of income per capita)	15.7	Credit bureau coverage (% of adults)	0.0	Border compliance (hours)	193
Minimum capital (% of income per capita)	0.0	Credit registry coverage (% of adults)	1.9	Cost to export	.55
				Documentary compliance (US\$)	155
Dealing with construction permits (rank) DTF score for dealing with construction permits (0–100)	184 28.94	Protecting minority investors (rank) DTF score for protecting minority investors (0–100)	177 26.67	Border compliance (US\$) Time to import	1113
Procedures (number)	25.34	Extent of disclosure index (0–10)	4	Documentary compliance (hours)	144
Time (days)	87	Extent of director liability index (0-10)	1	Border compliance (hours)	217
Cost (% of warehouse value)	39.1	Ease of shareholder suits index (0–10)	6	Cost to import	220
Building quality control index (0–15)	2.0	Extent of shareholder rights index (0–10) Extent of ownership and control index (0–10)	3 1	Documentary compliance (US\$) Border compliance (US\$)	230 1,013
Getting electricity (rank)	176	Extent of comporate transparency index (0—10)	i	Border compliance (03\$)	1,015
DTF score for getting electricity (0–100)	32.95			Enforcing contracts (rank)	174
Procedures (number)	4	Paying taxes (rank)	69	DTF score for enforcing contracts (0–100)	35.23
Time (days) Cost (% of income per capita)	482 4,174.9	DTF score for paying taxes (0–100) Payments (number per year)	76.70 33	Time (days) Cost (% of claim)	1,300 35.0
Reliability of supply and transparency of tariffs index (0–8)		Time (hours per year)	139.5	Quality of judicial processes index (0–18)	7.5
		Total tax and contribution rate (% of profit)	45.5		
Registering property (rank)	183	Postfiling index (0–100)	98.62	3 ,	106
DTF score for registering property (0–100)	31.04			DTF score for resolving insolvency (0–100)	40.43
Procedures (number) Time (days)	10 44			Time (years)	3.0 30.0
Cost (% of property value)	13.8			Cost (% of estate) Recovery rate (cents on the dollar)	30.0 17.1
Quality of land administration index (0–30)	3.5			Strength of insolvency framework index (0–16)	10.0
LIBYA		Middle East & North Africa		GNI per capita (US\$)	5,193
Ease of doing business rank (1–190)	185	Overall distance to frontier (DTF) score (0–100)	33.21	Population Population	6,293,253
Starting a business (rank)	167	Getting credit (rank)	186	Trading across borders (rank)	118
DTF score for starting a business (0–100)	71.72	DTF score for getting credit (0–100)	0.00	DTF score for trading across borders (0–100)	64.66
Procedures (number)	10	Strength of legal rights index (0–12)	0	Time to export	
Time (days)	35	Depth of credit information index (0–8)	0	Documentary compliance (hours)	72
Cost (% of income per capita) Minimum capital (% of income per capita)	30.3 41.5	Credit bureau coverage (% of adults) Credit registry coverage (% of adults)	0.0 0.6	Border compliance (hours) Cost to export	72
willilliam capital (% of income per capita)	41.5	Credit registry coverage (// or addits)	0.0	Documentary compliance (US\$)	50
Dealing with construction permits (rank)	186	Protecting minority investors (rank)	183	Border compliance (US\$)	575
DTF score for dealing with construction permits (0–100)	0.00	DTF score for protecting minority investors (0–100)	25.00	Time to import	
Procedures (number) Time (days)	no practice no practice	Extent of disclosure index (0–10) Extent of director liability index (0–10)	4 1	Documentary compliance (hours) Border compliance (hours)	96 79
Cost (% of warehouse value)	no practice	Ease of shareholder suits index (0–10)	4	Cost to import	73
Building quality control index (0–15)	0.0	Extent of shareholder rights index (0–10)	4	Documentary compliance (US\$)	60
		Extent of ownership and control index (0–10)	1	Border compliance (US\$)	637
Getting electricity (rank)	130	Extent of corporate transparency index (0–10)	1	Fufundam and the last	1.44
DTF score for getting electricity (0–100) Procedures (number)	58.66 4	Paying taxes (rank)	128	Enforcing contracts (rank) DTF score for enforcing contracts (0–100)	141 48.41
Time (days)	118	DTF score for paying taxes (0–100)	63.61	Time (days)	690
Cost (% of income per capita)	422.4	Payments (number per year)	19	Cost (% of claim)	27.0
Reliability of supply and transparency of tariffs index (0–8)	0	Time (hours per year)	889	Quality of judicial processes index (0–18)	4.0
Registering property (rank)	187	Total tax and contribution rate (% of profit) Postfiling index (0–100)	32.6 90.16	Resolving insolvency (rank)	168
DTF score for registering property (0–100)	0.00	rostning index (o roo)	30.10	DTF score for resolving insolvency (0–100)	0.00
Procedures (number)	no practice			Time (years)	no practice
Time (days)	no practice			Cost (% of estate)	no practice
Cost (% of property value) Quality of land administration index (0–30)	no practice 0.0			Recovery rate (cents on the dollar) Strength of insolvency framework index (0–16)	0.0 0.0
	0.0			, , , , , , , , , , , , , , , , , , , ,	
LITHUANIA	16	Europe & Central Asia	70.07	GNI per capita (US\$)	14,770
Ease of doing business rank (1–190)	16	Overall distance to frontier (DTF) score (0–100)	79.87	Population	2,872,298
Starting a business (rank)					
	27	Getting credit (rank)	42	Trading across borders (rank)	19
DTF score for starting a business (0–100)	93.05	DTF score for getting credit (0–100)	70.00	DTF score for trading across borders (0–100)	19 97.70
DTF score for starting a business (0–100) Procedures (number)				DTF score for trading across borders (0–100) Time to export	
DTF score for starting a business (0–100) Procedures (number) Time (days) Cost (% of income per capita)	93.05 4	DTF score for getting credit (0–100) Strength of legal rights index (0–12) Depth of credit information index (0–8) Credit burreau coverage (% of adults)	70.00 6	DTF score for trading across borders (0–100) Time to export Documentary compliance (hours) Border compliance (hours)	97.70
DTF score for starting a business (0–100) Procedures (number) Time (days)	93.05 4 5.5	DTF score for getting credit (0–100) Strength of legal rights index (0–12) Depth of credit information index (0–8)	70.00 6 8	DTF score for trading across borders (0–100) Time to export Documentary compliance (hours) Border compliance (hours) Cost to export	97.70 3 9
DTF score for starting a business (0–100) Procedures (number) Time (days) Cost (% of income per capita) Minimum capital (% of income per capita)	93.05 4 5.5 0.6 19.3	DTF score for getting credit (0–100) Strength of legal rights index (0–12) Depth of credit information index (0–8) Credit bureau coverage (% of adults) Credit registry coverage (% of adults)	70.00 6 8 100.0 45.3	DTF score for trading across borders (0–100) Time to export Documentary compliance (hours) Border compliance (hours) Cost to export Documentary compliance (US\$)	97.70 3 9
DTF score for starting a business (0–100) Procedures (number) Time (days) Cost (% of income per capita) Minimum capital (% of income per capita) Pealing with construction permits (rank)	93.05 4 5.5 0.6 19.3	DTF score for getting credit (0–100) Strength of legal rights index (0–12) Depth of credit information index (0–8) Credit bureau coverage (% of adults) Credit registry coverage (% of adults) Protecting minority investors (rank)	70.00 6 8 100.0 45.3	DTF score for trading across borders (0–100) Time to export Documentary compliance (hours) Border compliance (hours) Cost to export Documentary compliance (US\$) Border compliance (US\$)	97.70 3 9
DTF score for starting a business (0–100) Procedures (number) Time (days) Cost (% of income per capita) Minimum capital (% of income per capita)	93.05 4 5.5 0.6 19.3 12 81.43 13	DTF score for getting credit (0–100) Strength of legal rights index (0–12) Depth of credit information index (0–8) Credit bureau coverage (% of adults) Credit registry coverage (% of adults)	70.00 6 8 100.0 45.3	DTF score for trading across borders (0–100) Time to export Documentary compliance (hours) Border compliance (hours) Cost to export Documentary compliance (US\$) Border compliance (US\$) Time to import Documentary compliance (hours)	97.70 3 9
DTF score for starting a business (0–100) Procedures (number) Time (days) Cost (% of income per capita) Minimum capital (% of income per capita) Pealing with construction permits (rank) DTF score for dealing with construction permits (0–100) Procedures (number) Time (days)	93.05 4 5.5 0.6 19.3 12 81.43 13 75	DTF score for getting credit (0−100) Strength of legal rights index (0−12) Depth of credit information index (0−8) Credit bureau coverage (% of adults) Credit registry coverage (% of adults) ✓ Protecting minority investors (rank) DTF score for protecting minority investors (0−100) Extent of disclosure index (0−10) Extent of director liability index (0−10)	70.00 6 8 100.0 45.3 43 63.33 7 4	DTF score for trading across borders (0–100) Time to export Documentary compliance (hours) Border compliance (hours) Cost to export Documentary compliance (US\$) Border compliance (US\$) Time to import Documentary compliance (hours) Border compliance (hours)	97.70 3 9 28 58
DTF score for starting a business (0–100) Procedures (number) Time (days) Cost (% of income per capita) Minimum capital (% of income per capita) Pealing with construction permits (rank) DTF score for dealing with construction permits (0–100) Procedures (number) Time (days) Cost (% of warehouse value)	93.05 4 5.5 0.6 19.3 12 81.43 75 0.3	DTF score for getting credit (0−100) Strength of legal rights index (0−12) Depth of credit information index (0−8) Credit bureau coverage (% of adults) Credit registry coverage (% of adults) ✓ Protecting minority investors (rank) DTF score for protecting minority investors (0−100) Extent of disclosure index (0−10) Extent of director liability index (0−10) Ease of shareholder suits index (0−10)	70.00 6 8 100.0 45.3 43 63.33 7 4 7	DTF score for trading across borders (0–100) Time to export Documentary compliance (hours) Border compliance (hours) Cost to export Documentary compliance (US\$) Border compliance (US\$) Time to import Documentary compliance (hours) Border compliance (hours) Cost to import	97.70 3 9 28 58 1 0
DTF score for starting a business (0–100) Procedures (number) Time (days) Cost (% of income per capita) Minimum capital (% of income per capita) Pealing with construction permits (rank) DTF score for dealing with construction permits (0–100) Procedures (number) Time (days)	93.05 4 5.5 0.6 19.3 12 81.43 13 75	DTF score for getting credit (0−100) Strength of legal rights index (0−12) Depth of credit information index (0−8) Credit bureau coverage (% of adults) Credit registry coverage (% of adults) ✓ Protecting minority investors (rank) DTF score for protecting minority investors (0−100) Extent of disclosure index (0−10) Extent of director liability index (0−10)	70.00 6 8 100.0 45.3 43 63.33 7 4	DTF score for trading across borders (0–100) Time to export Documentary compliance (hours) Border compliance (hours) Cost to export Documentary compliance (US\$) Border compliance (US\$) Time to import Documentary compliance (hours) Border compliance (hours) Cost to import Documentary compliance (hours) Cost to import Documentary compliance (US\$)	97.70 3 9 28 58
DTF score for starting a business (0–100) Procedures (number) Time (days) Cost (% of income per capita) Minimum capital (% of income per capita) Pealing with construction permits (rank) DTF score for dealing with construction permits (0–100) Procedures (number) Time (days) Cost (% of warehouse value) Building quality control index (0–15) Getting electricity (rank)	93.05 4 5.5 0.6 19.3 12 81.43 75 0.3 11.0	DTF score for getting credit (0–100) Strength of legal rights index (0–12) Depth of credit information index (0–8) Credit bureau coverage (% of adults) Credit registry coverage (% of adults) Protecting minority investors (rank) DTF score for protecting minority investors (0–100) Extent of disclosure index (0–10) Extent of director liability index (0–10) Ease of shareholder suits index (0–10) Extent of shareholder rights index (0–10)	70.00 6 8 100.0 45.3 43 63.33 7 4 7 6	DTF score for trading across borders (0–100) Time to export Documentary compliance (hours) Border compliance (hours) Cost to export Documentary compliance (US\$) Border compliance (US\$) Time to import Documentary compliance (hours) Border compliance (hours) Cost to import Documentary compliance (US\$) Border compliance (hours) Cost to import Documentary compliance (US\$)	97.70 3 9 28 58 1 0
DTF score for starting a business (0–100) Procedures (number) Time (days) Cost (% of income per capita) Minimum capital (% of income per capita) Pealing with construction permits (rank) DTF score for dealing with construction permits (0–100) Procedures (number) Time (days) Cost (% of warehouse value) Building quality control index (0–15) Getting electricity (rank) DTF score for getting electricity (0–100)	93.05 4 5.5 0.6 19.3 12 81.43 13 75 0.3 11.0	DTF score for getting credit (0–100) Strength of legal rights index (0–12) Depth of credit information index (0–8) Credit bureau coverage (% of adults) Credit registry coverage (% of adults) Protecting minority investors (rank) DTF score for protecting minority investors (0–100) Extent of disclosure index (0–10) Extent of director liability index (0–10) Extent of shareholder suits index (0–10) Extent of shareholder rights index (0–10) Extent of ownership and control index (0–10) Extent of corporate transparency index (0–10)	70.00 6 8 100.0 45.3 63.33 7 4 7 6 6 8	DTF score for trading across borders (0–100) Time to export Documentary compliance (hours) Border compliance (hours) Cost to export Documentary compliance (US\$) Border compliance (US\$) Time to import Documentary compliance (hours) Border compliance (hours) Cost to import Documentary compliance (US\$) Border compliance (US\$) Border compliance (US\$)	97.70 3 9 28 58 1 0
DTF score for starting a business (0–100) Procedures (number) Time (days) Cost (% of income per capita) Minimum capital (% of income per capita) Dealing with construction permits (rank) DTF score for dealing with construction permits (0–100) Procedures (number) Time (days) Cost (% of warehouse value) Building quality control index (0–15) Getting electricity (rank) DTF score for getting electricity (0–100) Procedures (number)	93.05 4 5.5 0.6 19.3 12 81.43 13 75 0.3 11.0 33 84.25	DTF score for getting credit (0−100) Strength of legal rights index (0−12) Depth of credit information index (0−8) Credit bureau coverage (% of adults) Credit registry coverage (% of adults) Protecting minority investors (rank) DTF score for protecting minority investors (0−100) Extent of disclosure index (0−10) Extent of disclosure index (0−10) Extent of shareholder suits index (0−10) Extent of ownership and control index (0−10) Extent of ownership and control index (0−10) Extent of corporate transparency index (0−10) V Paying taxes (rank)	70.00 6 8 100.0 45.3 43 63.33 7 4 7 6 6 8	DTF score for trading across borders (0–100) Time to export Documentary compliance (hours) Border compliance (hours) Cost to export Documentary compliance (US\$) Border compliance (US\$) Time to import Documentary compliance (hours) Border compliance (hours) Cost to import Documentary compliance (US\$) Border compliance (US\$) Border compliance (US\$) Border compliance (US\$)	97.70 3 9 28 58 1 0 0 0 4 78.80
DTF score for starting a business (0–100) Procedures (number) Time (days) Cost (% of income per capita) Minimum capital (% of income per capita) Pealing with construction permits (rank) DTF score for dealing with construction permits (0–100) Procedures (number) Time (days) Cost (% of warehouse value) Building quality control index (0–15) Getting electricity (rank) DTF score for getting electricity (0–100)	93.05 4 5.5 0.6 19.3 12 81.43 13 75 0.3 11.0	DTF score for getting credit (0–100) Strength of legal rights index (0–12) Depth of credit information index (0–8) Credit bureau coverage (% of adults) Credit registry coverage (% of adults) Protecting minority investors (rank) DTF score for protecting minority investors (0–100) Extent of disclosure index (0–10) Extent of director liability index (0–10) Extent of shareholder suits index (0–10) Extent of shareholder rights index (0–10) Extent of ownership and control index (0–10) Extent of corporate transparency index (0–10)	70.00 6 8 100.0 45.3 63.33 7 4 7 6 6 8	DTF score for trading across borders (0–100) Time to export Documentary compliance (hours) Border compliance (hours) Cost to export Documentary compliance (US\$) Border compliance (US\$) Time to import Documentary compliance (hours) Border compliance (hours) Cost to import Documentary compliance (US\$) Border compliance (US\$) Border compliance (US\$)	97.70 3 9 28 58 1 0
DTF score for starting a business (0–100) Procedures (number) Time (days) Cost (% of income per capita) Minimum capital (% of income per capita) Pealing with construction permits (rank) DTF score for dealing with construction permits (0–100) Procedures (number) Time (days) Cost (% of warehouse value) Building quality control index (0–15) Getting electricity (rank) DTF score for getting electricity (0–100) Procedures (number) Time (days)	93.05 4 5.5 0.6 19.3 12 81.43 13 75 0.3 11.0 33 84.25 5 85 42.0	DTF score for getting credit (0–100) Strength of legal rights index (0–12) Depth of credit information index (0–8) Credit bureau coverage (% of adults) Credit registry coverage (% of adults) Protecting minority investors (rank) DTF score for protecting minority investors (0–100) Extent of disclosure index (0–10) Extent of disclosure index (0–10) Extent of shareholder suits index (0–10) Extent of shareholder sights index (0–10) Extent of ownership and control index (0–10) Extent of corporate transparency index (0–10) Paying taxes (rank) DTF score for paying taxes (0–100) Payments (number per year) Time (hours per year)	70.00 6 8 100.0 45.3 43 63.33 7 4 7 6 6 8 8 87.81 11 109.3	DTF score for trading across borders (0–100) Time to export Documentary compliance (hours) Border compliance (hours) Cost to export Documentary compliance (US\$) Border compliance (US\$) Time to import Documentary compliance (hours) Border compliance (hours) Cost to import Documentary compliance (hours) Border compliance (US\$)	97.70 3 9 28 58 1 0 0 4 78.80 370
DTF score for starting a business (0–100) Procedures (number) Time (days) Cost (% of income per capita) Minimum capital (% of income per capita) Pealing with construction permits (rank) DTF score for dealing with construction permits (0–100) Procedures (number) Time (days) Cost (% of warehouse value) Building quality control index (0–15) Getting electricity (rank) DTF score for getting electricity (0–100) Procedures (number) Time (days) Cost (% of income per capita) Reliability of supply and transparency of tariffs index (0–8)	93.05 4 5.5 0.6 19.3 12 81.43 13 75 0.3 11.0 33 84.25 85 42.0 8	DTF score for getting credit (0−100) Strength of legal rights index (0−12) Depth of credit information index (0−8) Credit bureau coverage (% of adults) Credit registry coverage (% of adults) Protecting minority investors (rank) DTF score for protecting minority investors (0−100) Extent of disclosure index (0−10) Extent of director liability index (0−10) Extent of shareholder suits index (0−10) Extent of ownership and control index (0−10) Extent of corporate transparency index (0−10) Extent of corporate transparency index (0−10) Paying taxes (rank) DTF score for paying taxes (0−100) Payments (number per year) Time (hours per year) Total tax and contribution rate (% of profit)	70.00 6 8 100.0 45.3 43 63.33 7 4 7 6 6 8 87.81 11 109.3 42.7	DTF score for trading across borders (0–100) Time to export Documentary compliance (hours) Border compliance (hours) Cost to export Documentary compliance (US\$) Border compliance (US\$) Time to import Documentary compliance (hours) Cost to import Documentary compliance (US\$) Border compliance (US\$) Border compliance (US\$) Border compliance (US\$) Border compliance (US\$) Enforcing contracts (rank) DTF score for enforcing contracts (0–100) Time (days) Cost (% of claim) Quality of judicial processes index (0–18)	97.70 3 9 28 58 1 0 0 4 78.80 370 23.6 15.0
DTF score for starting a business (0–100) Procedures (number) Time (days) Cost (% of income per capita) Minimum capital (% of income per capita) Pealing with construction permits (rank) DTF score for dealing with construction permits (0–100) Procedures (number) Time (days) Cost (% of warehouse value) Building quality control index (0–15) Getting electricity (rank) DTF score for getting electricity (0–100) Procedures (number) Time (days) Cost (% of income per capita) Reliability of supply and transparency of tariffs index (0–8) Registering property (rank)	93.05 4 5.5 0.6 19.3 12 81.43 13 75 0.3 11.0 33 84.25 5 85 42.0 8	DTF score for getting credit (0–100) Strength of legal rights index (0–12) Depth of credit information index (0–8) Credit bureau coverage (% of adults) Credit registry coverage (% of adults) Protecting minority investors (rank) DTF score for protecting minority investors (0–100) Extent of disclosure index (0–10) Extent of disclosure index (0–10) Extent of shareholder suits index (0–10) Extent of shareholder sights index (0–10) Extent of ownership and control index (0–10) Extent of corporate transparency index (0–10) Paying taxes (rank) DTF score for paying taxes (0–100) Payments (number per year) Time (hours per year)	70.00 6 8 100.0 45.3 43 63.33 7 4 7 6 6 8 8 87.81 11 109.3	DTF score for trading across borders (0–100) Time to export Documentary compliance (hours) Border compliance (hours) Cost to export Documentary compliance (US\$) Border compliance (US\$) Time to import Documentary compliance (hours) Border compliance (hours) Cost to import Documentary compliance (US\$) Border compliance (US\$) Cost (to import Documentary compliance (US\$) Border compliance (US\$) Border compliance (US\$) Cost (Gays) Cost (% of claim) Quality of judicial processes index (0–18) Resolving insolvency (rank)	97.70 3 9 28 58 1 0 0 4 78.80 370 23.6 15.0
DTF score for starting a business (0–100) Procedures (number) Time (days) Cost (% of income per capita) Minimum capital (% of income per capita) Pealing with construction permits (rank) DTF score for dealing with construction permits (0–100) Procedures (number) Time (days) Cost (% of warehouse value) Building quality control index (0–15) Getting electricity (rank) DTF score for getting electricity (0–100) Procedures (number) Time (days) Cost (% of income per capita) Reliability of supply and transparency of tariffs index (0–8)	93.05 4 5.5 0.6 19.3 12 81.43 13 75 0.3 11.0 33 84.25 85 42.0 8	DTF score for getting credit (0−100) Strength of legal rights index (0−12) Depth of credit information index (0−8) Credit bureau coverage (% of adults) Credit registry coverage (% of adults) Protecting minority investors (rank) DTF score for protecting minority investors (0−100) Extent of disclosure index (0−10) Extent of director liability index (0−10) Extent of shareholder suits index (0−10) Extent of ownership and control index (0−10) Extent of corporate transparency index (0−10) Extent of corporate transparency index (0−10) Paying taxes (rank) DTF score for paying taxes (0−100) Payments (number per year) Time (hours per year) Total tax and contribution rate (% of profit)	70.00 6 8 100.0 45.3 43 63.33 7 4 7 6 6 8 87.81 11 109.3 42.7	DTF score for trading across borders (0–100) Time to export Documentary compliance (hours) Border compliance (hours) Cost to export Documentary compliance (US\$) Border compliance (US\$) Time to import Documentary compliance (hours) Border compliance (hours) Cost to import Documentary compliance (US\$) Border compliance (US\$) Border compliance (US\$) Border compliance (US\$) Cost to import Documentary compliance (US\$) Border compliance (US\$) Cost (% of daim) Quality of judicial processes index (0–18)	97.70 3 9 28 58 1 0 0 4 78.80 370 23.6 15.0
DTF score for starting a business (0–100) Procedures (number) Time (days) Cost (% of income per capita) Minimum capital (% of income per capita) Pealing with construction permits (rank) DTF score for dealing with construction permits (0–100) Procedures (number) Time (days) Cost (% of warehouse value) Building quality control index (0–15) Getting electricity (rank) DTF score for getting electricity (0–100) Procedures (number) Time (days) Cost (% of income per capita) Reliability of supply and transparency of tariffs index (0–8) Registering property (rank) DTF score for registering property (0–100) Procedures (number) Time (days) Time (days)	93.05 4 5.5 0.6 19.3 12 81.43 13 75 0.3 11.0 33 84.25 5 85 42.0 8	DTF score for getting credit (0−100) Strength of legal rights index (0−12) Depth of credit information index (0−8) Credit bureau coverage (% of adults) Credit registry coverage (% of adults) Protecting minority investors (rank) DTF score for protecting minority investors (0−100) Extent of disclosure index (0−10) Extent of director liability index (0−10) Extent of shareholder suits index (0−10) Extent of ownership and control index (0−10) Extent of corporate transparency index (0−10) Extent of corporate transparency index (0−10) Paying taxes (rank) DTF score for paying taxes (0−100) Payments (number per year) Time (hours per year) Total tax and contribution rate (% of profit)	70.00 6 8 100.0 45.3 43 63.33 7 4 7 6 6 8 87.81 11 109.3 42.7	DTF score for trading across borders (0–100) Time to export Documentary compliance (hours) Border compliance (hours) Cost to export Documentary compliance (US\$) Border compliance (US\$) Time to import Documentary compliance (hours) Border compliance (hours) Cost to import Documentary compliance (hours) Border compliance (US\$)	97.70 3 9 28 58 1 0 0 4 78.80 370 23.6 15.0 70 49.37 2.3 10.0
DTF score for starting a business (0–100) Procedures (number) Time (days) Cost (% of income per capita) Minimum capital (% of income per capita) V Dealing with construction permits (rank) DTF score for dealing with construction permits (0–100) Procedures (number) Time (days) Cost (% of warehouse value) Building quality control index (0–15) V Getting electricity (rank) DTF score for getting electricity (0–100) Procedures (number) Time (days) Cost (% of income per capita) Registering property (rank) DTF score for registering property (0–100) Procedures (number)	93.05 4 5.5 0.6 19.3 12 81.43 13 75 0.3 11.0 33 84.25 85 42.0 8	DTF score for getting credit (0−100) Strength of legal rights index (0−12) Depth of credit information index (0−8) Credit bureau coverage (% of adults) Credit registry coverage (% of adults) Protecting minority investors (rank) DTF score for protecting minority investors (0−100) Extent of disclosure index (0−10) Extent of director liability index (0−10) Extent of shareholder suits index (0−10) Extent of ownership and control index (0−10) Extent of corporate transparency index (0−10) Extent of corporate transparency index (0−10) Paying taxes (rank) DTF score for paying taxes (0−100) Payments (number per year) Time (hours per year) Total tax and contribution rate (% of profit)	70.00 6 8 100.0 45.3 43 63.33 7 4 7 6 6 8 87.81 11 109.3 42.7	DTF score for trading across borders (0–100) Time to export Documentary compliance (hours) Border compliance (hours) Cost to export Documentary compliance (US\$) Border compliance (US\$) Time to import Documentary compliance (hours) Cost to import Documentary compliance (hours) Border compliance (hours) Cost to import Documentary compliance (US\$) Border compliance (US\$) Border compliance (US\$) Enforcing contracts (rank) DTF score for enforcing contracts (0–100) Time (days) Cost (% of claim) Quality of judicial processes index (0–18) Resolving insolvency (rank) DTF score for resolving insolvency (0–100) Time (years)	97.70 3 9 28 58 1 0 0 4 78.80 370 23.6 15.0 70 49.37 2.3

✗ Change making it more difficult to do business

Service Serv	LUXEMBOURG		OECD high income		GNI per capita (US\$)	76,660
Offscore for searching a business 0-100 8.8 76 Offscore for period (19-100) 15 Offscore for complete (19-100) 15 Offscore for complet	Ease of doing business rank (1–190)	63	Overall distance to frontier (DTF) score (0–100)	69.01	Population	582,972
Non-desire (unimbed) 5 Streep (n) eligal rights index (e-12) 3 Streep (n) eligal rights index (e-12) 0.0 0						1
Time (days)						100.00
Minimum capital (% of income per capital) 50 Cent registery ownering (% of adulty) 0.0 Cent to export						1
Dealing with construction parents (rank) 0.00					Border compliance (hours)	0
Design with construction permits (park) 7	Minimum capital (% of income per capita)	18.0	Credit registry coverage (% of adults)	0.0		0
Diff score for content with contents (0-100) 43.3	Dealing with construction permits (rank)	7	✓ Protecting minority investors (rank)	119		0
Time (days)						Ŭ
Cox (% of warehous value) Subding susting control index (0-1-15) Subding subding control index (0-1-15) Subding subding dectricity (said) Diff save for point packed (0-10) Subding subding dectricity (said) Diff save for point packed (0-10) Subding dectricity (said) Diff save for point packed (0-10) Subding dectricity (said) Frozontars (number) Subding subding dectricity (said) Su						1
Balliding quality control index (0-15)						0
Eartest of ownerships and control index (0-10)						0
Procedure (number) 5-6				2		0
Procedures (number) 5			Extent of corporate transparency index (0–10)	7		
Time (days)			Paving taxes (rank)	21		73.32
Cost (% of income per capita) Residealing or again and transpearency of artiffs index (0-8) To a transpearency of artiffs index (0-8) To a transpearency of artiffs index (0-10) To a transpearency o						321
Total tax and combinations rate (% of profit) 20.5						9.7
Postling index (0-100) 83.75 Resolving Insolvency (arisk) Diff score for registring property (orisk) 7 Time (days) 2.6 Cost (% of property value) 2.7 Cost (% of property value) 2.8 Cost (% of property value) 2.8 Cost (% of property value) 2.8 Cost (% of value	Reliability of supply and transparency of tariffs index (0–8)	7			Quality of judicial processes index (0–18)	8.5
Dif Sone for registering property (0-100) 63.85	Registering property (rank)	88			Resolving insolvency (rank)	86
Procedures (number) 7 1 1 1 1 1 1 1 1 1						45.42
Cost (% of property value) Quality of land administration index (0-30) 25.5 NACEDONIA, FYR Ease of doing business rank (1-190) 11 Overall distance to frontier (DTF) score (0-100) 81.18 Population 2,08					Time (years)	2.0
MACEDONIA, FVR Europe & Central Asia Strength of insohency framework index (0-16)						14.5
MACEDONIA, FYR Europe & Central Asia Coveral distance to frontier (DIF) score (0-100) 81.18 Coveral distance to frontier (DIF) score (0-100) C						43.8 7.0
Starting a business (rank) 22 Getting and control (PIF) score (0-100) 81.18 Population 2,08°		23.3				
Starting a business (rank) 9.22 Getting credit (rank) DTF score for starting a business (0-100) 9.94 DTF score for getting credit (0-100) 8.500 DTF score for starting a business (0-100) 9.94 DTF score for getting credit (0-100) 8.500 DTF score for tading across borders (0-100) Time to export Credit fuel (64ys) 7 Depth of credit information index (0-8) 7 Documentary compliance (hours) Decumentary compliance (hours) Decu		11		81 18		4,980 2,081,206
DF score for starting a business (0−100) 93-94 Procedures (rumbee) 4 Strength of legal rights index (0−12) 10 7 7 7 7 Depth of redit information index (0−8) 7 Documentary compliance (hours) Cost (% of income per capita) 0.1 Credit registry coverage (% of adults) 39.7 Cost to export					•	
Procedures (number)						27 93.87
Time (days)						93.87
Cost (% of income per capita) Minimum capital (% of income per capita) Dealing with construction permits (rank) DPI score for dealing with construction permits (o-100) Time (days) Cost (% of warehouse value) Cost (% of warehouse value) Getting electricity (rank) DPI score for getting electricity (vank) DPI score for registering property (vank) D						2
Dealing with construction permits (rank) DIF score for dealing with construction permits (0−100) Transe (dary) DIF score for dealing with construction permits (0−100) Transe (dary) DIF score for dealing with construction permits (0−100) Transe (dary) DIF score for dealing with construction permits (0−100) Transe (dary) DIF score for getting electricity (rank) DIF score for getting electricity (rank) DIF score for getting electricity (0−100) BIF score for getting electricity (0−100) BIF score for getting electricity (0−100) BIF score for getting electricity (0−100) DIF score for getting electricity (0−100) DIF score for getting electricity (0−100) Extent of ownership and control index (0−10) Extent of corporate transparency index (0−10) Extent of c	Cost (% of income per capita)	0.1		100.0		9
Dealing with construction permits (anels) 26 17 course for dealing with construction permits (0-100) 78.00 78 course (dealing with construction permits (0-100) 78.00 78 course (dealing with construction permits (0-100) 79 78 course (or registering property (cank) 79 78 course (or registering property (cank) 79 78 course (or registering property (cank) 70 78 course (or registering property (cank) 70 78 78 course (or registering property (cank) 70 78 78 78 78 78 78 78	Minimum capital (% of income per capita)	0.0	Credit registry coverage (% of adults)	39.7		
DIF score for dealing with construction permits (0-100) 78.01 DIF score for protecting minority investors (0-100) 80.00 Time to import Procedures (number) Time (days) 96 Extent of disclosure index (0-10) 9 Border compiliance (hours) Cost (% of warehouse value) 6.1 Exsent of disclosure index (0-10) 9 Border compiliance (hours) Building quality control index (0-15) 13.0 Extent of shareholder suits index (0-10) 8 Documentary compliance (hours) Getting electricity (rank) 5 Extent of shareholder inghts index (0-10) 8 Documentary compliance (US\$) Extent of corporate transparency index (0-10) 9 Extent of corporate transparency index (0-10) 9 Forcedures (number) 3 Procedures (number) 9 Procedures (number) 1 Payming taxes (rank) 29 DIF score for paging taxes (rank) 29 DIF score for paging taxes (rank) 2011 Time (floars) 2011 Time (floa	Dealing with construction normits (reals)	26	Protecting minority investors (rank)	4		45 103
Procedures (number) Time (days)						103
Cost (% of warehouse value) Building quality control index (0–15) 13.0 Extent of shareholder suits index (0–10) Extent of shareholder suits index (0–10) Building quality control index (0–15) Settent of ownership and control index (0–10) The score for getting electricity (nank) DIF score for getting electricity (0–100) 81.42 Procedures (number) 3 Paying taxes (rank) Payments (number) 5 To Fis score for paying taxes (0–100) 84.72 Cost (% of income per capita) An elability of supply and transparency of tariffs index (0–8) 5 To Tat lax and contribution rate (% of profit) 13.0 Registering property (rank) DIF score for registering property (0–100) 7 Time (days) Cost (% of property value) Quality of land administration index (0–30) 25.0 MADAGASCAR Ease of doing business rank (1–190) 5 Sub-Saharan Africa Cost (% of income per capita) DIF score for starting a business (Cank) DIF score for dealing with construction permits (tank) 183 DIF score for starting a business (Cank) DIF score for startin						3
Building quality control index (0−15) Getting electricity (rank) DIF score for getting electricity (0−100) Rejistering property (rank) DIF score for registering property (0−100) Time (days) Cost (% of property value) Quality of property value) Start of swarpara Africa Ease of doing business rank (1−190) Starting a business (0−10) Starting a business (ank) DIF score for starting a business (0−100) Starting a bus						8
Extent of ownership and control index (0-10) 7 Border compliance (US\$)						Γ0.
Getting electricity (rank) DTF score for getting electricity (0−100) 81.42 Procedures (number) 3 Paying taxes (rank) 200.1 Payments (number per year) Reliability of supply and transparency of tariffs index (0−8) DTF score for registering property (rank) DTF score for registering property (0−100) Time (days) Cost (% of income per capita) NDF score for registering property (0−100) TA.49 Procedures (number) Time (days) Cost (% of property value) Quality of land administration index (0−30) DTF score for registering property value) Quality of land administration index (0−30) DTF score for registering property value) Quality of land administration index (0−30) DTF score for registering property value) Quality of land administration index (0−30) DTF score for registering property value) Quality of land administration index (0−30) DTF score for registering property value) Quality of land administration index (0−30) DTF score for registering property value) Quality of land administration index (0−30) DTF score for sealowing insolvency (0−100) DTF score for sealowing insolvency (0−100) DTF score for sealowing insolvency (0−100) DTF score for registering property value) Quality of land administration index (0−30) DTF score for sealowing insolvency (0−100) DTF sc	Building quality control index (U=15)	13.0				50 150
DTF scrie for getting electricity (0–100) 81.42 Procedures (number) 3 Time (days) 97 Cost (% of income per capita) 200.1 Reliability of supply and transparency of tariffs index (0–8) 5 Time (days) 7 Registering property (rank) 7 Postfiling index (0–100) 74.49 Procedures (number) 7 Time (days) 30 Cost (% of profit) 13.0 Postfiling index (0–100) 56.36 Resolving insolvency (rank) DTF score for registering property (rank) 7 Time (days) 30 Cost (% of property value) 3.2 Quality of judicial processes index (0–100) 11mm (years) 11mm (years	Getting electricity (rank)	53			Border compilative (034)	150
Time (days) Cost (% of income per capita) Reliability of supply and transparency of tariffs index (0–8) Registering property (rank) Procedures (number) Time (days) Cost (% of income per capita) Registering property (rank) Procedures (number) Time (days) Cost (% of property (rank) Procedures (number) Time (days) Cost (% of property (rank) Procedures (number) Time (days) Cost (% of property value) Quality of judicial processes index (0–18) DTF score for registering property (rank) DTF score for registering property (rank) Procedures (number) Time (days) Cost (% of property value) Quality of land administration index (0–30) MADAGASCAR Ease of doing business rank (1–190) Starting a business (rank) DTF score for season (nank) DTF score for starting a business (rank) DTF score for starting a business (onlow) DTF score f						35
Cost (% of income per capita) Reliability of supply and transparency of tariffs index (0–8) Reliability of supply and transparency of tariffs index (0–8) Registering property (rank) DTF score for registering property (rank) DTF score for facility of supply and transparency of tariffs index (0–8) Registering property (rank) DTF score for registering property (rank) DTF score for facility of supply and transparency of tariffs index (0–100) 74.49 Procedures (number) Time (days) Cost (% of property value) Quality of land administration index (0–30) 3.2 Cost (% of property value) Quality of land administration index (0–30) 3.2 Sub-Saharan Africa Sub-Saharan Africa Sub-Saharan Africa Sub-Saharan Africa Sub-Saharan Africa GNI per capita (US\$) Facting a business (rank) DTF score for stating a business (0–100) Strength of legal rights index (0–10) Time (days) Cost (% of income per capita) Minimum capital (% of income per capita) Dealing with construction permits (rank) DTF score for dealing with construction permits (0–100) Strength of insolvency investors (rank) DTF score for dealing with construction permits (0–100) Strength of insolvency investors (rank) DTF score for dealing with construction permits (0–100) Strength of insolvency investors (rank) DTF score for dealing with construction permits (nank) DTF score for precting minority investors (rank) DTF score for dealing with construction permits (nank) DTF score for dealing with construction permits (nank) DTF score for dealing with construction permits (0–100) Strength of insolvency investors (rank) DTF score for dealing with construction permits (nank) DTF score for dealing with c						67.79
Reliability of supply and transparency of tariffs index (0–8) Registering property (rank) All DTF score for registering property (0–100) Postfiling index (0–100) 74.49 Procedures (number) Time (days) Cost (% of property value) Starting a business (rank) DTF score for starting a business (0–100) All DTF score for starting a business (0–100) All DTF score for starting a business (0–100) All DTF score for registering property (0–100) All DTF score for registering property (0–100) All DAGASCAR Ease of doing business rank (1–190) Starting a business (rank) DTF score for starting a business (0–100) All DTF score for						634 28.8
Registering property (rank) DTF score for registering property (0-100) T4.49 Procedures (number) Taime (days) Starting a business (ank) DTF score for starting a business (0-100) Procedures (number) Time (days) Starting a business (ank) DTF score for starting a business (0-100) Procedures (number) Time (days) Total (days) Starting a business (ank) DTF score for starting a business (0-100) Procedures (number) Time (days) Total (day						14.0
DTF score for registering property (0−100) Procedures (number) Time (days) 30 Cost (% of property value) Quality of land administration index (0−30) 25.0 Sub-Saharan Africa Ease of doing business rank (1−190) BTF score for starting a business (rank) DTF score for starting a business (rank) DTF score for starting a business (0−100) Procedures (number) Time (days) Cost (% of income per capita) DTF score for dealing with construction permits (0−100) Strength of insolvency (0−100) Time (years) Cost (% of of estate) Recovery rate (cents on the dollar) Strength of insolvency framework index (0−16) Sub-Saharan Africa GNI per capita (USS) Population Getting credit (rank) DTF score (0−100) Trading across borders (rank) DTF score for starting a business (0−100) Procedures (number) Time (days) DTF score for getting credit (0−100) Strength of legal rights index (0−12) Time (days) DTF score for dealing with construction permits (rank) DTF score for dealing with construction permits (rank) DTF score for perticing minority investors (rank) DTF score for dealing with construction permits (0−100) Strength of legal rights index (0−10) Dealing with construction permits (rank) DTF score for dealing with construction permits (0−100) Strength of legal rights index (0−10) Time (days) DTF score for dealing with construction permits (0−100) Strength of legal rights index (0−10) Time (days) DTF score for dealing with construction permits (0−100) Strength of insolvency (0−100) Time (days) DTF score for dealing with construction permits (0−100) Strength of insolvency (0−100) Time (days) Time to import Documentary compliance (US\$) DOCUm						
Procedures (number) Time (days) 30 Cost (% of estate)			Postfiling index (0–100)	56.36		72.54
Time (days) Cost (% of property value) Quality of land administration index (0–30) MADAGASCAR Ease of doing business rank (1–190) Strength of income per capita (190) Procedures (number) Time (days) Cost (% of estate) Recovery rate (cents on the dollar) Strength of insolvency framework index (0–16) MADAGASCAR Sub-Saharan Africa GNI per capita (USS) Population 24,894 **Cost (% of estate) Recovery rate (cents on the dollar) Strength of insolvency framework index (0–16) **Diff score for starting a business (rank) DIff score for starting a business (0–100) Procedures (number) Time (days) Strength of legal rights index (0–12) Equipment of income per capita (190) Minimum capital (% of income per capita) Strength of legal rights index (0–12) Strength of legal rights index (0–12) Cost (% of income per capita) Strength of legal rights index (0–12) Equipment of income per capita (190) Border compliance (hours) Cost (% of income per capita) Dealing with construction permits (rank) DIF score for dealing with construction permits (ank) DIF score for protecting minority investors (rank) DIF score for dealing with construction permits (0–100) Time (days) Extent of disclosure index (0–10) Extent of director liability index (0–10) Extent of director liability index (0–10) Scost (% of warehouse value) Strength of insolvency factors of the dollar) Strength of insolvency factors (mak) DIF score for dealing with construction permits (nours) Extent of director liability index (0–10) Scost (% of warehouse value) Strength of insolvency factors of protecting minority investors (nours) Strength of insolvency factors (nours) Extent of director liability index (0–10) Scost (% of warehouse value) Strength of insolvency factors of the dollar) Strength of insolvency factors (nours) Strength of insolvency factors (nours) Strength of insolvency factors South of the dollar) Strength of insolvency factors South of the dollar) Strength of insolvency factors South of the dollar) Strength						1.5
Quality of land administration index (0–30) MADAGASCAR Ease of doing business rank (1–190) 162 Overall distance to frontier (DTF) score (0–100) 47.67 Population 24,896 V Starting a business (rank) DTF score for starting a business (0–100) Procedures (number) Time (days) Cost (% of income per capita) Dealing with construction permits (rank) DTF score for dealing with construction permits (0–100) 35.88 DTF score for getting credit (0–100) DTF score for dealing with construction permits (0–100) 35.80 DTF score for dealing with construction permits (0–100) 35.80 DTF score for dealing with construction permits (0–100) 35.88 DTF score for protecting minority investors (rank) DTF score for dealing with construction permits (0–100) 35.88 DTF score for protecting minority investors (0–100) Time (days) Description of insolvency framework index (0–10) Time to import Documentary compliance (USS) DTF score for protecting minority investors (0–100) Time (days) Time to deport Documentary compliance (USS) DTF score for dealing with construction permits (0–100) Time to import Documentary compliance (USS) DTF score for dealing minority investors (0–100) Time to dealing with construction permits (0–100) Time to import Documentary compliance (USS) DTF score for protecting minority investors (0–100) Documentary compliance (USS) DTF score for protecting minority investors (0–100) Documentary compliance (USS) DTF score for protecting minority investors (0–100) Documentary compliance (USS) DTF score for protecting minority investors (0–100) Documentary compliance (USS) DTF score for protecting minority investors (0–100) Documentary compliance (USS) DTF score for protecting minority investors (0–100) Documentary compliance (USS) DTF score for protecting minority investors (0–100) Documentary compliance (USS) DTF score for protecting minority investors (0–100) Documentary compliance (USS) DTF score for protecting minority investors (0–100) Documentary compliance (USS) DTF score						10.0
MADAGASCAR Ease of doing business rank (1–190) 162 Overall distance to frontier (DTF) score (0–100) 47.67 Population 24,89€ Starting a business (rank) DTF score for starting a business (0–100) Procedures (number) Time (days) Cost (% of income per capita) Minimum capital (% of income per capita) DEF score for dealing with construction permits (rank) DTF score for pertecting minority investors (rank) DTF score for dealing with construction permits (0–100) 35.88 DEF toceting minority investors (rank) DTF score for dealing with construction permits (0–100) Time (days) Dealing with construction permits (rank) DTF score for protecting minority investors (rank) DTF score for dealing with construction permits (0–100) 35.88 DTF score for protecting minority investors (0–100) Procedures (number) Time (days) DEF score for director liability index (0–10) Tock (% of warehouse value) 54.5 Ease of shareholder suits index (0–10) 55 Cost to import Cost to import Cost to import						47.7
Ease of doing business rank (1–190) 162 Overall distance to frontier (DTF) score (0–100) 47.67 Population 24,894 Fig. 133 Frading across borders (rank) DTF score for starting a business (0–100) 87.76 DTF score for getting credit (rank) DTF score for getting credit (0–100) 87.76 DTF score for getting credit (0–100) 87.76 DTF score for getting credit (0–100) 35.00 DTF score for trading across borders (0–100) DTF score for trading across borders (0–100) DTF score for trading across borders (0–100) DTF score for getting credit (0–100) 8 Depth of regal rights index (0–12) 2 Time to export Time to export Documentary compliance (hours) Cost (% of income per capita) 35.8 Credit bureau coverage (% of adults) O.0 Credit registry coverage (% of adults) DTF score for dealing with construction permits (rank) DTF score for dealing with construction permits (rank) DTF score for dealing with construction permits (0–100) Procedures (number) Time (days) Cost (% of warehouse value) 185 Extent of director liability index (0–10) 5 Cost to import Cost to import	. ,	25.0			, , , , , , , , , , , , , , , , , , , ,	15.0
✓ Starting a business (rank) 76 ✓ Getting credit (rank) 133 Trading across borders (rank) DTF score for starting a business (0-100) 87.76 DTF score for getting credit (0-100) 35.00 DTF score for trading across borders (0-100) Procedures (number) 5 Strength of legal rights index (0-12) 2 Time to export Time (days) 8 Depth of credit information index (0-8) 5 Documentary compliance (hours) Cost (% of income per capita) 35.8 Credit bureau coverage (% of adults) 0.0 Border compliance (hours) Minimum capital (% of income per capita) 0.0 Credit registry coverage (% of adults) 5.1 Cost to export Dealing with construction permits (rank) 183 Protecting minority investors (rank) 96 Border compliance (US\$) DTF score for dealing with construction permits (0-100) 35.88 Protecting minority investors (coll) 51.67 Time to export DTF score for protecting minority investors (rank) 96 Border compliance (US\$) DTF score for dealing with construction permits (0-100) 35.88 Extent of director liability index (0-10) 7 Documentary compliance (hours) Time (days) 185 Extent of director liability index (0-10) 5 Border compliance (hours) Cost (% of warehouse value) 54.5 <td></td> <td></td> <td></td> <td></td> <td></td> <td>400</td>						400
DTF score for starting a business (0–100) 87.6 DTF score for getting credit (0–100) 35.00 DTF score for trading across borders (0–100) Procedures (number) 5 Strength of legal rights index (0–8) 5 Documentary compliance (hours) Cost (% of income per capita) 35.8 Credit bureau coverage (% of adults) 0.0 Border compliance (hours) Minimum capital (% of income per capita) 0.0 Credit registry coverage (% of adults) 5.1 Cost to export Dealing with construction permits (rank) 183 Protecting minority investors (rank) 96 Border compliance (US\$) DTF score for dealing with construction permits (0–100) 35.88 DTF score for protecting minority investors (0–100) 51.67 Time to import Procedures (number) 16 Extent of disclosure index (0–10) 7 Documentary compliance (hours) Time (days) 185 Extent of director liability index (0–10) 6 Border compliance (hours) Cost (% of warehouse value) 54.5 Ease of shareholder suits index (0–10) 5 Cost to import	Ease of doing business rank (1–190)	162	Overall distance to frontier (DTF) score (0–100)	47.67	Population	24,894,551
Procedures (number) 5 Strength of legal rights index (0–12) 2 Time to export Time (days) 8 Depth of credit information index (0–8) 5 Documentary compliance (hours) Cost (% of income per capita) 35.8 Credit bureau coverage (% of adults) 0.0 Border compliance (hours) Minimum capital (% of income per capita) 0.0 Credit registry coverage (% of adults) 5.1 Cost to export Dealing with construction permits (rank) 183 DTF score for dealing with construction permits (0–100) 35.88 DTF score for protecting minority investors (rank) 96 DTF score for protecting minority investors (0–100) 51.67 Procedures (number) 16 Extent of disclosure index (0–10) 7 Documentary compliance (hours) Time (days) 185 Extent of director liability index (0–10) 6 Border compliance (hours) Cost (% of warehouse value) 54.5 Ease of shareholder suits index (0–10) 5 Cost to import						134
Time (days) Cost (% of income per capita) Minimum capital (% of income per capita) Dealing with construction permits (rank) DTF score for dealing with construction permits (0–10) Procedures (number) Time (days) Cost (% of warehouse value) Boutmentary compliance (hours) Cost (% of adults) D.0. Credit registry coverage (% of adults) Protecting minority investors (rank) DTF score for protecting minority investors (0–100) Time (days) DTF score for protecting minority investors (0–100) Time (days) Cost (% of warehouse value) South of income per capita) Documentary compliance (hours) Cost (% of adults) Protecting minority investors (rank) DTF score for protecting minority investors (0–100) Documentary compliance (US\$) DTF score for protecting minority investors (0–100) Documentary compliance (US\$)						60.95
Cost (% of income per capita) Minimum capital (% of income per capita) Dealing with construction permits (rank) DTF score for dealing with construction permits (0–100) Procedures (number) Time (days) Cost (% of warehouse value) 35.8 Credit bureau coverage (% of adults) Cost (% of adults) D. Cost to export Documentary compliance (US\$) Border compliance (US\$) Border compliance (US\$) Border compliance (US\$) Border compliance (US\$) Time to import Documentary compliance (US\$) DTF score for protecting minority investors (0–100) 51.67 Time to import Documentary compliance (US\$) Border compliance (US\$) DTF score for protecting minority investors (0–100) 51.67 Time to import Documentary compliance (US\$) DTF score for protecting minority investors (0–100) 51.67 Time to import Documentary compliance (US\$) DTF score for protecting minority investors (0–100) 5 Extent of disclosure index (0–10) Cost (% of warehouse value) 5 4.5 Ease of shareholder suits index (0–10) 5 Cost to import						49
Dealing with construction permits (rank) DTF score for dealing with construction permits (0–100) DTF score for dealing with construction permits (0–100) DTF score for protecting minority investors (rank) DTF score for protecting minority investors (0–100) DTF score for protecting minority investors (0–100) DTF score for protecting minority investors (0–100) Time (days) Documentary compliance (US\$) Time to import Documentary compliance (US\$) Time to import To Documentary compliance (US\$) DTF score for protecting minority investors (0–100) Time (days) Cost (% of warehouse value) Documentary compliance (US\$) Time to import Documentary compliance (US\$) Time to import Documentary compliance (US\$)						70
Dealing with construction permits (rank) 183 Protecting minority investors (rank) 96 Border compliance (US\$) DTF score for for dealing with construction permits (0–100) 35.88 DTF score for protecting minority investors (0–100) 51.67 Time to import Procedures (number) 16 Extent of disclosure index (0–10) 7 Documentary compliance (hours) Time (days) 185 Extent of director liability index (0–10) 6 Border compliance (hours) Cost (% of warehouse value) 54.5 Ease of shareholder suits index (0–10) 5 Cost to import	Minimum capital (% of income per capita)	0.0	Credit registry coverage (% of adults)	5.1		
DTF score for dealing with construction permits (0–100) 16 Extent of disclosure index (0–10) 17 Dime (days) 18 Extent of director liability index (0–10) 18 Exent of director liability index (0–10) 20 Exent of director liability index (0–10) 31 Exent of director liability index (0–10) 32 Exent of director liability index (0–10) 33 Extent of director liability index (0–10) 34 Exent of director liability index (0–10) 35 Exent of director liability index (0–10) 36 Exent of director liability index (0–10) 37 Exent of director liability index (0–10) 38 Extent of director liability index (0–10) 39 Extent of director liability index (0–10) 30 Extent of director liability index (0–10) 30 Extent of director liability index (0–10) 31 Extent of director liability index (0–10) 32 Extent of director liability index (0–10) 33 Extent of director liability index (0–10) 35 Extent of director liability index (0–10) 36 Extent of director liability index (0–10) 37 Extent of director liability index (0–10) 38 Extent of director liability index (0–10) 39 Extent of director liability index (0–10) 40 Extent of director liability index (0–10) 50 Extent of director liability index (0–10) 51 Extent of director liability index (0–10) 51 Extent of director liability index (0–10) 52 Extent of director liability index (0–10) 53 Extent of director liability index (0–10) 54 Extent of director liability index (0–10) 55 Extent of director liability index (0–10) 57 Extent of director liability index (0–10) 58 Extent of director liability index (0–10) 59 Extent of director liability index (0–10) 50 Extent of director liability index (0–10)	Dealing with construction newsite (cont.)	102	Durata stimus unim auitu imus ataus (saulu)	00		117
Procedures (number) 16 Extent of disclosure index (0-10) 7 Documentary compliance (hours) Time (days) 185 Extent of director liability index (0-10) 6 Border compliance (hours) Cost (% of warehouse value) 54.5 Ease of shareholder suits index (0-10) 5 Cost to import						868
Cost (% of warehouse value) 54.5 Ease of shareholder suits index (0–10) 5 Cost to import						58
						99
						150
Building quality control index (0–15) 5.0 Extent of shareholder rights index (0–10) 4 Documentary compliance (US\$) Extent of ownership and control index (0–10) 5 Border compliance (US\$)	Building quality control index (U=15)	5.0				150 595
Getting electricity (rank) 184 Extent of corporate transparency index (0–10) 4		184				
DTF score for getting electricity (0–100) 21.07 Enforcing contracts (rank)	DTF score for getting electricity (0–100)	21.07				158
						42.85
Time (days) 450 DTF score for paying taxes (0–100) 62.70 Time (days) Cost (% of income per capita) 5,322.0 Payments (number per year) 23 Cost (% of claim)						871 33.6
Cost (% to income per capital) 7, 3,222.10 rayments (number per year) 2.5 cost (% to itadim) 7 advine the capital (number per year) 183 Quality of judicial processes index (0–18)						5.0
Total tax and contribution rate (% of profit) 38.1			Total tax and contribution rate (% of profit)	38.1		
Registering property (rank) 161 Postfiling index (0–100) 21.84 Resolving insolvency (rank)			Postfiling index (0–100)	21.84		133
DTF score for registering property (0–100) 44.63 Procedures (number) 6 DTF score for resolving insolvency (0–100) Time (years)						34.24 3.0
Procedures (number) b time (years) Time (days) 100 Cost (% of estate)						3.0 8.5
Cost (% of property value) 9.1 Recovery rate (cents on the dollar)	Cost (% of property value)	9.1			Recovery rate (cents on the dollar)	11.4
Quality of land administration index (0–30) 8.5 Strength of insolvency framework index (0–16)	Quality of land administration index (0-30)	8.5			Strength of insolvency framework index (0–16)	9.0

✗ Change making it more difficult to do business

	MALAWI			Sub-Saharan Africa	n making it	easier to do busine GNI per ca		320
	Ease of doing business rank (1–190)	110		Overall distance to frontier (DTF) score (0–100)	58.94	Population	pita (033)	18,091,575
×	Starting a business (rank)	152	~		6		oss borders (rank)	117
	DTF score for starting a business (0–100) Procedures (number)	76.43 7		DTF score for getting credit (0–100) Strength of legal rights index (0–12)	90.00	DTF score for Time to expo	trading across borders (0–100)	65.29
	Time (days)	37		Depth of credit information index (0–12)	7		compliance (hours)	75
	Cost (% of income per capita)	44.6		Credit bureau coverage (% of adults)	23.5	Border compl		78
	Minimum capital (% of income per capita)	0.0		Credit registry coverage (% of adults)	0.0	Cost to expor	t compliance (US\$)	342
V	Dealing with construction permits (rank)	144		Protecting minority investors (rank)	96	Border compl	iance (US\$)	243
	DTF score for dealing with construction permits (0–100)	59.22		DTF score for protecting minority investors (0–100)	51.67 4	Time to impo		
	Procedures (number) Time (days)	13 153		Extent of disclosure index (0–10) Extent of director liability index (0–10)	7	Border compl	compliance (hours) iance (hours)	55 55
	Cost (% of warehouse value)	11.6		Ease of shareholder suits index (0–10)	7	Cost to impo	t	
	Building quality control index (0–15)	9.5		Extent of shareholder rights index (0–10) Extent of ownership and control index (0–10)	7 2	Documentary Border compl	compliance (US\$)	162 143
	Getting electricity (rank)	166		Extent of corporate transparency index (0—10)	4	Border compi	idite (03\$)	145
	DTF score for getting electricity (0–100)	43.43					ontracts (rank)	151
	Procedures (number) Time (days)	6 127		Paying taxes (rank) DTF score for paying taxes (0–100)	134 62.10	DTF score for Time (days)	enforcing contracts (0–100)	45.55 522
	Cost (% of income per capita)	2,341.6		Payments (number per year)	35	Cost (% of cl	aim)	69.1
	Reliability of supply and transparency of tariffs index (0–8)	0		Time (hours per year)	177.5	Quality of jud	icial processes index (0–18)	8.5
	Registering property (rank)	96		Total tax and contribution rate (% of profit) Postfiling index (0–100)	34.5 33.41	✓ Resolving in	nsolvency (rank)	138
	DTF score for registering property (0–100)	62.45					resolving insolvency (0–100)	33.28
	Procedures (number)	6				Time (years)	,	2.6
	Time (days) Cost (% of property value)	69 1.6				Cost (% of es	tate) (cents on the dollar)	25.0 12.5
	Quality of land administration index (0–30)	10.5					solvency framework index (0–16)	8.5
	MALAYSIA			East Asia & Pacific		GNI per ca	pita (US\$)	9,850
	Ease of doing business rank (1–190)	24		Overall distance to frontier (DTF) score (0–100)	78.43	Population		31,187,265
	Starting a business (rank)	111	V	Getting credit (rank)	20		oss borders (rank)	61
	DTF score for starting a business (0–100) Procedures (number)	83.78 8.5		DTF score for getting credit (0–100) Strength of legal rights index (0–12)	80.00	DTF score for Time to expo	trading across borders (0–100)	82.75
	Time (days)	18.5		Depth of credit information index (0–12)	8		compliance (hours)	10
	Cost (% of income per capita)	5.4		Credit bureau coverage (% of adults)	82.6	Border compl	iance (hours)	45
	Minimum capital (% of income per capita)	0.0		Credit registry coverage (% of adults)	63.6	Cost to expor	t compliance (US\$)	45
	Dealing with construction permits (rank)	11	V	Protecting minority investors (rank)	4	Border compl		321
	DTF score for dealing with construction permits (0–100)	82.19		DTF score for protecting minority investors (0–100)	80.00	Time to impo	rt	
	Procedures (number) Time (days)	14 78		Extent of disclosure index (0–10) Extent of director liability index (0–10)	10 9	Documentary Border compl	compliance (hours)	10 69
	Cost (% of warehouse value)	1.4		Ease of shareholder suits index (0–10)	7	Cost to impo		05
	Building quality control index (0–15)	13.0		Extent of shareholder rights index (0–10)	8		compliance (US\$)	60
	Getting electricity (rank)	8		Extent of ownership and control index (0–10) Extent of corporate transparency index (0–10)	6 8	Border compl	iance (US\$)	321
	DTF score for getting electricity (0–100)	94.33					ontracts (rank)	44
	Procedures (number) Time (days)	4 31		Paying taxes (rank) DTF score for paying taxes (0–100)	73 76.07	DTF score for Time (days)	enforcing contracts (0–100)	66.61 425
	Cost (% of income per capita)	28.0		Payments (number per year)	70.07	Cost (% of cl	aim)	37.3
	Reliability of supply and transparency of tariffs index (0–8)	8		Time (hours per year)	188	Quality of jud	icial processes index (0–18)	12.0
	Registering property (rank)	42		Total tax and contribution rate (% of profit) Postfiling index (0–100)	39.2 52.65	Resolving in	nsolvency (rank)	46
	DTF score for registering property (0–100)	76.06		rosuming mack (or ros)	32.03	DTF score for	resolving insolvency (0–100)	62.51
	Procedures (number)	8				Time (years)		1.0
	Time (days) Cost (% of property value)	13 3.5				Cost (% of es	tate) (cents on the dollar)	10.0 81.3
	Quality of land administration index (0-30)	27.5					solvency framework index (0–16)	6.0
	MALDIVES			South Asia		GNI per ca	pita (US\$)	7,430
	Ease of doing business rank (1–190)	136		Overall distance to frontier (DTF) score (0–100)	54.42	Population		417,492
	Starting a business (rank)	68		Getting credit (rank)	133		oss borders (rank)	152
	DTF score for starting a business (0–100) Procedures (number)	89.06 6		DTF score for getting credit (0–100) Strength of legal rights index (0–12)	35.00 2	DTF score for Time to expo	trading across borders (0–100)	55.87
	Time (days)	12		Depth of credit information index (0–8)	5		compliance (hours)	48
	Cost (% of income per capita)	4.7		Credit bureau coverage (% of adults)	0.0	Border compl	iance (hours)	42
	Minimum capital (% of income per capita)	1.7		Credit registry coverage (% of adults)	18.8	Cost to expor	t compliance (US\$)	300
	Dealing with construction permits (rank)	54		Protecting minority investors (rank)	132	Border compl		596
	DTF score for dealing with construction permits (0–100)	72.87		DTF score for protecting minority investors (0–100)	43.33	Time to impo		C1
	Procedures (number) Time (days)	10 140		Extent of disclosure index (0–10) Extent of director liability index (0–10)	0	Documentary Border compl	compliance (hours)	61 100
	Cost (% of warehouse value)	0.5		Ease of shareholder suits index (0-10)	8	Cost to impo	t	
	Building quality control index (0–15)	7.0		Extent of shareholder rights index (0–10) Extent of ownership and control index (0–10)	5 1	Documentary Border compl	compliance (US\$)	180 981
	Getting electricity (rank)	143		Extent of corporate transparency index (0–10)	4	border compi	iance (US\$)	301
	DTF score for getting electricity (0–100)	53.69					ontracts (rank)	106
	Procedures (number) Time (days)	6 91	~	Paying taxes (rank) DTF score for paying taxes (0–100)	118 66.08	DTF score for Time (days)	enforcing contracts (0–100)	55.07 760
	Cost (% of income per capita)	283.5		Payments (number per year)	17	Cost (% of cl		16.5
	Reliability of supply and transparency of tariffs index (0–8)	0		Time (hours per year)	390.5	Quality of jud	icial processes index (0–18)	6.5
	Registering property (rank)	174		Total tax and contribution rate (% of profit) Postfiling index (0–100)	30.2 46.10	Resolving in	nsolvency (rank)	139
	DTF score for registering property (0–100)	39.97		3 · · · · · · · · · · · · · · · · · · ·		DTF score for	resolving insolvency (0–100)	33.26
	Procedures (number)	6				Time (years)		1.5
						Cost 1% of ac	tate)	40
	Cost (% of property value) Quality of land administration index (0–30)	57 15.8 8.5					tate) (cents on the dollar) solvency framework index (0–16)	4.0 50.2 2.0

MALI Ease of doing business rank (1–190)	143	Sub-Saharan Africa Overall distance to frontier (DTF) score (0–100)	52.92	GNI per capita (US\$) Population	750 17,994,837
Starting a business (rank)	104	Getting credit (rank)	142	Trading across borders (rank)	85
DTF score for starting a business (0–100) Procedures (number)	84.46 5	DTF score for getting credit (0–100) Strength of legal rights index (0–12)	30.00 6	DTF score for trading across borders (0–100) Time to export	73.30
Time (days)	8.5	Depth of credit information index (0–8)	0	Documentary compliance (hours)	48
Cost (% of income per capita)	58.4	Credit bureau coverage (% of adults)	0.8	Border compliance (hours)	48
Minimum capital (% of income per capita)	5.6	Credit registry coverage (% of adults)	0.1	Cost to export Documentary compliance (US\$)	33
Dealing with construction permits (rank)	134	Protecting minority investors (rank)	146	Border compliance (US\$)	242
DTF score for dealing with construction permits (0–100)	61.36	DTF score for protecting minority investors (0–100)	40.00	Time to import	
Procedures (number)	13	Extent of disclosure index (0–10)	7	Documentary compliance (hours)	77
Fime (days)	124	Extent of director liability index (0–10) Ease of shareholder suits index (0–10)	1 5	Border compliance (hours)	98
Cost (% of warehouse value) Building guality control index (0—15)	6.2 5.5	Extent of shareholder rights index (0–10)	4	Cost to import Documentary compliance (US\$)	90
building quality control index (0-15)	5.5	Extent of swinership and control index (0–10)	3	Border compliance (US\$)	545
Getting electricity (rank)	154	Extent of corporate transparency index (0-10)	4		
DTF score for getting electricity (0–100)	51.12			Enforcing contracts (rank)	159
Procedures (number) Fime (days)	4 120	Paying taxes (rank)	166 51.55	DTF score for enforcing contracts (0–100) Time (days)	42.80 620
Cost (% of income per capita)	2,794.6	DTF score for paying taxes (0–100) Payments (number per year)	35	Cost (% of claim)	52.0
Reliability of supply and transparency of tariffs index (0–8)	0	Time (hours per year)	270	Quality of judicial processes index (0–18)	5.0
, , , , , , , , , , , , , , , , , , , ,		Total tax and contribution rate (% of profit)	48.3		
Registering property (rank)	137	Postfiling index (0–100)	25.71	Resolving insolvency (rank)	94
DTF score for registering property (0–100)	51.43			DTF score for resolving insolvency (0–100)	43.22
Procedures (number)	5			Time (years)	3.6 18.0
Time (days) Cost (% of property value)	29 11.1			Cost (% of estate) Recovery rate (cents on the dollar)	28.0
Quality of land administration index (0–30)	8.0			Strength of insolvency framework index (0–16)	9.0
MALTA	***	Middle East & North Africa		GNI per capita (US\$)	24,140
Ease of doing business rank (1–190)	84	Overall distance to frontier (DTF) score (0–100)	64.72	Population	436,947
•				•	
Starting a business (rank)	102 84.83	Getting credit (rank) DTF score for getting credit (0–100)	142 30.00	Trading across borders (rank) DTF score for trading across borders (0–100)	91.01
DTF score for starting a business (0–100) Procedures (number)	8	Strength of legal rights index (0–100)	2	Time to export	91.01
Time (days)	16	Depth of credit information index (0–12)	4	Documentary compliance (hours)	3
Cost (% of income per capita)	7.3	Credit bureau coverage (% of adults)	0.0	Border compliance (hours)	24
Minimum capital (% of income per capita)	1.1	Credit registry coverage (% of adults)	53.6	Cost to export	
Dealing with sometimestics many its (sould)	4F	Duntantino minarita incentara (cont.)	Г1	Documentary compliance (US\$)	25 325
Dealing with construction permits (rank) DTF score for dealing with construction permits (0–100)	45 73.86	Protecting minority investors (rank) DTF score for protecting minority investors (0–100)	51 61.67	Border compliance (US\$) Time to import	323
Procedures (number)	15	Extent of disclosure index (0–10)	3	Documentary compliance (hours)	1
Time (days)	167	Extent of director liability index (0-10)	6	Border compliance (hours)	2
Cost (% of warehouse value)	2.1	Ease of shareholder suits index (0–10)	8	Cost to import	
Building quality control index (0—15)	13.0	Extent of shareholder rights index (0–10)	7	Documentary compliance (US\$)	0
Getting electricity (rank)	78	Extent of ownership and control index (0–10) Extent of corporate transparency index (0–10)	4 9	Border compliance (US\$)	230
DTF score for getting electricity (0–100)	75.16	Extent of corporate transparency index (0=10)	3	Enforcing contracts (rank)	37
Procedures (number)	5	Paying taxes (rank)	71	DTF score for enforcing contracts (0–100)	67.57
Time (days)	106	DTF score for paying taxes (0–100)	76.19	Time (days)	505
Cost (% of income per capita)	222.5	Payments (number per year)	8	Cost (% of claim)	21.5
Reliability of supply and transparency of tariffs index (0–8)	6	Time (hours per year) Total tax and contribution rate (% of profit)	139 43.9	Quality of judicial processes index (0–18)	10.5
Registering property (rank)	147	Postfiling index (0–100)	52.51	Resolving insolvency (rank)	117
DTF score for registering property (0–100)	48.86			DTF score for resolving insolvency (0–100)	38.07
Procedures (number)	7			Time (years)	3.0
Time (days)	15			Cost (% of estate)	10.0
Cost (% of property value) Quality of land administration index (0–30)	13.4 12.5			Recovery rate (cents on the dollar) Strength of insolvency framework index (0–16)	38.8 5.5
<u> </u>	12.3			, , , , , , , , , , , , , , , , , , , ,	
MARSHALL ISLANDS	440	East Asia & Pacific	F4 4F	GNI per capita (US\$)	4,450
Ease of doing business rank (1–190)	149	Overall distance to frontier (DTF) score (0–100)	51.45	Population	53,066
Starting a business (rank)	72	Getting credit (rank)	90	Trading across borders (rank)	67
DTF score for starting a business (0–100)	88.49	DTF score for getting credit (0–100)	50.00	DTF score for trading across borders (0–100)	80.59
Procedures (number)	5	Strength of legal rights index (0–12) Depth of credit information index (0–8)	10	Time to export Documentary compliance (hours)	24
Time (days) Cost (% of income per capita)	17 11.9	Credit bureau coverage (% of adults)	0 0.0	Border compliance (hours)	24 60
Minimum capital (% of income per capita)	0.0	Credit registry coverage (% of adults)	0.0	Cost to export	00
		,		Documentary compliance (US\$)	20
Dealing with construction permits (rank)	71	Protecting minority investors (rank)	177	Border compliance (US\$)	220
DTF score for dealing with construction permits (0–100)	70.93	DTF score for protecting minority investors (0–100)	26.67	Time to import	60
Procedures (number) Time (days)	7 38	Extent of disclosure index (0–10) Extent of director liability index (0–10)	2	Documentary compliance (hours) Border compliance (hours)	60 84
Cost (% of warehouse value)	2.3	Ease of shareholder suits index (0–10)	8	Cost to import	04
Building quality control index (0–15)	1.0	Extent of shareholder rights index (0-10)	3	Documentary compliance (US\$)	43
		Extent of ownership and control index (0-10)	1	Border compliance (US\$)	220
Getting electricity (rank)	126	Extent of corporate transparency index (0–10)	2	Fufavaina andre de (
DTF score for getting electricity (0–100) Procedures (number)	59.26 5	Paying taxes (rank)	83	Enforcing contracts (rank) DTF score for enforcing contracts (0–100)	99 55.93
Time (days)	67	DTF score for paying taxes (0–100)	73.45	Time (days)	616
Cost (% of income per capita)	675.4	Payments (number per year)	9	Cost (% of claim)	32.1
Reliability of supply and transparency of tariffs index (0–8)	0	Time (hours per year)	120	Quality of judicial processes index (0–18)	8.0
Desistavina managet (co.1)	407	Total tax and contribution rate (% of profit)	64.8	Decelies inselver of the LA	10-
Registering property (rank) DTF score for registering property (0–100)	187 0.00	Postfiling index (0–100)	not applicable	Resolving insolvency (rank) DTF score for resolving insolvency (0–100)	167 9.19
Procedures (number)	no practice			Time (years)	2.0
Time (days)	no practice			Cost (% of estate)	38.0
Cost (% of property value) Quality of land administration index (0–30)	no practice 0.0			Recovery rate (cents on the dollar) Strength of insolvency framework index (0–16)	17.1 0.0

Note: Most indicator sets refer to a case scenario in the largest business city of an economy, though for 11 economies the data are a population-weighted average for the two largest business cities. For some indicators a result of "no practice" may be recorded for an economy; see the data notes for more details. In starting a business, procedures (number), time (days) and cost (% of income per capita) are calculated as the average of both men and women. For the postfiling index, a result of "not applicable" may be recorded for an economy.

✗ Change making it more difficult to do business

	MAURITANIA		Sub-Saharan Africa		GNI per capita (US\$)	1,120
	Ease of doing business rank (1–190)	150	Overall distance to frontier (DTF) score (0–100)	50.88	Population	4,301,018
~	Starting a business (rank)	43	Getting credit (rank)		Trading across borders (rank)	138
	DTF score for starting a business (0–100) Procedures (number)	91.80 4	DTF score for getting credit (0–100) Strength of legal rights index (0–12)	25.00 2	DTF score for trading across borders (0–100) Time to export	60.30
	Time (days)	6	Depth of credit information index (0-8)	3	Documentary compliance (hours)	51
	Cost (% of income per capita) Minimum capital (% of income per capita)	19.3 0.0	Credit bureau coverage (% of adults) Credit registry coverage (% of adults)	0.0 7.1	Border compliance (hours) Cost to export	62
	Millimum capital (% of income per capita)	0.0	Credit registry coverage (% or addits)	7.1	Documentary compliance (US\$)	92
	Dealing with construction permits (rank)	109	Protecting minority investors (rank)	108	Border compliance (US\$)	749
	DTF score for dealing with construction permits (0–100) Procedures (number)	66.03	DTF score for protecting minority investors (0–100) Extent of disclosure index (0–10)	50.00 6	Time to import Documentary compliance (hours)	64
	Time (days)	104	Extent of director liability index (0-10)	3	Border compliance (hours)	69
	Cost (% of warehouse value)	4.3	Ease of shareholder suits index (0–10) Extent of shareholder rights index (0–10)	7	Cost to import	400
	Building quality control index (0–15)	6.0	Extent of snareholder rights index (0—10) Extent of ownership and control index (0—10)	5 5	Documentary compliance (US\$) Border compliance (US\$)	400 580
	Getting electricity (rank)	148	Extent of corporate transparency index (0–10)	4		
	DTF score for getting electricity (0–100) Procedures (number)	53.31 5	✓ Paying taxes (rank)	179	Enforcing contracts (rank) DTF score for enforcing contracts (0–100)	65 60.43
	Time (days)	67	DTF score for paying taxes (0–100)	40.71	Time (days)	370
	Cost (% of income per capita)	4,628.4	Payments (number per year)	33	Cost (% of claim)	23.2
	Reliability of supply and transparency of tariffs index (0–8)	2	Time (hours per year) Total tax and contribution rate (% of profit)	270 71.3	Quality of judicial processes index (0–18)	5.0
V	Registering property (rank)	98	Postfiling index (0–100)	17.20	Resolving insolvency (rank)	168
	DTF score for registering property (0–100)	61.25			DTF score for resolving insolvency (0–100)	0.00
	Procedures (number) Time (days)	4 49			Time (years) Cost (% of estate)	no practice no practice
	Cost (% of property value)	4.6			Recovery rate (cents on the dollar)	0.0
	Quality of land administration index (0–30)	7.0			Strength of insolvency framework index (0–16)	0.0
	MAURITIUS	25	Sub-Saharan Africa	77.54	GNI per capita (US\$)	9,760
	Ease of doing business rank (1–190)	25	Overall distance to frontier (DTF) score (0–100)	77.54	Population	1,263,473
~	Starting a business (rank)	40 92.00	Getting credit (rank) DTF score for getting credit (0–100)	55 65.00	Trading across borders (rank) DTF score for trading across borders (0–100)	70 79.90
	DTF score for starting a business (0–100) Procedures (number)	5.5	Strength of legal rights index (0–12)	63.00	Time to export	79.90
	Time (days)	5.5	Depth of credit information index (0-8)	7	Documentary compliance (hours)	9
	Cost (% of income per capita) Minimum capital (% of income per capita)	1.0 0.0	Credit bureau coverage (% of adults) Credit registry coverage (% of adults)	0.0 86.1	Border compliance (hours) Cost to export	38
	Williman capital (76 of income per capita)	0.0	credit registry coverage (70 or addres)	00.1	Documentary compliance (US\$)	128
~	Dealing with construction permits (rank)	9	Protecting minority investors (rank)	33	Border compliance (US\$)	303
	DTF score for dealing with construction permits (0–100) Procedures (number)	82.45 15	DTF score for protecting minority investors (0–100) Extent of disclosure index (0–10)	66.67 6	Time to import Documentary compliance (hours)	9
	Time (days)	98	Extent of director liability index (0-10)	8	Border compliance (hours)	41
	Cost (% of warehouse value)	0.6 14.0	Ease of shareholder suits index (0–10)	9 7	Cost to import	166
	Building quality control index (0–15)	14.0	Extent of shareholder rights index (0–10) Extent of ownership and control index (0–10)	3	Documentary compliance (US\$) Border compliance (US\$)	166 372
	Getting electricity (rank)	51	Extent of corporate transparency index (0–10)	7		
	DTF score for getting electricity (0–100) Procedures (number)	82.03 4	Paying taxes (rank)	10	Enforcing contracts (rank) DTF score for enforcing contracts (0–100)	27 69.58
	Time (days)	81	DTF score for paying taxes (0–100)	90.85	Time (days)	519
	Cost (% of income per capita)	229.4	Payments (number per year)	8	Cost (% of claim)	25.0 12.5
	Reliability of supply and transparency of tariffs index (0–8)	6	Time (hours per year) Total tax and contribution rate (% of profit)	152 21.9	Quality of judicial processes index (0–18)	12.5
V	Registering property (rank)	35	Postfiling index (0–100)	87.65	Resolving insolvency (rank)	36
	DTF score for registering property (0–100) Procedures (number)	77.89 5			DTF score for resolving insolvency (0–100) Time (years)	69.06 1.7
	Time (days)	17			Cost (% of estate)	14.5
	Cost (% of property value)	0.6			Recovery rate (cents on the dollar)	67.4
	Quality of land administration index (0–30) MEXICO	17.0	Latin America & Coribberra		Strength of insolvency framework index (0–16)	10.5
	Ease of doing business rank (1–190)	49	Latin America & Caribbean Overall distance to frontier (DTF) score (0–100)	72.27	GNI per capita (US\$) Population	9,040 127,540,423
	Starting a business (rank)	90	Getting credit (rank)	6	Trading across borders (rank)	63
	DTF score for starting a business (0–100)	85.84	DTF score for getting credit (0–100)	90.00	DTF score for trading across borders (0–100)	82.09
	Procedures (number)	7.8	Strength of legal rights index (0–12)	10	Time to export	•
	Time (days) Cost (% of income per capita)	8.4 17.0	Depth of credit information index (0–8) Credit bureau coverage (% of adults)	8 100.0	Documentary compliance (hours) Border compliance (hours)	8 20.4
	Minimum capital (% of income per capita)	0.0	Credit registry coverage (% of adults)	0.0	Cost to export	
	Dealing with construction permits (rank)	87	Protecting minority investors (rank)	62	Documentary compliance (US\$) Border compliance (US\$)	60 400
×	DTF score for dealing with construction permits (0–100)	68.28	DTF score for protecting minority investors (0–100)	58.33	Time to import	400
	Procedures (number)	14.7	Extent of disclosure index (0–10)	8	Documentary compliance (hours)	17.6
	Time (days) Cost (% of warehouse value)	82.3 9.9	Extent of director liability index (0–10) Ease of shareholder suits index (0–10)	5 5	Border compliance (hours) Cost to import	44.2
	Building quality control index (0–15)	11.7	Extent of shareholder rights index (0-10)	7	Documentary compliance (US\$)	100
	Getting electricity (rank)	92	Extent of ownership and control index (0–10) Extent of corporate transparency index (0–10)	6 4	Border compliance (US\$)	450
	DTF score for getting electricity (0–100)	70.99	Extent of corporate transparency fluex (0-10)	4	Enforcing contracts (rank)	41
	Procedures (number)	6.8	Paying taxes (rank)	115	DTF score for enforcing contracts (0–100)	67.01
	Time (days) Cost (% of income per capita)	100.4 314.3	DTF score for paying taxes (0–100) Payments (number per year)	67.01 6	Time (days) Cost (% of claim)	341 33.0
	Reliability of supply and transparency of tariffs index (0–8)	7	Time (hours per year)	240.5	Quality of judicial processes index (0–18)	10.1
	Pagistaving property (rapl-)	99	Total tax and contribution rate (% of profit)	52.1	Posolving insolvensy (see 12)	24
×	Registering property (rank) DTF score for registering property (0–100)	60.81	Postfiling index (0–100)	40.51	Resolving insolvency (rank) DTF score for resolving insolvency (0–100)	72.31
	Procedures (number)	7.7			Time (years)	1.8
	Time (days) Cost (% of property value)	38.8 5.6			Cost (% of estate) Recovery rate (cents on the dollar)	18.0 67.6
	Quality of land administration index (0–30)	16.3			Strength of insolvency framework index (0–16)	11.5
			acc city of an aconomy though for 11 aconomies the data a		<u> </u>	

✗ Change making it more difficult to do business

MICRONESIA, FED. STS.		East Asia & Pacific	teroriii illakilig it ea	GNI per capita (US\$)	3,680
Ease of doing business rank (1–190)	155	Overall distance to frontier (DTF) score (0–100)	48.99	Population	104,937
Starting a business (rank)	170	Getting credit (rank)	90	Trading across borders (rank)	58
DTF score for starting a business (0–100)	69.56	DTF score for getting credit (0–100)	50.00	DTF score for trading across borders (0–100)	84.00
Procedures (number) Time (days)	7 16	Strength of legal rights index (0–12) Depth of credit information index (0–8)	10 0	Time to export Documentary compliance (hours)	26
Cost (% of income per capita)	141.7	Credit bureau coverage (% of adults)	0.0	Border compliance (hours)	36
Minimum capital (% of income per capita)	0.0	Credit registry coverage (% of adults)	0.0	Cost to export	
Dealing with construction powerite (cont.)	127	Due to ation a union suits in contains (souls)	100	Documentary compliance (US\$)	60
Dealing with construction permits (rank) DTF score for dealing with construction permits (0–100)	137 61.05	Protecting minority investors (rank) DTF score for protecting minority investors (0–100)	183 25.00	Border compliance (US\$) Time to import	168
Procedures (number)	14	Extent of disclosure index (0–10)	0	Documentary compliance (hours)	35
Time (days)	86	Extent of director liability index (0-10)	0	Border compliance (hours)	56
Cost (% of warehouse value)	0.5	Ease of shareholder suits index (0–10)	8	Cost to import	
Building quality control index (0–15)	0.0	Extent of shareholder rights index (0–10) Extent of ownership and control index (0–10)	5 2	Documentary compliance (US\$) Border compliance (US\$)	80 180
Getting electricity (rank)	109	Extent of corporate transparency index (0–10)	0	Border compilance (03\$)	100
DTF score for getting electricity (0–100)	64.48			Enforcing contracts (rank)	183
Procedures (number)	3	Paying taxes (rank)	110	DTF score for enforcing contracts (0–100)	29.39
Time (days) Cost (% of income per capita)	105 343.2	DTF score for paying taxes (0–100) Payments (number per year)	68.78 21	Time (days) Cost (% of claim)	885 66.0
Reliability of supply and transparency of tariffs index (0–8)	0	Time (hours per year)	128	Quality of judicial processes index (0–18)	4.5
,		Total tax and contribution rate (% of profit)	60.5	~ ,, , , ,	
Registering property (rank)	187	Postfiling index (0–100)	not applicable	Resolving insolvency (rank)	119
DTF score for registering property (0–100)	0.00			DTF score for resolving insolvency (0–100)	37.67
	no practice			Time (years)	5.3
Time (days) Cost (% of property value)	no practice no practice			Cost (% of estate) Recovery rate (cents on the dollar)	38.0 3.2
Quality of land administration index (0–30)	0.0			Strength of insolvency framework index (0–16)	11.5
MOLDOVA		Europe & Central Asia		GNI per capita (US\$)	2,120
Ease of doing business rank (1–190)	44	Overall distance to frontier (DTF) score (0–100)	73.00	Population	3,552,000
Starting a business (rank)	93.76	Getting credit (rank) DTF score for getting credit (0–100)	70.00	Trading across borders (rank) DTF score for trading across borders (0–100)	92.32
DTF score for starting a business (0–100) Procedures (number)	95.70	Strength of legal rights index (0–12)	70.00	Time to export	92.52
Time (days)	5	Depth of credit information index (0–8)	6	Documentary compliance (hours)	48
Cost (% of income per capita)	5.6	Credit bureau coverage (% of adults)	13.6	Border compliance (hours)	3
Minimum capital (% of income per capita)	0.0	Credit registry coverage (% of adults)	0.0	Cost to export	
Dealing with construction name is (cont.)	165	Due to ation a union suits in contains (souls)	22	Documentary compliance (US\$)	44 76
Dealing with construction permits (rank) DTF score for dealing with construction permits (0–100)	51.98	Protecting minority investors (rank) DTF score for protecting minority investors (0–100)	66.67	Border compliance (US\$) Time to import	76
Procedures (number)	28	Extent of disclosure index (0–10)	7	Documentary compliance (hours)	2
Time (days)	276	Extent of director liability index (0-10)	4	Border compliance (hours)	4
Cost (% of warehouse value)	1.6	Ease of shareholder suits index (0–10)	8	Cost to import	44
Building quality control index (0–15)	12.0	Extent of shareholder rights index (0–10) Extent of ownership and control index (0–10)	8 5	Documentary compliance (US\$) Border compliance (US\$)	41 83
Getting electricity (rank)	80	Extent of corporate transparency index (0–10)	8	border compilance (034)	05
DTF score for getting electricity (0–100)	74.65			Enforcing contracts (rank)	62
Procedures (number)	6	Paying taxes (rank)	32	DTF score for enforcing contracts (0–100)	60.87
Time (days) Cost (% of income per capita)	87 721.4	DTF score for paying taxes (0–100) Payments (number per year)	84.55 10	Time (days) Cost (% of claim)	585 28.6
Reliability of supply and transparency of tariffs index (0–8)	721.4	Time (hours per year)	181	Quality of judicial processes index (0–18)	9.5
,,,,,		Total tax and contribution rate (% of profit)	40.5	~ ,, , , ,	
Registering property (rank)	20	Postfiling index (0–100)	90.79	Resolving insolvency (rank)	65
DTF score for registering property (0–100)	82.60 5			DTF score for resolving insolvency (0–100) Time (years)	52.56
Procedures (number) Time (days)	5.5			Cost (% of estate)	2.8 15.0
Cost (% of property value)	1.1			Recovery rate (cents on the dollar)	28.0
Quality of land administration index (0-30)	22.0			Strength of insolvency framework index (0–16)	12.0
MONGOLIA		East Asia & Pacific		GNI per capita (US\$)	3,550
Ease of doing business rank (1–190)	62	Overall distance to frontier (DTF) score (0-100)	69.03	Population	3,027,398
Starting a business (rank)	59	✓ Getting credit (rank)	20	Trading across borders (rank)	110
DTF score for starting a business (0–100)	90.08	DTF score for getting credit (0–100)	80.00	DTF score for trading across borders (0–100)	66.89
Procedures (number)	6	Strength of legal rights index (0–12)	9	Time to export	
Time (days)		Depth of credit information index (0-8)	7	Documentary compliance (hours)	168
E . (a) [:]	10				
Cost (% of income per capita)	1.4	Credit bureau coverage (% of adults)	0.0	Border compliance (hours)	62
Cost (% of income per capita) Minimum capital (% of income per capita)				Cost to export	
	1.4	Credit bureau coverage (% of adults)	0.0		64 191
Minimum capital (% of income per capita) Dealing with construction permits (rank) DTF score for dealing with construction permits (0–100)	1.4 0.0 23 78.19	Credit bureau coverage (% of adults) Credit registry coverage (% of adults) Protecting minority investors (rank) DTF score for protecting minority investors (0–100)	0.0 45.0 33 66.67	Cost to export Documentary compliance (US\$) Border compliance (US\$) Time to import	64 191
Minimum capital (% of income per capita) Dealing with construction permits (rank) DTF score for dealing with construction permits (0–100) Procedures (number)	1.4 0.0 23 78.19 17	Credit bureau coverage (% of adults) Credit registry coverage (% of adults) Protecting minority investors (rank) DTF score for protecting minority investors (0–100) Extent of disclosure index (0–10)	0.0 45.0 33 66.67 6	Cost to export Documentary compliance (US\$) Border compliance (US\$) Time to import Documentary compliance (hours)	64 191 115
Minimum capital (% of income per capita) Dealing with construction permits (rank) DTF score for dealing with construction permits (0–100) Procedures (number) Time (days)	1.4 0.0 23 78.19 17 137	Credit bureau coverage (% of adults) Credit registry coverage (% of adults) Protecting minority investors (rank) DTF score for protecting minority investors (0–100) Extent of disclosure index (0–10) Extent of director liability index (0–10)	0.0 45.0 33 66.67 6	Cost to export Documentary compliance (US\$) Border compliance (US\$) Time to import Documentary compliance (hours) Border compliance (hours)	64 191
Minimum capital (% of income per capita) Dealing with construction permits (rank) DTF score for dealing with construction permits (0–100) Procedures (number)	1.4 0.0 23 78.19 17	Credit bureau coverage (% of adults) Credit registry coverage (% of adults) Protecting minority investors (rank) DTF score for protecting minority investors (0–100) Extent of disclosure index (0–10)	0.0 45.0 33 66.67 6 8 8	Cost to export Documentary compliance (US\$) Border compliance (US\$) Time to import Documentary compliance (hours)	64 191 115
Minimum capital (% of income per capita) Dealing with construction permits (rank) DTF score for dealing with construction permits (0–100) Procedures (number) Time (days) Cost (% of warehouse value) Building quality control index (0–15)	1.4 0.0 23 78.19 17 137 0.1 14.0	Credit bureau coverage (% of adults) Credit registry coverage (% of adults) Protecting minority investors (rank) DTF score for protecting minority investors (0–100) Extent of disclosure index (0–10) Extent of director liability index (0–10) Extent of shareholder suits index (0–10) Extent of shareholder rights index (0–10) Extent of ownership and control index (0–10)	0.0 45.0 33 66.67 6 8 8 8	Cost to export Documentary compliance (US\$) Border compliance (US\$) Time to import Documentary compliance (hours) Border compliance (hours) Cost to import	64 191 115 48
Minimum capital (% of income per capita) Dealing with construction permits (rank) DTF score for dealing with construction permits (0–100) Procedures (number) Time (days) Cost (% of warehouse value) Building quality control index (0–15) Getting electricity (rank)	1.4 0.0 23 78.19 17 137 0.1 14.0	Credit bureau coverage (% of adults) Credit registry coverage (% of adults) Protecting minority investors (rank) DTF score for protecting minority investors (0–100) Extent of disclosure index (0–10) Extent of director liability index (0–10) Ease of shareholder suits index (0–10) Extent of shareholder rights index (0–10)	0.0 45.0 33 66.67 6 8 8	Cost to export Documentary compliance (US\$) Border compliance (US\$) Time to import Documentary compliance (hours) Border compliance (hours) Cost to import Documentary compliance (US\$) Border compliance (US\$)	64 191 115 48 83 210
Minimum capital (% of income per capita) Dealing with construction permits (rank) DTF score for dealing with construction permits (0–100) Procedures (number) Time (days) Cost (% of warehouse value) Building quality control index (0–15) Getting electricity (rank) DTF score for getting electricity (0–100)	1.4 0.0 23 78.19 17 137 0.1 14.0	Credit bureau coverage (% of adults) Credit registry coverage (% of adults) Protecting minority investors (rank) DTF score for protecting minority investors (0–100) Extent of disclosure index (0–10) Extent of director liability index (0–10) Ease of shareholder suits index (0–10) Extent of shareholder rights index (0–10) Extent of ownership and control index (0–10) Extent of corporate transparency index (0–10)	0.0 45.0 33 66.67 6 8 8 3 7	Cost to export Documentary compliance (US\$) Border compliance (US\$) Time to import Documentary compliance (hours) Border compliance (hours) Cost to import Documentary compliance (US\$) Border compliance (US\$) Border compliance (US\$)	64 191 115 48 83 210
Minimum capital (% of income per capita) Dealing with construction permits (rank) DTF score for dealing with construction permits (0–100) Procedures (number) Time (days) Cost (% of warehouse value) Building quality control index (0–15) Getting electricity (rank)	1.4 0.0 23 78.19 17 137 0.1 14.0	Credit bureau coverage (% of adults) Credit registry coverage (% of adults) Protecting minority investors (rank) DTF score for protecting minority investors (0–100) Extent of disclosure index (0–10) Extent of director liability index (0–10) Extent of shareholder suits index (0–10) Extent of shareholder rights index (0–10) Extent of ownership and control index (0–10)	0.0 45.0 33 66.67 6 8 8 8	Cost to export Documentary compliance (US\$) Border compliance (US\$) Time to import Documentary compliance (hours) Border compliance (hours) Cost to import Documentary compliance (US\$) Border compliance (US\$)	64 191 115 48 83 210
Minimum capital (% of income per capita) Dealing with construction permits (rank) DTF score for dealing with construction permits (0–100) Procedures (number) Time (days) Cost (% of warehouse value) Building quality control index (0–15) Getting electricity (rank) DTF score for getting electricity (0–100) Procedures (number) Time (days) Cost (% of income per capita)	1.4 0.0 23 78.19 17 137 0.1 14.0 139 55.00 8 79 618.9	Credit bureau coverage (% of adults) Credit registry coverage (% of adults) Protecting minority investors (rank) DTF score for protecting minority investors (0–100) Extent of disclosure index (0–10) Extent of director liability index (0–10) Ease of shareholder suits index (0–10) Extent of shareholder rights index (0–10) Extent of ownership and control index (0–10) Extent of corporate transparency index (0–10) X Paying taxes (rank) DTF score for paying taxes (0–100) Payments (number per year)	0.0 45.0 33 66.67 6 8 8 3 7 8	Cost to export Documentary compliance (US\$) Border compliance (US\$) Time to import Documentary compliance (hours) Border compliance (hours) Cost to import Documentary compliance (US\$) Border compliance (US\$) Border compliance (US\$) Enforcing contracts (rank) DTF score for enforcing contracts (0–100) Time (days) Cost (% of claim)	64 191 115 48 83 210 88 58.48 374 30.6
Minimum capital (% of income per capita) Dealing with construction permits (rank) DTF score for dealing with construction permits (0–100) Procedures (number) Time (days) Cost (% of warehouse value) Building quality control index (0–15) Getting electricity (rank) DTF score for getting electricity (0–100) Procedures (number) Time (days)	1.4 0.0 23 78.19 17 137 0.1 14.0 139 55.00 8	Credit bureau coverage (% of adults) Credit registry coverage (% of adults) Protecting minority investors (rank) DTF score for protecting minority investors (0–100) Extent of disclosure index (0–10) Extent of director liability index (0–10) Extent of shareholder suits index (0–10) Extent of shareholder rights index (0–10) Extent of ownership and control index (0–10) Extent of corporate transparency index (0–10) X Paying taxes (rank) DTF score for paying taxes (0–100) Payments (number per year) Time (hours per year)	0.0 45.0 33 66.67 6 8 8 8 3 7 8	Cost to export Documentary compliance (US\$) Border compliance (US\$) Time to import Documentary compliance (hours) Border compliance (hours) Cost to import Documentary compliance (US\$) Border compliance (US\$) Border compliance (US\$) Border compliance (US\$) The score for enforcing contracts (0–100) Time (days)	64 191 115 48 83 210 88 58.48 374
Minimum capital (% of income per capita) Dealing with construction permits (rank) DTF score for dealing with construction permits (0–100) Procedures (number) Time (days) Cost (% of warehouse value) Building quality control index (0–15) Getting electricity (rank) DTF score for getting electricity (0–100) Procedures (number) Time (days) Cost (% of income per capita) Reliability of supply and transparency of tariffs index (0–8)	1.4 0.0 23 78.19 17 137 0.1 14.0 139 55.00 8 79 618.9	Credit bureau coverage (% of adults) Credit registry coverage (% of adults) Protecting minority investors (rank) DTF score for protecting minority investors (0–100) Extent of disclosure index (0–10) Extent of director liability index (0–10) Extent of shareholder suits index (0–10) Extent of shareholder rights index (0–10) Extent of ownership and control index (0–10) Extent of corporate transparency index (0–10) X Paying taxes (rank) DTF score for paying taxes (0–100) Payments (number per year) Time (hours per year) Total tax and contribution rate (% of profit)	0.0 45.0 33 66.67 6 8 8 8 3 7 8 62 77.32 19 134 24.7	Cost to export Documentary compliance (US\$) Border compliance (US\$) Time to import Documentary compliance (hours) Border compliance (hours) Cost to import Documentary compliance (US\$) Border compliance (US\$) Border compliance (US\$) Border compliance (US\$) DTF score for enforcing contracts (0–100) Time (days) Cost (% of claim) Quality of judicial processes index (0–18)	64 191 115 48 83 210 88 58.48 374 30.6 5.5
Minimum capital (% of income per capita) Dealing with construction permits (rank) DTF score for dealing with construction permits (0–100) Procedures (number) Time (days) Cost (% of warehouse value) Building quality control index (0–15) Getting electricity (rank) DTF score for getting electricity (0–100) Procedures (number) Time (days) Cost (% of income per capita) Reliability of supply and transparency of tariffs index (0–8) Registering property (rank)	1.4 0.0 23 78.19 17 137 0.1 14.0 139 55.00 8 79 618.9 3	Credit bureau coverage (% of adults) Credit registry coverage (% of adults) Protecting minority investors (rank) DTF score for protecting minority investors (0–100) Extent of disclosure index (0–10) Extent of director liability index (0–10) Extent of shareholder suits index (0–10) Extent of shareholder rights index (0–10) Extent of ownership and control index (0–10) Extent of corporate transparency index (0–10) X Paying taxes (rank) DTF score for paying taxes (0–100) Payments (number per year) Time (hours per year)	0.0 45.0 33 66.67 6 8 8 8 3 7 8	Cost to export Documentary compliance (US\$) Border compliance (US\$) Time to import Documentary compliance (hours) Border compliance (hours) Cost to import Documentary compliance (US\$) Border compliance (US\$) Border compliance (US\$) Border compliance (US\$) Enforcing contracts (rank) DIF score for enforcing contracts (0–100) Time (days) Cost (% of claim) Quality of judicial processes index (0–18) Resolving insolvency (rank)	64 191 115 48 83 210 88 58.48 374 30.6 5.5
Minimum capital (% of income per capita) Dealing with construction permits (rank) DTF score for dealing with construction permits (0–100) Procedures (number) Time (days) Cost (% of warehouse value) Building quality control index (0–15) Getting electricity (rank) DTF score for getting electricity (0–100) Procedures (number) Time (days) Cost (% of income per capita) Reliability of supply and transparency of tariffs index (0–8)	1.4 0.0 23 78.19 17 137 0.1 14.0 139 55.00 8 79 618.9	Credit bureau coverage (% of adults) Credit registry coverage (% of adults) Protecting minority investors (rank) DTF score for protecting minority investors (0–100) Extent of disclosure index (0–10) Extent of director liability index (0–10) Extent of shareholder suits index (0–10) Extent of shareholder rights index (0–10) Extent of ownership and control index (0–10) Extent of corporate transparency index (0–10) X Paying taxes (rank) DTF score for paying taxes (0–100) Payments (number per year) Time (hours per year) Total tax and contribution rate (% of profit)	0.0 45.0 33 66.67 6 8 8 8 3 7 8 62 77.32 19 134 24.7	Cost to export Documentary compliance (US\$) Border compliance (US\$) Time to import Documentary compliance (hours) Border compliance (hours) Cost to import Documentary compliance (US\$) Border compliance (US\$) Border compliance (US\$) Border compliance (US\$) Border compliance (US\$) DTF score for enforcing contracts (0–100) Time (days) Cost (% of claim) Quality of judicial processes index (0–18) Resolving insolvency (rank) DTF score for resolving insolvency (0–100) Time (years)	64 191 115 48 83 210 88 58.48 374 30.6 5.5
Minimum capital (% of income per capita) Dealing with construction permits (rank) DTF score for dealing with construction permits (0–100) Procedures (number) Time (days) Cost (% of warehouse value) Building quality control index (0–15) Getting electricity (rank) DTF score for getting electricity (0–100) Procedures (number) Time (days) Cost (% of income per capita) Reliability of supply and transparency of tariffs index (0–8) Registering property (rank) DTF score for registering property (0–100) Procedures (number) Time (days)	1.4 0.0 23 78.19 17 137 0.1 14.0 139 55.00 8 79 618.9 3	Credit bureau coverage (% of adults) Credit registry coverage (% of adults) Protecting minority investors (rank) DTF score for protecting minority investors (0–100) Extent of disclosure index (0–10) Extent of director liability index (0–10) Extent of shareholder suits index (0–10) Extent of shareholder rights index (0–10) Extent of ownership and control index (0–10) Extent of corporate transparency index (0–10) X Paying taxes (rank) DTF score for paying taxes (0–100) Payments (number per year) Time (hours per year) Total tax and contribution rate (% of profit)	0.0 45.0 33 66.67 6 8 8 8 3 7 8 62 77.32 19 134 24.7	Cost to export Documentary compliance (US\$) Border compliance (US\$) Time to import Documentary compliance (hours) Border compliance (hours) Cost to import Documentary compliance (US\$) Border compliance (US\$) Cost (% of claim) Quality of judicial processes index (0–18) Resolving insolvency (rank) DTF score for resolving insolvency (0–100) Time (years) Cost (% of estate)	64 191 115 48 83 210 88 58.48 374 30.6 5.5 93 43.54 4.0 0
Minimum capital (% of income per capita) Dealing with construction permits (rank) DTF score for dealing with construction permits (0–100) Procedures (number) Time (days) Cost (% of warehouse value) Building quality control index (0–15) Getting electricity (rank) DTF score for getting electricity (0–100) Procedures (number) Time (days) Cost (% of income per capita) Reliability of supply and transparency of tariffs index (0–8) Registering property (rank) DTF score for registering property (0–100) Procedures (number)	1.4 0.0 23 78.19 177 0.1 14.0 1399 55.00 8 79 618.9 3	Credit bureau coverage (% of adults) Credit registry coverage (% of adults) Protecting minority investors (rank) DTF score for protecting minority investors (0–100) Extent of disclosure index (0–10) Extent of director liability index (0–10) Extent of shareholder suits index (0–10) Extent of shareholder rights index (0–10) Extent of ownership and control index (0–10) Extent of corporate transparency index (0–10) X Paying taxes (rank) DTF score for paying taxes (0–100) Payments (number per year) Time (hours per year) Total tax and contribution rate (% of profit)	0.0 45.0 33 66.67 6 8 8 8 3 7 8 62 77.32 19 134 24.7	Cost to export Documentary compliance (US\$) Border compliance (US\$) Time to import Documentary compliance (hours) Border compliance (hours) Cost to import Documentary compliance (US\$) Border compliance (US\$) Border compliance (US\$) Border compliance (US\$) Border compliance (US\$) DTF score for enforcing contracts (0–100) Time (days) Cost (% of claim) Quality of judicial processes index (0–18) Resolving insolvency (rank) DTF score for resolving insolvency (0–100) Time (years)	64 191 115 48 83 210 88 58.48 374 30.6 5.5

✗ Change making it more difficult to do business

	MONTENEGRO		Europe & Central Asia		GNI per capita (US\$)	6,970
	Ease of doing business rank (1–190)	42	Overall distance to frontier (DTF) score (0–100)	73.18	Population	622,781
	Starting a business (rank)	60	Getting credit (rank)	12	Trading across borders (rank)	44
	DTF score for starting a business (0–100) Procedures (number)	90.07	DTF score for getting credit (0–100) Strength of legal rights index (0–12)	85.00 12	DTF score for trading across borders (0–100) Time to export	88.75
	Time (days)	10	Depth of credit information index (0–12)	5	Documentary compliance (hours)	5
	Cost (% of income per capita)	1.5	Credit bureau coverage (% of adults)	0.0	Border compliance (hours)	8
	Minimum capital (% of income per capita)	0.0	Credit registry coverage (% of adults)	31.6	Cost to export	67
	Dealing with construction permits (rank)	78	Protecting minority investors (rank)	51	Documentary compliance (US\$) Border compliance (US\$)	67 158
	DTF score for dealing with construction permits (0–100)	69.30	DTF score for protecting minority investors (0–100)	61.67	Time to import	130
	Procedures (number)	8	Extent of disclosure index (0-10)	5	Documentary compliance (hours)	10
	Time (days)	152 10.9	Extent of director liability index (0–10)	8 6	Border compliance (hours)	23
	Cost (% of warehouse value) Building quality control index (0–15)	10.9	Ease of shareholder suits index (0–10) Extent of shareholder rights index (0–10)	6	Cost to import Documentary compliance (US\$)	100
	ballating quality control mack (6-15)	12.0	Extent of smarrholder rights index (0 -10)	3	Border compliance (US\$)	306
V	Getting electricity (rank)	127	Extent of corporate transparency index (0–10)	9		
	DTF score for getting electricity (0–100) Procedures (number)	59.17 7	Paying taxes (rank)	70	Enforcing contracts (rank) DTF score for enforcing contracts (0–100)	42 66.75
	Time (days)	142	DTF score for paying taxes (0–100)	76.67	Time (days)	545
	Cost (% of income per capita)	425.6	Payments (number per year)	18	Cost (% of claim)	25.7
	Reliability of supply and transparency of tariffs index (0–8)	5	Time (hours per year)	300	Quality of judicial processes index (0–18)	11.5
	Registering property (rank)	76	Total tax and contribution rate (% of profit) Postfiling index (0–100)	22.1 70.49	Resolving insolvency (rank)	37
	DTF score for registering property (0–100)	65.76	roselling mack to 100)	70.45	DTF score for resolving insolvency (0–100)	68.70
	Procedures (number)	6			Time (years)	1.4
	Time (days)	69			Cost (% of estate)	8.0
	Cost (% of property value) Quality of land administration index (0–30)	3.2 17.5			Recovery rate (cents on the dollar)	49.3
		17.5			Strength of insolvency framework index (0–16)	13.5
L	MOROCCO	CO.	Middle East & North Africa	67.01	GNI per capita (US\$)	2,850
	Ease of doing business rank (1–190)	69	Overall distance to frontier (DTF) score (0–100)	67.91	Population	35,276,786
~	Starting a business (rank)	35	Getting credit (rank)	105	Trading across borders (rank)	65
	DTF score for starting a business (0–100)	92.46	DTF score for getting credit (0–100)	45.00	DTF score for trading across borders (0–100)	81.12
	Procedures (number) Time (days)	4	Strength of legal rights index (0–12) Depth of credit information index (0–8)	2 7	Time to export Documentary compliance (hours)	26
	Cost (% of income per capita)	8.0	Credit bureau coverage (% of adults)	25.0	Border compliance (hours)	19
	Minimum capital (% of income per capita)	0.0	Credit registry coverage (% of adults)	0.0	Cost to export	
					Documentary compliance (US\$)	107
	Dealing with construction permits (rank) DTF score for dealing with construction permits (0–100)	79.73	Protecting minority investors (rank) DTF score for protecting minority investors (0–100)	58.33	Border compliance (US\$) Time to import	156
	Procedures (number)	13.73	Extent of disclosure index (0–100)	9	Documentary compliance (hours)	26
	Time (days)	88.5	Extent of director liability index (0–10)	2	Border compliance (hours)	106
	Cost (% of warehouse value)	3.5	Ease of shareholder suits index (0–10)	6	Cost to import	446
	Building quality control index (0–15)	13.0	Extent of shareholder rights index (0–10) Extent of ownership and control index (0–10)	6 5	Documentary compliance (US\$) Border compliance (US\$)	116 228
	Getting electricity (rank)	72	Extent of corporate transparency index (0–10)	7	border compliance (03\$)	220
	DTF score for getting electricity (0–100)	76.52			Enforcing contracts (rank)	57
	Procedures (number)	5	Paying taxes (rank)	25	DTF score for enforcing contracts (0–100)	61.85
	Time (days) Cost (% of income per capita)	49 1,791.6	DTF score for paying taxes (0–100) Payments (number per year)	85.72 6	Time (days) Cost (% of claim)	510 26.5
	Reliability of supply and transparency of tariffs index (0–8)	6	Time (hours per year)	155	Quality of judicial processes index (0–18)	8.5
			Total tax and contribution rate (% of profit)	49.8		
×	Registering property (rank)	86 64.35	Postfiling index (0–100)	98.62	Resolving insolvency (rank) DTF score for resolving insolvency (0–100)	134 34.03
	DTF score for registering property (0–100) Procedures (number)	6			Time (years)	34.03
	Time (days)	22			Cost (% of estate)	18.0
	Cost (% of property value)	6.4			Recovery rate (cents on the dollar)	28.4
	Quality of land administration index (0–30)	15.5			Strength of insolvency framework index (0–16)	6.0
	MOZAMBIQUE		Sub-Saharan Africa		GNI per capita (US\$)	480
	Ease of doing business rank (1–190)	138	Overall distance to frontier (DTF) score (0–100)	54.00	Population	28,829,476
	Starting a business (rank)	137	Getting credit (rank)	159		109
	DTF score for starting a business (0–100)	79.86	DTF score for getting credit (0–100)	25.00	DTF score for trading across borders (0–100)	67.25
	Procedures (number) Time (days)	10 19	Strength of legal rights index (0–12) Depth of credit information index (0–8)	1 4	Time to export Documentary compliance (hours)	70
	Cost (% of income per capita)	18.1	Credit bureau coverage (% of adults)	0.0	Border compliance (hours)	66
	Minimum capital (% of income per capita)	0.0	Credit registry coverage (% of adults)	7.4	Cost to export	
		0.0			Documentary compliance (US\$)	220
	De l'en estate estate de la constant		Donate at language and the language (1)	430		
	Dealing with construction permits (rank) DTF score for dealing with construction permits (0–100)	56	Protecting minority investors (rank) DTF score for protecting minority investors (0–100)	138 41.67	Border compliance (US\$) Time to import	602
	Dealing with construction permits (rank) DTF score for dealing with construction permits (0–100) Procedures (number)		Protecting minority investors (rank) DTF score for protecting minority investors (0–100) Extent of disclosure index (0–10)	138 41.67 5	Border compliance (US\$) Time to import Documentary compliance (hours)	602 24
	DTF score for dealing with construction permits (0–100) Procedures (number) Time (days)	56 72.80 11 118	DTF score for protecting minority investors (0–100) Extent of disclosure index (0–10) Extent of director liability index (0–10)	41.67 5 4	Time to import Documentary compliance (hours) Border compliance (hours)	
	DTF score for dealing with construction permits (0–100) Procedures (number) Time (days) Cost (% of warehouse value)	56 72.80 11 118 6.3	DTF score for protecting minority investors (0–100) Extent of disclosure index (0–10) Extent of director liability index (0–10) Ease of shareholder suits index (0–10)	41.67 5 4 7	Time to import Documentary compliance (hours) Border compliance (hours) Cost to import	24 14
	DTF score for dealing with construction permits (0–100) Procedures (number) Time (days)	56 72.80 11 118	DTF score for protecting minority investors (0–100) Extent of disclosure index (0–10) Extent of director liability index (0–10) Ease of shareholder suits index (0–10) Extent of shareholder rights index (0–10)	41.67 5 4 7 6	Time to import Documentary compliance (hours) Border compliance (hours) Cost to import Documentary compliance (US\$)	24 14 171
V	DTF score for dealing with construction permits (0–100) Procedures (number) Time (days) Cost (% of warehouse value)	56 72.80 11 118 6.3	DTF score for protecting minority investors (0–100) Extent of disclosure index (0–10) Extent of director liability index (0–10) Ease of shareholder suits index (0–10)	41.67 5 4 7	Time to import Documentary compliance (hours) Border compliance (hours) Cost to import	24 14
~	DTF score for dealing with construction permits (0–100) Procedures (number) Time (days) Cost (% of warehouse value) Building quality control index (0–15) Getting electricity (rank) DTF score for getting electricity (0–100)	56 72.80 11 118 6.3 11.0	DTF score for protecting minority investors (0–100) Extent of disclosure index (0–10) Extent of director liability index (0–10) Ease of shareholder suits index (0–10) Extent of shareholder rights index (0–10) Extent of ownership and control index (0–10) Extent of corporate transparency index (0–10)	41.67 5 4 7 6 2	Time to import Documentary compliance (hours) Border compliance (hours) Cost to import Documentary compliance (US\$) Border compliance (US\$) Enforcing contracts (rank)	24 14 171 354
~	DTF score for dealing with construction permits (0–100) Procedures (number) Time (days) Cost (% of warehouse value) Building quality control index (0–15) Getting electricity (rank) DTF score for getting electricity (0–100) Procedures (number)	72.80 11 118 6.3 11.0 150 52.54	DTF score for protecting minority investors (0–100) Extent of disclosure index (0–10) Extent of director liability index (0–10) Ease of shareholder suits index (0–10) Extent of shareholder rights index (0–10) Extent of ownership and control index (0–10) Extent of corporate transparency index (0–10) Paying taxes (rank)	41.67 5 4 7 6 2 1	Time to import Documentary compliance (hours) Border compliance (hours) Cost to import Documentary compliance (US\$) Border compliance (US\$) Enforcing contracts (rank) DTF score for enforcing contracts (0–100)	24 14 171 354 184 27.32
~	DTF score for dealing with construction permits (0–100) Procedures (number) Time (days) Cost (% of warehouse value) Building quality control index (0–15) Getting electricity (rank) DTF score for getting electricity (0–100) Procedures (number) Time (days)	72.80 11 118 6.3 11.0 150 52.54 5	DTF score for protecting minority investors (0–100) Extent of disclosure index (0–10) Extent of director liability index (0–10) Ease of shareholder suits index (0–10) Extent of shareholder rights index (0–10) Extent of ownership and control index (0–10) Extent of corporate transparency index (0–10) Paying taxes (rank) DTF score for paying taxes (0–100)	41.67 5 4 7 6 2 1	Time to import Documentary compliance (hours) Border compliance (hours) Cost to import Documentary compliance (US\$) Border compliance (US\$) Border compliance (US\$) Enforcing contracts (rank) DTF score for enforcing contracts (0–100) Time (days)	24 14 171 354 184 27.32 950
V	DTF score for dealing with construction permits (0–100) Procedures (number) Time (days) Cost (% of warehouse value) Building quality control index (0–15) Getting electricity (rank) DTF score for getting electricity (0–100) Procedures (number)	72.80 11 118 6.3 11.0 150 52.54	DTF score for protecting minority investors (0–100) Extent of disclosure index (0–10) Extent of director liability index (0–10) Ease of shareholder suits index (0–10) Extent of shareholder rights index (0–10) Extent of ownership and control index (0–10) Extent of corporate transparency index (0–10) Paying taxes (rank)	41.67 5 4 7 6 2 1	Time to import Documentary compliance (hours) Border compliance (hours) Cost to import Documentary compliance (US\$) Border compliance (US\$) Enforcing contracts (rank) DTF score for enforcing contracts (0–100)	24 14 171 354 184 27.32
V	DTF score for dealing with construction permits (0–100) Procedures (number) Time (days) Cost (% of warehouse value) Building quality control index (0–15) Getting electricity (rank) DTF score for getting electricity (0–100) Procedures (number) Time (days) Cost (% of income per capita) Reliability of supply and transparency of tariffs index (0–8)	56 72.80 11 11.8 6.33 11.0 150 52.54 5 68 2,817.3	DTF score for protecting minority investors (0–100) Extent of disclosure index (0–10) Extent of director liability index (0–10) Ease of shareholder suits index (0–10) Extent of shareholder rights index (0–10) Extent of ownership and control index (0–10) Extent of corporate transparency index (0–10) Paying taxes (rank) DTF score for paying taxes (0–100) Payments (number per year) Time (hours per year) Total tax and contribution rate (% of profit)	41.67 5 4 7 6 2 1 117 66.13 37 200 36.1	Time to import Documentary compliance (hours) Border compliance (hours) Cost to import Documentary compliance (US\$) Border compliance (US\$) Border compliance (US\$) Enforcing contracts (rank) DTF score for enforcing contracts (0–100) Time (days) Cost (% of claim) Quality of judicial processes index (0–18)	24 14 171 354 184 27.32 950 119.0 9.0
V	DTF score for dealing with construction permits (0–100) Procedures (number) Time (days) Cost (% of warehouse value) Building quality control index (0–15) Getting electricity (rank) DTF score for getting electricity (0–100) Procedures (number) Time (days) Cost (% of income per capita) Reliability of supply and transparency of tariffs index (0–8) Registering property (rank)	56 72.80 111 118 6.3 11.0 150 52.54 5 68 2,817.3 0	DTF score for protecting minority investors (0–100) Extent of disclosure index (0–10) Extent of director liability index (0–10) Ease of shareholder suits index (0–10) Extent of shareholder rights index (0–10) Extent of ownership and control index (0–10) Extent of corporate transparency index (0–10) Paying taxes (rank) DTF score for paying taxes (0–100) Payments (number per year) Time (hours per year)	41.67 5 4 7 6 2 1 117 66.13 37 200	Time to import Documentary compliance (hours) Border compliance (hours) Cost to import Documentary compliance (US\$) Border compliance (US\$) Berder compliance (US\$) Enforcing contracts (rank) DTF score for enforcing contracts (0–100) Time (days) Cost (% of claim) Quality of judicial processes index (0–18) Resolving insolvency (rank)	24 14 171 354 184 27.32 950 119.0 9.0
V	DTF score for dealing with construction permits (0–100) Procedures (number) Time (days) Cost (% of warehouse value) Building quality control index (0–15) Getting electricity (rank) DTF score for getting electricity (0–100) Procedures (number) Time (days) Cost (% of income per capita) Reliability of supply and transparency of tariffs index (0–8) Registering property (rank) DTF score for registering property (0–100)	56 72.80 11 118 6.3 11.0 150 52.54 5 68 2,817.3 0	DTF score for protecting minority investors (0–100) Extent of disclosure index (0–10) Extent of director liability index (0–10) Ease of shareholder suits index (0–10) Extent of shareholder rights index (0–10) Extent of ownership and control index (0–10) Extent of corporate transparency index (0–10) Paying taxes (rank) DTF score for paying taxes (0–100) Payments (number per year) Time (hours per year) Total tax and contribution rate (% of profit)	41.67 5 4 7 6 2 1 117 66.13 37 200 36.1	Time to import Documentary compliance (hours) Border compliance (hours) Cost to import Documentary compliance (US\$) Border compliance (US\$) Border compliance (US\$) Enforcing contracts (rank) DTF score for enforcing contracts (0–100) Time (days) Cost (% of claim) Quality of judicial processes index (0–18) Resolving insolvency (rank) DTF score for resolving insolvency (0–100)	24 14 171 354 184 27.32 950 119.0 9.0
V	DTF score for dealing with construction permits (0–100) Procedures (number) Time (days) Cost (% of warehouse value) Building quality control index (0–15) Getting electricity (rank) DTF score for getting electricity (0–100) Procedures (number) Time (days) Cost (% of income per capita) Reliability of supply and transparency of tariffs index (0–8) Registering property (rank)	56 72.80 111 118 6.3 11.0 150 52.54 5 68 2,817.3 0	DTF score for protecting minority investors (0–100) Extent of disclosure index (0–10) Extent of director liability index (0–10) Ease of shareholder suits index (0–10) Extent of shareholder rights index (0–10) Extent of ownership and control index (0–10) Extent of corporate transparency index (0–10) Paying taxes (rank) DTF score for paying taxes (0–100) Payments (number per year) Time (hours per year) Total tax and contribution rate (% of profit)	41.67 5 4 7 6 2 1 117 66.13 37 200 36.1	Time to import Documentary compliance (hours) Border compliance (hours) Cost to import Documentary compliance (US\$) Border compliance (US\$) Border compliance (US\$) Border compliance (US\$) Enforcing contracts (rank) DTF score for enforcing contracts (0–100) Time (days) Cost (% of claim) Quality of judicial processes index (0–18) Resolving insolvency (rank) DTF score for resolving insolvency (0–100) Time (years) Cost (% of estate)	24 14 171 354 184 27.32 950 119.0 9.0
V	DTF score for dealing with construction permits (0–100) Procedures (number) Time (days) Cost (% of warehouse value) Building quality control index (0–15) Getting electricity (rank) DTF score for getting electricity (0–100) Procedures (number) Time (days) Cost (% of income per capita) Reliability of supply and transparency of tariffs index (0–8) Registering property (rank) DTF score for registering property (0–100) Procedures (number)	56 72.80 11 118 6.3 11.0 150 52.54 5 68 2,817.3 0	DTF score for protecting minority investors (0–100) Extent of disclosure index (0–10) Extent of director liability index (0–10) Ease of shareholder suits index (0–10) Extent of shareholder rights index (0–10) Extent of ownership and control index (0–10) Extent of corporate transparency index (0–10) Paying taxes (rank) DTF score for paying taxes (0–100) Payments (number per year) Time (hours per year) Total tax and contribution rate (% of profit)	41.67 5 4 7 6 2 1 117 66.13 37 200 36.1	Time to import Documentary compliance (hours) Border compliance (hours) Cost to import Documentary compliance (US\$) Border compliance (US\$) Border compliance (US\$) Enforcing contracts (rank) DTF score for enforcing contracts (0–100) Time (days) Cost (% of claim) Quality of judicial processes index (0–18) Resolving insolvency (rank) DTF score for resolving insolvency (0–100) Time (years)	24 14 171 354 184 27.32 950 119.0 9.0 75 48.20 1.5

	MYANMAR Ease of doing business rank (1–190)	171		East Asia & Pacific Overall distance to frontier (DTF) score (0–100)	44.21	GNI per capita (US\$) Population	1,315 52,885,223
						<u>'</u>	
	Starting a business (rank) DTF score for starting a business (0–100)	155 75.42	V	Getting credit (rank) DTF score for getting credit (0–100)	177 10.00	Trading across borders (rank) DTF score for trading across borders (0–100)	163 47.67
	Procedures (number)	12		Strength of legal rights index (0–12)	2	Time to export	47.07
	Time (days)	14		Depth of credit information index (0-8)	0	Documentary compliance (hours)	144
	Cost (% of income per capita)	40.1		Credit bureau coverage (% of adults)	0.0	Border compliance (hours)	142
	Minimum capital (% of income per capita)	0.0		Credit registry coverage (% of adults)	0.0	Cost to export Documentary compliance (US\$)	140
	Dealing with construction permits (rank)	73		Protecting minority investors (rank)	183	Border compliance (US\$)	432
	DTF score for dealing with construction permits (0–100)	70.33		DTF score for protecting minority investors (0–100)	25.00	Time to import	
	Procedures (number)	15 95		Extent of disclosure index (0–10) Extent of director liability index (0–10)	3 0	Documentary compliance (hours)	48 230
	Time (days) Cost (% of warehouse value)	3.8		Ease of shareholder suits index (0–10)	3	Border compliance (hours) Cost to import	230
	Building quality control index (0–15)	9.0		Extent of shareholder rights index (0–10)	5	Documentary compliance (US\$)	210
				Extent of ownership and control index (0–10)	1	Border compliance (US\$)	457
	Getting electricity (rank)	151		Extent of corporate transparency index (0–10)	3	Foforeign contracts (mall)	100
	DTF score for getting electricity (0–100) Procedures (number)	52.52 6		Paying taxes (rank)	125	Enforcing contracts (rank) DTF score for enforcing contracts (0–100)	188 24.53
	Time (days)	77		DTF score for paying taxes (0–100)	63.94	Time (days)	1,160
	Cost (% of income per capita)	1,155.3		Payments (number per year)	31	Cost (% of claim)	51.5
	Reliability of supply and transparency of tariffs index (0–8)	0		Time (hours per year)	282	Quality of judicial processes index (0–18)	3.0
	Posistoring property (reals)	134		Total tax and contribution rate (% of profit) Postfiling index (0–100)	31.2 45.54	Posolving insolvency (rapk)	164
~	Registering property (rank) DTF score for registering property (0–100)	52.30		Postilling index (0–100)	45.54	Resolving insolvency (rank) DTF score for resolving insolvency (0–100)	20.39
	Procedures (number)	52.50				Time (years)	5.0
	Time (days)	85				Cost (% of estate)	18.0
	Cost (% of property value)	4.1				Recovery rate (cents on the dollar)	14.7
	Quality of land administration index (0–30)	5.5				Strength of insolvency framework index (0–16)	4.0
	NAMIBIA			Sub-Saharan Africa		GNI per capita (US\$)	4,620
	Ease of doing business rank (1–190)	106		Overall distance to frontier (DTF) score (0-100)	59.94	Population	2,479,713
	Starting a business (rank)	172		Getting credit (rank)	68	Trading across borders (rank)	132
	DTF score for starting a business (0–100)	68.90		DTF score for getting credit (0–100)	60.00	DTF score for trading across borders (0–100)	61.47
	Procedures (number)	10		Strength of legal rights index (0–12)	5	Time to export	
	Time (days)	66		Depth of credit information index (0–8)	7	Documentary compliance (hours)	90
	Cost (% of income per capita)	11.3		Credit bureau coverage (% of adults)	61.0	Border compliance (hours)	120
	Minimum capital (% of income per capita)	0.0		Credit registry coverage (% of adults)	0.0	Cost to export Documentary compliance (US\$)	348
	Dealing with construction permits (rank)	107		Protecting minority investors (rank)	89	Border compliance (US\$)	745
	DTF score for dealing with construction permits (0–100)	66.10		DTF score for protecting minority investors (0–100)	53.33	Time to import	
	Procedures (number)	12		Extent of disclosure index (0–10)	5	Documentary compliance (hours)	3
	Time (days)	160		Extent of director liability index (0–10)	5	Border compliance (hours)	6
	Cost (% of warehouse value) Building quality control index (0–15)	2.5 6.5		Ease of shareholder suits index (0–10) Extent of shareholder rights index (0–10)	7 4	Cost to import Documentary compliance (US\$)	63
	building quality control mack (o 15)	0.5		Extent of ownership and control index (0–10)	3	Border compliance (US\$)	145
	Getting electricity (rank)	68		Extent of corporate transparency index (0-10)	8		
	DTF score for getting electricity (0–100)	78.12		• • • • • • •	70	Enforcing contracts (rank)	59
	Procedures (number) Time (days)	6 37		Paying taxes (rank)	74.52	DTF score for enforcing contracts (0–100)	61.58 460
	Cost (% of income per capita)	343.7		DTF score for paying taxes (0–100) Payments (number per year)	74.52 27	Time (days) Cost (% of claim)	35.8
	Reliability of supply and transparency of tariffs index (0–8)	6		Time (hours per year)	302	Quality of judicial processes index (0–18)	9.5
				Total tax and contribution rate (% of profit)	20.7		
	Registering property (rank)	175		Postfiling index (0–100)	77.17	Resolving insolvency (rank)	123
	DTF score for registering property (0–100) Procedures (number)	38.35 8				DTF score for resolving insolvency (0–100) Time (years)	37.04 2.5
	Time (days)	52				Cost (% of estate)	14.5
	Cost (% of property value)	13.8				Recovery rate (cents on the dollar)	34.0
	Quality of land administration index (0-30)	8.5				Strength of insolvency framework index (0–16)	6.0
	NEPAL			South Asia		GNI per capita (US\$)	730
	Ease of doing business rank (1–190)	105		Overall distance to frontier (DTF) score (0-100)	59.95	Population	28,982,771
	Starting a business (rank)	109	V	Getting credit (rank)	90	Trading across borders (rank)	76
	DTF score for starting a business (0–100)	84.04		DTF score for getting credit (0–100)	50.00	DTF score for trading across borders (0–100)	77.17
	Procedures (number)	7		Strength of legal rights index (0–12)	10	Time to export	
	Time (days)	16.5		Depth of credit information index (0–8)	0	Documentary compliance (hours)	43
	Cost (% of income per capita)	24.9 0.0		Credit bureau coverage (% of adults)	1.7 0.0	Border compliance (hours) Cost to export	56
	Minimum capital (% of income per capita)	0.0		Credit registry coverage (% of adults)	0.0	Documentary compliance (US\$)	110
	Dealing with construction permits (rank)	157	V	Protecting minority investors (rank)	62	Border compliance (US\$)	288
	DTF score for dealing with construction permits (0–100)	55.74		DTF score for protecting minority investors (0–100)	58.33	Time to import	
				Extent of disclosure index (0-10)	6	Documentary compliance (hours)	48
	Procedures (number)	12					61
	Time (days)	117		Extent of director liability index (0-10)	1	Border compliance (hours)	01
	Time (days) Cost (% of warehouse value)	117 16.6		Extent of director liability index (0–10) Ease of shareholder suits index (0–10)	1	Cost to import	
	Time (days)	117		Extent of director liability index (0-10)	1		80 190
	Time (days) Cost (% of warehouse value) Building quality control index (0–15) Getting electricity (rank)	117 16.6 9.0		Extent of director liability index (0–10) Ease of shareholder suits index (0–10) Extent of shareholder rights index (0–10)	1 9 7	Cost to import Documentary compliance (US\$) Border compliance (US\$)	80 190
	Time (days) Cost (% of warehouse value) Building quality control index (0–15) Getting electricity (rank) DTF score for getting electricity (0–100)	117 16.6 9.0 133 57.95		Extent of director liability index (0–10) Ease of shareholder suits index (0–10) Extent of shareholder rights index (0–10) Extent of ownership and control index (0–10) Extent of corporate transparency index (0–10)	1 9 7 6 6	Cost to import Documentary compliance (US\$) Border compliance (US\$) Enforcing contracts (rank)	80 190 153
	Time (days) Cost (% of warehouse value) Building quality control index (0–15) Getting electricity (rank) DTF score for getting electricity (0–100) Procedures (number)	117 16.6 9.0 133 57.95 5		Extent of director liability index (0–10) Ease of shareholder suits index (0–10) Extent of shareholder rights index (0–10) Extent of ownership and control index (0–10) Extent of corporate transparency index (0–10) Paying taxes (rank)	1 9 7 6 6	Cost to import Documentary compliance (US\$) Border compliance (US\$) Enforcing contracts (rank) DTF score for enforcing contracts (0–100)	80 190 153 45.26
	Time (days) Cost (% of warehouse value) Building quality control index (0–15) Getting electricity (rank) DTF score for getting electricity (0–100) Procedures (number) Time (days)	117 16.6 9.0 133 57.95 5 70		Extent of director liability index (0–10) Ease of shareholder suits index (0–10) Extent of shareholder rights index (0–10) Extent of ownership and control index (0–10) Extent of corporate transparency index (0–10) Paying taxes (rank) DTF score for paying taxes (0–100)	1 9 7 6 6 146 58.01	Cost to import Documentary compliance (US\$) Border compliance (US\$) Enforcing contracts (rank) DTF score for enforcing contracts (0–100) Time (days)	80 190 153 45.26 910
	Time (days) Cost (% of warehouse value) Building quality control index (0–15) Getting electricity (rank) DTF score for getting electricity (0–100) Procedures (number)	117 16.6 9.0 133 57.95 5		Extent of director liability index (0–10) Ease of shareholder suits index (0–10) Extent of shareholder rights index (0–10) Extent of ownership and control index (0–10) Extent of corporate transparency index (0–10) Paying taxes (rank)	1 9 7 6 6	Cost to import Documentary compliance (US\$) Border compliance (US\$) Enforcing contracts (rank) DTF score for enforcing contracts (0–100)	80 190 153 45.26
	Time (days) Cost (% of warehouse value) Building quality control index (0–15) Getting electricity (rank) DTF score for getting electricity (0–100) Procedures (number) Time (days) Cost (% of income per capita) Reliability of supply and transparency of tariffs index (0–8)	117 16.6 9.0 133 57.95 5 70 993.7 0		Extent of director liability index (0–10) Ease of shareholder suits index (0–10) Extent of shareholder rights index (0–10) Extent of ownership and control index (0–10) Extent of corporate transparency index (0–10) Paying taxes (rank) DTF score for paying taxes (0–100) Payments (number per year) Time (hours per year) Total tax and contribution rate (% of profit)	1 9 7 6 6 6 146 58.01 34 339 29.6	Cost to import Documentary compliance (US\$) Border compliance (US\$) Enforcing contracts (rank) DTF score for enforcing contracts (0–100) Time (days) Cost (% of daim) Quality of judicial processes index (0–18)	80 190 153 45.26 910 26.8 5.5
	Time (days) Cost (% of warehouse value) Building quality control index (0–15) Getting electricity (rank) DIF score for getting electricity (0–100) Procedures (number) Time (days) Cost (% of income per capita) Reliability of supply and transparency of tariffs index (0–8) Registering property (rank)	117 16.6 9.0 133 57.95 5 70 993.7 0		Extent of director liability index (0–10) Ease of shareholder suits index (0–10) Extent of shareholder rights index (0–10) Extent of ownership and control index (0–10) Extent of corporate transparency index (0–10) Paying taxes (rank) DTF score for paying taxes (0–100) Payments (number per year) Time (hours per year)	1 9 7 6 6 6 146 58.01 34 339	Cost to import Documentary compliance (US\$) Border compliance (US\$) Enforcing contracts (rank) DTF score for enforcing contracts (0–100) Time (days) Cost (% of claim) Quality of judicial processes index (0–18) Resolving insolvency (rank)	80 190 153 45.26 910 26.8 5.5
	Time (days) Cost (% of warehouse value) Building quality control index (0–15) Getting electricity (rank) DTF score for getting electricity (0–100) Procedures (number) Time (days) Cost (% of income per capita) Reliability of supply and transparency of tariffs index (0–8) Registering property (rank) DTF score for registering property (0–100)	117 16.6 9.0 133 57.95 5 70 993.7 0		Extent of director liability index (0–10) Ease of shareholder suits index (0–10) Extent of shareholder rights index (0–10) Extent of ownership and control index (0–10) Extent of corporate transparency index (0–10) Paying taxes (rank) DTF score for paying taxes (0–100) Payments (number per year) Time (hours per year) Total tax and contribution rate (% of profit)	1 9 7 6 6 6 146 58.01 34 339 29.6	Cost to import Documentary compliance (US\$) Border compliance (US\$) Enforcing contracts (rank) DTF score for enforcing contracts (0–100) Time (days) Cost (% of claim) Quality of judicial processes index (0–18) Resolving insolvency (rank) DTF score for resolving insolvency (0–100)	80 190 153 45.26 910 26.8 5.5
	Time (days) Cost (% of warehouse value) Building quality control index (0–15) Getting electricity (rank) DTF score for getting electricity (0–100) Procedures (number) Time (days) Cost (% of income per capita) Reliability of supply and transparency of tariffs index (0–8) Registering property (rank) DTF score for registering property (0–100) Procedures (number)	117 16.6 9.0 133 57.95 5 70 993.7 0		Extent of director liability index (0–10) Ease of shareholder suits index (0–10) Extent of shareholder rights index (0–10) Extent of ownership and control index (0–10) Extent of corporate transparency index (0–10) Paying taxes (rank) DTF score for paying taxes (0–100) Payments (number per year) Time (hours per year) Total tax and contribution rate (% of profit)	1 9 7 6 6 6 146 58.01 34 339 29.6	Cost to import Documentary compliance (US\$) Border compliance (US\$) Enforcing contracts (rank) DTF score for enforcing contracts (0–100) Time (days) Cost (% of daim) Quality of judicial processes index (0–18) Resolving insolvency (rank) DTF score for resolving insolvency (0–100) Time (years)	80 190 153 45.26 910 26.8 5.5 76 48.15 2.0
	Time (days) Cost (% of warehouse value) Building quality control index (0–15) Getting electricity (rank) DTF score for getting electricity (0–100) Procedures (number) Time (days) Cost (% of income per capita) Reliability of supply and transparency of tariffs index (0–8) Registering property (rank) DTF score for registering property (0–100)	117 16.6 9.0 133 57.95 5 70 993.7 0		Extent of director liability index (0–10) Ease of shareholder suits index (0–10) Extent of shareholder rights index (0–10) Extent of ownership and control index (0–10) Extent of corporate transparency index (0–10) Paying taxes (rank) DTF score for paying taxes (0–100) Payments (number per year) Time (hours per year) Total tax and contribution rate (% of profit)	1 9 7 6 6 6 146 58.01 34 339 29.6	Cost to import Documentary compliance (US\$) Border compliance (US\$) Enforcing contracts (rank) DTF score for enforcing contracts (0–100) Time (days) Cost (% of claim) Quality of judicial processes index (0–18) Resolving insolvency (rank) DTF score for resolving insolvency (0–100)	80 190 153 45.26 910 26.8 5.5

✗ Change making it more difficult to do business

NETHERLANDS		OECD high income	n making it e	asier to do business X Change making it more diffi GNI per capita (US\$)	46,310
Ease of doing business rank (1–190)	32	Overall distance to frontier (DTF) score (0–100)	76.03	Population	17,018,408
Starting a business (rank)	20	✓ Getting credit (rank)	105	Trading across borders (rank)	1
DTF score for starting a business (0–100)	94.28	DTF score for getting credit (0–100)	45.00	DTF score for trading across borders (0–100)	100.00
Procedures (number)	4 3.5	Strength of legal rights index (0–12) Depth of credit information index (0–8)	2 7	Time to export	1
Time (days) Cost (% of income per capita)	3.5 4.4	Credit bureau coverage (% of adults)	95.2	Documentary compliance (hours) Border compliance (hours)	0
Minimum capital (% of income per capita)	0.0	Credit registry coverage (% of adults)	0.0	Cost to export	Ü
		, , , , , , , , , , , , , , , , , , , ,		Documentary compliance (US\$)	0
Dealing with construction permits (rank)	76	Protecting minority investors (rank)	62	Border compliance (US\$)	0
DTF score for dealing with construction permits (0–100)	69.33	DTF score for protecting minority investors (0–100)	58.33	Time to import	
Procedures (number) Time (days)	13 161	Extent of disclosure index (0–10) Extent of director liability index (0–10)	4 4	Documentary compliance (hours) Border compliance (hours)	1
Cost (% of warehouse value)	3.7	Ease of shareholder suits index (0–10)	6	Cost to import	U
Building quality control index (0–15)	10.0	Extent of shareholder rights index (0–10)	6	Documentary compliance (US\$)	0
3 (1.1.)		Extent of ownership and control index (0-10)	7	Border compliance (US\$)	0
Getting electricity (rank)	52	Extent of corporate transparency index (0–10)	8		
DTF score for getting electricity (0–100)	81.58			Enforcing contracts (rank)	69
Procedures (number)	5 110	Paying taxes (rank)	20 87.59	DTF score for enforcing contracts (0–100)	59.94 514
Time (days) Cost (% of income per capita)	29.5	DTF score for paying taxes (0–100) Payments (number per year)	87.59	Time (days) Cost (% of claim)	23.9
Reliability of supply and transparency of tariffs index (0–8)	23.3	Time (hours per year)	119	Quality of judicial processes index (0–18)	7.0
reliability of supply and dansparency of tallins mack (or o)	Ü	Total tax and contribution rate (% of profit)	40.7	quality of judicial processes mack to 10)	7.0
Registering property (rank)	30	Postfiling index (0–100)	91.95	Resolving insolvency (rank)	8
DTF score for registering property (0–100)	80.04			DTF score for resolving insolvency (0-100)	84.22
Procedures (number)	5			Time (years)	1.1
Time (days)	2.5			Cost (% of estate)	3.5
Cost (% of property value)	6.1			Recovery rate (cents on the dollar)	89.7
Quality of land administration index (0–30)	28.5			Strength of insolvency framework index (0–16)	11.5
NEW ZEALAND		OECD high income		GNI per capita (US\$)	39,070
Ease of doing business rank (1–190)	1	Overall distance to frontier (DTF) score (0–100)	86.55	Population	4,692,700
Starting a business (rank)	1	Getting credit (rank)	1	Trading across borders (rank)	56
DTF score for starting a business (0–100)	99.96	DTF score for getting credit (0–100)	100.00	DTF score for trading across borders (0–100)	84.63
Procedures (number)	. 1	Strength of legal rights index (0–12)	12	Time to export	
Time (days)	0.5	Depth of credit information index (0–8)	8	Documentary compliance (hours)	3
Cost (% of income per capita) Minimum capital (% of income per capita)	0.3	Credit bureau coverage (% of adults)	100.0	Border compliance (hours)	37
Minimum Capital (% of income per Capita)	0.0	Credit registry coverage (% of adults)	0.0	Cost to export Documentary compliance (US\$)	67
Dealing with construction permits (rank)	3	Protecting minority investors (rank)	2	Border compliance (US\$)	337
DTF score for dealing with construction permits (0–100)	86.36	DTF score for protecting minority investors (0–100)	81.67	Time to import	337
Procedures (number)	11	Extent of disclosure index (0–10)	10	Documentary compliance (hours)	1
Time (days)	93	Extent of director liability index (0-10)	9	Border compliance (hours)	25
Cost (% of warehouse value)	2.3	Ease of shareholder suits index (0–10)	9	Cost to import	
Building quality control index (0–15)	15.0	Extent of shareholder rights index (0–10)	7	Documentary compliance (US\$)	80
Gotting electricity (rank)	37	Extent of ownership and control index (0–10) Extent of corporate transparency index (0–10)	7 7	Border compliance (US\$)	367
Getting electricity (rank) DTF score for getting electricity (0–100)	83.97	Extent of corporate transparency index (0–10)	,	✗ Enforcing contracts (rank)	21
Procedures (number)	5	✓ Paying taxes (rank)	9	DTF score for enforcing contracts (0–100)	71.48
Time (days)	58	DTF score for paying taxes (0–100)	91.08	Time (days)	216
Cost (% of income per capita)	72.4	Payments (number per year)	7	Cost (% of claim)	27.2
Reliability of supply and transparency of tariffs index (0–8)	7	Time (hours per year)	140	Quality of judicial processes index (0–18)	9.5
B i - 4 i		Total tax and contribution rate (% of profit)	34.5	D b.i i b	22
Registering property (rank) DTF score for registering property (0–100)	94.47	Postfiling index (0–100)	96.90	Resolving insolvency (rank) DTF score for resolving insolvency (0–100)	71.85
Procedures (number)	2			Time (years)	1.3
Time (days)	1			Cost (% of estate)	3.5
Cost (% of property value)	0.1			Recovery rate (cents on the dollar)	84.2
Quality of land administration index (0-30)	26.0			Strength of insolvency framework index (0-16)	8.5
NICARAGUA		Latin America & Caribbean		GNI per capita (US\$)	2,050
Ease of doing business rank (1–190)	131	Overall distance to frontier (DTF) score (0–100)	55.39	Population	6,149,928
Starting a business (rank)	138	Getting credit (rank)	105	Trading across borders (rank)	74
DTF score for starting a business (0–100)	79.61	DTF score for getting credit (0–100)	45.00	DTF score for trading across borders (0–100)	78.99
Procedures (number)	7	Strength of legal rights index (0–12)	1	Time to export	
Time (days)	14	Depth of credit information index (0-8)	8	Documentary compliance (hours)	48
Cost (% of income per capita)	65.4	Credit bureau coverage (% of adults)	55.9	Border compliance (hours)	60
Minimum capital (% of income per capita)	0.0	Credit registry coverage (% of adults)	20.4	Cost to export	
				Documentary compliance (US\$)	47
Dealing with construction mannite (cont.)	174	Durata ating a min anity investory (cont.)	1.7		1
Dealing with construction permits (rank)	174	Protecting minority investors (rank)	167 35.00	Border compliance (US\$)	150
DTF score for dealing with construction permits (0–100)	45.82	DTF score for protecting minority investors (0–100)	35.00	Time to import	
DTF score for dealing with construction permits (0–100) Procedures (number)	45.82 18	DTF score for protecting minority investors (0–100) Extent of disclosure index (0–10)		Time to import Documentary compliance (hours)	150 16 72
DTF score for dealing with construction permits (0–100)	45.82	DTF score for protecting minority investors (0–100)	35.00 1	Time to import	16
DTF score for dealing with construction permits (0–100) Procedures (number) Time (days)	45.82 18 225	DTF score for protecting minority investors (0–100) Extent of disclosure index (0–10) Extent of director liability index (0–10) Ease of shareholder suits index (0–10) Extent of shareholder rights index (0–10)	35.00 1 5	Time to import Documentary compliance (hours) Border compliance (hours) Cost to import Documentary compliance (US\$)	16 72 86
DTF score for dealing with construction permits (0–100) Procedures (number) Time (days) Cost (% of warehouse value) Building quality control index (0–15)	45.82 18 225 6.1 3.5	DTF score for protecting minority investors (0–100) Extent of disclosure index (0–10) Extent of director liability index (0–10) Ease of shareholder suits index (0–10) Extent of shareholder rights index (0–10) Extent of ownership and control index (0–10)	35.00 1 5 6 4	Time to import Documentary compliance (hours) Border compliance (hours) Cost to import	16 72
DTF score for dealing with construction permits (0–100) Procedures (number) Time (days) Cost (% of warehouse value) Building quality control index (0–15) Getting electricity (rank)	45.82 18 225 6.1 3.5	DTF score for protecting minority investors (0–100) Extent of disclosure index (0–10) Extent of director liability index (0–10) Ease of shareholder suits index (0–10) Extent of shareholder rights index (0–10)	35.00 1 5 6	Time to import Documentary compliance (hours) Border compliance (hours) Cost to import Documentary compliance (US\$) Border compliance (US\$)	16 72 86 400
DTF score for dealing with construction permits (0–100) Procedures (number) Time (days) Cost (% of warehouse value) Building quality control index (0–15) Getting electricity (rank) DTF score for getting electricity (0–100)	45.82 18 225 6.1 3.5 100 68.33	DTF score for protecting minority investors (0–100) Extent of disclosure index (0–10) Extent of director liability index (0–10) Ease of shareholder suits index (0–10) Extent of shareholder rights index (0–10) Extent of ownership and control index (0–10) Extent of corporate transparency index (0–10)	35.00 1 5 6 4 1	Time to import Documentary compliance (hours) Border compliance (hours) Cost to import Documentary compliance (US\$) Border compliance (US\$)	16 72 86 400
DTF score for dealing with construction permits (0–100) Procedures (number) Time (days) Cost (% of warehouse value) Building quality control index (0–15) Getting electricity (rank)	45.82 18 225 6.1 3.5	DTF score for protecting minority investors (0–100) Extent of disclosure index (0–10) Extent of director liability index (0–10) Ease of shareholder suits index (0–10) Extent of shareholder rights index (0–10) Extent of ownership and control index (0–10)	35.00 1 5 6 4	Time to import Documentary compliance (hours) Border compliance (hours) Cost to import Documentary compliance (US\$) Border compliance (US\$)	16 72 86 400
DTF score for dealing with construction permits (0–100) Procedures (number) Time (days) Cost (% of warehouse value) Building quality control index (0–15) Getting electricity (rank) DTF score for getting electricity (0–100) Procedures (number)	45.82 18 225 6.1 3.5 100 68.33 6	DTF score for protecting minority investors (0–100) Extent of disclosure index (0–10) Extent of director liability index (0–10) Ease of shareholder suits index (0–10) Extent of shareholder rights index (0–10) Extent of ownership and control index (0–10) Extent of corporate transparency index (0–10) Paying taxes (rank)	35.00 1 5 6 4 1 4	Time to import Documentary compliance (hours) Border compliance (hours) Cost to import Documentary compliance (US\$) Border compliance (US\$) Enforcing contracts (rank) DTF score for enforcing contracts (0–100)	16 72 86 400 87 58.58
DTF score for dealing with construction permits (0–100) Procedures (number) Time (days) Cost (% of warehouse value) Building quality control index (0–15) Getting electricity (rank) DTF score for getting electricity (0–100) Procedures (number) Time (days)	45.82 18 225 6.1 3.5 100 68.33 6 55	DTF score for protecting minority investors (0–100) Extent of disclosure index (0–10) Extent of director liability index (0–10) Ease of shareholder suits index (0–10) Extent of shareholder rights index (0–10) Extent of ownership and control index (0–10) Extent of corporate transparency index (0–10) Paying taxes (rank) DTF score for paying taxes (0–100) Payments (number per year) Time (hours per year)	35.00 1 5 6 4 1 4 159 52.86 43 201	Time to import Documentary compliance (hours) Border compliance (hours) Cost to import Documentary compliance (US\$) Border compliance (US\$) Enforcing contracts (rank) DTF score for enforcing contracts (0–100) Time (days)	16 72 86 400 87 58.58 490
DTF score for dealing with construction permits (0–100) Procedures (number) Time (days) Cost (% of warehouse value) Building quality control index (0–15) Getting electricity (rank) DTF score for getting electricity (0–100) Procedures (number) Time (days) Cost (% of income per capita) Reliability of supply and transparency of tariffs index (0–8)	45.82 18 225 6.1 3.5 100 68.33 6 55 856.5	DTF score for protecting minority investors (0–100) Extent of disclosure index (0–10) Extent of disclosure index (0–10) Extent of disclosure index (0–10) Ease of shareholder suits index (0–10) Extent of shareholder rights index (0–10) Extent of ownership and control index (0–10) Extent of corporate transparency index (0–10) Paying taxes (rank) DTF score for paying taxes (0–100) Payments (number per year) Time (hours per year) Total tax and contribution rate (% of profit)	35.00 1 5 6 4 1 4 159 52.86 43 201 60.2	Time to import Documentary compliance (hours) Border compliance (hours) Cost to import Documentary compliance (US\$) Border compliance (US\$) Border compliance (US\$) Enforcing contracts (rank) DTF score for enforcing contracts (0–100) Time (days) Cost (% of claim) Quality of judicial processes index (0–18)	16 72 86 400 87 58.58 490 26.8 6.5
DTF score for dealing with construction permits (0–100) Procedures (number) Time (days) Cost (% of warehouse value) Building quality control index (0–15) Getting electricity (rank) DTF score for getting electricity (0–100) Procedures (number) Time (days) Cost (% of income per capita) Reliability of supply and transparency of tariffs index (0–8) Registering property (rank)	45.82 18 225 6.1 3.5 100 68.33 6 55 856.5 4	DTF score for protecting minority investors (0–100) Extent of disclosure index (0–10) Extent of director liability index (0–10) Ease of shareholder suits index (0–10) Extent of shareholder rights index (0–10) Extent of ownership and control index (0–10) Extent of corporate transparency index (0–10) Paying taxes (rank) DTF score for paying taxes (0–100) Payments (number per year) Time (hours per year)	35.00 1 5 6 4 1 4 159 52.86 43 201	Time to import Documentary compliance (hours) Border compliance (hours) Cost to import Documentary compliance (US\$) Border compliance (US\$) Border compliance (US\$) Enforcing contracts (rank) DTF score for enforcing contracts (0−100) Time (days) Cost (% of claim) Quality of judicial processes index (0−18) Resolving insolvency (rank)	16 72 86 400 87 58.58 490 26.8 6.5
DTF score for dealing with construction permits (0–100) Procedures (number) Time (days) Cost (% of warehouse value) Building quality control index (0–15) Getting electricity (rank) DTF score for getting electricity (0–100) Procedures (number) Time (days) Cost (% of income per capita) Reliability of supply and transparency of tariffs index (0–8) Registering property (rank) DTF score for registering property (0–100)	45.82 18 225 6.1 3.5 100 68.33 6 55 856.5 4	DTF score for protecting minority investors (0–100) Extent of disclosure index (0–10) Extent of disclosure index (0–10) Extent of disclosure index (0–10) Ease of shareholder suits index (0–10) Extent of shareholder rights index (0–10) Extent of ownership and control index (0–10) Extent of corporate transparency index (0–10) Paying taxes (rank) DTF score for paying taxes (0–100) Payments (number per year) Time (hours per year) Total tax and contribution rate (% of profit)	35.00 1 5 6 4 1 4 159 52.86 43 201 60.2	Time to import Documentary compliance (hours) Border compliance (hours) Cost to import Documentary compliance (US\$) Border compliance (US\$) Finforcing contracts (rank) DTF score for enforcing contracts (0–100) Time (days) Cost (% of daim) Quality of judicial processes index (0–18) Resolving insolvency (rank) DTF score for resolving insolvency (0–100)	86 400 87 58.58 490 26.8 6.5
DTF score for dealing with construction permits (0–100) Procedures (number) Time (days) Cost (% of warehouse value) Building quality control index (0–15) Getting electricity (rank) DTF score for getting electricity (0–100) Procedures (number) Time (days) Cost (% of income per capita) Reliability of supply and transparency of tariffs index (0–8) Registering property (rank) DTF score for registering property (0–100) Procedures (number)	45.82 18 225 6.1 3.5 100 68.33 6 55 856.5 4	DTF score for protecting minority investors (0–100) Extent of disclosure index (0–10) Extent of disclosure index (0–10) Extent of disclosure index (0–10) Ease of shareholder suits index (0–10) Extent of shareholder rights index (0–10) Extent of ownership and control index (0–10) Extent of corporate transparency index (0–10) Paying taxes (rank) DTF score for paying taxes (0–100) Payments (number per year) Time (hours per year) Total tax and contribution rate (% of profit)	35.00 1 5 6 4 1 4 159 52.86 43 201 60.2	Time to import Documentary compliance (hours) Border compliance (hours) Cost to import Documentary compliance (US\$) Border compliance (US\$) Border compliance (US\$) Enforcing contracts (rank) DTF score for enforcing contracts (0–100) Time (days) Cost (% of claim) Quality of judicial processes index (0–18) Resolving insolvency (rank) DTF score for resolving insolvency (0–100) Time (years)	16 72 86 400 87 58.58 490 26.8 6.5 102 40.89 2.2
DTF score for dealing with construction permits (0–100) Procedures (number) Time (days) Cost (% of warehouse value) Building quality control index (0–15) Getting electricity (rank) DTF score for getting electricity (0–100) Procedures (number) Time (days) Cost (% of income per capita) Reliability of supply and transparency of tariffs index (0–8) Registering property (rank) DTF score for registering property (0–100)	45.82 18 225 6.1 3.5 100 68.33 6 55 856.5 4	DTF score for protecting minority investors (0–100) Extent of disclosure index (0–10) Extent of disclosure index (0–10) Extent of disclosure index (0–10) Ease of shareholder suits index (0–10) Extent of shareholder rights index (0–10) Extent of ownership and control index (0–10) Extent of corporate transparency index (0–10) Paying taxes (rank) DTF score for paying taxes (0–100) Payments (number per year) Time (hours per year) Total tax and contribution rate (% of profit)	35.00 1 5 6 4 1 4 159 52.86 43 201 60.2	Time to import Documentary compliance (hours) Border compliance (hours) Cost to import Documentary compliance (US\$) Border compliance (US\$) Finforcing contracts (rank) DTF score for enforcing contracts (0–100) Time (days) Cost (% of daim) Quality of judicial processes index (0–18) Resolving insolvency (rank) DTF score for resolving insolvency (0–100)	86 400 87 58.58 490 26.8 6.5

					ili iliakiliy it ea	sier to do business X Change making it more diff	
	NIGER Ease of doing business rank (1–190)	144		Sub-Saharan Africa Overall distance to frontier (DTF) score (0–100)	52.34	GNI per capita (US\$) Population	370 20,672,987
~	Starting a business (rank)	24		Getting credit (rank)	142	Trading across borders (rank)	122
	DTF score for starting a business (0–100)	93.65		DTF score for getting credit (0–100)	30.00	DTF score for trading across borders (0–100)	63.61
	Procedures (number) Time (days)	3 7		Strength of legal rights index (0–12) Depth of credit information index (0–8)	6 0	Time to export Documentary compliance (hours)	51
	Cost (% of income per capita)	8.3		Credit bureau coverage (% of adults)	0.2	Border compliance (hours)	48
	Minimum capital (% of income per capita)	11.8		Credit registry coverage (% of adults)	0.3	Cost to export	39
J	Dealing with construction permits (rank)	164		Protecting minority investors (rank)	146	Documentary compliance (US\$) Border compliance (US\$)	543
Ť	DTF score for dealing with construction permits (0–100)	53.70		DTF score for protecting minority investors (0–100)	40.00	Time to import	
	Procedures (number) Time (days)	15 91		Extent of disclosure index (0–10) Extent of director liability index (0–10)	7 1	Documentary compliance (hours) Border compliance (hours)	156 78
	Cost (% of warehouse value)	13.3		Ease of shareholder suits index (0–10)	5	Cost to import	76
	Building quality control index (0—15)	6.0		Extent of shareholder rights index (0–10)	4	Documentary compliance (US\$)	282
.,	Getting electricity (rank)	162		Extent of ownership and control index (0-10) Extent of corporate transparency index (0-10)	3 4	Border compliance (US\$)	462
•	DTF score for getting electricity (0–100)	44.86				Enforcing contracts (rank)	137
	Procedures (number)	4		Paying taxes (rank)	160	DTF score for enforcing contracts (0–100)	48.70
	Time (days) Cost (% of income per capita)	97 5,632.6		DTF score for paying taxes (0–100) Payments (number per year)	52.49 41	Time (days) Cost (% of claim)	430 52.6
	Reliability of supply and transparency of tariffs index (0–8)	0		Time (hours per year)	270	Quality of judicial processes index (0–18)	5.5
	Posistoving property (rank)	116		Total tax and contribution rate (% of profit) Postfiling index (0–100)	47.3 38.02	Posolving insolvency (rank)	112
~	Registering property (rank) DTF score for registering property (0–100)	57.15		Postilling Index (0–100)	38.02	Resolving insolvency (rank) DTF score for resolving insolvency (0–100)	39.19
	Procedures (number)	4				Time (years)	5.0
	Time (days)	35				Cost (% of estate)	18.0
	Cost (% of property value) Quality of land administration index (0–30)	6.5 4.0				Recovery rate (cents on the dollar) Strength of insolvency framework index (0–16)	20.6 9.0
		4.0		Cub Cabanan Africa		,	
	NIGERIA Ease of doing business rank (1–190)	145		Sub-Saharan Africa Overall distance to frontier (DTF) score (0–100)	52.03	GNI per capita (US\$) Population	2,450 185,989,640
			.,			Trading across borders (rank)	
•	Starting a business (rank) DTF score for starting a business (0–100)	130 80.80	V	Getting credit (rank) DTF score for getting credit (0–100)	90.00	DTF score for trading across borders (0–100)	183 19.93
	Procedures (number)	8.5		Strength of legal rights index (0–12)	10	Time to export	13.33
	Time (days)	18.9		Depth of credit information index (0–8)	8	Documentary compliance (hours)	131.4
	Cost (% of income per capita) Minimum capital (% of income per capita)	28.8 0.0		Credit bureau coverage (% of adults) Credit registry coverage (% of adults)	7.8 0.1	Border compliance (hours) Cost to export	135.4
	willimini capital (76 of income per capita)	0.0		Credit registry coverage (70 or addits)	0.1	Documentary compliance (US\$)	250
~	Dealing with construction permits (rank)	147		Protecting minority investors (rank)	33	Border compliance (US\$)	785.7
	DTF score for dealing with construction permits (0–100) Procedures (number)	58.81 15.1		DTF score for protecting minority investors (0–100) Extent of disclosure index (0–10)	66.67 7	Time to import Documentary compliance (hours)	172.7
	Time (days)	110.3		Extent of disclosure index (0–10)	7	Border compliance (hours)	283.7
	Cost (% of warehouse value)	18.5		Ease of shareholder suits index (0–10)	7	Cost to import	
	Building quality control index (0–15)	11.8		Extent of shareholder rights index (0–10) Extent of ownership and control index (0–10)	5 5	Documentary compliance (US\$) Border compliance (US\$)	564.3 1,076.8
	Getting electricity (rank)	172		Extent of corporate transparency index (0—10)	9	Border compilance (03\$)	1,070.0
	DTF score for getting electricity (0–100)	34.68				Enforcing contracts (rank)	96
	Procedures (number) Time (days)	9.8 149.4	~	Paying taxes (rank) DTF score for paying taxes (0–100)	171 48.44	DTF score for enforcing contracts (0–100) Time (days)	56.32 454
	Cost (% of income per capita)	334.8		Payments (number per year)	59	Cost (% of claim)	42.3
	Reliability of supply and transparency of tariffs index (0–8)	0		Time (hours per year)	360.4	Quality of judicial processes index (0–18)	7.9
	Registering property (rank)	179		Total tax and contribution rate (% of profit) Postfiling index (0–100)	34.8 47.48	Resolving insolvency (rank)	145
•	DTF score for registering property (0–100)	34.08		1 Ostrilling Index (O 100)	47.40	DTF score for resolving insolvency (0–100)	30.60
	Procedures (number)	11.3				Time (years)	2.0
	Time (days) Cost (% of property value)	68.9 10.5				Cost (% of estate) Recovery rate (cents on the dollar)	22.0 27.8
	Quality of land administration index (0–30)	7.4				Strength of insolvency framework index (0–16)	5.0
	NORWAY			OECD high income		GNI per capita (US\$)	82,330
	Ease of doing business rank (1–190)	8		Overall distance to frontier (DTF) score (0–100)	82.16	Population Population	5,232,929
	Starting a business (rank)	19		Getting credit (rank)	77	Trading across borders (rank)	22
	DTF score for starting a business (0–100)	94.30		DTF score for getting credit (0–100)	55.00	DTF score for trading across borders (0–100)	96.97
	Procedures (number)	4		Strength of legal rights index (0–12)	5	Time to export	
	Time (days) Cost (% of income per capita)	4 0.9		Depth of credit information index (0–8) Credit bureau coverage (% of adults)	6 100.0	Documentary compliance (hours) Border compliance (hours)	2 2
	Minimum capital (% of income per capita)	4.8		Credit registry coverage (% of adults)	0.0	Cost to export	2
						Documentary compliance (US\$)	0
	Dealing with construction permits (rank) DTF score for dealing with construction permits (0–100)	78.83		Protecting minority investors (rank) DTF score for protecting minority investors (0–100)	75.00	Border compliance (US\$) Time to import	125
	Procedures (number)	11		Extent of disclosure index (0–10)	75.00	Documentary compliance (hours)	2
	Time (days)	110.5		Extent of director liability index (0-10)	5	Border compliance (hours)	2
	Cost (% of warehouse value) Building quality control index (0—15)	0.6 10.0		Ease of shareholder suits index (0–10) Extent of shareholder rights index (0–10)	8 7	Cost to import Documentary compliance (US\$)	0
				Extent of ownership and control index (0-10)	8	Border compliance (US\$)	125
	Getting electricity (rank)	23		Extent of corporate transparency index (0–10)	10	For the state of t	-
	DTF score for getting electricity (0–100) Procedures (number)	87.46 4	,	Paying taxes (rank)	28	Enforcing contracts (rank) DTF score for enforcing contracts (0–100)	75.71
	Time (days)	66		DTF score for paying taxes (0–100)	85.18	Time (days)	400
	Cost (% of income per capita)	11.4		Payments (number per year)	4	Cost (% of claim)	9.9
	Reliability of supply and transparency of tariffs index (0–8)	7		Time (hours per year) Total tax and contribution rate (% of profit)	83 37.5	Quality of judicial processes index (0–18)	11.0
	Registering property (rank)	14		Postfiling index (0–100)	63.69	Resolving insolvency (rank)	6
	DTF score for registering property (0–100)	87.26		-		DTF score for resolving insolvency (0–100)	85.94
	Procedures (number) Time (days)	1				Time (years) Cost (% of estate)	0.9 1.0
	Cost (% of property value)	2.5				Recovery rate (cents on the dollar)	93.1
	Quality of land administration index (0-30)	20.0				Strength of insolvency framework index (0–16)	11.5
	Quality of failu autililistration muex (0-50)	20.0				Strength of hisolvency hallework fluex (0–10)	

Note: Most indicator sets refer to a case scenario in the largest business city of an economy, though for 11 economies the data are a population-weighted average for the two largest business cities. For some indicators a result of "no practice" may be recorded for an economy; see the data notes for more details. In starting a business, procedures (number), time (days) and cost (% of income per capita) are calculated as the average of both men and women. For the postfiling index, a result of "not applicable" may be recorded for an economy.

x Change making it more difficult to do business

OMAN		Middle East & North Africa	elolli illakilig it eas	GNI per capita (US\$)	15,871
Ease of doing business rank (1–190)	71	Overall distance to frontier (DTF) score (0–100)	67.20	Population	4,424,762
Starting a business (rank)	31	Getting credit (rank)		Trading across borders (rank)	72
DTF score for starting a business (0–100)	92.85	DTF score for getting credit (0–100)	35.00	DTF score for trading across borders (0–100)	79.39
Procedures (number) Time (days)	4.5 6.5	Strength of legal rights index (0–12) Depth of credit information index (0–8)	1 6	Time to export Documentary compliance (hours)	7
Cost (% of income per capita)	4.0	Credit bureau coverage (% of adults)	0.0	Border compliance (hours)	52
Minimum capital (% of income per capita)	0.0	Credit registry coverage (% of adults)	26.7	Cost to export	
5 P 14 ()	50		12.1	Documentary compliance (US\$)	107
Dealing with construction permits (rank) DTF score for dealing with construction permits (0–100)	72.15	Protecting minority investors (rank) DTF score for protecting minority investors (0–100)	124 46.67	Border compliance (US\$) Time to import	261
Procedures (number)	14	Extent of disclosure index (0–10)	40.07	Documentary compliance (hours)	7
Time (days)	172	Extent of director liability index (0-10)	5	Border compliance (hours)	70
Cost (% of warehouse value)	1.3	Ease of shareholder suits index (0–10)	3	Cost to import	
Building quality control index (0–15)	11.0	Extent of shareholder rights index (0–10) Extent of ownership and control index (0–10)	4 4	Documentary compliance (US\$)	124 394
Getting electricity (rank)	61	Extent of ownership and control index (0–10) Extent of corporate transparency index (0–10)	4	Border compliance (US\$)	394
DTF score for getting electricity (0–100)	79.35	Extent of corporate dansparency mack to 107		Enforcing contracts (rank)	67
Procedures (number)	6	Paying taxes (rank)	11	DTF score for enforcing contracts (0–100)	60.02
Time (days)	62	DTF score for paying taxes (0–100)	90.60	Time (days)	598
Cost (% of income per capita) Reliability of supply and transparency of tariffs index (0–8)	77.7 7	Payments (number per year) Time (hours per year)	15 68	Cost (% of claim) Quality of judicial processes index (0–18)	15.1 6.5
reliability of supply and transparency of tariffs index (0-6)	,	Total tax and contribution rate (% of profit)	23.9	Quality of Judicial processes flues (0–16)	0.5
Registering property (rank)	54	Postfiling index (0–100)	85.32	Resolving insolvency (rank)	98
DTF score for registering property (0–100)	73.62			DTF score for resolving insolvency (0–100)	42.40
Procedures (number)	2			Time (years)	4.0
Time (days)	16			Cost (% of estate)	3.5
Cost (% of property value)	5.0			Recovery rate (cents on the dollar)	38.1
Quality of land administration index (0–30)	13.0			Strength of insolvency framework index (0–16)	7.0
PAKISTAN	447	South Asia	54.65	GNI per capita (US\$)	1,510
Ease of doing business rank (1–190)	147	Overall distance to frontier (DTF) score (0–100)	51.65	Population	193,203,476
✓ Starting a business (rank)	142	Getting credit (rank)		Trading across borders (rank)	171
DTF score for starting a business (0–100)	78.61	DTF score for getting credit (0–100)	45.00	DTF score for trading across borders (0–100)	41.94
Procedures (number)	12	Strength of legal rights index (0–12)	2	Time to export	
Time (days) Cost (% of income per capita)	17.5 7.6	Depth of credit information index (0–8) Credit bureau coverage (% of adults)	7 6.7	Documentary compliance (hours) Border compliance (hours)	55 75
Minimum capital (% of income per capita)	0.0	Credit registry coverage (% of adults)	9.9	Cost to export	75
		,		Documentary compliance (US\$)	257
Dealing with construction permits (rank)	141	✓ Protecting minority investors (rank)	20	Border compliance (US\$)	406
DTF score for dealing with construction permits (0–100)	59.72	DTF score for protecting minority investors (0–100)	71.67	Time to import	
Procedures (number) Time (days)	15 262.1	Extent of disclosure index (0–10) Extent of director liability index (0–10)	6 7	Documentary compliance (hours) Border compliance (hours)	143 129.3
Cost (% of warehouse value)	6.6	Ease of shareholder suits index (0–10)	6	Cost to import	129.5
Building quality control index (0–15)	12.0	Extent of shareholder rights index (0–10)	8	Documentary compliance (US\$)	735
		Extent of ownership and control index (0-10)	9	Border compliance (US\$)	936.6
Getting electricity (rank)	167	Extent of corporate transparency index (0–10)	7		
DTF score for getting electricity (0–100) Procedures (number)	42.39 5.4	Paying taxes (rank)	172	Enforcing contracts (rank) DTF score for enforcing contracts (0–100)	156 43.49
Time (days)	180.7	DTF score for paying taxes (0–100)	46.43	Time (days)	1,071
Cost (% of income per capita)	1,663.7	Payments (number per year)	47	Cost (% of claim)	20.5
Reliability of supply and transparency of tariffs index (0-8)	0	Time (hours per year)	311.5	Quality of judicial processes index (0–18)	5.7
Desistavina manasta (see k)	170	Total tax and contribution rate (% of profit)	33.8	Desching inschange (souls)	02
✓ Registering property (rank) DTF score for registering property (0–100)	170 41.41	Postfiling index (0–100)	10.49	Resolving insolvency (rank) DTF score for resolving insolvency (0–100)	45.83
Procedures (number)	7.7			Time (years)	2.6
Time (days)	154.8			Cost (% of estate)	4.0
Cost (% of property value)	4.6			Recovery rate (cents on the dollar)	44.5
Quality of land administration index (0–30)	7.6			Strength of insolvency framework index (0–16)	7.0
PALAU		East Asia & Pacific		GNI per capita (US\$)	12,450
Ease of doing business rank (1–190)	130	Overall distance to frontier (DTF) score (0–100)	55.58	Population	21,503
Starting a business (rank)	124	Getting credit (rank)	90	Trading across borders (rank)	133
DTF score for starting a business (0–100)	81.96	DTF score for getting credit (0–100)	50.00	DTF score for trading across borders (0–100)	60.98
Procedures (number)	8	Strength of legal rights index (0–12)	10	Time to export	
Time (days) Cost (% of income per capita)	28 2.9	Depth of credit information index (0–8) Credit bureau coverage (% of adults)	0 0.0	Documentary compliance (hours) Border compliance (hours)	72 102
Minimum capital (% of income per capita)	7.7	Credit bureau coverage (% of adults) Credit registry coverage (% of adults)	0.0	Cost to export	102
	/./	2. 2. c.	0.0	Documentary compliance (US\$)	100
Dealing with construction permits (rank)				Border compliance (US\$)	505
	85	Protecting minority investors (rank)	177		
DTF score for dealing with construction permits (0–100)	68.38	DTF score for protecting minority investors (0–100)	26.67	Time to import	00
DTF score for dealing with construction permits (0–100) Procedures (number)	68.38 19	DTF score for protecting minority investors (0–100) Extent of disclosure index (0–10)	26.67 0	Time to import Documentary compliance (hours)	96 84
DTF score for dealing with construction permits (0–100) Procedures (number) Time (days)	68.38 19 72	DTF score for protecting minority investors (0–100)	26.67 0 0	Time to import Documentary compliance (hours) Border compliance (hours)	96 84
DTF score for dealing with construction permits (0–100) Procedures (number)	68.38 19	DTF score for protecting minority investors (0–100) Extent of disclosure index (0–10) Extent of director liability index (0–10) Ease of shareholder suits index (0–10) Extent of shareholder rights index (0–10)	26.67 0 0 7 5	Time to import Documentary compliance (hours) Border compliance (hours) Cost to import Documentary compliance (US\$)	
DTF score for dealing with construction permits (0–100) Procedures (number) Time (days) Cost (% of warehouse value) Building quality control index (0–15)	68.38 19 72 0.8 7.0	DTF score for protecting minority investors (0–100) Extent of disclosure index (0–10) Extent of director liability index (0–10) Ease of shareholder suits index (0–10) Extent of shareholder rights index (0–10) Extent of ownership and control index (0–10)	26.67 0 0 7 5	Time to import Documentary compliance (hours) Border compliance (hours) Cost to import	84
DTF score for dealing with construction permits (0–100) Procedures (number) Time (days) Cost (% of warehouse value) Building quality control index (0–15) Getting electricity (rank)	68.38 19 72 0.8 7.0	DTF score for protecting minority investors (0–100) Extent of disclosure index (0–10) Extent of director liability index (0–10) Ease of shareholder suits index (0–10) Extent of shareholder rights index (0–10)	26.67 0 0 7 5	Time to import Documentary compliance (hours) Border compliance (hours) Cost to import Documentary compliance (US\$) Border compliance (US\$)	84 100 605
DTF score for dealing with construction permits (0–100) Procedures (number) Time (days) Cost (% of warehouse value) Building quality control index (0–15) Getting electricity (rank) DTF score for getting electricity (0–100)	68.38 19 72 0.8 7.0 140 54.84	DTF score for protecting minority investors (0–100) Extent of disclosure index (0–10) Extent of director liability index (0–10) Ease of shareholder suits index (0–10) Extent of shareholder rights index (0–10) Extent of ownership and control index (0–10) Extent of corporate transparency index (0–10)	26.67 0 0 7 5 2	Time to import Documentary compliance (hours) Border compliance (hours) Cost to import Documentary compliance (US\$) Border compliance (US\$) Enforcing contracts (rank)	84 100 605
DTF score for dealing with construction permits (0–100) Procedures (number) Time (days) Cost (% of warehouse value) Building quality control index (0–15) Getting electricity (rank)	68.38 19 72 0.8 7.0 140 54.84 5	DTF score for protecting minority investors (0–100) Extent of disclosure index (0–10) Extent of director liability index (0–10) Ease of shareholder suits index (0–10) Extent of shareholder rights index (0–10) Extent of ownership and control index (0–10) Extent of corporate transparency index (0–10) Paying taxes (rank)	26.67 0 0 7 5	Time to import Documentary compliance (hours) Border compliance (hours) Cost to import Documentary compliance (US\$) Border compliance (US\$)	84 100 605
DTF score for dealing with construction permits (0–100) Procedures (number) Time (days) Cost (% of warehouse value) Building quality control index (0–15) Getting electricity (rank) DTF score for getting electricity (0–100) Procedures (number) Time (days) Cost (% of income per capita)	68.38 19 72 0.8 7.0 140 54.84 5 125 64.7	DTF score for protecting minority investors (0–100) Extent of disclosure index (0–10) Extent of director liability index (0–10) Ease of shareholder suits index (0–10) Extent of shareholder rights index (0–10) Extent of ownership and control index (0–10) Extent of corporate transparency index (0–10) Paying taxes (rank) DTF score for paying taxes (0–100) Payments (number per year)	26.67 0 0 7 5 2 2 2 107 69.22	Time to import Documentary compliance (hours) Border compliance (hours) Cost to import Documentary compliance (US\$) Border compliance (US\$) Enforcing contracts (rank) DTF score for enforcing contracts (0–100) Time (days) Cost (% of claim)	100 605 126 52.21 810 35.3
DTF score for dealing with construction permits (0–100) Procedures (number) Time (days) Cost (% of warehouse value) Building quality control index (0–15) Getting electricity (rank) DTF score for getting electricity (0–100) Procedures (number) Time (days)	68.38 19 72 0.8 7.0 140 54.84 5	DTF score for protecting minority investors (0–100) Extent of disclosure index (0–10) Extent of director liability index (0–10) Ease of shareholder suits index (0–10) Extent of shareholder rights index (0–10) Extent of corporate index (0–10) Extent of corporate transparency index (0–10) Paying taxes (rank) DTF score for paying taxes (0–100) Payments (number per year) Time (hours per year)	26.67 0 0 7 5 2 2 107 69.22 11	Time to import Documentary compliance (hours) Border compliance (hours) Cost to import Documentary compliance (US\$) Border compliance (US\$) Border compliance (US\$) Enforcing contracts (rank) DTF score for enforcing contracts (0–100) Time (days)	100 605 126 52.21 810
DTF score for dealing with construction permits (0–100) Procedures (number) Time (days) Cost (% of warehouse value) Building quality control index (0–15) Getting electricity (rank) DTF score for getting electricity (0–100) Procedures (number) Time (days) Cost (% of income per capita) Reliability of supply and transparency of tariffs index (0–8)	68.38 19 72 0.8 7.0 140 54.84 5 125 64.7 0	DTF score for protecting minority investors (0–100) Extent of disclosure index (0–10) Extent of director liability index (0–10) Ease of shareholder suits index (0–10) Extent of shareholder rights index (0–10) Extent of cownership and control index (0–10) Extent of corporate transparency index (0–10) **Paying taxes (rank) DTF score for paying taxes (0–100) Payments (number per year) Time (hours per year) Total tax and contribution rate (% of profit)	26.67 0 0 7 5 2 2 2 107 69.22 11 52 75.5	Time to import Documentary compliance (hours) Border compliance (hours) Cost to import Documentary compliance (US\$) Border compliance (US\$) Border compliance (US\$) Enforcing contracts (rank) DTF score for enforcing contracts (0–100) Time (days) Cost (% of claim) Quality of judicial processes index (0–18)	84 100 605 126 52.21 810 35.3 9.5
DTF score for dealing with construction permits (0–100) Procedures (number) Time (days) Cost (% of warehouse value) Building quality control index (0–15) Getting electricity (rank) DTF score for getting electricity (0–100) Procedures (number) Time (days) Cost (% of income per capita) Reliability of supply and transparency of tariffs index (0–8) Registering property (rank)	68.38 19 72 0.8 7.0 140 54.84 5 125 64.7 0	DTF score for protecting minority investors (0–100) Extent of disclosure index (0–10) Extent of director liability index (0–10) Ease of shareholder suits index (0–10) Extent of shareholder rights index (0–10) Extent of corporate index (0–10) Extent of corporate transparency index (0–10) Paying taxes (rank) DTF score for paying taxes (0–100) Payments (number per year) Time (hours per year)	26.67 0 0 7 5 2 2 107 69.22 11	Time to import Documentary compliance (hours) Border compliance (hours) Cost to import Documentary compliance (US\$) Border compliance (US\$) Border compliance (US\$) Enforcing contracts (rank) DTF score for enforcing contracts (0–100) Time (days) Cost (% of claim) Quality of judicial processes index (0–18) Resolving insolvency (rank)	84 100 605 126 52.21 810 35.3 9.5
DTF score for dealing with construction permits (0–100) Procedures (number) Time (days) Cost (% of warehouse value) Building quality control index (0–15) Getting electricity (rank) DTF score for getting electricity (0–100) Procedures (number) Time (days) Cost (% of income per capita) Reliability of supply and transparency of tariffs index (0–8)	68.38 19 72 0.8 7.0 140 54.84 5 125 64.7 0	DTF score for protecting minority investors (0–100) Extent of disclosure index (0–10) Extent of director liability index (0–10) Ease of shareholder suits index (0–10) Extent of shareholder rights index (0–10) Extent of cownership and control index (0–10) Extent of corporate transparency index (0–10) **Paying taxes (rank) DTF score for paying taxes (0–100) Payments (number per year) Time (hours per year) Total tax and contribution rate (% of profit)	26.67 0 0 7 5 2 2 2 107 69.22 11 52 75.5	Time to import Documentary compliance (hours) Border compliance (hours) Cost to import Documentary compliance (US\$) Border compliance (US\$) Border compliance (US\$) Enforcing contracts (rank) DTF score for enforcing contracts (0–100) Time (days) Cost (% of claim) Quality of judicial processes index (0–18)	84 100 605 126 52.21 810 35.3 9.5
DTF score for dealing with construction permits (0–100) Procedures (number) Time (days) Cost (% of warehouse value) Building quality control index (0–15) Getting electricity (rank) DTF score for getting electricity (0–100) Procedures (number) Time (days) Cost (% of income per capita) Reliability of supply and transparency of tariffs index (0–8) Registering property (rank) DTF score for registering property (0–100) Procedures (number) Time (days)	68.38 19 72 0.8 7.0 140 54.84 5 125 64.7 0	DTF score for protecting minority investors (0–100) Extent of disclosure index (0–10) Extent of director liability index (0–10) Ease of shareholder suits index (0–10) Extent of shareholder rights index (0–10) Extent of cownership and control index (0–10) Extent of corporate transparency index (0–10) **Paying taxes (rank) DTF score for paying taxes (0–100) Payments (number per year) Time (hours per year) Total tax and contribution rate (% of profit)	26.67 0 0 7 5 2 2 2 107 69.22 11 52 75.5	Time to import Documentary compliance (hours) Border compliance (hours) Cost to import Documentary compliance (US\$) Border compliance (US\$) Border compliance (US\$) Enforcing contracts (rank) DTF score for enforcing contracts (0–100) Time (days) Cost (% of claim) Quality of judicial processes index (0–18) Resolving insolvency (rank) DTF score for resolving insolvency (0–100) Time (years) Cost (% of estate)	84 100 605 126 52.21 810 35.3 9.5 166 16.38 2.0 22.5
DTF score for dealing with construction permits (0–100) Procedures (number) Time (days) Cost (% of warehouse value) Building quality control index (0–15) Getting electricity (rank) DTF score for getting electricity (0–100) Procedures (number) Time (days) Cost (% of income per capita) Reliability of supply and transparency of tariffs index (0–8) Registering property (rank) DTF score for registering property (0–100) Procedures (number)	68.38 19 72 0.8 7.0 140 54.84 5 125 64.7 0	DTF score for protecting minority investors (0–100) Extent of disclosure index (0–10) Extent of director liability index (0–10) Ease of shareholder suits index (0–10) Extent of shareholder rights index (0–10) Extent of cownership and control index (0–10) Extent of corporate transparency index (0–10) **Paying taxes (rank) DTF score for paying taxes (0–100) Payments (number per year) Time (hours per year) Total tax and contribution rate (% of profit)	26.67 0 0 7 5 2 2 2 107 69.22 11 52 75.5	Time to import Documentary compliance (hours) Border compliance (hours) Cost to import Documentary compliance (US\$) Border compliance (US\$) Border compliance (US\$) Enforcing contracts (rank) DTF score for enforcing contracts (0–100) Time (days) Cost (% of claim) Quality of judicial processes index (0–18) Resolving insolvency (rank) DTF score for resolving insolvency (0–100) Time (years)	84 100 605 126 52.21 810 35.3 9.5 166 16.38 2.0

✗ Change making it more difficult to do business

ANAMA ase of doing business rank (1–190)	79	Latin America & Caribbean Overall distance to frontier (DTF) score (0–100)	65.27	GNI per capita (US\$) Population	12,140 4,034,119
tarting a business (rank)	39	Getting credit (rank)	29	Trading across borders (rank)	54
TF score for starting a business (0–100)	92.02	DTF score for getting credit (0–100)	75.00	DTF score for trading across borders (0–100)	85.47
rocedures (number)	5	Strength of legal rights index (0–12)	7	Time to export	
ime (days)	6	Depth of credit information index (0–8)	8	Documentary compliance (hours)	6
ost (% of income per capita)	5.7	Credit bureau coverage (% of adults)	66.8	Border compliance (hours)	24
finimum capital (% of income per capita)	0.0	Credit registry coverage (% of adults)	0.0	Cost to export	
I'	00	Destantion with the section (see 1)	0.0	Documentary compliance (US\$)	60
Dealing with construction permits (rank)	88	Protecting minority investors (rank)	96	Border compliance (US\$)	270
TF score for dealing with construction permits (0–100)	68.16	DTF score for protecting minority investors (0–100)	51.67	Time to import	6
rocedures (number) ime (davs)	18 105	Extent of disclosure index (0–10) Extent of director liability index (0–10)	4 4	Documentary compliance (hours) Border compliance (hours)	24
inte (uays) ost (% of warehouse value)	2.5	Ease of shareholder suits index (0–10)	8	Cost to import	24
uilding quality control index (0–15)	9.0	Extent of shareholder rights index (0–10)	8	Documentary compliance (US\$)	50
unung quanty control muck (0 13)	5.0	Extent of smaleholder rights index (0 -10) Extent of ownership and control index (0-10)	1	Border compliance (US\$)	490
ietting electricity (rank)	18	Extent of corporate transparency index (0–10)	6	border compilance (054)	450
TF score for getting electricity (0–100)	89.77	p , (- · · · ·)	_	Enforcing contracts (rank)	148
rocedures (number)	5	Paying taxes (rank)	180	DTF score for enforcing contracts (0–100)	46.19
me (days)	35	DTF score for paying taxes (0–100)	39.66	Time (days)	790
ost (% of income per capita)	17.2	Payments (number per year)	52	Cost (% of claim)	38.0
eliability of supply and transparency of tariffs index (0–8)	8	Time (hours per year)	417	Quality of judicial processes index (0-18)	6.5
, , , , , , , , , , , , , , , , , , , ,		Total tax and contribution rate (% of profit)	37.2	, , , , , , , , , , , , , , , , , , , ,	
egistering property (rank)	83	Postfiling index (0–100)	12.84	✓ Resolving insolvency (rank)	107
TF score for registering property (0–100)	65.17			DTF score for resolving insolvency (0–100)	39.59
ocedures (number)	7			Time (years)	2.5
ime (days)	22.5			Cost (% of estate)	25.0
ost (% of property value)	2.4			Recovery rate (cents on the dollar)	27.1
uality of land administration index (0–30)	11.0			Strength of insolvency framework index (0–16)	8.0
		Frank Andre O Bradilla			
APUA NEW GUINEA	100	East Asia & Pacific	59.04	GNI per capita (US\$)	2,528
ase of doing business rank (1–190)	109	Overall distance to frontier (DTF) score (0–100)	59.04	Population	8,084,991
tarting a business (rank)	129	Getting credit (rank)	42	Trading across borders (rank)	137
FF score for starting a business (0—100)	81.04	DTF score for getting credit (0–100)	70.00	DTF score for trading across borders (0–100)	60.47
ocedures (number)	6	Strength of legal rights index (0–12)	9	Time to export	
me (days)	41	Depth of credit information index (0–8)	5	Documentary compliance (hours)	96
ost (% of income per capita)	11.5	Credit bureau coverage (% of adults)	7.0	Border compliance (hours)	42
inimum capital (% of income per capita)	0.0	Credit registry coverage (% of adults)	0.0	Cost to export	
				Documentary compliance (US\$)	75
ealing with construction permits (rank)	117	Protecting minority investors (rank)	89	Border compliance (US\$)	660
F score for dealing with construction permits (0–100)	64.42	DTF score for protecting minority investors (0–100)	53.33	Time to import	
ocedures (number)	17	Extent of disclosure index (0-10)	5	Documentary compliance (hours)	120
me (days)	217	Extent of director liability index (0-10)	5	Border compliance (hours)	72
ost (% of warehouse value)	1.2	Ease of shareholder suits index (0-10)	9	Cost to import	
uilding quality control index (0-15)	10.0	Extent of shareholder rights index (0-10)	8	Documentary compliance (US\$)	85
31 ,		Extent of ownership and control index (0-10)	2	Border compliance (US\$)	790
etting electricity (rank)	107	Extent of corporate transparency index (0-10)	3	•	
TF score for getting electricity (0–100)	65.53			Enforcing contracts (rank)	171
rocedures (number)	4	Paying taxes (rank)	91	DTF score for enforcing contracts (0–100)	36.21
ime (days)	66	DTF score for paying taxes (0–100)	71.71	Time (days)	591
ost (% of income per capita)	27.2	Payments (number per year)	32	Cost (% of claim)	110.3
eliability of supply and transparency of tariffs index (0–8)	0	Time (hours per year)	199	Quality of judicial processes index (0–18)	8.5
		Total tax and contribution rate (% of profit)	39.3		
egistering property (rank)	122	Postfiling index (0–100)	77.12	Resolving insolvency (rank)	14
TF score for registering property (0–100)	55.38			DTF score for resolving insolvency (0–100)	32.31
rocedures (number)	4			Time (years)	3.0
me (days)	72			Cost (% of estate)	23.0
ost (% of property value)	5.2			Recovery rate (cents on the dollar)	25.2
uality of land administration index (0–30)	4.5			Strength of insolvency framework index (0–16)	6.0
ARAGUAY		Latin America & Caribbean		GNI per capita (US\$)	4,070
se of doing business rank (1–190)	108	Overall distance to frontier (DTF) score (0–100)	59.18	Population	6,725,308
	1.0			T	
arting a business (rank)	146	Getting credit (rank)	122	Trading across borders (rank)	120
F score for starting a business (0–100)	77.52	DTF score for getting credit (0–100)	40.00	DTF score for trading across borders (0–100)	64.0
ocedures (number)	7	Strength of legal rights index (0—12) Depth of credit information index (0—8)	1 7	Time to export	_
me (days)	35			Documentary compliance (hours)	2
ost (% of income per capita)	39.9	Credit bureau coverage (% of adults)	44.6	Border compliance (hours)	12
inimum capital (% of income per capita)	0.0	Credit registry coverage (% of adults)	25.4	Cost to export	13
and in a suith annothing the manufacture (sould)	72	Due to etimo maio enitro imprestante (contro	120	Documentary compliance (US\$)	120
ealing with construction permits (rank) IF score for dealing with construction permits (0–100)		Protecting minority investors (rank) DTF score for protecting minority investors (0–100)	138	Border compliance (US\$)	81
rocedures (number)	70.52	Extent of disclosure index (0–10)	41.67 6	Time to import	3(
ime (days)	14 121	Extent of director liability index (0–10)	5	Documentary compliance (hours) Border compliance (hours)	4
ost (% of warehouse value)	1.6	Ease of shareholder suits index (0–10)	6	Cost to import	4
uilding quality control index (0–15)	8.0	Extent of shareholder rights index (0—10)	3	Documentary compliance (US\$)	13
aliality quality control index (0-15)	0.0	Extent of smaleholder rights index (0–10) Extent of ownership and control index (0–10)	3	Border compliance (US\$)	50
etting electricity (rank)	104	Extent of corporate transparency index (0–10)	2	boraci compilance (054)	301
TF score for getting electricity (0–100)	67.09	Extent of corporate dansparency much (o 10)	2	Enforcing contracts (rank)	7(
	5	Paying taxes (rank)	127	DTF score for enforcing contracts (0–100)	59.7
	67	DTF score for paying taxes (0–100)	63.73	Time (days)	60
	161.6	Payments (number per year)	20	Cost (% of claim)	30.
ime (days)		Time (hours per year)	378	Quality of judicial processes index (0–18)	9.
me (days) ost (% of income per capita)	7		35.0	quality of judicial processes flues (0-10)	9.
ime (days) ost (% of income per capita)	2	Intal tax and contribution rate (% of profit)			
ime (days) ost (% of income per capita) eliability of supply and transparency of tariffs index (0–8)		Total tax and contribution rate (% of profit) Postfiling index (0=100)		Resolving insolvency (rank)	10
rocedures (number) ime (days) ost (% of income per capita) eliability of supply and transparency of tariffs index (0–8) registering property (rank)	75	Postfiling index (0–100)	46.56	Resolving insolvency (rank)	
ime (days) ost (% of income per capita) eliability of supply and transparency of tariffs index (0–8) tegistering property (rank) TF score for registering property (0–100)	75 66.12			DTF score for resolving insolvency (0–100)	41.32 3.0
ime (days) ost (% of income per capita) eliability of supply and transparency of tariffs index (0–8) legistering property (rank) TIF score for registering property (0–100) rocedures (number)	75 66.12 6			DTF score for resolving insolvency (0–100) Time (years)	41.32 3.9
ime (days) ost (% of income per capita) eliability of supply and transparency of tariffs index (0–8) tegistering property (rank) TF score for registering property (0–100)	75 66.12			DTF score for resolving insolvency (0–100)	41.32

✗ Change making it more difficult to do business

				ii iiiakiiiy it ea	sier to do business	
	ERU ase of doing business rank (1–190)	58	Latin America & Caribbean Overall distance to frontier (DTF) score (0–100)	69.45	GNI per capita (US\$) Population	5,950 31,773,839
	tarting a business (rank)	114	Getting credit (rank)	20	Trading across borders (rank)	92
D.	TF score for starting a business (0–100)	83.39	DTF score for getting credit (0–100)	80.00	DTF score for trading across borders (0–100)	71.45
	ocedures (number) me (days)	7 26.5	Strength of legal rights index (0–12) Depth of credit information index (0–8)	8 8	Time to export Documentary compliance (hours)	48
	ost (% of income per capita)	10.0	Credit bureau coverage (% of adults)	100.0	Border compliance (hours)	48
	inimum capital (% of income per capita)	0.0	Credit registry coverage (% of adults)	37.4	Cost to export	
D	ealing with construction permits (rank)	61	Protecting minority investors (rank)	51	Documentary compliance (US\$) Border compliance (US\$)	50 460
	FF score for dealing with construction permits (0–100)	71.90	DTF score for protecting minority investors (0–100)	61.67	Time to import	400
	ocedures (number)	15	Extent of disclosure index (0–10)	9	Documentary compliance (hours)	72
	me (days) ost (% of warehouse value)	188 1.1	Extent of director liability index (0–10) Ease of shareholder suits index (0–10)	6 6	Border compliance (hours) Cost to import	72
	uilding quality control index (0—15)	12.0	Extent of shareholder rights index (0–10)	8	Documentary compliance (US\$)	80
-		63	Extent of ownership and control index (0–10)	3	Border compliance (US\$)	583
	etting electricity (rank) FF score for getting electricity (0—100)	79.01	Extent of corporate transparency index (0–10)	5	Enforcing contracts (rank)	63
	ocedures (number)	5	Paying taxes (rank)	121	DTF score for enforcing contracts (0–100)	60.70
	me (days)	67	DTF score for paying taxes (0–100)	65.81	Time (days)	426
	ost (% of income per capita) eliability of supply and transparency of tariffs index (0–8)	349.6 6	Payments (number per year) Time (hours per year)	9 260	Cost (% of claim) Quality of judicial processes index (0–18)	35.7 8.5
	and the supply and the sparency of terms made (or o)		Total tax and contribution rate (% of profit)	35.6	quanty or judicial processes mack to 107	
	egistering property (rank)	44	Postfiling index (0–100)	19.24	Resolving insolvency (rank)	84
	TF score for registering property (0–100)	74.90			DTF score for resolving insolvency (0–100)	45.69
	ocedures (number) me (days)	5 7.5			Time (years) Cost (% of estate)	3.1 7.0
C	ost (% of property value)	3.3			Recovery rate (cents on the dollar)	29.7
	uality of land administration index (0–30)	17.5			Strength of insolvency framework index (0–16)	9.5
	HILIPPINES		East Asia & Pacific		GNI per capita (US\$)	3,580
Ea	ase of doing business rank (1–190)	113	Overall distance to frontier (DTF) score (0–100)	58.74	Population	103,320,222
	tarting a business (rank)	173	Getting credit (rank)	142	Trading across borders (rank)	99
	TF score for starting a business (0–100)	68.88	DTF score for getting credit (0–100)	30.00	DTF score for trading across borders (0–100)	69.39
	ocedures (number) me (days)	16 28	Strength of legal rights index (0–12) Depth of credit information index (0–8)	1 5	Time to export Documentary compliance (hours)	72
C	ost (% of income per capita)	15.8	Credit bureau coverage (% of adults)	8.0	Border compliance (hours)	42
M	inimum capital (% of income per capita)	3.0	Credit registry coverage (% of adults)	0.0	Cost to export	52
D	ealing with construction permits (rank)	101	Protecting minority investors (rank)	146	Documentary compliance (US\$) Border compliance (US\$)	53 456
	FF score for dealing with construction permits (0—100)	66.84	DTF score for protecting minority investors (0–100)	40.00	Time to import	430
Pr	ocedures (number)	23	Extent of disclosure index (0-10)	2	Documentary compliance (hours)	96
	me (days) ost (% of warehouse value)	122 2.6	Extent of director liability index (0–10) Ease of shareholder suits index (0–10)	3 7	Border compliance (hours) Cost to import	72
	uilding quality control index (0—15)	12.0	Extent of shareholder rights index (0–10)	0	Documentary compliance (US\$)	50
			Extent of ownership and control index (0–10)	5	Border compliance (US\$)	580
	etting electricity (rank) FF score for getting electricity (0—100)	31 84.31	Extent of corporate transparency index (0–10)	7	Enforcing contracts (rank)	149
	ocedures (number)	4	✓ Paying taxes (rank)	105	DTF score for enforcing contracts (0–100)	45.96
Ti	me (days)	37	DTF score for paying taxes (0–100)	69.27	Time (days)	962
	ost (% of income per capita) eliability of supply and transparency of tariffs index (0–8)	25.3 5	Payments (number per year) Time (hours per year)	20 182	Cost (% of claim) Quality of judicial processes index (0–18)	31.0 7.5
I N	enability of supply and transparency of tanns index (0–8)	3	Total tax and contribution rate (% of profit)	42.9	Quality of Judicial processes findex (0—16)	7.5
	egistering property (rank)	114	Postfiling index (0–100)	50.00	Resolving insolvency (rank)	59
	TF score for registering property (0–100) cocedures (number)	57.55 9			DTF score for resolving insolvency (0–100) Time (years)	55.22 2.7
	me (days)	35			Cost (% of estate)	32.0
C	ost (% of property value)	4.3			Recovery rate (cents on the dollar)	21.3
Q	uality of land administration index (0–30)	12.5			Strength of insolvency framework index (0–16)	14.0
	OLAND		OECD high income		GNI per capita (US\$)	12,680
Ea	ase of doing business rank (1–190)	27	Overall distance to frontier (DTF) score (0–100)	77.30	Population	37,948,016
	tarting a business (rank)	120	Getting credit (rank)	29	Trading across borders (rank)	1
	TF score for starting a business (0–100) cocedures (number)	82.78 5	DTF score for getting credit (0–100) Strength of legal rights index (0–12)	75.00 7	DTF score for trading across borders (0–100) Time to export	100.00
	me (days)	37	Depth of credit information index (0–8)	8	Documentary compliance (hours)	1
	ost (% of income per capita)	12.0	Credit bureau coverage (% of adults)	85.7	Border compliance (hours)	0
M	inimum capital (% of income per capita)	10.7	Credit registry coverage (% of adults)	0.0	Cost to export Documentary compliance (US\$)	0
D	ealing with construction permits (rank)	41	Protecting minority investors (rank)	51	Border compliance (US\$)	0
	FF score for dealing with construction permits (0–100)	75.16	DTF score for protecting minority investors (0–100)	61.67	Time to import	
	ocedures (number)	12 153	Extent of disclosure index (0–10) Extent of director liability index (0–10)	7	Documentary compliance (hours) Border compliance (hours)	1 0
	me (days) ost (% of warehouse value)	0.3	Ease of shareholder suits index (0–10)	2 9	Cost to import	U
	uilding quality control index (0–15)	10.0	Extent of shareholder rights index (0-10)	6	Documentary compliance (US\$)	0
c	otting electricity (rank)	54	Extent of ownership and control index (0–10)	5 8	Border compliance (US\$)	0
	etting electricity (rank) FF score for getting electricity (0—100)	81.35	Extent of corporate transparency index (0–10)	ŏ	Enforcing contracts (rank)	55
Pr	ocedures (number)	4	Paying taxes (rank)	51	DTF score for enforcing contracts (0–100)	63.44
	me (days)	122	DTF score for paying taxes (0–100)	79.42	Time (days)	685 10.4
	ost (% of income per capita) eliability of supply and transparency of tariffs index (0–8)	18.6 7	Payments (number per year) Time (hours per year)	7 260	Cost (% of claim) Quality of judicial processes index (0–18)	19.4 10.5
Re	,		Total tax and contribution rate (% of profit)	40.5		
			- 60 1 1 1 1- 1-1	77.20	Resolving insolvency (rank)	22
R	egistering property (rank)	38	Postfiling index (0–100)	77.36		
Re	TF score for registering property (0–100)	76.49 6	Postfiling index (0—100)	77.30	DTF score for resolving insolvency (0–100)	77.71 3.0
Ro D' Pr Ti	TF score for registering property (0–100) ocedures (number) me (days)	76.49 6 33	Postfiling Index (0–100)	//.30	DTF score for resolving insolvency (0–100) Time (years) Cost (% of estate)	77.71 3.0 15.0
Pr Tii	TF score for registering property (0–100) ocedures (number)	76.49 6	Postfiling Index (0–100)	//.30	DTF score for resolving insolvency (0–100) Time (years)	77.71 3.0

X Change making it more difficult to do business

PORTUGAL		OECD high income		GNI per capita (US\$)	19,850
Ease of doing business rank (1–190)	29	Overall distance to frontier (DTF) score (0–100)	76.84	Population	10,324,611
Starting a business (rank)	48	Getting credit (rank)	105	Trading across borders (rank)	1
DTF score for starting a business (0–100)	91.26	DTF score for getting credit (0–100)	45.00	DTF score for trading across borders (0–100)	100.00
Procedures (number) Time (days)	6 5	Strength of legal rights index (0–12) Depth of credit information index (0–8)	2 7	Time to export Documentary compliance (hours)	1
Cost (% of income per capita)	2.1	Credit bureau coverage (% of adults)	7.8	Border compliance (hours)	0
Minimum capital (% of income per capita)	0.0	Credit registry coverage (% of adults)	100.0	Cost to export Documentary compliance (US\$)	0
Dealing with construction permits (rank)	32	Protecting minority investors (rank)	57	Border compliance (US\$)	0
DTF score for dealing with construction permits (0–100)	76.52	DTF score for protecting minority investors (0–100)	60.00	Time to import	
Procedures (number) Time (days)	14 113	Extent of disclosure index (0–10) Extent of director liability index (0–10)	6 5	Documentary compliance (hours) Border compliance (hours)	1
Cost (% of warehouse value)	1.2	Ease of shareholder suits index (0–10)	7	Cost to import	0
Building quality control index (0–15)	11.0	Extent of shareholder rights index (0–10)	4	Documentary compliance (US\$)	0
Getting electricity (rank)	58	Extent of ownership and control index (0–10) Extent of corporate transparency index (0–10)	6 8	Border compliance (US\$)	0
DTF score for getting electricity (0–100)	80.18	Extent of corporate transparency index (0-10)	0	Enforcing contracts (rank)	19
Procedures (number)	7	Paying taxes (rank)	38	DTF score for enforcing contracts (0–100)	71.74
Time (days)	46 36.0	DTF score for paying taxes (0–100) Payments (number per year)	83.75 8	Time (days) Cost (% of claim)	547 17.2
Cost (% of income per capita) Reliability of supply and transparency of tariffs index (0–8)	30.0	Time (hours per year)	243	Quality of judicial processes index (0–18)	12.5
		Total tax and contribution rate (% of profit)	39.8		
Registering property (rank)	28	Postfiling index (0–100)	92.71	Resolving insolvency (rank)	15
DTF score for registering property (0–100) Procedures (number)	80.26			DTF score for resolving insolvency (0–100)	79.67 3.0
Time (days)	1			Time (years) Cost (% of estate)	9.0
Cost (% of property value)	7.3			Recovery rate (cents on the dollar)	63.8
Quality of land administration index (0–30)	21.0			Strength of insolvency framework index (0–16)	14.5
PUERTO RICO (U.S.)		Latin America & Caribbean		GNI per capita (US\$)	29,697
Ease of doing business rank (1–190)	64	Overall distance to frontier (DTF) score (0–100)	68.85	Population	3,411,307
Starting a business (rank)	47	Getting credit (rank)	6	Trading across borders (rank)	64
DTF score for starting a business (0–100) Procedures (number)	91.29 6	DTF score for getting credit (0–100) Strength of legal rights index (0–12)	90.00 11	DTF score for trading across borders (0–100) Time to export	81.86
Time (days)	5.5	Depth of credit information index (0–8)	7	Documentary compliance (hours)	2
Cost (% of income per capita)	0.8	Credit bureau coverage (% of adults)	100.0	Border compliance (hours)	48
Minimum capital (% of income per capita)	0.0	Credit registry coverage (% of adults)	0.0	Cost to export Documentary compliance (US\$)	75
Dealing with construction permits (rank)	138	Protecting minority investors (rank)	108	Border compliance (US\$)	386
DTF score for dealing with construction permits (0–100)	60.17	DTF score for protecting minority investors (0–100)	50.00	Time to import	
Procedures (number)	22 165	Extent of disclosure index (0–10)	7	Documentary compliance (hours)	2 48
Time (days) Cost (% of warehouse value)	6.3	Extent of director liability index (0–10) Ease of shareholder suits index (0–10)	6 8	Border compliance (hours) Cost to import	48
Building quality control index (0–15)	12.0	Extent of shareholder rights index (0-10)	1	Documentary compliance (US\$)	75
Cattle or all attitudes (mail.)	60	Extent of ownership and control index (0–10)	2	Border compliance (US\$)	386
Getting electricity (rank) DTF score for getting electricity (0–100)	69 76.94	Extent of corporate transparency index (0–10)	6	Enforcing contracts (rank)	113
Procedures (number)	5	Paying taxes (rank)	161	DTF score for enforcing contracts (0–100)	54.41
Time (days)	32	DTF score for paying taxes (0–100)	52.42	Time (days)	630
Cost (% of income per capita) Reliability of supply and transparency of tariffs index (0–8)	228.3 4	Payments (number per year) Time (hours per year)	16 218	Cost (% of claim) Quality of judicial processes index (0–18)	30.2 7.0
remaining of supply and dansparency of tarms mack to cy		Total tax and contribution rate (% of profit)	63.4	quality of judicial processes mack (or 10)	
Registering property (rank)	153	Postfiling index (0–100)	13.76	Resolving insolvency (rank)	9
DTF score for registering property (0–100) Procedures (number)	47.19 8			DTF score for resolving insolvency (0–100) Time (years)	84.20 2.5
Time (days)	191			Cost (% of estate)	11.0
Cost (% of property value)	1.0			Recovery rate (cents on the dollar)	CO 4
Quality of land administration index (0–30)	13.5				69.4
	15.5			Strength of insolvency framework index (0–16)	15.0
QATAR		Middle East & North Africa	C4.0C	GNI per capita (US\$)	15.0 67,630
Ease of doing business rank (1–190)	83	Overall distance to frontier (DTF) score (0–100)	64.86	GNI per capita (US\$) Population	67,630 2,569,804
Ease of doing business rank (1–190) Starting a business (rank)	83	Overall distance to frontier (DTF) score (0–100) Getting credit (rank)	133	GNI per capita (USS) Population / Trading across borders (rank)	67,630 2,569,804
Ease of doing business rank (1–190) Starting a business (rank) DTF score for starting a business (0–100)	83 89 86.00	Overall distance to frontier (DTF) score (0–100) Getting credit (rank) DTF score for getting credit (0–100)		GNI per capita (USS) Population Trading across borders (rank) DTF score for trading across borders (0–100)	67,630 2,569,804
Ease of doing business rank (1–190) Starting a business (rank) DTF score for starting a business (0–100) Procedures (number) Time (days)	83 89 86.00 8.5 9	Overall distance to frontier (DTF) score (0–100) Getting credit (rank) DTF score for getting credit (0–100) Strength of legal rights index (0–12) Depth of credit information index (0–8)	133 35.00 1 6	GNI per capita (USS) Population / Trading across borders (rank) DIF score for trading across borders (0–100) Time to export Documentary compliance (hours)	15.0 67,630 2,569,804 90 71.51
Ease of doing business rank (1–190) Starting a business (rank) DTF score for starting a business (0–100) Procedures (number) Time (days) Cost (% of income per capita)	89 86.00 8.5 9 6.7	Overall distance to frontier (DTF) score (0–100) Getting credit (rank) DTF score for getting credit (0–100) Strength of legal rights index (0–12) Depth of credit information index (0–8) Credit bureau coverage (% of adults)	133 35.00 1 6 0.0	GNI per capita (USS) Population / Trading across borders (rank) DTF score for trading across borders (0–100) Time to export Documentary compliance (hours) Border compliance (hours)	15.0 67,630 2,569,804 90 71.51
Ease of doing business rank (1–190) Starting a business (rank) DTF score for starting a business (0–100) Procedures (number) Time (days)	83 89 86.00 8.5 9	Overall distance to frontier (DTF) score (0–100) Getting credit (rank) DTF score for getting credit (0–100) Strength of legal rights index (0–12) Depth of credit information index (0–8)	133 35.00 1 6	GNI per capita (USS) Population / Trading across borders (tank) DTF score for trading across borders (0–100) Time to export Documentary compliance (hours) Border compliance (hours) Cost to export	15.0 67,630 2,569,804 90 71.51 10 25
Ease of doing business rank (1–190) Starting a business (rank) DTF score for starting a business (0–100) Procedures (number) Time (days) Cost (% of income per capita) Minimum capital (% of income per capita) Dealing with construction permits (rank)	83 89 86.00 8.5 9 6.7 0.0	Overall distance to frontier (DTF) score (0–100) Getting credit (rank) DTF score for getting credit (0–100) Strength of legal rights index (0–12) Depth of credit information index (0–8) Credit bureau coverage (% of adults) Credit registry coverage (% of adults) Protecting minority investors (rank)	133 35.00 1 6 0.0 28.1	GNI per capita (US\$) Population / Trading across borders (rank) DTF score for trading across borders (0–100) Time to export Documentary compliance (hours) Border compliance (hours) Cost to export Documentary compliance (US\$) Border compliance (US\$)	15.0 67,630 2,569,804 90 71.51
Ease of doing business rank (1–190) Starting a business (rank) DTF score for starting a business (0–100) Procedures (number) Time (days) Cost (% of income per capita) Minimum capital (% of income per capita) Dealing with construction permits (rank) DTF score for dealing with construction permits (0–100)	83 89 86.00 8.5 9 6.7 0.0	Overall distance to frontier (DTF) score (0–100) Getting credit (rank) DTF score for getting credit (0–100) Strength of legal rights index (0–12) Depth of credit information index (0–8) Credit bureau coverage (% of adults) Credit registry coverage (% of adults) Protecting minority investors (rank) DTF score for protecting minority investors (0–100)	133 35.00 1 6 0.0 28.1 177 26.67	GNI per capita (USS) Population / Trading across borders (rank) DTF score for trading across borders (0–100) Time to export Documentary compliance (hours) Border compliance (hours) Cost to export Documentary compliance (USS) Border compliance (USS) Time to import	15.0 67,630 2,569,804 90 71.51 10 25 150 382
Ease of doing business rank (1–190) Starting a business (rank) DTF score for starting a business (0–100) Procedures (number) Time (days) Cost (% of income per capita) Minimum capital (% of income per capita) Dealing with construction permits (rank) DTF score for dealing with construction permits (0–100) Procedures (number)	83 89 86.00 8.5 9 6.7 0.0	Overall distance to frontier (DTF) score (0–100) Getting credit (rank) DTF score for getting credit (0–100) Strength of legal rights index (0–12) Depth of credit information index (0–8) Credit bureau coverage (% of adults) Credit registry coverage (% of adults) Protecting minority investors (rank) DTF score for protecting minority investors (0–100) Extent of disclosure index (0–10)	133 35.00 1 6 0.0 28.1 177 26.67 2	GNI per capita (USS) Population / Trading across borders (tank) DTF score for trading across borders (0–100) Time to export Documentary compliance (hours) Border compliance (hours) Cost to export Documentary compliance (USS) Border compliance (USS) Time to import Documentary compliance (hours)	15.0 67,630 2,569,804 90 71.51 10 25 150 382
Ease of doing business rank (1–190) Starting a business (rank) DTF score for starting a business (0–100) Procedures (number) Time (days) Cost (% of income per capita) Minimum capital (% of income per capita) Dealing with construction permits (rank) DTF score for dealing with construction permits (0–100) Procedures (number) Time (days) Cost (% of warehouse value)	83 89 86.00 8.5 9 6.7 0.0 19 79.16 16 58 2.0	Overall distance to frontier (DTF) score (0–100) Getting credit (rank) DTF score for getting credit (0–100) Strength of legal rights index (0–12) Depth of credit information index (0–8) Credit bureau coverage (% of adults) Credit registry coverage (% of adults) Protecting minority investors (rank) DTF score for protecting minority investors (0–100) Extent of disclosure index (0–10) Extent of director liability index (0–10) Ease of shareholder suits index (0–10)	133 35.00 1 6 0.0 28.1 177 26.67 2 2 2	GNI per capita (USS) Population / Trading across borders (rank) DTF score for trading across borders (0–100) Time to export Documentary compliance (hours) Border compliance (hours) Cost to export Documentary compliance (US\$) Border compliance (US\$) Time to import Documentary compliance (hours) Border compliance (US\$) Time to import Documentary compliance (hours) Border compliance (hours) Cost to import	15.0 67,630 2,569,804 90 71.51 10 25 150 382 72 48
Ease of doing business rank (1–190) Starting a business (rank) DTF score for starting a business (0–100) Procedures (number) Time (days) Cost (% of income per capita) Minimum capital (% of income per capita) Dealing with construction permits (rank) DTF score for dealing with construction permits (0–100) Procedures (number) Time (days)	83 89 86.00 8.5 9 6.7 0.0	Overall distance to frontier (DTF) score (0–100) Getting credit (rank) DTF score for getting credit (0–100) Strength of legal rights index (0–12) Depth of credit information index (0–8) Credit bureau coverage (% of adults) Credit registry coverage (% of adults) Protecting minority investors (rank) DTF score for protecting minority investors (0–100) Extent of disclosure index (0–10) Extent of director liability index (0–10) Ease of shareholder suits index (0–10) Extent of shareholder rights index (0–10)	133 35.00 1 6 0.0 28.1 177 26.67 2 2 2 4	GNI per capita (US\$) Population / Trading across borders (rank) DTF score for trading across borders (0–100) Time to export Documentary compliance (hours) Border compliance (hours) Cost to export Documentary compliance (US\$) Border compliance (US\$) Time to import Documentary compliance (hours) Cost to import Documentary compliance (hours) Cost to import Documentary compliance (hours) Cost to import Documentary compliance (hours)	15.0 67,630 2,569,804 90 71.51 10 25 150 382 72 48 290
Ease of doing business rank (1–190) Starting a business (rank) DTF score for starting a business (0–100) Procedures (number) Time (days) Cost (% of income per capita) Minimum capital (% of income per capita) Dealing with construction permits (rank) DTF score for dealing with construction permits (0–100) Procedures (number) Time (days) Cost (% of warehouse value)	83 89 86.00 8.5 9 6.7 0.0 19 79.16 16 58 2.0	Overall distance to frontier (DTF) score (0–100) Getting credit (rank) DTF score for getting credit (0–100) Strength of legal rights index (0–12) Depth of credit information index (0–8) Credit bureau coverage (% of adults) Credit registry coverage (% of adults) Protecting minority investors (rank) DTF score for protecting minority investors (0–100) Extent of disclosure index (0–10) Extent of director liability index (0–10) Extent of shareholder suits index (0–10) Extent of shareholder rights index (0–10) Extent of ownership and control index (0–10)	133 35.00 1 6 0.0 28.1 177 26.67 2 2 2	GNI per capita (USS) Population / Trading across borders (rank) DTF score for trading across borders (0–100) Time to export Documentary compliance (hours) Border compliance (hours) Cost to export Documentary compliance (US\$) Border compliance (US\$) Time to import Documentary compliance (hours) Border compliance (US\$) Time to import Documentary compliance (hours) Border compliance (hours) Cost to import	15.0 67,630 2,569,804 90 71.51 10 25 150 382 72 48
Ease of doing business rank (1–190) Starting a business (rank) DTF score for starting a business (0–100) Procedures (number) Time (days) Cost (% of income per capita) Minimum capital (% of income per capita) Dealing with construction permits (rank) DTF score for dealing with construction permits (0–100) Procedures (number) Time (days) Cost (% of warehouse value) Building quality control index (0–15) Getting electricity (rank) DTF score for getting electricity (0–100)	83 89 86.00 8.5 9 6.7 0.0 19 79.16 16 58 2.0 12.0	Overall distance to frontier (DTF) score (0–100) Getting credit (rank) DTF score for getting credit (0–100) Strength of legal rights index (0–12) Depth of credit information index (0–8) Credit bureau coverage (% of adults) Credit registry coverage (% of adults) Protecting minority investors (rank) DTF score for protecting minority investors (0–100) Extent of disclosure index (0–10) Extent of director liability index (0–10) Extent of shareholder sults index (0–10) Extent of shareholder rights index (0–10) Extent of corporate transparency index (0–10)	133 35.00 1 6 0.0 28.1 177 26.67 2 2 2 4 2	GNI per capita (USS) Population / Trading across borders (rank) DTF score for trading across borders (0–100) Time to export Documentary compliance (hours) Cost to export Documentary compliance (USS) Border compliance (USS) Border compliance (USS) Time to import Documentary compliance (hours) Cost to import Documentary compliance (hours) Border compliance (hours) Cost to import Documentary compliance (USS) Border compliance (USS) Border compliance (USS) Enforcing contracts (rank)	15.0 67,630 2,569,804 90 71.51 10 25 150 382 72 48 290 558
Ease of doing business rank (1–190) Starting a business (rank) DTF score for starting a business (0–100) Procedures (number) Time (days) Cost (% of income per capita) Minimum capital (% of income per capita) Dealing with construction permits (rank) DTF score for dealing with construction permits (0–100) Procedures (number) Time (days) Cost (% of warehouse value) Building quality control index (0–15) Getting electricity (rank) DTF score for getting electricity (0–100) Procedures (number)	83 89 86.00 8.5 9 6.7 0.0 19 79.16 16 58 2.0 12.0 65 78.60 4	Overall distance to frontier (DTF) score (0–100) Getting credit (rank) DTF score for getting credit (0–100) Strength of legal rights index (0–12) Depth of credit information index (0–8) Credit bureau coverage (% of adults) Credit registry coverage (% of adults) Protecting minority investors (rank) DTF score for protecting minority investors (0–100) Extent of disclosure index (0–10) Extent of director liability index (0–10) Extent of shareholder rights index (0–10) Extent of swareholder rights index (0–10) Extent of comporate transparency index (0–10) Paying taxes (rank)	133 35.00 1 6 0.00 28.1 177 26.67 2 2 2 4 4 2 4	GNI per capita (USS) Population / Trading across borders (rank) DTF score for trading across borders (0–100) Time to export Documentary compliance (hours) Border compliance (hours) Cost to export Documentary compliance (US\$) Border compliance (US\$) Time to import Documentary compliance (hours) Border compliance (hours) Cost to import Documentary compliance (hours) Border compliance (US\$) Border compliance (US\$) Border compliance (US\$) Border compliance (US\$)	15.0 67,630 2,569,804 90 71.51 10 25 150 382 72 48 290 558 123 52.79
Ease of doing business rank (1–190) Starting a business (rank) DTF score for starting a business (0–100) Procedures (number) Time (days) Cost (% of income per capita) Minimum capital (% of income per capita) Dealing with construction permits (rank) DTF score for dealing with construction permits (0–100) Procedures (number) Time (days) Cost (% of warehouse value) Building quality control index (0–15) Getting electricity (rank) DTF score for getting electricity (0–100) Procedures (number) Time (days)	83 89 86.00 8.5 9 6.7 0.0 19 79.16 16 58 2.0 12.0 65 78.60 4 90	Overall distance to frontier (DTF) score (0–100) Getting credit (rank) DTF score for getting credit (0–100) Strength of legal rights index (0–12) Depth of credit information index (0–8) Credit bureau coverage (% of adults) Credit registry coverage (% of adults) Protecting minority investors (rank) DTF score for protecting minority investors (0–100) Extent of director liability index (0–10) Extent of director liability index (0–10) Extent of shareholder suits index (0–10) Extent of swowership and control index (0–10) Extent of convership and control index (0–10) Extent of corporate transparency index (0–10) Paying taxes (rank) DTF score for paying taxes (0–100)	133 35.00 1 6 0.0 28.1 177 26.67 2 2 2 4 4 2 4 1 99.44	GNI per capita (USS) Population / Trading across borders (rank) DTF score for trading across borders (0–100) Time to export Documentary compliance (hours) Border compliance (hours) Cost to export Documentary compliance (US\$) Brime to import Documentary compliance (hours) Border compliance (hours) Cost to import Documentary compliance (hours) Border compliance (hours) Cost to import Documentary compliance (US\$) Border compliance (US\$)	15.0 67,630 2,569,804 90 71.51 10 25 150 382 72 48 290 558 123 52.79 570
Ease of doing business rank (1–190) Starting a business (rank) DTF score for starting a business (0–100) Procedures (number) Time (days) Cost (% of income per capita) Minimum capital (% of income per capita) Dealing with construction permits (rank) DTF score for dealing with construction permits (0–100) Procedures (number) Time (days) Cost (% of warehouse value) Building quality control index (0–15) Getting electricity (rank) DTF score for getting electricity (0–100) Procedures (number)	83 89 86.00 8.5 9 6.7 0.0 19 79.16 16 58 2.0 12.0 65 78.60 4	Overall distance to frontier (DTF) score (0–100) Getting credit (rank) DTF score for getting credit (0–100) Strength of legal rights index (0–12) Depth of credit information index (0–8) Credit bureau coverage (% of adults) Credit registry coverage (% of adults) Protecting minority investors (rank) DTF score for protecting minority investors (0–100) Extent of disclosure index (0–10) Extent of disclosure index (0–10) Extent of disrector liability index (0–10) Extent of ownership and control index (0–10) Extent of covership and control index (0–10) Extent of corporate transparency index (0–10) Paying taxes (rank) DTF score for paying taxes (0–100) Payments (number per year) Time (hours per year)	133 35.00 1 6 0.0 28.1 177 26.67 2 2 2 2 4 4 2 4 1 99.44 4	GNI per capita (USS) Population / Trading across borders (rank) DTF score for trading across borders (0–100) Time to export Documentary compliance (hours) Border compliance (hours) Cost to export Documentary compliance (US\$) Border compliance (US\$) Time to import Documentary compliance (hours) Border compliance (hours) Cost to import Documentary compliance (hours) Border compliance (US\$) Border compliance (US\$) Border compliance (US\$) Border compliance (US\$)	15.0 67,630 2,569,804 90 71.51 10 25 150 382 72 48 290 558 123 52.79
Ease of doing business rank (1–190) Starting a business (rank) DTF score for starting a business (0–100) Procedures (number) Time (days) Cost (% of income per capita) Minimum capital (% of income per capita) Dealing with construction permits (rank) DTF score for dealing with construction permits (0–100) Procedures (number) Time (days) Cost (% of warehouse value) Building quality control index (0–15) Getting electricity (rank) DTF score for getting electricity (0–100) Procedures (number) Time (days) Cost (% of income per capita) Reliability of supply and transparency of tariffs index (0–8)	83 89 86.00 8.5 9 6.7 0.0 19 79.16 16 58 2.0 12.0 65 78.60 4 90 11.7 5	Overall distance to frontier (DTF) score (0–100) Getting credit (rank) DTF score for getting credit (0–100) Strength of legal rights index (0–12) Depth of credit information index (0–8) Credit bureau coverage (% of adults) Credit registry coverage (% of adults) Protecting minority investors (rank) DTF score for protecting minority investors (0–100) Extent of disclosure index (0–10) Extent of director liability index (0–10) Extent of shareholder suits index (0–10) Extent of shareholder rights index (0–10) Extent of swareship and control index (0–10) Extent of corporate transparency index (0–10) Paying taxes (rank) DTF score for paying taxes (0–100) Payments (number per year) Time (hours per year) Total tax and contribution rate (% of profit)	133 35.00 1 6 0.0 28.1 177 26.67 2 2 2 4 4 2 2 4 1 99.44 4 41 11.3	GNI per capita (USS) Population / Trading across borders (rank) DTF score for trading across borders (0–100) Time to export Documentary compliance (hours) Border compliance (hours) Cost to export Documentary compliance (USS) Border compliance (USS) Time to import Documentary compliance (hours) Cost to import Documentary compliance (hours) Cost to import Documentary compliance (USS) Border compliance (USS) Border compliance (USS) Enforcing contracts (rank) DTF score for enforcing contracts (0–100) Time (days) Cost (% of claim) Quality of judicial processes index (0–18)	15.0 67,630 2,569,804 90 71.51 10 25 150 382 72 48 290 558 123 52,79 570 21.6 3.5
Ease of doing business rank (1–190) Starting a business (rank) DTF score for starting a business (0–100) Procedures (number) Time (days) Cost (% of income per capita) Minimum capital (% of income per capita) Dealing with construction permits (rank) DTF score for dealing with construction permits (0–100) Procedures (number) Time (days) Cost (% of warehouse value) Building quality control index (0–15) Getting electricity (rank) DTF score for getting electricity (0–100) Procedures (number) Time (days) Cost (% of income per capita) Reliability of supply and transparency of tariffs index (0–8) Registering property (rank)	83 89 86.00 8.5 9 6.7 0.0 19 79.16 16 58 2.0 12.0 65 78.60 4 90 11.7 5	Overall distance to frontier (DTF) score (0–100) Getting credit (rank) DTF score for getting credit (0–100) Strength of legal rights index (0–12) Depth of credit information index (0–8) Credit bureau coverage (% of adults) Credit registry coverage (% of adults) Protecting minority investors (rank) DTF score for protecting minority investors (0–100) Extent of disclosure index (0–10) Extent of disclosure index (0–10) Extent of disrector liability index (0–10) Extent of ownership and control index (0–10) Extent of covership and control index (0–10) Extent of corporate transparency index (0–10) Paying taxes (rank) DTF score for paying taxes (0–100) Payments (number per year) Time (hours per year)	133 35.00 1 6 0.0 28.1 177 26.67 2 2 2 2 4 4 2 4 1 99.44 4	GNI per capita (USS) Population / Trading across borders (rank) DTF score for trading across borders (0–100) Time to export Documentary compliance (hours) Border compliance (hours) Cost to export Documentary compliance (US\$) Border compliance (US\$) Time to import Documentary compliance (hours) Border compliance (hours) Cost to import Documentary compliance (US\$) Border compliance (US\$) Cost (of inport in contracts (rank) DTF score for enforcing contracts (0–100) Time (days) Cost (% of claim) Quality of judicial processes index (0–18) Resolving insolvency (rank)	15.0 67,630 2,569,804 90 71.51 10 25 150 382 72 48 290 558 123 52.79 570 21.6 3.5
Ease of doing business rank (1–190) Starting a business (rank) DTF score for starting a business (0–100) Procedures (number) Time (days) Cost (% of income per capita) Minimum capital (% of income per capita) Dealing with construction permits (rank) DTF score for dealing with construction permits (0–100) Procedures (number) Time (days) Cost (% of warehouse value) Building quality control index (0–15) Getting electricity (rank) DTF score for getting electricity (0–100) Procedures (number) Time (days) Cost (% of income per capita) Reliability of supply and transparency of tariffs index (0–8) Registering property (rank) DTF score for registering property (0–100) Procedures (number)	83 89 86.00 8.5 9 6.7 0.0 19 79.16 16 58 2.0 12.0 65 78.60 4 90 11.7 5	Overall distance to frontier (DTF) score (0–100) Getting credit (rank) DTF score for getting credit (0–100) Strength of legal rights index (0–12) Depth of credit information index (0–8) Credit bureau coverage (% of adults) Credit registry coverage (% of adults) Protecting minority investors (rank) DTF score for protecting minority investors (0–100) Extent of disclosure index (0–10) Extent of director liability index (0–10) Extent of shareholder suits index (0–10) Extent of shareholder rights index (0–10) Extent of swareship and control index (0–10) Extent of corporate transparency index (0–10) Paying taxes (rank) DTF score for paying taxes (0–100) Payments (number per year) Time (hours per year) Total tax and contribution rate (% of profit)	133 35.00 1 6 0.0 28.1 177 26.67 2 2 2 4 4 2 2 4 1 99.44 4 41 11.3	GNI per capita (USS) Population / Trading across borders (rank) DTF score for trading across borders (0–100) Time to export Documentary compliance (hours) Border compliance (hours) Cost to export Documentary compliance (USS) Border compliance (USS) Time to import Documentary compliance (hours) Cost to import Documentary compliance (hours) Border compliance (USS) Enforcing contracts (rank) DTF score for enforcing contracts (0–100) Time (days) Cost (% of claim) Quality of judicial processes index (0–18) Resolving insolvency (rank) DTF score for resolving insolvency (0–100) Time (years)	15.0 67,630 2,569,804 90 71.51 10 25 150 382 72 48 290 558 123 52.79 570 21.6 3.5 116 38.41 2.8
Ease of doing business rank (1–190) Starting a business (rank) DTF score for starting a business (0–100) Procedures (number) Time (days) Cost (% of income per capita) Minimum capital (% of income per capita) Dealing with construction permits (rank) DTF score for dealing with construction permits (0–100) Procedures (number) Time (days) Cost (% of warehouse value) Building quality control index (0–15) Getting electricity (rank) DTF score for getting electricity (0–100) Procedures (number) Time (days) Cost (% of income per capita) Reliability of supply and transparency of tariffs index (0–8) Registering property (rank) DTF score for registering property (0–100) Procedures (number) Time (days)	83 89 86.00 8.5 9 6.7 0.0 19 79.16 16 58 2.0 12.0 65 78.60 4 90 11.7 5 26 81.06 7 13	Overall distance to frontier (DTF) score (0–100) Getting credit (rank) DTF score for getting credit (0–100) Strength of legal rights index (0–12) Depth of credit information index (0–8) Credit bureau coverage (% of adults) Credit registry coverage (% of adults) Protecting minority investors (rank) DTF score for protecting minority investors (0–100) Extent of disclosure index (0–10) Extent of director liability index (0–10) Extent of shareholder suits index (0–10) Extent of shareholder rights index (0–10) Extent of swareship and control index (0–10) Extent of corporate transparency index (0–10) Paying taxes (rank) DTF score for paying taxes (0–100) Payments (number per year) Time (hours per year) Total tax and contribution rate (% of profit)	133 35.00 1 6 0.0 28.1 177 26.67 2 2 2 4 4 2 2 4 1 99.44 4 41 11.3	GNI per capita (USS) Population / Trading across borders (rank) DTF score for trading across borders (0–100) Time to export Documentary compliance (hours) Border compliance (hours) Cost to export Documentary compliance (US\$) Border compliance (US\$) Time to import Documentary compliance (hours) Border compliance (hours) Cost to import Documentary compliance (US\$) Border compliance (US\$) DTF score for enforcing contracts (0–100) Time (years) Time (years) Time (years) Cost (% of estate)	15.0 67,630 2,569,804 90 71.51 10 25 150 382 72 48 290 558 123 52.79 570 21.6 3.5 116 38.41 2.8 22.0
Ease of doing business rank (1–190) Starting a business (rank) DTF score for starting a business (0–100) Procedures (number) Time (days) Cost (% of income per capita) Minimum capital (% of income per capita) Dealing with construction permits (rank) DTF score for dealing with construction permits (0–100) Procedures (number) Time (days) Cost (% of warehouse value) Building quality control index (0–15) Getting electricity (rank) DTF score for getting electricity (0–100) Procedures (number) Time (days) Cost (% of income per capita) Reliability of supply and transparency of tariffs index (0–8) Registering property (rank) DTF score for registering property (0–100) Procedures (number)	83 89 86.00 8.5 9 6.7 0.0 19 79.16 16 58 2.0 12.0 65 78.60 4 90 11.7 5	Overall distance to frontier (DTF) score (0–100) Getting credit (rank) DTF score for getting credit (0–100) Strength of legal rights index (0–12) Depth of credit information index (0–8) Credit bureau coverage (% of adults) Credit registry coverage (% of adults) Protecting minority investors (rank) DTF score for protecting minority investors (0–100) Extent of disclosure index (0–10) Extent of director liability index (0–10) Extent of shareholder suits index (0–10) Extent of shareholder rights index (0–10) Extent of swareship and control index (0–10) Extent of corporate transparency index (0–10) Paying taxes (rank) DTF score for paying taxes (0–100) Payments (number per year) Time (hours per year) Total tax and contribution rate (% of profit)	133 35.00 1 6 0.0 28.1 177 26.67 2 2 2 4 4 2 2 4 1 99.44 4 41 11.3	GNI per capita (USS) Population / Trading across borders (rank) DTF score for trading across borders (0–100) Time to export Documentary compliance (hours) Border compliance (hours) Cost to export Documentary compliance (USS) Border compliance (USS) Time to import Documentary compliance (hours) Cost to import Documentary compliance (hours) Border compliance (USS) Enforcing contracts (rank) DTF score for enforcing contracts (0–100) Time (days) Cost (% of claim) Quality of judicial processes index (0–18) Resolving insolvency (rank) DTF score for resolving insolvency (0–100) Time (years)	15.0 67,630 2,569,804 90 71.51 10 25 150 382 72 48 290 558 123 52.79 570 21.6 3.5 116 38.41 2.8

✗ Change making it more difficult to do business

	ROMANIA Ease of doing business rank (1–190)	45		Europe & Central Asia Overall distance to frontier (DTF) score (0–100)	72.87		GNI per capita (US\$) Population	9,470 19,705,301
	Starting a business (rank)	64		Getting credit (rank)	20		Trading across borders (rank)	13,703,301
	DTF score for starting a business (0–100)	89.67		DTF score for getting credit (0–100)	80.00		DTF score for trading across borders (0–100)	100.00
	Procedures (number)	6		Strength of legal rights index (0-12)	9		Time to export	
	Time (days)	12		Depth of credit information index (0–8)	7		Documentary compliance (hours)	1
	Cost (% of income per capita) Minimum capital (% of income per capita)	0.4 0.5		Credit bureau coverage (% of adults) Credit registry coverage (% of adults)	54.8 17.3		Border compliance (hours) Cost to export	0
	willimian capital (% of income per capita)	0.5		Credit registry coverage (70 or addits)	17.3		Documentary compliance (US\$)	0
	Dealing with construction permits (rank)	150		Protecting minority investors (rank)	57		Border compliance (US\$)	0
	DTF score for dealing with construction permits (0–100)	58.13		DTF score for protecting minority investors (0–100)	60.00		Time to import	
	Procedures (number) Time (days)	24 260		Extent of disclosure index (0–10) Extent of director liability index (0–10)	9 4		Documentary compliance (hours) Border compliance (hours)	1 0
	Cost (% of warehouse value)	2.1		Ease of shareholder suits index (0–10)	5		Cost to import	U
	Building quality control index (0–15)	13.0		Extent of shareholder rights index (0–10)	6		Documentary compliance (US\$)	0
				Extent of ownership and control index (0-10)	5		Border compliance (US\$)	0
	Getting electricity (rank)	147		Extent of corporate transparency index (0–10)	7			
	DTF score for getting electricity (0–100) Procedures (number)	53.34 9		Paying taxes (rank)	42		Enforcing contracts (rank) DTF score for enforcing contracts (0–100)	72.25
	Time (days)	174		DTF score for paying taxes (0–100)	80.86		Time (days)	512
	Cost (% of income per capita)	510.9		Payments (number per year)	14		Cost (% of claim)	25.8
	Reliability of supply and transparency of tariffs index (0-8)	7		Time (hours per year)	163		Quality of judicial processes index (0–18)	14.0
	5	45		Total tax and contribution rate (% of profit)	38.4		5 1: : 1 ()	5.4
~	Registering property (rank)	45		Postfiling index (0–100)	76.82		Resolving insolvency (rank)	51
	DTF score for registering property (0–100)	74.70 6					DTF score for resolving insolvency (0–100)	59.78
	Procedures (number) Time (days)	16					Time (years) Cost (% of estate)	3.3 10.5
	Cost (% of property value)	1.4					Recovery rate (cents on the dollar)	35.6
	Quality of land administration index (0–30)	17.0					Strength of insolvency framework index (0–16)	13.0
	RUSSIAN FEDERATION			Europe & Central Asia			GNI per capita (US\$)	9,720
	Ease of doing business rank (1–190)	35		Overall distance to frontier (DTF) score (0–100)	75.50		Population	144,342,396
	Starting a business (rank)	28	~	Getting credit (rank)	29	V	Trading across borders (rank)	100
	DTF score for starting a business (0–100)	93.03	•	DTF score for getting credit (0–100)	75.00	Ť	DTF score for trading across borders (0–100)	69.20
	Procedures (number)	4		Strength of legal rights index (0–12)	8		Time to export	
	Time (days)	10.1		Depth of credit information index (0–8)	7		Documentary compliance (hours)	25.4
	Cost (% of income per capita) Minimum capital (% of income per capita)	1.1 0.0		Credit bureau coverage (% of adults)	81.8		Border compliance (hours)	72
	Minimum Capital (% of Income per Capita)	0.0		Credit registry coverage (% of adults)	0.0		Cost to export Documentary compliance (US\$)	92
	Dealing with construction permits (rank)	115		Protecting minority investors (rank)	51		Border compliance (US\$)	665
	DTF score for dealing with construction permits (0–100)	65.25		DTF score for protecting minority investors (0–100)	61.67		Time to import	
	Procedures (number)	14.4		Extent of disclosure index (0-10)	6		Documentary compliance (hours)	42.5
	Time (days)	239.4		Extent of director liability index (0–10)	2		Border compliance (hours)	38.6
	Cost (% of warehouse value) Building quality control index (0–15)	1.3 10.0		Ease of shareholder suits index (0–10) Extent of shareholder rights index (0–10)	7 9		Cost to import Documentary compliance (US\$)	152.5
	Building quality control index (0–13)	10.0		Extent of shareholder rights index (0–10) Extent of ownership and control index (0–10)	5		Border compliance (US\$)	587.5
	Getting electricity (rank)	10		Extent of corporate transparency index (0–10)	8		border compliance (05\$)	307.3
	DTF score for getting electricity (0–100)	92.81					Enforcing contracts (rank)	18
	Procedures (number)	3		Paying taxes (rank)	52		DTF score for enforcing contracts (0–100)	72.18
	Time (days)	83 41.5		DTF score for paying taxes (0–100)	79.29 7		Time (days)	337 16.5
	Cost (% of income per capita) Reliability of supply and transparency of tariffs index (0–8)	41.5		Payments (number per year) Time (hours per year)	168		Cost (% of claim) Quality of judicial processes index (0–18)	9.5
	reliability of supply and transparency of tanns mack (o o)	· ·		Total tax and contribution rate (% of profit)	47.5		quality of Judicial processes mack (o 10)	5.5
V	Registering property (rank)	12		Postfiling index (0–100)	73.14		Resolving insolvency (rank)	54
	DTF score for registering property (0–100)	88.72					DTF score for resolving insolvency (0–100)	57.83
	Procedures (number)	4					Time (years)	2.0
	Time (days) Cost (% of property value)	13 0.2					Cost (% of estate) Recovery rate (cents on the dollar)	9.0 40.7
	Quality of land administration index (0–30)	26.0					Strength of insolvency framework index (0–16)	11.5
		20.0		Cub Cabanan Africa				
	RWANDA Ease of doing business rank (1–190)	41		Sub-Saharan Africa Overall distance to frontier (DTF) score (0–100)	73.40		GNI per capita (US\$) Population	700 11,917,508
							•	
	Starting a business (rank)	78					Trading across borders (rank)	87
				Getting credit (rank)	6			
	DTF score for starting a business (0–100)	87.66		DTF score for getting credit (0–100)	90.00		DTF score for trading across borders (0–100)	72.44
	Procedures (number)	87.66 5		DTF score for getting credit (0–100) Strength of legal rights index (0–12)	90.00 10		Time to export	72.44
		87.66		DTF score for getting credit (0–100)	90.00			
	Procedures (number) Time (days)	87.66 5 4		DTF score for getting credit (0–100) Strength of legal rights index (0–12) Depth of credit information index (0–8)	90.00 10 8		Time to export Documentary compliance (hours) Border compliance (hours) Cost to export	72.44 42
	Procedures (number) Time (days) Cost (% of income per capita) Minimum capital (% of income per capita)	87.66 5 4 44.6 0.0		DTF score for getting credit (0–100) Strength of legal rights index (0–12) Depth of credit information index (0–8) Credit bureau coverage (% of adults) Credit registry coverage (% of adults)	90.00 10 8 19.5 8.2		Time to export Documentary compliance (hours) Border compliance (hours) Cost to export Documentary compliance (US\$)	72.44 42 97 110
~	Procedures (number) Time (days) Cost (% of income per capita) Minimum capital (% of income per capita) Dealing with construction permits (rank)	87.66 5 4 44.6 0.0	,	DTF score for getting credit (0–100) Strength of legal rights index (0–12) Depth of credit information index (0–8) Credit bureau coverage (% of adults) Credit registry coverage (% of adults) Protecting minority investors (rank)	90.00 10 8 19.5 8.2		Time to export Documentary compliance (hours) Border compliance (hours) Cost to export Documentary compliance (US\$) Border compliance (US\$)	72.44 42 97
~	Procedures (number) Time (days) Cost (% of income per capita) Minimum capital (% of income per capita) Dealing with construction permits (rank) DTF score for dealing with construction permits (0–100)	87.66 5 4 44.6 0.0	V	DTF score for getting credit (0–100) Strength of legal rights index (0–12) Depth of credit information index (0–8) Credit bureau coverage (% of adults) Credit registry coverage (% of adults) Protecting minority investors (rank) DTF score for protecting minority investors (0–100)	90.00 10 8 19.5 8.2 16 73.33		Time to export Documentary compliance (hours) Border compliance (hours) Cost to export Documentary compliance (US\$) Border compliance (US\$) Time to import	72.44 42 97 110 183
V	Procedures (number) Time (days) Cost (% of income per capita) Minimum capital (% of income per capita) Dealing with construction permits (rank)	87.66 5 4 44.6 0.0	~	DTF score for getting credit (0–100) Strength of legal rights index (0–12) Depth of credit information index (0–8) Credit bureau coverage (% of adults) Credit registry coverage (% of adults) Protecting minority investors (rank) DTF score for protecting minority investors (0–100) Extent of disclosure index (0–10)	90.00 10 8 19.5 8.2		Time to export Documentary compliance (hours) Border compliance (hours) Cost to export Documentary compliance (US\$) Border compliance (US\$)	72.44 42 97 110
V	Procedures (number) Time (days) Cost (% of income per capita) Minimum capital (% of income per capita) Dealing with construction permits (rank) DTF score for dealing with construction permits (0–100) Procedures (number) Time (days) Cost (% of warehouse value)	87.66 5 4 44.6 0.0 112 65.56 15	V	DTF score for getting credit (0–100) Strength of legal rights index (0–12) Depth of credit information index (0–8) Credit bureau coverage (% of adults) Credit registry coverage (% of adults) Protecting minority investors (rank) DTF score for protecting minority investors (0–100) Extent of disclosure index (0–10) Extent of director liability index (0–10) Ease of shareholder suits index (0–10)	90.00 10 8 19.5 8.2 16 73.33 7 9		Time to export Documentary compliance (hours) Border compliance (hours) Cost to export Documentary compliance (US\$) Border compliance (US\$) Time to import Documentary compliance (hours) Border compliance (hours) Cost to import	72.44 42 97 110 183 48
~	Procedures (number) Time (days) Cost (% of income per capita) Minimum capital (% of income per capita) Dealing with construction permits (rank) DTF score for dealing with construction permits (0–100) Procedures (number) Time (days)	87.66 5 4 44.6 0.0 112 65.56 15 113	~	DTF score for getting credit (0–100) Strength of legal rights index (0–12) Depth of credit information index (0–8) Credit bureau coverage (% of adults) Credit registry coverage (% of adults) Protecting minority investors (rank) DTF score for protecting minority investors (0–100) Extent of disclosure index (0–10) Extent of director liability index (0–10) Ease of shareholder suits index (0–10) Extent of shareholder rights index (0–10)	90.00 10 8 19.5 8.2 16 73.33 7 9 5		Time to export Documentary compliance (hours) Border compliance (hours) Cost to export Documentary compliance (US\$) Border compliance (US\$) Time to import Documentary compliance (hours) Border compliance (hours) Cost to import Documentary compliance (hours) Cost to import Documentary compliance (US\$)	72.44 42 97 110 183 48 86
~	Procedures (number) Time (days) Cost (% of income per capita) Minimum capital (% of income per capita) Dealing with construction permits (rank) DTF score for dealing with construction permits (0–100) Procedures (number) Time (days) Cost (% of warehouse value) Building quality control index (0–15)	87.66 5 4 44.6 0.0 112 65.56 15 113 13.2 14.0	V	DTF score for getting credit (0–100) Strength of legal rights index (0–12) Depth of credit information index (0–8) Credit bureau coverage (% of adults) Credit registry coverage (% of adults) Protecting minority investors (rank) DTF score for protecting minority investors (0–100) Extent of disclosure index (0–10) Exent of director liability index (0–10) Extent of shareholder suits index (0–10) Extent of shareholder rights index (0–10) Extent of shareholder rights index (0–10) Extent of ownership and control index (0–10)	90.00 10 8 19.5 8.2 16 73.33 7 9 5 8		Time to export Documentary compliance (hours) Border compliance (hours) Cost to export Documentary compliance (US\$) Border compliance (US\$) Time to import Documentary compliance (hours) Border compliance (hours) Cost to import	72.44 42 97 110 183 48 86
~	Procedures (number) Time (days) Cost (% of income per capita) Minimum capital (% of income per capita) Dealing with construction permits (rank) DTF score for dealing with construction permits (0–100) Procedures (number) Time (days) Cost (% of warehouse value) Building quality control index (0–15) Getting electricity (rank)	87.66 5 4 44.6 0.0 112 65.56 15 113 13.2 14.0	V	DTF score for getting credit (0–100) Strength of legal rights index (0–12) Depth of credit information index (0–8) Credit bureau coverage (% of adults) Credit registry coverage (% of adults) Protecting minority investors (rank) DTF score for protecting minority investors (0–100) Extent of disclosure index (0–10) Extent of director liability index (0–10) Ease of shareholder suits index (0–10) Extent of shareholder rights index (0–10)	90.00 10 8 19.5 8.2 16 73.33 7 9 5	V	Time to export Documentary compliance (hours) Border compliance (hours) Cost to export Documentary compliance (US\$) Border compliance (US\$) Time to import Documentary compliance (hours) Border compliance (hours) Cost to import Documentary compliance (US\$) Border compliance (US\$)	72.44 42 97 110 183 48 86 121 282
V	Procedures (number) Time (days) Cost (% of income per capita) Minimum capital (% of income per capita) Dealing with construction permits (rank) DTF score for dealing with construction permits (0–100) Procedures (number) Time (days) Cost (% of warehouse value) Building quality control index (0–15)	87.66 5 4 44.6 0.0 112 65.56 15 113 13.2 14.0	V	DTF score for getting credit (0–100) Strength of legal rights index (0–12) Depth of credit information index (0–8) Credit bureau coverage (% of adults) Credit registry coverage (% of adults) Protecting minority investors (rank) DTF score for protecting minority investors (0–100) Extent of disclosure index (0–10) Exent of director liability index (0–10) Extent of shareholder suits index (0–10) Extent of shareholder rights index (0–10) Extent of shareholder rights index (0–10) Extent of ownership and control index (0–10)	90.00 10 8 19.5 8.2 16 73.33 7 9 5 8	~	Time to export Documentary compliance (hours) Border compliance (hours) Cost to export Documentary compliance (US\$) Border compliance (US\$) Time to import Documentary compliance (hours) Border compliance (hours) Cost to import Documentary compliance (hours) Cost to import Documentary compliance (US\$)	72.44 42 97 110 183 48 86
~	Procedures (number) Time (days) Dealing with construction permits (rank) DTF score for dealing with construction permits (0–100) Procedures (number) Time (days) Cost (% of warehouse value) Building quality control index (0–15) Getting electricity (rank) DTF score for getting electricity (0–100) Procedures (number)	87.66 5 4 44.6 0.0 112 65.56 15 113 13.2 14.0 119 60.69 4 34		DTF score for getting credit (0–100) Strength of legal rights index (0–12) Depth of credit information index (0–8) Credit bureau coverage (% of adults) Credit registry coverage (% of adults) Protecting minority investors (rank) DTF score for protecting minority investors (0–100) Extent of disclosure index (0–10) Extent of director liability index (0–10) Extent of shareholder suits index (0–10) Extent of shareholder rights index (0–10) Extent of ownership and control index (0–10) Extent of corporate transparency index (0–10) Paying taxes (rank) DTF score for paying taxes (0–100)	90.00 10 8 19.5 8.2 16 73.33 7 9 5 8 8 7	V	Time to export Documentary compliance (hours) Border compliance (hours) Cost to export Documentary compliance (US\$) Border compliance (US\$) Time to import Documentary compliance (hours) Border compliance (hours) Border compliance (hours) Cost to import Documentary compliance (US\$) Border compliance (US\$) Border compliance (US\$) Border compliance (US\$)	72.44 42 97 110 183 48 86 121 282 85 58.62 230
~	Procedures (number) Time (days) Cost (% of income per capita) Minimum capital (% of income per capita) Dealing with construction permits (rank) DTF score for dealing with construction permits (0–100) Procedures (number) Time (days) Cost (% of warehouse value) Building quality control index (0–15) Getting electricity (rank) DTF score for getting electricity (0–100) Procedures (number) Time (days) Cost (% of income per capita)	87.66 5 4 44.6 0.0 112 65.56 15 113 13.2 14.0 119 60.69 4 34 2,722.6		DTF score for getting credit (0–100) Strength of legal rights index (0–12) Depth of credit information index (0–8) Credit bureau coverage (% of adults) Credit pureau coverage (% of adults) Protecting minority investors (rank) DTF score for protecting minority investors (0–100) Extent of disclosure index (0–10) Extent of director liability index (0–10) Extent of shareholder suits index (0–10) Extent of ownership and control index (0–10) Extent of corporate transparency index (0–10) Paying taxes (rank) DTF score for paying taxes (0–100) Payments (number per year)	90.00 10 8 19.5 8.2 16 73.33 7 9 5 8 8 7	~	Time to export Documentary compliance (hours) Border compliance (hours) Cost to export Documentary compliance (US\$) Border compliance (US\$) Time to import Documentary compliance (hours) Border compliance (hours) Cost to import Documentary compliance (hours) Border compliance (US\$) Border compliance (US\$) Border compliance (US\$) Cost fo import Cost f	72.44 42 97 110 183 48 86 121 282 85 58.62 230 82.7
•	Procedures (number) Time (days) Dealing with construction permits (rank) DTF score for dealing with construction permits (0–100) Procedures (number) Time (days) Cost (% of warehouse value) Building quality control index (0–15) Getting electricity (rank) DTF score for getting electricity (0–100) Procedures (number)	87.66 5 4 44.6 0.0 112 65.56 15 113 13.2 14.0 119 60.69 4 34		DTF score for getting credit (0–100) Strength of legal rights index (0–12) Depth of credit information index (0–8) Credit bureau coverage (% of adults) Credit registry coverage (% of adults) Protecting minority investors (rank) DTF score for protecting minority investors (0–100) Extent of disclosure index (0–10) Extent of disclosure index (0–10) Extent of sareholder rights index (0–10) Extent of owareholder rights index (0–10) Extent of owareholder index (0–10) Extent of overship and control index (0–10) Extent of soreholder index (0–10) Extent of corporate transparency index (0–10) Paying taxes (rank) DTF score for paying taxes (0–100) Payments (number per year) Time (hours per year)	90.00 10 8 19.5 8.2 16 73.33 7 9 5 8 8 7	V	Time to export Documentary compliance (hours) Border compliance (hours) Cost to export Documentary compliance (US\$) Border compliance (US\$) Time to import Documentary compliance (hours) Border compliance (hours) Border compliance (hours) Cost to import Documentary compliance (US\$) Border compliance (US\$) Border compliance (US\$) Border compliance (US\$)	72.44 42 97 110 183 48 86 121 282 85 58.62 230
•	Procedures (number) Time (days) Dealing with construction permits (rank) DTF score for dealing with construction permits (0–100) Procedures (number) Time (days) Cost (% of warehouse value) Building quality control index (0–15) Getting electricity (rank) DTF score for getting electricity (0–100) Procedures (number) Time (days) Cost (% of income per capita) Reliability of supply and transparency of tariffs index (0–8)	87.66 5 4 44.6 0.0 112 65.56 15 113 13.2 14.0 119 60.69 4 34 2,722.6		DTF score for getting credit (0–100) Strength of legal rights index (0–12) Depth of credit information index (0–8) Credit bureau coverage (% of adults) Credit registry coverage (% of adults) Protecting minority investors (rank) DTF score for protecting minority investors (0–100) Extent of disclosure index (0–10) Extent of director liability index (0–10) Extent of shareholder suits index (0–10) Extent of shareholder rights index (0–10) Extent of convership and control index (0–10) Extent of convership and control index (0–10) Extent of convership and control index (0–10) Paying taxes (rank) DTF score for paying taxes (0–100) Payments (number per year) Time (hours per year) Total tax and contribution rate (% of profit)	90.00 10 8 19.5 8.2 16 73.33 7 9 5 8 8 7 31 84.60 8 94.5 33.2	V	Time to export Documentary compliance (hours) Border compliance (hours) Cost to export Documentary compliance (US\$) Border compliance (US\$) Time to import Documentary compliance (hours) Border compliance (hours) Border compliance (hours) Cost to import Documentary compliance (US\$) Border compliance (US\$) Border compliance (US\$) Border compliance (US\$) Enforcing contracts (rank) DTF score for enforcing contracts (0–100) Time (days) Cost (% of claim) Quality of judicial processes index (0–18)	72.44 42 97 110 183 48 86 121 282 85 58.62 230 82.7 14.0
\cdot	Procedures (number) Time (days) Cost (% of income per capita) Minimum capital (% of income per capita) Dealing with construction permits (rank) DIF score for dealing with construction permits (0–100) Procedures (number) Time (days) Cost (% of warehouse value) Building quality control index (0–15) Getting electricity (rank) DIF score for getting electricity (0–100) Procedures (number) Time (days) Cost (% of income per capita) Reliability of supply and transparency of tariffs index (0–8) Registering property (rank)	87.66 5 4 44.6 0.0 112 65.56 15 113 13.2 14.0 119 60.69 4 34 2,722.6 0		DTF score for getting credit (0–100) Strength of legal rights index (0–12) Depth of credit information index (0–8) Credit bureau coverage (% of adults) Credit registry coverage (% of adults) Protecting minority investors (rank) DTF score for protecting minority investors (0–100) Extent of disclosure index (0–10) Extent of disclosure index (0–10) Extent of sareholder rights index (0–10) Extent of owareholder rights index (0–10) Extent of owareholder index (0–10) Extent of overship and control index (0–10) Extent of soreholder index (0–10) Extent of corporate transparency index (0–10) Paying taxes (rank) DTF score for paying taxes (0–100) Payments (number per year) Time (hours per year)	90.00 10 8 19.5 8.2 16 73.33 7 9 5 8 8 7	~	Time to export Documentary compliance (hours) Border compliance (hours) Cost to export Documentary compliance (US\$) Border compliance (US\$) Time to import Documentary compliance (hours) Border compliance (hours) Cost to import Documentary compliance (hours) Border compliance (US\$) Border compliance (US\$) Border compliance (US\$) Enforcing contracts (rank) DTF score for enforcing contracts (0–100) Time (days) Cost (% of claim) Quality of judicial processes index (0–18) Resolving insolvency (rank)	72.44 42 97 110 183 48 86 121 282 85 58.62 230 82.7 14.0
	Procedures (number) Time (days) Dealing with construction permits (rank) DTF score for dealing with construction permits (0–100) Procedures (number) Time (days) Cost (% of warehouse value) Building quality control index (0–15) Getting electricity (rank) DTF score for getting electricity (0–100) Procedures (number) Time (days) Cost (% of income per capita) Reliability of supply and transparency of tariffs index (0–8) Registering property (rank) DTF score for registering property (0–100) Procedures (number)	87.66 5 4 44.6 0.0 112 65.56 15 113 13.2 14.0 119 60.69 2,722.6 0		DTF score for getting credit (0–100) Strength of legal rights index (0–12) Depth of credit information index (0–8) Credit bureau coverage (% of adults) Credit registry coverage (% of adults) Protecting minority investors (rank) DTF score for protecting minority investors (0–100) Extent of disclosure index (0–10) Extent of director liability index (0–10) Extent of shareholder suits index (0–10) Extent of shareholder rights index (0–10) Extent of convership and control index (0–10) Extent of convership and control index (0–10) Extent of convership and control index (0–10) Paying taxes (rank) DTF score for paying taxes (0–100) Payments (number per year) Time (hours per year) Total tax and contribution rate (% of profit)	90.00 10 8 19.5 8.2 16 73.33 7 9 5 8 8 7 31 84.60 8 94.5 33.2	V	Time to export Documentary compliance (hours) Border compliance (hours) Cost to export Documentary compliance (US\$) Border compliance (US\$) Time to import Documentary compliance (hours) Border compliance (hours) Border compliance (hours) Cost to import Documentary compliance (US\$) Border compliance (US\$) Border compliance (US\$) Border compliance (US\$) Border compliance (US\$) DTF score for enforcing contracts (0–100) Time (days) Cost (% of claim) Quality of judicial processes index (0–18) Resolving insolvency (rank) DTF score for resolving insolvency (0–100) Time (years)	72.44 42 97 110 183 48 86 121 282 85 58.62 230 82.7 14.0 78 47.79 2.5
,	Procedures (number) Time (days) Dealing with construction permits (rank) DTF score for dealing with construction permits (0–100) Procedures (number) Time (days) Cost (% of warehouse value) Building quality control index (0–15) Getting electricity (rank) DTF score for getting electricity (0–100) Procedures (number) Time (days) Cost (% of income per capita) Reliability of supply and transparency of tariffs index (0–8) Registering property (rank) DTF score for registering property (0–100) Procedures (number) Time (days) Time (days)	87.66 5 44.6 0.0 112 65.56 15 113 13.2 14.0 119 60.69 4 34 2,722.6 0 2 93.26 3 7		DTF score for getting credit (0–100) Strength of legal rights index (0–12) Depth of credit information index (0–8) Credit bureau coverage (% of adults) Credit registry coverage (% of adults) Protecting minority investors (rank) DTF score for protecting minority investors (0–100) Extent of disclosure index (0–10) Extent of director liability index (0–10) Extent of shareholder suits index (0–10) Extent of shareholder rights index (0–10) Extent of convership and control index (0–10) Extent of convership and control index (0–10) Extent of convership and control index (0–10) Paying taxes (rank) DTF score for paying taxes (0–100) Payments (number per year) Time (hours per year) Total tax and contribution rate (% of profit)	90.00 10 8 19.5 8.2 16 73.33 7 9 5 8 8 7 31 84.60 8 94.5 33.2	~	Time to export Documentary compliance (hours) Border compliance (hours) Cost to export Documentary compliance (US\$) Border compliance (US\$) Time to import Documentary compliance (hours) Border compliance (hours) Cost to import Documentary compliance (hours) Border compliance (hours) Cost to import Documentary compliance (US\$) Border compliance (US\$) Enforcing contracts (rank) DIT score for enforcing contracts (0–100) Time (days) Cost (% of claim) Quality of judicial processes index (0–18) Resolving insolvency (rank) DIT score for resolving insolvency (0–100) Time (years) Cost (% of estate)	72.44 42 97 110 183 48 86 121 282 85 58.62 230 82.7 14.0 78 47.79 2.55 29.0
	Procedures (number) Time (days) Dealing with construction permits (rank) DTF score for dealing with construction permits (0–100) Procedures (number) Time (days) Cost (% of warehouse value) Building quality control index (0–15) Getting electricity (rank) DTF score for getting electricity (0–100) Procedures (number) Time (days) Cost (% of income per capita) Reliability of supply and transparency of tariffs index (0–8) Registering property (rank) DTF score for registering property (0–100) Procedures (number)	87.66 5 4 44.6 0.0 112 65.56 15 113 13.2 14.0 119 60.69 2,722.6 0		DTF score for getting credit (0–100) Strength of legal rights index (0–12) Depth of credit information index (0–8) Credit bureau coverage (% of adults) Credit registry coverage (% of adults) Protecting minority investors (rank) DTF score for protecting minority investors (0–100) Extent of disclosure index (0–10) Extent of director liability index (0–10) Extent of shareholder suits index (0–10) Extent of shareholder rights index (0–10) Extent of convership and control index (0–10) Extent of convership and control index (0–10) Extent of convership and control index (0–10) Paying taxes (rank) DTF score for paying taxes (0–100) Payments (number per year) Time (hours per year) Total tax and contribution rate (% of profit)	90.00 10 8 19.5 8.2 16 73.33 7 9 5 8 8 7 31 84.60 8 94.5 33.2	V	Time to export Documentary compliance (hours) Border compliance (hours) Cost to export Documentary compliance (US\$) Border compliance (US\$) Time to import Documentary compliance (hours) Border compliance (hours) Border compliance (hours) Cost to import Documentary compliance (US\$) Border compliance (US\$) Border compliance (US\$) Border compliance (US\$) Border compliance (US\$) DTF score for enforcing contracts (0–100) Time (days) Cost (% of claim) Quality of judicial processes index (0–18) Resolving insolvency (rank) DTF score for resolving insolvency (0–100) Time (years)	72.44 42 97 110 183 48 86 121 282 85 58.62 230 82.7 14.0 78 47.79 2.5

✗ Change making it more difficult to do business

SAMOA Ease of doing business rank (1–190)	87	East Asia & Pacific Overall distance to frontier (DTF) score (0–100)	63.89	GNI per capita (US\$)	4,100 195,125
` '				Population	
Starting a business (rank)		Getting credit (rank)	105	Trading across borders (rank)	148
DTF score for starting a business (0–100) Procedures (number)	92.54 4	DTF score for getting credit (0–100) Strength of legal rights index (0–12)	45.00 9	DTF score for trading across borders (0–100) Time to export	57.81
Time (days)	9	Depth of credit information index (0–8)	0	Documentary compliance (hours)	24
Cost (% of income per capita)	7.3	Credit bureau coverage (% of adults)	0.0	Border compliance (hours)	51
Minimum capital (% of income per capita)	0.0	Credit registry coverage (% of adults)	0.0	Cost to export	
Dealing with construction name to (see b)	0.7	Durate stime union suite increateur (see b)	7.0	Documentary compliance (US\$)	180
Dealing with construction permits (rank) DTF score for dealing with construction permits (0–100)	83 68.68	Protecting minority investors (rank) DTF score for protecting minority investors (0–100)	76 56.67	Border compliance (US\$) Time to import	1,400
Procedures (number)	18	Extent of disclosure index (0–10)	50.07	Documentary compliance (hours)	25
Time (days)	58	Extent of director liability index (0–10)	6	Border compliance (hours)	84
Cost (% of warehouse value)	0.8	Ease of shareholder suits index (0-10)	9	Cost to import	
Building quality control index (0–15)	6.0	Extent of shareholder rights index (0–10)	8	Documentary compliance (US\$)	230
Catting alastuisity (cont.)	CO	Extent of ownership and control index (0–10)	3	Border compliance (US\$)	900
Getting electricity (rank) DTF score for getting electricity (0–100)	79.70	Extent of corporate transparency index (0–10)	3	Enforcing contracts (rank)	86
Procedures (number)	4	Paying taxes (rank)	64	DTF score for enforcing contracts (0–100)	58.59
Time (days)	34	DTF score for paying taxes (0–100)	77.04	Time (days)	455
Cost (% of income per capita)	615.2	Payments (number per year)	37	Cost (% of claim)	24.4
Reliability of supply and transparency of tariffs index (0–8)	4	Time (hours per year)	224	Quality of judicial processes index (0–18)	5.5
Devistante and the facility		Total tax and contribution rate (% of profit)	19.3	December of the second section of the section of the second section of the section of the second section of the	127
Registering property (rank)	66	Postfiling index (0–100)	91.88	Resolving insolvency (rank)	137
DTF score for registering property (0–100)	69.51			DTF score for resolving insolvency (0–100)	33.38
Procedures (number) Time (days)	5 15			Time (years) Cost (% of estate)	2.0 38.0
Cost (% of property value)	3.8			Recovery rate (cents on the dollar)	38.0 18.5
Quality of land administration index (0–30)	13.0			Strength of insolvency framework index (0–16)	7.5
<u> </u>		France & Control Asia			46,447
SAN MARINO Ease of doing business rank (1–190)	93	Europe & Central Asia Overall distance to frontier (DTF) score (0–100)	62.47	GNI per capita (US\$) Population	33,203
				·	
Starting a business (rank)	112	Getting credit (rank)	183	Trading across borders (rank)	20
DTF score for starting a business (0–100)	83.65	DTF score for getting credit (0–100)	5.00	DTF score for trading across borders (0–100)	97.48
Procedures (number) Time (days)	8	Strength of legal rights index (0–12)	1	Time to export	1
	12.5 9.1	Depth of credit information index (0–8) Credit bureau coverage (% of adults)	0.0	Documentary compliance (hours) Border compliance (hours)	1 0
Cost (% of income per capita) Minimum capital (% of income per capita)	30.4	Credit bureau coverage (% of adults) Credit registry coverage (% of adults)	0.0	Cost to export	U
William capital (70 of income per capita)	30.4	creatingistry coverage (70 or addits)	0.0	Documentary compliance (US\$)	0
Dealing with construction permits (rank)	68	Protecting minority investors (rank)	175	Border compliance (US\$)	0
DTF score for dealing with construction permits (0–100)	71.20	DTF score for protecting minority investors (0–100)	30.00	Time to import	
Procedures (number)	15	Extent of disclosure index (0-10)	3	Documentary compliance (hours)	3
Time (days)	145.5	Extent of director liability index (0–10)	2	Border compliance (hours)	4
Cost (% of warehouse value)	5.5	Ease of shareholder suits index (0–10)	8 4	Cost to import	100
Building quality control index (0–15)	13.0	Extent of shareholder rights index (0–10) Extent of ownership and control index (0–10)	1	Documentary compliance (US\$) Border compliance (US\$)	100 50
Getting electricity (rank)	14	Extent of corporate transparency index (0–10)	0	Border compilance (03\$)	50
DTF score for getting electricity (0–100)	90.63	Extent of corporate dansparency mack (o 10)	Ü	Enforcing contracts (rank)	78
Procedures (number)	3	Paying taxes (rank)	40	DTF score for enforcing contracts (0–100)	59.25
Time (days)	45	DTF score for paying taxes (0–100)	82.32	Time (days)	575
Cost (% of income per capita)	60.8	Payments (number per year)	18	Cost (% of claim)	13.9
Reliability of supply and transparency of tariffs index (0–8)	6	Time (hours per year)	52	Quality of judicial processes index (0–18)	5.5
Registering property (rank)	78	Total tax and contribution rate (% of profit) Postfiling index (0–100)	35.4 67.80	Resolving insolvency (rank)	109
DTF score for registering property (0–100)	65.68	rostilling index (0–100)	07.00	DTF score for resolving insolvency (0–100)	39.48
Procedures (number)	9			Time (years)	2.3
Time (days)	42.5			Cost (% of estate)	5.0
Cost (% of property value)	4.1			Recovery rate (cents on the dollar)	47.2
Quality of land administration index (0-30)	23.0			Strength of insolvency framework index (0–16)	4.5
SÃO TOMÉ AND PRÍNCIPE		Sub-Saharan Africa		GNI per capita (US\$)	1,730
Ease of doing business rank (1–190)	169	Overall distance to frontier (DTF) score (0–100)	44.84	Population	199,910
Starting a business (rank)	148	Getting credit (rank)	159	✓ Trading across borders (rank)	114
DTF score for starting a business (0–100)	77.33	DTF score for getting credit (0–100)	25.00	DTF score for trading across borders (0–100)	66.03
Procedures (number)	6	Strength of legal rights index (0–12)	0	Time to export	50.05
Time (days)	7	Depth of credit information index (0–8)	5	Documentary compliance (hours)	46
Cost (% of income per capita)	13.2	Credit bureau coverage (% of adults)	0.0	Border compliance (hours)	83
Minimum capital (% of income per capita)	192.4	Credit registry coverage (% of adults)	11.9	Cost to export	
Dealing with an attention was to (1)	400	Due to stimm union on the laws of the laws	407	Documentary compliance (US\$)	194
Dealing with construction permits (rank)	103	Protecting minority investors (rank) DTF score for protecting minority investors (0–100)	187	Border compliance (US\$) Time to import	426
DTF score for dealing with construction permits (0–100) Procedures (number)	66.49 16	Extent of disclosure index (0–10)	21.67	Documentary compliance (hours)	17
Time (days)	67	Extent of disclosure index (0–10) Extent of director liability index (0–10)	1	Border compliance (hours)	150
Cost (% of warehouse value)	2.3	Ease of shareholder suits index (0-10)	6	Cost to import	
Building quality control index (0–15)	5.0	Extent of shareholder rights index (0-10)	2	Documentary compliance (US\$)	75
		Extent of ownership and control index (0–10)	0	Border compliance (US\$)	406
Getting electricity (rank)	115	Extent of corporate transparency index (0–10)	1	Enforcing contracts (see 1)	105
DTF score for getting electricity (0–100) Procedures (number)	61.97 4	Paying taxes (rank)	135	Enforcing contracts (rank) DTF score for enforcing contracts (0–100)	185 27.00
Time (days)	4 89	DTF score for paying taxes (0–100)	61.81	Time (days)	1,185
Cost (% of income per capita)	370.8	Payments (number per year)	46	Cost (% of claim)	50.5
Reliability of supply and transparency of tariffs index (0–8)	0	Time (hours per year)	424	Quality of judicial processes index (0–18)	4.5
		Total tax and contribution rate (% of profit)	37.0		
Registering property (rank)	171	Postfiling index (0–100)	92.20	Resolving insolvency (rank)	168
DTF score for registering property (0–100)	41.06			DTF score for resolving insolvency (0–100)	0.00
Procedures (number) Time (days)	8 52			Time (years) Cost (% of estate)	no practice no practice
Cost (% of property value)	10.2			Recovery rate (cents on the dollar)	0.0
Quality of land administration index (0–30)	4.5			Strength of insolvency framework index (0–16)	0.0
. ,				J	

✗ Change making it more difficult to do business

	SAUDI ARABIA Ease of doing business rank (1–190)	92		Middle East & North Africa Overall distance to frontier (DTF) score (0–100)	62.50		GNI per capita (US\$) Population	21,750 32,275,687
V	Starting a business (rank)	135		Getting credit (rank)	90	V	Trading across borders (rank)	161
	DTF score for starting a business (0–100)	80.04		DTF score for getting credit (0–100)	50.00		DTF score for trading across borders (0–100)	49.59
	Procedures (number) Time (days)	11 18		Strength of legal rights index (0–12) Depth of credit information index (0–8)	2 8		Time to export Documentary compliance (hours)	81
	Cost (% of income per capita)	6.8		Credit bureau coverage (% of adults)	50.2		Border compliance (hours)	69
	Minimum capital (% of income per capita)	0.0		Credit registry coverage (% of adults)	0.0		Cost to export Documentary compliance (US\$)	105
	Dealing with construction permits (rank)	38	V	Protecting minority investors (rank)	10		Border compliance (US\$)	363
	DTF score for dealing with construction permits (0–100)	75.52 17		DTF score for protecting minority investors (0–100)	75.00 9		Time to import	122
	Procedures (number) Time (days)	89.5		Extent of disclosure index (0–10) Extent of director liability index (0–10)	8		Documentary compliance (hours) Border compliance (hours)	122 228
	Cost (% of warehouse value)	2.3		Ease of shareholder suits index (0–10)	4		Cost to import	
	Building quality control index (0–15)	12.0		Extent of shareholder rights index (0–10) Extent of ownership and control index (0–10)	7 8		Documentary compliance (US\$) Border compliance (US\$)	390 779
	Getting electricity (rank)	59		Extent of corporate transparency index (0–10)	9			
	DTF score for getting electricity (0–100) Procedures (number)	79.88 5	,	Paying taxes (rank)	76	~	Enforcing contracts (rank) DTF score for enforcing contracts (0–100)	58.78
	Time (days)	68	ľ	DTF score for paying taxes (0–100)	75.00		Time (days)	575
	Cost (% of income per capita)	32.1		Payments (number per year)	3 47		Cost (% of claim)	27.5 8.0
	Reliability of supply and transparency of tariffs index (0–8)	6		Time (hours per year) Total tax and contribution rate (% of profit)	15.7		Quality of judicial processes index (0–18)	8.0
V	Registering property (rank)	24		Postfiling index (0–100)	0.00		Resolving insolvency (rank)	168
	DTF score for registering property (0–100) Procedures (number)	81.19 2					DTF score for resolving insolvency (0–100) Time (years)	0.00 no practice
	Time (days)	1.5					Cost (% of estate)	no practice
	Cost (% of property value)	0.0					Recovery rate (cents on the dollar)	0.0
	Quality of land administration index (0–30)	10.0					Strength of insolvency framework index (0–16)	0.0
	SENEGAL Ease of doing business rank (1–190)	140		Sub-Saharan Africa Overall distance to frontier (DTF) score (0–100)	53.06		GNI per capita (US\$) Population	950 15,411,614
7	Starting a business (rank)	63		Getting credit (rank)	142		Trading across borders (rank)	135
	DTF score for starting a business (0–100)	89.70		DTF score for getting credit (0–100)	30.00		DTF score for trading across borders (0–100)	60.85
	Procedures (number)	4		Strength of legal rights index (0–12)	6		Time to export	26
	Time (days) Cost (% of income per capita)	6 33.8		Depth of credit information index (0–8) Credit bureau coverage (% of adults)	0 2.4		Documentary compliance (hours) Border compliance (hours)	26 61
	Minimum capital (% of income per capita)	4.6		Credit registry coverage (% of adults)	0.6		Cost to export	
	Dealing with construction permits (rank)	145		Protecting minority investors (rank)	138		Documentary compliance (US\$) Border compliance (US\$)	96 547
	DTF score for dealing with construction permits (0–100)	59.11		DTF score for protecting minority investors (0–100)	41.67		Time to import	
	Procedures (number) Time (days)	14 177		Extent of disclosure index (0–10) Extent of director liability index (0–10)	7 1		Documentary compliance (hours) Border compliance (hours)	72 53
	Cost (% of warehouse value)	10.1		Ease of shareholder suits index (0–10)	6		Cost to import	33
	Building quality control index (0–15)	10.0		Extent of shareholder rights index (0–10) Extent of ownership and control index (0–10)	4		Documentary compliance (US\$) Border compliance (US\$)	545 702
-	Getting electricity (rank)	118		Extent of corporate transparency index (0–10)	4		Border compliance (03\$)	702
	DTF score for getting electricity (0–100) Procedures (number)	60.76 6	.,	Paying taxes (rank)	178	~	Enforcing contracts (rank) DTF score for enforcing contracts (0–100)	142 48.15
	Time (days)	75		DTF score for paying taxes (0–100)	40.79		Time (days)	740
	Cost (% of income per capita)	3,619.6		Payments (number per year)	58		Cost (% of claim)	36.4
	Reliability of supply and transparency of tariffs index (0–8)	5		Time (hours per year) Total tax and contribution rate (% of profit)	441 45.1		Quality of judicial processes index (0–18)	6.5
V	Registering property (rank)	121		Postfiling index (0–100)	42.67		Resolving insolvency (rank)	91
	DTF score for registering property (0–100) Procedures (number)	55.41 5					DTF score for resolving insolvency (0–100) Time (years)	44.12 3.0
	Time (days)	56					Cost (% of estate)	20.0
	Cost (% of property value) Quality of land administration index (0–30)	7.8 10.0					Recovery rate (cents on the dollar) Strength of insolvency framework index (0–16)	29.7 9.0
	SERBIA	10.0		Europe & Central Asia			GNI per capita (US\$)	5,280
	Ease of doing business rank (1–190)	43		Overall distance to frontier (DTF) score (0–100)	73.13		Population	7,057,412
V	Starting a business (rank)	32		Getting credit (rank)	55		Trading across borders (rank)	23
	DTF score for starting a business (0–100)	92.57		DTF score for getting credit (0–100)	65.00		DTF score for trading across borders (0–100)	96.64
	Procedures (number) Time (days)	5 5.5		Strength of legal rights index (0–12) Depth of credit information index (0–8)	6 7		Time to export Documentary compliance (hours)	2
	Cost (% of income per capita)	2.3		Credit bureau coverage (% of adults)	100.0		Border compliance (hours)	4
	Minimum capital (% of income per capita)	0.0		Credit registry coverage (% of adults)	0.0		Cost to export Documentary compliance (US\$)	35
	Dealing with construction permits (rank)	10		Protecting minority investors (rank)	76		Border compliance (US\$)	47
	DTF score for dealing with construction permits (0–100) Procedures (number)	82.38 11		DTF score for protecting minority investors (0–100) Extent of disclosure index (0–10)	56.67 4		Time to import Documentary compliance (hours)	3
	Time (days)	110		Extent of director liability index (0–10)	6		Border compliance (hours)	4
	Cost (% of warehouse value) Building quality control index (0–15)	1.8		Ease of shareholder suits index (0–10)	5		Cost to import	25
	Building quality control index (0–15)	13.0		Extent of shareholder rights index (0–10) Extent of ownership and control index (0–10)	6 7		Documentary compliance (US\$) Border compliance (US\$)	35 52
	Getting electricity (rank)	96		Extent of corporate transparency index (0–10)	6		Fufaccion contro de (cont)	
	DTF score for getting electricity (0–100) Procedures (number)	69.97 5		Paying taxes (rank)	82	~	Enforcing contracts (rank) DTF score for enforcing contracts (0–100)	60 61.41
	Time (days)	125		DTF score for paying taxes (0–100)	73.63		Time (days)	635
	Cost (% of income per capita) Reliability of supply and transparency of tariffs index (0–8)	223.5 5		Payments (number per year) Time (hours per year)	33 225.5		Cost (% of claim) Quality of judicial processes index (0–18)	40.8 13.0
				Total tax and contribution rate (% of profit)	39.7			
~	Registering property (rank) DTF score for registering property (0–100)	57 72.59		Postfiling index (0–100)	91.09		Resolving insolvency (rank) DTF score for resolving insolvency (0–100)	48 60.49
	Procedures (number)	6					Time (years)	2.0
	Time (days) Cost (% of property value)	21 2.8					Cost (% of estate) Recovery rate (cents on the dollar)	20.0 34.0
	Quality of land administration index (0–30)	18.0					Strength of insolvency framework index (0–16)	13.5
	· ·						weighted average for the two largest business cities	

	SEYCHELLES		Sub-Saharan Africa	m making it ca	GNI per capita (US\$)	15,410
	Ease of doing business rank (1–190)	95	Overall distance to frontier (DTF) score (0–100)	61.41	Population	94,677
	Starting a business (rank)	141	Getting credit (rank)	133	Trading across borders (rank)	88
	DTF score for starting a business (0–100)	78.68	DTF score for getting credit (0–100)	35.00	DTF score for trading across borders (0–100)	71.79
	Procedures (number) Time (days)	9 32	Strength of legal rights index (0–12) Depth of credit information index (0–8)	2 5	Time to export Documentary compliance (hours)	44
	Cost (% of income per capita)	13.2	Credit bureau coverage (% of adults)	0.0	Border compliance (hours)	82
	Minimum capital (% of income per capita)	0.0	Credit registry coverage (% of adults)	66.9	Cost to export	115
	Dealing with construction permits (rank)	131	Protecting minority investors (rank)	108	Documentary compliance (US\$) Border compliance (US\$)	115 332
	DTF score for dealing with construction permits (0–100)	61.90	DTF score for protecting minority investors (0–100)	50.00	Time to import	
	Procedures (number) Time (days)	17 151	Extent of disclosure index (0–10) Extent of director liability index (0–10)	4 8	Documentary compliance (hours) Border compliance (hours)	33 97
	Cost (% of warehouse value)	0.3	Ease of shareholder suits index (0–10)	5	Cost to import	97
	Building quality control index (0-15)	5.0	Extent of shareholder rights index (0–10)	4	Documentary compliance (US\$)	93
	Getting electricity (rank)	134	Extent of ownership and control index (0–10) Extent of corporate transparency index (0–10)	5 4	Border compliance (US\$)	341
	DTF score for getting electricity (0–100)	57.86	Extent of corporate transparency index (o To)	7	Enforcing contracts (rank)	130
	Procedures (number)	6	Paying taxes (rank)	29	DTF score for enforcing contracts (0–100)	51.25
	Time (days) Cost (% of income per capita)	137 349.6	DTF score for paying taxes (0–100) Payments (number per year)	84.72 29	Time (days) Cost (% of claim)	915 15.4
	Reliability of supply and transparency of tariffs index (0–8)	3	Time (hours per year)	85	Quality of judicial processes index (0–18)	6.5
	Posictoring property (rank)	62	Total tax and contribution rate (% of profit) Postfiling index (0–100)	30.1 93.42	Possiving insolvency (rank)	67
~	Registering property (rank) DTF score for registering property (0–100)	70.75	rostilling index (0=100)	93.42	Resolving insolvency (rank) DTF score for resolving insolvency (0–100)	52.14
	Procedures (number)	4			Time (years)	2.0
	Time (days)	33			Cost (% of estate)	11.0
	Cost (% of property value) Quality of land administration index (0–30)	7.0 21.0			Recovery rate (cents on the dollar) Strength of insolvency framework index (0–16)	38.8 10.0
	SIERRA LEONE		Sub-Saharan Africa		GNI per capita (US\$)	490
	Ease of doing business rank (1–190)	160	Overall distance to frontier (DTF) score (0–100)	48.18	Population	7,396,190
_	Starting a business (rank)	83	Getting credit (rank)	159	✓ Trading across borders (rank)	162
Ť	DTF score for starting a business (0–100)	86.95	DTF score for getting credit (0–100)	25.00	DTF score for trading across borders (0–100)	48.99
	Procedures (number)	5	Strength of legal rights index (0–12)	5	Time to export	72
	Time (days) Cost (% of income per capita)	11 36.2	Depth of credit information index (0–8) Credit bureau coverage (% of adults)	0 0.0	Documentary compliance (hours) Border compliance (hours)	72 55
	Minimum capital (% of income per capita)	0.0	Credit registry coverage (% of adults)	1.5	Cost to export	33
	Dealing with accepturation magnitude (cont.)	100	Due to ation a suring side in contains (contains	0.1	Documentary compliance (US\$)	227
	Dealing with construction permits (rank) DTF score for dealing with construction permits (0–100)	182 38.43	Protecting minority investors (rank) DTF score for protecting minority investors (0–100)	55.00	Border compliance (US\$) Time to import	552
	Procedures (number)	17	Extent of disclosure index (0–10)	6	Documentary compliance (hours)	137
	Time (days) Cost (% of warehouse value)	182 22.8	Extent of director liability index (0–10) Ease of shareholder suits index (0–10)	8 6	Border compliance (hours) Cost to import	120
	Building quality control index (0–15)	7.0	Extent of shareholder rights index (0–10)	5	Documentary compliance (US\$)	387
			Extent of ownership and control index (0-10)	2	Border compliance (US\$)	821
	Getting electricity (rank) DTF score for getting electricity (0–100)	178 30.65	Extent of corporate transparency index (0–10)	6	Enforcing contracts (rank)	100
	Procedures (number)	8	Paying taxes (rank)	85	DTF score for enforcing contracts (0–100)	55.92
	Time (days)	82	DTF score for paying taxes (0–100)	72.86	Time (days)	515
	Cost (% of income per capita) Reliability of supply and transparency of tariffs index (0–8)	5,365.7 0	Payments (number per year) Time (hours per year)	34 343	Cost (% of claim) Quality of judicial processes index (0–18)	39.5 8.0
			Total tax and contribution rate (% of profit)	31.0		
	Registering property (rank) DTF score for registering property (0–100)	165 43.27	Postfiling index (0–100)	95.41	Resolving insolvency (rank) DTF score for resolving insolvency (0–100)	159 24.72
	Procedures (number)	7			Time (years)	2.3
	Time (days)	56			Cost (% of estate)	42.0
	Cost (% of property value) Quality of land administration index (0–30)	10.8 6.5			Recovery rate (cents on the dollar) Strength of insolvency framework index (0–16)	11.1 6.0
	SINGAPORE	0.5	East Asia & Pacific		GNI per capita (US\$)	51,880
	Ease of doing business rank (1–190)	2	Overall distance to frontier (DTF) score (0–100)	84.57	Population	5,607,283
	Starting a business (rank)	6	Getting credit (rank)	29	✓ Trading across borders (rank)	42
	DTF score for starting a business (0–100)	96.49	DTF score for getting credit (0–100)	75.00	DTF score for trading across borders (0–100)	89.57
	Procedures (number)	3	Strength of legal rights index (0–12)	8 7	Time to export	3
	Time (days) Cost (% of income per capita)	2.5 0.5	Depth of credit information index (0–8) Credit bureau coverage (% of adults)	67.8	Documentary compliance (hours) Border compliance (hours)	2 10
	Minimum capital (% of income per capita)	0.0	Credit registry coverage (% of adults)	0.0	Cost to export	
	Dealing with construction permits (rank)	16	Protecting minority investors (rank)	4	Documentary compliance (US\$) Border compliance (US\$)	37 335
	DTF score for dealing with construction permits (0–100)	80.26	DTF score for protecting minority investors (0–100)	80.00	Time to import	333
	Procedures (number)	10	Extent of disclosure index (0–10)	10	Documentary compliance (hours)	3
	Time (days) Cost (% of warehouse value)	54 6.2	Extent of director liability index (0–10) Ease of shareholder suits index (0–10)	9 9	Border compliance (hours) Cost to import	33
	Building quality control index (0–15)	12.0	Extent of shareholder rights index (0–10)	7	Documentary compliance (US\$)	40
	Cotting electricity (13	Extent of ownership and control index (0–10)	5	Border compliance (US\$)	220
	Getting electricity (rank) DTF score for getting electricity (0–100)	91.33	Extent of corporate transparency index (0–10)	8	Enforcing contracts (rank)	2
	Procedures (number)	4	Paying taxes (rank)	7	DTF score for enforcing contracts (0–100)	83.61
	Time (days) Cost (% of income per capita)	30 25.3	DTF score for paying taxes (0–100) Payments (number per year)	91.58 5	Time (days) Cost (% of claim)	164 25.8
	Reliability of supply and transparency of tariffs index (0–8)	25.3 7	Time (hours per year)	64	Quality of judicial processes index (0–18)	25.8 15.0
			Total tax and contribution rate (% of profit)	20.3		
	Registering property (rank) DTF score for registering property (0–100)	19 83.57	Postfiling index (0–100)	71.97	 Resolving insolvency (rank) DTF score for resolving insolvency (0–100) 	27 74.31
	Procedures (number)	6			Time (years)	0.8
	Time (days)	4.5			Cost (% of estate)	4.0
	Cost (% of property value) Quality of land administration index (0–30)	2.9 29.0			Recovery rate (cents on the dollar) Strength of insolvency framework index (0–16)	88.7 8.5
	. ,				J ,	

✗ Change making it more difficult to do business

SLOVAK REPUBLIC		OECD high income		GNI per capita (US\$)	16,810
Ease of doing business rank (1–190)	39	Overall distance to frontier (DTF) score (0–100)	74.90	Population	5,428,704
Starting a business (rank)	83	Getting credit (rank)	55	Trading across borders (rank)	1
DTF score for starting a business (0–100)	86.95	DTF score for getting credit (0–100)	65.00	DTF score for trading across borders (0–100)	100.00
Procedures (number)	7	Strength of legal rights index (0–12)	7	Time to export	
Time (days) Cost (% of income per capita)	12.5 1.1	Depth of credit information index (0–8) Credit bureau coverage (% of adults)	6 79.4	Documentary compliance (hours) Border compliance (hours)	1
Minimum capital (% of income per capita)	17.2	Credit registry coverage (% of adults)	3.2	Cost to export	v
				Documentary compliance (US\$)	0
Dealing with construction permits (rank)	91 67.82	Protecting minority investors (rank) DTF score for protecting minority investors (0–100)	53.33	Border compliance (US\$) Time to import	0
DTF score for dealing with construction permits (0–100) Procedures (number)	10	Extent of disclosure index (0–10)	33.33	Documentary compliance (hours)	1
Time (days)	286	Extent of director liability index (0–10)	4	Border compliance (hours)	0
Cost (% of warehouse value)	0.1	Ease of shareholder suits index (0–10)	7	Cost to import	
Building quality control index (0–15)	10.0	Extent of shareholder rights index (0–10) Extent of ownership and control index (0–10)	6 6	Documentary compliance (US\$) Border compliance (US\$)	0
Getting electricity (rank)	57	Extent of corporate transparency index (0—10)	6	Border compliance (03\$)	U
DTF score for getting electricity (0–100)	80.31			✓ Enforcing contracts (rank)	84
Procedures (number)	5 121	Paying taxes (rank)	70.00	DTF score for enforcing contracts (0–100)	58.63
Time (days) Cost (% of income per capita)	121 50.8	DTF score for paying taxes (0–100) Payments (number per year)	79.88 8	Time (days) Cost (% of claim)	775 30.6
Reliability of supply and transparency of tariffs index (0–8)	8	Time (hours per year)	192	Quality of judicial processes index (0–18)	11.5
		Total tax and contribution rate (% of profit)	51.6		
Registering property (rank)	7	Postfiling index (0–100)	87.17	Resolving insolvency (rank)	42
DTF score for registering property (0–100) Procedures (number)	91.00			DTF score for resolving insolvency (0–100)	66.08 4.0
Time (days)	16.5			Time (years) Cost (% of estate)	18.0
Cost (% of property value)	0.0			Recovery rate (cents on the dollar)	47.3
Quality of land administration index (0–30)	26.5			Strength of insolvency framework index (0–16)	13.0
SLOVENIA		OECD high income		GNI per capita (US\$)	21,660
Ease of doing business rank (1–190)	37	Overall distance to frontier (DTF) score (0-100)	75.42	Population	2,064,845
Starting a business (rank)	46	✓ Getting credit (rank)	105	Trading across borders (rank)	1
DTF score for starting a business (0–100)	91.48	DTF score for getting credit (0–100)	45.00	DTF score for trading across borders (0–100)	100.00
Procedures (number)	4	Strength of legal rights index (0–12)	3	Time to export	
Time (days)	7	Depth of credit information index (0–8)	6	Documentary compliance (hours)	1
Cost (% of income per capita) Minimum capital (% of income per capita)	0.0 39.6	Credit bureau coverage (% of adults) Credit registry coverage (% of adults)	0.0 100.0	Border compliance (hours) Cost to export	0
Willimani capital (70 of income per capita)	33.0	creative gistry coverage (70 of addits)	100.0	Documentary compliance (US\$)	0
Dealing with construction permits (rank)	100	Protecting minority investors (rank)	24	Border compliance (US\$)	0
DTF score for dealing with construction permits (0–100)	67.01	DTF score for protecting minority investors (0–100)	70.00	Time to import	
Procedures (number) Time (days)	14 239.5	Extent of disclosure index (0–10) Extent of director liability index (0–10)	5 9	Documentary compliance (hours) Border compliance (hours)	1 0
Cost (% of warehouse value)	2.9	Ease of shareholder suits index (0–10)	8	Cost to import	U
Building quality control index (0-15)	12.0	Extent of shareholder rights index (0-10)	8	Documentary compliance (US\$)	0
Cattle or all states (see 1)	10	Extent of ownership and control index (0–10)	6	Border compliance (US\$)	0
Getting electricity (rank) DTF score for getting electricity (0–100)	19 89.16	Extent of corporate transparency index (0–10)	6	Enforcing contracts (rank)	122
Procedures (number)	5	Paying taxes (rank)	58	DTF score for enforcing contracts (0–100)	52.97
Time (days)	38	DTF score for paying taxes (0–100)	77.78	Time (days)	1,160
Cost (% of income per capita)	107.1	Payments (number per year)	10	Cost (% of claim)	12.7
Reliability of supply and transparency of tariffs index (0–8)	8	Time (hours per year) Total tax and contribution rate (% of profit)	245 31.0	Quality of judicial processes index (0–18)	10.5
Registering property (rank)	36	Postfiling index (0–100)	59.94	Resolving insolvency (rank)	10
DTF score for registering property (0–100)	77.05			DTF score for resolving insolvency (0–100)	83.69
Procedures (number)	5			Time (years)	0.8
Time (days) Cost (% of property value)	49.5 2.0			Cost (% of estate) Recovery rate (cents on the dollar)	4.0 88.7
Quality of land administration index (0–30)	23.5			Strength of insolvency framework index (0–16)	11.5
SOLOMON ISLANDS		East Asia & Pacific		GNI per capita (US\$)	1,880
Ease of doing business rank (1–190)	116	Overall distance to frontier (DTF) score (0–100)	58.13	Population	599,419
				•	
Starting a business (rank) DTF score for starting a business (0–100)	94 85.42	Getting credit (rank) DTF score for getting credit (0–100)	90 50.00	Trading across borders (rank) DTF score for trading across borders (0–100)	156 53.45
Procedures (number)	7	Strength of legal rights index (0–12)	10	Time to export	55.45
Time (days)	9	Depth of credit information index (0-8)	0	Documentary compliance (hours)	60
Cost (% of income per capita)	28.9	Credit bureau coverage (% of adults)	1.1	Border compliance (hours)	110
Minimum capital (% of income per capita)	0.0	Credit registry coverage (% of adults)	0.0	Cost to export	257
Dealing with construction permits (rank)	57	Protecting minority investors (rank)	108	Documentary compliance (US\$) Border compliance (US\$)	257 630
DTF score for dealing with construction permits (0–100)	72.74	DTF score for protecting minority investors (0–100)	50.00	Time to import	030
Procedures (number)	13	Extent of disclosure index (0–10)	3	Documentary compliance (hours)	37
Time (days)	98	Extent of director liability index (0–10)	7	Border compliance (hours)	108
Cost (% of warehouse value) Building quality control index (0–15)	1.3 7.5	Ease of shareholder suits index (0–10) Extent of shareholder rights index (0–10)	9 7	Cost to import Documentary compliance (US\$)	215
ballaling quality control index (0 13)	7.5	Extent of ownership and control index (0–10)	3	Border compliance (US\$)	740
Getting electricity (rank)	113	Extent of corporate transparency index (0–10)	1		
DTF score for getting electricity (0–100)	63.10	Paving taxes (rash)	27	Enforcing contracts (rank)	156
Due ee di use (e i se le eu)	4	Paying taxes (rank) DTF score for paying taxes (0–100)	37 83.81	DTF score for enforcing contracts (0–100) Time (days)	43.49 497
Procedures (number) Time (days)	50		00.01		78.9
Procedures (number) Time (days) Cost (% of income per capita)	53 1,273.7	Payments (number per year)	34	Cost (% of claim)	
Time (days)		Payments (number per year) Time (hours per year)	80	Quality of judicial processes index (0–18)	9.0
Time (days) Cost (% of income per capita) Reliability of supply and transparency of tariffs index (0–8)	1,273.7 0	Payments (number per year) Time (hours per year) Total tax and contribution rate (% of profit)	80 32.0	Quality of judicial processes index (0–18)	
Time (days) Cost (% of income per capita) Reliability of supply and transparency of tariffs index (0–8) Registering property (rank)	1,273.7 0	Payments (number per year) Time (hours per year)	80	Quality of judicial processes index (0–18) Resolving insolvency (rank)	143
Time (days) Cost (% of income per capita) Reliability of supply and transparency of tariffs index (0–8) Registering property (rank) DTF score for registering property (0–100)	1,273.7 0 152 47.37	Payments (number per year) Time (hours per year) Total tax and contribution rate (% of profit)	80 32.0	Quality of judicial processes index (0–18) Resolving insolvency (rank) DTF score for resolving insolvency (0–100)	143 31.95
Time (days) Cost (% of income per capita) Reliability of supply and transparency of tariffs index (0–8) Registering property (rank) DTF score for registering property (0–100) Procedures (number) Time (days)	1,273.7 0 152 47.37 10 86.5	Payments (number per year) Time (hours per year) Total tax and contribution rate (% of profit)	80 32.0	Quality of judicial processes index (0–18) Resolving insolvency (rank) DTF score for resolving insolvency (0–100) Time (years) Cost (% of estate)	143
Time (days) Cost (% of income per capita) Reliability of supply and transparency of tariffs index (0–8) Registering property (rank) DTF score for registering property (0–100) Procedures (number)	1,273.7 0 152 47.37 10	Payments (number per year) Time (hours per year) Total tax and contribution rate (% of profit)	80 32.0	Quality of judicial processes index (0–18) Resolving insolvency (rank) DTF score for resolving insolvency (0–100) Time (years)	143 31.95 1.0

Note: Most indicator sets refer to a case scenario in the largest business city of an economy, though for 11 economies the data are a population-weighted average for the two largest business cities. For some indicators a result of "no practice" may be recorded for an economy; see the data notes for more details. In starting a business, procedures (number), time (days) and cost (% of income per capita) are calculated as the average of both men and women. For the postfiling index, a result of "not applicable" may be recorded for an economy.

SOMALIA Ease of doing	business rank (1–190)	190	Sub-Saharan Africa Overall distance to frontier (DTF) score (0–100)	19.98	GNI per capita (US\$) Population	442 14,317,996
Starting a bus	siness (rank)	187	Getting credit (rank)	186	Trading across borders (rank)	160
DTF score for st	tarting a business (0–100)	45.77	DTF score for getting credit (0–100)	0.00	DTF score for trading across borders (0–100)	51.60
Procedures (nur	mber)	9	Strength of legal rights index (0–12)	0	Time to export	
Time (days)	5. 3	70	Depth of credit information index (0–8)	0	Documentary compliance (hours)	73
Cost (% of inco	ome per capita) al (% of income per capita)	203.6 0.0	Credit bureau coverage (% of adults) Credit registry coverage (% of adults)	0.0 0.0	Border compliance (hours) Cost to export	44
iviinimum capita	ai (% oi income per capita)	0.0	Credit registry coverage (% of addits)	0.0	Documentary compliance (US\$)	350
Dealing with	construction permits (rank)	186	Protecting minority investors (rank)	190	Border compliance (US\$)	495
	ealing with construction permits (0–100)	0.00	DTF score for protecting minority investors (0–100)	0.00	Time to import	
Procedures (nur	mber)	no practice	Extent of disclosure index (0–10)	0	Documentary compliance (hours)	76
Time (days)		no practice	Extent of director liability index (0–10)	0	Border compliance (hours)	85
Cost (% of war		no practice	Ease of shareholder suits index (0–10)	0	Cost to import	200
Building quality	y control index (0–15)	0.0	Extent of shareholder rights index (0–10) Extent of ownership and control index (0–10)	0	Documentary compliance (US\$) Border compliance (US\$)	300 952
Getting electi	ricity (rank)	187	Extent of corporate transparency index (0–10)	0	Border compliance (03\$)	932
	etting electricity (0–100)	0.00		-	Enforcing contracts (rank)	110
Procedures (nur	mber)	no practice	Paying taxes (rank)	190	DTF score for enforcing contracts (0–100)	54.58
Time (days)		no practice	DTF score for paying taxes (0–100)	0.00	Time (days)	575
Cost (% of inco		no practice	Payments (number per year)	no practice	Cost (% of claim)	21.4
Reliability of sup	oply and transparency of tariffs index (0–8)	0	Time (hours per year)	no practice	Quality of judicial processes index (0–18)	4.5
Registering p	roperty (rank)	150	Total tax and contribution rate (% of profit) Postfiling index (0–100)	no practice no practice	Resolving insolvency (rank)	168
	egistering property (0–100)	47.83	Tostilling lindex (0° 100)	no practice	DTF score for resolving insolvency (0–100)	0.00
Procedures (nur		47.03			Time (years)	no practice
Time (days)		188			Cost (% of estate)	no practice
Cost (% of prop	perty value)	1.6			Recovery rate (cents on the dollar)	0.0
	administration index (0–30)	7.5			Strength of insolvency framework index (0–16)	0.0
SOUTH A	FRICA		Sub-Saharan Africa		GNI per capita (US\$)	5,480
	business rank (1–190)	82	Overall distance to frontier (DTF) score (0–100)	64.89	Population	55,908,865
_			`		•	
Starting a bus		136	Getting credit (rank)	68	Trading across borders (rank)	147
Procedures (nur	tarting a business (0–100)	79.97 7	DTF score for getting credit (0–100) Strength of legal rights index (0–12)	60.00 5	DTF score for trading across borders (0–100) Time to export	58.01
Time (days)	mber)	45	Depth of credit information index (0–12)	5 7	Documentary compliance (hours)	68
Cost (% of inco	ome ner canita)	0.2	Credit bureau coverage (% of adults)	64.4	Border compliance (hours)	100
	al (% of income per capita)	0.0	Credit registry coverage (% of adults)	0.0	Cost to export	100
	,,,,,,				Documentary compliance (US\$)	170
Dealing with	construction permits (rank)	94	Protecting minority investors (rank)	24	Border compliance (US\$)	428
	ealing with construction permits (0–100)	67.53	DTF score for protecting minority investors (0–100)	70.00	Time to import	
Procedures (nur	mber)	20	Extent of disclosure index (0–10)	8	Documentary compliance (hours)	36
Time (days) Cost (% of ware	rahausa valua)	149 1.6	Extent of director liability index (0–10) Ease of shareholder suits index (0–10)	8 8	Border compliance (hours) Cost to import	144
	y control index (0–15)	11.0	Extent of shareholder rights index (0–10)	8	Documentary compliance (US\$)	213
bullaring quality	y control index (o 15)	11.0	Extent of shareholder rights index (0 -10) Extent of ownership and control index (0-10)	6	Border compliance (US\$)	657
Getting electi	ricity (rank)	112	Extent of corporate transparency index (0–10)	4	border compilance (654)	03,
	etting electricity (0–100)	63.21			Enforcing contracts (rank)	115
Procedures (nur	mber)	4	Paying taxes (rank)	46	DTF score for enforcing contracts (0–100)	54.10
Time (days)		84	DTF score for paying taxes (0–100)	80.02	Time (days)	600
Cost (% of inco		146.6	Payments (number per year)	7	Cost (% of claim)	33.2
Reliability of Sup	oply and transparency of tariffs index (0–8)	0	Time (hours per year) Total tax and contribution rate (% of profit)	210 28.9	Quality of judicial processes index (0–18)	7.0
Registering pr	roperty (rank)	107	Postfiling index (0–100)	55.45	Resolving insolvency (rank)	55
	egistering property (0–100)	58.43			DTF score for resolving insolvency (0–100)	57.59
Procedures (nur		7			Time (years)	2.0
Time (days)		23			Cost (% of estate)	18.0
Cost (% of prop		7.6			Recovery rate (cents on the dollar)	34.4
	administration index (0–30)	13.5			Strength of insolvency framework index (0–16)	12.5
SOUTH SL			Sub-Saharan Africa		GNI per capita (US\$)	182
Ease of doing	business rank (1–190)	187	Overall distance to frontier (DTF) score (0–100)	32.86	Population	12,230,730
X Starting a bus	siness (rank)	181	Getting credit (rank)	177	Trading across borders (rank)	178
	tarting a business (0–100)	55.68	DTF score for getting credit (0–100)	10.00	DTF score for trading across borders (0–100)	26.19
Procedures (nur		12	Strength of legal rights index (0–12)	2	Time to export	
Time (days)		13	Depth of credit information index (0–8)	0	Documentary compliance (hours)	192
Cost (% of inco		305.0	Credit bureau coverage (% of adults)	0.0	Border compliance (hours)	146
Mınimum capita	al (% of income per capita)	0.0	Credit registry coverage (% of adults)	0.0	Cost to export	10.
Dealing with	construction permits (rank)	178	Protecting minority investors (rank)	177	Documentary compliance (US\$) Border compliance (US\$)	194 763
	ealing with construction permits (0–100)	42.54	DTF score for protecting minority investors (0–100)	26.67	Time to import	703
Procedures (nur		23	Extent of disclosure index (0–10)	2	Documentary compliance (hours)	360
Time (days)	•	124	Extent of director liability index (0–10)	1	Border compliance (hours)	179
Cost (% of ware		15.3	Ease of shareholder suits index (0–10)	5	Cost to import	
Building quality	y control index (0–15)	7.0	Extent of shareholder rights index (0–10)	2	Documentary compliance (US\$)	350
	wieity (rank)	107	Extent of ownership and control index (0–10)	3	Border compliance (US\$)	781
Cotting	etting electricity (0–100)	187 0.00	Extent of corporate transparency index (0–10)	3	Enforcing contracts (rank)	81
Getting electr	Cuma ciccurcit/ 10-100/	no practice	Paying taxes (rank)	66	DTF score for enforcing contracts (0–100)	58.99
DTF score for ge			DTF score for paying taxes (0–100)	76.75	Time (days)	228
		no practice		37	Cost (% of claim)	30.0
DTF score for ge Procedures (nur	mber)	no practice no practice	Payments (number per year)	31	COSE (/0 OF CIGITI)	2.5
DTF score for ge Procedures (nur Time (days) Cost (% of inco	mber)		Time (hours per year)	210	Quality of judicial processes index (0–18)	3.5
DTF score for go Procedures (nur Time (days) Cost (% of inco Reliability of sup	mber) ome per capita) oply and transparency of tariffs index (0–8)	no practice 0	Time (hours per year) Total tax and contribution rate (% of profit)	210 31.4	Quality of judicial processes index (0–18)	
DTF score for go Procedures (nur Time (days) Cost (% of inco Reliability of sup Registering pr	mber) ome per capita) oply and transparency of tariffs index (0–8) roperty (rank)	no practice 0	Time (hours per year)	210	Quality of judicial processes index (0–18) Resolving insolvency (rank)	168
DTF score for gas Procedures (nur Time (days) Cost (% of inco Reliability of sup Registering pt DTF score for re	mber) ome per capita) oply and transparency of tariffs index (0–8) roperty (rank) egistering property (0–100)	no practice 0 181 31.79	Time (hours per year) Total tax and contribution rate (% of profit)	210 31.4	Quality of judicial processes index (0–18) Resolving insolvency (rank) DTF score for resolving insolvency (0–100)	168 0.00
DTF score for gr Procedures (nur Time (days) Cost (% of inco Reliability of sup Registering pr DTF score for re Procedures (nur	mber) ome per capita) oply and transparency of tariffs index (0–8) roperty (rank) egistering property (0–100)	no practice 0 181 31.79 9	Time (hours per year) Total tax and contribution rate (% of profit)	210 31.4	Quality of judicial processes index (0–18) Resolving insolvency (rank) DTF score for resolving insolvency (0–100) Time (years)	168 0.00 no practice
DTF score for gar Procedures (nur Time (days) Cost (% of inco Reliability of sup Registering pu DTF score for re	mber) ome per capita) opply and transparency of tariffs index (0–8) roperty (rank) egistering property (0–100) mber)	no practice 0 181 31.79	Time (hours per year) Total tax and contribution rate (% of profit)	210 31.4	Quality of judicial processes index (0–18) Resolving insolvency (rank) DTF score for resolving insolvency (0–100)	168 0.00

✗ Change making it more difficult to do business

Second power same (1-190)	SPAIN		OECD high income	ii iiiakiiig it e	asier to do business X Change making it more diff GNI per capita (US\$)	27,520
Discourse for examing bearines (10-10) 65.65 Discourse for printing order (1-10) 1.7 Description (1-10) 1.7 Descrip		28		77.02		46,443,959
Discourse for examing bearines (10-10) 65.65 Discourse for printing order (1-10) 1.7 Description (1-10) 1.7 Descrip	Starting a business (rank)	86	Getting credit (rank)	68	Trading across borders (rank)	1
Time (eggs)						100.00
Carl Pool Floorene or capital 4.8 Credit Jovenso Coverage (% of adults) 1.5 South complane (hosta) 0.7						
Control of Control o						
Description Constitution Const						0
Dealing with construction permits (care) 163 164 165	Millimum capital (% of income per capita)	12.3	Credit registry coverage (% or addits)	79.5		0
Diff case for careing with consistance permits (1-10) Case for grounding intensity intensity intensity intensity intensity intensity intensity intensity intensity (1-10) Case for determinating intensity intensity intensity (1-10) Case for property of the format of determinating intensity intensity (1-10) Case for property intensity (1-10) Case for property intensity intensity intensity (1-10) Case for property intensity (1-10) Case	Dealing with construction permits (rank)	123	Protecting minority investors (rank)	24		0
Time days 28 Secret of director isolity into (0-10) 6 Secret compliance (norm) 0 0 Cort for disastroction value (norm) 11 12 Cort for disastroction value (norm) 12 Cort fo			DTF score for protecting minority investors (0–100)	70.00	Time to import	
Cont In Continue						
Belaffreq guilty carried rice (0-15) 1.1 Detect of hardwarder regist index (0-10) 9 Decumentary controlled (15%) 0.2 Decumentary controlled (15%)						0
Description percentage Security (article) Sec						0
Getting description (smith) 42	Building quality control index (0–15)	11.0				
Particulus (number)	Getting electricity (rank)	42			Border compliance (03\$)	U
Percentage (partners) 15				-	✓ Enforcing contracts (rank)	26
Coct		5	Paying taxes (rank)	34		69.97
					Time (days)	
Total transform process (17.2
Registring property (rank) 7.38 Procedure (party Compt) 7.	Reliability of supply and transparency of tariffs index (0–8)	8			Quality of judicial processes index (0–18)	11.0
Discrete frequenting property (0-100) 73.88	Pagistoring property (rapk)	E2			Posolving insolvency (rank)	10
Procedure (number) 1.5			Postning index (0=100)	93.00		
Time (days)						
Cost (% of property value) Cost (% of varietoses v						
Sealing of larked administration interto (1–30) 2.2 5 5 5 5 5 5 5 5 5						
Security Control Con						
Searing a busines: rank (1-90) 111 Overall distance to frontier (DTF) score (0-100) 58.68 Population 21,203,000 28,	•		Constitution		<u> </u>	
Dif Score for trating a busines (0-100) 87.74 Dif Score for for trating a busines (0-100) 72.29 Procedures frumely 73 9 Depth of credit information index (0-10) 3.60		111		58.86		21,203,000
Dif Score for trating a busines (0-100) 87.74 Dif Score for for trating a busines (0-100) 72.29 Procedures frumely 73 9 Depth of credit information index (0-10) 3.60	Starting a husiness (rank)	77	Cotting credit (rank)	122	Trading across barders (rank)	00
Procedures (number)						
Time (days)						13.23
Cost (% of a name per capita) 10.4 Crefit hursers accessed (% of adults) 15.0 Border compliance (loss) 3.8						48
Minimum capital (% of income per capital)						
Dealing with construction permits (cank) 9.33 Broder compliance (USS) 9.36	Minimum capital (% of income per capita)					
Dif Soze for dealing with construction permits (0-100) 69.33 Trace to import						58
Procedures (number) 13 Extent of disclosure infex (0-10) 5 8 Documentary compliance (hours) 72						366
Time (days)						
Cost (% of warehouse value)						
Building quality control index (0-15) 5.5 Extent of shareholder injthis index (0-10) 6 Bodier compliance (US\$) 283						12
Extent of convership and control index (0-10) 6 Botter compliance (US\$) 300 DIF score for getting electricity (0-100) 70.98						283
Dif score for greightering leachtirety (number) 70.98 Procedures (number) 70.98 Procedures (number) 70.98 Procedures (number) 70.98 Procedures (number) 77.00 Registering property (cank) 157 Registering property (mark) 157 Dif score for registering property (mark) 157 Possibli gnidex (0-100) 45.92 Possibli	bullarily quality control mack (o 15)	5.5				
Procedures (number) 5 Paying taxes (rank) 158 Paying taxes (rank) 170 15 (cost (% of income per capital) 777.0 770 Payments (number per year) 47 626 (day) 3.318 170 1818 18	Getting electricity (rank)	93				
Time (days)						
Cost (% of income per capita) 77.0 Payments (number per year) 47 Cost (% of claim) 22.8						
Registering property (rank) 157 Resolving insolvency (rank) 158 Resolving insolvency (rank) 15						
Total tax and contribution rate (% of profit) 55.2						
Registering property (anak) 157 Postfilling index (0-100) 45.92 DIF score for resoluting property (0-100) 45.92 Procedures (number) 9 Time (days) Time	Reliability of supply and transparency of tallits lindex (0-6)	J			Quality of Judicial processes fildex (0-16)	7.5
DIF score for registering property (0-100) 45-92 Freedures (number) 9 Freedures (number) 9 Freedures (number) 100	Registering property (rank)	157			Resolving insolvency (rank)	88
Time (days) Cost (% of property value) 5.1 Quality of land administration index (0–30) 2.5 ST. KITT'S AND NEV/S Ease of doing business rank (1–90) 134 Overall distance to frontier (DTF) score (0–100) 5.4.5.27 Starting a business (ank) 91 Off score for starting, a business (0–100) 185.76 DIF score for starting, a business (0–100) 185.76 Procedures (number) 7 Strength of insolvency framework index (0–10) 185.76 Strength of legal rights index (0–12) Time (days) 185.5 Depth of credit information index (0–8) 0.0 Credit registry overage (% of adults) 0.0 Credit registry overage (% of adults) 0.0 Cost (% of rome per capita) 10. Cost (% of restate) 159 V Trading across borders (rank) 159 V Trading across borders (rank) 159 DF score for starting, a business (o–100) 171me (days) 185 Depth of credit information index (0–8) 0.0 Credit registry overage (% of adults) 0.0 Credit registry overage (% of adults) 0.0 Dealing with construction permits (ank) 119 DIF score for dealing with construction permits (o–100) 162 Cost (% of income per capita) 105 Extent of director liability index (0–10) 11 Extent of discosure index (0–10) 12 Extent of director liability index (0–10) 13 Extent of shareholder suits index (0–10) 14 DIF score for getting electricity (rank) 19 DIF score for patting judge (1–10) 19 Extent of director liability index (0–10) 11 Extent of director liability index (0–10) 11 Extent of director liability index (0–10) 12 Extent of orwnership and control index (0–10) 15 Extent of shareholder suits index (0–10) 17 Extent of shareholder suits index (0–10) 17 Extent of shareholder suits index (0–10) 17 Extent of shareholder inglits index (0–10) 17 Extent of shareholder inglits index (0–10) 17 Extent of shareholder suits index (0–10) 17 Extent of shareholder inglits index (0–10) 17 Extent of shareholder inglits index (0–10) 17 Extent of shareholder inglits index (0–10) 18 Extent of orwnership and control index (0–10) 18 Extent of orwnership and control index (0–10) 18 Extent of orwnership and control index (0–10) 17 Extent						
Cost (% of property value) Quality of land administration index (0–30) 2.5 ST. KITTS AND NEVIS Ease of doing business rank (1–190) 134 Overall distance to frontier (DTF) score (0–100) 54.52 For population SN. per capita (USS) Strength of insolvency framework index (0–16) 54.821 Starting a business (nank) 91 Getting redit (nank) 159 OFF score for starting a business (0–100) 85.76 DTF score for getting credit (0–100) 159 OFF score for starting a business (0–100) 150 OFF score for starting a business (0–100) 150 OFF score for starting a business (0–100) 151 Starting a business (0–100) 152 Starting a business (0–100) 153 OFF score for starting a business (0–100) 154 OFF score for starting a business (0–100) 155 OFF score for getting credit (0–100) 150 OFF score for starting a business (0–100)	Procedures (number)	9			Time (years)	1.7
Quality of land administration index (0–30) 2.5 Str.KITTS AND NEVIS Latin America & Caribbean Soll per capita (USS) Stating a business rank (1–190) S54,821 Starting a business (nnk) DIF score for starting a business (0–100) S57,0 Strength of legal rights index (0–100) S54,821 Starting a business (0–100) S57,0 DIF score for starting a cross borders (nnk) DIF score for getting credit (0–100) S57,0 DIF score for getting across borders (0–100) S57,0 DIF score for getting across borders (0–100) S57,0 DIF score for getting across borders (nnk) DIF score for trading across borders (nnk) DIF score for trading across borders (nnk) DIF score for trading across borders (0–100) S57,0 DIF score for getting credit (0–100) S57,0 DIF score for getting across borders (0–100) S57,0 DIF score for getting across borders (nnk) DIF score for trading across borders (0–100) S57,0 DIF score for trading across borders (0–100) S57,0 DIF score for getting across borders (0–100) S57,0 DIF score for capita) Documentary compliance (hours) Documentary compliance (hours) Documentary compliance (US\$) Documentary compliance (0urs) Documentary compliance (0urs) Documentary compliance (0urs) S57,0 Documentary compliance (0urs) S57,0 Documentary compliance (0urs) Documentary compliance (0urs) Documentary compliance (0urs) Documentary						10.0
ST. KITTS AND NEVIS Latin America & Caribbean GNI per capita (USS) 15,850						
Starting a business (rank) 91 Cetting credit ((ank) 159 V Tading across borders (rank) 66 DTF score for starting a business (cank) 91 OTF score for getting abusiness (cank) 07 Strength of legal rights index (0–12) 5 Time to export Time (days) 18.5 Depth of credit information index (0–8) 0 Documentary compliance (hours) 24 Cost (% of income per capita) 7.2 Credit bureau coverage (% of adults) 0.0 Border compliance (hours) 27 Cost (to export Documentary compliance (bours) 0.0 Credit registry coverage (% of adults) 0.0 Border compliance (bours) 0.0 Documentary compliance (bours) 0.0 0.	Quality of land administration index (0–30)	2.5			Strength of insolvency framework index (0–16)	7.0
Starting a business (rank) 91 Getting credit (rank) 159 V Trading across borders (rank) 66 DTF score for starting a business (0–100) 85.76 DTF score for getting credit (0–100) 25.00 DTF score for starting a business (0–100) 85.76 DTF score for getting credit (0–100) 25.00 DTF score for starting a business (0–100) 77 Strength of legal rights index (0–12) 5 Time to export Time (days) 18.5 Dealing with construction per capita) 7.2 Credit bureau coverage (% of adults) 0.0 Credit registry coverage (% of adults) 0.0 Dealing with construction permits (rank) 33 DTF score for dealing with construction permits (rank) 33 DTF score for dealing with construction permits (0–100) 76.27 Procedures (number) 11 Extent of disclosure index (0–10) 4 Documentary compliance (luS\$) 335 Time to import Decumentary compliance (US\$) 335 Time to import Time (days) 105 Extent of director liability index (0–10) 8 Border compliance (bours) 337 Time to import Time (days) 105 Extent of director liability index (0–10) 8 Border compliance (hours) 333 Time to import Time (days) 105 Extent of director liability index (0–10) 8 Border compliance (hours) 333 Time to import Time (days) 105 Extent of director liability index (0–10) 8 Border compliance (hours) 333 Time to import Time (days) 105 Extent of director liability index (0–10) 8 Border compliance (hours) 33 Border compliance (hours) 33 Time (days) 105 Extent of shareholder suits index (0–10) 8 Extent of shareholder suits index (0–10) 4 Documentary compliance (hours) 33 Border compliance (hours) 33 Time (days) 11 Extent of opporate transparency index (0–10) 4 Documentary compliance (hours) 33 Time (days) 11 Extent of opporate transparency index (0–10) 4 Documentary compliance (hours) 33 DTF score for gesting electricity (nank) 50 Extent of opporate transparency index (0–10) 4 DTF score for gesting electricity (nank) 50 DTF score for enforcing contracts (nank) 50 DTF	ST. KITTS AND NEVIS		Latin America & Caribbean		GNI per capita (US\$)	15,850
DTF score for starting a business (0–100) 85.76 Procedures (number) 7 Strength of legal rights index (0–10) 5 Time to export	Ease of doing business rank (1–190)	134	Overall distance to frontier (DTF) score (0–100)	54.52	Population	54,821
DTF score for starting a business (0–100) 85.76 Procedures (number) 7 Strength of legal rights index (0–10) 5 Time to export	Starting a business (rank)	91	Getting credit (rank)	159	✓ Trading across borders (rank)	66
Time (days) 18.5 Depth of credit information index (0-8) Oost (% of income per capita) 7.2 Credit bureau coverage (% of adults) O.0 Border compliance (hours) 27 Minimum capital (% of income per capita) Oocat to export Documentary compliance (hours) 10.0 Cost to export Documentary compliance (US\$) 10.0 Dealing with construction permits (rank) DIF score for dealing with construction permits (0-100) Procedures (number) Time (days) Oocat (% of income per capita) Oocat (% of income per capita) Oocat (% of warehouse value) Building quality control index (0-15) Procedures (number) Total tax and contribution rate (% of property value) Pages of property value) DIF score for gedisting information index (0-100) Oocat doe knows Oocat (ocone per capita) Oocat (cest to export Documentary compliance (US\$) 335 Time to import Documentary compliance (US\$) 336 Time to import Documentary compliance (US\$) 337 Cost (% of warehouse value) 8 Border compliance (hours) 8 Border compliance (hours) 337 Cost (% of warehouse value) 8 Border compliance (hours) 9 Border compliance (hours) 9 Border compliance (hours) 13 Border compliance (hours) 13 Border compliance (US\$) 13 Border compliance (US\$) 13 Border compliance (US\$) 14 Documentary compliance (US\$) 9 Oocat (be doe to import 15 Extent of disclosure index (0-10) 16 Extent of shareholder rights index (0-10) 1 Border compliance (US\$) 13 Border compliance (US\$) 13 Border compliance (US\$) 13 Border compliance (US\$) 14 Documentary compliance (US\$) 9 Oocate tax port of tax to import to import to index (0-10) 1 Border compliance (US\$) 1 Border compl						
Cost (% of income per capita) 7.2 Credit bureau coverage (% of adults) 0.0 Border compliance (hours) 27 Minimum capital (% of income per capita) 0.0 Credit registry coverage (% of adults) 0.0 Cost to export Dealing with construction permits (rank) 33 DTF score for dealing with construction permits (0–100) 76.27 DTF score for protecting minority investors (rank) 119 Extent of disclosure index (0–10) 4 Documentary compliance (US\$) 335 Time (days) 115 Extent of disclosure index (0–10) 8 Border compliance (US\$) 335 Time to import Documentary compliance (US\$) 335 Time to import Extent of disclosure index (0–10) 8 Border compliance (US\$) 335 Time to import Documentary compliance (hours) 333 Time (days) 105 Extent of disclosure index (0–10) 8 Border compliance (hours) 333 Time (days) 105 Extent of disclosure index (0–10) 8 Border compliance (US\$) 335 Time to import Extent of disclosure index (0–10) 8 Border compliance (US\$) 335 Time to import Documentary compliance (hours) 333 Time to import Extent of disclosure index (0–10) 8 Border compliance (US\$) 335 Time to import Extent of disclosure index (0–10) 8 Border compliance (US\$) 335 Time to import Extent of disclosure index (0–10) 8 Border compliance (US\$) 333 Time to import Extent of disclosure index (0–10) 8 Border compliance (hours) 333 Time to import Extent of disclosure index (0–10) 8 Border compliance (US\$) 335 Time to import Extent of disclosure index (0–10) 8 Border compliance (US\$) 335 Time to import Extent of disclosure index (0–10) 8 Border compliance (US\$) 333 Time to import Extent of disclosure index (0–10) 8 Border compliance (US\$) 333 Time to import Extent of disclosure index (0–10) 4 Documentary compliance (US\$) 90 Extent of originate index (0–10) 1 Border compliance (US\$) 90 Extent of originate index (0–10) 1 Border compliance (US\$) 90 DTF score for epiding equality control index (0–10) 1 Border compliance (US\$) 90 DTF score for epiding equality (0–100) 65.51 Time (days) 10 Extent of overall extent of overall extent of overall extent of	Procedures (number)	7		5	Time to export	
Minimum capital (% of income per capita) Dealing with construction permits (rank) DTF score for dealing with construction permits (0–100) Time (days) DTF score for dealing with construction permits (0–100) Time (days) DTF score for dealing with construction permits (0–100) Time (days) DTF score for dealing with construction permits (0–100) Time (days) DTF score for perticular minority investors (0–100) Time (days) DTF score for protecting minority investors (0–100) Time (days) Time to import A Documentary compliance (hours) Time to import A Documentary compliance (hours) Time to import A Cost to koft or compliance (hours) Time to import A Documentary compliance (hours) Time to import A Documentary compliance (hours) Time to import A Documentary compliance (hours) Time to import A Documentary compliance (hours) Time to import A Documentary compliance (hours) Time to import A Documentary compliance (hours) Time to import A Documentary compliance (hours) Time to import A Documentary compliance (hours) Time to import A Documentary compliance (hours) Time to import A Documentary compliance (hours) Time to import A Documentary compliance (hours) Time to import A Documentary compliance (hours) Time to import A Documentary compliance (hours) Time to import A Documentary compliance (hours) Time to import A Documentary compliance (hours) Time to import A Documentary compliance (hours) B Order compliance (hours)						
Dealing with construction permits (rank) DTF score for dealing with construction permits (0–100) Procedures (number) Time (days) Building quality control index (0–15) Building quality control index (0–10) Procedures (number) Building quelity (ontrol index (0–10) Procedures (number) TF score for getting electricity (rank) Porcedures (number) Porcedures (number) Building quality control index (0–10) Procedures (number) TF score for getting electricity (10–100) Procedures (number) Time (days) Building aleltricity (10–100) Procedures (number) Time (days) Building alectricity (10–100) Procedures (number) Time (days) Registering property (rank) DFF score for protecting minority investors (rank) DFF score for protecting minority investors (0–100) AB Border compliance (hours) Border compliance (hours) Border compliance (US\$) Border compli						27
Dealing with construction permits (rank) 33 Protecting minority investors (rank) 119 DTF score for dealing with construction permits (0–100) 76.27 DTF score for protecting minority investors (0–100) 48.33 Time to import 1 time to import 2 time to import 3 and 3 and 3 time to import 3 and 3 time to import 3 and 3 and 3 time to import 4 and 3 and 3 and 3 time to import 4 and 3 and 3 time to import 4 and 3 and 3	Minimum capital (% of income per capita)	0.0	Credit registry coverage (% of adults)	0.0		
DTF score for dealing with construction permits (0–100) 76.27 Procedures (number) 11 Extent of disclosure index (0–10) 4 Documentary compliance (hours) 33 Time to import Sequence (number) 10.5 Extent of disclosure index (0–10) 8 Border compliance (hours) 37 Cost (% of warehouse value) 0.3 Ease of shareholder sights index (0–10) 8 Cost to import Building quality control index (0–15) 8.0 Extent of director liability index (0–10) 8 Cost to import Building quality control index (0–15) 8.0 Extent of shareholder rights index (0–10) 1 Border compliance (hours) 90 Extent of ownership and control index (0–10) 4 Documentary compliance (US\$) 90 Extent of ownership and control index (0–10) 4 DTF score for getting electricity (nank) 94 DTF score for getting electricity (0–100) 70.10 Procedures (number) 4 Paying taxes (rank) 124 Cost (% of income per capita) 239.2 Payments (number per year) 39 Cost (% of daim) 26.6 Reliability of supply and transparency of tariffs index (0–8) 0 Time (hours per year) 203 Total tax and contribution rate (% of profit) 49.7 Registering property (rank) 184 DTF score for registering property (0–100) 28.80 DTF score for registering property (0–100) 28.80 DTF score for registering property (0–100) 28.80 DTF score for registering property (1–100) 28.80 DTF score for register	Dealing with assets the security	22	Due to ation a main a vita a increase or (ready)	110		
Procedures (number) 11 Extent of disclosure index (0-10) 4 Documentary compliance (hours) 33 Time (days) 105 Extent of director liability index (0-10) 8 Border compliance (hours) 37 Cost (% of warehouse value) 8.0 Extent of shareholder rights index (0-10) 8.0 Extent of shareholder rights index (0-10) 8.0 Extent of shareholder rights index (0-10) 8 Documentary compliance (hours) 8 Cost to import 9 Documentary compliance (US\$) 90 Extent of ownership and control index (0-10) 1 Border compliance (US\$) 311 Series for getting electricity (nank) 94 Extent of corporate transparency index (0-10) 9 Procedures (number) 1 Time (days) 1 Soft of income per capita) 1 Registering property (rank) 1 Soft of income per capita) 1 Soft of income per capita 2 Soft of income per capita 3 Soft of income per capita 2 Soft of income per capita 3 Soft of i						333
Time (days) Cost (% of warehouse value) Building quality control index (0–15) Extent of director liability index (0–10) Extent of director liability index (0–10) Extent of warehouse value) Building quality control index (0–15) Extent of swareholder suits index (0–10) Extent of ownership and control index (0–10) Procedures (number) Time (days) Paying taxes (rank) DIF score for petting electricity (0–100) Procedures (number) Time (days) Registering property (rank) DIF score for petting electricity (0–100) Procedures (number) Registering property (rank) DIF score for petting electricity (0–100) Procedures (number) Registering property (rank) DIF score for perior (petting electricity (0–100) Procedures (number) Time (hours per year) Total tax and contribution rate (% of profit) Postfling index (0–10) Procedures (number) Registering property (rank) DIF score for perior (petting electricity (0–100) Registering property (rank) DIF score for registering property (0–100) 28.80 Procedures (number) Extent of director liability index (0–10) Extent of director liability index (0–10) 4 Extent of director liability index (0–10) 4 Extent of director liability index (0–10) 1 Border compliance (lots) Border compliance (US\$) 311 Enforcing contracts (rank) DIF score for enforcing contracts (0–100) 65.51 Time (days) Cost (% of income per capita) 239. Quality of judicial processes index (0–18) DIF score for resolving insolvency (rank) DIF score for resolving insolvency (rank) DIF score for resolving insolvency (0–100) 0.00 Procedures (number) Time (days) Cost (% of property value) 11.5						33
Cost (% of warehouse value) Building quality control index (0–15) Building quality control index (0–15) Building quality control index (0–15) Building quality control index (0–16) Extent of shareholder rights index (0–10) Extent of convership and control index (0–10) Pocedures (number) Time (days) Cost (% of income per capita) Registering property (rank) DTF score for registering property (rank) DTF score for paying taxes (0–100) Registering property (rank) DTF score for registering property (0–100) Registering property (nank) DTF score for registering property (0–100) Registering property (nank) DTF score for registering property (0–100) Registering property (nank) DTF score for registering property (0–100) Registering property (nank) DTF score for registering property (0–100) Registering property (nank) DTF score for registering property (0–100) Registering property (nank) DTF score for registering property (0–100) Registering property (nank) DTF score for registering property (0–100) DTF score for registering property (0–100) DTF score for registering property (0–100) Registering property (nank) DTF score for registering property (0–100) DTF score for resolving insolvency (0–100) Registering property (0–100) DTF score for resolving insolvency (0–100) DTF score for resolving insolvency (0–100) Registering property (0–100) DTF score for resolving insolvency (0–100) DTF score for resolving insolvency (0–100) Re						
Extent of ownership and control index (0-10) 1 Border compliance (US\$) 311	Cost (% of warehouse value)		Ease of shareholder suits index (0-10)		Cost to import	
Getting electricity (rank) DTF score for getting electricity (0-100) 70.10 Procedures (number) 18 DTF score for paying taxes (rank) DTF score for paying taxes (0-100) 11.5 Registering property (rank) DTF score for registering property (0-100) 28.80 DTF score for registering property (0-100) 28.80 DTF score for registering property (ank) DTF score for registering property (1.00) 28.80 DTF score for resolving insolvency (1.00) 0.00 Time (days) 0.0	Building quality control index (0–15)	8.0				
DTF score for getting electricity (0–100) 70.10 Procedures (number) 4 Imm (days) 18 Cost (% of income per capita) 239.2 Reliability of supply and transparency of tariffs index (0–8) 184 DTF score for registering property (rank) 184 DTF score for registering property (rank) 184 DTF score for registering property (0–100) 28.80 Procedures (number) 6 Paying taxes (rank) 124 Paying taxes (rank) 124 DTF score for paying taxes (0–100) 64.41 Time (days) 25.8 Time (hours per year) 203 Total tax and contribution rate (% of profit) 49.7 Registering property (rank) 184 DTF score for registering property (0–100) 28.80 Procedures (number) 6 Time (days) 224 Cost (% of property value) 11.0 Enforcing contracts (rank) 50 DTF score for enforcing contracts (0–100) 65.51 Time (days) 27.8 Resolving insolvency (rank) 1168 DTF score for resolving insolvency (rank) 168 DTF score for resolving insolvency (0–100) 0.00 Time (years) 10 cost (% of property value) 11.0 Enforcing contracts (rank) 50 DTF score for enforcing contracts (0–100) 65.51 Time (days) 75.73 Resolving insolvency (rank) 1168 DTF score for resolving insolvency (0–100) 0.00 Time (years) 10 cost (% of estate) 10 cost (% of property value) 11.0	Cotting electricity (reply)	0.4			Border compliance (US\$)	311
Procedures (number) 18 DTF score for paying taxes (rank) 18 DTF score for paying taxes (0-100) 65.51 Time (days) 239.2 Payments (number per year) 39 Cost (% of income per capita) Reliability of supply and transparency of tariffs index (0-8) 18 DTF score for paying taxes (0-100) 17 Time (hours per year) 18 DTF score for registering property (rank) 184 DTF score for registering property (0-100) 28.80 Procedures (number) 184 DTF score for registering property (0-100) 28.80 Procedures (number) 184 DTF score for registering property (0-100) 28.80 Procedures (number) 185 DTF score for registering property (alw) 186 DTF score for registering property (0-100) 28.80 Procedures (number) 186 DTF score for resolving insolvency (rank) DTF score for resolving insolvency (0-100) 0.00 Time (days) 186 DTF score for resolving insolvency (0-100) 0.00 Time (days) 186 DTF score for resolving insolvency (0-100) 0.00 Time (years) 187 Resolving insolvency (1-100) 0.00 0.00 0.00 0.00 0.00 0.00 0.00			Exterit or corporate transparency index (U=10)	4	Enforcing contracts (rank)	50
Time (days) 18 DTF score for paying taxes (0–100) 64.41 Time (days) 578 Cost (% of income per capita) 239.2 Payments (number per year) 39 Cost (% of claim) 26.6 Reliability of supply and transparency of tariffs index (0–8) 1 Time (hours per year) 203 Quality of judicial processes index (0–18) 11.5 Registering property (rank) 184 Postfiling index (0–100) 75.73 Resolving insolvency (rank) 168 DTF score for registering property (0–100) 28.80 Procedures (number) 6 Time (days) 224 Cost (% of property value) 11.0 Time (days) 1 Time			Paving taxes (rank)	174		
Cost (% of income per capita) Reliability of supply and transparency of tariffs index (0–8) Reliability of supply and transparency of tariffs index (0–8) Registering property (rank) 184 DTF score for registering property (0–100) 28.80 Procedures (number) 66 Time (days) 239 Cost (% of claim) 26.6 Resolving insolvency (rank) 184 DTF score for registering property (0–100) 28.80 Procedures (number) 66 Time (days) 294 Cost (% of property value) 39 Cost (% of claim) 49.7 Resolving insolvency (rank) 168 DTF score for resolving insolvency (rank) 168 DTF score for resolving insolvency (o–100) 0.00 Time (years) 10 cost (% of estate) 10 cost (% of estate) 11.00 Recovery rate (cents on the dollar) 0.00						
Reliability of supply and transparency of tariffs index (0–8) Time (hours per year) Total tax and contribution rate (% of profit) Registering property (rank) DTF score for registering property (0–100) Procedures (number) Cast (% of property value) Procedures (number) Cast (% of property value) Time (days) Cast (% of property value) Procedures (number) Cast (% of property value) Recovery rate (cents on the dollar) Recovery rate (cents on the dollar) 11.5 Quality of judicial processes index (0–18) 11.5 Resolving insolvency (rank) DTF score for resolving insolvency (rank) DTF score for resolving insolvency (0–100) O.00 Oost (% of estate) Recovery rate (cents on the dollar) O.00						
Registering property (rank) 184 Postfiling index (0–100) 75.73 Resolving insolvency (rank) 168 DTF score for registering property (0–100) 28.80 Procedures (number) 6 5 Time (days) 224 Cost (% of property value) 11.0 Total tax and contribution rate (% of profit) 49.7 Postfiling index (0–100) 75.73 Resolving insolvency (rank) 168 DTF score for resolving insolvency (0–100) 0.00 Time (vears) no practice Cost (% of estate) no practice Recovery rate (cents on the dollar) 0.0			Time (hours per year)			
DTF score for registering property (0–100) 28.80 Procedures (number) 6 Time (days) Cost (% of property value) 11.0 DTF score for resolving insolvency (0–100) 10.00 Tone (years) 10.00 11.0 DTF score for resolving insolvency (0–100) 10.00 1						
Procedures (number) 6 Time (years) no practice Time (days) 224 Cost (% of estate) no practice Cost (% of property value) 11.0 Recovery rate (cents on the dollar) 0.0			Postfiling index (0–100)	75.73		
Time (days) 224 Cost (% of estate) no practice Cost (% of property value) 11.0 Recovery rate (cents on the dollar) 0.0						
Cost (% of property value) 11.0 Recovery rate (cents on the dollar) 0.0						
Quality of land administration index (0–30) 9.0 Strength of insolvency framework index (0–16) 0.0						

✗ Change making it more difficult to do business

ST. LUCIA Ease of doing business rank (1–190)	04	Latin America & Caribbean Overall distance to frontier (DTF) score (0–100)	62.88	GNI per capita (US\$)	7,670 178.015
• • • • • • • • • • • • • • • • • • • •	91			Population	
Starting a business (rank)	69	Getting credit (rank)	159	Trading across borders (rank)	82
DTF score for starting a business (0–100) Procedures (number)	88.79 5	DTF score for getting credit (0–100) Strength of legal rights index (0–12)	25.00 5	DTF score for trading across borders (0–100) Time to export	73.87
Time (days)	11	Depth of credit information index (0–8)	0	Documentary compliance (hours)	19
Cost (% of income per capita)	21.5	Credit bureau coverage (% of adults)	0.0	Border compliance (hours)	27
Minimum capital (% of income per capita)	0.0	Credit registry coverage (% of adults)	0.0	Cost to export	63
Dealing with construction permits (rank)	34	Protecting minority investors (rank)	96	Documentary compliance (US\$) Border compliance (US\$)	718
DTF score for dealing with construction permits (0–100)	76.21	DTF score for protecting minority investors (0–100)	51.67	Time to import	
Procedures (number)	14	Extent of disclosure index (0–10)	4	Documentary compliance (hours)	14
Time (days) Cost (% of warehouse value)	116 0.6	Extent of director liability index (0–10) Ease of shareholder suits index (0–10)	8 8	Border compliance (hours) Cost to import	27
Building quality control index (0–15)	10.5	Extent of shareholder rights index (0–10)	4	Documentary compliance (US\$)	98
		Extent of ownership and control index (0–10)	4	Border compliance (US\$)	842
Getting electricity (rank)	43	Extent of corporate transparency index (0–10)	3	•	
DTF score for getting electricity (0–100)	82.88	Design of Association 10	7.4	Enforcing contracts (rank)	71
Procedures (number) Time (days)	6 26	Paying taxes (rank) DTF score for paying taxes (0–100)	74 75.73	DTF score for enforcing contracts (0–100) Time (days)	59.67 645
Cost (% of income per capita)	203.7	Payments (number per year)	35	Cost (% of claim)	37.3
Reliability of supply and transparency of tariffs index (0-8)	7	Time (hours per year)	110	Quality of judicial processes index (0-18)	11.5
		Total tax and contribution rate (% of profit)	34.7		
Registering property (rank)	105	Postfiling index (0–100)	77.80	Resolving insolvency (rank)	127
DTF score for registering property (0–100)	59.16			DTF score for resolving insolvency (0–100)	35.83
Procedures (number) Time (days)	9 17			Time (years) Cost (% of estate)	2.0 9.0
Cost (% of property value)	7.6			Recovery rate (cents on the dollar)	43.3
Quality of land administration index (0–30)	18.5			Strength of insolvency framework index (0–16)	4.0
ST. VINCENT AND THE GRENADINES		Latin America & Caribbean		GNI per capita (US\$)	6,790
Ease of doing business rank (1–190)	129	Overall distance to frontier (DTF) score (0–100)	55.72	Population	109,643
Starting a business (rank)	85	Getting credit (rank)	159	Trading across borders (rank)	93
DTF score for starting a business (0–100)	86.82	DTF score for getting credit (0–100)	25.00	DTF score for trading across borders (0–100)	71.08
Procedures (number)	7	Strength of legal rights index (0–12)	5	Time to export	
Time (days)	10	Depth of credit information index (0–8)	0	Documentary compliance (hours)	72
Cost (% of income per capita)	15.8	Credit bureau coverage (% of adults)	0.0	Border compliance (hours)	28
Minimum capital (% of income per capita)	0.0	Credit registry coverage (% of adults)	0.0	Cost to export Documentary compliance (US\$)	80
Dealing with construction permits (rank)	44	Protecting minority investors (rank)	96	Border compliance (US\$)	425
DTF score for dealing with construction permits (0–100)	74.42	DTF score for protecting minority investors (0–100)	51.67	Time to import	
Procedures (number)	14	Extent of disclosure index (0–10)	4	Documentary compliance (hours)	24
Time (days)	92 0.1	Extent of director liability index (0–10) Ease of shareholder suits index (0–10)	8 8	Border compliance (hours)	48
Cost (% of warehouse value) Building quality control index (0—15)	8.0	Extent of shareholder rights index (0–10)	4	Cost to import Documentary compliance (US\$)	90
ballating quality control mack (0 15)	0.0	Extent of smarrholder rights index (0 –10)	4	Border compliance (US\$)	875
Getting electricity (rank)	90	Extent of corporate transparency index (0-10)	3	, , , ,	
DTF score for getting electricity (0–100)	71.14	• • • • • • •	404	Enforcing contracts (rank)	53
Procedures (number) Time (days)	3 52	Paying taxes (rank) DTF score for paying taxes (0–100)	70.26	DTF score for enforcing contracts (0–100) Time (days)	63.66 595
Cost (% of income per capita)	52.5	Payments (number per year)	36	Cost (% of claim)	30.3
Reliability of supply and transparency of tariffs index (0–8)	0	Time (hours per year)	108	Quality of judicial processes index (0–18)	11.5
		Total tax and contribution rate (% of profit)	39.3		
Registering property (rank) DTF score for registering property (0–100)	166 43.10	Postfiling index (0–100)	63.89	Resolving insolvency (rank)	168 0.00
Procedures (number)	43.10			DTF score for resolving insolvency (0–100) Time (years)	no practice
Time (days)	47			Cost (% of estate)	no practice
Cost (% of property value)	11.8			Recovery rate (cents on the dollar)	0.0
Quality of land administration index (0–30)	7.0			Strength of insolvency framework index (0–16)	0.0
SUDAN		Sub-Saharan Africa		GNI per capita (US\$)	2,140
Ease of doing business rank (1–190)	170	Overall distance to frontier (DTF) score (0–100)	44.46	Population	39,578,828
Starting a business (rank)	159	Getting credit (rank)	173	Trading across borders (rank)	185
DTF score for starting a business (0–100)	73.51	DTF score for getting credit (0–100)	15.00	DTF score for trading across borders (0–100)	19.16
Procedures (number)	10.5	Strength of legal rights index (0–12)	3	Time to export	100
Time (days) Cost (% of income per capita)	36.5 27.8	Depth of credit information index (0–8) Credit bureau coverage (% of adults)	0 2.4	Documentary compliance (hours) Border compliance (hours)	190 162
Minimum capital (% of income per capita)	0.0	Credit bureau coverage (% of adults)	0.0	Cost to export	102
minimum capital (70 of meome per capita)	0.0	erealt registry corelage (70 or addits)	0.0	Documentary compliance (US\$)	428
Dealing with construction permits (rank)	133	Protecting minority investors (rank)	186	Border compliance (US\$)	950
DTF score for dealing with construction permits (0–100)	61.63	DTF score for protecting minority investors (0–100)	23.33	Time to import	122
Procedures (number) Time (days)	15 270	Extent of disclosure index (0–10) Extent of director liability index (0–10)	3 1	Documentary compliance (hours) Border compliance (hours)	132 144
Cost (% of warehouse value)	2.0	Ease of shareholder suits index (0–10)	4	Cost to import	1-1-1
Building quality control index (0–15)	10.0	Extent of shareholder rights index (0-10)	3	Documentary compliance (US\$)	420
		Extent of ownership and control index (0–10)	2	Border compliance (US\$)	1,093
Getting electricity (rank) DTF score for getting electricity (0–100)	110 63.26	Extent of corporate transparency index (0–10)	1	Enforcing contracts (rank)	146
Procedures (number)	5	Paying taxes (rank)	163	DTF score for enforcing contracts (0–100)	46.91
Time (days)	70	DTF score for paying taxes (0–100)	51.80	Time (days)	810
Cost (% of income per capita)	2,311.2	Payments (number per year)	42	Cost (% of claim)	19.8
Reliability of supply and transparency of tariffs index (0–8)	3	Time (hours per year)	180	Quality of judicial processes index (0–18)	3.5
Registering property (rank)	89	Total tax and contribution rate (% of profit) Postfiling index (0–100)	45.4 20.20	Resolving insolvency (rank)	154
DTF score for registering property (0–100)	63.62	rosuming index (0=100)	20.20	DTF score for resolving insolvency (0–100)	26.39
DTF SCORE FOI TEGISLETITIA DICIDETTY (0-100)					
Procedures (number)	6			Time (years)	2.0
Procedures (number) Time (days)	6 11			Cost (% of estate)	20.0
Procedures (number)	6				

✗ Change making it more difficult to do business

	SURINAME Ease of doing business rank (1–190)	165	Latin America & Caribbean Overall distance to frontier (DTF) score (0–100)	46.87	GNI per capita (US\$) Population	7,070 558.368
	` ′				•	
	Starting a business (rank) DTF score for starting a business (0–100)	186 48.27	Getting credit (rank) DTF score for getting credit (0–100)	177 10.00	Trading across borders (rank) DTF score for trading across borders (0–100)	75.02
	Procedures (number)	13.5	Strength of legal rights index (0–12)	2	Time to export	/5.02
	Time (days)	84.5	Depth of credit information index (0–8)	0	Documentary compliance (hours)	12
	Cost (% of income per capita)	97.8	Credit bureau coverage (% of adults)	0.0	Border compliance (hours)	84
	Minimum capital (% of income per capita)	0.3	Credit registry coverage (% of adults)	0.0	Cost to export	
	D - I'm ith t t ith (1)	104	But the still and a single still the state of the state o	1.67	Documentary compliance (US\$)	40
	Dealing with construction permits (rank) DTF score for dealing with construction permits (0–100)	104 66.40	Protecting minority investors (rank) DTF score for protecting minority investors (0–100)	167 35.00	Border compliance (US\$) Time to import	468
	Procedures (number)	10	Extent of disclosure index (0–10)	33.00	Documentary compliance (hours)	24
	Time (days)	223	Extent of director liability index (0–10)	0	Border compliance (hours)	48
	Cost (% of warehouse value)	0.2	Ease of shareholder suits index (0–10)	6	Cost to import	
	Building quality control index (0–15)	6.5	Extent of shareholder rights index (0–10)	8	Documentary compliance (US\$)	40
	Carrier and state (cont.)	121	Extent of ownership and control index (0–10)	4	Border compliance (US\$)	658
	Getting electricity (rank) DTF score for getting electricity (0–100)	131 58.55	Extent of corporate transparency index (0–10)	2	Enforcing contracts (rapk)	187
	Procedures (number)	38.33	Paying taxes (rank)	102	Enforcing contracts (rank) DTF score for enforcing contracts (0–100)	25.94
	Time (days)	113	DTF score for paying taxes (0–100)	69.55	Time (days)	1,715
	Cost (% of income per capita)	633.7	Payments (number per year)	30	Cost (% of claim)	37.1
	Reliability of supply and transparency of tariffs index (0-8)	0	Time (hours per year)	199	Quality of judicial processes index (0-18)	3.5
			Total tax and contribution rate (% of profit)	27.9		
~	Registering property (rank)	156	Postfiling index (0–100)	48.85	Resolving insolvency (rank)	135
	DTF score for registering property (0–100)	45.95			DTF score for resolving insolvency (0–100)	33.98
	Procedures (number)	6			Time (years)	5.0
	Time (days)	46 12.7			Cost (% of estate)	30.0
	Cost (% of property value) Quality of land administration index (0–30)	13.7 11.5			Recovery rate (cents on the dollar) Strength of insolvency framework index (0–16)	8.0 9.5
	<u> </u>	11.3			* * * * * * * * * * * * * * * * * * * *	
	SWAZILAND	442	Sub-Saharan Africa	E0.00	GNI per capita (US\$)	2,830
	Ease of doing business rank (1–190)	112	Overall distance to frontier (DTF) score (0-100)	58.82	Population	1,343,098
	Starting a business (rank)	158	✓ Getting credit (rank)	77	✓ Trading across borders (rank)	32
	DTF score for starting a business (0–100)	74.35	DTF score for getting credit (0–100)	55.00	DTF score for trading across borders (0–100)	92.92
	Procedures (number)	12	Strength of legal rights index (0–12)	4	Time to export	
	Time (days)	30	Depth of credit information index (0–8)	7	Documentary compliance (hours)	2
	Cost (% of income per capita)	16.4	Credit bureau coverage (% of adults)	44.2	Border compliance (hours)	2
	Minimum capital (% of income per capita)	0.3	Credit registry coverage (% of adults)	0.0	Cost to export	7.6
	Dealing with construction permits (rank)	102	Protecting minority investors (reply)	138	Documentary compliance (US\$)	76 134
×	DTF score for dealing with construction permits (0–100)	66.72	Protecting minority investors (rank) DTF score for protecting minority investors (0–100)	41.67	Border compliance (US\$) Time to import	134
	Procedures (number)	14	Extent of disclosure index (0–10)	2	Documentary compliance (hours)	4
	Time (days)	116	Extent of director liability index (0–10)	5	Border compliance (hours)	3
	Cost (% of warehouse value)	3.6	Ease of shareholder suits index (0-10)	6	Cost to import	
	Building quality control index (0-15)	7.0	Extent of shareholder rights index (0–10)	6	Documentary compliance (US\$)	76
	- ···		Extent of ownership and control index (0–10)	3	Border compliance (US\$)	134
	Getting electricity (rank)	159	Extent of corporate transparency index (0–10)	3	Fufunda a summa sta (mala)	150
	DTF score for getting electricity (0–100) Procedures (number)	47.24 6	Paying taxes (rank)	63	Enforcing contracts (rank) DTF score for enforcing contracts (0–100)	169 36.72
	Time (days)	137	DTF score for paying taxes (0–100)	77.27	Time (days)	956
	Cost (% of income per capita)	753.7	Payments (number per year)	33	Cost (% of claim)	56.1
	Reliability of supply and transparency of tariffs index (0-8)	0	Time (hours per year)	122	Quality of judicial processes index (0-18)	7.5
			Total tax and contribution rate (% of profit)	35.2		
	Registering property (rank)	115	Postfiling index (0–100)	83.15	Resolving insolvency (rank)	114
	DTF score for registering property (0–100)	57.40			DTF score for resolving insolvency (0–100)	38.90
	Procedures (number)	9 21			Time (years)	2.0
	Time (days) Cost (% of property value)	7.1			Cost (% of estate) Recovery rate (cents on the dollar)	14.5 37.4
	Quality of land administration index (0–30)	16.0			Strength of insolvency framework index (0–16)	6.0
		10.0	05001:1:		, , , ,	
	SWEDEN Ease of doing business rank (1–190)	10	OECD high income Overall distance to frontier (DTF) score (0–100)	81.27	GNI per capita (US\$) Population	54,630 9,903,122
	Lase of doing business falls (1-190)	10	overall distance to frontier (DTF) score (0-100)	01.27	ropulation	3,303,122
	Starting a business (rank)	13	Getting credit (rank)	77	Trading across borders (rank)	18
	DTF score for starting a business (0–100)	94.67	DTF score for getting credit (0–100)	55.00	DTF score for trading across borders (0–100)	98.04
	Procedures (number)	3	Strength of legal rights index (0–12)	6	Time to export Documentary compliance (hours)	1
		7				
	Time (days)	7	Depth of credit information index (0–8)	5 100.0		າ
	Time (days) Cost (% of income per capita)	0.5	Credit bureau coverage (% of adults)	100.0	Border compliance (hours)	2
	Time (days)				Border compliance (hours) Cost to export	
	Time (days) Cost (% of income per capita)	0.5	Credit bureau coverage (% of adults)	100.0	Border compliance (hours)	2 40 55
	Time (days) Cost (% of income per capita) Minimum capital (% of income per capita) Dealing with construction permits (rank) DTF score for dealing with construction permits (0–100)	0.5 11.1 27 77.89	Credit bureau coverage (% of adults) Credit registry coverage (% of adults) Protecting minority investors (rank) DTF score for protecting minority investors (0–100)	100.0 0.0 29 68.33	Border compliance (hours) Cost to export Documentary compliance (US\$) Border compliance (US\$) Time to import	40
	Time (days) Cost (% of income per capita) Minimum capital (% of income per capita) Dealing with construction permits (rank) DTF score for dealing with construction permits (0–100) Procedures (number)	0.5 11.1 27 77.89 8	Credit bureau coverage (% of adults) Credit registry coverage (% of adults) Protecting minority investors (rank) DTF score for protecting minority investors (0–100) Extent of disclosure index (0–10)	100.0 0.0 29 68.33 8	Border compliance (hours) Cost to export Documentary compliance (US\$) Border compliance (US\$) Time to import Documentary compliance (hours)	40 55
	Time (days) Cost (% of income per capita) Minimum capital (% of income per capita) Dealing with construction permits (rank) DTF score for dealing with construction permits (0–100) Procedures (number) Time (days)	0.5 11.1 27 77.89 8 117	Credit bureau coverage (% of adults) Credit registry coverage (% of adults) Protecting minority investors (rank) DTF score for protecting minority investors (0–100) Extent of disclosure index (0–10) Extent of director liability index (0–10)	100.0 0.0 29 68.33 8 4	Border compliance (hours) Cost to export Documentary compliance (US\$) Border compliance (US\$) Time to import Documentary compliance (hours) Border compliance (hours)	40 55
	Time (days) Cost (% of income per capita) Minimum capital (% of income per capita) Dealing with construction permits (rank) DTF score for dealing with construction permits (0–100) Procedures (number) Time (days) Cost (% of warehouse value)	0.5 11.1 27 77.89 8 117 2.0	Credit bureau coverage (% of adults) Credit registry coverage (% of adults) Protecting minority investors (rank) DTF score for protecting minority investors (0–100) Extent of disclosure index (0–10) Extent of director liability index (0–10) Ease of shareholder suits index (0–10)	100.0 0.0 29 68.33 8 4 7	Border compliance (hours) Cost to export Documentary compliance (US\$) Border compliance (US\$) Time to import Documentary compliance (hours) Border compliance (hours) Cost to import	40 55 1 0
	Time (days) Cost (% of income per capita) Minimum capital (% of income per capita) Dealing with construction permits (rank) DTF score for dealing with construction permits (0–100) Procedures (number) Time (days)	0.5 11.1 27 77.89 8 117	Credit bureau coverage (% of adults) Credit registry coverage (% of adults) Protecting minority investors (rank) DTF score for protecting minority investors (0–100) Extent of disclosure index (0–10) Extent of director liability index (0–10) Ease of shareholder suits index (0–10) Extent of shareholder rights index (0–10)	100.0 0.0 29 68.33 8 4 7	Border compliance (hours) Cost to export Documentary compliance (US\$) Border compliance (US\$) Time to import Documentary compliance (hours) Border compliance (hours) Cost to import Documentary compliance (US\$)	40 55 1 0
	Time (days) Cost (% of income per capita) Minimum capital (% of income per capita) Dealing with construction permits (rank) DTF score for dealing with construction permits (0–100) Procedures (number) Time (days) Cost (% of warehouse value)	0.5 11.1 27 77.89 8 117 2.0	Credit bureau coverage (% of adults) Credit registry coverage (% of adults) Protecting minority investors (rank) DTF score for protecting minority investors (0–100) Extent of disclosure index (0–10) Extent of director liability index (0–10) Ease of shareholder suits index (0–10)	100.0 0.0 29 68.33 8 4 7	Border compliance (hours) Cost to export Documentary compliance (US\$) Border compliance (US\$) Time to import Documentary compliance (hours) Border compliance (hours) Cost to import	40 55 1 0
	Time (days) Cost (% of income per capita) Minimum capital (% of income per capita) Dealing with construction permits (rank) DTF score for dealing with construction permits (0–100) Procedures (number) Time (days) Cost (% of warehouse value) Building quality control index (0–15)	0.5 11.1 27 77.89 8 117 2.0 9.0	Credit bureau coverage (% of adults) Credit registry coverage (% of adults) Protecting minority investors (rank) DTF score for protecting minority investors (0–100) Extent of disclosure index (0–10) Extent of director liability index (0–10) Exe of shareholder suits index (0–10) Extent of shareholder rights index (0–10) Extent of ownership and control index (0–10)	100.0 0.0 29 68.33 8 4 7 7	Border compliance (hours) Cost to export Documentary compliance (US\$) Border compliance (US\$) Time to import Documentary compliance (hours) Border compliance (hours) Cost to import Documentary compliance (US\$)	40 55 1 0
	Time (days) Cost (% of income per capita) Minimum capital (% of income per capita) Dealing with construction permits (rank) DTF score for dealing with construction permits (0–100) Procedures (number) Time (days) Cost (% of warehouse value) Building quality control index (0–15) Getting electricity (rank) DTF score for getting electricity (0–100) Procedures (number)	0.5 11.1 27 77.89 8 117 2.0 9.0 6 96.21 3	Credit bureau coverage (% of adults) Credit registry coverage (% of adults) Protecting minority investors (rank) DIF score for protecting minority investors (0–100) Extent of disclosure index (0–10) Extent of director liability index (0–10) Extent of shareholder suits index (0–10) Extent of shareholder rights index (0–10) Extent of swareholder rights index (0–10) Extent of ownership and control index (0–10) Extent of corporate transparency index (0–10) Paying taxes (rank)	100.0 0.0 29 68.33 8 4 7 7 7 8	Border compliance (hours) Cost to export Documentary compliance (US\$) Border compliance (US\$) Time to import Documentary compliance (hours) Border compliance (hours) Cost to import Documentary compliance (US\$) Border compliance (US\$) Border compliance (US\$) Enforcing contracts (rank) DTF score for enforcing contracts (0–100)	40 55 1 0 0 0
	Time (days) Cost (% of income per capita) Minimum capital (% of income per capita) Dealing with construction permits (rank) DTF score for dealing with construction permits (0–100) Procedures (number) Time (days) Cost (% of warehouse value) Building quality control index (0–15) Getting electricity (rank) DTF score for getting electricity (0–100) Procedures (number) Time (days)	0.5 11.1 27 77.89 8 117 2.0 9.0 6 96.21 3 52	Credit bureau coverage (% of adults) Credit registry coverage (% of adults) Protecting minority investors (rank) DTF score for protecting minority investors (0–100) Extent of disclosure index (0–10) Extent of director liability index (0–10) Extent of shareholder suits index (0–10) Extent of shareholder rights index (0–10) Extent of ownership and control index (0–10) Extent of corporate transparency index (0–10) Paying taxes (rank) DTF score for paying taxes (0–100)	100.0 0.0 29 68.33 8 4 7 7 7 7 8	Border compliance (hours) Cost to export Documentary compliance (US\$) Border compliance (US\$) Time to import Documentary compliance (hours) Border compliance (hours) Cost to import Documentary compliance (US\$) Border compliance (US\$)	40 55 1 0 0 0 0 467.61 483
	Time (days) Cost (% of income per capita) Minimum capital (% of income per capita) Dealing with construction permits (rank) DTF score for dealing with construction permits (0–100) Procedures (number) Time (days) Cost (% of warehouse value) Building quality control index (0–15) Getting electricity (rank) DTF score for getting electricity (0–100) Procedures (number) Time (days) Cost (% of income per capita)	0.5 11.1 27 77.89 8 117 2.0 9.0 6 96.21 3 52 31.2	Credit bureau coverage (% of adults) Credit registry coverage (% of adults) Protecting minority investors (rank) DTF score for protecting minority investors (0–100) Extent of director liability index (0–10) Ease of shareholder suits index (0–10) Extent of shareholder rights index (0–10) Extent of ownership and control index (0–10) Extent of corporate transparency index (0–10) Paying taxes (rank) DTF score for paying taxes (0–100) Payments (number per year)	100.0 0.0 29 68.33 8 4 7 7 7 7 8	Border compliance (hours) Cost to export Documentary compliance (US\$) Border compliance (US\$) Time to import Documentary compliance (hours) Border compliance (hours) Cost to import Documentary compliance (US\$) Border compliance (US\$) Border compliance (US\$) Border compliance (US\$) Border compliance (US\$) Cost (% of claim)	40 55 1 0 0 0 36 67.61 483 30.4
	Time (days) Cost (% of income per capita) Minimum capital (% of income per capita) Dealing with construction permits (rank) DTF score for dealing with construction permits (0–100) Procedures (number) Time (days) Cost (% of warehouse value) Building quality control index (0–15) Getting electricity (rank) DTF score for getting electricity (0–100) Procedures (number) Time (days)	0.5 11.1 27 77.89 8 117 2.0 9.0 6 96.21 3 52	Credit bureau coverage (% of adults) Credit registry coverage (% of adults) Protecting minority investors (rank) DTF score for protecting minority investors (0–100) Extent of disclosure index (0–10) Extent of director liability index (0–10) Extent of shareholder suits index (0–10) Extent of shareholder rights index (0–10) Extent of ownership and control index (0–10) Extent of corporate transparency index (0–10) Paying taxes (rank) DTF score for paying taxes (0–100) Payments (number per year) Time (hours per year)	100.0 0.0 29 68.33 8 4 7 7 7 8 8 27 85.28 6	Border compliance (hours) Cost to export Documentary compliance (US\$) Border compliance (US\$) Time to import Documentary compliance (hours) Border compliance (hours) Cost to import Documentary compliance (US\$) Border compliance (US\$)	40 55 1 0 0 0 0 467.61 483
	Time (days) Cost (% of income per capita) Minimum capital (% of income per capita) Dealing with construction permits (rank) DTF score for dealing with construction permits (0–100) Procedures (number) Time (days) Cost (% of warehouse value) Building quality control index (0–15) Getting electricity (rank) DTF score for getting electricity (0–100) Procedures (number) Time (days) Cost (% of income per capita) Reliability of supply and transparency of tariffs index (0–8)	0.5 11.1 27 77.89 8 117 2.0 9.0 6 96.21 3 52 31.2 8	Credit bureau coverage (% of adults) Credit registry coverage (% of adults) Protecting minority investors (rank) DTF score for protecting minority investors (0–100) Extent of disclosure index (0–10) Extent of director liability index (0–10) Extent of shareholder suits index (0–10) Extent of shareholder rights index (0–10) Extent of shareholder rights index (0–10) Extent of corporate transparency index (0–10) Paying taxes (rank) DTF score for paying taxes (0–100) Payments (number per year) Time (hours per year) Total tax and contribution rate (% of profit)	100.0 0.0 29 68.33 8 4 7 7 7 8 8 27 85.28 6 122 49.1	Border compliance (hours) Cost to export Documentary compliance (US\$) Border compliance (US\$) Time to import Documentary compliance (hours) Border compliance (hours) Cost to import Documentary compliance (US\$) Border compliance (US\$) Border compliance (US\$) Border compliance (US\$) Border compliance (US\$) Enforcing contracts (rank) DTF score for enforcing contracts (0–100) Time (days) Cost (% of claim) Quality of judicial processes index (0–18)	40 55 1 0 0 0 36 67.61 483 30.4 12.0
	Time (days) Cost (% of income per capita) Minimum capital (% of income per capita) Dealing with construction permits (rank) DTF score for dealing with construction permits (0–100) Procedures (number) Time (days) Cost (% of warehouse value) Building quality control index (0–15) Getting electricity (rank) DTF score for getting electricity (0–100) Procedures (number) Time (days) Cost (% of income per capita) Reliability of supply and transparency of tariffs index (0–8) Registering property (rank)	0.5 11.1 27 77.89 8 117 2.0 9.0 6 96.21 3 52 31.2 8	Credit bureau coverage (% of adults) Credit registry coverage (% of adults) Protecting minority investors (rank) DTF score for protecting minority investors (0–100) Extent of disclosure index (0–10) Extent of director liability index (0–10) Extent of shareholder suits index (0–10) Extent of shareholder rights index (0–10) Extent of ownership and control index (0–10) Extent of corporate transparency index (0–10) Paying taxes (rank) DTF score for paying taxes (0–100) Payments (number per year) Time (hours per year)	100.0 0.0 29 68.33 8 4 7 7 7 8 8 27 85.28 6	Border compliance (hours) Cost to export Documentary compliance (US\$) Border compliance (US\$) Time to import Documentary compliance (hours) Border compliance (hours) Cost to import Documentary compliance (US\$) Border compliance (US\$) Border compliance (US\$) Border compliance (US\$) Border compliance (US\$) Cost (of claim) DTF score for enforcing contracts (0–100) Time (days) Cost (% of claim) Quality of judicial processes index (0–18) Resolving insolvency (rank)	40 55 1 0 0 0 36 67.61 483 30.4 12.0
	Time (days) Cost (% of income per capita) Minimum capital (% of income per capita) Dealing with construction permits (rank) DTF score for dealing with construction permits (0–100) Procedures (number) Time (days) Cost (% of warehouse value) Building quality control index (0–15) Getting electricity (rank) DTF score for getting electricity (0–100) Procedures (number) Time (days) Cost (% of income per capita) Reliability of supply and transparency of tariffs index (0–8)	0.5 11.1 27 77.89 8 117 2.0 9.0 6 96.21 3 52 31.2 8	Credit bureau coverage (% of adults) Credit registry coverage (% of adults) Protecting minority investors (rank) DTF score for protecting minority investors (0–100) Extent of disclosure index (0–10) Extent of director liability index (0–10) Extent of shareholder suits index (0–10) Extent of shareholder rights index (0–10) Extent of shareholder rights index (0–10) Extent of corporate transparency index (0–10) Paying taxes (rank) DTF score for paying taxes (0–100) Payments (number per year) Time (hours per year) Total tax and contribution rate (% of profit)	100.0 0.0 29 68.33 8 4 7 7 7 8 8 27 85.28 6 122 49.1	Border compliance (hours) Cost to export Documentary compliance (US\$) Border compliance (US\$) Time to import Documentary compliance (hours) Border compliance (hours) Cost to import Documentary compliance (US\$) Border compliance (US\$) Border compliance (US\$) Border compliance (US\$) Border compliance (US\$) Enforcing contracts (rank) DTF score for enforcing contracts (0–100) Time (days) Cost (% of claim) Quality of judicial processes index (0–18)	40 55 1 0 0 0 36 67.61 483 30.4 12.0
	Time (days) Cost (% of income per capita) Minimum capital (% of income per capita) Dealing with construction permits (rank) DIF score for dealing with construction permits (0–100) Procedures (number) Time (days) Cost (% of warehouse value) Building quality control index (0–15) Getting electricity (rank) DIF score for getting electricity (0–100) Procedures (number) Time (days) Cost (% of income per capita) Reliability of supply and transparency of tariffs index (0–8) Registering property (rank) DIF score for registering property (0–100)	0.5 11.1 27 77.89 8 117 2.0 9.0 6 96.21 3 52 31.2 8	Credit bureau coverage (% of adults) Credit registry coverage (% of adults) Protecting minority investors (rank) DTF score for protecting minority investors (0–100) Extent of disclosure index (0–10) Extent of director liability index (0–10) Extent of shareholder suits index (0–10) Extent of shareholder rights index (0–10) Extent of shareholder rights index (0–10) Extent of corporate transparency index (0–10) Paying taxes (rank) DTF score for paying taxes (0–100) Payments (number per year) Time (hours per year) Total tax and contribution rate (% of profit)	100.0 0.0 29 68.33 8 4 7 7 7 8 8 27 85.28 6 122 49.1	Border compliance (hours) Cost to export Documentary compliance (US\$) Border compliance (US\$) Time to import Documentary compliance (hours) Border compliance (hours) Cost to import Documentary compliance (US\$) Border compliance (US\$)	40 55 1 0 0 0 0 36 67.61 483 30.4 12.0
	Time (days) Cost (% of income per capita) Minimum capital (% of income per capita) Dealing with construction permits (rank) DTF score for dealing with construction permits (0–100) Procedures (number) Time (days) Cost (% of warehouse value) Building quality control index (0–15) Getting electricity (rank) DTF score for getting electricity (0–100) Procedures (number) Time (days) Cost (% of income per capita) Reliability of supply and transparency of tariffs index (0–8) Registering property (rank) DTF score for registering property (0–100) Procedures (number)	0.5 11.1 27 77.89 8 117 2.0 9.0 6 96.21 3 52 31.2 8	Credit bureau coverage (% of adults) Credit registry coverage (% of adults) Protecting minority investors (rank) DTF score for protecting minority investors (0–100) Extent of disclosure index (0–10) Extent of director liability index (0–10) Extent of shareholder suits index (0–10) Extent of shareholder rights index (0–10) Extent of shareholder rights index (0–10) Extent of corporate transparency index (0–10) Paying taxes (rank) DTF score for paying taxes (0–100) Payments (number per year) Time (hours per year) Total tax and contribution rate (% of profit)	100.0 0.0 29 68.33 8 4 7 7 7 8 8 27 85.28 6 122 49.1	Border compliance (hours) Cost to export Documentary compliance (US\$) Border compliance (US\$) Time to import Documentary compliance (hours) Border compliance (hours) Cost to import Documentary compliance (US\$) Border compliance (US\$) Border compliance (US\$) Border compliance (US\$) Border compliance (US\$) Enforcing contracts (rank) DTF score for enforcing contracts (0–100) Time (days) Cost (% of claim) Quality of judicial processes index (0–18) Resolving insolvency (rank) DTF score for resolving insolvency (0–100) Time (years)	40 55 1 0 0 0 36 67.61 483 30.4 12.0

✗ Change making it more difficult to do business

SWITZERLAND		OECD high income		GNI per capita (US\$)	81,240
Ease of doing business rank (1–190)	33	Overall distance to frontier (DTF) score (0–100)	75.92	Population	8,372,098
Starting a business (rank)	73	Getting credit (rank)	68	Trading across borders (rank)	38
DTF score for starting a business (0–100) Procedures (number)	88.38 6	DTF score for getting credit (0–100) Strength of legal rights index (0–12)	60.00	DTF score for trading across borders (0–100) Time to export	91.79
Time (days)	10	Depth of credit information index (0–12)	6	Documentary compliance (hours)	2
Cost (% of income per capita)	2.3	Credit bureau coverage (% of adults)	25.6	Border compliance (hours)	1
Minimum capital (% of income per capita)	25.4	Credit registry coverage (% of adults)	0.0	Cost to export Documentary compliance (US\$)	75
Dealing with construction permits (rank)	62	Protecting minority investors (rank)	108	Border compliance (US\$)	201
DTF score for dealing with construction permits (0–100)	71.73	DTF score for protecting minority investors (0–100)	50.00	Time to import	
Procedures (number) Time (davs)	13 156	Extent of disclosure index (0–10) Extent of director liability index (0–10)	0 5	Documentary compliance (hours) Border compliance (hours)	2
Cost (% of warehouse value)	0.7	Ease of shareholder suits index (0–10)	5	Cost to import	
Building quality control index (0-15)	9.0	Extent of shareholder rights index (0–10)	8	Documentary compliance (US\$)	75
Getting electricity (rank)	7	Extent of ownership and control index (0–10) Extent of corporate transparency index (0–10)	5 7	Border compliance (US\$)	201
DTF score for getting electricity (0–100)	94.41	Extent of corporate dansparency mack to 107		✓ Enforcing contracts (rank)	45
Procedures (number)	3	Paying taxes (rank)	19	DTF score for enforcing contracts (0–100)	66.49
Time (days) Cost (% of income per capita)	39 59.2	DTF score for paying taxes (0–100) Payments (number per year)	87.66 19	Time (days) Cost (% of claim)	510 24.0
Reliability of supply and transparency of tariffs index (0–8)	7	Time (hours per year)	63	Quality of judicial processes index (0–18)	10.5
Desistavina manantu (contr	10	Total tax and contribution rate (% of profit)	28.8	Decelular incoluence (reals)	45
Registering property (rank) DTF score for registering property (0–100)	16 86.12	Postfiling index (0–100)	83.21	Resolving insolvency (rank) DTF score for resolving insolvency (0–100)	45 62.63
Procedures (number)	4			Time (years)	3.0
Time (days)	16			Cost (% of estate)	4.5
Cost (% of property value)	0.3			Recovery rate (cents on the dollar)	46.7
Quality of land administration index (0–30)	23.5			Strength of insolvency framework index (0–16)	12.0
SYRIAN ARAB REPUBLIC Ease of doing business rank (1–190)	174	Middle East & North Africa Overall distance to frontier (DTF) score (0–100)	41.55	GNI per capita (US\$) Population	1,037 18,430,453
	133		173	•	
Starting a business (rank) DTF score for starting a business (0–100)	80.43	Getting credit (rank) DTF score for getting credit (0–100)	15.00	Trading across borders (rank) DTF score for trading across borders (0–100)	176 29.83
Procedures (number)	7.5	Strength of legal rights index (0–12)	1	Time to export	
Time (days)	15.5	Depth of credit information index (0–8)	2	Documentary compliance (hours)	48
Cost (% of income per capita) Minimum capital (% of income per capita)	7.9 84.0	Credit bureau coverage (% of adults) Credit registry coverage (% of adults)	0.0 7.1	Border compliance (hours) Cost to export	84
William capital (70 of income per capita)	04.0	create registry coverage (70 or addres)	7.1	Documentary compliance (US\$)	725
Dealing with construction permits (rank)	186	Protecting minority investors (rank)	89	Border compliance (US\$)	1,113
DTF score for dealing with construction permits (0–100) Procedures (number)	0.00 no practice	DTF score for protecting minority investors (0–100) Extent of disclosure index (0–10)	53.33 7	Time to import Documentary compliance (hours)	149
Time (days)	no practice	Extent of disclosure index (0—10) Extent of director liability index (0—10)	5	Border compliance (hours)	141
Cost (% of warehouse value)	no practice	Ease of shareholder suits index (0–10)	3	Cost to import	
Building quality control index (0–15)	0.0	Extent of shareholder rights index (0–10) Extent of ownership and control index (0–10)	6 5	Documentary compliance (US\$) Border compliance (US\$)	742 828
Getting electricity (rank)	153	Extent of corporate transparency index (0–10)	6	Border compliance (03\$)	020
DTF score for getting electricity (0–100)	51.99			Enforcing contracts (rank)	161
Procedures (number) Time (days)	5 146	Paying taxes (rank) DTF score for paying taxes (0–100)	73.97	DTF score for enforcing contracts (0–100) Time (days)	42.58 872
Cost (% of income per capita)	247.3	Payments (number per year)	20	Cost (% of claim)	29.3
Reliability of supply and transparency of tariffs index (0-8)	0	Time (hours per year)	336	Quality of judicial processes index (0–18)	4.0
Registering property (rank)	155	Total tax and contribution rate (% of profit) Postfiling index (0–100)	42.7 92.20	Resolving insolvency (rank)	163
DTF score for registering property (0–100)	46.88	rostilling mack (o roo)	32.20	DTF score for resolving insolvency (0–100)	21.44
Procedures (number)	4			Time (years)	4.1
Time (days) Cost (% of property value)	48 28.0			Cost (% of estate) Recovery rate (cents on the dollar)	16.0 10.8
Quality of land administration index (0–30)	10.5			Strength of insolvency framework index (0–16)	5.0
TAIWAN, CHINA		East Asia & Pacific		GNI per capita (US\$)	
Ease of doing business rank (1–190)					23.284
3 ,	15	Overall distance to frontier (DTF) score (0–100)	80.07	Population	23,284 23,539,816
Starting a business (rank)	16	Getting credit (rank)	90	Population ✓ Trading across borders (rank)	23,539,816 55
Starting a business (rank) DTF score for starting a business (0–100)	16 94.43	Getting credit (rank) DTF score for getting credit (0–100)	90 50.00	Population ✓ Trading across borders (rank) DTF score for trading across borders (0–100)	23,539,816
Starting a business (rank) DTF score for starting a business (0–100) Procedures (number)	16 94.43 3	Getting credit (rank) DTF score for getting credit (0–100) Strength of legal rights index (0–12)	90 50.00 2	Population Trading across borders (rank) DTF score for trading across borders (0–100) Time to export	23,539,816 55 84.94
Starting a business (rank) DTF score for starting a business (0–100) Procedures (number) Time (days) Cost (% of income per capita)	16 94.43	Getting credit (rank) DTF score for getting credit (0–100) Strength of legal rights index (0–12) Depth of credit information index (0–8) Credit bureau coverage (% of adults)	90 50.00	Population ✓ Trading across borders (rank) DTF score for trading across borders (0–100)	23,539,816 55
Starting a business (rank) DTF score for starting a business (0–100) Procedures (number) Time (days)	16 94.43 3 10	Getting credit (rank) DTF score for getting credit (0–100) Strength of legal rights index (0–12) Depth of credit information index (0–8)	90 50.00 2 8	Population Trading across borders (rank) DTF score for trading across borders (0–100) Time to export Documentary compliance (hours) Border compliance (hours) Cost to export	23,539,816 55 84.94 5 17
Starting a business (rank) DTF score for starting a business (0–100) Procedures (number) Time (days) Cost (% of income per capita) Minimum capital (% of income per capita)	16 94.43 3 10 2.0 0.0	Getting credit (rank) DTF score for getting credit (0–100) Strength of legal rights index (0–12) Depth of credit information index (0–8) Credit bureau coverage (% of adults) Credit registry coverage (% of adults)	90 50.00 2 8 98.4 0.0	Population Trading across borders (rank) DTF score for trading across borders (0–100) Time to export Documentary compliance (hours) Border compliance (hours) Cost to export Documentary compliance (USS)	23,539,816 55 84.94 5 17
Starting a business (rank) DTF score for starting a business (0–100) Procedures (number) Time (days) Cost (% of income per capita) Minimum capital (% of income per capita) Dealing with construction permits (rank) DTF score for dealing with construction permits (0–100)	16 94.43 3 10 2.0 0.0	Getting credit (rank) DTF score for getting credit (0–100) Strength of legal rights index (0–12) Depth of credit information index (0–8) Credit bureau coverage (% of adults) Credit registry coverage (% of adults) Protecting minority investors (rank) DTF score for protecting minority investors (0–100)	90 50.00 2 8 98.4 0.0 24 70.00	Population Trading across borders (rank) DTF score for trading across borders (0–100) Time to export Documentary compliance (hours) Border compliance (hours) Cost to export Documentary compliance (US\$) Border compliance (US\$) Time to bimport	23,539,816 55 84.94 5 17 84 335
Starting a business (rank) DTF score for starting a business (0–100) Procedures (number) Time (days) Cost (% of income per capita) Minimum capital (% of income per capita) Dealing with construction permits (rank) DTF score for dealing with construction permits (0–100) Procedures (number)	16 94.43 3 10 2.0 0.0 4 86.32 10	Getting credit (rank) DTF score for getting credit (0–100) Strength of legal rights index (0–12) Depth of credit information index (0–8) Credit bureau coverage (% of adults) Credit registry coverage (% of adults) Protecting minority investors (rank) DTF score for protecting minority investors (0–100) Extent of disclosure index (0–10)	90 50.00 2 8 98.4 0.0 24 70.00 9	Population Trading across borders (rank) DTF score for trading across borders (0–100) Time to export Documentary compliance (hours) Border compliance (hours) Cost to export Documentary compliance (US\$) Border compliance (US\$) Time to import Documentary compliance (hours)	23,539,816 55 84.94 5 17 84 335
Starting a business (rank) DTF score for starting a business (0–100) Procedures (number) Time (days) Cost (% of income per capita) Minimum capital (% of income per capita) Dealing with construction permits (rank) DTF score for dealing with construction permits (0–100)	16 94.43 3 10 2.0 0.0	Getting credit (rank) DTF score for getting credit (0–100) Strength of legal rights index (0–12) Depth of credit information index (0–8) Credit bureau coverage (% of adults) Credit registry coverage (% of adults) Protecting minority investors (rank) DTF score for protecting minority investors (0–100)	90 50.00 2 8 98.4 0.0 24 70.00	Population Trading across borders (rank) DTF score for trading across borders (0–100) Time to export Documentary compliance (hours) Border compliance (hours) Cost to export Documentary compliance (US\$) Border compliance (US\$) Time to bimport	23,539,816 55 84.94 5 17 84 335
Starting a business (rank) DTF score for starting a business (0–100) Procedures (number) Time (days) Cost (% of income per capita) Minimum capital (% of income per capita) Dealing with construction permits (rank) DTF score for dealing with construction permits (0–100) Procedures (number) Time (days)	16 94.43 3 10 2.0 0.0 4 86.32 10 93	Getting credit (rank) DTF score for getting credit (0–100) Strength of legal rights index (0–12) Depth of credit information index (0–8) Credit bureau coverage (% of adults) Credit registry coverage (% of adults) Protecting minority investors (rank) DTF score for protecting minority investors (0–100) Extent of disclosure index (0–10) Ease of shareholder suits index (0–10) Extent of shareholder rights index (0–10) Extent of shareholder rights index (0–10)	90 50.00 2 8 98.4 0.0 24 70.00 9 5 6 7	Population Trading across borders (rank) DTF score for trading across borders (0–100) Time to export Documentary compliance (hours) Border compliance (hours) Cost to export Documentary compliance (US\$) Border compliance (US\$) Time to import Documentary compliance (hours) Border compliance (hours) Cost to import Documentary compliance (hours) Cost to import Documentary compliance (US\$)	23,539,816 55 84.94 5 17 84 335 4 47 65
Starting a business (rank) DTF score for starting a business (0–100) Procedures (number) Time (days) Cost (% of income per capita) Minimum capital (% of income per capita) Dealing with construction permits (rank) DTF score for dealing with construction permits (0–100) Procedures (number) Time (days) Cost (% of warehouse value) Building quality control index (0–15)	16 94.43 3 10 2.0 0.0 4 86.32 10 93 0.4 13.0	Getting credit (rank) DTF score for getting credit (0–100) Strength of legal rights index (0–12) Depth of credit information index (0–8) Credit bureau coverage (% of adults) Credit registry coverage (% of adults) Protecting minority investors (rank) DTF score for protecting minority investors (0–100) Extent of disclosure index (0–10) Extent of director liability index (0–10) Extent of shareholder suits index (0–10) Extent of shareholder rights index (0–10) Extent of ownership and control index (0–10)	90 50.00 2 8 98.4 0.0 24 70.00 9 5 6 7 5	Population Trading across borders (rank) DTF score for trading across borders (0–100) Time to export Documentary compliance (hours) Border compliance (hours) Cost to export Documentary compliance (US\$) Border compliance (US\$) Time to import Documentary compliance (hours) Border compliance (hours) Cost to import	23,539,816 55 84.94 5 17 84 335 4 47
Starting a business (rank) DTF score for starting a business (0–100) Procedures (number) Time (days) Cost (% of income per capita) Minimum capital (% of income per capita) Dealing with construction permits (rank) DTF score for dealing with construction permits (0–100) Procedures (number) Time (days) Cost (% of warehouse value)	94.43 3 10 2.0 0.0 4 86.32 10 93 0.4	Getting credit (rank) DTF score for getting credit (0–100) Strength of legal rights index (0–12) Depth of credit information index (0–8) Credit bureau coverage (% of adults) Credit registry coverage (% of adults) Protecting minority investors (rank) DTF score for protecting minority investors (0–100) Extent of disclosure index (0–10) Ease of shareholder suits index (0–10) Extent of shareholder rights index (0–10) Extent of shareholder rights index (0–10)	90 50.00 2 8 98.4 0.0 24 70.00 9 5 6 7	Population Trading across borders (rank) DTF score for trading across borders (0–100) Time to export Documentary compliance (hours) Border compliance (hours) Cost to export Documentary compliance (US\$) Border compliance (US\$) Time to import Documentary compliance (hours) Border compliance (hours) Cost to import Documentary compliance (hours) Cost to import Documentary compliance (US\$)	23,539,816 55 84.94 5 17 84 335 4 47 65
Starting a business (rank) DTF score for starting a business (0–100) Procedures (number) Time (days) Cost (% of income per capita) Minimum capital (% of income per capita) Dealing with construction permits (rank) DTF score for dealing with construction permits (0–100) Procedures (number) Time (days) Cost (% of warehouse value) Building quality control index (0–15) Getting electricity (rank) DTF score for getting electricity (0–100) Procedures (number)	16 94.43 3 10 2.0 0.0 4 86.32 10 93 0.4 13.0 3 99.45 3	Getting credit (rank) DTF score for getting credit (0–100) Strength of legal rights index (0–12) Depth of credit information index (0–8) Credit bureau coverage (% of adults) Credit registry coverage (% of adults) Protecting minority investors (rank) DTF score for protecting minority investors (0–100) Extent of disclosure index (0–10) Extent of director liability index (0–10) Extent of shareholder suits index (0–10) Extent of shareholder rights index (0–10) Extent of compership and control index (0–10) Extent of corporate transparency index (0–10) Paying taxes (rank)	90 50.00 2 8 98.4 0.0 24 70.00 9 5 6 7 5 10	Population Trading across borders (rank) DTF score for trading across borders (0–100) Time to export Documentary compliance (hours) Border compliance (hours) Cost to export Documentary compliance (US\$) Border compliance (US\$) Time to import Documentary compliance (hours) Border compliance (hours) Cost to import Documentary compliance (US\$) Border compliance (US\$) Enforcing contracts (rank) DTF score for enforcing contracts (0–100)	23,539,816 55 84.94 5 17 84 335 4 47 65 340 10 75.11
Starting a business (rank) DTF score for starting a business (0–100) Procedures (number) Time (days) Cost (% of income per capita) Minimum capital (% of income per capita) Dealing with construction permits (rank) DTF score for dealing with construction permits (0–100) Procedures (number) Time (days) Cost (% of warehouse value) Building quality control index (0–15) Getting electricity (rank) DTF score for getting electricity (0–100) Procedures (number) Time (days)	16 94.43 3 10 2.0 0.0 4 86.32 10 93 0.4 13.0 3 99.45 3 22	Getting credit (rank) DTF score for getting credit (0–100) Strength of legal rights index (0–12) Depth of credit information index (0–8) Credit bureau coverage (% of adults) Credit registry coverage (% of adults) Protecting minority investors (rank) DTF score for protecting minority investors (0–100) Extent of director liability index (0–10) Extent of director liability index (0–10) Extent of shareholder suits index (0–10) Extent of ownership and control index (0–10) Extent of corporate transparency index (0–10) Extent of corporate transparency index (0–10) Paying taxes (rank) DTF score for paying taxes (0–100)	90 50.00 2 8 98.4 0.0 24 70.00 9 5 6 7 7 5 10	Population Trading across borders (rank) DTF score for trading across borders (0–100) Time to export Documentary compliance (hours) Border compliance (hours) Cost to export Documentary compliance (US\$) Border compliance (US\$) Time to import Documentary compliance (hours) Border compliance (hours) Cost to import Documentary compliance (US\$) Border compliance (US\$) Enforcing contracts (rank) DTF score for enforcing contracts (0–100) Time (days)	23,539,816 55 84.94 5 17 84 335 4 47 65 340 10 75.11 510
Starting a business (rank) DTF score for starting a business (0–100) Procedures (number) Time (days) Cost (% of income per capita) Minimum capital (% of income per capita) Dealing with construction permits (rank) DTF score for dealing with construction permits (0–100) Procedures (number) Time (days) Cost (% of warehouse value) Building quality control index (0–15) Getting electricity (rank) DTF score for getting electricity (0–100) Procedures (number)	16 94.43 3 10 2.0 0.0 4 86.32 10 93 0.4 13.0 3 99.45 3	Getting credit (rank) DTF score for getting credit (0–100) Strength of legal rights index (0–12) Depth of credit information index (0–8) Credit bureau coverage (% of adults) Credit registry coverage (% of adults) Protecting minority investors (rank) DTF score for protecting minority investors (0–100) Extent of disclosure index (0–10) Extent of director liability index (0–10) Extent of shareholder suits index (0–10) Extent of shareholder rights index (0–10) Extent of compership and control index (0–10) Extent of corporate transparency index (0–10) Paying taxes (rank)	90 50.00 2 8 98.4 0.0 24 70.00 9 5 6 7 5 10	Population Trading across borders (rank) DTF score for trading across borders (0–100) Time to export Documentary compliance (hours) Border compliance (hours) Cost to export Documentary compliance (US\$) Border compliance (US\$) Time to import Documentary compliance (hours) Border compliance (hours) Cost to import Documentary compliance (US\$) Border compliance (US\$) Enforcing contracts (rank) DTF score for enforcing contracts (0–100)	23,539,816 55 84.94 5 17 84 335 4 47 65 340 10 75.11
Starting a business (rank) DTF score for starting a business (0–100) Procedures (number) Time (days) Cost (% of income per capita) Minimum capital (% of income per capita) Dealing with construction permits (rank) DTF score for dealing with construction permits (0–100) Procedures (number) Time (days) Cost (% of warehouse value) Building quality control index (0–15) Getting electricity (rank) DTF score for getting electricity (0–100) Procedures (number) Time (days) Cost (% of income per capita) Reliability of supply and transparency of tariffs index (0–8)	16 94.43 3 10 2.0 0.0 4 86.32 10 93 0.4 13.0 3 99.45 3 22 38.9 8	Getting credit (rank) DTF score for getting credit (0–100) Strength of legal rights index (0–12) Depth of credit information index (0–8) Credit bureau coverage (% of adults) Credit registry coverage (% of adults) Protecting minority investors (rank) DTF score for protecting minority investors (0–100) Extent of disclosure index (0–10) Extent of director liability index (0–10) Extent of shareholder suits index (0–10) Extent of shareholder rights index (0–10) Extent of convership and control index (0–10) Extent of corporate transparency index (0–10) Paying taxes (rank) DTF score for paying taxes (0–100) Payments (number per year) Time (hours per year) Time (hours per year) Total tax and contribution rate (% of profit)	90 50.00 2 8 98.4 0.0 24 70.00 9 5 6 7 5 10 56 77.96 11 221 34.3	Population Trading across borders (rank) DTF score for trading across borders (0–100) Time to export Documentary compliance (hours) Border compliance (hours) Cost to export Documentary compliance (US\$) Border compliance (US\$) Time to import Documentary compliance (hours) Border compliance (hours) Cost to import Documentary compliance (US\$) Border compliance (US\$) Enforcing contracts (rank) DTF score for enforcing contracts (0–100) Time (days) Cost (% of claim) Quality of judicial processes index (0–18)	23,539,816 55 84,94 5 17 84 335 47 65 340 10 75,11 510 18,3 14,0
Starting a business (rank) DTF score for starting a business (0–100) Procedures (number) Time (days) Cost (% of income per capita) Minimum capital (% of income per capita) Dealing with construction permits (rank) DTF score for dealing with construction permits (0–100) Procedures (number) Time (days) Cost (% of warehouse value) Building quality control index (0–15) Getting electricity (rank) DTF score for getting electricity (0–100) Procedures (number) Time (days) Cost (% of income per capita) Reliability of supply and transparency of tariffs index (0–8) Registering property (rank)	16 94.43 3 10 2.0 0.0 4 86.32 10 93 0.4 13.0 3 99.45 3 22 38.9 8	Getting credit (rank) DTF score for getting credit (0–100) Strength of legal rights index (0–12) Depth of credit information index (0–8) Credit bureau coverage (% of adults) Credit registry coverage (% of adults) Protecting minority investors (rank) DTF score for protecting minority investors (0–100) Extent of disclosure index (0–10) Extent of director liability index (0–10) Extent of shareholder suits index (0–10) Extent of shareholder rights index (0–10) Extent of compership and control index (0–10) Extent of corporate transparency index (0–10) Paying taxes (rank) DTF score for paying taxes (0–100) Payments (number per year) Time (hours per year)	90 50.00 2 8 98.4 0.0 24 70.00 9 5 6 7 5 10 56 77.96 11 121	Population Trading across borders (rank) DTF score for trading across borders (0–100) Time to export Documentary compliance (hours) Border compliance (hours) Cost to export Documentary compliance (US\$) Border compliance (US\$) Time to import Documentary compliance (hours) Border compliance (hours) Cost to import Documentary compliance (US\$) Border compliance (US\$) Cost (of import) Cost (of claim) Quality of judicial processes index (0–18) Resolving insolvency (rank)	23,539,816 55 84.94 5 17 84 335 4 47 65 340 75.11 510 18.3 14.0
Starting a business (rank) DTF score for starting a business (0–100) Procedures (number) Time (days) Cost (% of income per capita) Minimum capital (% of income per capita) Dealing with construction permits (rank) DTF score for dealing with construction permits (0–100) Procedures (number) Time (days) Cost (% of warehouse value) Building quality control index (0–15) Getting electricity (rank) DTF score for getting electricity (0–100) Procedures (number) Time (days) Cost (% of income per capita) Reliability of supply and transparency of tariffs index (0–8)	16 94.43 3 10 2.0 0.0 4 86.32 10 93 0.4 13.0 3 99.45 3 22 38.9 8	Getting credit (rank) DTF score for getting credit (0–100) Strength of legal rights index (0–12) Depth of credit information index (0–8) Credit bureau coverage (% of adults) Credit registry coverage (% of adults) Protecting minority investors (rank) DTF score for protecting minority investors (0–100) Extent of disclosure index (0–10) Extent of director liability index (0–10) Extent of shareholder suits index (0–10) Extent of shareholder rights index (0–10) Extent of convership and control index (0–10) Extent of corporate transparency index (0–10) Paying taxes (rank) DTF score for paying taxes (0–100) Payments (number per year) Time (hours per year) Time (hours per year) Total tax and contribution rate (% of profit)	90 50.00 2 8 98.4 0.0 24 70.00 9 5 6 7 5 10 56 77.96 11 221 34.3	Population Trading across borders (rank) DTF score for trading across borders (0–100) Time to export Documentary compliance (hours) Border compliance (hours) Cost to export Documentary compliance (US\$) Border compliance (US\$) Time to import Documentary compliance (hours) Border compliance (hours) Cost to import Documentary compliance (US\$) Border compliance (US\$) Enforcing contracts (rank) DTF score for enforcing contracts (0–100) Time (days) Cost (% of claim) Quality of judicial processes index (0–18)	23,539,816 55 84,94 5 17 84 335 47 65 340 10 75,11 510 18,3 14,0
Starting a business (rank) DTF score for starting a business (0–100) Procedures (number) Time (days) Cost (% of income per capita) Minimum capital (% of income per capita) Dealing with construction permits (rank) DTF score for dealing with construction permits (0–100) Procedures (number) Time (days) Cost (% of warehouse value) Building quality control index (0–15) Getting electricity (rank) DTF score for getting electricity (0–100) Procedures (number) Time (days) Cost (% of income per capita) Reliability of supply and transparency of tariffs index (0–8) Registering property (rank) DTF score for registering property (0–100) Procedures (number) Time (days)	16 94.43 3 10 2.0 0.0 4 86.32 10 93 0.4 13.0 3 99.45 3 22 38.9 8	Getting credit (rank) DTF score for getting credit (0–100) Strength of legal rights index (0–12) Depth of credit information index (0–8) Credit bureau coverage (% of adults) Credit registry coverage (% of adults) Protecting minority investors (rank) DTF score for protecting minority investors (0–100) Extent of disclosure index (0–10) Extent of director liability index (0–10) Extent of shareholder suits index (0–10) Extent of shareholder rights index (0–10) Extent of convership and control index (0–10) Extent of corporate transparency index (0–10) Paying taxes (rank) DTF score for paying taxes (0–100) Payments (number per year) Time (hours per year) Time (hours per year) Total tax and contribution rate (% of profit)	90 50.00 2 8 98.4 0.0 24 70.00 9 5 6 7 5 10 56 77.96 11 221 34.3	Population ✓ Trading across borders (rank) DTF score for trading across borders (0–100) Time to export Documentary compliance (hours) Border compliance (hours) Cost to export Documentary compliance (US\$) Border compliance (US\$) Time to import Documentary compliance (hours) Cost to import Documentary compliance (US\$) Border compliance (US\$) Resorting contracts (rank) DTF score for enforcing contracts (0–100) Time (days) Cost (% of claim) Quality of judicial processes index (0–18) Resolving insolvency (rank) DTF score for resolving insolvency (0–100) Time (years) Cost (% of estate)	23,539,816 55 84.94 5 17 84 335 4 47 65 340 75.11 510 18.3 14.0 20 78.63 1.9 4.0
Starting a business (rank) DTF score for starting a business (0–100) Procedures (number) Time (days) Cost (% of income per capita) Minimum capital (% of income per capita) Dealing with construction permits (rank) DTF score for dealing with construction permits (0–100) Procedures (number) Time (days) Cost (% of warehouse value) Building quality control index (0–15) Getting electricity (rank) DTF score for getting electricity (0–100) Procedures (number) Time (days) Cost (% of income per capita) Reliability of supply and transparency of tariffs index (0–8) Registering property (rank) DTF score for registering property (0–100) Procedures (number)	16 94.43 3 10 2.0 0.0 4 86.32 10 93 0.4 13.0 3 99.45 3 22 38.9 8	Getting credit (rank) DTF score for getting credit (0–100) Strength of legal rights index (0–12) Depth of credit information index (0–8) Credit bureau coverage (% of adults) Credit registry coverage (% of adults) Protecting minority investors (rank) DTF score for protecting minority investors (0–100) Extent of disclosure index (0–10) Extent of director liability index (0–10) Extent of shareholder suits index (0–10) Extent of shareholder rights index (0–10) Extent of convership and control index (0–10) Extent of corporate transparency index (0–10) Paying taxes (rank) DTF score for paying taxes (0–100) Payments (number per year) Time (hours per year) Time (hours per year) Total tax and contribution rate (% of profit)	90 50.00 2 8 98.4 0.0 24 70.00 9 5 6 7 5 10 56 77.96 11 221 34.3	Population Trading across borders (rank) DTF score for trading across borders (0–100) Time to export Documentary compliance (hours) Border compliance (hours) Cost to export Documentary compliance (US\$) Border compliance (US\$) Time to import Documentary compliance (hours) Border compliance (hours) Cost to import Documentary compliance (US\$) Border compliance (US\$) Enforcing contracts (rank) DTF score for enforcing contracts (0–100) Time (days) Cost (% of claim) Quality of judicial processes index (0–18) Resolving insolvency (rank) DTF score for resolving insolvency (0–100) Time (years)	23,539,816 55 84,94 5 17 84 335 4 47 65 340 75.11 510 18.3 14.0 78.63 1.9

✗ Change making it more difficult to do business

Section Procession Proces		TAJIKISTAN			Europe & Central Asia	in making it	GNI p	per capita (US\$)	1,110
Diff some for starting a bosines (EH-100)		Ease of doing business rank (1–190)	123		Overall distance to frontier (DTF) score (0–100)	56.86	Popul	ation	8,734,951
Percentary Charmon 4 4 Securpt of light grifts ratio (0-12) 1 1 Inches regular	~								149
Time depth									57.17
Minimum capital field information propriated (a) 15									66
December							Border	compliance (hours)	75
Decling with construction permits (arek) 612		Minimum capital (% of income per capita)	0.0		Credit registry coverage (% of adults)	0.0			330
Discost to desing with construction parents (1-10) 1-12		Dealing with construction permits (rank)	136		Protecting minority investors (rank)	33			313
Time (day)		DTF score for dealing with construction permits (0–100)	61.21		DTF score for protecting minority investors (0–100)	66.67	Time t	o import	
Cost Cost Governments value 2.0									126
Raufferg quality counted intens (CH-15)									107
Setter of corporate intersperson yields (1-10) 7 7 7 7 7 7 7 7 7									260
Difference for speciment (ph -100) 3.5,00 Projecting speciment (ph -100) 1.22 Enforcing contracts (circle) 3.3,00 1.22		5 W 1 (1)	474				Border	compliance (US\$)	223
Proceeding clamber (immedia) 132 Difficus (or Norme per capita) 133 Difficus (or Norme per capita) 134 Second (immedia) 135 Second (immedia) 136 Second (immedia) 137 Second (immedia) 138 Second (immedia) 139 Proceeding companies (immedia) 130 Proceding companies (immedia) 130 Proceding companies (immedia) 130 Proceding companies (immedia) 131 Dealing with companies (immedia) 132 Proceding companies (immedia) 133 Dealing with construction permits (immedia) 134 Second (immedia) 135 Second (immedia) 137 Second (immedia) 138 Second (immedia) 139 Second (immedia) 130 Second (immedia) 131 Second (immedia) 132 Second (immedia) 133 Second (immedia) 134 Second (immedia) 135 Second (immedia) 136 Second (immedia) 137 Second (immedia) 138 Second (immedia) 139 Second (immedia) 130 Second (immedia) 131 Second (immedia) 131 Second (immedia) 132 Second (immedia) 133 Second (immedia) 134 Second (immedia) 135 Second (immedia) 136 Second (immedia) 137 Second (immedia) 138 Second (immedia) 139 Second (immedia) 130 Second (immedia) 131 Second (immedia) 132 Second (immedia) 133 Second (immedia) 134 Second (immedia) 135 Second (immedia) 136 Second (immedia) 137 Second (immedia) 138 Second (immedia) 139 Second (immedia) 130 Second (immedia) 131 Second (immedia) 132 Second (immedia) 133 Second (immedia) 134 Second (immedia) 135 Second (immedia) 136 Second (immedia) 137 Second (immedia) 138 Second (immedia) 139 Second (immedia) 130 Second (immedia) 131 Second (immedia) 132 Second (immedia) 133 Second (immedia) 134 Second (immedia) 135 Second (immedia) 135 Second (immedia) 136 Second (immedia) 137 Second (immedia) 138 Second (immedia) 139 Second (immedia) 130 Second (immedia) 130 Second (immedia) 131 Second (immedia) 132 Second (immedia) 133 Second (immedia) 134 Second (immedia) 135 Second (immedia) 135 S					Extent of corporate transparency index (0–10)	/	Enfor	cing contracts (rank)	54
Time (days)					Paying taxes (rank)	132			63.49
Relichting protection Company for the company of an efficiency (1-10) Company for the company of the company of the company (1-10) Company for the company of the c									430
Registring property (ran) 50 10 10 10 10 10 10 10									25.5
Registering property (annual) 50		reliability of supply and transparency of tarilis index (0–6)	U				Quality	y of Judicial processes findex (0–16)	0.0
Procedures (number) 5 1 1 1 1 1 1 1 1 1	V	Registering property (rank)	90				Resol	ving insolvency (rank)	148
Time (days)									28.76
Cool (for jumpseny value) Cool (for jumpseny value) Cool (for jumpsen) Cool (for jump									1.7
California derinates anni (ri-190) 137 Sub-Sabaren Africa Sub-Sa									9.0 36.0
Starting a business rank (1-190) 137 Overall distance to fromtier (DTF) score (0-100) 5.42 Population 5.57,7,20									3.0
Starting a business rank (1-190) 137 Overall distance to fromtier (DTF) score (0-100) 5.42 Population 5.57,7,20		ΤΑΝΖΑΝΙΑ			Suh-Saharan Africa		GNIr	per capita (US\$)	900
Dif score for stanting a business (0-100) 73.03 Dif score for stanting a business (0-100) 73.03 Dif score for stanting a score for score fo			137			54.04			55,572,201
Dif score for stanting a business (0-100) 73.03 Dif score for stanting a business (0-100) 73.03 Dif score for stanting a score for score fo		Starting a husiness (rank)	167		Cotting cradit (rank)	CC	Tradir	an across harders (rank)	107
Procedures founther 11									20.21
Cast (s of income per capita) Minimum capital (s of income per capita) Dealing with construction permits (rank) 156 Diff score for dealing with construction permits (rank) 156 Diff score for dealing with construction permits (rank) 156 Diff score for dealing with construction permits (rank) 156 Diff score for dealing with construction permits (rank) 156 Diff score for dealing with construction permits (rank) 156 Diff score for dealing with construction permits (rank) 156 Diff score for dealing with construction permits (rank) 156 Diff score for dealing with construction permits (rank) 156 Cast (s of waverhouse value) 6.6 Cast (s of waverhouse value) 6.5 Cast (s of comme per capita) 6.5 Cast (s of comme per capita) 6.5 Cast (s of comme per capita) 6.5 Registering property (and) 6.5 Cast (s of comme per capita) 6.5 Registering property (and) 6.5 Registering property (and) 6.5 Registering property (and) 6.5 Cast (s of property value) 6.5 Cast (s of property value) 6.7 Cast (s of property value) 6.7 Diff score for presisting index (0-10) 7.5 Cast (s of property value) 6.7 Diff score for presisting index (0-10) 7.5 Cast (s of property value) 6.7 Diff score for dealing with construction permits (and) 7.5 Diff score for dealing with construction permits (and) 7.5 Diff score for dealing with construction permits (and) 7.5 Diff score for dealing with construction permits (and) 7.5 Cast (s of dealing business (and) 7.5 Cast (s of dealing business (and) 7.5									20121
Minimum capital (% of income per capita) 0.0 Credit registry coverage (% of adults) 0.0 Cost to expoir									96
Dealing with construction permits (rank) 156 Dif some for petaleing with construction permits (0-100) 5-6.43 Dif some for petaleing with construction permits (0-100) 5-6.43 Dif some for petaleing minority investors (0-10) 45.00 Time to import									96
Dealing with construction permits (ank) 156 Protecting minority investors (ank) 129 Border compliance (US) 1,16 OF 15 xcore for dealing with construction permits (0~100) 5.64 all Procedures (number) 2.4 Extent of disclosure index (0~10) 4.50 bit (0~10) 2.0 Documentary compliance (usors) 2.4 Cost (% of vaserbouse value) 8.6 Ease of shareholder subs index (0~10) 4.5 Cost to import Getting electricity (rank) 2.2 Extent of ownershap and control index (0~10) 4.5 Cost to import Getting electricity (rank) 2.2 Extent of ownershap and control index (0~10) 4.5 Cost to import Getting electricity (rank) 3.7 2.5 Extent of ownershap and control index (0~10) 5.5 Booleter compliance (US\$) 3.3 If ime (days) 1.0 2.5		Willilliam Capital (% of Income per Capita)	0.0		Credit registry coverage (% or addits)	0.0			275
Procedures (number)	V	Dealing with construction permits (rank)			Protecting minority investors (rank)				1,160
Time (days)									240
Cost (% of varienous value) 6.6 Ease of shareholder suits index (0-10) 8 Cost to miport									240 402
Section Sect									402
Getting electricity (ank) 82 Diff score for getting electricity (0−100) 73 6 Procedures (number) Enforcing contracts (rank) 5 Diff score for getting electricity (0−100) 61.6 Diff score for getting electricity (ank) 5.5 4 Diff score for englate (ags) 5.5 49 Time (days) 5.5 40 Time (floars) 5.5 49 Time (days) 5.5 49 Time (days) 5.5 49 Time (days) 5.5 49 Time (floars) 5.5 49 Time (days) 5.5 49 Time (days) 5.5 49 Time (days) 6.0 Cost (% of claim) 1.4 4.1 4.1 4.1 4.1 4.1 4.1 4.1 4.1 4.1		Building quality control index (0-15)	12.0						375
DF Score for getting electricity (0-100) 7.3 of Procedures (number) 4		Cotting electricity (reak)	07				Border	compliance (US\$)	1,350
Procedures (number) 14					Extent of corporate transparency index (0–10)	3	Enfor	cing contracts (rank)	58
A		Procedures (number)	4				DTF so	ore for enforcing contracts (0–100)	61.66
Registering property (rank) 142 Postfiling index (0-100) 143 Postfiling index (0-100) 144									515
Registering property (ank)									6.0
DIF score for gestering property (0-100) 50.13		reliability of supply and dansparency of talling mack (6° o)					quant	, or judicial processes index (o 10)	0.0
Procedures (number) 8 Time (lyasr) 67 Cost (% of property value) 5.2 Recovery rate (cents on the dollar) 2.2 Recovery rate (cents on the	×				Postfiling index (0–100)	67.17			108
Time (days) 5.2 Quality of land administration index (0–30) 7.5									39.52
Cost (% of property value) Cost (% of of varehouse value) Cost (% of varehouse value) Cost									22.0
THAILAND Ease of doing business rank (1–190) 26 Overall distance to frontier (DTF) score (0–100) 77.44 Population 68.863,51 2 Starting a business (nank) 36 Vetting redit (nank) DTF score for starting a business (0–100) 92.34 DTF score for starting a business (0–100) 92.34 DTF score for starting a business (0–100) 92.34 DTF score for getting credit (1–100) Time (days) Cost (% of income per capita) 6.2 Credit bureau coverage (% of adults) DTF score for getting with construction permits (nank) DTF score for dealing with construction permits (0–100) Procedures (number) 18 East Asia & Pacific Cost (% of income per capita) Cost (% of income per capita) DEaling with construction permits (rank) DTF score for dealing with construction permits (0–100) Time (days) Cost (% of werehouse value) DTF score for for protecting minority investors (rank) DTF score for dealing with construction permits (0–100) DTF score for getting coverage (% of adults) DTF score for dealing with construction permits (0–100) Time (days) Cost (% of werehouse value) DTF score for protecting minority investors (rank) DTF score for getting redit (0–100) DTF score for									21.2
Ease of doing business rank (1–190) 26 Overall distance to frontier (DTF) score (0–100) 77.44 Population 68,863,51 Starting a business (rank) 36 V Getting credit (rank) 42 Trading across borders (rank) 55 DTF score for starting a business (0–100) 84.1 Trading across borders (rank) 55 Strength of legal rights index (0–12) 77 Time to export 7 Documentary compliance (hours) 10 Cost (% of income per capita) 10 Cost (% of income per capita) 10 Cost (% of income per capita) 11 Credit registry coverage (% of adults) 12 Dealing with construction permits (rank) 13 DTF score for getting redit (0–100) 14 Extent of disclosure index (0–10) 15 Extent of disclosure index (0–10) 16 Extent of disclosure lindex (0–10) 17 Extent of shareholder rights index (0–10) 18 Extent of corporate transparency index (0–10) 20 DTF score for getting electricity (rank) 21 DTF score for getting electricity (rank) 22 DTF score for getting electricity (rank) 23 DTF score for getting electricity (rank) 24 Paying taxes (rank) 25 DTF score for getting electricity (rank) 26 Extent of general paying taxes (0–100) 27 Border compliance (USS) 28 DTF score for getting electricity (rank) 28 Extent of corporate transparency index (0–10) 29 DTF score for getting electricity (rank) 29 DTF score for getting electricity (rank) 20 DTF score for paying taxes (0–100) 20 DTF score for rediting across borders (rank) 20 DTF score for protecting minority investors (rank) 21 DTF score for protecting minority investors (rank) 22 DTF score for protecting minority investors (rank) 20 DTF score for getting electricity (rank) 21 DTF score for getting electricity (rank) 22 DTF score for getting electricity (rank) 23 DTF score for getting electricity (rank) 24 Paying taxes (rank) 25 DTF score for enforcing contracts (rank) 26 DTF score for rediting ontracts (rank) 27 DTF score for registering property (rank) 28.7 Procedures (number) 28.7 Procedures (number) 28.7 Procedures (number) 28.7 Procedures (number) 28.7 Procedures (n		Quality of land administration index (0–30)	7.5				Streng	th of insolvency framework index (0–16)	9.0
✓ Starting a business (rank) 36 DTF score for starting a business (0-100) ✓ Getting credit (rank) 42 DTF score for starting a business (0-100) Tading across borders (rank) 5 DTF score for trading across borders (0-100) 84.1 Procedures (number) 5 Strength of legal rights index (0-12) 7 Time to export 7 Documentary compliance (hours) 1 Declaration (adays) 1 Declaration (hours) 1 Declaration (hours) 1 Documentary compliance (hours) 1 Documentary compliance (hours) 5 Strength of legal rights index (0-12) 7 Time to export 7 Documentary compliance (hours) 1 Documentary compliance (hours) 1 Documentary compliance (hours) 1 Documentary compliance (hours) 5 Documentary compliance									5,640
DTF score for starting a business (0−100) 92.34 Procedures (number) 5 Strength of legal rights index (0−12) 7 Time to export		Ease of doing business rank (1–190)	26		Overall distance to frontier (DTF) score (0–100)	77.44	Popul	ation	68,863,514
Procedures (number) From Early From Ear	V			V					57
Time (days) 4.5 Depth of credit information index (0-8) 7 Documentary compliance (hours) 1 Cost (% of income per capita) 6.2 Credit bureau coverage (% of adults) 56.6 Border compliance (hours) 5 Minimum capital (% of income per capita) 0.0 Credit registry coverage (% of adults) 0.0 Dealing with construction permits (rank) 43 Protecting minority investors (rank) 15 DIF score for dealing with construction permits (0-100) 74.58 Procedures (number) 18 Extent of disclosure index (0-10) 10 Extent of director liability index (0-10) 7 Building quality control index (0-15) 11.0 Extent of shareholder rights index (0-10) 7 DIF score for getting electricity (rank) 13 DIF score for getting electricity (0-100) 90.99 Procedures (number) 4 Paying taxes (rank) 27 Cost (% of income per capita) 63.1 Payments (number per year) 21 Cost (% of income per capita) 63.1 Payments (number per year) 21 Cost (% of income per capita) 68.75 Procedures (number) 68 DIF score for registering property (nank) 75.67 Time (days) 75.67 Time (84.10
Cost (% of income per capita) Minimum capital (% of income per capita) Dealing with construction permits (rank) DFF score for dealing with construction permits (lo-100) TFF score for protecting minority investors (rank) DFF score for dealing with construction permits (lo-100) TFF score for dealing with construction permits (lo-100) TIme (days) Cost (% of warehouse value) Building quality control index (0-15) DFF score for pertiting electricity (rank) DFF score for pertiting electricity (lo-100) DFF score for paying taxes (rank) DFF score for paying taxes (lo-100) DFF score for paying taxes (lo-100) DFF score for paying taxes (lo-100) DFF score for pertiting electricity (lo-100) DFF score for paying taxes (lo-10									11
Dealing with construction permits (rank) 43 ✓ Protecting minority investors (rank) 16 Border compliance (US\$) 22 DTF score for dealing with construction permits (0-100) 74.58 DTF score for protecting minority investors (0-100) 73.33 Time to import 10 22 Procedures (number) 18 Extent of director liability index (0-10) 10 Documentary compliance (hours) 5 Cost (% of warehous value) 0.1 Ease of shareholder suits index (0-10) 8 Cost to import Cost (% of warehous (0-15) 11.0 Extent of shareholder suits index (0-10) 5 Cost (% of mport Documentary compliance (hours) 4 Building quality control index (0-15) 11.0 Extent of shareholder rights index (0-10) 5 Documentary compliance (hours) 4 Building quality control index (0-15) 13 Extent of ownership and control index (0-10) 7 Border compliance (hours) 4 Building quality control index (0-10) 13 Extent of director liability index (0-10) 7 Border compliance (hours) 4 Pocumentary compliance (hours) 4 Pocumentary compliance (buss) 4 Extent of cort portaris in									51
Dealing with construction permits (rank) DTF score for dealing with construction permits (0−100) Time (alays) 104 Extent of director liability index (0−10) Time (alays) 104 Extent of director liability index (0−10) Time (alays) 105 Cost (% of warehouse value) 0.1 Ease of shareholder suits index (0−10) Extent of ownership and control index (0−10) Time (alays) Cost (% of warehouse value) 0.1 Extent of ownership and control index (0−10) Time (alays) DTF score for pecting electricity (rank) DTF score for pecting electricity (0−100) Documentary compliance (hours) Cost (% of warehouse value) Extent of ownership and control index (0−10) Time (alays)		Minimum capital (% of income per capita)	0.0		Credit registry coverage (% of adults)	0.0			
DTF score for dealing with construction permits (0–100) 74.58 Procedures (number) 18 Extent of disclosure index (0–10) 10 Documentary compliance (hours) 5 Cost (% of warehouse value) 0.1 Building quality control index (0–15) 11.0 Extent of shareholder rights index (0–10) 7 DTF score for getting electricity (rank) 13 DTF score for getting electricity (rank) 13 Cost (% of income per capita) 63.1 Reliability of supply and transparency of tariffs index (0–8) 7 Registering property (rank) 68 DTF score for paying taxes (number) 7 Postfiling index (0–100) 7 Procedures (number) 68.75 Procedures (number) 68.75 Procedures (number) 68.75 Procedures (number) 7 Registering property (0–100) 68.75 Registering property (0		Dealing with construction normits (rank)	/12		Protecting minority investors (rank)	16			97 223
Procedures (number) Time (days) 104 Extent of director liability index (0-10) Tody of warehouse value) Building quality control index (0-15) 11.0 Extent of shareholder rights index (0-10) Extent of ownership and control index (0-10) Tody of organization of shareholder rights index (0-10) Extent of shareholder rights index (0-10) Extent of shareholder rights index (0-10) Extent of ownership and control index (0-10) Tody of corporate transparency index (0-10) Procedures (number) Procedures (number) Registering property (rank) DTF score for getting electricity (0-100) Paying taxes (rank) Paying taxes (rank) Payments (number per year) Total tax and contribution rate (% of profit) Total tax and contribution rate (% of profit) Procedures (number) Registering property (0-100) Registering property (0-100) Resolving insolvency (rank) DTF score for registering property (0-100) Resolving insolvency (0-100) Total tax and contribution rate (% of profit) Procedures (number) Time (days) Total tax and contribution rate (% of profit) Time (days) Total tax and contribution rate (% of profit) Time (days) Resolving insolvency (rank) DTF score for resolving insolvency (0-100) Total tax and contribution rate (% of profit) Time (days) Time (days) Resolving insolvency (rank) DTF score for resolving insolvency (0-100) Total tax and contribution rate (% of profit) Time (days) Time (days) Resolving insolvency (rank) DTF score for resolving insolvency (0-100) Total tax and contribution rate (% of profit) Time (days) Time (bays) Resolving insolvency (0-100) Total tax and contribution rate (% of profit) Time (ax) Time (bays) Resolving insolvency (0-100) Total tax and contribution rate (% of profit) Time (bays) Time (bays) Resolving insolvency (0-100) Total tax and contribution rate (% of profit) Time (bays) Resolving insolvency (0-100) Total tax and contribution rate (% of profit) Time (bays) Time (bays) Resolving insolvency (0-100) Type (0-100) Type (0-100) Type (0-100) Ty									223
Cost (% of warehouse value) Building quality control index (0–15) Building quality control index (0–15) Catent of shareholder rights index (0–10) Extent of shareholder rights index (0–10) Extent of ownership and control index (0–10) To border transparency index (0–10) Procedures (number) A voice of regetting electricity (ronk) Time (days) Cost (% of income per capita) Reliability of supply and transparency of tariffs index (0–8) Procedures (ronk) Time (hours per year) Total tax and contribution rate (% of profit) DIF score for perity (0–100) Registering property (rank) DIF score for perity (0–100) Registering property (number) Registering property (number) Total tax and contribution rate (% of profit) Procedures (number) Registering property (0–100) Reg			18		Extent of disclosure index (0-10)	10			4
Building quality control index (0–15) 11.0 Extent of shareholder rights index (0–10) Extent of ownership and control index (0–10) 7 DTF score for getting electricity (rank) Procedures (number) Registering property (rank) DTF score for registering property (rank) DTF score for getting electricity (0–100) 32 DTF score for patting electricity (0–100) 90.99 Procedures (number) 4 Paying taxes (rank) Paying taxes (rank) 10 Paying taxes (rank) Payments (number per year) Time (hours per year) Total tax and contribution rate (% of profit) DTF score for registering property (rank) DTF score for registering property (0–100) 68.75 Procedures (number) 8 Registering property (0–100) 68.75 Procedures (number) 5 Time (days) 7 Resolving insolvency (rank) DTF score for resolving insolvency (0–100) 75.66 Time (days) 1. Cost (% of estate)									50
Extent of ownership and control index (0–10) 7 DTF score for getting electricity (rank) 90.99 Procedures (number) 4 Paying taxes (rank) 67 Time (days) 32 Cost (% of income per capita) 63.1 Payments (number per year) 21 Reliability of supply and transparency of tariffs index (0–8) 7 Total tax and contribution rate (% of profit) 28.7 V Registering property (rank) 68 DTF score for registering property (0–100) 68.75 Procedures (number) 7 Registering property (rank) 68 DTF score for registering property (0–100) 68.75 Procedures (number) 7 Time (days) 75.66 Procedures (number) 75.67 Time (days) 75.67 Tim									43
Getting electricity (rank) 13 Extent of corporate transparency index (0−10) 7 DTF score for getting electricity (0−100) 90.99 Froedures (number) 4 ✓ Paying taxes (rank) 67 Time (days) 32 DTF score for paying taxes (0−100) 76.73 Time (days) 1me (days) 42 Cost (% of income per capita) 63.1 Payments (number per year) 21 Cost (% of daim) 16 Reliability of supply and transparency of tariffs index (0−8) 7 Time (hours per year) 262 Quality of judicial processes index (0−18) 8 ✓ Registering property (rank) 68 Postfiling index (0−100) 73.41 ✓ Resolving insolvency (rank) 2 DTF score for registering property (0−100) 68.75 Procedures (number) 73.41 ✓ Resolving insolvency (0−100) 75.6 Time (days) 7 Time (days) 1		Samuring quality control mack (0° 15)	11.0						233
Procedures (number) 4 Paying taxes (rank) 67. DTF score for penforcing contracts (0–100) 67.9 Time (days) 32 DTF score for paying taxes (0–100) 76.73 Time (days) 42. Cost (% of income per capita) 63.1 Payments (number per year) 21 Cost (% of claim) 16. Reliability of supply and transparency of tariffs index (0–8) 7 Time (hours per year) 262 Quality of judicial processes index (0–18) 8. Total tax and contribution rate (% of profit) 28.7 Registering property (rank) 68 Postfiling index (0–100) 73.41 Resolving insolvency (rank) 2 Procedures (number) 67.9 Time (years) 21 Cost (% of claim) 16. Quality of judicial processes index (0–18) 8. Postfiling index (0–100) 73.41 Resolving insolvency (rank) 2 Time (days) 73.41 Resolving insolvency (rank) 75.60 Time (years) 11. Cost (% of estate) 18.	V					7			
Time (days) 32 DTF score for paying taxes (0–100) 76.73 Time (days) 42 Cost (% of income per capita) 63.1 Payments (number per year) 21 Cost (% of claim) 16 Reliability of supply and transparency of tariffs index (0–8) 7 Time (hours per year) 262 Valiety of supply and transparency of tariffs index (0–8) 8 Postfiling index (0–100) 73.41 **Registering property (rank) 68 Postfiling index (0–100) 73.41 **DTF score for registering property (0–100) 68.75 **Procedures (number) 5 Time (days) 7.5.6 Time (days) 8.7 **Cost (% of claim) 16 Quality of judicial processes index (0–18) 8.7 **Resolving insolvency (rank) 2.7 DTF score for resolving insolvency (0–100) 75.6 Time (days) 7.5.6 Time (day				J	Paving taxes (rank)	67			67 91
Cost (% of income per capita) Reliability of supply and transparency of tariffs index (0–8) Reliability of supply and transparency of tariffs index (0–8) Registering property (rank) DIF score for registering property (0–100) Procedures (number) Time (hours per year) 10tal tax and contribution rate (% of profit) 28.7 Procedures (number) 73.41 Resolving insolvency (rank) 2 Resolving insolvency (rank) 2 DIF score for resolving insolvency (0–100) 75.6 Time (days) 7 Time (days) 7 Time (hours) 7 Time (hours per year) 1 Time (hours per year) 2 Time (hours per									420
Total tax and contribution rate (% of profit) Registering property (rank) DTF score for registering property (0–100) 68.75 Procedures (number) 5 Time (days) 7 Total tax and contribution rate (% of profit) 73.41 PResolving insolvency (rank) DTF score for resolving insolvency (0–100) 75.6 Time (days) 7 Cost (% of estate) 18		Cost (% of income per capita)	63.1		Payments (number per year)	21	Cost (% of claim)	16.9
✓ Registering property (rank) 68 Postfiling index (0–100) 73.41 ✓ Resolving insolvency (rank) 2 DTF score for registering property (0–100) 68.75 DTF score for resolving insolvency (0–100) 75.6 Procedures (number) 5 Time (yars) 1. Time (days) 7 Cost (% of estate) 18		Reliability of supply and transparency of tariffs index (0–8)	7				Quality	of judicial processes index (0–18)	8.5
DTF score for registering property (0–100) 68.75 Procedures (number) 5 Time (years) 1. Time (days) 7 Cost (% of estate) 18	,	Registering property (rank)	68				✓ Resol	ving insolvency (rank)	26
Procedures (number) 5 Time (years) 1. Time (days) 7 Cost (% of estate) 18	•				gac. (0 100)	, 5,-1			75.64
		Procedures (number)	5				Time (years)	1.5
Cost (70 or property value) 7.5 necovery rate (certs on the utiliar) 08.									18.0 68.0
									12.5

✗ Change making it more difficult to do business

TIMOR-LESTE		East Asia & Pacific	II IIIakiiig it ee	GNI per capita (US\$)	1,861
Ease of doing business rank (1–190)	178	Overall distance to frontier (DTF) score (0–100)	40.62	Population	1,268,671
Starting a business (rank)	151	Getting credit (rank)	170	Trading across borders (rank)	98
DTF score for starting a business (0–100) Procedures (number)	76.60 4	DTF score for getting credit (0–100) Strength of legal rights index (0–12)	20.00	DTF score for trading across borders (0–100) Time to export	69.90
Time (days)	9	Depth of credit information index (0–8)	4	Documentary compliance (hours)	33
Cost (% of income per capita)	0.5	Credit bureau coverage (% of adults)	0.0	Border compliance (hours)	96
Minimum capital (% of income per capita)	268.6	Credit registry coverage (% of adults)	5.6	Cost to export Documentary compliance (US\$)	100
Dealing with construction permits (rank)	159	Protecting minority investors (rank)	81	Border compliance (US\$)	350
DTF score for dealing with construction permits (0–100)	55.29	DTF score for protecting minority investors (0–100)	55.00	Time to import	
Procedures (number)	16	Extent of disclosure index (0–10)	5	Documentary compliance (hours)	44
Time (days) Cost (% of warehouse value)	207 0.5	Extent of director liability index (0–10) Ease of shareholder suits index (0–10)	4 5	Border compliance (hours) Cost to import	100
Building quality control index (0–15)	3.0	Extent of shareholder rights index (0–10)	8	Documentary compliance (US\$)	115
		Extent of ownership and control index (0-10)	6	Border compliance (US\$)	410
Getting electricity (rank)	114	Extent of corporate transparency index (0–10)	5	Enforcing contracts (rank)	190
DTF score for getting electricity (0–100) Procedures (number)	62.96 3	Paying taxes (rank)	139	Enforcing contracts (rank) DTF score for enforcing contracts (0–100)	6.13
Time (days)	93	DTF score for paying taxes (0–100)	60.32	Time (days)	1,285
Cost (% of income per capita)	1,258.0	Payments (number per year)	18	Cost (% of claim)	163.2
Reliability of supply and transparency of tariffs index (0–8)	0	Time (hours per year) Total tax and contribution rate (% of profit)	276 11.2	Quality of judicial processes index (0–18)	2.5
Registering property (rank)	187	Postfiling index (0–100)	1.38	Resolving insolvency (rank)	168
DTF score for registering property (0–100)	0.00			DTF score for resolving insolvency (0–100)	0.00
Procedures (number)	no practice			Time (years)	no practice
Time (days)	no practice			Cost (% of estate)	no practice
Cost (% of property value) Quality of land administration index (0–30)	no practice 0.0			Recovery rate (cents on the dollar) Strength of insolvency framework index (0–16)	0.0 0.0
TOGO		Sub-Saharan Africa			540
Ease of doing business rank (1–190)	156	Overall distance to frontier (DTF) score (0–100)	48.88	GNI per capita (US\$) Population	7,606,374
				•	
Starting a business (rank)	121 82.51	✓ Getting credit (rank) DTF score for getting credit (0–100)	142 30.00	Trading across borders (rank)	121 63.66
DTF score for starting a business (0–100) Procedures (number)	5	Strength of legal rights index (0–100)	6	DTF score for trading across borders (0–100) Time to export	03.00
Time (days)	6	Depth of credit information index (0–8)	0	Documentary compliance (hours)	11
Cost (% of income per capita)	66.0	Credit bureau coverage (% of adults)	0.0	Border compliance (hours)	67
Minimum capital (% of income per capita)	31.5	Credit registry coverage (% of adults)	0.6	Cost to export	25
Dealing with construction permits (rank)	173	Protecting minority investors (rank)	146	Documentary compliance (US\$) Border compliance (US\$)	25 163
DTF score for dealing with construction permits (0–100)	47.24	DTF score for protecting minority investors (0–100)	40.00	Time to import	.03
Procedures (number)	11	Extent of disclosure index (0-10)	7	Documentary compliance (hours)	180
Time (days) Cost (% of warehouse value)	163 13.5	Extent of director liability index (0–10) Ease of shareholder suits index (0–10)	1 5	Border compliance (hours) Cost to import	168
Building quality control index (0–15)	3.0	Extent of shareholder rights index (0–10)	4	Documentary compliance (US\$)	252
		Extent of ownership and control index (0–10)	3	Border compliance (US\$)	612
Getting electricity (rank)	142	Extent of corporate transparency index (0–10)	4		
DTF score for getting electricity (0–100) Procedures (number)	54.30 3	Paying taxes (rank)	173	Enforcing contracts (rank) DTF score for enforcing contracts (0–100)	143 48.10
Time (days)	66	DTF score for paying taxes (0–100)	44.99	Time (days)	488
Cost (% of income per capita)	5,017.6	Payments (number per year)	49	Cost (% of claim)	47.5
Reliability of supply and transparency of tariffs index (0–8)	0	Time (hours per year)	216	Quality of judicial processes index (0–18)	5.0
Registering property (rank)	182	Total tax and contribution rate (% of profit) Postfiling index (0–100)	48.5 14.85	Resolving insolvency (rank)	81
DTF score for registering property (0–100)	31.57	1 ostilling mack (o 100)	14.05	DTF score for resolving insolvency (0–100)	46.41
Procedures (number)	5			Time (years)	3.0
Time (days) Cost (% of property value)	283 9.1			Cost (% of estate) Recovery rate (cents on the dollar)	15.0 34.0
Quality of land administration index (0–30)	6.0			Strength of insolvency framework index (0–16)	9.0
TONGA		East Asia & Pacific		GNI per capita (US\$)	4,020
Ease of doing business rank (1–190)	89	Overall distance to frontier (DTF) score (0–100)	63.43	Population	107,122
si ii la ia (alb					
Starting a business (rank) DTF score for starting a business (0–100)	53 90.81	Getting credit (rank) DTF score for getting credit (0–100)	70.00	Trading across borders (rank) DTF score for trading across borders (0–100)	103 68.20
Procedures (number)	4	Strength of legal rights index (0–12)	10	Time to export	00.20
Time (days)	16	Depth of credit information index (0-8)	4	Documentary compliance (hours)	168
Cost (% of income per capita)	7.1	Credit bureau coverage (% of adults)	17.0	Border compliance (hours)	52
Minimum capital (% of income per capita)	0.0	Credit registry coverage (% of adults)	0.0	Cost to export Documentary compliance (US\$)	70
Dealing with construction permits (rank)	13	Protecting minority investors (rank)	138	Border compliance (US\$)	201
DTF score for dealing with construction permits (0–100)	80.86	DTF score for protecting minority investors (0–100)	41.67	Time to import	
Procedures (number) Time (davs)	13	Extent of disclosure index (0–10)	3	Documentary compliance (hours) Border compliance (hours)	72
Cost (% of warehouse value)	77 2.0	Extent of director liability index (0–10) Ease of shareholder suits index (0–10)	3 9	Cost to import	26
Building quality control index (0–15)	12.0	Extent of shareholder rights index (0–10)	2	Documentary compliance (US\$)	148
		Extent of ownership and control index (0–10)	2	Border compliance (US\$)	330
Getting electricity (rank) DTF score for getting electricity (0—100)	76 28	Extent of corporate transparency index (0–10)	6	Enforcing contracts (rank)	94
Procedures (number)	76.28 5	Paying taxes (rank)	98	Enforcing contracts (rank) DTF score for enforcing contracts (0–100)	57.32
Time (days)	42	DTF score for paying taxes (0–100)	70.56	Time (days)	350
Cost (% of income per capita)	89.9	Payments (number per year)	30	Cost (% of claim)	30.5
Reliability of supply and transparency of tariffs index (0–8)	4	Time (hours per year) Total tax and contribution rate (% of profit)	200 27.5	Quality of judicial processes index (0–18)	4.5
Registering property (rank)	160	Postfiling index (0–100)	27.5 52.53	Resolving insolvency (rank)	136
DTF score for registering property (0–100)	44.64			DTF score for resolving insolvency (0–100)	33.97
Procedures (number)	4			Time (years)	2.7
Time (days) Cost (% of property value)	112 15.1			Cost (% of estate) Recovery rate (cents on the dollar)	22.0 28.3
Quality of land administration index (0–30)	17.0			Strength of insolvency framework index (0–16)	6.0
. ,				J ,	

✗ Change making it more difficult to do business

Section placement reads	TRINIDAD AND TOBAGO Ease of doing business rank (1–190)	102		Latin America & Caribbean Overall distance to frontier (DTF) score (0–100)	60.68	GNI per capita (US\$) Population	15,680 1,364,962
Post Process for standing abusiness (1-10) 8.51	` ,					•	
Proceedings 1							
Cont Continue Co							02.00
Conting with contracting permits (see*) 15	Time (days)			Depth of credit information index (0-8)		Documentary compliance (hours)	32
December of the present sign 19 Producting minimary (investors sind) 10 10 10 10 10 10 10 1							60
Descript design and construction permits (artist) 19 19 19 19 19 19 19	Minimum capital (% of income per capita)	0.0		Credit registry coverage (% of adults)	0.0		250
Diff some for feating with commission accommis (6-100)	Dealing with construction permits (rank)	119		Protecting minority investors (rank)	62		
Time (richy 1971							
Cost for for where washed 0.1 Ease of shareholders sale in the file—1 0.1							
Security property (panel) 100							78
Exercising electricity (smit) Section of prescriptions (0-10) Section of prescriptions appearance (0-10) Section of prescriptions (0-1							250
Settent of compares yields 33	Building quality control index (0–13)	10.0					
DIF zone for germing electricity (%) 100 64.25 7 7 7 7 7 7 7 7 7	Getting electricity (rank)	33				border compilance (05\$)	055
Diff some for registrary years 1.54						Enforcing contracts (rank)	173
Cock (% of imone per capital) Cock (% of imone per capital			×				
Personation Court							
Trotal sa and continutions rate (% of profit) 8.2 Procedures (uniford) 9.7 Procedures							
Procedure frame 15	iteliability of supply and transparency of tariffs index (0-6)	U				Quality of Judicial processes fildex (0-16)	0.0
Diff some for registering property (3-100) 47-50	Registering property (rank)	151				Resolving insolvency (rank)	72
Procedures (number) 9				3 • • • • • • • • • • • • • • • • • • •			48.48
Time (cipya)							2.5
TUNISTA		77					25.0
Case of doing business rank (1-190) 88 0 verall distance to femaler (OFF) score (0-100) 65.58 Case of doing business (ank) 100 Secret for getting reset (rank) 107 Score for getting reset (rank)	Cost (% of property value)	7.0				Recovery rate (cents on the dollar)	26.2
Starting publishess rank (1-190) 88 Verall distance to frontier (DTP) score (0-100) 5.358 Population 11,403,248	Quality of land administration index (0–30)	12.0				Strength of insolvency framework index (0–16)	11.0
Starting a plusiness rank (1-190) 88 Oceal distance to frontier (DTP) score (0-100) 6.358 Population 11,402,248	TUNISIA			Middle East & North Africa		GNI per capita (US\$)	3,690
Diff score for starting a business (0–100) 85.02 Diff score for pretting patients (0–100) 70.50	Ease of doing business rank (1–190)	88		Overall distance to frontier (DTF) score (0–100)	63.58	Population	11,403,248
Diff score for starting a business (0–100) 85.02 Diff score for pretting patients (0–100) 70.50	Starting a husiness (rank)	100		Cotting credit (rank)	105	Trading across borders (rank)	06
Procedure (number) 9 Sirength of legal rights index (6-12) 3 Time to export							
Time (days)							70.30
Cost (so if income per capital) Minimum capital (so if income per capital) Dealing with construction permits (rank) DIF score for defailing with construction permits (rank) Suiting (gaulity control index (b−15) Suiting quality control index (b−15) Suiting (squality control index (b−17) Suiting (squality control index (b−18) Suiting (squality co							3
Minimum capital (% of income per capital)							50
Description permits (rains) 595 Protecting minority investors (rains) 119 197							
Diff score for dealing with construction permits (0-10)							200
Procedures (number) 18							469
Time (days 96 Extent of director liability index (0-10) 7 Border compliance (hours) 80							27
Cost (% of vareehouse value) 6.2 Ease of Shareholders units index (0-10) 5 Cost of import							
Building quality control index (0−15)							60
Setting electricity (rank)							144
Diff score for getting electricity (ank) 32.28	Building quality control index (0 15)	11.0					
Procedures (number)	Getting electricity (rank)	48				, , , , , , , , , , , , , , , , , , , ,	
Time (days)	DTF score for getting electricity (0–100)						76
Cost (% of income per capita) 712.1 Payments (number per year) 9 Cost (% of claim) 21.8 Reliability of supply and transparency of tariffs index (0-8) 6 Time (hours) 63.21 Postfilling index (0-100) 22.91 Postfilling index (0-100) 54.33 Cost (% of property value) 61.1 Postfilling index (0-100) 70.00			×				
Reliability of supply and transparency of tariffs index (0-8) 6 Time (hours per year) 145 Cost (% of profit) 64.1 Registering property (rank) 93 Postfiling index (0-100) 22.91 Resolving insolvency (ank) 54.35 Procedures (number) 4 Fostfiling index (0-100) 22.91 Resolving insolvency (0-100) 54.53 Time (days) 39 Cost (% of property value) 6.1 Recovery trate (cents on the dollar) 7.0 Quality of land administration index (0-30) 11.0 Recovery trate (cents on the dollar) 7.0 TURKEY Ease of doing business rank (1-190) 60 Overall distance to frontier (DTF) score (0-100) 69.14 Population 79.512.426 Starting a business (cank) 80 Overall distance to frontier (DTF) score (0-100) 69.14 Population 79.512.426 Starting a business (0-100) 87.59 DTF score for setting a business (0-100) 87.59 DTF score for starting a business (0-100) 87.59 DTF score for starting a business (0-100) 87.59 DTF score for starting a business (0-100) 87.59 DTF score for getting credit (0-100) 55.00 DTF score for starting a business (0-100) 87.59 DTF score for getting credit (0-100) 50.00 DTF score for starting a business (0-100) 79.71 Time (days) 0.10 Starting a business (0-100) 70.00 S							
Total tax and contribution rate (% of profit) 64.1							
Post Starting a property (rank) 93 Postfiling index (0–100) 62.21	iteliability of supply and transparency of tariffs index (0-6)	U				Quality of Judicial processes fildex (0-10)	7.0
DIF score for registering property (0-100) 63.21	Registering property (rank)	93				Resolving insolvency (rank)	63
Procedures (number)							54.53
Cost (% of property value) Quality of land administration index (0–30) TURKEY Ease of doing business rank (1–190) 50 Overall distance to frontier (DTF) score (0–100) For Starting a business (rank) Starting a business (rank) OFF score for starting a business (rank) For Stereign of legal rights index (0–12) Time (days) Cost (% of income per capita) For Stereign with construction permits (rank) OFF score for feeling with construction permits (rank) OFF score for feeling with construction permits (rank) OFF score for getting credit (0–100) OFF score for getting rendex (0–10) OFF score							1.3
Quality of land administration index (0–30) 11.0 **TURKEY**** **Ease of doing business rank (1–190)** **Bease of doing business rank (1–190)** **Botting a business (rank)** **Starting a business (rank)** **Starting a business (rank)** **Starting a business (rank)** **Starting a business (0–100)** **Starting a business (0–100)** **87.59 **Diff score for starting a business (0–100)** **87.59 **Procedures (number)** **7 **Strength of legal rights index (0–12)** **Trading across borders (rank)** **Trading across borders (ra							7.0
TURKEY Ease of doing business rank (1–190) 60 Overall distance to frontier (DTF) score (0–100) 69.14 Population 79,512,426 Starting a business (rank) DTF score for starting a business (rank) DTF score for starting a business (0–100) 87.59 Procedures (number) Time (days) Cost (% of income per capita) DEBuilding quality control index (0–15) Building quality control index (0–15) Building quality control index (0–15) DTF score for getting credit (rank) DTF score for getting credit (0–100) 79.71 Trading across borders (nank) 77 Trading across borders (nank) 78 Trading across borders (nank) 79 Trading across borders (nank) 71 Trading across borders (nank) 79 Trading across borders (nank) 71 Trading across borders (nank) 71 Trading across borders (nank) 70 Trading across borders (nank) 71 Trading across borders (nank) 70 Trading across borders (
Ease of doing business rank (1–190) Starting a business (rank) DIF score for starting a business (0–100) 87.59 DIF score for starting a business (0–100) 87.59 DIF score for starting a business (0–100) 87.59 DIF score for getting credit (10–100) 87.59 DIF score for getting credit (0–100) 87.50 Cost (% of income per capita) Minimum capital (% of income per capita) Poedling with construction permits (rank) DIF score for dealing with construction permits (0–100) 88 DIF score for dealing with construction permits (0–100) 88 DIF score for dealing with construction permits (0–100) 89 Protecting minority investors (rank) DIF score for dealing with construction permits (0–100) 80 DIF score for dealing with construction permits (0–100) 80 DIF score for dealing with construction permits (0–100) 80 DIF score for dealing with construction permits (0–100) 80 DIF score for dealing with construction permits (0–100) 80 DIF score for dealing with construction permits (0–100) 80 DIF score for dealing with construction permits (0–100) 80 DIF score for dealing with construction permits (0–100) 80 DIF score for dealing with construction permits (0–100) 80 DIF score for dealing with construction permits (0–100) 80 DIF score for dealing with construction permits (0–100) 80 DIF score for dealing with construction permits (0–100) 80 DIF score for dealing with construction permits (0–100) 80 DIF score for dealing with construction permits (0–100) 80 DIF score for dealing with construction permits (0–100) 80 DIF score for getting electricity (rank) DIF score for getting electricity (0–100) 80 DIF score for getting e	Quality of land administration index (0–30)	11.0					8.5
Starting a business (rank) 80 ✓ Getting credit (rank) 77 Trading across borders (rank) 71							11,180
DTF score for starting a business (0−100)	Ease of doing business rank (1–190)	60		Overall distance to frontier (DTF) score (0–100)	69.14	Population	79,512,426
DTF score for starting a business (0−100)	Starting a business (rank)	80	~	Getting credit (rank)	77	Trading across borders (rank)	71
Time (days) Cost (% of income per capita) Minimum capital (% of income per capita) Pealing with construction permits (rank) Dealing with construction permits (rank) Dealing with construction permits (solution permits (solutio							
Cost (% of income per capita) Minimum capital (% of income per capita) Minimum capital (% of income per capita) 7.8 Credit registry coverage (% of adults) Dealing with construction permits (rank) DF score for dealing with construction permits (0−100) 67.26 DF score for dealing with construction permits (0−100) 67.26 DF score for for dealing with construction permits (0−100) 67.26 DF score for for dealing with construction permits (0−100) 67.26 DF score for for dealing with construction permits (0−100) 67.26 DF score for for dealing with construction permits (0−100) 67.26 DF score for for dealing with construction permits (0−100) 67.26 DF score for for dealing with construction permits (0−100) 67.26 DF score for for dealing with construction permits (0−100) 67.26 DF score for dealing with construction permits (0−100) 67.26 DF score for dealing with construction permits (0−100) 67.26 DF score for dealing with construction permits (0−100) 67.26 DF score for dealing with construction permits (0−100) 67.26 DF score for dealing with construction permits (0−100) 67.26 DF score for dealing with construction permits (0−100) 67.26 DF score for dealing with construction permits (0−100) 67.26 DF score for dealing with construction permits (0−100) 67.26 DF score for dealing with construction permits (0−100) 67.26 DF score for genting electric dealing with construction permits (0−100) 80 Decumentary compliance (US\$) 11 12 Decumentary compliance (LUS\$) 13 Documentary compliance (hours) 14 Documentary compliance (hours) 14 Documentary compliance (hours) 14 Documentary compliance (hours) 15 Documentary compliance (hours) 16 Documentary compliance (hours) 10 Documentary compliance (hour		7					
Minimum capital (% of income per capita) Pealing with construction permits (rank) Dealing with construction permits (rank) Dealing with construction permits (rank) DTF score for dealing with construction permits (0−100) Frocedures (number) Time (days) Cost (% of warehouse value) Building quality control index (0−15) DTF score for getiting electricity (rank) DTF score for getiting electricity (0−100) Building (uality control index (0−10) DTF score for getiting electricity (0−100) Matter of procedures (number) Time (days) DTF score for protecting minority investors (0−100) Ease of shareholder suits index (0−10) Extent of discolsoure index (0−10) Ease of shareholder suits index (0−10) Extent of shareholder rights index (0−10) Extent of corporate transparency index (0−10) DTF score for getiting electricity (0−100) Matter of corporate transparency index (0−10) Extent of corporate transparency index (0−10) Time (days) DTF score for paying taxes (rank) DTF score for enforcing contracts (0−100) Enforcing contracts (rank) DTF score for enforcing contracts (0−100) Matter of days) DTF score for paying taxes (rank) DTF score for enforcing contracts (0−100) Atter of days) DTF score for paying taxes (rank) DTF score for paying taxes (rank) DTF score for paying taxes (0−100) Time (hours) Attent of discredibility index (0−10) Attent of discredibility index (0−10) Building quality control index (0−10) Attent of discredibility index (0−10) Building quality control index (0−10) Attent of discredibility index (0−10) Building quality control index (0−10) B							5
Dealing with construction permits (rank) 96 Protecting minority investors (rank) 20 Border compliance (US\$) 87 DTF score for dealing with construction permits (0−100) 67.26 DTF score for protecting minority investors (0−100) 71.67 Time to import 7 Procedures (number) 18 Extent of disclosure index (0−10) 9 Documentary compliance (hours) 11 Time (days) 103 Extent of director liability index (0−10) 5 Border compliance (hours) 41 Cost (% of warehouse value) 4.0 Ease of shareholder rights index (0−10) 8 Documentary compliance (hours) 142 Building quality control index (0−15) 9.5 Extent of shareholder rights index (0−10) 7 Border compliance (US\$) 142 Getting electricity (rank) 5.5 Extent of ownership and control index (0−10) 7 Border compliance (US\$) 655 OFF score for getting electricity (0−100) 8.10 Documentary compliance (hours) 142 Extent of ownership and control index (0−10) 7 Border compliance (hours) 142 Extent of ownership and control index (0−10) 7 Bo							16
Dealing with construction permits (rank) 96 DIF score for dealing with construction permits (0−100) 67.26 DIF score for dealing with construction permits (0−100) 67.26 DIF score for dealing with construction permits (0−100) 71.67 Time (days) 113 Extent of director liability index (0−10) 9 Documentary compliance (hours) 11 Time (days) 103 Extent of director liability index (0−10) 5 Border compliance (hours) 11 Time (days) 103 Extent of director liability index (0−10) 5 Border compliance (hours) 11 Extent of director liability index (0−10) 6 Border compliance (hours) 11 Extent of director liability index (0−10) 7 Border compliance (hours) 11 Extent of director liability index (0−10) 8 Documentary compliance (US\$) 12 Extent of shareholder sights index (0−10) 7 Border compliance (hours) 11 Extent of wineship and control index (0−10) 7 Border compliance (hours) 11 Extent of corporate transparency index (0−10) 8 DIF score for getting electricity (nank) 55 Extent of corporate transparency index (0−10) 8 DIF score for getting electricity (0−100) 81.02 Extent of corporate transparency index (0−10) 8 DIF score for getting electricity (0−100) 81.02 Extent of corporate transparency index (0−10) 8 DIF score for getting electricity (0−100) 81.02 Extent of corporate transparency index (0−10) 8 DIF score for getting electricity (0−100) 81.02 Extent of corporate transparency index (0−10) 8 DIF score for paying taxes (rank) 88 DIF score for enforcing contracts (rank) 3.00 DIF score for paying taxes (rank) 7 DIF score for paying taxes (0−100) 72.40 Time (days) 5.00 Time (days) 5.00 Extent of corporate transparency of tariffs index (0−10) 5.00 Extent of corporate transparency of tariffs index (0−100) 7.467 Time (days) 5.00 Extent of corporate transparency of tariffs index (0−100) 7.467 DIF score for registering property (0−100) 7.467 Time (days) 5.00 Extent of or registering property (0−100) 7.467 DIF score for registering property (0−100) 7.467 DIF score for registering property (0−100) 7.467 DIF score for registering property	Mınımum capital (% of income per capita)	7.8		Credit registry coverage (% of adults)	80.2		<u> </u>
DTF score for dealing with construction permits (0−100) 67.26 DTF score for protecting minority investors (0−100) 71.67 Time to import Procedures (number) 18 Extent of disclosure index (0−10) 9 Documentary compliance (hours) 11 Time (days) 40 Ease of shareholder suits index (0−10) 6 Cost to import Building quality control index (0−15) 9.5 Extent of shareholder rights index (0−10) 8 Documentary compliance (lours) 142 Settent of shareholder rights index (0−10) 7 8 Documentary compliance (lours) 142 Settent of shareholder rights index (0−10) 8 Documentary compliance (lours) 142 Extent of corporate transparency index (0−10) 7 8 Border compliance (US\$) 655 Extent of corporate transparency index (0−10) 8 Enforcing contracts (contracts (contracts) 3 Procedures (number) 4 Paying taxes (rank) 8 8 Ime (days) Time (days) 58 Cost (% of income per capita) 457.7 Payments (number per year) 11 Cost (% of claim	Dealing with construction normite (reals)	nc.		Protecting minority investors (real)	20		
Procedures (number) 18 Extent of disclosure index (0−10) 9 Documentary compliance (hours) 11 Time (days) 103 Extent of director liability index (0−10) 5 Border compliance (hours) 41 Cost (% of warehouse value) 4.0 Ease of shareholder index (0−10) 8 Documentary compliance (hours) 142 Building quality control index (0−15) 9.5 Extent of shareholder index (0−10) 8 Documentary compliance (US\$) 142 Getting electricity (rank) 55 Extent of corporate transparency index (0−10) 8 Border compliance (US\$) 655 DTF score for getting electricity (0−100) 8.0 Extent of corporate transparency index (0−10) 8 DTF score for enforcing contracts (rank) 30 Procedures (number) 4 Paying taxes (rank) 88 DTF score for enforcing contracts (0−100) 68.87 Time (days) 55 DTF score for paying taxes (0−100) 72.40 Time (days) 580 Cost (% of income per capita) 457.7 Payments (number per year) 211.5 Quality of judicial processes index (0−18) 13.0 Registering							3/6
Time (days) 103 Extent of director liability index (0−10) 5 Border compliance (hours) 41 Cost (% of warehouse value) 4.0 Ease of shareholder suits index (0−10) 6 Cost to import Building quality control index (0−15) 9.5 Extent of shareholder suits index (0−10) 8 Documentary compliance (US\$) 142 Extent of ownership and control index (0−10) 7 Border compliance (US\$) 655 Getting electricity (ank) 55 Extent of corporate transparency index (0−10) 8 Poster compliance (US\$) 30 Procedures (number) 4 Paying taxes (rank) 88 DIF score for enforcing contracts (rank) 30 Time (days) 55 DIF score for paying taxes (rank) 88 DIF score for enforcing contracts (0−100) 68.87 Reliability of supply and transparency of tariffs index (0−8) 55 Time (hours per year) 11 Cost (% of claim) 24.9 Registering property (rank) 46 Postfiling index (0−100) 50.00 X Resolving insolvency (rank) 13.0 DTF score for registering property (0−100) 74.67 Postfiling							11
Cost (% of warehouse value) Building quality control index (0–15) Building quality control index (0–15) Septent of shareholder suits index (0–10) Extent of shareholder rights index (0–10) Extent of shareholder rights index (0–10) Extent of shareholder rights index (0–10) Extent of ownership and control index (0–10) Fetter of ownership and control index (0–10) Fetter of ownership and control index (0–10) Extent of ownership and control index (0–10) Fetter of ownership and control index (0–10) Extent of corporate transparency index (0–10) Fettor of ownership and control index (0–100) Fettor ownership and control index (Extent of director liability index (0-10)	-		
Getting electricity (rank) DTF score for getting electricity (0-100) 81.02 Procedures (number) 155 Cost (% of income per capita) Reliability of supply and transparency of tariffs index (0-8) Reliability of property (rank) Registering property (rank) DTF score for registering property (0-100) 467 Revision for registering property (0-100) 78.05 Revision for editing electricity (0-100) 81.02 Paying taxes (rank) Paying taxes (rank) Paying taxes (rank) STF score for paying taxes (0-100) STR score for reforting contracts (rank) STR score for enforcing contracts (0-100) STR score for enforcing contracts	Cost (% of warehouse value)	4.0		Ease of shareholder suits index (0-10)	6	Cost to import	
Getting electricity (rank) 55 DTF score for getting electricity (0-100) 81.02 Procedures (number) 44 Paying taxes (rank) 88 DTF score for paying taxes (0-100) 72.40 Time (days) 55 Cost (% of income per capita) 457.7 Reliability of supply and transparency of tariffs index (0-8) 5 Time (hours per year) 11 Total tax and contribution rate (% of profit) 41.1 ■ Registering property (rank) 46 DTF score for registering property (0-100) 74.67 Procedures (number) 7 ■ Registering property (0-100) 74.67 Procedures (number) 7 ■ Extent of corporate transparency index (0-10) 8 ■ Paying taxes (rank) 88 DTF score for paying taxes (0-100) 72.40 Time (days) 72.40 Time (days) 580 Cost (% of claim) 64.9 Time (hours per year) 215.5 Time (hours per year) 215.5 Total tax and contribution rate (% of profit) 41.1 ■ Postfiling index (0-100) 50.00 ■ The score for registering property (rank) 139 DTF score for registering property (0-100) 74.67 ■ Time (years) 5.00 ■ Time (years) 5.00 ■ Time (years) 5.00 ■ Time (years) 5.00	Building quality control index (0–15)	9.5					142
DTF score for getting electricity (0–100) 81.02 Procedures (number) 4 Paying taxes (rank) 88 DTF score for enforcing contracts (rank) 68.87 Time (days) 55 DTF score for paying taxes (0–100) 72.40 Reliability of supply and transparency of tariffs index (0–8) 5 Time (hours per year) 11 Cost (% of claim) 24.9 Reliability of supply and transparency of tariffs index (0–8) 5 Time (hours per year) 215.5 Quality of judicial processes index (0–18) 13.0 Registering property (rank) 46 DTF score for registering property (0–100) 74.67 Procedures (number) 7	Cattle and a state (cont.)					Border compliance (US\$)	655
Procedures (number) 4 Paying taxes (rank) 55 DTF score for paying taxes (0-100) 72.40 Time (days) 55 DTF score for paying taxes (0-100) 72.40 Time (days) 580 580 580 580 580 580 580 58				Extent of corporate transparency index (0–10)	8	Enforcing contracts (rank)	20
Time (days) 55 DTF score for paying taxes (0–100) 72.40 Time (days) 580 Cost (% of income per capita) 457.7 Payments (number per year) 11 Cost (% of claim) 24.9 Registering property (ank) 46 Postfiling index (0–100) 50.00 ★ Resolving insolvency (rank) 13.9 DTF score for registering property (0–100) 74.67 Procedures (number) 7				Paving taxes (rank)	22		
Cost (% of income per capita) Reliability of supply and transparency of tariffs index (0–8) Registering property (rank) DTF score for registering property (0–100) Procedures (number) 457.7 Payments (number per year) Time (hours per year) Total tax and contribution rate (% of profit) Postfiling index (0–100) 74.67 Procedures (number) Time (hours per year) Total tax and contribution rate (% of profit) 41.1 Postfiling index (0–100) Total tax and contribution rate (% of profit)							
Reliability of supply and transparency of tariffs index (0–8) 7 Time (hours per year) Total tax and contribution rate (% of profit) Postfiling index (0–100) 7 467 Procedures (number) 7 Time (hours per year) 7 Total tax and contribution rate (% of profit) 7 Total tax and c							24.9
Registering property (rank) 46 Postfiling index (0–100) 50.00 X Resolving insolvency (rank) 139 DTF score for registering property (0–100) 74.67 Procedures (number) 7 Total tax and contribution rate (% of profit) 41.1 Seeding index (0–100) 50.00 X Resolving insolvency (rank) 139 DTF score for resolving insolvency (0–100) 33.26 Time (years) 5.00							13.0
DTF score for registering property (0–100) 74.67 Procedures (number) 7 DTF score for resolving insolvency (0–100) 33.26 Procedures (number) 7 Time (years) 5.0				Total tax and contribution rate (% of profit)			
Procedures (number) 7 Time (years) 5.0				Postfiling index (0–100)	50.00		139
							14.5 15.3
							8.0

✗ Change making it more difficult to do business

	UGANDA			Sub-Saharan Africa			GNI per capita (US\$)	660
	Ease of doing business rank (1–190)	122		Overall distance to frontier (DTF) score (0–100)	56.94		Population	41,487,965
	Starting a business (rank)	165		Getting credit (rank)	55		Trading across borders (rank)	127
	DTF score for starting a business (0–100) Procedures (number)	72.25 13		DTF score for getting credit (0–100) Strength of legal rights index (0–12)	65.00 6		DTF score for trading across borders (0–100) Time to export	62.08
	Time (days)	24		Depth of credit information index (0-8)	7		Documentary compliance (hours)	51
	Cost (% of income per capita) Minimum capital (% of income per capita)	33.6 0.0		Credit bureau coverage (% of adults)	6.4 0.0		Border compliance (hours) Cost to export	64
	Millimum capital (% of income per capita)	0.0		Credit registry coverage (% of adults)	0.0		Documentary compliance (US\$)	102
	Dealing with construction permits (rank)	148		Protecting minority investors (rank)	108		Border compliance (US\$)	209
	DTF score for dealing with construction permits (0–100) Procedures (number)	58.37 18		DTF score for protecting minority investors (0–100) Extent of disclosure index (0–10)	50.00		Time to import Documentary compliance (hours)	138
	Time (days)	122		Extent of disclosure index (0 10)	5		Border compliance (hours)	154
	Cost (% of warehouse value)	8.0		Ease of shareholder suits index (0–10)	7		Cost to import	205
	Building quality control index (0–15)	8.0		Extent of shareholder rights index (0–10) Extent of ownership and control index (0–10)	4 5		Documentary compliance (US\$) Border compliance (US\$)	296 412
	Getting electricity (rank)	173		Extent of corporate transparency index (0–10)	6		border compilance (054)	
	DTF score for getting electricity (0–100) Procedures (number)	34.11		Daving towar (vall)	0.4		Enforcing contracts (rank)	64
	Time (days)	6 66		Paying taxes (rank) DTF score for paying taxes (0–100)	73.10		DTF score for enforcing contracts (0–100) Time (days)	60.60 490
	Cost (% of income per capita)	7,508.4		Payments (number per year)	31		Cost (% of claim)	31.3
	Reliability of supply and transparency of tariffs index (0–8)	0		Time (hours per year) Total tax and contribution rate (% of profit)	195 33.7		Quality of judicial processes index (0–18)	8.5
	Registering property (rank)	124		Postfiling index (0–100)	72.28		Resolving insolvency (rank)	113
	DTF score for registering property (0–100)	54.99					DTF score for resolving insolvency (0–100)	38.94
	Procedures (number)	10					Time (years)	2.2
	Time (days) Cost (% of property value)	42 3.1					Cost (% of estate) Recovery rate (cents on the dollar)	29.5 37.5
	Quality of land administration index (0–30)	10.5					Strength of insolvency framework index (0–16)	6.0
	UKRAINE			Europe & Central Asia			GNI per capita (US\$)	2,310
	Ease of doing business rank (1–190)	76		Overall distance to frontier (DTF) score (0–100)	65.75		Population	45,004,645
	Starting a business (rank)	52		Getting credit (rank)	29		Trading across borders (rank)	119
	DTF score for starting a business (0–100)	91.05		DTF score for getting credit (0–100)	75.00		DTF score for trading across borders (0–100)	64.26
	Procedures (number) Time (days)	6 6.5		Strength of legal rights index (0–12) Depth of credit information index (0–8)	8 7		Time to export Documentary compliance (hours)	96
	Cost (% of income per capita)	0.8		Credit bureau coverage (% of adults)	47.3		Border compliance (hours)	26
	Minimum capital (% of income per capita)	0.0		Credit registry coverage (% of adults)	0.0		Cost to export	202
.,	Dealing with construction permits (rank)	35	V	Protecting minority investors (rank)	81		Documentary compliance (US\$) Border compliance (US\$)	292 75
	DTF score for dealing with construction permits (0–100)	75.81	Ť	DTF score for protecting minority investors (0–100)	55.00		Time to import	,,
	Procedures (number)	10		Extent of disclosure index (0–10)	7		Documentary compliance (hours)	168
	Time (days) Cost (% of warehouse value)	76 3.1		Extent of director liability index (0–10) Ease of shareholder suits index (0–10)	2		Border compliance (hours) Cost to import	72
	Building quality control index (0–15)	8.0		Extent of shareholder rights index (0-10)	5		Documentary compliance (US\$)	212
	Catting electricity (rank)	120		Extent of ownership and control index (0–10)	5 8		Border compliance (US\$)	100
	Getting electricity (rank) DTF score for getting electricity (0–100)	128 58.80		Extent of corporate transparency index (0–10)	ō		Enforcing contracts (rank)	82
	Procedures (number)	5	~		43		DTF score for enforcing contracts (0–100)	58.96
	Time (days) Cost (% of income per capita)	281 525.2		DTF score for paying taxes (0–100) Payments (number per year)	80.77 5		Time (days) Cost (% of claim)	378 46.3
	Reliability of supply and transparency of tariffs index (0–8)	525.2		Time (hours per year)	327.5		Quality of judicial processes index (0–18)	9.0
	Desired and a second second	C 4		Total tax and contribution rate (% of profit)	37.8		Description in a bound of the last	140
	Registering property (rank) DTF score for registering property (0–100)	64 69.61		Postfiling index (0–100)	85.95		Resolving insolvency (rank) DTF score for resolving insolvency (0–100)	149 28.24
	Procedures (number)	7					Time (years)	2.9
	Time (days)	17					Cost (% of estate)	40.5 8.9
	Cost (% of property value) Quality of land administration index (0–30)	1.8 14.5					Recovery rate (cents on the dollar) Strength of insolvency framework index (0–16)	8.9 7.5
	UNITED ARAB EMIRATES			Middle East & North Africa			GNI per capita (US\$)	40,480
	Ease of doing business rank (1–190)	21		Overall distance to frontier (DTF) score (0–100)	78.73		Population	9,269,612
	Starting a business (rank)	51	~	Getting credit (rank)	90		Trading across borders (rank)	91
	DTF score for starting a business (0–100)	91.16	•	DTF score for getting credit (0–100)	50.00		DTF score for trading across borders (0–100)	71.50
	Procedures (number)	4.5		Strength of legal rights index (0–12)	2		Time to export	,
	Time (days) Cost (% of income per capita)	8.5 13.4		Depth of credit information index (0–8) Credit bureau coverage (% of adults)	8 54.5		Documentary compliance (hours) Border compliance (hours)	6 27
	Minimum capital (% of income per capita)	0.0		Credit registry coverage (% of adults)	8.8		Cost to export	
	Dealing with construction permits (rank)	2		Protecting minority investors (rank)	10		Documentary compliance (US\$) Border compliance (US\$)	178 462
~	DTF score for dealing with construction permits (0–100)	86.38		DTF score for protecting minority investors (0–100)	75.00		Time to import	402
	Procedures (number)	14		Extent of disclosure index (0–10)	10		Documentary compliance (hours)	12
	Time (days) Cost (% of warehouse value)	50.5 2.3		Extent of director liability index (0–10) Ease of shareholder suits index (0–10)	9		Border compliance (hours) Cost to import	54
	Building quality control index (0–15)	15.0		Extent of shareholder rights index (0–10)	6		Documentary compliance (US\$)	283
				Extent of ownership and control index (0–10)	9		Border compliance (US\$)	678
~	Getting electricity (rank) DTF score for getting electricity (0–100)	99.92		Extent of corporate transparency index (0–10)	7		Enforcing contracts (rank)	12
	Procedures (number)	2		Paying taxes (rank)	1		DTF score for enforcing contracts (0–100)	74.02
	Time (days)	10		DTF score for paying taxes (0–100)	99.44		Time (days)	445
	Cost (% of income per capita) Reliability of supply and transparency of tariffs index (0–8)	25.2 8		Payments (number per year) Time (hours per year)	4 12		Cost (% of claim) Quality of judicial processes index (0–18)	21.0 13.0
				Total tax and contribution rate (% of profit)	15.9			
	Registering property (rank)	00.02		Postfiling index (0–100)	not applicable	~	Resolving insolvency (rank)	40.80
	DTF score for registering property (0–100) Procedures (number)	90.02					DTF score for resolving insolvency (0–100) Time (years)	49.80 3.2
	Time (days)	1.5					Cost (% of estate)	20.0
	Cost (% of property value) Quality of land administration index (0–30)	0.2 21.0					Recovery rate (cents on the dollar) Strength of insolvency framework index (0–16)	28.7 11.0
_	good, or land daministration mack (0° 50)			city of an aconomy though for 11 aconomies the dat				

✗ Change making it more difficult to do business

			n making it eas		
UNITED KINGDOM Ease of doing business rank (1–190)	7	OECD high income Overall distance to frontier (DTF) score (0–100)	82.22	GNI per capita (US\$) Population	42,390 65,637,239
Starting a business (rank)	14	Getting credit (rank)	29	Trading across borders (rank)	28
DTF score for starting a business (0–100)	94.58	DTF score for getting credit (0–100)	75.00	DTF score for trading across borders (0–100)	93.76
Procedures (number)	4	Strength of legal rights index (0-12)	7	Time to export	
Time (days)	4.5	Depth of credit information index (0–8)	8	Documentary compliance (hours)	4
Cost (% of income per capita) Minimum capital (% of income per capita)	0.0	Credit bureau coverage (% of adults) Credit registry coverage (% of adults)	100.0 0.0	Border compliance (hours) Cost to export	24
willing capital (// or income per capita/	0.0	Credit registry coverage (70 or addits)	0.0	Documentary compliance (US\$)	25
Dealing with construction permits (rank)	14	Protecting minority investors (rank)	10	Border compliance (US\$)	280
DTF score for dealing with construction permits (0–100)	80.39	DTF score for protecting minority investors (0–100)	75.00	Time to import	
Procedures (number)	9	Extent of disclosure index (0–10)	10	Documentary compliance (hours)	2
Time (days) Cost (% of warehouse value)	86 1.0	Extent of director liability index (0–10) Ease of shareholder suits index (0–10)	7 8	Border compliance (hours) Cost to import	3
Building quality control index (0–15)	9.0	Extent of shareholder rights index (0–10)	7	Documentary compliance (US\$)	0
ballaring quality control mack (0 15)	5.0	Extent of shareholder rights made (0 – 10)	5	Border compliance (US\$)	ő
Getting electricity (rank)	9	Extent of corporate transparency index (0-10)	8		
DTF score for getting electricity (0–100)	93.29			Enforcing contracts (rank)	31
Procedures (number)	3 79	Paying taxes (rank)	23 86.70	DTF score for enforcing contracts (0–100)	68.69 437
Time (days) Cost (% of income per capita)	24.9	DTF score for paying taxes (0–100) Payments (number per year)	8	Time (days) Cost (% of claim)	45.7
Reliability of supply and transparency of tariffs index (0–8)	8	Time (hours per year)	110	Quality of judicial processes index (0–18)	15.0
,,,		Total tax and contribution rate (% of profit)	30.7	<u> </u>	
Registering property (rank)	47	Postfiling index (0–100)	71.00	Resolving insolvency (rank)	14
DTF score for registering property (0–100)	74.51			DTF score for resolving insolvency (0–100)	80.24
Procedures (number)	6			Time (years)	1.0
Time (days)	21.5			Cost (% of estate)	6.0
Cost (% of property value) Quality of land administration index (0–30)	4.8 24.5			Recovery rate (cents on the dollar) Strength of insolvency framework index (0–16)	85.2 11.0
	24.5				
UNITED STATES Ease of doing business rank (1–190)	6	OECD high income Overall distance to frontier (DTF) score (0–100)	82.54	GNI per capita (US\$) Population	56,180 323,127,513
Ease of doing business fallk (1–150)			02.54	ropulation	323,127,313
Starting a business (rank)	49	Getting credit (rank)	2	Trading across borders (rank)	36
DTF score for starting a business (0–100)	91.23	DTF score for getting credit (0–100)	95.00	DTF score for trading across borders (0–100)	92.01
Procedures (number)	6	Strength of legal rights index (0–12)	11	Time to export	1.5
Time (days) Cost (% of income per capita)	5.6 1.1	Depth of credit information index (0–8) Credit bureau coverage (% of adults)	8 100.0	Documentary compliance (hours) Border compliance (hours)	1.5 1.5
Minimum capital (% of income per capita)	0.0	Credit buleau coverage (% of adults) Credit registry coverage (% of adults)	0.0	Cost to export	1.5
William capital (70 of income per capita)	0.0	create registry coverage (70 or addres)	0.0	Documentary compliance (US\$)	60
Dealing with construction permits (rank)	36	Protecting minority investors (rank)	42	Border compliance (US\$)	175
DTF score for dealing with construction permits (0–100)	75.77	DTF score for protecting minority investors (0–100)	64.67	Time to import	
Procedures (number)	15.8	Extent of disclosure index (0–10)	7.4	Documentary compliance (hours)	7.5
Time (days)	80.6	Extent of director liability index (0–10)	8.6	Border compliance (hours)	1.5
Cost (% of warehouse value) Building quality control index (0–15)	0.9 10.0	Ease of shareholder suits index (0–10) Extent of shareholder rights index (0–10)	9 4	Cost to import Documentary compliance (US\$)	100
building quality control index (0-13)	10.0	Extent of shareholder rights index (0–10) Extent of ownership and control index (0–10)	4.4	Border compliance (US\$)	175
Getting electricity (rank)	49	Extent of corporate transparency index (0–10)	5.4	border compliance (034)	175
DTF score for getting electricity (0–100)	82.14			Enforcing contracts (rank)	16
Procedures (number)	4.8	Paying taxes (rank)	36	DTF score for enforcing contracts (0–100)	72.61
Time (days)	89.6	DTF score for paying taxes (0–100)	84.13	Time (days)	420
Cost (% of income per capita) Reliability of supply and transparency of tariffs index (0–8)	23.7 7.2	Payments (number per year) Time (hours per year)	10.6 175	Cost (% of claim) Quality of judicial processes index (0–18)	30.5 13.8
reliability of supply and transparency of tarilis index (0–6)	1.2	Total tax and contribution rate (% of profit)	43.8	Quality of Judicial processes fluex (0–16)	13.0
Registering property (rank)	37	Postfiling index (0–100)	94.04	Resolving insolvency (rank)	3
DTF score for registering property (0–100)	76.80			DTF score for resolving insolvency (0–100)	91.07
Procedures (number)	4.4			Time (years)	1.0
Time (days)	15.2			Cost (% of estate)	10.0
Cost (% of property value)	2.5			Recovery rate (cents on the dollar)	82.1
Quality of land administration index (0–30)	17.6			Strength of insolvency framework index (0–16)	15.0
URUGUAY		Latin America & Caribbean			
	0.4		61.00	GNI per capita (US\$)	15,230
Ease of doing business rank (1–190)	94	Overall distance to frontier (DTF) score (0–100)	61.99	Population	3,444,006
Starting a business (rank)	61	Overall distance to frontier (DTF) score (0–100) Getting credit (rank)	68	Population Trading across borders (rank)	3,444,006 151
Starting a business (rank) DTF score for starting a business (0–100)	61 89.80	Overall distance to frontier (DTF) score (0–100) Getting credit (rank) DTF score for getting credit (0–100)	68 60.00	Population Trading across borders (rank) DTF score for trading across borders (0–100)	3,444,006
Starting a business (rank) DTF score for starting a business (0–100) Procedures (number)	61 89.80 5	Overall distance to frontier (DTF) score (0–100) Getting credit (rank) DTF score for getting credit (0–100) Strength of legal rights index (0–12)	68 60.00 4	Population Trading across borders (rank) DTF score for trading across borders (0–100) Time to export	3,444,006 151 56.29
Starting a business (rank) DTF score for starting a business (0–100) Procedures (number) Time (days)	61 89.80 5 6.5	Overall distance to frontier (DTF) score (0–100) Getting credit (rank) DTF score for getting credit (0–100) Strength of legal rights index (0–12) Depth of credit information index (0–8)	68 60.00 4 8	Population Trading across borders (rank) DTF score for trading across borders (0–100) Time to export Documentary compliance (hours)	3,444,006 151 56.29 24
Starting a business (rank) DTF score for starting a business (0–100) Procedures (number)	61 89.80 5	Overall distance to frontier (DTF) score (0–100) Getting credit (rank) DTF score for getting credit (0–100) Strength of legal rights index (0–12) Depth of credit information index (0–8) Credit bureau coverage (% of adults)	68 60.00 4 8 100.0	Population Trading across borders (rank) DTF score for trading across borders (0–100) Time to export	3,444,006 151 56.29
Starting a business (rank) DTF score for starting a business (0–100) Procedures (number) Time (days) Cost (% of income per capita)	61 89.80 5 6.5 22.5	Overall distance to frontier (DTF) score (0–100) Getting credit (rank) DTF score for getting credit (0–100) Strength of legal rights index (0–12) Depth of credit information index (0–8) Credit bureau coverage (% of adults) Credit registry coverage (% of adults)	68 60.00 4 8	Population Trading across borders (rank) DTF score for trading across borders (0–100) Time to export Documentary compliance (hours) Border compliance (hours) Cost to export Documentary compliance (US\$)	3,444,006 151 56.29 24
Starting a business (rank) DTF score for starting a business (0–100) Procedures (number) Time (days) Cost (% of income per capita) Minimum capital (% of income per capita) Dealing with construction permits (rank)	61 89.80 5 6.5 22.5 0.0	Overall distance to frontier (DTF) score (0–100) Getting credit (rank) DTF score for getting credit (0–100) Strength of legal rights index (0–12) Depth of credit information index (0–8) Credit bureau coverage (% of adults) Credit registry coverage (% of adults) Protecting minority investors (rank)	68 60.00 4 8 100.0 100.0	Population Trading across borders (rank) DTF score for trading across borders (0–100) Time to export Documentary compliance (hours) Border compliance (hours) Cost to export Documentary compliance (US\$) Border compliance (US\$)	3,444,006 151 56.29 24 120
Starting a business (rank) DTF score for starting a business (0–100) Procedures (number) Time (days) Cost (% of income per capita) Minimum capital (% of income per capita) Dealing with construction permits (rank) DTF score for dealing with construction permits (0–100)	61 89.80 5 6.5 22.5 0.0	Overall distance to frontier (DTF) score (0–100) Getting credit (rank) DTF score for getting credit (0–100) Strength of legal rights index (0–12) Depth of credit information index (0–8) Credit bureau coverage (% of adults) Credit registry coverage (% of adults) Protecting minority investors (rank) DTF score for protecting minority investors (0–100)	68 60.00 4 8 100.0 100.0	Population Trading across borders (rank) DTF score for trading across borders (0–100) Time to export Documentary compliance (hours) Border compliance (hours) Cost to export Documentary compliance (US\$) Border compliance (US\$) Time to import	3,444,006 151 56.29 24 120 231 1,095
Starting a business (rank) DTF score for starting a business (0–100) Procedures (number) Time (days) Cost (% of income per capita) Minimum capital (% of income per capita) Dealing with construction permits (rank) DTF score for dealing with construction permits (0–100) Procedures (number)	61 89.80 5 6.5 22.5 0.0 161 54.90 21	Overall distance to frontier (DTF) score (0–100) Getting credit (rank) DTF score for getting credit (0–100) Strength of legal rights index (0–12) Depth of credit information index (0–8) Credit bureau coverage (% of adults) Credit registry coverage (% of adults) Protecting minority investors (rank) DTF score for protecting minority investors (0–100) Extent of disclosure index (0–10)	68 60.00 4 8 100.0 100.0 132 43.33 3	Population Trading across borders (rank) DTF score for trading across borders (0–100) Time to export Documentary compliance (hours) Border compliance (hours) Cost to export Documentary compliance (US\$) Border compliance (US\$) Time to import Documentary compliance (hours)	3,444,006 151 56.29 24 120 231 1,095
Starting a business (rank) DTF score for starting a business (0–100) Procedures (number) Time (days) Cost (% of income per capita) Minimum capital (% of income per capita) Dealing with construction permits (rank) DTF score for dealing with construction permits (0–100) Procedures (number) Time (days)	61 89.80 5 6.5 22.5 0.0 161 54.90 21 251	Overall distance to frontier (DTF) score (0–100) Getting credit (rank) DTF score for getting credit (0–100) Strength of legal rights index (0–12) Depth of credit information index (0–8) Credit bureau coverage (% of adults) Credit registry coverage (% of adults) Protecting minority investors (rank) DTF score for protecting minority investors (0–100) Extent of disclosure index (0–10) Extent of director liability index (0–10)	68 60.00 4 8 100.0 100.0 132 43.33 3	Population Trading across borders (rank) DTF score for trading across borders (0–100) Time to export Documentary compliance (hours) Border compliance (hours) Cost to export Documentary compliance (US\$) Border compliance (US\$) Time to import Documentary compliance (hours) Border compliance (hours)	3,444,006 151 56.29 24 120 231 1,095
Starting a business (rank) DTF score for starting a business (0–100) Procedures (number) Time (days) Cost (% of income per capita) Minimum capital (% of income per capita) Dealing with construction permits (rank) DTF score for dealing with construction permits (0–100) Procedures (number)	61 89.80 5 6.5 22.5 0.0 161 54.90 21	Overall distance to frontier (DTF) score (0–100) Getting credit (rank) DTF score for getting credit (0–100) Strength of legal rights index (0–12) Depth of credit information index (0–8) Credit bureau coverage (% of adults) Credit registry coverage (% of adults) Protecting minority investors (rank) DTF score for protecting minority investors (0–100) Extent of disclosure index (0–10)	68 60.00 4 8 100.0 100.0 132 43.33 3	Population Trading across borders (rank) DTF score for trading across borders (0–100) Time to export Documentary compliance (hours) Border compliance (hours) Cost to export Documentary compliance (US\$) Border compliance (US\$) Time to import Documentary compliance (hours)	3,444,006 151 56.29 24 120 231 1,095
Starting a business (rank) DTF score for starting a business (0–100) Procedures (number) Time (days) Cost (% of income per capita) Minimum capital (% of income per capita) Dealing with construction permits (rank) DTF score for dealing with construction permits (0–100) Procedures (number) Time (days) Cost (% of warehouse value) Building quality control index (0–15)	61 89.80 5 6.5 22.5 0.0 161 54.90 21 251 1.0 8.0	Overall distance to frontier (DTF) score (0–100) Getting credit (rank) DTF score for getting credit (0–100) Strength of legal rights index (0–12) Depth of credit information index (0–8) Credit bureau coverage (% of adults) Credit registry coverage (% of adults) Protecting minority investors (rank) DTF score for protecting minority investors (0–100) Extent of director liability index (0–10) Extent of director liability index (0–10) Extent of shareholder suits index (0–10) Extent of shareholder rights index (0–10) Extent of swareholder rights index (0–10) Extent of ownership and control lindex (0–10)	68 60.00 4 8 100.0 100.0 132 43.33 4 8 5	Population Trading across borders (rank) DTF score for trading across borders (0–100) Time to export Documentary compliance (hours) Border compliance (hours) Cost to export Documentary compliance (US\$) Border compliance (US\$) Time to import Documentary compliance (hours) Border compliance (hours) Cost to import Cost to import	3,444,006 151 56.29 24 120 231 1,095 72 6
Starting a business (rank) DTF score for starting a business (0–100) Procedures (number) Time (days) Cost (% of income per capita) Minimum capital (% of income per capita) Dealing with construction permits (rank) DTF score for dealing with construction permits (0–100) Procedures (number) Time (days) Cost (% of warehouse value) Building quality control index (0–15) Getting electricity (rank)	89.80 5 6.5 22.5 0.0 161 54.90 21 251 1.0 8.0	Overall distance to frontier (DTF) score (0–100) Getting credit (rank) DTF score for getting credit (0–100) Strength of legal rights index (0–12) Depth of credit information index (0–8) Credit bureau coverage (% of adults) Credit registry coverage (% of adults) Protecting minority investors (rank) DTF score for protecting minority investors (0–100) Extent of disclosure index (0–10) Extent of director liability index (0–10) Ease of shareholder suits index (0–10) Extent of shareholder rights index (0–10)	68 60.00 4 8 100.0 100.0 132 43.33 3 4 8 5	Population Trading across borders (rank) DTF score for trading across borders (0–100) Time to export Documentary compliance (hours) Border compliance (hours) Cost to export Documentary compliance (US\$) Border compliance (US\$) Time to import Documentary compliance (hours) Border compliance (hours) Cost to import Documentary compliance (US\$) Border compliance (hours) Border compliance (hours) Cost to import Documentary compliance (US\$) Border compliance (US\$)	3,444,006 151 56.29 24 120 231 1,095 72 6 285 375
Starting a business (rank) DTF score for starting a business (0–100) Procedures (number) Time (days) Cost (% of income per capita) Minimum capital (% of income per capita) Dealing with construction permits (rank) DTF score for dealing with construction permits (0–100) Procedures (number) Time (days) Cost (% of warehouse value) Building quality control index (0–15) Getting electricity (rank) DTF score for getting electricity (0–100)	61 89.80 5 6.5 22.5 0.0 161 54.90 21 251 1.0 8.0 50 82.12	Overall distance to frontier (DTF) score (0–100) Getting credit (rank) DTF score for getting credit (0–100) Strength of legal rights index (0–12) Depth of credit information index (0–8) Credit bureau coverage (% of adults) Credit registry coverage (% of adults) Protecting minority investors (rank) DTF score for protecting minority investors (0–100) Extent of disclosure index (0–10) Extent of director liability index (0–10) Extent of shareholder suits index (0–10) Extent of ownership and control index (0–10) Extent of corporate transparency index (0–10)	68 60.00 4 8 100.0 100.0 132 43.33 3 4 8 5	Population Trading across borders (rank) DTF score for trading across borders (0–100) Time to export Documentary compliance (hours) Border compliance (hours) Cost to export Documentary compliance (US\$) Border compliance (US\$) Time to import Documentary compliance (hours) Border compliance (hours) Cost to import Documentary compliance (buss) Border compliance (buss) Border compliance (US\$) Border compliance (US\$)	3,444,006 151 56.29 24 120 231 1,095 72 6 285 375
Starting a business (rank) DTF score for starting a business (0–100) Procedures (number) Time (days) Cost (% of income per capita) Minimum capital (% of income per capita) Dealing with construction permits (rank) DTF score for dealing with construction permits (0–100) Procedures (number) Time (days) Cost (% of warehouse value) Building quality control index (0–15) Getting electricity (rank) DTF score for getting electricity (0–100) Procedures (number)	61 89.80 5 6.5 22.5 0.0 161 54.90 21 251 1.0 8.0 50 82.12	Overall distance to frontier (DTF) score (0–100) Getting credit (rank) DTF score for getting credit (0–100) Strength of legal rights index (0–12) Depth of credit information index (0–8) Credit bureau coverage (% of adults) Credit registry coverage (% of adults) Protecting minority investors (rank) DTF score for protecting minority investors (0–100) Extent of disclosuse index (0–10) Extent of disclosuse index (0–10) Extent of shareholder suits index (0–10) Extent of shareholder rights index (0–10) Extent of ownership and control index (0–10) Extent of corporate transparency index (0–10) V Paying taxes (rank)	68 60.00 4 8 100.0 100.0 132 43.33 3 4 8 5 5 1	Population Trading across borders (rank) DTF score for trading across borders (0–100) Time to export Documentary compliance (hours) Border compliance (hours) Cost to export Documentary compliance (US\$) Border compliance (US\$) Time to import Documentary compliance (hours) Border compliance (hours) Cost to import Documentary compliance (US\$) Border compliance (US\$) Border compliance (US\$) Border compliance (US\$) Border compliance (US\$)	3,444,006 151 56.29 24 120 231 1,095 72 6 285 375 112 54.44
Starting a business (rank) DTF score for starting a business (0–100) Procedures (number) Time (days) Cost (% of income per capita) Minimum capital (% of income per capita) Dealing with construction permits (rank) DTF score for dealing with construction permits (0–100) Procedures (number) Time (days) Cost (% of warehouse value) Building quality control index (0–15) Getting electricity (rank) DTF score for getting electricity (0–100) Procedures (number) Time (days)	61 89.80 5 6.5 22.5 0.0 161 54.90 21 251 1.0 8.0 82.12 5	Overall distance to frontier (DTF) score (0–100) Getting credit (rank) DTF score for getting credit (0–100) Strength of legal rights index (0–12) Depth of credit information index (0–8) Credit bureau coverage (% of adults) Credit registry coverage (% of adults) Protecting minority investors (rank) DTF score for protecting minority investors (0–100) Extent of disclosure index (0–10) Extent of director liability index (0–10) Extent of shareholder suits index (0–10) Extent of swomership and control index (0–10) Extent of convership and control index (0–10) Extent of convership and control index (0–10) Extent of corporate transparency index (0–10) Paying taxes (rank) DTF score for paying taxes (0–100)	68 60.00 4 8 100.0 100.0 132 43.33 3 4 8 5 5 1	Population Trading across borders (rank) DTF score for trading across borders (0–100) Time to export Documentary compliance (hours) Border compliance (hours) Cost to export Documentary compliance (US\$) Border compliance (US\$) Time to import Documentary compliance (hours) Border compliance (hours) Cost to import Documentary compliance (US\$) Border compliance (US\$)	3,444,006 151 56.29 24 120 231 1,095 72 6 285 375 112 54.44 725
Starting a business (rank) DTF score for starting a business (0–100) Procedures (number) Time (days) Cost (% of income per capita) Minimum capital (% of income per capita) Dealing with construction permits (rank) DTF score for dealing with construction permits (0–100) Procedures (number) Time (days) Cost (% of warehouse value) Building quality control index (0–15) Getting electricity (rank) DTF score for getting electricity (0–100) Procedures (number)	61 89.80 5 6.5 22.5 0.0 161 54.90 21 251 1.0 8.0 50 82.12	Overall distance to frontier (DTF) score (0–100) Getting credit (rank) DTF score for getting credit (0–100) Strength of legal rights index (0–12) Depth of credit information index (0–8) Credit bureau coverage (% of adults) Credit registry coverage (% of adults) Protecting minority investors (rank) DTF score for protecting minority investors (0–100) Extent of disclosuse index (0–10) Extent of disclosuse index (0–10) Extent of shareholder suits index (0–10) Extent of shareholder rights index (0–10) Extent of ownership and control index (0–10) Extent of corporate transparency index (0–10) V Paying taxes (rank)	68 60.00 4 8 100.0 100.0 132 43.33 3 4 8 5 5 1	Population Trading across borders (rank) DTF score for trading across borders (0–100) Time to export Documentary compliance (hours) Border compliance (hours) Cost to export Documentary compliance (US\$) Border compliance (US\$) Time to import Documentary compliance (hours) Border compliance (hours) Cost to import Documentary compliance (US\$) Border compliance (US\$) Border compliance (US\$) Border compliance (US\$) Border compliance (US\$)	3,444,006 151 56.29 24 120 231 1,095 72 6 285 375 112 54.44
Starting a business (rank) DTF score for starting a business (0–100) Procedures (number) Time (days) Cost (% of income per capita) Minimum capital (% of income per capita) Dealing with construction permits (rank) DTF score for dealing with construction permits (0–100) Procedures (number) Time (days) Cost (% of warehouse value) Building quality control index (0–15) Getting electricity (rank) DTF score for getting electricity (0–100) Procedures (number) Time (days) Cost (% of income per capita)	61 89.80 5 6.5 22.5 0.0 161 54.90 21 1.0 8.0 50 82.12 5 48	Overall distance to frontier (DTF) score (0–100) Getting credit (rank) DTF score for getting credit (0–100) Strength of legal rights index (0–12) Depth of credit information index (0–8) Credit bureau coverage (% of adults) Protecting minority investors (rank) DTF score for protecting minority investors (0–100) Extent of disclosure index (0–10) Extent of director liability index (0–10) Extent of shareholder suits index (0–10) Extent of shareholder rights index (0–10) Extent of swareholder rights index (0–10) Extent of director liability index (0–10) Extent of swareholder swareholder rights index (0–10) Extent of director liability index (0–10) Extent	68 60.00 4 8 100.0 100.0 132 43.33 3 4 8 5 5 1	Population Trading across borders (rank) DTF score for trading across borders (0–100) Time to export Documentary compliance (hours) Border compliance (hours) Cost to export Documentary compliance (US\$) Border compliance (US\$) Time to import Documentary compliance (hours) Border compliance (hours) Cost to import Documentary compliance (US\$) Border compliance (US\$) Border compliance (US\$) Border compliance (US\$) Border compliance (US\$) Cost to import Documentary compliance (US\$) Border compliance (US\$) Cost (% of claim)	3,444,006 151 56.29 24 120 231 1,095 72 6 285 375 112 54.44 725 23.2 7.0
Starting a business (rank) DTF score for starting a business (0–100) Procedures (number) Time (days) Cost (% of income per capita) Minimum capital (% of income per capita) Dealing with construction permits (rank) DTF score for dealing with construction permits (0–100) Procedures (number) Time (days) Cost (% of warehouse value) Building quality control index (0–15) Getting electricity (rank) DTF score for getting electricity (0–100) Procedures (number) Time (days) Cost (% of income per capita) Reliability of supply and transparency of tariffs index (0–8) Registering property (rank)	61 89.80 5 6.5 22.5 0.0 161 54.90 21 1.0 8.0 50 82.12 5 48 11.4 6	Overall distance to frontier (DTF) score (0–100) Getting credit (rank) DTF score for getting credit (0–100) Strength of legal rights index (0–12) Depth of credit information index (0–8) Credit bureau coverage (% of adults) Credit registry coverage (% of adults) Protecting minority investors (rank) DTF score for protecting minority investors (0–100) Extent of director liability index (0–10) Extent of director liability index (0–10) Extent of ownership and control index (0–10) Extent of corporate transparency index (0–10) Extent of corporate transparency index (0–10) Paying taxes (rank) DTF score for paying taxes (0–100) Payments (number per year) Time (hours per year)	68 60.00 4 8 100.0 100.0 132 43.33 3 4 8 5 5 1 106 69.26 20 190	Population Trading across borders (rank) DTF score for trading across borders (0–100) Time to export Documentary compliance (hours) Border compliance (hours) Cost to export Documentary compliance (US\$) Border compliance (US\$) Time to import Documentary compliance (hours) Border compliance (hours) Cost to import Documentary compliance (hours) Border compliance (hours) Cost to import Documentary compliance (US\$) Border compliance (US\$) Border compliance (US\$) Border compliance (US\$) Cost (of in enforcing contracts (0–100) Time (days) Cost (% of claim) Quality of judicial processes index (0–18) Resolving insolvency (rank)	3,444,006 151 56.29 24 120 231 1,095 72 6 285 375 112 54.44 725 23.2 7.0
Starting a business (rank) DTF score for starting a business (0–100) Procedures (number) Time (days) Cost (% of income per capita) Minimum capital (% of income per capita) Dealing with construction permits (rank) DTF score for dealing with construction permits (0–100) Procedures (number) Time (days) Cost (% of warehouse value) Building quality control index (0–15) Getting electricity (rank) DTF score for getting electricity (0–100) Procedures (number) Time (days) Cost (% of income per capita) Reliability of supply and transparency of tariffs index (0–8) Registering property (rank) DTF score for registering property (0–100)	61 89.80 5 6.5 22.5 0.0 161 54.90 21 251 1.0 8.0 50 82.12 5 48 11.4 6	Overall distance to frontier (DTF) score (0–100) Getting credit (rank) DTF score for getting credit (0–100) Strength of legal rights index (0–12) Depth of credit information index (0–8) Credit bureau coverage (% of adults) Protecting minority investors (rank) DTF score for protecting minority investors (0–100) Extent of disclosure index (0–10) Extent of director liability index (0–10) Extent of shareholder suits index (0–10) Extent of shareholder rights index (0–10) Extent of swareholder rights index (0–10) Extent of director liability index (0–10) Extent of swareholder swareholder rights index (0–10) Extent of director liability index (0–10) Extent	68 60.00 4 8 100.0 100.0 132 43.33 3 4 8 5 5 1	Trading across borders (rank) DTF score for trading across borders (0–100) Time to export Documentary compliance (hours) Border compliance (hours) Cost to export Documentary compliance (US\$) Border compliance (US\$) Time to import Documentary compliance (hours) Border compliance (hours) Cost to import Documentary compliance (hours) Border compliance (hours) Cost to import Documentary compliance (US\$) Border compliance (US\$) Border compliance (US\$) Border compliance (US\$) Cost (% of claim) Quality of judicial processes index (0–18) Resolving insolvency (rank) DTF score for resolving insolvency (0–100)	3,444,006 151 56.29 24 120 231 1,095 72 6 285 375 112 54.44 725 23.2 7.0 666 52.15
Starting a business (rank) DTF score for starting a business (0–100) Procedures (number) Time (days) Cost (% of income per capita) Minimum capital (% of income per capita) Dealing with construction permits (rank) DTF score for dealing with construction permits (0–100) Procedures (number) Time (days) Cost (% of warehouse value) Building quality control index (0–15) Getting electricity (rank) DTF score for getting electricity (0–100) Procedures (number) Time (days) Cost (% of income per capita) Reliability of supply and transparency of tariffs index (0–8) Registering property (rank) DTF score for registering property (0–100) Procedures (number)	61 89.80 5 6.5 22.5 0.0 161 54.90 21 1.0 8.0 8.0 82.12 5 48 11.4 6	Overall distance to frontier (DTF) score (0–100) Getting credit (rank) DTF score for getting credit (0–100) Strength of legal rights index (0–12) Depth of credit information index (0–8) Credit bureau coverage (% of adults) Protecting minority investors (rank) DTF score for protecting minority investors (0–100) Extent of disclosure index (0–10) Extent of director liability index (0–10) Extent of shareholder suits index (0–10) Extent of shareholder rights index (0–10) Extent of swareholder rights index (0–10) Extent of director liability index (0–10) Extent of swareholder swareholder rights index (0–10) Extent of director liability index (0–10) Extent	68 60.00 4 8 100.0 100.0 132 43.33 3 4 8 5 5 1	Trading across borders (rank) DTF score for trading across borders (0–100) Time to export Documentary compliance (hours) Border compliance (hours) Border compliance (hours) Cost to export Documentary compliance (US\$) Border compliance (US\$) Time to import Documentary compliance (hours) Border compliance (hours) Cost to import Documentary compliance (hours) Border compliance (Hours) Cost to import Documentary compliance (US\$) Border compliance (US\$) Border compliance (US\$) Enforcing contracts (rank) DTF score for enforcing contracts (0–100) Time (days) Cost (% of claim) Quality of judicial processes index (0–18) Resolving insolvency (rank) DTF score for resolving insolvency (0–100) Time (years)	3,444,006 151 156.29 24 120 231 1,095 72 6 285 375 112 54.44 725 23.2 7.0 66 52.15 1.8
Starting a business (rank) DTF score for starting a business (0–100) Procedures (number) Time (days) Cost (% of income per capita) Minimum capital (% of income per capita) Dealing with construction permits (rank) DTF score for dealing with construction permits (0–100) Procedures (number) Time (days) Cost (% of warehouse value) Building quality control index (0–15) Getting electricity (rank) DTF score for getting electricity (0–100) Procedures (number) Time (days) Cost (% of income per capita) Reliability of supply and transparency of tariffs index (0–8) Registering property (rank) DTF score for registering property (0–100)	61 89.80 5 6.5 22.5 0.0 161 54.90 21 251 1.0 8.0 50 82.12 5 48 11.4 6	Overall distance to frontier (DTF) score (0–100) Getting credit (rank) DTF score for getting credit (0–100) Strength of legal rights index (0–12) Depth of credit information index (0–8) Credit bureau coverage (% of adults) Protecting minority investors (rank) DTF score for protecting minority investors (0–100) Extent of disclosure index (0–10) Extent of director liability index (0–10) Extent of shareholder suits index (0–10) Extent of shareholder rights index (0–10) Extent of swareholder rights index (0–10) Extent of director liability index (0–10) Extent of swareholder swareholder rights index (0–10) Extent of director liability index (0–10) Extent	68 60.00 4 8 100.0 100.0 132 43.33 3 4 8 5 5 1	Trading across borders (rank) DTF score for trading across borders (0–100) Time to export Documentary compliance (hours) Border compliance (hours) Cost to export Documentary compliance (US\$) Border compliance (US\$) Time to import Documentary compliance (hours) Border compliance (hours) Cost to import Documentary compliance (hours) Border compliance (hours) Cost to import Documentary compliance (US\$) Border compliance (US\$) Border compliance (US\$) Border compliance (US\$) Cost (% of claim) Quality of judicial processes index (0–18) Resolving insolvency (rank) DTF score for resolving insolvency (0–100)	3,444,006 151 56.29 24 120 231 1,095 72 6 285 375 112 54.44 725 23.2 7.0 666 52.15

	UZBEKISTAN Ease of doing business rank (1–190)	74	Europe & Central Asia Overall distance to frontier (DTF) score (0–100)	66.33	GNI per capita (USS) Population	2,220 31.848.200
					•	
~	Starting a business (rank) DTF score for starting a business (0–100)	95.54	Getting credit (rank) DTF score for getting credit (0–100)	55 65.00	Trading across borders (rank) DTF score for trading across borders (0–100)	168 44.31
	Procedures (number)	33.34	Strength of legal rights index (0–12)	6	Time to export	44.51
	Time (days)	5	Depth of credit information index (0–8)	7	Documentary compliance (hours)	174
	Cost (% of income per capita)	3.1	Credit bureau coverage (% of adults)	40.1	Border compliance (hours)	112
	Minimum capital (% of income per capita)	0.0	Credit registry coverage (% of adults)	0.0	Cost to export	
	Dealing with construction normits (rank)	135	✓ Protecting minority investors (rank)	62	Documentary compliance (US\$)	292 278
-	Dealing with construction permits (rank) DTF score for dealing with construction permits (0–100)	61.26	✓ Protecting minority investors (rank) DTF score for protecting minority investors (0–100)	58.33	Border compliance (US\$) Time to import	210
	Procedures (number)	17	Extent of disclosure index (0–10)	8	Documentary compliance (hours)	174
	Time (days)	246	Extent of director liability index (0-10)	3	Border compliance (hours)	111
	Cost (% of warehouse value)	3.4	Ease of shareholder suits index (0–10)	7	Cost to import	
	Building quality control index (0–15)	11.0	Extent of shareholder rights index (0–10)	6	Documentary compliance (US\$)	292
	Getting electricity (rank)	27	Extent of ownership and control index (0–10) Extent of corporate transparency index (0–10)	4 7	Border compliance (US\$)	278
•	DTF score for getting electricity (0–100)	85.50	Extent of corporate transparency index (o 10)	,	Enforcing contracts (rank)	39
	Procedures (number)	4	✓ Paying taxes (rank)	78	DTF score for enforcing contracts (0–100)	67.26
	Time (days)	88	DTF score for paying taxes (0–100)	74.78	Time (days)	225
	Cost (% of income per capita)	883.1	Payments (number per year)	10	Cost (% of claim)	20.5
	Reliability of supply and transparency of tariffs index (0–8)	8	Time (hours per year)	181	Quality of judicial processes index (0–18)	6.0
	Registering property (rank)	73	Total tax and contribution rate (% of profit) Postfiling index (0–100)	38.3 48.39	Resolving insolvency (rank)	87
	DTF score for registering property (0–100)	66.34	rostilling index (0=100)	40.33	DTF score for resolving insolvency (0–100)	45.00
	Procedures (number)	9			Time (years)	2.0
	Time (days)	46			Cost (% of estate)	10.0
	Cost (% of property value)	1.2			Recovery rate (cents on the dollar)	37.2
	Quality of land administration index (0-30)	18.5			Strength of insolvency framework index (0–16)	8.0
	VANUATU		East Asia & Pacific		GNI per capita (US\$)	2,815
	Ease of doing business rank (1–190)	90	Overall distance to frontier (DTF) score (0–100)	63.08	Population	270,402
	Charting a husinass (souls)	120	Catting and the (cont.)	29	Tradition assess boundarie (reals)	142
	Starting a business (rank) DTF score for starting a business (0–100)	128 81.23	Getting credit (rank) DTF score for getting credit (0–100)	75.00	Trading across borders (rank) DTF score for trading across borders (0–100)	143 59.13
	Procedures (number)	7	Strength of legal rights index (0–12)	11	Time to export	33.13
	Time (days)	18	Depth of credit information index (0–8)	4	Documentary compliance (hours)	72
	Cost (% of income per capita)	44.4	Credit bureau coverage (% of adults)	9.4	Border compliance (hours)	38
	Minimum capital (% of income per capita)	0.0	Credit registry coverage (% of adults)	0.0	Cost to export	
					Documentary compliance (US\$)	190
	Dealing with construction permits (rank)	151	Protecting minority investors (rank)	108	Border compliance (US\$)	709
	DTF score for dealing with construction permits (0–100)	57.58	DTF score for protecting minority investors (0–100)	50.00	Time to import	40
	Procedures (number) Time (days)	14 124	Extent of disclosure index (0–10) Extent of director liability index (0–10)	5 6	Documentary compliance (hours) Border compliance (hours)	48 126
	Cost (% of warehouse value)	7.8	Ease of shareholder suits index (0–10)	5	Cost to import	120
	Building quality control index (0–15)	5.0	Extent of shareholder rights index (0–10)	8	Documentary compliance (US\$)	183
			Extent of ownership and control index (0–10)	2	Border compliance (US\$)	681
	Getting electricity (rank)	86	Extent of corporate transparency index (0-10)	4	, , , ,	
	DTF score for getting electricity (0–100)	72.01			Enforcing contracts (rank)	135
	Procedures (number)	4	Paying taxes (rank)	57	DTF score for enforcing contracts (0–100)	49.27
	Time (days) Cost (% of income per capita)	120 1,090.4	DTF score for paying taxes (0–100) Payments (number per year)	77.85 31	Time (days) Cost (% of claim)	430 56.0
	Reliability of supply and transparency of tariffs index (0–8)	1,030.4	Time (hours per year)	120	Quality of judicial processes index (0–18)	6.5
	renability of supply and dansparency of tarins mack (or o)		Total tax and contribution rate (% of profit)	8.5	quanty or judicial processes mack (o 10)	0.5
	Registering property (rank)	80	Postfiling index (0–100)	69.04	Resolving insolvency (rank)	96
	DTF score for registering property (0–100)	65.63			DTF score for resolving insolvency (0–100)	43.04
	Procedures (number)	4			Time (years)	2.6
	Time (days)	58			Cost (% of estate)	38.0
	Cost (% of property value) Quality of land administration index (0–30)	7.0 18.5			Recovery rate (cents on the dollar) Strength of insolvency framework index (0–16)	45.1 6.0
		10.5			, , , ,	
	VENEZUELA, RB Ease of doing business rank (1–190)	188	Latin America & Caribbean Overall distance to frontier (DTF) score (0–100)	30.87	GNI per capita (US\$) Population	9,258 31,568,179
	Ease of doing business rank (1–190)	100	Overall distance to frontier (DTF) score (0–100)	30.87	ropulation	31,308,179
×	Starting a business (rank)	190	Getting credit (rank)	122	Trading across borders (rank)	187
	DTF score for starting a business (0–100)	25.00	DTF score for getting credit (0–100)	40.00	DTF score for trading across borders (0–100)	7.93
	Procedures (number)	20	Strength of legal rights index (0–12)	1	Time to export	520
	Time (days) Cost (% of income per capita)	230 351.6	Depth of credit information index (0–8) Credit bureau coverage (% of adults)	7 27.4	Documentary compliance (hours) Border compliance (hours)	528 288
	Minimum capital (% of income per capita)	0.0	Credit registry coverage (% of adults)	0.0	Cost to export	200
	minimum capital (70 of income per capita)	0.0	credit registry coverage (70 or addits)	0.0	Documentary compliance (US\$)	375
	Dealing with construction permits (rank)	143	Protecting minority investors (rank)	177	Border compliance (US\$)	1,250
	DTF score for dealing with construction permits (0–100)	59.27	DTF score for protecting minority investors (0–100)	26.67	Time to import	
	Procedures (number)	11	Extent of disclosure index (0–10)	3	Documentary compliance (hours)	1,090
	Time (days)	434	Extent of director liability index (0–10)	2	Border compliance (hours)	240
	Cost (% of warehouse value) Building quality control index (0—15)	1.8 10.5	Ease of shareholder suits index (0–10) Extent of shareholder rights index (0–10)	3 2	Cost to import Documentary compliance (US\$)	400
	banang quanty control much (U=13)	10.5	Extent of snareholder rights index (0–10) Extent of ownership and control index (0–10)	3	Border compliance (US\$)	1,500
			and control lines (o 10)			.,500
	Getting electricity (rank)	186	Extent of corporate transparency index (0-10)	3		147
	Getting electricity (rank) DTF score for getting electricity (0–100)	186 16.85			Enforcing contracts (rank)	
	Getting electricity (rank) DTF score for getting electricity (0–100) Procedures (number)	16.85 6	Paying taxes (rank)	189	DTF score for enforcing contracts (0–100)	46.89
	Getting electricity (rank) DTF score for getting electricity (0–100) Procedures (number) Time (days)	16.85 6 208	Paying taxes (rank) DTF score for paying taxes (0–100)	189 15.18	DTF score for enforcing contracts (0–100) Time (days)	46.89 720
	Getting electricity (rank) DTF score for getting electricity (0–100) Procedures (number) Time (days) Cost (% of income per capita)	16.85 6 208 16,713.5	Paying taxes (rank) DTF score for paying taxes (0–100) Payments (number per year)	189 15.18 70	DTF score for enforcing contracts (0–100) Time (days) Cost (% of claim)	46.89 720 43.7
	Getting electricity (rank) DTF score for getting electricity (0–100) Procedures (number) Time (days)	16.85 6 208	Paying taxes (rank) DTF score for paying taxes (0–100) Payments (number per year) Time (hours per year)	189 15.18 70 792	DTF score for enforcing contracts (0–100) Time (days)	46.89 720
	Getting electricity (rank) DTF score for getting electricity (0–100) Procedures (number) Time (days) Cost (% of income per capita) Reliability of supply and transparency of tariffs index (0–8)	16.85 6 208 16,713.5 0	Paying taxes (rank) DTF score for paying taxes (0–100) Payments (number per year) Time (hours per year) Total tax and contribution rate (% of profit)	189 15.18 70 792 65.0	DTF score for enforcing contracts (0–100) Time (days) Cost (% of claim) Quality of judicial processes index (0–18)	46.89 720 43.7 7.0
	Getting electricity (rank) DTF score for getting electricity (0–100) Procedures (number) Time (days) Cost (% of income per capita) Reliability of supply and transparency of tariffs index (0–8) Registering property (rank)	16.85 6 208 16,713.5 0	Paying taxes (rank) DTF score for paying taxes (0–100) Payments (number per year) Time (hours per year)	189 15.18 70 792	DTF score for enforcing contracts (0–100) Time (days) Cost (% of claim) Quality of judicial processes index (0–18) Resolving insolvency (rank)	46.89 720 43.7 7.0
	Getting electricity (rank) DTF score for getting electricity (0–100) Procedures (number) Time (days) Cost (% of income per capita) Reliability of supply and transparency of tariffs index (0–8)	16.85 6 208 16,713.5 0 135 52.29	Paying taxes (rank) DTF score for paying taxes (0–100) Payments (number per year) Time (hours per year) Total tax and contribution rate (% of profit)	189 15.18 70 792 65.0	DTF score for enforcing contracts (0–100) Time (days) Cost (% of claim) Quality of judicial processes index (0–18)	46.89 720 43.7 7.0
	Getting electricity (rank) DTF score for getting electricity (0–100) Procedures (number) Time (days) Cost (% of income per capita) Reliability of supply and transparency of tariffs index (0–8) Registering property (rank) DTF score for registering property (0–100) Procedures (number) Time (days)	16.85 6 208 16,713.5 0 135 52.29 9 52	Paying taxes (rank) DTF score for paying taxes (0–100) Payments (number per year) Time (hours per year) Total tax and contribution rate (% of profit)	189 15.18 70 792 65.0	DTF score for enforcing contracts (0–100) Time (days) Cost (% of claim) Quality of judicial processes index (0–18) Resolving insolvency (rank) DTF score for resolving insolvency (0–100) Time (years) Cost (% of estate)	46.89 720 43.7 7.0 165 18.66 4.0 38.0
	Getting electricity (rank) DTF score for getting electricity (0–100) Procedures (number) Time (days) Cost (% of income per capita) Reliability of supply and transparency of tariffs index (0–8) Registering property (rank) DTF score for registering property (0–100) Procedures (number)	16.85 6 208 16,713.5 0 135 52.29	Paying taxes (rank) DTF score for paying taxes (0–100) Payments (number per year) Time (hours per year) Total tax and contribution rate (% of profit)	189 15.18 70 792 65.0	DTF score for enforcing contracts (0–100) Time (days) Cost (% of claim) Quality of judicial processes index (0–18) Resolving insolvency (rank) DTF score for resolving insolvency (0–100) Time (years)	46.89 720 43.7 7.0 165 18.66 4.0

✗ Change making it more difficult to do business

	VIETNAM			East Asia & Pacific		GNI per capita (US\$)	2,050
	Ease of doing business rank (1–190)	68		Overall distance to frontier (DTF) score (0–100)	67.93	Population (033)	92,701,100
	Starting a business (rank)	123	~	Getting credit (rank)	29		94
	DTF score for starting a business (0–100) Procedures (number)	82.02 9		DTF score for getting credit (0–100) Strength of legal rights index (0–12)	75.00 8	DTF score for trading across borders (0–100) Time to export	70.83
	Time (days)	22		Depth of credit information index (0–8)	7	Documentary compliance (hours)	50
	Cost (% of income per capita) Minimum capital (% of income per capita)	6.5 0.0		Credit bureau coverage (% of adults) Credit registry coverage (% of adults)	19.7 51.0	Border compliance (hours) Cost to export	55
	Millinum capital (% of income per capita)	0.0		Credit registry coverage (% or addits)	31.0	Documentary compliance (US\$)	139
	Dealing with construction permits (rank)	20		Protecting minority investors (rank)	81	Border compliance (US\$)	290
	DTF score for dealing with construction permits (0–100) Procedures (number)	79.03 10		DTF score for protecting minority investors (0–100) Extent of disclosure index (0–10)	55.00 7	Time to import Documentary compliance (hours)	76
	Time (days)	166		Extent of director liability index (0-10)	4	Border compliance (hours)	56
	Cost (% of warehouse value) Building quality control index (0–15)	0.7 12.0		Ease of shareholder suits index (0–10) Extent of shareholder rights index (0–10)	2 7	Cost to import Documentary compliance (US\$)	183
	Building quality control index (0–13)	12.0		Extent of smarrholder rights findex (0–10) Extent of ownership and control index (0–10)	6	Border compliance (US\$)	373
~	Getting electricity (rank)	64		Extent of corporate transparency index (0–10)	7	•	
	DTF score for getting electricity (0–100) Procedures (number)	78.69 5	~	Paying taxes (rank)	86	Enforcing contracts (rank) DTF score for enforcing contracts (0–100)	66 60.22
	Time (days)	46	Ť	DTF score for paying taxes (0–100)	72.77	Time (days)	400
	Cost (% of income per capita) Reliability of supply and transparency of tariffs index (0–8)	1,191.8 6		Payments (number per year) Time (hours per year)	14 498	Cost (% of claim) Quality of judicial processes index (0–18)	29.0 6.5
	reliability of supply and transparency of tanns index (0–6)	0		Total tax and contribution rate (% of profit)	38.1	Quality of Judicial processes fildex (0–16)	0.5
	Registering property (rank)	63		Postfiling index (0–100)	95.71	Resolving insolvency (rank)	129
	DTF score for registering property (0–100)	70.61				DTF score for resolving insolvency (0–100)	35.16
	Procedures (number) Time (days)	5 57.5				Time (years) Cost (% of estate)	5.0 14.5
	Cost (% of property value)	0.6				Recovery rate (cents on the dollar)	21.8
	Quality of land administration index (0–30)	14.0				Strength of insolvency framework index (0–16)	7.5
	WEST BANK AND GAZA Ease of doing business rank (1–190)	114		Middle East & North Africa Overall distance to frontier (DTF) score (0–100)	58.68	GNI per capita (US\$) Population	3,230 4,551,566
	· · · · · · · · · · · · · · · · · · ·					•	
	Starting a business (rank) DTF score for starting a business (0–100)	169 69.59	~	Getting credit (rank) DTF score for getting credit (0–100)	20 80.00	Trading across borders (rank) DTF score for trading across borders (0–100)	49 86.67
	Procedures (number)	10.5		Strength of legal rights index (0–12)	8	Time to export	00.07
	Time (days)	43.5		Depth of credit information index (0–8)	8	Documentary compliance (hours)	72
	Cost (% of income per capita) Minimum capital (% of income per capita)	45.1 0.0		Credit bureau coverage (% of adults) Credit registry coverage (% of adults)	0.0 19.0	Border compliance (hours) Cost to export	6
						Documentary compliance (US\$)	80
	Dealing with construction permits (rank) DTF score for dealing with construction permits (0–100)	154 56.70		Protecting minority investors (rank) DTF score for protecting minority investors (0–100)	160 38.33	Border compliance (US\$) Time to import	51
	Procedures (number)	20		Extent of disclosure index (0–10)	6	Documentary compliance (hours)	45
	Time (days) Cost (% of warehouse value)	108 13.9		Extent of director liability index (0–10) Ease of shareholder suits index (0–10)	5 6	Border compliance (hours) Cost to import	6
	Building quality control index (0–15)	12.0		Extent of shareholder rights index (0—10)	2	Documentary compliance (US\$)	85
				Extent of ownership and control index (0-10)	1	Border compliance (US\$)	50
	Getting electricity (rank) DTF score for getting electricity (0–100)	71.46		Extent of corporate transparency index (0–10)	3	Enforcing contracts (rank)	124
	Procedures (number)	5		Paying taxes (rank)	109	DTF score for enforcing contracts (0–100)	52.51
	Time (days) Cost (% of income per capita)	47 1,475.3		DTF score for paying taxes (0–100) Payments (number per year)	68.84 28	Time (days) Cost (% of claim)	540 27.0
	Reliability of supply and transparency of tariffs index (0–8)	1,475.5		Time (hours per year)	162	Quality of judicial processes index (0–18)	4.0
	Desired and the second section (1)	0.4		Total tax and contribution rate (% of profit)	15.3	Describing in a bound of the late	150
	Registering property (rank) DTF score for registering property (0–100)	94 62.71		Postfiling index (0–100)	34.47	Resolving insolvency (rank) DTF score for resolving insolvency (0–100)	168 0.00
	Procedures (number)	7				Time (years)	no practice
	Time (days) Cost (% of property value)	51 3.0				Cost (% of estate) Recovery rate (cents on the dollar)	no practice
	Quality of land administration index (0–30)	13.5					
						Strength of insolvency framework index (0–16)	0.0 0.0
	YEMEN, REP.	15.5		Middle East & North Africa		Strength of insolvency framework index (0–16)	0.0
	YEMEN, REP. Ease of doing business rank (1–190)	186		Middle East & North Africa Overall distance to frontier (DTF) score (0–100)	33.00		
	Ease of doing business rank (1–190) Starting a business (rank)	186 163		Overall distance to frontier (DTF) score (0–100) Getting credit (rank)	186	Strength of insolvency framework index (0–16) GNI per capita (USS) Population Trading across borders (rank)	0.0 1,040 27,584,213
	Ease of doing business rank (1–190) Starting a business (rank) DTF score for starting a business (0–100)	186 163 72.68		Overall distance to frontier (DTF) score (0–100) Getting credit (rank) DTF score for getting credit (0–100)	186 0.00	Strength of insolvency framework index (0–16) GNI per capita (USS) Population Trading across borders (rank) DTF score for trading across borders (0–100)	0.0 1,040 27,584,213
	Ease of doing business rank (1–190) Starting a business (rank) DTF score for starting a business (0–100) Procedures (number)	186 163		Overall distance to frontier (DTF) score (0–100) Getting credit (rank) DTF score for getting credit (0–100) Strength of legal rights index (0–12)	186	Strength of insolvency framework index (0–16) GNI per capita (USS) Population Trading across borders (rank) DIF score for trading across borders (0–100) Time to export	0.0 1,040 27,584,213 189 0.00
	Ease of doing business rank (1–190) Starting a business (rank) DTF score for starting a business (0–100) Procedures (number) Time (days) Cost (% of income per capita)	186 163 72.68 6.5 40.5 73.5		Overall distance to frontier (DTF) score (0–100) Getting credit (rank) DTF score for getting credit (0–100) Strength of legal rights index (0–12) Depth of credit information index (0–8) Credit bureau coverage (% of adults)	186 0.00 0 0 0	Strength of insolvency framework index (0–16) GNI per capita (USS) Population Trading across borders (rank) DTF score for trading across borders (0–100) Time to export Documentary compliance (hours) Border compliance (hours)	0.0 1,040 27,584,213
	Ease of doing business rank (1–190) Starting a business (rank) DTF score for starting a business (0–100) Procedures (number) Time (days)	186 163 72.68 6.5 40.5		Overall distance to frontier (DTF) score (0–100) Getting credit (rank) DTF score for getting credit (0–100) Strength of legal rights index (0–12) Depth of credit information index (0–8)	186 0.00 0	Strength of insolvency framework index (0–16) GNI per capita (USS) Population Trading across borders (rank) DTF score for trading across borders (0–100) Time to export Documentary compliance (hours) Border compliance (hours) Cost to export	0.0 1,040 27,584,213 189 0.00 no practice no practice
	Ease of doing business rank (1–190) Starting a business (rank) DTF score for starting a business (0–100) Procedures (number) Time (days) Cost (% of income per capita) Minimum capital (% of income per capita) Dealing with construction permits (rank)	186 163 72.68 6.5 40.5 73.5 0.0		Overall distance to frontier (DTF) score (0–100) Getting credit (rank) DTF score for getting credit (0–100) Strength of legal rights index (0–12) Depth of credit information index (0–8) Credit bureau coverage (% of adults) Credit registry coverage (% of adults) Protecting minority investors (rank)	186 0.00 0 0 0.0 1.3	Strength of insolvency framework index (0–16) GNI per capita (USS) Population Trading across borders (rank) DIF score for trading across borders (0–100) Time to export Documentary compliance (hours) Border compliance (hours) Cost to export Documentary compliance (US\$) Border compliance (US\$)	0.0 1,040 27,584,213 189 0.00 no practice
	Ease of doing business rank (1–190) Starting a business (rank) DTF score for starting a business (0–100) Procedures (number) Time (days) Cost (% of income per capita) Minimum capital (% of income per capita) Dealing with construction permits (rank) DTF score for dealing with construction permits (0–100)	186 163 72.68 6.5 40.5 73.5 0.0		Overall distance to frontier (DTF) score (0–100) Getting credit (rank) DTF score for getting credit (0–100) Strength of legal rights index (0–12) Depth of credit information index (0–8) Credit bureau coverage (% of adults) Credit registry coverage (% of adults) Protecting minority investors (rank) DTF score for protecting minority investors (0–100)	186 0.00 0 0 0.0 1.3	Strength of insolvency framework index (0–16) GNI per capita (US\$) Population Trading across borders (rank) DTF score for trading across borders (0–100) Time to export Documentary compliance (hours) Cost to export Documentary compliance (US\$) Border compliance (US\$) Border compliance (US\$) Ime to import	0.0 1,040 27,584,213 189 0.00 no practice no practice no practice no practice
	Ease of doing business rank (1–190) Starting a business (rank) DTF score for starting a business (0–100) Procedures (number) Time (days) Cost (% of income per capita) Minimum capital (% of income per capita) Dealing with construction permits (rank) DTF score for dealing with construction permits (0–100) Procedures (number)	186 163 72.68 6.5 40.5 73.5 0.0 186 0.00 no practice		Overall distance to frontier (DTF) score (0–100) Getting credit (rank) DTF score for getting credit (0–100) Strength of legal rights index (0–12) Depth of credit information index (0–8) Credit bureau coverage (% of adults) Credit registry coverage (% of adults) Protecting minority investors (rank) DTF score for protecting minority investors (0–100) Extent of disclosure index (0–10)	186 0.00 0 0.0 1.3 132 43.33 6	Strength of insolvency framework index (0–16) GNI per capita (USS) Population Trading across borders (rank) DIF score for trading across borders (0–100) Time to export Documentary compliance (hours) Border compliance (hours) Cost to export Documentary compliance (USS) Border compliance (USS) Border compliance (USS) Time to import Documentary compliance (hours)	1,040 27,584,213 189 0.00 no practice no practice no practice no practice
	Ease of doing business rank (1–190) Starting a business (rank) DTF score for starting a business (0–100) Procedures (number) Time (days) Cost (% of income per capita) Minimum capital (% of income per capita) Dealing with construction permits (rank) DTF score for dealing with construction permits (0–100) Procedures (number) Time (days) Cost (% of warehouse value)	186 163 72.68 6.5 40.5 73.5 0.0 186 0.00 no practice no practice		Overall distance to frontier (DTF) score (0–100) Getting credit (rank) DTF score for getting credit (0–100) Strength of legal rights index (0–12) Depth of credit information index (0–8) Credit bureau coverage (% of adults) Credit registry coverage (% of adults) Protecting minority investors (rank) DTF score for protecting minority investors (0–100) Extent of disclosure index (0–10) Extent of director liability index (0–10) Ease of shareholder suits index (0–10)	186 0.00 0 0 0.0 1.3 132 43.33 6 4	Strength of insolvency framework index (0–16) GNI per capita (USS) Population Trading across borders (rank) DTF score for trading across borders (0–100) Time to export Documentary compliance (hours) Border compliance (hours) Cost to export Documentary compliance (US\$) Border compliance (US\$) Time to import Documentary compliance (hours) Border compliance (hours) Cost to import	0.0 1,040 27,584,213 189 0.00 no practice no practice no practice no practice no practice
	Ease of doing business rank (1–190) Starting a business (rank) DTF score for starting a business (0–100) Procedures (number) Time (days) Cost (% of income per capita) Minimum capital (% of income per capita) Dealing with construction permits (rank) DTF score for dealing with construction permits (0–100) Procedures (number) Time (days)	186 163 72.68 6.5 40.5 73.5 0.0 186 0.00 no practice no practice		Overall distance to frontier (DTF) score (0–100) Getting credit (rank) DTF score for getting credit (0–100) Strength of legal rights index (0–12) Depth of credit information index (0–8) Credit bureau coverage (% of adults) Credit registry coverage (% of adults) Protecting minority investors (rank) DTF score for protecting minority investors (0–100) Extent of disclosure index (0–10) Extent of director liability index (0–10) Ease of shareholder suits index (0–10) Extent of shareholder rights index (0–10)	186 0.00 0 0 0.0 1.3 132 43.33 6 4 3 5	Strength of insolvency framework index (0–16) GNI per capita (USS) Population Trading across borders (rank) DTF score for trading across borders (0–100) Time to export Documentary compliance (hours) Border compliance (hours) Cost to export Documentary compliance (USS) Border compliance (USS) Time to import Documentary compliance (hours) Border compliance (hours) Cost to import Documentary compliance (hours) Cost to import Documentary compliance (USS)	0.0 1,040 27,584,213 189 0.00 no practice
	Ease of doing business rank (1–190) Starting a business (rank) DTF score for starting a business (0–100) Procedures (number) Time (days) Cost (% of income per capita) Minimum capital (% of income per capita) Dealing with construction permits (rank) DTF score for dealing with construction permits (0–100) Procedures (number) Time (days) Cost (% of warehouse value) Building quality control index (0–15) Getting electricity (rank)	186 163 72.68 6.5 40.5 73.5 0.0 186 0.00 no practice no practice no practice		Overall distance to frontier (DTF) score (0–100) Getting credit (rank) DTF score for getting credit (0–100) Strength of legal rights index (0–12) Depth of credit information index (0–8) Credit bureau coverage (% of adults) Credit registry coverage (% of adults) Protecting minority investors (rank) DTF score for protecting minority investors (0–100) Extent of disclosure index (0–10) Extent of director liability index (0–10) Ease of shareholder suits index (0–10)	186 0.00 0 0 0.0 1.3 132 43.33 6 4	Strength of insolvency framework index (0–16) GNI per capita (USS) Population Trading across borders (rank) DIF score for trading across borders (0–100) Time to export Documentary compliance (hours) Border compliance (hours) Cost to export Documentary compliance (US\$) Border compliance (US\$) Time to import Documentary compliance (hours) Cost to import Documentary compliance (US\$) Border compliance (hours) Cost to import Documentary compliance (US\$) Border compliance (US\$)	0.0 1,040 27,584,213 189 0.00 no practice
	Ease of doing business rank (1–190) Starting a business (rank) DTF score for starting a business (0–100) Procedures (number) Time (days) Cost (% of income per capita) Minimum capital (% of income per capita) Dealing with construction permits (rank) DTF score for dealing with construction permits (0–100) Procedures (number) Time (days) Cost (% of warehouse value) Building quality control index (0–15) Getting electricity (rank) DTF score for getting electricity (0–100)	186 163 72.68 6.5 40.5 73.5 0.0 186 0.00 no practice no practice no practice 10.00		Overall distance to frontier (DTF) score (0–100) Getting credit (rank) DTF score for getting credit (0–100) Strength of legal rights index (0–12) Depth of credit information index (0–8) Credit bureau coverage (% of adults) Credit pureau coverage (% of adults) Protecting minority investors (rank) DTF score for protecting minority investors (0–100) Extent of disclosure index (0–10) Extent of director liability index (0–10) Exse of shareholder suits index (0–10) Extent of ownership and control index (0–10) Extent of corporate transparency index (0–10)	186 0.00 0 0 0.0 1.3 132 43.33 6 4 3 5 4	Strength of insolvency framework index (0–16) GNI per capita (USS) Population Trading across borders (rank) DTF score for trading across borders (0–100) Time to export Documentary compliance (hours) Border compliance (hours) Cost to export Documentary compliance (USS) Border compliance (USS) Time to import Documentary compliance (hours) Border compliance (hours) Cost to import Documentary compliance (hours) Border compliance (hours) Cost to import Documentary compliance (USS) Border compliance (USS) Border compliance (USS)	0.0 1,040 27,584,213 189 0.00 no practice 140
	Ease of doing business rank (1–190) Starting a business (rank) DTF score for starting a business (0–100) Procedures (number) Time (days) Cost (% of income per capita) Minimum capital (% of income per capita) Dealing with construction permits (rank) DTF score for dealing with construction permits (0–100) Procedures (number) Time (days) Cost (% of warehouse value) Building quality control index (0–15) Getting electricity (rank)	186 163 72.68 6.5 40.5 73.5 0.0 186 0.00 no practice no practice no practice		Overall distance to frontier (DTF) score (0–100) Getting credit (rank) DTF score for getting credit (0–100) Strength of legal rights index (0–12) Depth of credit information index (0–8) Credit bureau coverage (% of adults) Credit registry coverage (% of adults) Protecting minority investors (rank) DTF score for protecting minority investors (0–100) Extent of disclosure index (0–10) Extent of director liability index (0–10) Extent of shareholder rights index (0–10) Extent of shareholder rights index (0–10) Extent of shareholder rights index (0–10) Extent of ownership and control index (0–10)	186 0.00 0 0 0.0 1.3 132 43.33 6 4 3 5	Strength of insolvency framework index (0–16) GNI per capita (USS) Population Trading across borders (rank) DIF score for trading across borders (0–100) Time to export Documentary compliance (hours) Border compliance (hours) Cost to export Documentary compliance (US\$) Border compliance (US\$) Time to import Documentary compliance (hours) Cost to import Documentary compliance (US\$) Border compliance (hours) Cost to import Documentary compliance (US\$) Border compliance (US\$)	0.0 1,040 27,584,213 189 0.00 no practice
	Ease of doing business rank (1–190) Starting a business (rank) DTF score for starting a business (0–100) Procedures (number) Time (days) Cost (% of income per capita) Minimum capital (% of income per capita) Dealing with construction permits (rank) DTF score for dealing with construction permits (0–100) Procedures (number) Time (days) Cost (% of warehouse value) Building quality control index (0–15) Getting electricity (rank) DTF score for getting electricity (0–100) Procedures (number) Time (days) Cost (% of income per capita)	186 163 72.68 6.5 40.5 73.5 0.0 186 0.00 no practice		Overall distance to frontier (DTF) score (0–100) Getting credit (rank) DTF score for getting credit (0–100) Strength of legal rights index (0–12) Depth of credit information index (0–8) Credit bureau coverage (% of adults) Credit registry coverage (% of adults) Protecting minority investors (rank) DTF score for protecting minority investors (0–100) Extent of disclosure index (0–10) Extent of director liability index (0–10) Extent of shareholder suits index (0–10) Extent of shareholder rights index (0–10) Extent of corporate transparency index (0–10) Extent of corporate transparency index (0–10) Paying taxes (rank) DTF score for paying taxes (0–100) Payments (number per year)	186 0.00 0 0 0.0 1.3 132 43.33 6 4 3 5 4 4	Strength of insolvency framework index (0–16) GNI per capita (USS) Population Trading across borders (rank) DTF score for trading across borders (0–100) Time to export Documentary compliance (hours) Border compliance (hours) Cost to export Documentary compliance (USS) Border compliance (USS) Time to import Documentary compliance (hours) Cost to import Documentary compliance (hours) Border compliance (hours) Cost to import Documentary compliance (USS) Border compliance (USS) Border compliance (USS) Border compliance (USS) Time to import Documentary compliance (USS) Border compliance (USS) Border compliance (USS) Cost (% of claim)	no practice no pra
	Ease of doing business rank (1–190) Starting a business (rank) DTF score for starting a business (0–100) Procedures (number) Time (days) Cost (% of income per capita) Minimum capital (% of income per capita) Dealing with construction permits (rank) DTF score for dealing with construction permits (0–100) Procedures (number) Time (days) Cost (% of warehouse value) Building quality control index (0–15) Getting electricity (rank) DTF score for getting electricity (0–100) Procedures (number) Time (days)	186 163 72.68 6.5 40.5 73.5 0.0 186 0.00 no practice		Overall distance to frontier (DTF) score (0–100) Getting credit (rank) DTF score for getting credit (0–100) Strength of legal rights index (0–12) Depth of credit information index (0–8) Credit bureau coverage (% of adults) Credit registry coverage (% of adults) Protecting minority investors (rank) DTF score for protecting minority investors (0–100) Extent of disclosure index (0–10) Extent of disclosure index (0–10) Extent of shareholder rights index (0–10) Extent of ownership and control index (0–10) Extent of corporate transparency index (0–10) Paying taxes (rank) DTF score for paying taxes (0–100) Payments (number per year) Time (hours per year)	186 0.00 0 0 0.0 1.3 132 43.33 6 4 3 5 4 4 4 4 248	Strength of insolvency framework index (0–16) GNI per capita (USS) Population Trading across borders (rank) DIF score for trading across borders (0–100) Time to export Documentary compliance (hours) Border compliance (hours) Cost to export Documentary compliance (US\$) Border compliance (US\$) Time to import Documentary compliance (hours) Cost to import Documentary compliance (hours) Border compliance (hours) Cost to import Documentary compliance (US\$) Border compliance (US\$)	0.0 1,040 27,584,213 189 0.00 no practice 140 48.52 645
	Ease of doing business rank (1–190) Starting a business (rank) DTF score for starting a business (0–100) Procedures (number) Time (days) Cost (% of income per capita) Minimum capital (% of income per capita) Dealing with construction permits (rank) DTF score for dealing with construction permits (0–100) Procedures (number) Time (days) Cost (% of warehouse value) Building quality control index (0–15) Getting electricity (rank) DTF score for getting electricity (0–100) Procedures (number) Time (days) Cost (% of income per capita) Reliability of supply and transparency of tariffs index (0–8) Registering property (rank)	186 163 72.68 6.5 40.5 73.5 0.0 186 0.00 no practice		Overall distance to frontier (DTF) score (0–100) Getting credit (rank) DTF score for getting credit (0–100) Strength of legal rights index (0–12) Depth of credit information index (0–8) Credit bureau coverage (% of adults) Credit registry coverage (% of adults) Protecting minority investors (rank) DTF score for protecting minority investors (0–100) Extent of disclosure index (0–10) Extent of director liability index (0–10) Extent of shareholder suits index (0–10) Extent of shareholder rights index (0–10) Extent of corporate transparency index (0–10) Extent of corporate transparency index (0–10) Paying taxes (rank) DTF score for paying taxes (0–100) Payments (number per year)	186 0.00 0 0 0.0 1.3 132 43.33 6 4 3 5 4 4	Strength of insolvency framework index (0–16) GNI per capita (USS) Population Trading across borders (rank) DTF score for trading across borders (0–100) Time to export Documentary compliance (hours) Border compliance (hours) Cost to export Documentary compliance (US\$) Border compliance (US\$) Time to import Documentary compliance (hours) Cost to import Documentary compliance (hours) Cost to import Documentary compliance (US\$) Border compliance (US\$) Border compliance (US\$) Border compliance (US\$) Cost (% of claim) Quality of judicial processes index (0–18) Resolving insolvency (rank)	0.0 1,040 27,584,213 189 0.00 no practice 140 48.52 645 30.0 4.0
	Ease of doing business rank (1–190) Starting a business (rank) DTF score for starting a business (0–100) Procedures (number) Time (days) Cost (% of income per capita) Minimum capital (% of income per capita) Dealing with construction permits (rank) DTF score for dealing with construction permits (0–100) Procedures (number) Time (days) Cost (% of warehouse value) Building quality control index (0–15) Getting electricity (rank) DTF score for getting electricity (0–100) Procedures (number) Time (days) Cost (% of income per capita) Reliability of supply and transparency of tariffs index (0–8) Registering property (rank) DTF score for registering propepty (0–100)	186 163 72.68 6.55 40.5 73.5 0.0 186 0.00 no practice		Overall distance to frontier (DTF) score (0–100) Getting credit (rank) DTF score for getting credit (0–100) Strength of legal rights index (0–12) Depth of credit information index (0–8) Credit bureau coverage (% of adults) Credit registry coverage (% of adults) Protecting minority investors (rank) DTF score for protecting minority investors (0–100) Extent of disclosure index (0–10) Extent of director liability index (0–10) Extent of shareholder rights index (0–10) Extent of shareholder rights index (0–10) Extent of comporate transparency index (0–10) Paying taxes (rank) DTF score for paying taxes (0–100) Payments (number per year) Time (hours per year) Time (hours per year)	186 0.00 0 0 0.0 1.3 132 43.33 6 4 3 5 4 4 4 4 4 24.8 26.6	Strength of insolvency framework index (0–16) GNI per capita (USS) Population Trading across borders (rank) DTF score for trading across borders (0–100) Time to export Documentary compliance (hours) Border compliance (hours) Cost to export Documentary compliance (US\$) Border compliance (US\$) Border compliance (US\$) Border compliance (hours) Cost to import Documentary compliance (hours) Cost to import Documentary compliance (US\$) Border compliance (US\$) Border compliance (US\$) Border compliance (US\$) Cost (work) DTF score for enforcing contracts (0–100) Time (days) Cost (% of claim) Quality of judicial processes index (0–18) Resolving insolvency (rank) DTF score for resolving insolvency (0–100)	no practice no pra
	Ease of doing business rank (1–190) Starting a business (rank) DTF score for starting a business (0–100) Procedures (number) Time (days) Cost (% of income per capita) Minimum capital (% of income per capita) Dealing with construction permits (rank) DTF score for dealing with construction permits (0–100) Procedures (number) Time (days) Cost (% of warehouse value) Building quality control index (0–15) Getting electricity (rank) DTF score for getting electricity (0–100) Procedures (number) Time (days) Cost (% of income per capita) Reliability of supply and transparency of tariffs index (0–8) Registering property (rank)	186 163 72.68 6.5 40.5 73.5 0.0 186 0.00 no practice		Overall distance to frontier (DTF) score (0–100) Getting credit (rank) DTF score for getting credit (0–100) Strength of legal rights index (0–12) Depth of credit information index (0–8) Credit bureau coverage (% of adults) Credit registry coverage (% of adults) Protecting minority investors (rank) DTF score for protecting minority investors (0–100) Extent of disclosure index (0–10) Extent of director liability index (0–10) Extent of shareholder rights index (0–10) Extent of shareholder rights index (0–10) Extent of comporate transparency index (0–10) Paying taxes (rank) DTF score for paying taxes (0–100) Payments (number per year) Time (hours per year) Time (hours per year)	186 0.00 0 0 0.0 1.3 132 43.33 6 4 3 5 4 4 4 4 4 24.8 26.6	Strength of insolvency framework index (0–16) GNI per capita (USS) Population Trading across borders (rank) DTF score for trading across borders (0–100) Time to export Documentary compliance (hours) Border compliance (hours) Cost to export Documentary compliance (US\$) Border compliance (US\$) Time to import Documentary compliance (hours) Cost to import Documentary compliance (hours) Cost to import Documentary compliance (US\$) Border compliance (US\$) Border compliance (US\$) Border compliance (US\$) Cost (% of claim) Quality of judicial processes index (0–18) Resolving insolvency (rank)	0.0 1,040 27,584,213 189 0.00 no practice 140 48.52 645 30.0 4.0
•	Ease of doing business rank (1–190) Starting a business (rank) DTF score for starting a business (0–100) Procedures (number) Time (days) Cost (% of income per capita) Minimum capital (% of income per capita) Dealing with construction permits (rank) DTF score for dealing with construction permits (0–100) Procedures (number) Time (days) Cost (% of warehouse value) Building quality control index (0–15) Getting electricity (rank) DTF score for getting electricity (0–100) Procedures (number) Time (days) Cost (% of income per capita) Reliability of supply and transparency of tariffs index (0–8) Registering property (rank) DTF score for registering property (0–100) Procedures (number)	186 163 72.68 6.55 40.5 40.5 73.5 0.0 186 0.00 no practice 10 82 65.21		Overall distance to frontier (DTF) score (0–100) Getting credit (rank) DTF score for getting credit (0–100) Strength of legal rights index (0–12) Depth of credit information index (0–8) Credit bureau coverage (% of adults) Credit registry coverage (% of adults) Protecting minority investors (rank) DTF score for protecting minority investors (0–100) Extent of disclosure index (0–10) Extent of director liability index (0–10) Extent of shareholder rights index (0–10) Extent of shareholder rights index (0–10) Extent of comporate transparency index (0–10) Paying taxes (rank) DTF score for paying taxes (0–100) Payments (number per year) Time (hours per year) Time (hours per year)	186 0.00 0 0 0.0 1.3 132 43.33 6 4 3 5 4 4 4 4 4 24.8 26.6	Strength of insolvency framework index (0–16) GNI per capita (USS) Population Trading across borders (rank) DTF score for trading across borders (0–100) Time to export Documentary compliance (hours) Border compliance (hours) Cost to export Documentary compliance (US\$) Border compliance (US\$) Border compliance (US\$) Border compliance (hours) Cost to import Documentary compliance (hours) Border compliance (hours) Cost to import Documentary compliance (US\$) Border compliance (US\$) Border compliance (US\$) Cost (% of claim) Quality of judicial processes index (0–18) Resolving insolvency (rank) DTF score for resolving insolvency (0–100) Time (years)	no practice no pra

ZAMBIA			Sub-Saharan Africa		GNI per capita (US\$)	1,300
Ease of doing business rank (1–190)	85		Overall distance to frontier (DTF) score (0–100)	64.50	Population	16,591,390
Starting a business (rank)	101	1	Getting credit (rank)	2	✓ Trading across borders (rank)	150
DTF score for starting a business (0–100)	84.89		DTF score for getting credit (0–100)	95.00	DTF score for trading across borders (0–100)	56.88
Procedures (number)	7		Strength of legal rights index (0–12)	11	Time to export	50.00
Time (days)	8.5		Depth of credit information index (0–8)	8	Documentary compliance (hours)	96
Cost (% of income per capita)	34.2		Credit bureau coverage (% of adults)	8.7	Border compliance (hours)	120
Minimum capital (% of income per capita)	0.0		Credit registry coverage (% of adults)	0.0	Cost to export	
					Documentary compliance (US\$)	200
Dealing with construction permits (rank)	69		Protecting minority investors (rank)	89	Border compliance (US\$)	370
DTF score for dealing with construction permits (0–100)	71.04		DTF score for protecting minority investors (0–100)	53.33	Time to import	
Procedures (number)	10		Extent of disclosure index (0–10)	4	Documentary compliance (hours)	72
Time (days)	189		Extent of director liability index (0–10)	6	Border compliance (hours)	120
Cost (% of warehouse value)	3.1		Ease of shareholder suits index (0–10)	7	Cost to import	
Building quality control index (0—15)	10.0		Extent of shareholder rights index (0–10)	6	Documentary compliance (US\$)	175
	455		Extent of ownership and control index (0–10)	5	Border compliance (US\$)	380
Getting electricity (rank)	155		Extent of corporate transparency index (0–10)	4	Fuffered and a section of a feedback	120
DTF score for getting electricity (0–100)	49.92		Daving taxes (reals)	15	Enforcing contracts (rank)	128 51.74
Procedures (number) Time (days)	6 117		Paying taxes (rank) DTF score for paying taxes (0–100)	88.71	DTF score for enforcing contracts (0–100) Time (days)	611
	588.5		Payments (number per year)		Cost (% of claim)	38.7
Cost (% of income per capita) Reliability of supply and transparency of tariffs index (0–8)	0 0		Time (hours per year)	11 164	Quality of judicial processes index (0–18)	7.0
reliability of supply and transparency of tallits index (0–6)	U		Total tax and contribution rate (% of profit)	15.6	Quality of Judicial processes fildex (0–16)	7.0
Registering property (rank)	149		Postfiling index (0–100)	85.94	Resolving insolvency (rank)	89
DTF score for registering property (0–100)	48.69		rostning mack to 100)	05.54	DTF score for resolving insolvency (0–100)	44.85
Procedures (number)	46.03				Time (years)	1.0
Time (days)	45				Cost (% of estate)	9.0
Cost (% of property value)	9.9				Recovery rate (cents on the dollar)	48.5
Quality of land administration index (0–30)	7.0				Strength of insolvency framework index (0–16)	6.0
quanty or land dammistration mack (o' 50)						
ZIAAD A DIA/C			Cult Culturary Africa		<u> </u>	
ZIMBABWE	150		Sub-Saharan Africa	19 17	GNI per capita (US\$)	940
ZIMBABWE Ease of doing business rank (1–190)	159		Sub-Saharan Africa Overall distance to frontier (DTF) score (0–100)	48.47	<u> </u>	
Ease of doing business rank (1–190) V Starting a business (rank)	180	×	Overall distance to frontier (DTF) score (0–100) Getting credit (rank)	105	GNI per capita (USS) Population Trading across borders (rank)	940 16,150,362
Ease of doing business rank (1−190) ✓ Starting a business (rank) DTF score for starting a business (0−100)	180 59.28	×	Overall distance to frontier (DTF) score (0–100) Getting credit (rank) DTF score for getting credit (0–100)	105 45.00	GNI per capita (USS) Population Trading across borders (rank) DTF score for trading across borders (0–100)	940 16,150,362
Ease of doing business rank (1–190) ✓ Starting a business (rank) DTF score for starting a business (0–100) Procedures (number)	180 59.28 9	×	Overall distance to frontier (DTF) score (0–100) Getting credit (rank) DTF score for getting credit (0–100) Strength of legal rights index (0–12)	105 45.00 5	GNI per capita (USS) Population Trading across borders (rank) DTF score for trading across borders (0–100) Time to export	940 16,150,362 153 55.47
Ease of doing business rank (1–190) Starting a business (rank) DTF score for starting a business (0–100) Procedures (number) Time (days)	180 59.28 9 61	×	Overall distance to frontier (DTF) score (0–100) Getting credit (rank) DTF score for getting credit (0–100) Strength of legal rights index (0–12) Depth of credit information index (0–8)	105 45.00 5 4	GNI per capita (USS) Population Trading across borders (rank) DTF score for trading across borders (0–100) Time to export Documentary compliance (hours)	940 16,150,362 153 55.47
Ease of doing business rank (1–190) ✓ Starting a business (rank) DTF score for starting a business (0–100) Procedures (number) Time (days) Cost (% of income per capita)	180 59.28 9 61 110.0	×	Overall distance to frontier (DTF) score (0–100) Getting credit (rank) DTF score for getting credit (0–100) Strength of legal rights index (0–12) Depth of credit information index (0–8) Credit bureau coverage (% of adults)	105 45.00 5 4 32.0	GNI per capita (USS) Population Trading across borders (rank) DTF score for trading across borders (0–100) Time to export Documentary compliance (hours) Border compliance (hours)	940 16,150,362 153 55.47
Ease of doing business rank (1–190) Starting a business (rank) DTF score for starting a business (0–100) Procedures (number) Time (days)	180 59.28 9 61	×	Overall distance to frontier (DTF) score (0–100) Getting credit (rank) DTF score for getting credit (0–100) Strength of legal rights index (0–12) Depth of credit information index (0–8)	105 45.00 5 4	GNI per capita (USS) Population Trading across borders (rank) DIF score for trading across borders (0–100) Time to export Documentary compliance (hours) Border compliance (hours) Cost to export	940 16,150,362 153 55.47 99 74
Ease of doing business rank (1–190) Starting a business (rank) DTF score for starting a business (0–100) Procedures (number) Time (days) Cost (% of income per capita) Minimum capital (% of income per capita)	180 59.28 9 61 110.0 0.0	×	Overall distance to frontier (DTF) score (0–100) Getting credit (rank) DTF score for getting credit (0–100) Strength of legal rights index (0–12) Depth of credit information index (0–8) Credit bureau coverage (% of adults) Credit registry coverage (% of adults)	105 45.00 5 4 32.0 3.2	GNI per capita (USS) Population Trading across borders (rank) DTF score for trading across borders (0–100) Time to export Documentary compliance (hours) Border compliance (hours) Cost to export Documentary compliance (US\$)	940 16,150,362 153 55,47 99 74
Ease of doing business rank (1–190) Starting a business (rank) DTF score for starting a business (0–100) Procedures (number) Time (days) Cost (% of income per capita) Minimum capital (% of income per capita) Dealing with construction permits (rank)	180 59.28 9 61 110.0 0.0	x	Overall distance to frontier (DTF) score (0–100) Getting credit (rank) DTF score for getting credit (0–100) Strength of legal rights index (0–12) Depth of credit information index (0–8) Credit bureau coverage (% of adults) Credit registry coverage (% of adults) Protecting minority investors (rank)	105 45.00 5 4 32.0 3.2	GNI per capita (USS) Population Trading across borders (rank) DTF score for trading across borders (0–100) Time to export Documentary compliance (hours) Border compliance (hours) Cost to export Documentary compliance (USS) Border compliance (USS)	940 16,150,362 153 55.47 99 74
Ease of doing business rank (1–190) Starting a business (rank) DTF score for starting a business (0–100) Procedures (number) Time (days) Cost (% of income per capita) Minimum capital (% of income per capita) Dealing with construction permits (rank) DTF score for dealing with construction permits (0–100)	180 59.28 9 61 110.0 0.0 175 44.73	x	Overall distance to frontier (DTF) score (0–100) Getting credit (rank) DTF score for getting credit (0–100) Strength of legal rights index (0–12) Depth of credit information index (0–8) Credit bureau coverage (% of adults) Credit registry coverage (% of adults) Protecting minority investors (rank) DTF score for protecting minority investors (0–100)	105 45.00 5 4 32.0 3.2 89 53.33	GNI per capita (USS) Population Trading across borders (rank) DTF score for trading across borders (0–100) Time to export Documentary compliance (hours) Border compliance (hours) Cost to export Documentary compliance (US\$) Border compliance (US\$) Irime to import	940 16,150,362 153 55.47 99 74 170 285
Ease of doing business rank (1–190) Starting a business (rank) DTF score for starting a business (0–100) Procedures (number) Time (days) Cost (% of income per capita) Minimum capital (% of income per capita) Dealing with construction permits (rank) DTF score for dealing with construction permits (0–100) Procedures (number)	180 59.28 9 61 110.0 0.0 175 44.73 10	×	Overall distance to frontier (DTF) score (0–100) Getting credit (rank) DTF score for getting credit (0–100) Strength of legal rights index (0–12) Depth of credit information index (0–8) Credit bureau coverage (% of adults) Credit registry coverage (% of adults) Protecting minority investors (rank) DTF score for protecting minority investors (0–100) Extent of disclosure index (0–10)	105 45.00 5 4 32.0 3.2 89 53.33 8	GNI per capita (USS) Population Trading across borders (rank) DIF score for trading across borders (0–100) Time to export Documentary compliance (hours) Border compliance (hours) Cost to export Documentary compliance (US\$) Border compliance (US\$) Time to import Documentary compliance (hours)	940 16,150,362 153 55.47 99 74 170 285
Ease of doing business rank (1–190) Starting a business (rank) DTF score for starting a business (0–100) Procedures (number) Time (days) Cost (% of income per capita) Minimum capital (% of income per capita) Dealing with construction permits (rank) DTF score for dealing with construction permits (0–100) Procedures (number) Time (days)	180 59.28 9 61 110.0 0.0 175 44.73 10 238	×	Overall distance to frontier (DTF) score (0–100) Getting credit (rank) DTF score for getting credit (0–100) Strength of legal rights index (0–12) Depth of credit information index (0–8) Credit bureau coverage (% of adults) Credit registry coverage (% of adults) Protecting minority investors (rank) DTF score for protecting minority investors (0–100) Extent of disclosure index (0–10) Extent of director liability index (0–10)	105 45.00 5 4 32.0 3.2 89 53.33 8	GNI per capita (USS) Population Trading across borders (rank) DTF score for trading across borders (0–100) Time to export Documentary compliance (hours) Border compliance (hours) Cost to export Documentary compliance (US\$) Border compliance (US\$) Time to import Documentary compliance (hours) Border compliance (hours) Border compliance (hours)	940 16,150,362 153 55.47 99 74 170 285
Ease of doing business rank (1–190) Starting a business (rank) DTF score for starting a business (0–100) Procedures (number) Time (days) Cost (% of income per capita) Minimum capital (% of income per capita) Dealing with construction permits (rank) DTF score for dealing with construction permits (0–100) Procedures (number) Time (days) Cost (% of warehouse value)	180 59.28 9 61 110.0 0.0 175 44.73 10 238 22.5	×	Overall distance to frontier (DTF) score (0–100) Getting credit (rank) DTF score for getting credit (0–100) Strength of legal rights index (0–12) Depth of credit information index (0–8) Credit bureau coverage (% of adults) Credit registry coverage (% of adults) Protecting minority investors (rank) DTF score for protecting minority investors (0–100) Extent of disclosure index (0–10) Extent of director liability index (0–10) Ease of shareholder suits index (0–10)	105 45.00 5 4 32.0 3.2 89 53.33 8 2	GNI per capita (USS) Population Trading across borders (rank) DTF score for trading across borders (0–100) Time to export Documentary compliance (hours) Border compliance (hours) Cost to export Documentary compliance (US\$) Border compliance (US\$) Time to import Documentary compliance (hours) Cost to export Cost to import Documentary compliance (hours) Cost to import	940 16,150,362 153 55.47 99 74 170 285 81 228
Ease of doing business rank (1–190) Starting a business (rank) DTF score for starting a business (0–100) Procedures (number) Time (days) Cost (% of income per capita) Minimum capital (% of income per capita) Dealing with construction permits (rank) DTF score for dealing with construction permits (0–100) Procedures (number) Time (days)	180 59.28 9 61 110.0 0.0 175 44.73 10 238	×	Overall distance to frontier (DTF) score (0–100) Getting credit (rank) DTF score for getting credit (0–100) Strength of legal rights index (0–12) Depth of credit information index (0–8) Credit breau coverage (% of adults) Credit registry coverage (% of adults) Protecting minority investors (rank) DTF score for protecting minority investors (0–100) Extent of disclosure index (0–10) Extent of director liability index (0–10) Extent of shareholder suits index (0–10) Extent of shareholder sights index (0–10)	105 45.00 5 4 32.0 3.2 89 53.33 8 2 5	GNI per capita (USS) Population Trading across borders (rank) DIF score for trading across borders (0–100) Time to export Documentary compliance (hours) Border compliance (hours) Cost to export Documentary compliance (US\$) Border compliance (US\$) Time to import Documentary compliance (hours) Border compliance (hours) Cost to import Documentary compliance (hours) Cost to import Documentary compliance (US\$)	940 16,150,362 153 55.47 99 74 170 285 81 228
Ease of doing business rank (1–190) Starting a business (rank) DTF score for starting a business (0–100) Procedures (number) Time (days) Cost (% of income per capita) Minimum capital (% of income per capita) Dealing with construction permits (rank) DTF score for dealing with construction permits (0–100) Procedures (number) Time (days) Cost (% of warehouse value) Building quality control index (0–15)	180 59.28 9 61 110.0 0.0 175 44.73 10 238 22.5 9.0	×	Overall distance to frontier (DTF) score (0–100) Getting credit (rank) DTF score for getting credit (0–100) Strength of legal rights index (0–12) Depth of credit information index (0–8) Credit bureau coverage (% of adults) Credit registry coverage (% of adults) Protecting minority investors (rank) DTF score for protecting minority investors (0–100) Extent of disclosure index (0–10) Extent of shareholder suits index (0–10) Extent of shareholder rights index (0–10) Extent of shareholder rights index (0–10) Extent of shareholder rights index (0–10) Extent of ownership and control index (0–10)	105 45.00 5 4 32.0 3.2 89 53.33 8 2 5	GNI per capita (USS) Population Trading across borders (rank) DTF score for trading across borders (0–100) Time to export Documentary compliance (hours) Border compliance (hours) Cost to export Documentary compliance (US\$) Border compliance (US\$) Time to import Documentary compliance (hours) Cost to export Cost to import Documentary compliance (hours) Cost to import	940 16,150,362 153 55.47 99 74 170 285 81 228
Ease of doing business rank (1–190) Starting a business (rank) DTF score for starting a business (0–100) Procedures (number) Time (days) Cost (% of income per capita) Minimum capital (% of income per capita) Dealing with construction permits (rank) DTF score for dealing with construction permits (0–100) Procedures (number) Time (days) Cost (% of warehouse value) Building quality control index (0–15) Getting electricity (rank)	180 59.28 9 61 110.0 0.0 175 44.73 10 238 22.5 9.0	×	Overall distance to frontier (DTF) score (0–100) Getting credit (rank) DTF score for getting credit (0–100) Strength of legal rights index (0–12) Depth of credit information index (0–8) Credit breau coverage (% of adults) Credit registry coverage (% of adults) Protecting minority investors (rank) DTF score for protecting minority investors (0–100) Extent of disclosure index (0–10) Extent of director liability index (0–10) Extent of shareholder suits index (0–10) Extent of shareholder sights index (0–10)	105 45.00 5 4 32.0 3.2 89 53.33 8 2 5	GNI per capita (USS) Population Trading across borders (rank) DTF score for trading across borders (0–100) Time to export Documentary compliance (hours) Cost to export Documentary compliance (US\$) Border compliance (US\$) Time to import Documentary compliance (hours) Border compliance (hours) Cost to import Documentary compliance (US\$) Border compliance (hours) Border compliance (hours) Cost to import Documentary compliance (US\$) Border compliance (US\$)	940 16,150,362 153 55.47 99 74 170 285 81 228 150 562
Ease of doing business rank (1–190) V Starting a business (rank) DTF score for starting a business (0–100) Procedures (number) Time (days) Cost (% of income per capita) Minimum capital (% of income per capita) Dealing with construction permits (rank) DTF score for dealing with construction permits (0–100) Procedures (number) Time (days) Cost (% of warehouse value) Building quality control index (0–15) Getting electricity (rank) DTF score for getting electricity (0–100)	180 59.28 9 61 110.0 0.0 175 44.73 10 238 22.5 9.0 161 44.90	x	Overall distance to frontier (DTF) score (0–100) Getting credit (rank) DTF score for getting credit (0–100) Strength of legal rights index (0–12) Depth of credit information index (0–8) Credit bureau coverage (% of adults) Credit registry coverage (% of adults) Protecting minority investors (rank) DTF score for protecting minority investors (0–100) Extent of disclosure index (0–10) Extent of director liability index (0–10) Extent of shareholder suits index (0–10) Extent of ownership and control index (0–10) Extent of corporate transparency index (0–10)	105 45.00 5 4 32.0 3.2 89 53.33 8 2 5 7	GNI per capita (USS) Population Trading across borders (rank) DTF score for trading across borders (0–100) Time to export Documentary compliance (hours) Border compliance (hours) Cost to export Documentary compliance (US\$) Border compliance (US\$) Time to import Documentary compliance (hours) Cost to import Documentary compliance (hours) Border compliance (hours) Cost to import Documentary compliance (US\$) Border compliance (US\$) Border compliance (US\$)	940 16,150,362 153 55,47 99 74 170 285 81 228 150 562
Ease of doing business rank (1–190) Starting a business (rank) DTF score for starting a business (0–100) Procedures (number) Time (days) Cost (% of income per capita) Minimum capital (% of income per capita) Dealing with construction permits (rank) DTF score for dealing with construction permits (0–100) Procedures (number) Time (days) Cost (% of warehouse value) Building quality control index (0–15) Getting electricity (rank) DTF score for getting electricity (0–100) Procedures (number)	180 59.28 9 61 110.0 0.0 175 44.73 10 238 22.5 9.0 161 44.90 6	x	Overall distance to frontier (DTF) score (0–100) Getting credit (rank) DTF score for getting credit (0–100) Strength of legal rights index (0–12) Depth of credit information index (0–8) Credit bureau coverage (% of adults) Credit registry coverage (% of adults) Protecting minority investors (rank) DTF score for protecting minority investors (0–100) Extent of disclosure index (0–10) Extent of director liability index (0–10) Extent of shareholder suits index (0–10) Extent of shareholder rights index (0–10) Extent of ovenership and control index (0–10) Extent of corporate transparency index (0–10) Paying taxes (rank)	105 45.00 5 4 32.0 3.2 89 53.33 8 2 5 7 5 5	GNI per capita (USS) Population Trading across borders (rank) DTF score for trading across borders (0–100) Time to export Documentary compliance (hours) Border compliance (hours) Cost to export Documentary compliance (US\$) Border compliance (US\$) Time to import Documentary compliance (hours) Border compliance (hours) Cost to import Documentary compliance (hous) Border compliance (US\$) Border compliance (US\$) Border compliance (US\$) Border compliance (US\$)	940 16,150,362 153 55,47 99 74 170 285 81 228 150 562
Ease of doing business rank (1–190) V Starting a business (rank) DTF score for starting a business (0–100) Procedures (number) Time (days) Cost (% of income per capita) Minimum capital (% of income per capita) Dealing with construction permits (rank) DTF score for dealing with construction permits (0–100) Procedures (number) Time (days) Cost (% of warehouse value) Building quality control index (0–15) Getting electricity (rank) DTF score for getting electricity (0–100)	180 59.28 9 61 110.0 0.0 175 44.73 10 238 22.5 9.0 161 44.90 6 6	×	Overall distance to frontier (DTF) score (0–100) Getting credit (rank) DTF score for getting credit (0–100) Strength of legal rights index (0–12) Depth of credit information index (0–8) Credit bureau coverage (% of adults) Credit registry coverage (% of adults) Protecting minority investors (rank) DTF score for protecting minority investors (0–100) Extent of disclosure index (0–10) Extent of director liability index (0–10) Extent of shareholder rights index (0–10) Extent of shareholder rights index (0–10) Extent of ownership and control index (0–10) Extent of corporate transparency index (0–10) Paying taxes (rank) DTF score for paying taxes (0–100)	105 45.00 5 4 32.0 3.2 89 53.33 8 2 5 7	GNI per capita (USS) Population Trading across borders (rank) DTF score for trading across borders (0–100) Time to export Documentary compliance (hours) Border compliance (hours) Cost to export Documentary compliance (US\$) Border compliance (US\$) Time to import Documentary compliance (hours) Cost to import Documentary compliance (hours) Border compliance (hours) Cost to import Documentary compliance (US\$) Border compliance (US\$) Border compliance (US\$)	940 16,150,362 153 55,47 99 74 170 285 81 228 150 562
Ease of doing business rank (1–190) Starting a business (rank) DTF score for starting a business (0–100) Procedures (number) Time (days) Cost (% of income per capita) Minimum capital (% of income per capita) Dealing with construction permits (rank) DTF score for dealing with construction permits (0–100) Procedures (number) Time (days) Cost (% of warehouse value) Building quality control index (0–15) Getting electricity (rank) DTF score for getting electricity (0–100) Procedures (number) Time (days)	180 59.28 9 61 110.0 0.0 175 44.73 10 238 22.5 9.0 161 44.90 6	x	Overall distance to frontier (DTF) score (0–100) Getting credit (rank) DTF score for getting credit (0–100) Strength of legal rights index (0–12) Depth of credit information index (0–8) Credit bureau coverage (% of adults) Credit tregistry coverage (% of adults) Protecting minority investors (rank) DTF score for protecting minority investors (0–100) Extent of disclosure index (0–10) Extent of director liability index (0–10) Extent of shareholder suits index (0–10) Extent of shareholder rights index (0–10) Extent of corporate transparency index (0–10) Paying taxes (rank) DTF score for paying taxes (0–100) Payoments (number per year) Time (hours per year)	105 45.00 5 4 32.0 3.2 89 53.33 8 2 5 7 5 5	GNI per capita (USS) Population Trading across borders (rank) DTF score for trading across borders (0–100) Time to export Documentary compliance (hours) Border compliance (Hours) Cost to export Documentary compliance (US\$) Border compliance (US\$) Time to import Documentary compliance (hours) Border compliance (hours) Cost to import Documentary compliance (US\$) Border compliance (Hours) Cost to import Documentary compliance (US\$) Border compliance (US\$) Border compliance (US\$) Border compliance (US\$) Border compliance (US\$)	940 16,150,362 153 55.47 99 74 170 285 81 228 150 562 166 38.73 410
Ease of doing business rank (1–190) Starting a business (rank) DTF score for starting a business (0–100) Procedures (number) Time (days) Cost (% of income per capita) Minimum capital (% of income per capita) Dealing with construction permits (rank) DTF score for dealing with construction permits (0–100) Procedures (number) Time (days) Cost (% of warehouse value) Building quality control index (0–15) Getting electricity (rank) DTF score for getting electricity (0–100) Procedures (number) Time (days) Cost (% of income per capita) Reliability of supply and transparency of tariffs index (0–8)	180 59.28 9 61 110.0 0.0 175 44.73 10 238 22.5 9.0 161 44.90 6 106 2,602.6 0	×	Overall distance to frontier (DTF) score (0–100) Getting credit (rank) DTF score for getting credit (0–100) Strength of legal rights index (0–12) Depth of credit information index (0–8) Credit bureau coverage (% of adults) Credit registry coverage (% of adults) Protecting minority investors (rank) DTF score for protecting minority investors (0–100) Extent of disclosure index (0–10) Extent of director liability index (0–10) Extent of shareholder rights index (0–10) Extent of of shareholder rights index (0–10) Extent of ornoreship and control index (0–10) Extent of corporate transparency index (0–10) Paying taxes (rank) DTF score for paying taxes (0–100) Payments (number per year) Time (hours per year) Time (hours per year)	105 45.00 5 4 32.0 3.2 89 53.33 8 2 5 7 5 5 5 5 143 58.83 51 242 31.6	GNI per capita (USS) Population Trading across borders (rank) DTF score for trading across borders (0–100) Time to export Documentary compliance (hours) Border compliance (hours) Cost to export Documentary compliance (US\$) Border compliance (US\$) Time to import Documentary compliance (hours) Border compliance (hours) Cost to import Documentary compliance (US\$) Border compliance (US\$) Cost to import Documentary compliance (US\$) Border compliance (US\$) Cost (% of claim) Quality of judicial processes index (0–18)	940 16,150,362 153 55.47 99 74 170 285 81 228 150 562 166 38.73 410 83.1 6.0
Ease of doing business rank (1–190) Starting a business (rank) DTF score for starting a business (0–100) Procedures (number) Time (days) Cost (% of income per capita) Minimum capital (% of income per capita) Dealing with construction permits (rank) DTF score for dealing with construction permits (0–100) Procedures (number) Time (days) Cost (% of warehouse value) Building quality control index (0–15) Getting electricity (rank) DTF score for getting electricity (0–100) Procedures (number) Time (days) Cost (% of income per capita) Reliability of supply and transparency of tariffs index (0–8) Registering property (rank)	180 59.28 9 61 110.0 0.0 175 44.73 10 238 22.5 9.0 161 44.90 6 106 2,602.6 0	×	Overall distance to frontier (DTF) score (0–100) Getting credit (rank) DTF score for getting credit (0–100) Strength of legal rights index (0–12) Depth of credit information index (0–8) Credit bureau coverage (% of adults) Credit tregistry coverage (% of adults) Protecting minority investors (rank) DTF score for protecting minority investors (0–100) Extent of disclosure index (0–10) Extent of director liability index (0–10) Extent of shareholder suits index (0–10) Extent of shareholder rights index (0–10) Extent of corporate transparency index (0–10) Paying taxes (rank) DTF score for paying taxes (0–100) Payoments (number per year) Time (hours per year)	105 45.00 5 4 32.0 3.2 89 53.33 8 2 5 7 5 5 143 58.83 51 242	GNI per capita (USS) Population Trading across borders (rank) DTF score for trading across borders (0–100) Time to export Documentary compliance (hours) Border compliance (US\$) Border compliance (US\$) Border compliance (US\$) Time to import Documentary compliance (hours) Border compliance (hours) Cost to import Documentary compliance (hours) Border compliance (US\$)	940 16,150,362 153 55.47 99 74 170 285 81 228 150 562 166 38.73 410 83.1 6.0
Ease of doing business rank (1–190) Starting a business (rank) DTF score for starting a business (0–100) Procedures (number) Time (days) Cost (% of income per capita) Minimum capital (% of income per capita) Dealing with construction permits (rank) DTF score for dealing with construction permits (0–100) Procedures (number) Time (days) Cost (% of warehouse value) Building quality control index (0–15) Getting electricity (rank) DTF score for getting electricity (0–100) Procedures (number) Time (days) Cost (% of income per capita) Reliability of supply and transparency of tariffs index (0–8) Registering property (rank) DTF score for registering property (0–100)	180 59.28 9 61 110.0 0.0 175 44.73 10 238 22.5 9.0 161 44.90 6 106 2,602.6 0	×	Overall distance to frontier (DTF) score (0–100) Getting credit (rank) DTF score for getting credit (0–100) Strength of legal rights index (0–12) Depth of credit information index (0–8) Credit bureau coverage (% of adults) Credit registry coverage (% of adults) Protecting minority investors (rank) DTF score for protecting minority investors (0–100) Extent of disclosure index (0–10) Extent of director liability index (0–10) Extent of shareholder rights index (0–10) Extent of of shareholder rights index (0–10) Extent of ornoreship and control index (0–10) Extent of corporate transparency index (0–10) Paying taxes (rank) DTF score for paying taxes (0–100) Payments (number per year) Time (hours per year) Time (hours per year)	105 45.00 5 4 32.0 3.2 89 53.33 8 2 5 7 5 5 5 5 143 58.83 51 242 31.6	GNI per capita (USS) Population Trading across borders (rank) DTF score for trading across borders (0–100) Time to export Documentary compliance (hours) Border compliance (hours) Cost to export Documentary compliance (US\$) Border compliance (US\$) Time to import Documentary compliance (hours) Border compliance (hours) Cost to import Documentary compliance (US\$) Border compliance (US\$) Border compliance (US\$) Border compliance (US\$) Border compliance (US\$) Cost (% of claim) Quality of judicial processes index (0–18) Resolving insolvency (rank) DTF score for resolving insolvency (0–100)	940 16,150,362 153 55.47 99 74 170 285 81 228 150 562 1666 38.73 410 83.1 6.0
Ease of doing business rank (1–190) Starting a business (rank) DTF score for starting a business (0–100) Procedures (number) Time (days) Cost (% of income per capita) Minimum capital (% of income per capita) Dealing with construction permits (rank) DTF score for dealing with construction permits (0–100) Procedures (number) Time (days) Cost (% of warehouse value) Building quality control index (0–15) Getting electricity (rank) DTF score for getting electricity (0–100) Procedures (number) Time (days) Cost (% of income per capita) Reliability of supply and transparency of tariffs index (0–8) Registering property (rank) DTF score for registering property (0–100) Procedures (number)	180 59.28 9 61 110.0 0.0 175 44.73 10 238 22.5 9.0 161 44.90 6 106 2,602.6 0 108 58.21 5	×	Overall distance to frontier (DTF) score (0–100) Getting credit (rank) DTF score for getting credit (0–100) Strength of legal rights index (0–12) Depth of credit information index (0–8) Credit bureau coverage (% of adults) Credit registry coverage (% of adults) Protecting minority investors (rank) DTF score for protecting minority investors (0–100) Extent of disclosure index (0–10) Extent of director liability index (0–10) Extent of shareholder rights index (0–10) Extent of of shareholder rights index (0–10) Extent of ornoreship and control index (0–10) Extent of corporate transparency index (0–10) Paying taxes (rank) DTF score for paying taxes (0–100) Payments (number per year) Time (hours per year) Time (hours per year)	105 45.00 5 4 32.0 3.2 89 53.33 8 2 5 7 5 5 5 5 143 58.83 51 242 31.6	GNI per capita (USS) Population Trading across borders (rank) DTF score for trading across borders (0–100) Time to export Documentary compliance (hours) Border compliance (hours) Cost to export Documentary compliance (US\$) Border compliance (US\$) Time to import Documentary compliance (hours) Cost to import Documentary compliance (hours) Border compliance (US\$)	940 16,150,362 153 55.47 99 74 170 285 81 228 150 562 1666 38.73 410 83.11 6.0 155 26.21 3.3
Ease of doing business rank (1–190) Starting a business (rank) DTF score for starting a business (0–100) Procedures (number) Time (days) Cost (% of income per capita) Minimum capital (% of income per capita) Dealing with construction permits (rank) DTF score for dealing with construction permits (0–100) Procedures (number) Time (days) Cost (% of warehouse value) Building quality control index (0–15) Getting electricity (rank) DTF score for getting electricity (0–100) Procedures (number) Time (days) Cost (% of income per capita) Reliability of supply and transparency of tariffs index (0–8) Registering property (rank) DTF score for registering property (0–100) Procedures (number) Time (days) Time (days)	180 59.28 9 61 110.0 0.0 175 44.73 10 238 22.5 9.0 161 44.90 6 106 2,602.6 0 108 58.21 536	×	Overall distance to frontier (DTF) score (0–100) Getting credit (rank) DTF score for getting credit (0–100) Strength of legal rights index (0–12) Depth of credit information index (0–8) Credit bureau coverage (% of adults) Credit registry coverage (% of adults) Protecting minority investors (rank) DTF score for protecting minority investors (0–100) Extent of disclosure index (0–10) Extent of director liability index (0–10) Extent of shareholder rights index (0–10) Extent of of shareholder rights index (0–10) Extent of ornoreship and control index (0–10) Extent of corporate transparency index (0–10) Paying taxes (rank) DTF score for paying taxes (0–100) Payments (number per year) Time (hours per year) Time (hours per year)	105 45.00 5 4 32.0 3.2 89 53.33 8 2 5 7 5 5 5 5 143 58.83 51 242 31.6	GNI per capita (USS) Population Trading across borders (rank) DTF score for trading across borders (0–100) Time to export Documentary compliance (hours) Border compliance (Hours) Cost to export Documentary compliance (US\$) Border compliance (US\$) Time to import Documentary compliance (hours) Border compliance (hours) Cost to import Documentary compliance (US\$) Border compliance (UUS\$) Border	940 16,150,362 153 55.47 99 74 170 285 81 228 150 562 166 38.73 410 83.1 6.0 155 26.21 3.3 22.0
Ease of doing business rank (1–190) Starting a business (rank) DTF score for starting a business (0–100) Procedures (number) Time (days) Cost (% of income per capita) Minimum capital (% of income per capita) Dealing with construction permits (rank) DTF score for dealing with construction permits (0–100) Procedures (number) Time (days) Cost (% of warehouse value) Building quality control index (0–15) Getting electricity (rank) DTF score for getting electricity (0–100) Procedures (number) Time (days) Cost (% of income per capita) Reliability of supply and transparency of tariffs index (0–8) Registering property (rank) DTF score for registering property (0–100) Procedures (number)	180 59.28 9 61 110.0 0.0 175 44.73 10 238 22.5 9.0 161 44.90 6 106 2,602.6 0 108 58.21 5	×	Overall distance to frontier (DTF) score (0–100) Getting credit (rank) DTF score for getting credit (0–100) Strength of legal rights index (0–12) Depth of credit information index (0–8) Credit bureau coverage (% of adults) Credit registry coverage (% of adults) Protecting minority investors (rank) DTF score for protecting minority investors (0–100) Extent of disclosure index (0–10) Extent of director liability index (0–10) Extent of shareholder rights index (0–10) Extent of of shareholder rights index (0–10) Extent of ornoreship and control index (0–10) Extent of corporate transparency index (0–10) Paying taxes (rank) DTF score for paying taxes (0–100) Payments (number per year) Time (hours per year) Time (hours per year)	105 45.00 5 4 32.0 3.2 89 53.33 8 2 5 7 5 5 5 5 143 58.83 51 242 31.6	GNI per capita (USS) Population Trading across borders (rank) DTF score for trading across borders (0–100) Time to export Documentary compliance (hours) Border compliance (hours) Cost to export Documentary compliance (US\$) Border compliance (US\$) Time to import Documentary compliance (hours) Cost to import Documentary compliance (hours) Border compliance (US\$)	940 16,150,362 153 55.47 99 74 170 285 81 228 150 562 166 38.73 410 83.1 6.0 155 26.21 3.3

Doing Business 2018



Labor Market Regulation

Regulation of the labor market is an important aspect of the business environment that can influence employment dynamics and productivity. Labor market imperfections can negatively affect job quality and job creation.² Regulation can mitigate market failures and contribute to a more productive allocation of labor resources within an economy. While reforms toward more flexible labor regulation could increase employment, 3 labor under-regulation can also have negative impacts by, for example, creating an unsafe workplace or undermining worker quality of life. By setting the right incentives and deterrents for both employers and employees, labor regulation could contribute to labor mobility and productivity growth.4

The challenge in developing labor policies is to avoid the extremes of both over- and under-regulation by balancing labor flexibility with worker protection. More flexible regulation may allow an economy to better adjust to economic shocks, variations in the business cycle and long-term structural shifts, such as technological and demographic changes. Data collected for Doing Business 2018 show that 64.7% of economies allow the use of fixed-term contracts for permanent tasks and 78.9% do not have restrictions on night work. In 21.4% of economies the law requires the employer to reassign or retrain a worker before making that worker redundant.

On the other hand, a lack of worker protection can lead to lower standards of living and—with unhealthy and unmotivated

firm employees-poor productivity. Doing Business 2018 data show that 68.9% of economies provide at least five fully-paid days of sick leave annually. The under-regulation of the labor market may disproportionally affect specific groups. For female employees, discrimination in access to employment and persistent gaps in income may discourage them from entering the labor market or participating in it to their full potential. Doing Business 2018 data show that 48% of economies prohibit genderbased discrimination in hiring and 40.5% mandate equal remuneration for work of equal value.

In recent years Doing Business has developed a more nuanced approach to its labor market indicators by expanding its methodological scope, going beyond the areas traditionally measured by the report. Historically, Doing Business measured flexibility in the regulation of employment as it relates to the hiring and redundancy of employees and the scheduling of working hours. However, several new components were added since Doing Business 2016, including the availability of at least five fully-paid days of sick leave a year, length of paid maternity leave, unemployment protection, nondiscrimination in hiring and equal remuneration for work of equal value. This methodological expansion stemmed from a collaborative dialogue with interested stakeholders and the International Labor Organization. The changes implemented were aimed at providing a more comprehensive measure by setting the right balance in labor market regulation. The *Doing Business* labor market indicators serve as an essential resource for academics, journalists, private sector researchers and others interested in labor market regulation.

NOTES

- 1. Martin and Scarpetta 2012.
- 2. World Bank 2012.
- 3. Amin 2007.
- 4. Martin and Scarpetta 2012.

LABOR MARKET REGUI	LATION	DATA												
			Hiring						Wor	king ho	urs			
	ibited	term		0	nths) ^c	king		ıkly				liday	work?	
Economy	Fixed-term contracts prohibited for permanent tasks?	Maximum length of fixed-term contracts (months) ^a	Minimum wage for a cashier, age 19, with one year of work experience (US\$/month) ^b	Ratio of minimum wage to value added per worker	Maximum length of probationary period (months)°	Maximum number of working days per week	Premium for night work (% of hourly pay)	Premium for work on weekly rest day (% of hourly pay)	Premium for overtime work (% of hourly pay)	Restrictions on night work?	Whether non-pregnant and non-nursing women can work the same night hours as men	Restrictions on weekly holiday work?	Restrictions on overtime work?	Paid annual leave (working days) ^d
Afghanistan	No	No limit	0.0	0.0	3.0	6.0	15.0	50.0	25.0	Yes	No	No	Yes	20.0
Albania	Yes	No limit	182.3	0.4	3.0	5.5	50.0	25.0	25.0	Yes	Yes	No	No	20.0
Algeria	Yes	No limit	187.1	0.3	6.0	6.0	0.0	0.0	50.0	Yes	No	No	No	22.0
Angola	No	120.0	148.4	0.3	3.0	6.0	10.0	75.0	20.0	Yes	Yes	Yes	No	22.0
Antigua and Barbuda	No	No limit	604.9	0.4	3.0	6.0	0.0	0.0	50.0	No	Yes	No	No	12.0
Argentina	Yes	60.0	936.7	0.6	3.0	5.5	13.0	100.0	50.0	No	Yes	No	No	18.0
Armenia	Yes	No limit	117.0	0.3	3.0	6.0	30.0	100.0	50.0	No	Yes	No	No	20.0
Australia	No	No limit	2,068.3	0.3	6.0	6.0	25.0	100.0	50.0	No	Yes	No	No	20.0
Austria	No	No limit	1,590.5	0.3	1.0	5.5	67.0	100.0	50.0	Yes	Yes	No	No	25.0
Azerbaijan	No	60.0	95.5	0.2	3.0	6.0	40.0	100.0	100.0	Yes	No	No	Yes	17.0
Bahamas, The	No	No limit	867.5	0.3	0.0	5.0	0.0	0.0	50.0	No	Yes	No	No	11.7
Bahrain	No	60.0	0.0	0.0	3.0	6.0	0.0	0.0	37.5	No	Yes	No	No	30.0
Bangladesh (Chittagong)	No	No limit	0.0	0.0	3.0	5.5	0.0	0.0	100.0	No	Yes	No	No	17.0
Bangladesh (Dhaka)	No	No limit	0.0	0.0	3.0	5.5	0.0	0.0	100.0	No	Yes	No	No	17.0
Barbados	No	No limit	518.2	0.3	n.a.	5.0	0.0	0.0	50.0	No	Yes	No	No	20.3
Belarus	No	No limit	156.9	0.2	3.0	6.0	20.0	100.0	100.0	No	Yes	No	No	18.0
Belgium	No	No limit	2,280.1	0.4	0.0	6.0	0.0	0.0	50.0	Yes	Yes	Yes	No	20.0
Belize	No	No limit	332.0	0.6	6.0	6.0	0.0	50.0	50.0	No	Yes	No	Yes	12.0
Benin	No	48.0	70.2	0.6	2.0	6.0	0.0	0.0	12.0	No	Yes	No	No	24.0
Bhutan	No	No limit	54.1	0.2	6.0	6.0	0.0	0.0	0.0	No	Yes	No	No	15.0
Bolivia ^h	Yes	24.0	291.7	0.7	3.0	6.0	25.0	100.0	100.0	No	No	No	No	21.7
Bosnia and Herzegovina	No	36.0	232.5	0.4	6.0	6.0	25.0	15.0	25.0	No	Yes	No	No	20.0
Botswana	No	No limit	84.5	0.1	3.0	6.0	0.0	100.0	50.0	No	Yes	No	No	15.0
Brazil (Rio de Janeiro)	Yes	24.0	382.0	0.4	3.0	6.0	20.0	0.0	50.0	Yes	Yes	No	No	26.0
Brazil (São Paulo)	Yes	24.0	348.9	0.3	3.0	6.0	20.0	0.0	60.0	Yes	Yes	No	No	26.0
Brunei Darussalam	No	No limit	0.0	0.0	n.a.	6.0	0.0	50.0	50.0	No	Yes	No	No	11.7
Bulgaria	No	36.0	266.8	0.3	6.0	6.0	7.6	0.0	50.0	Yes	Yes	No	Yes	20.0
Burkina Faso	No	No limit	90.8	0.9	2.0	6.0	0.0	0.0	15.0	No	Yes	Yes	No	22.0
Burundi	No	No limit	2.4	0.1	6.0	6.0	35.0	0.0	35.0	No	Yes	No	No	21.0
Cabo Verde	Yes	60.0	115.3	0.3	2.0	6.0	25.0	100.0	35.0	No	Yes	No	No	22.0
Cambodia	No	24.0	0.0	0.0	1.0	6.0	30.0	0.0	50.0	No	Yes	No	No	19.3
Cameroon	No	48.0	72.2	0.4	2.0	6.0	0.0	0.0	20.0	No	Yes	No	No	25.0

		F	Redunda	ncy rule	s			Redun co					Job	quality			
Dismissal due to redundancy allowed by law?	Third-party notification if 1 worker is dismissed?	Third-party approval if 1 worker is dismissed?	Third-party notification if 9 workers are dismissed?	Third-party approval if 9 workers are dismissed?	Retraining or reassignment?	Priority rules for redundancies?	Priority rules for reemployment?	Notice period for redundancy dismissal (weeks of salary) ^d	Severance pay for redundancy dismissal (weeks of salary) ^d	Equal remuneration for work of equal value?	Gender non-discrimination in hiring?	Paid/unpaid maternity leave mandated by law? [†]	Minimum length of maternity leave (calendar days) ⁹	Receive 100% of wages on maternity leave?	Availability of five fully paid days of sick leave?	Whether an unemployment protection scheme exists after one year of employment	Minimum duration of contribution period (in months) for unemployment protection
Yes	Yes	No	Yes	Yes	No	No	Yes	4.3	17.3	No	No	Yes	90	Yes	Yes	No	n.a.
Yes	No	No	No	No	No	No	Yes	10.1	10.7	Yes	Yes	Yes	365	No	No	Yes	12.0
Yes	Yes	No	Yes	No	Yes	Yes	No	4.3	13.0	Yes	No	Yes	98	Yes	No	No	36.0
Yes	Yes	Yes	Yes	Yes	No	No	Yes	4.3	13.6	Yes	No	Yes	90	Yes	No	No	n.a.
Yes	No	No	No	No	Yes	Yes	No	3.4	12.8	No	Yes	Yes	91	No	Yes	No	n.a.
Yes	No	No	No	No	No	No	No	7.2	23.1	Yes	Yes	Yes	90	Yes	Yes	Yes	6.0
Yes	No	No	No	No	Yes	No	No	8.7	4.3	No	No	Yes	140	Yes	No	No	n.a.
Yes	No	No	No	No	Yes	No	No	3.3	8.7	Yes	Yes	Yes	126	No	Yes	Yes	0.0
Yes	Yes	No	Yes	No	No	Yes	Yes	2.0	0.0	Yes	No	Yes	112	Yes	Yes	Yes	12.0
Yes	Yes	No	Yes	No	No	Yes	No	8.7	13.0	No	Yes	Yes	126	Yes	Yes	Yes	6.5
Yes	Yes	No	Yes	No	No	No	Yes	2.0	10.7	No	Yes	Yes	91	Yes	Yes	Yes	12.0
Yes	Yes	No	Yes	No	No	Yes	No	4.3	60.7	No	No	Yes	60	Yes	Yes	Yes	0.0
Yes	Yes	No	Yes	No	No	Yes	Yes	4.3	26.7	No	No	Yes	112	Yes	Yes	No	n.a.
Yes	Yes	No	Yes	No	No	Yes	Yes	4.3	26.7	No	No	Yes	112	Yes	Yes	No	n.a.
Yes	No	No	Yes	No	No	No	Yes	3.7	12.5	No	No	Yes	84	Yes	No	Yes	12.0
Yes	No	No	No	No	Yes	Yes	No	8.7	13.0	Yes	No	Yes	126	Yes	Yes	Yes	0.0
Yes	No	No	No	No	No	No	No	19.7	0.0	Yes	Yes	Yes	105	No	Yes	No	14.4
Yes	Yes	No	Yes	No	No	No	No	4.7	8.3	No	No	Yes	98	No	Yes	No	n.a.
Yes	Yes	No	Yes	No	No	Yes	Yes	4.3	7.3	Yes	Yes	Yes	98	Yes	Yes	No	n.a.
Yes	Yes	No	Yes	No	No	No	No	8.3	0.0	Yes	Yes	Yes	56	Yes	Yes	No	n.a.
No	n.a.	n.a.	n.a.	n.a.	n.a.	n.a.	n.a.	n.a.	n.a.	Yes	No	Yes	90	Yes	Yes	No	n.a.
Yes	No	No	Yes	No	Yes	No	Yes	2.0	7.2	Yes	Yes	Yes	365	No	Yes	Yes	8.0
Yes	Yes	No	Yes	No	No	Yes	Yes	3.8	16.8	No	No	Yes	84	No	Yes	No	n.a.
Yes	No	No	No	No	No	No	No	6.6	8.9	No	Yes	Yes	120	Yes	Yes	Yes	12.0
Yes	No	No	No	No	No	No	No	6.6	8.9	No	Yes	Yes	120	Yes	Yes	Yes	12.0
Yes	No	No	No	No	No	No	No	3.0	0.0	No	No	Yes	91	Yes	Yes	No	n.a.
Yes	No	No	No	No	No	No	No	4.3	4.3	Yes	Yes	Yes	410	No	Yes	Yes	9.0
Yes	No	No	Yes	No	No	Yes	Yes	4.3	6.1	Yes	No	Yes	98	Yes	Yes	No	n.a.
Yes	No	No	Yes	No	No	Yes	Yes	8.7	7.2	No	Yes	Yes	84	Yes	No	No	n.a.
Yes	Yes	No	Yes	No	No	Yes	No	2.1	15.2	No	No	Yes	60	Yes	Yes	Yes	6.0
Yes	No	No	Yes	No	No	Yes	Yes	7.9	11.4	No	Yes	Yes	90	No	No	No	n.a.
Yes	Yes	Yes	Yes	Yes	No	Yes	Yes	11.6	8.3	No	No	Yes	98	Yes	Yes	No	n.a.

LABOR MARKET REGUI	LATION	DATA												
			Hiring						Wor	king ho	urs			
Economy	Fixed-term contracts prohibited for permanent tasks?	Maximum length of fixed-term contracts (months) ^a	Minimum wage for a cashier, age 19, with one year of work experience (US\$/month) ^b	Ratio of minimum wage to value added per worker	Maximum length of probationary period (months) ^c	Maximum number of working days per week	Premium for night work (% of hourly pay)	Premium for work on weekly rest day (% of hourly pay)	Premium for overtime work (% of hourly pay)	Restrictions on night work?	Whether non-pregnant and non-nursing women can work the same night hours as men	Restrictions on weekly holiday work?	Restrictions on overtime work?	Paid annual leave (working days) ^d
Canada	No	No limit	1,565.7	0.3	3.0	6.0	0.0	0.0	50.0	No	Yes	No	Yes	10.0
Central African Republic	Yes	24.0	77.1	1.4	2.0	6.0	0.0	50.0		No	Yes	Yes	No	25.3
Chad	No	48.0	111.4	0.9	3.0	6.0	0.0	0.0	10.0	Yes	No	No	No	24.7
Chile	No	12.0	393.9	0.2	n.a.	6.0	0.0	30.0	50.0	No	Yes	No	No	15.0
China (Beijing)	No	No limit	290.1	0.3	6.0	6.0	0.0	100.0	50.0	No	Yes	No	No	6.7
China (Shanghai)	No	No limit	353.0	0.4	6.0	6.0	34.0	100.0	50.0	No	Yes	No	No	6.7
Colombia	No	No limit	267.5	0.3	2.0	6.0	35.0	75.0	25.0	No	Yes	No	No	15.0
Comoros	No	36.0	0.0	0.0	6.0	6.0	28.3	0.0	25.0	No	Yes	Yes	No	22.0
Congo, Dem. Rep.	Yes	48.0	65.0	1.0	1.0	6.0	25.0	0.0	37.5	Yes	Yes	No	No	13.0
Congo, Rep.	Yes	24.0	198.6	0.7	4.0	6.0	0.0	0.0	13.7	No	Yes	Yes	Yes	29.7
Costa Rica	Yes	12.0	588.3	0.4	3.0	6.0	0.0	100.0	50.0	Yes	No	No	No	12.0
Côte d'Ivoire	No	24.0	103.7	0.4	2.0	6.0	37.5	0.0	23.8	No	Yes	No	No	27.4
Croatia	Yes	No limit	497.1	0.3	6.0	6.0	0.0	0.0	0.0	Yes	Yes	Yes	No	20.0
Cyprus	No	30.0	1,076.2	0.4	24.0	5.5	0.0	100.0	100.0	No	Yes	No	No	20.0
Czech Republic	No	108.0	559.6	0.3	3.0	6.0	10.0	10.0	25.0	No	Yes	No	No	20.0
Denmark	No	No limit	0.0	0.0	3.0	6.0	0.0	0.0	0.0	No	Yes	No	No	25.0
Djibouti	Yes	24.0	0.0	0.0	2.0	6.0	0.0	0.0	0.0	No	Yes	No	Yes	30.0
Dominica	No	No limit	344.9	0.4	6.0	6.0	0.0	100.0	50.0	No	Yes	No	No	13.3
Dominican Republic	Yes	No limit	334.7	0.4	3.0	5.5	0.0	100.0	35.0	No	Yes	Yes	No	16.7
Ecuador	Yes	No limit	434.8	0.6	3.0	5.0	25.0	100.0	50.0	No	Yes	No	Yes	12.0
Egypt, Arab Rep.	No	No limit	0.0	0.0	3.0	6.0	0.0	0.0	35.0	No	Yes	No	No	24.0
El Salvador	Yes	No limit	252.7	0.5	1.0	6.0	25.0	100.0	125.0	Yes	Yes	Yes	No	11.0
Equatorial Guinea	Yes	24.0	745.9	0.8	1.0	6.0	25.0	50.0	25.0	No	Yes	Yes	No	22.0
Eritrea	Yes	No limit	0.0	0.0	3.0	6.0	0.0	0.0	25.0	No	Yes	No	No	19.0
Estonia	Yes	120.0	533.2	0.2	4.0	5.0	25.0	0.0	50.0	Yes	Yes	No	No	24.0
Ethiopia	Yes	No limit	0.0	0.0	1.5	6.0	0.0	0.0	25.0	No	Yes	No	No	18.3
Fiji	No	No limit	296.3	0.5	3.0	6.0	4.3	0.0	50.0	No	Yes	No	No	10.0
Finland	Yes	60.0	2,026.1	0.3	6.0	6.0	15.7	100.0	50.0	No	Yes	No	No	30.0
France	Yes	18.0	1,765.1	0.3	2.0	6.0	7.5	20.0	25.0	Yes	Yes	Yes	No	30.3
Gabon	No	48.0	275.0	0.3	6.0	6.0	0.0	0.0	10.0	No	Yes	No	No	24.0
Gambia, The	No	No limit	0.0	0.0	12.0	7.0	0.0	0.0	0.0	No	Yes	No	No	0.0
Georgia	No	30.0	17.7	0.0	6.0	7.0	0.0	0.0	0.0	No	Yes	No	No	24.0

		F	Redunda	ncy rule:	s			Redun					Job	quality			
		ker				;s?	nt?		>	of	_					_	hs)
Dismissal due to redundancy allowed by law?	Third-party notification if 1 worker is dismissed?	Third-party approval if 1 worker is dismissed?	Third-party notification if 9 workers are dismissed?	Third-party approval if 9 workers are dismissed?	Retraining or reassignment?	Priority rules for redundancies?	Priority rules for reemployment?	Notice period for redundancy dismissal (weeks of salary) ^d	Severance pay for redundancy dismissal (weeks of salary) ^d	Equal remuneration for work of equal value?	Gender non-discrimination in hiring?	Paid/unpaid maternity leave mandated by law?¹	Minimum length of maternity leave (calendar days) ⁹	Receive 100% of wages on maternity leave?	Availability of five fully paid days of sick leave?	Whether an unemployment protection scheme exists after one year of employment	Minimum duration of contribution period (in months) for unemployment protection
Yes	No	No	No	No	No	No	No	5.0	5.0	Yes	No	Yes	105	No	No	Yes	3.2
Yes	Yes	No	Yes	Yes	No	Yes	Yes	4.3	17.3	No	No	Yes	98	No	Yes	No	n.a.
Yes	Yes	No	Yes	No	No	Yes	Yes	7.2	5.8	Yes	Yes	Yes	98	No	Yes	No	n.a.
Yes	Yes	No	Yes	No	No	No	No	4.3	23.1	No	No	Yes	126 98	Yes	No	Yes	12.0 12.0
Yes	Yes Yes	No No	Yes Yes	No No	Yes	Yes Yes	Yes	4.3	23.1	No No	Yes Yes	Yes Yes	128	Yes	Yes	Yes Yes	12.0
Yes	No	No	No	No	No	No	No	0.0	16.7	No	No	Yes	126	Yes	Yes	Yes	12.0
Yes	Yes	No	Yes	No	No	Yes	Yes	8.7	5.0	Yes	Yes	Yes	98	Yes		No	n.a.
Yes	Yes	Yes	Yes	Yes	No	Yes	Yes	10.3	0.0	No	Yes	Yes	98	No	No	No	n.a.
Yes	Yes	Yes	Yes	Yes	No	Yes	Yes	8.7	6.9	No	No	Yes	105	Yes	Yes	No	n.a.
Yes	No	No	No	No	No	No	No	4.3	14.4	No	No	Yes	120	Yes	Yes	No	n.a.
Yes	No	No	Yes	No	No	No	Yes	5.8	7.3	Yes	Yes	Yes	98	Yes	Yes	No	n.a.
Yes	Yes	No	Yes	No	No	Yes	Yes	7.9	7.2	Yes	Yes	Yes	208	Yes	Yes	Yes	9.0
Yes	Yes	No	Yes	No	Yes	No	Yes	5.7	0.0	Yes	Yes	Yes	126	No	No	Yes	6.0
Yes	No	No	No	No	No	No	No	8.7	11.6	Yes	Yes	Yes	196	No	No	Yes	12.0
Yes	No	No	No	No	No	No	No	0.0	0.0	Yes	Yes	Yes	126	No	Yes	Yes	12.0
Yes	Yes	No	Yes	No	No	No	Yes	4.3	0.0	Yes	Yes	Yes	98	Yes	Yes	No	n.a.
Yes	No	No	No	No	No	No	Yes	10.1	9.3	No	No	Yes	84	No	No	No	n.a.
Yes	No	No	No	No	No	No	No	4.0	22.2	No	No	Yes	98	Yes	No	No	n.a.
Yes	Yes	No	Yes	No	No	No	No	0.0	31.8	Yes	No	Yes	84	Yes	No	No	n.a.
Yes	Yes	Yes	Yes	Yes	No	Yes	No	10.1	26.7	No	No	Yes	90	Yes	No	Yes	6.0
Yes	No	No	No	No	No	No	No	0.0	22.9	No	No	Yes	112	Yes	No	No	n.a.
Yes	Yes	Yes	Yes	Yes	No	Yes	Yes	4.3	34.3	Yes	No	Yes	84	No	Yes	No	n.a.
Yes	No	No	No	No	No	No	No	3.1	12.3	No	No	Yes	60	Yes	Yes	No	n.a.
Yes	No	No	No	No	Yes	Yes	No	8.6	4.3	Yes	Yes	Yes	140	Yes	No	Yes	12.0
Yes	No	No	Yes	No	Yes	Yes	No	8.7	10.5	No	No	Yes	90	Yes	Yes	No	n.a.
Yes	Yes	No	Yes	No	No	No	No	4.3	5.3	No	Yes	Yes	84	Yes	Yes	No	n.a.
Yes	Yes	No	Yes	No	Yes	No	Yes	10.1	0.0	Yes	Yes	Yes	105	No	Yes	Yes	6.0
Yes	No	No	Yes	No	Yes	Yes	Yes	7.2	4.6	Yes	Yes	Yes	112	Yes	No	Yes	4.0
Yes	Yes	Yes	Yes	Yes	No	Yes	Yes	14.4	4.3	No	No	Yes	98	Yes	Yes	No	n.a.
Yes	No	No	No	No	No	Yes	Yes	26.0	26.0	No	No	Yes	180	Yes	Yes	No	n.a.
Yes	No	No	No	No	No	No	No	4.3	4.3	No	No	Yes	183	Yes	Yes	No	n.a.

LABOR MARKET REGUI	LATION	DATA												
			Hiring						Wor	king ho	urs			
Economy	Fixed-term contracts prohibited for permanent tasks?	Maximum length of fixed-term contracts (months) ^a	Minimum wage for a cashier, age 19, with one year of work experience (US\$/month) ^b	Ratio of minimum wage to value added per worker	Maximum length of probationary period (months) ^c	Maximum number of working days per week	Premium for night work (% of hourly pay)	Premium for work on weekly rest day (% of hourly pay)	Premium for overtime work (% of hourly pay)	Restrictions on night work?	Whether non-pregnant and non-nursing women can work the same night hours as men	Restrictions on weekly holiday work?	Restrictions on overtime work?	Paid annual leave (working days) ^d
Germany	No	No limit	1,736.1	0.3	6.0	6.0	0.0	0.0	0.0	No	Yes	No	No	24.0
Ghana	No	No limit	45.4	0.2	n.a.	5.0	0.0	0.0	0.0	No	Yes	No	No	15.0
Greece	Yes	No limit	687.5	0.3	12.0	6.0	25.0	75.0	27.5	No	Yes	Yes	No	22.3
Grenada	Yes	No limit	250.4	0.2	1.0	6.0	0.0	0.0	50.0	No	Yes	No	No	13.3
Guatemala	Yes	No limit	411.2	0.7	2.0	6.0	0.0	50.0	50.0	Yes	Yes	Yes	Yes	15.0
Guinea	No	24.0	50.0	0.7	1.0	6.0	20.0	0.0	30.0	No	Yes	Yes	No	30.0
Guinea-Bissau	Yes	12.0	0.0	0.0	1.0	6.0	25.0	50.0	0.0	No	No	No	No	21.0
Guyana	No	No limit	202.9	0.4	n.a.	5.5	0.0	0.0	50.0	Yes	Yes	Yes	Yes	12.0
Haiti	No	No limit	154.1	1.5	0.0	6.0	50.0	50.0	50.0	No	Yes	No	No	13.0
Honduras	Yes	24.0	460.4	1.6	2.0	6.0	25.0	100.0	37.5	Yes	Yes	No	No	16.7
Hong Kong SAR, China	No	No limit	885.3	0.2	1.0	6.0	0.0	0.0	0.0	No	Yes	No	No	10.3
Hungary	No	60.0	465.9	0.3	3.0	5.0	15.0	50.0	50.0	No	Yes	No	Yes	21.3
Iceland	No	24.0	2,079.3	0.3	3.0	6.0	0.9	0.8	1.4	No	Yes	No	No	24.0
India (Delhi)	No	No limit	217.6	1.0	3.0	6.0	0.0	0.0	100.0	Yes	No	Yes	Yes	15.0
India (Mumbai)	No	No limit	134.1	0.6	3.0	6.0	0.0	0.0	100.0	Yes	No	Yes	Yes	21.0
Indonesia (Jakarta)	Yes	36.0	248.9	0.6	3.0	6.0	0.0	0.0	75.0	No	Yes	No	No	12.0
Indonesia (Surabaya)	Yes	36.0	244.5	0.6	3.0	6.0	0.0	0.0	75.0	No	Yes	No	No	12.0
Iran, Islamic Rep.	No	No limit	300.8	0.5	1.0	6.0	35.0	40.0	40.0	No	Yes	No	No	24.0
Iraq	Yes	12.0	120.4	0.1	3.0	6.0	0.0	50.0	50.0	Yes	No	No	No	23.0
Ireland	No	No limit	1,832.8	0.3	12.0	6.0	0.0	0.0	0.0	No	Yes	No	No	20.0
Israel	No	No limit	1,280.4	0.3	n.a.	5.5	0.0	50.0	25.0	No	Yes	Yes	No	18.0
Italy	No	36.0	1,973.7	0.5	2.0	6.0	15.0	30.0	15.0	No	Yes	No	No	26.0
Jamaica	No	No limit	213.7	0.4	3.0	6.0	0.0	100.0	0.0	No	Yes	No	No	11.7
Japan (Osaka)	No	No limit	1,329.5	0.3	n.a.	6.0	25.0	35.0	25.0	No	Yes	No	Yes	15.3
Japan (Tokyo)	No	No limit	1,403.3	0.3	n.a.	6.0	25.0	35.0	25.0	No	Yes	No	Yes	15.3
Jordan	No	No limit	299.4	0.6	3.0	6.0	0.0	50.0	25.0	Yes	No	No	Yes	18.7
Kazakhstan	No	No limit	91.4	0.1	3.0	6.0	50.0	50.0	50.0	No	Yes	No	No	18.0
Kenya	No	No limit	233.2	1.1	12.0	6.0	0.0	0.0	50.0	No	Yes	No	No	21.0
Kiribati	No	No limit	173.7	0.5	n.a.	5.0	0.0	0.0	0.0	Yes	Yes	No	Yes	30.0
Korea, Rep.	No	24.0	967.7	0.3	3.0	6.0	50.0	50.0	50.0	No	Yes	No	No	17.0
Kosovo	No	No limit	150.0	0.3	6.0	6.0	30.0	50.0	30.0	No	Yes	No	No	21.0
Kuwait	No	No limit	198.6	0.0	3.0	6.0	0.0	50.0	25.0	No	No	Yes	Yes	30.0

		F	Redunda	ncy rule	s			Redun					Job	quality			
		ker				;s?	nt?		>	of	_					_	hs)
Dismissal due to redundancy allowed by law?	Third-party notification if 1 worker is dismissed?	Third-party approval if 1 worker is dismissed?	Third-party notification if 9 workers are dismissed?	Third-party approval if 9 workers are dismissed?	Retraining or reassignment?	Priority rules for redundancies?	Priority rules for reemployment?	Notice period for redundancy dismissal (weeks of salary) ^d	Severance pay for redundancy dismissal (weeks of salary) ^d	Equal remuneration for work of equal value?	Gender non-discrimination in hiring?	Paid/unpaid maternity leave mandated by law?¹	Minimum length of maternity leave (calendar days) ⁹	Receive 100% of wages on maternity leave?	Availability of five fully paid days of sick leave?	Whether an unemployment protection scheme exists after one year of employment	Minimum duration of contribution period (in months) for unemployment protection
Yes	Yes	No	Yes	No	Yes	Yes	No	10.0	11.6	No	Yes	Yes	98	Yes	Yes	Yes	12.0
Yes	Yes	Yes	Yes	Yes	No	No	No	3.6	46.2	No	No	Yes	84	Yes	No	No	n.a.
Yes	No	No	Yes	Yes	No	Yes	No	0.0	15.9	Yes	Yes	Yes	119	Yes	No	Yes	4.0
Yes	No	No	No	No	No	No	No	7.2	5.3	Yes	Yes	Yes	84	No	Yes	No	n.a.
Yes	No Yes	No No	No Yes	No No	No No	No No	No No	0.0 4.3	27.0 5.8	No Yes	No Yes	Yes	98	Yes Yes	Yes No	No No	n.a.
Yes	Yes	Yes	Yes	Yes	No	Yes	Yes	0.0	26.0	No	No	Yes	60	Yes	Yes	No	n.a. n.a.
Yes	Yes	No	Yes	No	No	No	No	4.3	7.0	Yes	Yes	Yes	91	No	No	No	n.a.
Yes	No	No	No	No	No	No	No	10.1	0.0	No	No	Yes	42	Yes	Yes	No	n.a.
Yes	Yes	Yes	Yes	Yes	No	Yes	No	7.2	23.1	No	Yes	Yes	84	Yes	Yes	No	n.a.
Yes	No	No	No	No	No	No	No	4.3	1.4	No	Yes	Yes	70	No	No	Yes	0.0
Yes	No	No	No	No	No	No	No	6.2	7.2	No	Yes	Yes	168	No	Yes	Yes	12.0
Yes	No	No	No	No	No	No	No	13.0	0.0	Yes	Yes	Yes	90	No	Yes	Yes	3.0
Yes	Yes	No	Yes	No	No	Yes	Yes	4.3	11.4	No	Yes	Yes	182	Yes	No	No	n.a.
Yes	Yes	No	Yes	No	No	Yes	Yes	4.3	11.4	No	Yes	Yes	182	Yes	No	No	n.a.
Yes	Yes	Yes	Yes	Yes	Yes	No	No	0.0	57.8	No	No	Yes	90	Yes	Yes	No	n.a.
Yes	Yes	Yes	Yes	Yes	Yes	No	No	0.0	57.8	No	No	Yes	90	Yes	Yes	No	n.a.
Yes	Yes	Yes	Yes	Yes	No	No	No	0.0	23.1	No	No	Yes	270	No	No	Yes	6.0
Yes	Yes	Yes	Yes	Yes	No	No	No	0.0	10.7	No	Yes	Yes	98	Yes	Yes	No	n.a.
Yes	No	No	Yes	No	No	No	No	3.7	10.7	Yes	Yes	Yes	182	No	No	No	24.0
Yes	No	No	No	No	No	No	No	4.3	23.1	Yes	Yes	Yes	98	Yes	No	Yes	12.0
Yes	Yes	No	Yes	No	Yes	Yes	Yes	4.5	0.0	Yes	No	Yes	150	No	No	Yes	3.0
Yes	No	No	No	No	No	No	No	4.0	10.0	No	No	Yes	56	Yes	Yes	No	n.a.
Yes	No	No	No	No	No	No	No	4.3	0.0	No	Yes	Yes	98	No	No	Yes	12.0
Yes	No	No	No	No	No	No	No	4.3	0.0	No	Yes	Yes	98	No	No	Yes	12.0
Yes	Yes	Yes	Yes	Yes	No	No	Yes	4.3	0.0	No	No	Yes	70	Yes	Yes	No	36.0
Yes	Yes	No	Yes	No	No	No	No	4.3	4.3	No	Yes	Yes	126	Yes	Yes	Yes	0.0
Yes	Yes	No	Yes	No	No	Yes	No	4.3	2.1	Yes	Yes	Yes	90	Yes	Yes	No	n.a.
Yes	Yes	No	Yes	No	Yes	No	No	3.7	0.0	Yes	Yes	Yes	84	No	Yes	No	n.a.
Yes	Yes	No	Yes	No	No	No	Yes	4.3	23.1	No	Yes	Yes	90	Yes	No	Yes	6.0
Yes	No	No	No	No	Yes	Yes	Yes	4.3	7.2	Yes	Yes	Yes	270	No	Yes	No	n.a.
Yes	No	No	No	No	No	No	No	13.0	15.1	No	No	Yes	70	Yes	Yes	Yes	6.0

LABOR MARKET REGUI	LATION	DATA												
			Hiring						Wor	king ho	urs			
Economy	Fixed-term contracts prohibited for permanent tasks?	Maximum length of fixed-term contracts (months) ^a	Minimum wage for a cashier, age 19, with one year of work experience (US\$/month) ^b	Ratio of minimum wage to value added per worker	Maximum length of probationary period (months) ^c	Maximum number of working days per week	Premium for night work (% of hourly pay)	Premium for work on weekly rest day (% of hourly pay)	Premium for overtime work (% of hourly pay)	Restrictions on night work?	Whether non-pregnant and non-nursing women can work the same night hours as men	Restrictions on weekly holiday work?	Restrictions on overtime work?	Paid annual leave (working days) ^d
Kyrgyz Republic	Yes	60.0	17.4	0.1	3.0	6.0	50.0	100.0	50.0	No	Yes	No	No	20.0
Lao PDR	No	36.0	105.8	0.4	2.0	6.0	15.0	150.0	50.0	No	Yes	No	No	15.0
Latvia	Yes	60.0	434.6	0.2	3.0	5.5	50.0	0.0	100.0	No	Yes	No	No	20.0
Lebanon	No	24.0	438.9	0.5	3.0	5.5	0.0	50.0	50.0	No	Yes	No	Yes	15.0
Lesotho	No	No limit	140.7	0.8	4.0	6.0	0.0	100.0	25.0	Yes	Yes	No	No	12.0
Liberia	No	No limit	141.4	2.5	3.0	5.5	0.0	0.0	50.0	No	Yes	No	Yes	16.5
Libya	No	48.0	323.7	0.5	1.0	6.0	0.0	0.0	50.0	No	Yes	No	No	30.0
Lithuania	No	60.0	433.5	0.2	3.0	5.5	50.0	100.0	50.0	No	Yes	No	No	20.7
Luxembourg	Yes	24.0	2,764.4	0.3	6.0	5.5	0.0	70.0	40.0	No	Yes	Yes	No	25.0
Macedonia, FYR	No	60.0	262.5	0.4	6.0	6.0	35.0	50.0	35.0	Yes	Yes	No	No	20.0
Madagascar	Yes	24.0	55.7	0.9	3.0	6.0	30.0	40.0	30.0	No	Yes	No	No	24.0
Malawi	Yes	No limit	27.5	0.5	12.0	6.0	0.0	0.0	50.0	No	Yes	No	No	18.0
Malaysia	No	No limit	257.2	0.2	n.a.	6.0	0.0	100.0	50.0	No	Yes	No	No	13.3
Maldives	No	24.0	0.0	0.0	3.0	6.0	0.0	50.0	25.0	No	Yes	No	No	30.0
Mali	Yes	72.0	67.4	0.5	6.0	6.0	0.0	0.0	10.0	No	Yes	No	No	22.0
Malta	No	48.0	837.4	0.3	6.0	6.0	0.0	100.0	50.0	No	Yes	No	No	24.0
Marshall Islands	No	No limit	517.5	0.8	n.a.	7.0	0.0	0.0	0.0	No	Yes	No	No	0.0
Mauritania	No	24.0	90.8	0.6	1.0	6.0	0.0	0.0	15.0	No	Yes	Yes	No	18.0
Mauritius	No	24.0	236.8	0.2	n.a.	6.0	0.0	100.0	50.0	No	Yes	No	No	17.0
Mexico (Mexico City)	Yes	No limit	151.7	0.1	1.0	6.0	0.0	25.0	100.0	No	Yes	No	Yes	12.0
Mexico (Monterrey)	Yes	No limit	151.7	0.1	1.0	6.0	0.0	25.0	100.0	No	Yes	No	Yes	12.0
Micronesia, Fed. Sts.	No	No limit	361.7	0.7	n.a.	7.0	0.0	0.0	50.0	No	Yes	No	No	0.0
Moldova	Yes	No limit	110.4	0.5	0.5	6.0	50.0	100.0	50.0	Yes	Yes	Yes	No	20.0
Mongolia	No	No limit	116.9	0.3	3.0	5.0	0.0	50.0	50.0	No	Yes	No	Yes	16.0
Montenegro	No	24.0	218.9	0.3	6.0	6.0	40.0	0.0	40.0	No	No	No	No	20.7
Morocco	Yes	12.0	268.3	0.8	1.5	6.0	0.0	0.0	25.0	No	Yes	Yes	No	19.5
Mozambique	Yes	72.0	103.4	1.3	3.0	6.0	25.0	100.0	50.0	No	Yes	Yes	No	24.0
Myanmar	No	No limit	68.3	0.4	n.a.	6.0	0.0	100.0	100.0	Yes	Yes	No	No	10.0
Namibia	No	No limit	0.0	0.0	n.a.	5.5	6.0	100.0	50.0	No	Yes	No	No	20.0
Nepal	Yes	No limit	89.1	0.9	12.0	6.0	0.0	50.0	50.0	No	No	No	No	18.0
Netherlands	No	24.0	931.8	0.2	2.0	5.5	0.0	0.0	0.0	No	Yes	No	No	20.0
New Zealand	No	No limit	1,942.8	0.4	3.0	7.0	0.0	0.0	0.0	No	Yes	No	No	20.0

		F	Redunda	ncy rule:	s			Redun co	•				Job	quality			
Dismissal due to redundancy allowed by law?	Third-party notification if 1 worker is dismissed?	Third-party approval if 1 worker is dismissed?	Third-party notification if 9 workers are dismissed?	Third-party approval if 9 workers are dismissed?	Retraining or reassignment?	Priority rules for redundancies?	Priority rules for reemployment?	Notice period for redundancy dismissal (weeks of salary) ^d	Severance pay for redundancy dismissal (weeks of salary) ^d	Equal remuneration for work of equal value?	Gender non-discrimination in hiring?	Paid/unpaid maternity leave mandated by law? [‡]	Minimum length of maternity leave (calendar days) ⁹	Receive 100% of wages on maternity leave?	Availability of five fully paid days of sick leave?	Whether an unemployment protection scheme exists after one year of employment	Minimum duration of contribution period (in months) for unemployment protection
Yes	No	No	No	No	No	No	No	4.3	13.0	No	No	Yes	126	No	No	Yes	12.0
Yes	Yes	No	Yes	No	No	No	No	6.4	27.7	No	No	Yes	105	Yes	Yes	No	n.a.
Yes	No	No	No	No	Yes	Yes	No	4.3	8.7	Yes	Yes	Yes	112	No	No	Yes	12.0
Yes	Yes	No	Yes	No	No	Yes	Yes	8.7	0.0	No	No	Yes	70	Yes	Yes	No	n.a.
Yes	No	No	No	No	No	No	No	4.3	10.7	Yes	No	Yes	84	Yes	Yes	No	n.a.
Yes	Yes	No	Yes	No	No	Yes	Yes	4.3	21.3	Yes	Yes	Yes	98	Yes	Yes	No	n.a.
Yes	Yes	No	Yes	No	No	No	No	4.3	15.2	Yes	No	Yes	98	Yes	Yes	No	n.a.
Yes	No	No	No	No	Yes	Yes	No	8.7	15.9	Yes	Yes	Yes	126	Yes	Yes	No	18.0
Yes	Yes	No	Yes	No	No	No	Yes	17.3	4.3	Yes	Yes	Yes	112	Yes	Yes	Yes	6.0
Yes	No	No	No	No	No	No	No	4.3	8.7	No	Yes	Yes	270	Yes	Yes	Yes	12.0
Yes	No	No	Yes	Yes	No	Yes	Yes	5.8	8.9	No	No	Yes	98	Yes	Yes	No	n.a.
Yes	No	No	No	No	No	No	No	4.3	12.3	Yes	Yes	Yes	56	Yes	Yes	No	n.a.
Yes	No	No	Yes	No	No	No	No	6.7	17.2	No	No	Yes	60	Yes	Yes	No	n.a.
Yes	No	No	No	No	No	No	No	7.2	0.0	No	Yes	Yes	60	Yes	Yes	No	n.a.
Yes	Yes	No	Yes	No	No	Yes	Yes	4.3	9.3	No	No	Yes	98	Yes	Yes	No	n.a.
Yes	No	No	No	No	No	Yes	Yes	7.3	0.0	Yes	Yes	Yes	126	No	Yes	Yes	6.0
Yes	No	No	No	No	No	No	No	0.0	0.0	No	No	No	n.a. 98	n.a.	No	No	n.a.
Yes	Yes	No	Yes	No	No	Yes	Yes	4.3	6.1	No	Yes	Yes	98	Yes	Yes	No	n.a. 6.0
Yes	Yes Yes	No Yes	Yes Yes	No Yes	No No	Yes	No Yes	4.3 0.0	69.3	Yes No	Yes	Yes	84	Yes	Yes No	Yes	
Yes	Yes	Yes	Yes	Yes	No	Yes	Yes	0.0	22.0	No	Yes	Yes	84	Yes	No	No	n.a.
Yes	No	No	No	No	No	No	No	0.0	0.0	No	No	No	n.a.	n.a.	No	No	n.a.
Yes	Yes	No	Yes	No	Yes	Yes	No	8.7	15.0	No	Yes	Yes	126	Yes	Yes	Yes	9.0
Yes	No	No	No	No	No	No	No	4.3	4.3	No	No	Yes	120	Yes	Yes	Yes	9.0
Yes	No	No	No	No	Yes	No	No	4.3	6.9	Yes	Yes	Yes	45	Yes	Yes	Yes	12.0
Yes	Yes	Yes	Yes	Yes	Yes	Yes	Yes	7.2	13.5	Yes	Yes	Yes	98	Yes	No	No	36.0
Yes	Yes	No	Yes	No	No	No	No	4.3	33.2	No	No	Yes	60	Yes	No	No	n.a.
Yes	No	No	No	No	No	No	No	4.3	18.8	No	No	Yes	98	No	Yes	No	36.0
Yes	Yes	No	Yes	No	No	No	No	4.3	5.3	Yes	Yes	Yes	84	Yes	Yes	No	n.a.
Yes	Yes	Yes	Yes	Yes	No	Yes	Yes	4.3	22.9	No	No	Yes	52	Yes	No	No	n.a.
Yes	Yes	Yes	Yes	Yes	Yes	Yes	No	8.7	7.2	Yes	Yes	Yes	112	Yes	No	Yes	6.0
Yes	No	No	No	No	Yes	No	No	0.0	0.0	No	Yes	No	n.a.	No	Yes	No	n.a.

LABOR MARKET REGUI	LATION	DATA												
			Hiring						Wor	king ho	urs			
Economy	Fixed-term contracts prohibited for permanent tasks?	Maximum length of fixed-term contracts (months) ^a	Minimum wage for a cashier, age 19, with one year of work experience (US\$/month) ^b	Ratio of minimum wage to value added per worker	Maximum length of probationary period (months) ^c	Maximum number of working days per week	Premium for night work (% of hourly pay)	Premium for work on weekly rest day (% of hourly pay)	Premium for overtime work (% of hourly pay)	Restrictions on night work?	Whether non-pregnant and non-nursing women can work the same night hours as men	Restrictions on weekly holiday work?	Restrictions on overtime work?	Paid annual leave (working days) ^d
Nicaragua	No	No limit	227.3	0.9	1.0	6.0	0.0	100.0	100.0	Yes	Yes	Yes	Yes	30.0
Niger	Yes	48.0	52.6	0.8	6.0	6.0	37.5	0.0	10.0	No	Yes	No	No	22.0
Nigeria (Kano)	No	No limit	81.8	0.2	n.a.	6.0	0.0	0.0	0.0	No	Yes	No	No	6.0
Nigeria (Lagos)	No	No limit	81.8	0.2	n.a.	6.0	0.0	0.0	0.0	No	Yes	No	No	6.0
Norway	No	48.0	3,286.3	0.3	6.0	6.0	0.0	0.0	40.0	Yes	Yes	Yes	No	21.0
Oman ^h	No	No limit	845.3	0.5	3.0	5.0	50.0	100.0	25.0	Yes	No	No	Yes	22.0
Pakistan (Karachi)	Yes	9.0	129.8	0.6	3.0	6.0	0.0	100.0	100.0	Yes	No	Yes	No	14.0
Pakistan (Lahore)	Yes	9.0	129.8	0.6	3.0	6.0	0.0	100.0	100.0	Yes	No	Yes	No	14.0
Palau	No	No limit	693.5	0.5	n.a.	7.0	0.0	0.0	0.0	No	Yes	No	No	0.0
Panama	Yes	12.0	558.8	0.4	3.0	6.0	13.0	50.0	50.0	No	Yes	Yes	Yes	22.0
Papua New Guinea	No	No limit	213.0	0.6	n.a.	6.0	0.0	0.0	50.0	No	Yes	No	No	11.0
Paraguay	Yes	No limit	365.0	0.7	1.0	6.0	30.0	100.0	50.0	Yes	Yes	No	Yes	20.0
Peru	Yes	60.0	258.3	0.3	3.0	6.0	35.0	100.0	25.0	No	Yes	No	No	13.0
Philippines	No	No limit	293.5	0.6	6.0	6.0	10.0	30.0	25.0	No	Yes	No	No	5.0
Poland	No	33.0	540.2	0.4	3.0	5.5	20.0	100.0	50.0	No	Yes	No	No	22.0
Portugal	Yes	36.0	735.2	0.3	3.0	6.0	25.0	50.0	31.3	No	Yes	Yes	No	22.0
Puerto Rico (U.S.)	No	No limit	1,256.7	0.3	9.0	7.0	0.0	100.0	50.0	No	Yes	No	No	11.0
Qatar	No	No limit	0.0	0.0	6.0	6.0	0.0	0.0	25.0	Yes	Yes	No	Yes	22.0
Romania	Yes	60.0	365.7	0.3	3.0	5.0	25.0	100.0	75.0	No	Yes	No	No	20.0
Russian Federation (Moscow)	Yes	60.0	299.0	0.3	3.0	6.0	20.0	100.0	50.0	No	Yes	Yes	No	22.0
Russian Federation (St. Petersburg)	Yes	60.0	272.5	0.2	3.0	6.0	20.0	100.0	50.0	No	Yes	Yes	No	22.0
Rwanda	No	No limit	0.0	0.0	6.0	6.0	0.0	0.0	0.0	No	Yes	No	No	19.3
Samoa	No	No limit	207.6	0.4	3.0	6.0	0.0	0.0	50.0	No	Yes	No	No	10.0
San Marino	Yes	18.0	2,147.1	0.4	1.6	6.0	35.0	0.0	26.3	No	Yes	No	No	26.0
São Tomé and Príncipe	Yes	36.0	71.0	0.3	1.0	6.0	25.0	100.0	37.5	No	No	Yes	No	26.0
Saudi Arabia	No	48.0	0.0	0.0	3.0	6.0	0.0	50.0	50.0	No	No	Yes	No	23.3
Senegal	Yes	24.0	160.9	1.1	2.0	6.0	38.0	0.0	10.0	No	Yes	Yes	Yes	24.3
Serbia	Yes	24.0	212.0	0.3	6.0	6.0	26.0	110.0	26.0	No	Yes	No	No	20.0
Seychelles	No	No limit	575.5	0.3	6.0	6.0	0.0	100.0	50.0	No	Yes	No	No	21.0
Sierra Leone	Yes	No limit	84.5	1.1	6.0	5.5	15.0	100.0	50.0	No	Yes	No	No	23.0
Singapore	No	No limit	0.0	0.0	6.0	6.0	0.0	100.0	50.0	No	Yes	No	No	10.7

		F	Redunda	ncy rule:	s			Redun co					Job	quality			
Dismissal due to redundancy allowed by law?	Third-party notification if 1 worker is dismissed?	Third-party approval if 1 worker is dismissed?	Third-party notification if 9 workers are dismissed?	Third-party approval if 9 workers are dismissed?	Retraining or reassignment?	Priority rules for redundancies?	Priority rules for reemployment?	Notice period for redundancy dismissal (weeks of salary) ^d	Severance pay for redundancy dismissal (weeks of salary) ^d	Equal remuneration for work of equal value?	Gender non-discrimination in hiring?	Paid/unpaid maternity leave mandated by law? [†]	Minimum length of maternity leave (calendar days) ⁹	Receive 100% of wages on maternity leave?	Availability of five fully paid days of sick leave?	Whether an unemployment protection scheme exists after one year of employment	Minimum duration of contribution period (in months) for unemployment protection
Yes	No	No	No	No	No	No	No	0.0	14.9	No	Yes	Yes	84	Yes	No	No	n.a.
Yes	Yes	No	Yes	No	Yes	Yes	Yes	4.3	9.7	Yes	Yes	Yes	98	Yes	Yes	No	n.a.
Yes	No	No	Yes	No	No	Yes	No	3.2	0.0	No	No	Yes	84	No	Yes	No	n.a.
Yes	No	No	Yes	No	No	Yes	No	3.2	0.0	No	No	Yes	84	No	Yes	No	n.a.
Yes	No	No	No	No	Yes	Yes	Yes	8.7	0.0	Yes	Yes	Yes	343	No	Yes	Yes	0.0
No	n.a.	n.a.	n.a.	n.a.	n.a.	n.a.	n.a.	n.a.	n.a.	No	No	Yes	50	Yes	Yes	No	n.a.
Yes	No	No	No	No	No	Yes	Yes	4.3	22.9	No	No	Yes	84	Yes	Yes	No	n.a.
Yes	No	No	No	No	No	Yes	Yes	4.3	22.9	No	No	Yes	84	Yes	Yes	No	n.a.
Yes	No	No	No	No	No	No	No	0.0	0.0	No	No	No	n.a.	n.a.	No	No	n.a.
Yes	Yes	Yes	Yes	Yes	No	Yes	No	0.0	18.1	No	No	Yes	98	Yes	Yes	No	n.a.
Yes	No	No	No	No	No	No	No	3.3	9.2	No	No	Yes	0	n.a.	Yes	No	n.a.
Yes	Yes	Yes	Yes	Yes	No	No	Yes	10.8	18.6	Yes	No	Yes	126	No	Yes	No	n.a.
Yes	Yes	Yes	Yes	Yes	No	No	Yes	0.0	11.4	Yes	No	Yes	98	Yes	Yes	No	n.a.
Yes	Yes	No	Yes	No	No	Yes	No	4.3	23.1	Yes	No	Yes	60 140	Yes	No	No	n.a.
Yes	No	No	No	No	No	Yes	Yes	7.9	9.1	No	Yes	Yes	120	Yes	No	Yes	12.0 12.0
Yes	Yes No	No No	Yes No	No No	Yes No	No Yes	No Yes	0.0	0.0	Yes No	Yes Yes	Yes Yes	56	Yes Yes	No Yes	Yes Yes	6.0
Yes	No	No	No	No	No	No	No	7.2	16.0	No	No	Yes	50	Yes	Yes	No	n.a.
Yes	No	No	No	No	No	Yes	Yes	4.0	0.0	Yes	Yes	Yes	126	No	Yes	Yes	12.0
Yes	Yes	No	Yes	No	Yes	Yes	No	8.7	8.7	No	Yes	Yes	140	Yes	Yes	Yes	0.0
Yes	Yes	No	Yes	No	Yes	Yes	No	8.7	8.7	No	Yes	Yes	140	Yes	Yes	Yes	0.0
Yes	Yes	No	Yes	No	No	Yes	No	4.3	8.7	No	No	Yes	84	Yes	Yes	No	n.a.
Yes	No	No	No	No	No	No	No	3.3	0.0	Yes	No	Yes	28	Yes	Yes	No	n.a.
Yes	Yes	Yes	Yes	Yes	No	Yes	Yes	0.0	0.0	No	No	Yes	630	No	Yes	Yes	9.0
Yes	Yes	Yes	Yes	Yes	No	No	Yes	4.3	26.0	No	No	Yes	98	Yes	No	No	n.a.
Yes	No	No	No	No	No	No	No	8.6	15.2	No	No	Yes	70	Yes	Yes	Yes	12.0
Yes	Yes	No	Yes	No	No	Yes	Yes	4.3	10.5	No	No	Yes	98	Yes	Yes	No	n.a.
Yes	No	No	No	No	Yes	No	Yes	0.0	7.7	Yes	Yes	Yes	135	Yes	No	Yes	12.0
Yes	Yes	Yes	Yes	Yes	No	No	No	4.3	7.6	No	No	Yes	98	No	Yes	No	n.a.
Yes	Yes	No	Yes	No	Yes	Yes	Yes	13.0	62.5	No	No	Yes	84	Yes	Yes	No	n.a.
Yes	No	No	Yes	No	No	No	No	3.0	0.0	No	No	Yes	105	Yes	Yes	No	n.a.

LABOR MARKET REGUI	LATION	DATA												
			Hiring						Wor	king ho	ours			
Economy	Fixed-term contracts prohibited for permanent tasks?	Maximum length of fixed-term contracts (months) ^a	Minimum wage for a cashier, age 19, with one year of work experience (US\$/month) ^b	Ratio of minimum wage to value added per worker	Maximum length of probationary period (months) ^c	Maximum number of working days per week	Premium for night work (% of hourly pay)	Premium for work on weekly rest day (% of hourly pay)	Premium for overtime work (% of hourly pay)	Restrictions on night work?	Whether non-pregnant and non-nursing women can work the same night hours as men	Restrictions on weekly holiday work?	Restrictions on overtime work?	Paid annual leave (working days) ^d
Slovak Republic	No	24.0	502.1	0.3	3.0	6.0	20.0	0.0	25.0	No	Yes	No	No	25.0
Slovenia	Yes	24.0	919.8	0.3	6.0	6.0	75.0	100.0	30.0	No	Yes	No	No	22.0
Solomon Islands	No	No limit	114.5	0.4	n.a.	6.0	0.0	0.0	50.0	No	No	No	No	15.0
Somalia	No	No limit	0.0	0.0	n.a.	6.0	0.0	0.0	25.0	No	No	No	No	80.0
South Africa	Yes	No limit	285.5	0.4	n.a.	6.0	0.0	100.0	50.0	Yes	Yes	No	No	18.3
South Sudan	No	48.0	0.0	0.0	3.0	0.0	0.0	0.0	50.0	No	No	No	No	23.3
Spain	Yes	48.0	1,005.9	0.3	6.0	5.5	6.6	0.0	0.0	No	Yes	No	No	22.0
Sri Lanka	No	No limit	75.1	0.2	n.a.	5.5	0.0	0.0	50.0	Yes	No	No	No	14.0
St. Kitts and Nevis	No	No limit	563.3	0.3	3.0	0.0	0.0	0.0	50.0	No	Yes	No	No	14.0
St. Lucia	No	24.0	0.0	0.0	3.0	6.0	0.0	100.0	50.0	No	Yes	No	No	21.0
St. Vincent and the Grenadines	No	No limit	311.9	0.4	6.0	6.0	0.0	0.0	50.0	No	Yes	No	No	18.7
Sudan	No	48.0	67.1	0.2	3.0	6.0	0.0	0.0	50.0	No	No	No	No	23.3
Suriname	No	No limit	215.4	0.2	2.0	6.0	0.0	100.0	50.0	No	Yes	No	No	16.0
Swaziland	No	No limit	130.5	0.3	3.0	5.5	0.0	0.0	50.0	No	Yes	No	No	15.0
Sweden	No	24.0	0.0	0.0	6.0	5.5	0.0	0.0	0.0	No	Yes	Yes	No	25.0
Switzerland	No	120.0	0.0	0.0	3.0	6.0	25.0	50.0	25.0	Yes	Yes	Yes	No	20.0
Syrian Arab Republic	No	60.0	35.2	0.2	3.0	6.0	0.0	100.0	37.5	No	No	Yes	No	21.7
Taiwan, China	Yes	No limit	649.8	0.2	n.a.	6.0	0.0	100.0	33.0	No	Yes	No	No	12.7
Tajikistan	Yes	No limit	60.4	0.4	3.0	6.0	50.0	100.0	100.0	Yes	Yes	No	No	18.0
Tanzania	Yes	No limit	54.5	0.4	6.0	6.0	5.0	100.0	50.0	No	Yes	No	No	20.0
Thailand	Yes	No limit	229.4	0.3	0.0	6.0	0.0	0.0	50.0	No	Yes	No	No	6.0
Timor-Leste	Yes	36.0	115.0	0.4	1.0	6.0	25.0	100.0	50.0	No	Yes	Yes	No	12.0
Togo	Yes	48.0	92.0	1.1	2.0	6.0	0.0	0.0	20.0	No	Yes	No	No	30.0
Tonga ^h	No	No limit	0.0	0.0	n.a.	0.0	0.0	0.0	0.0	No	Yes	Yes	No	0.0
Trinidad and Tobago	No	No limit	411.9	0.2	n.a.	6.0	0.0	100.0	50.0	No	Yes	No	No	10.0
Tunisia	No	48.0	243.4	0.5	6.0	6.0	0.0	100.0	25.0	No	No	No	No	19.0
Turkey	Yes	No limit	616.3	0.4	2.0	6.0	0.0	100.0	50.0	Yes	No	No	No	18.0
Uganda	No	No limit	1.9	0.0	12.0	6.0	0.0	0.0	50.0	No	Yes	No	No	21.0
Ukraine	Yes	No limit	133.8	0.5	3.0	5.5	20.0	100.0	100.0	No	No	Yes	Yes	18.0
United Arab Emirates	No	No limit	0.0	0.0	6.0	6.0	0.0	50.0	25.0	No	No	Yes	No	26.0
United Kingdom	No	No limit	1,409.2	0.3	6.0	6.0	0.0	0.0	0.0	No	Yes	No	No	28.0

		ı	Redunda	ncy rule:	s			Redun co					Job	quality			
Dismissal due to redundancy allowed by law?	Third-party notification if 1 worker is dismissed?	Third-party approval if 1 worker is dismissed?	Third-party notification if 9 workers are dismissed?	Third-party approval if 9 workers are dismissed?	Retraining or reassignment?	Priority rules for redundancies?	Priority rules for reemployment?	Notice period for redundancy dismissal (weeks of salary) ^d	Severance pay for redundancy dismissal (weeks of salary) ^d	Equal remuneration for work of equal value?	Gender non-discrimination in hiring?	Paid/unpaid maternity leave mandated by law? [†]	Minimum length of maternity leave (calendar days) ⁹	Receive 100% of wages on maternity leave?	Availability of five fully paid days of sick leave?	Whether an unemployment protection scheme exists after one year of employment	Minimum duration of contribution period (in months) for unemployment protection
Yes	Yes	No	Yes	No	Yes	No	No	11.6	7.2	Yes	Yes	Yes	238	No	No	No	24.0
Yes	No	No	No	No	No	Yes	No	5.3	5.3	Yes	Yes	Yes	105	Yes	Yes	Yes	9.0
Yes	Yes	No	Yes	No	No	No	No	4.3	10.7	No	No	Yes	84	No	Yes	No	n.a.
Yes	No	No	No	No	No	No	No	4.3	23.1	No	No	Yes	98	No	No	No	n.a.
Yes	Yes	No	Yes	No	Yes	No	No	4.0	5.3	Yes	No	Yes	120	No	Yes	Yes	0.0
Yes	Yes	Yes	Yes	Yes	No	No	No	4.3	21.7	No	No	Yes	56	Yes	Yes	No	n.a.
Yes	Yes	No	Yes	No	No	No	No	2.1	15.2	Yes	No	Yes	112	Yes	No	Yes	12.0
Yes	Yes	Yes	Yes	Yes	No	No	No	4.3	54.2	No	No	Yes	84	Yes	Yes	No	n.a.
Yes	No	No	No	No	No	No	Yes	8.7	0.0	No	No	Yes	91	No	No	No	n.a.
Yes	Yes	No	Yes	No	No	No	No	3.7	9.3	Yes	Yes	Yes	91	No	Yes	No	n.a.
Yes	No	No	Yes	No	No	No	Yes	4.0	10.0	No	No	Yes	91	No	Yes	No	n.a.
Yes	Yes	Yes	Yes	Yes	No	No	No	4.3	21.7	No	No	Yes	56	Yes	Yes	No	n.a.
Yes	Yes	Yes	Yes	Yes	No	No	No	0.0	8.8	No	No	No	n.a.	n.a.	No	No	n.a.
Yes	No	No	Yes	No	No	Yes	No	5.9	8.7	No	No	Yes	14	Yes	Yes	No	n.a.
Yes	No	No	Yes	No	Yes	Yes	Yes	14.4	0.0	Yes	Yes	Yes	480	No	No	Yes	6.0
Yes	No	No	No	No	No	No	No	10.1	0.0	Yes	Yes	Yes	98	No	Yes	Yes	12.0
Yes	Yes	Yes	Yes	Yes	No	No	No	8.7	0.0	No	No	Yes	120	Yes	No	No	n.a.
Yes	Yes	No	Yes	No	Yes	No	Yes	3.8	11.6	Yes	Yes	Yes	56	Yes	No	Yes	12.0
Yes	Yes	No	Yes	No	Yes	Yes	No	8.7	13.0	Yes	Yes	Yes	140	Yes	No	No	18.0
Yes	Yes	Yes	Yes	Yes	No	No	Yes	4.0	5.3	Yes	Yes	Yes	84	Yes	Yes	No	n.a.
Yes	No	No	No	No	No	No	No	4.3	31.7	No	No	Yes	90	Yes	Yes	Yes	6.0
Yes	Yes	No	Yes	No	No	No	No	3.6	0.0	No	No	Yes	84	Yes	Yes	No	n.a.
Yes	Yes	No	Yes	No	No	Yes	Yes	4.3	8.8	Yes	Yes	Yes	98	Yes	Yes	No	n.a.
No	No	No	No	No	No	No	No	n.a.	n.a.	No	No	No	n.a.	n.a.	No	No	n.a.
Yes	No	No	Yes	No	No	No	No	6.4	14.1	No	Yes	Yes	98	Yes	Yes	No	n.a.
Yes	Yes	Yes	Yes	Yes	Yes	Yes	Yes	4.3	17.2	No	No	Yes	30	No	Yes	No	n.a.
Yes	No	No	No	No	No	No	Yes	6.7	23.1	Yes	Yes	Yes	112	No	Yes	Yes	6.0
Yes	No	No	No	No	No	No	No	8.7	0.0	Yes	No	Yes	84	Yes	Yes	No	n.a.
Yes	No	No	No	No	Yes	Yes	Yes	8.7	4.3	No	Yes	Yes	126	Yes	Yes	Yes	6.0
Yes	No	No	No	No	No	No	No	4.3	0.0	No	No	Yes	45	Yes	Yes	No	n.a.
Yes	No	No	No	No	No	No	No	5.3	4.0	Yes	Yes	Yes	14	No	No	Yes	0.0

LABOR MARKET REGU	LATION	DATA												
			Hiring						Wor	king ho	urs			
Economy	Fixed-term contracts prohibited for permanent tasks?	Maximum length of fixed-term contracts (months) ^a	Minimum wage for a cashier, age 19, with one year of work experience (US\$/month) ^b	Ratio of minimum wage to value added per worker	Maximum length of probationary period (months) ^c	Maximum number of working days per week	Premium for night work (% of hourly pay)	Premium for work on weekly rest day (% of hourly pay)	Premium for overtime work (% of hourly pay)	Restrictions on night work?	Whether non-pregnant and non-nursing women can work the same night hours as men	Restrictions on weekly holiday work?	Restrictions on overtime work?	Paid annual leave (working days) ^d
United States (Los Angeles)	No	No limit	1,762.1	0.2	n.a.	6.0	0.0	0.0	50.0	No	Yes	No	No	0.0
United States (New York City)	No	No limit	1,846.0	0.3	n.a.	6.0	0.0	0.0	50.0	No	Yes	No	No	0.0
Uruguay	No	No limit	628.1	0.3	n.a.	6.0	0.0	100.0	100.0	No	Yes	No	No	21.0
Uzbekistan	Yes	60.0	129.2	0.5	3.0	6.0	50.0	100.0	100.0	No	Yes	No	No	15.0
Vanuatu	No	No limit	271.5	0.7	6.0	6.0	0.0	50.0	25.0	No	No	No	No	17.0
Venezuela, RB ^h	Yes	24.0	1,217.0	6.0	1.0	5.0	30.0	50.0	50.0	Yes	Yes	Yes	No	19.3
Vietnam	No	72.0	168.4	0.7	1.0	6.0	30.0	0.0	50.0	No	Yes	No	No	13.0
West Bank and Gaza	No	24.0	371.3	0.8	6.0	6.0	0.0	150.0	50.0	Yes	No	Yes	No	12.0
Yemen, Rep.	No	No limit	75.7	0.5	6.0	6.0	15.0	100.0	50.0	No	No	No	No	30.0
Zambia	Yes	No limit	176.4	0.8	n.a.	6.0	4.3	100.0	50.0	No	Yes	No	No	24.0
Zimbabwe	No	No limit	304.5	2.2	3.0	6.0	0.0	0.0	50.0	No	Yes	No	No	22.0

- a. Including renewals.
- b. Economies for which 0.0 is shown have no minimum wage in the private sector.
- c. Some answers are not applicable (n.a.) for economies in which there is no statutory provision for a probationary period.
- d. Average for workers with 1, 5 and 10 years of tenure.
- e. Whether the law requires the employer to reassign or retrain a worker before making the worker redundant.
- f. If no maternity leave is mandated by law, parental leave is measured if applicable.
- g. The minimum number of days that legally have to be paid by the government, the employer or both.
- h. Some answers are not applicable (n.a.) for economies where dismissal due to redundancy is disallowed.
- i. Some answers are not applicable (n.a.) for economies that do not have an unemployment protection scheme.

The following data were collected jointly with the World Bank Group's Women, Business and the Law team:

- Can non-pregnant and non-nursing women work the same night hours as men?
- Equal remuneration for work of equal value?
- Gender non-discrimination in hiring?
- Paid/unpaid maternity leave mandated by law?
- Minimum length of maternity leave (calendar days)?
- Receive 100% of wages on maternity leave?

		F	Redunda	ncy rule:	s			Redun co					Job	quality			
Dismissal due to redundancy allowed by law?	Third-party notification if 1 worker is dismissed?	Third-party approval if 1 worker is dismissed?	Third-party notification if 9 workers are dismissed?	Third-party approval if 9 workers are dismissed?	Retraining or reassignment?	Priority rules for redundancies?	Priority rules for reemployment?	Notice period for redundancy dismissal (weeks of salary) ^d	Severance pay for redundancy dismissal (weeks of salary) ^d	Equal remuneration for work of equal value?	Gender non-discrimination in hiring?	Paid/unpaid maternity leave mandated by law? [†]	Minimum length of maternity leave (calendar days) ⁹	Receive 100% of wages on maternity leave?	Availability of five fully paid days of sick leave?	Whether an unemployment protection scheme exists after one year of employment	Minimum duration of contribution period (in months) for unemployment protection
Yes	No	No	No	No	No	No	No	0.0	0.0	No	Yes	Yes	0	n.a.	Yes	Yes	12.0
Yes	No	No	No	No	No	No	No	0.0	0.0	No	Yes	Yes	0	n.a.	Yes	Yes	6.0
Yes	No	No	No	No	No	No	No	0.0	20.8	No	Yes	Yes	98	Yes	No	Yes	6.0
Yes	No	No	Yes	No	Yes	Yes	No	8.7	8.7	No	No	Yes	126	Yes	Yes	Yes	0.0
Yes	No	No	No	No	No	No	No	9.3	23.1	No	No	Yes	84	No	Yes	No	n.a.
No	n.a.	n.a.	n.a.	n.a.	n.a.	n.a.	n.a.	n.a.	n.a.	No	Yes	Yes	182	Yes	Yes	Yes	12.0
Yes	No	No	Yes	Yes	Yes	No	No	0.0	24.6	Yes	Yes	Yes	180	Yes	Yes	Yes	12.0
Yes	Yes	No	Yes	No	No	No	No	4.3	23.1	No	No	Yes	84	Yes	Yes	No	n.a.
Yes	Yes	No	Yes	No	No	No	Yes	4.3	23.1	No	No	Yes	70	Yes	Yes	No	n.a.
Yes	Yes	No	Yes	No	No	No	No	4.3	46.2	Yes	Yes	Yes	84	Yes	Yes	No	n.a.
Yes	Yes	No	Yes	No	Yes	No	No	13.0	12.3	No	Yes	Yes	98	Yes	Yes	No	n.a.

Doing Business 2018



Acknowledgments

Data collection and analysis for Doing Business 2018 were conducted by a team led by Santiago Croci (Acting Manager, Doing Business) under the general direction of Rita Ramalho (Acting Director, Global Indicators Group, Development Economics). Overall guidance for the preparation of the report was provided by Shantayanan Devarajan (Senior Director, Development Economics) and Paul Romer (Senior Vice President and Chief Economist of the World Bank). The project was managed with the support of Adrian Gonzalez, Valentina Saltane and Hulya Ulku. Other team members included Nadine Abi Chakra, Ahmad AlKhuzam, Jean Arlet, Yuriy Valentinovich Avramov, Erica Bosio, Édgar Chávez, Maria Magdalena Chiquier, Cyriane Marie Coste, Baria Nabil Daye, Christian De la Medina Soto, Marie Lily Delion, Laura Diniz, Faiza El Fezzazi El Maziani, Imane Fahli, Cécile Ferro, Dorina Georgieva, Pelayo Gonzalez-Escalada Mena, Maksym lavorskyi, Nan Jiang, Herve Kaddoura, Klaus Adolfo Koch-Saldarriaga, Olena Koltko, Magdalini Konidari, Khrystyna Kushnir, Nicole Anouk Leger, Tiziana Londero, Silvia Carolina Lopez Rocha, Raman Maroz, Brendan Meighan, Margherita Mellone, Nuno Filipe Mendes Dos Santos, Frédéric Meunier, Joanna Nasr, Marie-Jeanne Ndiaye, Albert Nogués i Comas, Nadia Novik, Kennedy Oyugi Okoyo, Tigran Parvanyan, Esperanza Pastor Nuñez De Castro, Madwa-Nika Phanord-Cadet, Martin Andres Poveda Amarfil, María Antonia Quesada Gámez, Parvina Rakhimova, Morgann Courtney Reeves,

Anna Reva, Margarida Rodrigues, Julie Ryan, Jayashree Srinivasan, Mihaela Stangu, Erick Tjong, Camille Henri Vaillon, María Adelaida Vélez Posada, Jerry Wu, Yelizaveta Yanovich, Marilyne Florence Mafoboue Youbi, Inés Zabalbeitia Múgica, Philip Christopher Zager, Yasmin Zand, Mugiao Zhang and Geyi Zheng. Rami Abdulaziz Al Shaibani, Nyanya Browne, Melissa Bueno, Daniel De la Hormaza, Joseph El-Cassabgui, Francesca Ermice, Ismael Eduardo Wilson Franco Gonzales, Xu Han, Marcy Jagdeo Adekoya, Edison Jakurti, Zain Jarrar, Sarp Yanki Kalfa, Valeriya Khoroshun, Chung Myung Kim, Jamie Lee-Brown, Yousef Majzoub, Ahmed Medhat M Garoub, Marie Parent, Izabela Prager, Victoria Ryan, Egiimaa Tsolmonbaatar, Gergana Tsvetanova, Yarmi Jose Vidal Horscheck, Hong Jing Wang, David Weinstein, Anthony Paul Winszman, Xinyu Wu, Rongpeng Yang and Mohamed W. Zakaria assisted in the months before publication. Thomas Moullier and Keiko Sakoda contributed to the writing of the chapter on dealing with construction permits.

The online service of the *Doing Business* database is managed by Varun Doiphode, Fengsheng Huang, Manoj Mathew, Arun Chakravarthi Nageswaran, Kunal Patel, Kamalesh Sengaonkar, Bishal Raj Thakuri, Vinod Thottikkatu, and Hashim Zia. The *Doing Business 2018* outreach strategy is managed by Indira Chand, under the general direction of Phillip Jeremy Hay with support from World Bank Group communications colleagues around the world.

The team is grateful for the valuable comments provided by colleagues, both within and outside the World Bank Group, and for the guidance provided by World Bank Group Executive Directors. The team would especially like to acknowledge the comments and guidance of Gabi George Afram, Miah Rahmat Ali, Ashani Chanuka Alles, Amjad Bashir, Karim Ouled Belayachi, Eugene Bempon, Lilia Burunciuc, Cesar Calderon, Mierta Capaul, Efrem Zephnath Chilima, Ted Haoquan Chu, Amila Indeewari Dahanayake, Fernando Dancausa, Annette Dixon, Simeon Djankov, Christian Eigen-Zucchi, Jorge Familiar Calderon, Manuela V. Ferro, Alvaro Gonzalez, Cemile Hacibeyoglu, Lucia Hanmer, Caroline Heider, Andras Horvai, Joyce Antoine Ibrahim, Jane Jamieson, Aphichoke Kotikula, Aart Kraay, Esperanza Lasagabaster, Yue Li, John Litwack, Gladys Lopez-Acevedo, William F. Maloney, Trimor Mici, Mamo Esmelealem Mihretu, Andrei Mikhnev, Ashish Narain, Claudia Nassif, Tatiana Nenova, Juri Oka, Sandie Okoro, Alice Ouedraogo, Madalina Papahagi, Samuel Pienkangura, Martin Rama, M. Masrur Reaz, Massimiliano Santini, Jaehyang So, Sylvia Solf, The Corporate Registers Forum, Moussa Traore, Yvonne M. Tsikata, Linda Van Gelder, Carlos Alberto Vegh Gramont, Julien Vilquin, John Wille, Ali Zafa and Albert G. Zeufack.

The paying taxes project was conducted in collaboration with PwC, led by Stef van Weeghel.

Bronwen Brown edited the manuscript. Corporate Visions, Inc. designed the report and the graphs. Doing Business would not be possible without the expertise and generous input of a network of more than 13,000 local partners, including legal experts, business consultants, accountants, freight forwarders, government officials and other professionals routinely administering or advising on the relevant legal and regulatory requirements in the 190 economies covered. Contact details for local partners are available on the *Doing Business* website at http://www.doingbusiness.org.

The names of the local partners wishing to be acknowledged individually are listed below. The global and regional contributors listed are firms that have completed multiple questionnaires in their various offices around the world.

GLOBAL CONTRIBUTORS

ADVOCATES FOR INTERNATIONAL DEVELOPMENT

AMERICAN BAR ASSOCIATION, SECTION OF INTERNATIONAL LAW

BAKER & MCKENZIE

RDO

DELOITTE

DENTONS

DI A PIPER

FIABCI, THE INTERNATIONAL REAL ESTATE FEDERATION

GRANT THORNTON

GRATA INTERNATIONAL

IUS LABORIS - ALLIANCE OF LABOR, EMPLOYMENT,

BENEFITS AND PENSIONS LAW FIRMS

LAW SOCIETY OF ENGLAND AND WALES

LEX MUNDI, ASSOCIATION OF INDEPENDENT LAW FIRMS

PWC1

REED SMITH LLP

RUSSELL BEDFORD INTERNATIONAL

WHITE & CASE

REGIONAL CONTRIBUTORS

A.P. MOLLER - MAERSK GROUP

AL TAMIMI & COMPANY

ARIAS LAW

ASHURST LLP

ASSOCIATION OF CONSUMER CREDIT INFORMATION SUPPLIERS (ACCIS)

BOGA & ASSOCIATES

CENTIL LAW

DFDL

ENSAFRICA

EVERSHEDS SUTHERLAND

GARCÍA & BODÁN

IOHN W FFOOKS & CO

I FXINCORP

MAYER BROWN

SCHOENHERR

SORAINEN

TALAL ABU-GHAZALEH LEGAL (TAG-LEGAL)

TRANSUNION INTERNATIONAL

VDA - VIEIRA DE ALMEIDA & ASSOCIADOS

ALBANIA

WOLF THEISS Aniola Aliai

OPTIMA LEGAL AND FINANCIAL

Sabina Baboci

Artur Asllani **TONUCCI & PARTNERS**

Artan Babaramo GENERAL

KALO & ASSOCIATES Eglantina Bakiu Lala BITRI & BAKIU LAW FIRM

Ledia Beçi HOXHA, MEMI & HOXHA

Renis Bega HOXHA, MEMI & HOXHA

Boiken Bendo BENDO LAW, ADVOCATES

& LEGAL CONSULTANTS

Jona Bica EY

Artan Bozo

BOZO & ASSOCIATES LAW

Niazuela Braholli **GJIKA & ASSOCIATES**

Irma Cacaj BOGA & ASSOCIATES

Doris Carcani ALBANIAN ENERGY

REGULATOR (ERE) Megi Caushi **AVANNTIVE CONSULTING**

Rozana Çelmeta GENERAL DIRECTORATE OF TAXATION

Ilir Daci OPTIMA LEGAL AND FINANCIAL

Besnik Duraj DRAKOPOULOS LAW FIRM

Ana Dylgjeri BANK OF ALBANIA

Sokol Elmazaj **BOGA & ASSOCIATES**

Dorina Fezollari AVANNTIVE CONSULTING SH.P.K.

Lorena Gega

PRICEWATERHOUSECOOPERS AUDIT SH.P.K.

Enida Gerxholli REGISTRY OF SECURITY PLEDGES

Gjergji Gjika GIIKA & ASSOCIATES Valbona Gjonçari **ROGA & ASSOCIATES** Shirli Gorenca

KALO & ASSOCIATES

Bojana Hajdini DRAKOPOULOS LAW FIRM

TONUCCI & PARTNERS

Ergys Hasani GJIKA & ASSOCIATES

Shpati Hoxha НОХНА, МЕМІ & НОХНА

Elira Hroni KALO & ASSOCIATES

Evis Jani

GJIKA & ASSOCIATES

Brunilda Jegeni REGISTRY OF SECURITY **PLEDGES**

Ilir Johollari НОХНА, МЕМІ & НОХНА

Bledar Kabashi MINISTRY OF JUSTICE Neritan Kallfa

TONUCCI & PARTNERS Miranda Kapllani

BENIMPEX & CO. Olta Kaziai

AVANNTIVE CONSULTING

Migena Kolonja BOGA & ASSOCIATES

Rudi Laze **BOZO & ASSOCIATES** LAW FIRM

Gilda Lika

Arbër Hoshi

Rezarta Matai

BENDO LAW, ADVOCATES & LEGAL CONSULTANTS

Petraq Lika OSHEE (OPERATORI I SHPERNDARJES SE ENERGJISE ELEKTRIKE)

OPTIMA LEGAL AND FINANCIAL Tetis Lubonia MINISTRY OF JUSTICE

TIRANA DISTRICT COURT

Andi Memi НОХНА, МЕМІ & НОХНА

Eglon Metalia

Naim Mete GENERAL DIRECTORATE OF TAXATION

Aigest Milo KALO & ASSOCIATES Orgita Milo BOGA & ASSOCIATES

^{1. &}quot;PwC" refers to the network of member firms of PricewaterhouseCoopers International Limited (PwCIL), or, as the context requires, individual member firms of the PwC network. Each member firm is a separate legal entity and does not act as agent of PwCIL or any other member firm. PwCIL does not provide any services to clients. PwCIL is not responsible or liable for the acts or omissions of any of its member firms nor can it control the exercise of their professional judgment or bind them in any way. No member firm is responsible or liable for the acts or omissions of any other member firm nor can it control the exercise of another member firm's professional judgment or bind another member firm or PwCIL in any way.

Eno Muja BOGA & ASSOCIATES

Kristo Myridinas PRICEWATERHOUSECOOPERS AUDIT SH.P.K.

Gjergji Nestor GENERAL DIRECTORATE OF TAXATION

Dorina Nika

Albulen Pano
PRICEWATERHOUSECOOPERS
AUDIT SH.P.K.

Loreta Peci PRICEWATERHOUSECOOPERS AUDIT SH.P.K.

Ardjana Shehi KALO & ASSOCIATES

Enian Sina GENERAL DIRECTORATE OF TAXATION

Ketrin Topçiu BOZO & ASSOCIATES LAW FIRM

Anora Topi GENERAL DIRECTORATE OF TAXATION

Bruno Turabi BOGA & ASSOCIATES

Alketa Uruçi BOGA & ASSOCIATES

Gerhard Velaj BOGA & ASSOCIATES

Flavia Xhafo
KALO & ASSOCIATES

Donald Xhelili FIRST COURT OF TIRANA

Evis Zaja

OPTIMA LEGAL

AND FINANCIAL
Enida Zeneli
BOZO & ASSOCIATES

LAW FIRM

Lareda Zenunaj

GJIKA & ASSOCIATES

ALGERIA

CABINET MOHAMMED TAHAR BENABID

TRANSIT SAIDJI

Amel Aiad ACCOUNTANT

Mohamed Nadir Aissani

Salima Aloui LAW FIRM GOUSSANEM & ALOUI

Arab Aoudj CABINET D'AUDIT ET DE CONTRÔLE DES COMPTES

Djelloul Aouidette UNION NATIONALE DES TRANSITAIRES ET COMMISSIONNAIRES ALGÉRIENS (UNTCA)

Mohamed Atbi ETUDE NOTARIALE MOHAMED ATBI

Hind Belhachmi

LPA-CGR AVOCATS

Abdelouahab Benali TRANSIT MOUHOUB KAMAL

Othmane Benali

Adnane Bouchaib
BOUCHAIB LAW FIRM
Hamid Boughenou

BECOME SCP
Rachida Boughenou

BECOME SCP

Hafida Bounefrat

ACCOUNTANT

Merouane Chabane SOCIÉTÉ DE DISTRIBUTION DE L'ELECTRICITÉ ET DU GAZ D'ALGER (SDA)

Djamel Chorfi Said Dib

Said Dib BANQUE D'ALGÉRIE

Ahmed Djouadi LAW FIRM HADJ-HAMOU & DJOUADI - ASSOCIATE OFFICE OF DENTONS

Mourad El Besseghi CABINET EL BESSEGHI

Hamil Faidi STUDIO A

Mohamed Lahbib Goubi BANOUE D'ALGÉRIE

Khaled Goussanem

LAW FIRM GOUSSANEM

& ALOUI

Mohamed El-Amine Haddad CABINET DE MAÎTRE AMINE HADDAD

Samir Hamouda CABINET D'AVOCATS SAMIR HAMOUDA

Halim Karabadji SOCIÉTÉ DE DISTRIBUTION DE L'ELECTRICITÉ ET DU GAZ D'ALGER (SDA)

Abdelmalek Kherbachene BOUCHEMLA LANOUAR & ASSOCIÉS

Farouk Lakli

Mohamed Lanouar BOUCHEMLA LANOUAR & ASSOCIÉS

Walid Laouar CABINET LAOUAR

Vincent Lunel
DS AVOCATS

Harous Madjid PWC ALGERIA

Sid-Ahmed Mekerba GHELLAL & MEKERBA

Mohamed Mokrane MINISTÈRE DES FINANCES -DIRECTION GÉNÉRALE DU DOMAINE NATIONAL

Hamid Ould Hocine STUDIO A

Malika Redouani PWC ALGERIA

Lazhar Sahbani PWC ALGERIA

Mourad Seghir BENNANI & ASSOCIÉS LLP

Madiha Silini LPA-CGR AVOCATS

Rabah Tafighoult

CABINET TAFIGHOULT

Redouane Tazerouti MICHEL HUREL ALGERIE SARL

Hachemi Yanat ACCOUNTANT Hakim Zerbout
MICHEL HUREL ALGERIE SARL

ANGOLA

Luís Andrade PWC ANGOLA

Sika Awoonor GLOBAL CHOICE ANGOLA LDA

Jeanine Batalha Ferreira PWC PORTUGAL

Pedro Bequengue CÂMARA DOS DESPACHANTES OFICIAIS DE ANGOLA

Edvaldo Cahombo GUICHÉ ÚNICO DE EMPRESA

Guilherme Carreira EDIFER ANGOLA

Luis Filipe Carvalho ADCA LAW FIRM, MEMBER OF DLA PIPER AFRICA GROUP

Jaime Carvalho Esteves PWC PORTUGAL

Irineu Chingala LOURDES CAPOSSO FERNANDES & ASSOCIADOS (LCF)

Nelson Couto-Cabral 3C INTERNATIONAL

Inês Barbosa Cunha PWC PORTUGAL

Alwin Leon Das FAMS TRANSITÁRIOS LDA

Patricia Dias AVM ADVOGADOS

Fernando F. Bastos FBL ADVOGADOS

Lourdes Caposso Fernandes LOURDES CAPOSSO FERNANDES & ASSOCIADOS

João Fialho VDA - VIEIRA DE ALMEIDA & ASSOCIADOS

Marcelino Franco GUICHÉ ÚNICO DE EMPRESA

Luís Fraústo Varona ABREU ADVOGADOS

Marilia Frias VDA - VIEIRA DE ALMEIDA & ASSOCIADOS

Alberto Galhardo Simões MIRANDA & ASSOCIADOS

Paulo Lobo ABREU CARGA E TRÂNSITOS, LDA - ANGOLA

Dilma Lopes FBL ADVOGADOS

Chindalena Lourenço FÁTIMA FREITAS ADVOGADOS

António Manuel da Silva INSTITUTO REGULADOR DOS SERVIÇOS DE ELECTRICIDADE E ÁGUAS (IRSEA)

Arcelio Matias ARCÉLIO INÁCIO DE ALMEIDA MATIAS – ARDJA-PRESTAÇÃO DE SERVIÇOS E CONSULTORIA, LDA

Antonio Morgado GUICHÉ ÚNICO DE EMPRESA

Marcos Neto

BANCO NACIONAL DE ANGOLA Henrique Nogueira Nunes ALBUQUERQUE & ASSOCIADOS

Janota Nzogi ENERGY AND WATER MINISTRY Joana Pacheco
ANGOLA COUNSEL

Júlio Pascoal ENDE-EP

Antonio Pereira *EY*

Joaquim Piedade UNICARGAS

Djamila Pinto de Andrade LEAD ADVOGADOS

André Miguel Pitéu TRANSITEX ANGOLA

Laurinda Prazeres Cardoso LEAD ADVOGADOS

José Quarta INSTITUTO REGULADOR DOS SERVIÇOS DE ELECTRICIDADE E ÁGUAS (IRSEA)

Gonçalo Antunes Rita BANCO NACIONAL DE ANGOLA

Sandra Saraiva GABINETE LEGAL ANGOLA – ADVOGADOS

Bruno Serejo ELA – EXPERT LEGAL ASSISTANCE

Dinamukueno Lukie Sérgio OLICARGO ANGOLA SA

Tatiana Serrão FBL ADVOGADOS Gervasio Simao GEPLI ANGOLA

Hugo Sipitali ANGOLA COUNSEL

Beatriz Calcida Soares Catumbela

Daniela Tavares Nunes ABREU ADVOGADOS

Elsa Tchicanha GABINETE LEGAL ANGOLA – ADVOGADOS

Renata Valenti

GABINETE LEGAL

ANGOLA – ADVOGADOS

Ricardo Veloso PWC ANGOLA

António Vicente Marques AVM ADVOGADOS

Orlanda Vuite ADCA LAW FIRM, MEMBER OF DLA PIPER AFRICA GROUP

ANTIGUA AND BARBUDA

ANTIGUA & BARBUDA INTELLECTUAL PROPERTY & COMMERCE OFFICE (ABIPCO)

MINISTRY OF LABOR

Aisha Caleb MINISTRY OF INFORMATION, BROADCASTING, TELECOMMUNICATIONS AND INFORMATION TECHNOLOGY - CUSTOMS AND EXCISE DIVISION

Neil Coates GRANT THORNTON

Nkosi Cochrane DEVELOPMENT CONTROL AUTHORITY

Gilbert Findlay

ANTIGUA PUBLIC UTILITIES

AUTHORITY (APUA)

Colin John Jenkins ROBERTS CONSTRUCTION & ENGINEERING CO. LTD. Hugh C. Marshall MARSHALL & CO.

Gloria Martin FRANCIS TRADING AGENCY LIMITED

David Matthias ANTIGUA BARBUDA SOCIAL SECURITY BOARD

Septimus A. Rhudd
RHUDD & ASSOCIATES

Stedroy Roache ANTIGUA PUBLIC UTILITIES AUTHORITY (APUA)

Andrea Roberts ROBERTS & CO.

Safiya Roberts ROBERTS & CO.

Megan Samuel-Fields SAMUEL FIELDS CONSULTING GROUP LTD.

Sharon Simmons

Owren Smith
DEVELOPMENT CONTROL
AUTHORITY

Eleanor R. Solomon

Frederick Southwell
DEVELOPMENT CONTROL
AUTHORITY

Arthur Thomas THOMAS, JOHN & CO.

Marietta Warren

ARGENTINA

PFTROBRAS

Lucas Abal RIVERA & ASOCIADOS

Ignacio Acedo

ĞONZALEZ & FERRARO MILA Cecilia Andrea Acosta MBB BALADO BEVILACQUA

ABOGADOS Pablo J. Alliani ALLIANI & BRUZZON

Jose María Allonca ALLONCA ABOGADOS LEGAL & BUSINESS CONSULTING

Marina Altieri
DE DIOS & GOYENA
ABOGADOS CONSULTORES

Ignacio E. Aramburu

Sebastian Ariel Uberti

CITY OF BUENOS AIRES
Ariadna Artopoulos
M. & M. BOMCHII

María Fernanda Arturi CENTRAL BANK OF ARGENTINA

Mercedes Balado Bevilacqua MBB BALADO BEVILACQUA AROGADOS

Vanesa Balda VITALE, MANOFE & FEILBOGEN

Gonzalo Carlos Ballester
J.P. O'FARRELL ABOGADOS

Maria Laura Barbosa ZANG, BERGEL & VIÑES ABOGADOS

Federico Martín Basile

Néstor J. Belgrano M. & M. BOMCHIL Pilar Etcheverry Boneo MARVAL, O'FARRELL & MAIRAL, MEMBER OF LEX MUNDI

Ignacio Fernández Borzese LUNA REQUENA & FERNÁNDEZ BORZESE TAX LAW FIRM

Fernando L. Brunelli ALLIANI & BRUZZON

Damián Burgio SALAVERRI, DELLATORRE, BURGIO & WETZLER MALBRÁN

Eduardo Bustamante ESTUDIO MOLTEDO

Adriana Paola Caballero WIENER SOTO CAPARRÓS

Federico Carenzo

LEONHARDT & DIETL

Gabriela Carissimo ALFARO ABOGADOS

Mariano E. Carricart BADENI, CANTILO, LAPLACETTE & CARRICART

Luciano Cativa LUNA REQUENA & FERNÁNDEZ BORZESE TAX LAW FIRM

Ma. Cecilia Herrero de Pratesi REGISTRO DE LA PROPIEDAD INMUEBLE DE LA CAPITAL FEDERAL

Hector Osvaldo Chomer JUZGADO DE PRIMERA INSTANCIA EN LO COMERCIAL

Agustín Comastri

Roberto O. Condoleo RCBM AUDITORES Y CONSULTORES TRIBUTARIOS

Julio Condomí Alcorta

Roberto H. Crouzel ESTUDIO BECCAR VARELA

Gabriel de Albadalejo ECOVIS ARGENTINA RAMOGNINO, DE ALBALADEJO & ASOCIADOS SC

Oscar Alberto del Río CENTRAL BANK OF ARGENTINA

Noelia Aldana Di Stéfano J.P. O'FARRELL ABOGADOS

Analía Verónica Durán MBB BALADO BEVILACQUA ABOGADOS

Dana Eizner SEVERGNINI, ROBIOLA, GRINBERG & TOMBEUR

Daniel Fernandez de la Torre CONSULTORES SRL

Sonia Ferrari CONSULTORES SRL

Pablo Ferraro Mila GONZALEZ & FERRARO MILA

Diego M. Fissore G. BREUER

María Victoria Funes M. & M. BOMCHIL

Ignacio Funes de Rioja FUNES DE RIOJA & ASOCIADOS, MEMBER OF IUS LABORIS

Eduardo Galleazzi

Alfredo Garcia Samartino

Martín Gastaldi ESTUDIO BECCAR VARELA Javier M. Gattó Bicain CANDIOTI GATTO BICAIN & OCANTOS

Juan José Glusman PWC ARGENTINA

Gonzalo María Gros J.P. O'FARRELL ABOGADOS

Eduardo Guglielmini MINISTRY OF ENERGY AND MINING

Sandra S. Guillan
DE DIOS & GOYENA
ABOGADOS CONSULTORES

Federico Guillermo Absi G. BREUER

Carlos Hernandez CONSULTORES SRL

Gabriela Hidalgo

Fabián Hilal CASELLA & HILAL ABOGADOS

Mailen Hilen Rico ESTUDIO MOLTEDO

Daniel Intile RUSSELL BEDFORD ARGENTINA - MEMBER OF RUSSELL BEDFORD INTERNATIONAL

Andrea Junquera CANDIOTI GATTO BICAIN & OCANTOS

Federico Leonhardt LEONHARDT, DIETL, GRAF & VON DER FECHT

Francisco Lobos LLERENA & ASOCIADOS ABOGADOS

Pilar Lodewyckx Hardy ESTUDIO BECCAR VARELA

Juan Manuel Magadan PWC ARGENTINA

Tomas Martinez Casas LLERENA & ASOCIADOS ABOGADOS

Andrés May SECRETARÍA GENERAL DEL GOBIERNO DE LA CIUDAD DE RUENOS AIRES

Pedro Mazer ALFARO ABOGADOS

Julián Melis CANDIOTI GATTO BICAIN & OCANTOS

María Fernanda Mierez ESTUDIO BECCAR VARELA

Diego Minerva MITRANI CABALLERO OJAM & RUIZ MORENO

Jorge Miranda CLIPPERS SA

Ino Mosse CONSTRUIMOS

Miguel P. Murray MURRAY, ANGUILLESI, GUYOT, ROSSI & SIRITO DE ZAVALÍA

Pedro Nicholson
ESTUDIO BECCAR VARELA

Luciano José Nístico J.P. O'FARRELL ABOGADOS

Alfredo Miguel O'Farrell MARVAL, O'FARRELL & MAIRAL, MEMBER OF LEX MUNDI

Matías Olcese HOLT ABOGADOS Laura Piedrahita Abella RIVERA & ASOCIADOS

Segundo Pinto LLERENA & ASOCIADOS ABOGADOS

Alejandro Poletto ESTUDIO BECCAR VARELA

Gustavo M. Prestipino INEC INGENIERIA ELECTRICA SA

María Clara Pujol WIENER SOTO CAPARRÓS

Julio R. Martinez MITRANI CABALLERO OJAM & RUIZ MORENO

Rafael Ramognino ECOVIS ARGENTINA RAMOGNINO, DE ALBALADEJO & ASOCIADOS SC

Natalia Rauchberger MITRANI CABALLERO OJAM & RUIZ MORENO

Federico José Reibestein REIBESTEIN & ASOCIADOS

Juan Manuel Reyes Santa Cruz PLANOSNET.COM CONSULTORIA MUNICIPAL

Julio Cesar Rivera
RIVERA & ASOCIADOS

Matías Rivera SALAVERRI, DELLATORRE, BURGIO & WETZLER MALBRÁN

Sebastián Rodrigo ALFARO ABOGADOS

Ignacio Rodriguez PWC ARGENTINA

Juan Ignacio Ruiz *ALFARO ABOGADOS*

Diego Salaverri SALAVERRI, DELLATORRE, BURGIO & WETZLER MALBRÁN

Luz María Salomón J.P. O'FARRELL ABOGADOS

Juan Martin Salvadores de Arzuaga DE DIOS & GOYENA ABOGADOS CONSULTORES

Gonzalo J. Sanchez SANCHEZ, LUPI & ASOCIADOS

Ramiro Santurio LEONHARDT, DIETL, GRAF & VON DER FECHT

Mariela Alejandra Sas M. & M. BOMCHIL

Enrique Schinelli LEONHARDT, DIETL, GRAF & VON DER FECHT

Carolina Serra
ESTUDIO BECCAR VARELA

Maria Shakespear

ESTUDIO BECCAR VARELA Osvaldo Solari Costa INTERNATIONAL UNION

OF NOTARIES

Federico Sosa ESTUDIO BECCAR VARELA

Maria Florencia Sota Vazquez ALFARO ABOGADOS

Pablo Staszewski STASZEWSKI & ASSOCIATES

Ricardo Tavieres PWC ARGENTINA María Paula Terrel HOLT ABOGADOS Adolfo Tombolini RUSSELL BEDFORD ARGENTINA - MEMBER OF RUSSELL BEDFORD INTERNATIONAL

Valentina Toquier M. & M. BOMCHIL

María Paola Trigiani ALFARO ABOGADOS María Victoria Tuculet

M. & M. BOMCHIL Gonzalo Ugarte

BARBOSA ABOGADOS Emilio Beccar Varela ESTUDIO BECCAR VARELA

Abraham Viera PLANOSNET. COM CONSULTORIA MUNICIPAL

Eduardo J. Viñales FUNES DE RIOJA & ASOCIADOS, MEMBER OF IUS LABORIS

Germán Wetzler Malbrán SALAVERRI, DELLATORRE, BURGIO & WETZLER MALBRÁN

Roberto Wiman GREEN INGENIERÍA

Joaquín Emilio Zappa J.P. O'FARRELL ABOGADOS

ARMENIA

THE STATE COMMITTEE OF REAL PROPERTY CADASTRE OF THE GOVERNMENT OF THE REPUBLIC OF ARMENIA

Mher Aghabekyan YEREVAN MUNICIPALITY

Sergey Aghinyan PUBLIC SERVICES REGULATORY COMMISSION OF ARMENIA

Mike Ahern PWC

Amalia Artemyan
PARADIGMA ARMENIA CJSC

Zaruhi Arzuamnyan LEGELATA

Hayk Asatryan YEREVAN MUNICIPALITY

Ella Atoyan PWC ARMENIA

Gayane Babayan

AVENUE CONSULTING GROUP

Anushik Baghdasaryan
AVENUE CONSULTING GROUP

Artur Buduryan LEGELATA

Hovhannes Chamsaryan

AVENUE CONSULTING GROUP

Aharon Chilingaryan PARADIGMA ARMENIA CJSC

Arsen Chitchyan THE COLLEGIUM OF BUSINESS-MANAGERS BANKRUPTCY - SRO

Azat Dunamalyan ARSHINBANK CJSC Aikanush Edigaryan TRANS-ALLIANCE

Shoghik Gharibyan KPMG

Mihran Grigoryan

AVENUE CONSULTING GROUP

Tigran Grigoryan

AVENUE CONSULTING GROUP

Alla Hakhnazaryan

Anahit Hakhumyan MINISTRY OF URBAN DEVELOPMENT

Gevorg Hakobyan
ELAWPHANT LAW FIRM

Andranik Harutyunyan ELECTRIC NETWORKS OF ARMENIA

Hasmik Harutyunyan PWC ARMENIA

Artak Hovakimyan BIG ENERGO LLC

Izabela Hovhannisyan

Mariam Hovsepyan TER-TACHATYAN LEGAL AND BUSINESS CONSULTING

Angela Hovshannisyan TER-TACHATYAN LEGAL AND BUSINESS CONSULTING

Vahe G. Kakoyan

Anna Karapetyan MINISTRY OF JUSTICE

Andranik Kasaryan YEREVAN MUNICIPALITY

David Khachatryan

AVENUE CONSULTING GROUP

Georgi Khachatryan

AVENUE CONSULTING GROUP

Rafik Khachatryan

Vigen Khachatryan

AVENUE CONSULTING GROUP

Stanislav Kolesnikov ELECTRIC NETWORKS OF ARMENIA

Hayk Mamajanyan ARLEX INTERNATIONAL CJSC

Gor Margaryan LEGELATA

Nshan Martirosyan MINISTRY OF URBAN DEVELOPMENT

Lilit Matevosyan PWC ARMENIA

Nshan Matevosyan ARLEX INTERNATIONAL CJSC

Armen Melkumyan
FIDELITY CONSULTING CJSC

Rajiv Nagri GLOBALINK LOGISTICS GROUP

Narine Nersisyan PWC ARMENIA

Shavarsh Petakchyan

Naira Petrosyan PARADIGMA ARMENIA CJSC

URBANLAB YEREVAN Suren Petrosyan

SP CONSULTING LLC Hayk Pogosyan ARSARQTEX LLC

Sarhat Petrosvan

Nare Sahakyan ARSHINBANK CJSC

Thomas Samuelian
ARLEX INTERNATIONAL CJSC

Gor Shahbazyan PWC ARMENIA

Ruben Shakhmuradyan COMFORT R&V

Aleksey Sukoyan
COURT OF FIRST INSTANCE

Hakob Tadevosyan GRANT THORNTON LLP

Anoush Ter-Vardanyan

AVENUE CONSULTING GROUP

Liana Yordanyan TER-TACHATYAN LEGAL AND BUSINESS CONSULTING

Aram Zakaryan ACRA CREDIT BUREAU

AUSTRALIA

HILL SHIRE CITY COUNCIL
TREASURY OF AUSTRALIA

Paul Agnew

MCKAYS LAWYERS
Irene Argeres

WHITE & CASE AUSTRALIA

Mariam Azzo CLAYTON UTZ, MEMBER OF LEX MUNDI

Harold Bolitho
KING & WOOD MALLESONS

Lynda Brumm PWC AUSTRALIA

Andrea Castle WHITE & CASE AUSTRALIA

Amanda Coneyworth FERRIER HODGSON MH SDN BHD

Fiona Curl WHITE & CASE AUSTRALIA

Mark Dalby OFFICE OF STATE REVENUE, NSW TREASURY

Stephen Davis
NEXIA AUSTRALIA

Kristy Dixon MARQUE LAWYERS

Paul Evans MCKAYS LAWYERS

Philip Harvey
KING & WOOD MALLESONS

Stephen Jauncey HENRY DAVIS YORK

Morgan Kelly FERRIER HODGSON MH SDN BHD

Felicia Lal MARQUE LAWYERS

Melanie Lam CAMPHIN BOSTON - MEMBER OF RUSSELL BEDFORD INTERNATIONAL

John Martin THOMSON GEER

Mitchell Mathas NORTON ROSE FULBRIGHT

Nicholas Mavrakis CLAYTON UTZ, MEMBER OF LEX MUNDI

Aaron McKenzie MARQUE LAWYERS

Patricia Muscat
PWC AUSTRALIA

Mia Rafa MCKAYS I AWYERS

Dean Schiller
FAYMAN INTERNATIONAL

PTY. LTD.

Ruwan Senanayake Jeremy Shelley ATTORNEY-GENERAL'S DEPARTMENT Amy Stiles NSW OFFICE OF THE REGISTRAR GENERAL

Damian Sturzaker
MAROUE LAWYERS

Simon Truskett
CLAYTON UTZ, MEMBER
OF LEX MUNDI

Cameron Watson
WHITE & CASE AUSTRALIA

Bruce Whittaker ASHURST LLP Kellie Woodward

MCKAYS LAWYERS

Amanda Wu ASHURST LLP

AUSTRIA

MINISTRY FOR SCIENCE, RESEARCH AND ECONOMY

Thomas Bareder OESTERREICHISCHE NATIONAL BANK

Henri Bellando GRAF & PITKOWITZ RECHTSANWÄLTE GMBH

Markus Bitterl GRAF & PITKOWITZ RECHTSANWÄLTE GMBH

Sonja Bydlinski MINISTRY OF JUSTICE

Thomas Deutinger
FRESHFIELDS BRUCKHAUS
DERINGER

Martin Ebner

Tibor Fabian BINDER GRÖSSWANG RECHTSANWÄLTE GMBH

Julian Feichtinger CHSH CERHA HEMPEL SPIEGELFELD HLAWATI, MEMBER OF LEX MUNDI

Martin Foerster GRAF & PITKOWITZ RECHTSANWÄLTE GMBH

Ferdinand Graf GRAF & PITKOWITZ RECHTSANWÄLTE GMBH

Andreas Hable BINDER GRÖSSWANG RECHTSANWÄLTE GMBH

Sebastian Haensse GRAF & PITKOWITZ RECHTSANWÄLTE GMBH

Herbert Herzig AUSTRIAN CHAMBER OF COMMERCE

Alexander Hofmann LAWYER

Marianne Hrdlicka Armin Immervoll

MINISTRY OF FINANCE
Alexander Isola
GRAF & PITKOWITZ
RECHTSANWÄLTE GMBH

Rudolf Kaindl

Amith Gururaj Karanth PPC INSULATORS AUSTRIA GMBH

Zsofia Kerkapoly SCWP SCHINDHELM AUSTRIA

Birgit Kettlgruber FRESHFIELDS BRUCKHAUS DERINGER Alexander Klauser BRAUNEIS KLAUSER PRÄNDL RECHTSANWÄLTE GMBH

Florian Klimscha FRESHFIELDS BRUCKHAUS DERINGER

Christian Köttl MINISTRY OF FINANCE

Rudolf Krickl

Michaela Krist CHSH CERHA HEMPEL SPIEGELFELD HLAWATI, MEMBER OF LEX MUNDI

Gerald Mitteregger INTERNATIONAL LOGISTIC GATEWAY

Johannes Mrazek AUSTRIAN REGULATORY AUTHORITY

Gerhard Muggenhuber BEV - FEDERAL OFFICE OF METROLOGY & SURVEYING

Thomas Müller FRESHFIELDS BRUCKHAUS DERINGER

Elke Napokoj BPV HÜGEL RECHTSANWÄLTE OG

Nikolaus Neubauer

Felix Neuwirther
FRESHFIELDS BRUCKHAUS
DERINGER

Christopher Peitsch CHSH CERHA HEMPEL SPIEGELFELD HLAWATI, MEMBER OF LEX MUNDI

Verena Pöchlinger PWC AUSTRIA

Moritz Salzgeber BINDER GRÖSSWANG RECHTSANWÄLTE GMBH

Johannes Samaan FRESHFIELDS BRUCKHAUS DERINGER

Edwin Scharf SCWP SCHINDHELM AUSTRIA

Georg Schima KUNZ SCHIMA WALLENTIN RECHTSANWÄLTE OG, MEMBER OF IUS LABORIS

Stephan Schmalzl GRAF & PITKOWITZ RECHTSANWÄLTE GMBH

Daniel Schmidt BINDER GRÖSSWANG RECHTSANWÄLTE GMBH

Ernst Schmidt HALPERN & PRINZ

Helmut Sprongl AUSTRIAN REGULATORY AUTHORITY

Thomas Trettnak CHSH CERHA HEMPEL SPIEGELFELD HLAWATI, MEMBER OF LEX MUNDI

Eugen Velicu STRABAG SE

Birgit Vogt-Majarek KUNZ SCHIMA WALLENTIN RECHTSANWÄLTE OG, MEMBER OF IUS LABORIS

Gerhard Wagner KSV 1870 Lukas A. Weber BRAUNEIS KLAUSER PRÄNDL RECHTSANWÄLTE GMBH

Elisabeth Zehetner-Piewald AUSTRIAN CHAMBER OF COMMERCE

Anton Zeilinger MINISTRY OF FINANCE

Kathrin Zeller FRESHFIELDS BRUCKHAUS DERINGER

AZERBAIJAN

A7FRSLIN

PWC

Parviz Abdullayev PWC AZERBAIJAN

Husniyye Abdullayeva MINISTRY OF TAXES

Chingiz Agarzaev Mike Ahern

Ilham Ahmedov BAKU ADMINISTRATIVE-ECONOMICAL COURT NO. 1

Iftikhar Akhundov MINISTRY OF TAXES

Nigar Alimova MINISTRY OF TAXES

Jamil Alizada

BAKER & MCKENZIE - CIS,

Aykhan Asadov BM MORRISON PARTNERS LLC

Ismail Askerov MGB LAW OFFICES

Zulfigar Babayev BHM BAKU LAW CENTRE LLC

Jamal Baghirov
BM MORRISON PARTNERS LLC

Natavan Baghirova BM MORRISON PARTNERS LLC

Aida Bagirova *UNIBANK*

Farid Bakhshiyev GRATA INTERNATIONAL

Khayyam Bayramov MINISTRY OF JUSTICE Orkhan Beydiyev

CASPIAN LEGAL CENTER
Eyyub Fataliyev

PWC AZERBAIJAN

Ikram Fikretoglu

BUSINESS SERVICE CENTRE

Jahangir Gafarov BAKER & MCKENZIE - CIS, LIMITED

Rustam Gasimov BAKER & MCKENZIE - CIS, LIMITED

Arif Guliyev PWC AZERBAIJAN

Konul Guliyeva PWC AZERBAIJAN Shaban Gurbanov

BM MORRISON PARTNERS LLC
Ayten Gurbanova

EXPERT SM LTD.
Fatima Gurbanova
PWC AZERBAIJAN

Elchin Habibov FINANCIAL MARKETS SUPERVISORY AUTHORITY

Arzu Hajiyeva FY Kamala Hajiyeva

Shamkhal Hasanov BAKER & MCKENZIE - CIS, LIMITED

Farid Huseynov EKVITA

Ruhiyya Isayeva DENTONS

Gadir Ismayilov AZERISHIQ OJSC

Delara Israfilova BM MORRISON PARTNERS LLC

Zaki Jabiyev

Aladdin A. Jafarov BAKU CITY YASAMAL DISTRICT COURT

Ummi Jalilova GRATA INTERNATIONAL

Anar Janmammadov MGB LAW OFFICES

Gunduz Karimov BAKER & MCKENZIE - CIS,

Bahar Kavuzova PWC AZERBAIJAN

Elnur Mammadov PWC AZERBAIJAN

Sahib Mammadov CITIZENS' LABOUR RIGHTS PROTECTION LEAGUE

Zaur Mammadov

Aysel Mammadova BHM BAKU LAW CENTRE LLC

Faiq S. Manafov *UNIBANK*

Gumru Mehdiyeva BHM BAKU LAW CENTRE LLC

llgar Mehti

Rauf Memmedov AZERBAIJAN CUSTOMS COMMITTEE

Telman Memmedov MINISTRY OF TAXES

Elkhan Mikayilov SECTOR OF ASSISTANT SERVICE OF THE PRESIDENT OF AZERBAIJAN REPUBLIC ON ECONOMIC REFORMS

Farhad Mirzayev
BM MORRISON PARTNERS LLC

Ruslan Mirzayev ADREM ATTORNEYS

Ruslan Mukhtarov BM MORRISON PARTNERS LLC

Aynur Musayeva EXPERT SM LTD. Altay Mustafayev BAKER & MCKENZIE - CIS,

LIMITED
Turkan Mustafayeva
BHM BAKU LAW CENTRE LLC

Sabina Orujova

Ramiz Rustamov SIN RRG MMC

Zenfira Rzayeva MINISTRY OF EMERGENCY SITUATIONS, STATE AGENCY FOR CONTROL OVER CONSTRUCTION SAFFTY Shabnam Sadigova GRATA INTERNATIONAL

Leyla Safarova BM MORRISON PARTNERS LLC

Mustafa Salamov BM MORRISON PARTNERS LLC

Nazim Shukurov AUDIT AZERBAIJAN

Sona Taghiyeva DENTONS

Anar A. Umudov ALIBI PROFESSIONAL LEGAL & CONSULTING SERVICES

Ilkin Veliyev MINISTRY OF TAXES

Michael Wilson MICHAEL WILSON & PARTNERS LTD.

Javid Yusifov CASPIAN LEGAL CENTER

Aygun Zeynalova MGB LAW OFFICES

Ulvia Zeynalova-Bockin DENTONS

BAHAMAS, THE

Jane Adams KPMG

Kevin Basden BAHAMAS ELECTRICITY CORPORATION

Sonia Brown GRAPHITE ENGINEERING LTD.

Dayrrl Butler
MOORE STEPHENS BUTLER
& TAYLOR CHARTERED
ACCOUNTANTS AND
BUSINESS ADVISORS

Kimberley Cleare PWC BAHAMAS

Kandice Davis UTILITIES REGULATION & COMPETITION AUTHORITY

Surinder Deal HIGGS & JOHNSON

Craig G. Delancy MINISTRY OF WORKS & TRANSPORT

Randol Dorsett

UTILITIES REGULATION &

COMPETITION AUTHORITY

Amos J. Ferguson Jr.
FERGUSON ASSOCIATES
& PLANNERS

Wendy Forsythe IMPORT EXPORT BROKERS LTD.

Vann P. Gaitor HIGGS & JOHNSON

HIGGS & JOHNSO Bryan A. Glinton

Pamela Hill BAHAMAS POWER AND LIGHT

Amanda John LENNOX PATON

Yolande Julien

Ja'Ann Major HIGGS & JOHNSON

Simone Morgan-Gomez CALLENDERS & CO.

Lester J. Mortimer Jr. CALLENDERS & CO.

Michael Moss MINISTRY OF FINANCE

Andrea Moultrie HIGGS & JOHNSON Portia Nicholson HIGGS & JOHNSON

Andrew G.S. O'Brien II
GLINTON | SWEETING | O'BRIEN

Arthur K. Parris, Jr. PARRISWHITTAKER

Courtney Pearce-Hanna CALLENDERS & CO.

Prince Rahming PWC BAHAMAS

Chad D. Roberts CALLENDERS & CO.

Castino D. Sands LENNOX PATON

Rochelle Sealy PWC BAHAMAS

Merrit A. Storr CHANCELLOR CHAMBERS

Burlington Strachan BAHAMAS ELECTRICITY CORPORATION

Roy Sweeting GLINTON | SWEETING | O'BRIEN

Peter Whitehead
OSPREY CONSTRUCTION

Thomas Whitehead OSPREY CONSTRUCTION

Dwayne Whylly LENNOX PATON

BAHRAIN

Ahmed Abbas Abdulla HASSAN RADHI & ASSOCIATES

Ahmed Abdulla MINISTRY OF WORKS, MUNICIPALITIES AND URBAN PLANNING

Mohammed Al Ali AL ALI & LEGAL CONSULTANTS LAW OFFICE

Amel Al Aseeri ZEENAT AL MANSOORI & ASSOCIATES

Zeenat Al Mansoori ZEENAT AL MANSOORI & ASSOCIATES

Salem Al Quti MINISTRY OF WORKS, MUNICIPALITIES AND LIRBAN PLANNING

Reem Al Rayes
ZEENAT AL MANSOORI
& ASSOCIATES

Waleed Al Sabbagh

Noor Al Taraif ZU'BI & PARTNERS ATTORNEYS

& LEGAL CONSULTANTS

Dana Alghareeb

HAYA RASHED AL KHALIFA
Shehbaz Ameen

AGILITY LOGISTICS

Nada Azmi BAHRAIN ECONOMIC DEVELOPMENT BOARD

Laverne Bacaser

Piyush Bhandari INTUIT MANAGEMENT CONSULTANCY

Steven Brown ASAR – AL RUWAYEH & PARTNERS

Samir Can'an GULF HOUSE ENGINEERING SPC Laith Damer TALAL ABU-GHAZALEH LEGAL (TAG-LEGAL)

Qays H. Zu'bi
ZU'BI & PARTNERS ATTORNEYS
& LEGAL CONSULTANTS

Najma Hassan MINISTRY OF WORKS, MUNICIPALITIES AND URBAN PLANNING

Hessa Hussain THE BENEFIT COMPANY

Khaled Jamsheer
BAHRAIN ENGINEERING
BURFAU

Jawad Habib Jawad BDO

Anil Kumar

KANOO SHIPPING - YUSUF BIN AHMED KANOO WLL

Khalid Leila MINISTRY OF INDUSTRY & COMMERCE

Ali Makki MINISTRY OF INDUSTRY & COMMERCE

Omar Manassaki ZU'BI & PARTNERS ATTORNEYS & LEGAL CONSULTANTS

Ali Marhoon
MINISTRY OF INDUSTRY
& COMMERCE

Eman Omar ZU'BI & PARTNERS ATTORNEYS & LEGAL CONSULTANTS

Hassan Ali Radhi HASSAN RADHI & ASSOCIATES

Noor Radhi HASSAN RADHI & ASSOCIATES

Najib F. Saade ASAR – AL RUWAYEH & PARTNERS

Naji Sabt SURVEY AND LAND REGISTRATION BUREAU

Oleg Shmal PWC BAHRAIN

Baiju Thomas AGILITY LOGISTICS

Aseel Zimmo SUPREME JUDICIAL COUNCIL

BANGLADESH

CHITTAGONG WATER SUPPLY AND SEWERAGE AUTHORITY

DHAKA ELECTRICITY SUPPLY COMPANY LTD. (DESCO)

Munir Uddin Ahamed WAC LOGISTICS LIMITED

Suprim Ahammed KPMG

Gias Ahmed AUKO-TEX GROUP

Rajin Ahmed DOULAH & DOULAH

Sayeed Abdullah Al Mamun

Khan A.S. & ASSOCIATES

K.M. Tanjib-Ul Alam TANJIB ALAM AND ASSOCIATES

Nafiu Alam FM ASSOCIATES

Shajib Mahmood Alam COUNSELS LAW PARTNERS

Mahdi Amin COMFORT GROUP OF INDUSTRIES

Mohammed Asaduzzaman SYED ISHTIAQ AHMED & ASSOCIATES

A.S.A. Bari A.S. & ASSOCIATES

Kazi Bari K.A. BARI & CO.

Avijit Barua GEOSERVICES MARITIME BD PVT. LTD.

Kapil Basu PRICEWATERHOUSECOOPERS PVT. LTD.

Sushmita Basu PRICEWATERHOUSECOOPERS PVT_ITD

Md. Halim Bepari HAFIZ AND HAQUE SOLICITORS

Mir Osman Bin Nasim LAWYER

Paavan Chhabra HEALY CONSULTANTS GROUP PLC

Arif Moinuddin Chowdhury MUNIM & ASSOCIATES

Junayed A. Chowdhury VERTEX CHAMBERS

Md. Liaquat H. Chowdhury M.L.H. CHOWDHURY & CO.

Mohammed Chowdhury ANCHOR LOGISTICS Swad Chowdhury

COUNSELS LAW PARTNERS

Md Khademul Islam Choyon

OBITER DICTUM

Nasirud Doulah

DOULAH & DOULAH

Shamsud Doulah DOULAH & DOULAH

Dewan Faisal
A.S. & ASSOCIATES
Osman Goni

OGR LEGAL
Simon Guidecoq

Muhammad Tanvir Hashem Munim MUNIM & ASSOCIATES

Anam Hossain FM ASSOCIATES

Farhana Hossain FM ASSOCIATES

Faria Huq A.S. & ASSOCIATES

Ashiq Imran FIALKA Arif Imtiaz

Aminur Islam

LEX JURIS

Md Aminul Islam

CITY APPAREL-TEX CO.
Shairee Islam

TANJIB ALAM AND ASSOCIATES

Abdul Jabbar

A S & ASSOCIATES

Mohammed Jabbar

Abdul Khaleque

Abdul Monem Khan VERTEX CHAMBERS Afsana Khan LEE, KHAN & PARTNERS

Anwar A. Khan GENESIS DENIM

Farhana Islam Khan SYED ISHTIAQ AHMED & ASSOCIATES

Mashfiqul Haque Khan LEX JURIS

Md. Mydul H. Khan LEX JURIS

Rukhsana Khan LEX JURIS

Sarjean Rahman Lian FM ASSOCIATES Kazi Mahboob A. WAHAB & CO.

Saqeb Mahbub MAHBUB & COMPANY

Shyikh Mahdi VERTEX CHAMBERS

Mohammad Moniruzzaman
THE LAW COUNSEL

Kamrun Nahar

Sifat Jahan Nikita VERTEX CHAMBERS

Tanvir Quader VERTEX CHAMBERS

Al Amin Rahman FM ASSOCIATES Habiba Rahman

SELF FASHION LIMITED

Md. Saidur Rahman

SELF FASHION LIMITED
Tameem Rahman

OGR LEGAL

Zarin Rahman

FM ASSOCIATES

Badhan Roy RAHMAN'S CHAMBERS

Saroj Gopal Roy RAHMAN'S CHAMBERS

Ridi Rubaiyat
TANJIB ALAM AND ASSOCIATES

Sadia Sarah FM ASSOCIATES

Ammatul Uzma Sathi A.S. & ASSOCIATES

Mohd. Shariful Islam Shaheen BANGLADESH ENERGY REGULATORY COMMISSION

Sohail Shakoor PRONAYON Karisma Sharif HR SOLUTIONS

Imran Siddiq THE LAW COUNSEL

Tasnia Siddigui

FM ASSOCIATES

A.M. Mahbub Uddin

MAHBUB & COMPANY

Abdul Wahab

Nurul Wahab

A. WAHAB & CO.

Alicia Yen HEALY CONSULTANTS GROUP PLC

Sabrina Zarin FM ASSOCIATES

BARBADOS

CLARKE GITTENS FARMER

Alicia Archer ARTEMIS I AW

Kevin Boulard ROTHERI FY CONSTRUCTION INC. Patricia Boyce

EVERSON R FLCOCK Andrew F. Brathwaite

KPMG BARBADOS Kevin Burke

ROTHERI FY CONSTRUCTION INC. Vincent Burnett

MINISTRY OF LABOR AND SOCIAL SECURITY AND HUMAN RESOURCE DEVELOPMENT

Trevor A. Carmichael CHANCERY CHAMBERS

Adrian Carter THE BARBADOS LIGHT AND POWER COMPANY LTD

Berkeley Clark BJS CUSTOMS SERVICE INC.

Heather A. Clarke CORPORATE AFFAIRS AND INTELLECTUAL PROPERTY OFFICE

Andrew Cox MINISTRY OF LABOR AND SOCIAL SECURITY AND HUMAN

RESOURCE DEVELOPMENT Sherica J. Mohammed Cumberbatch

CARRINGTON & SEALY

Adrian W. Cummins CARRINGTON & SEALY

Gloria Eduardo

Adrian M. Elcock EVERSON R. ELCOCK & CO. LTD.

Antonio Elcock EVERSON R. ELCOCK & CO. LTD.

Andrew C. Ferreira CHANCERY CHAMBERS

Mark Franklin

Sharalee M.J. Gittens CHANCERY CHAMBERS Anice C.N. Granville

LEX CARIBBEAN

Marianne Greenidge KPMG BARBADOS

Liza A. Harridyal-Sodha HARRIDYAL-SÓDHA & ASSOCIATES

Jomo Crowther McGlinne

ARTEMIS LAW

Claudette Hope-Greenidge MINISTRY OF LABOR AND SOCIAL SECURITY AND HUMAN RESOURCE DEVELOPMENT

Nicholas Hughes RDO RARRADOS

Keisha N. Hyde Porchetta HARRIDYAI - SODHA & ASSOCIATES

Louisa Lewis-Ward KPMG BARBADOS

Percy Murrell BIG P. CUSTOMS BROKERS AND AIR SEA AND LAND TRANSPORT INC.

Laurel Odle PWC BARBADOS

Rohan Pennegan KPMG BARBADOS Sheridan A Reece

CARRINGTON & SFALY Thayreesha Singh LEX CARIBBEAN

Lynthia Skeete MOUNT GAY DISTILLERIES LTD./RFMY AMERICAS Heather Tull

DAVID KING & CO. ATTORNEYS-AT-LAW

Kave A. Williams PINEBRIDGE LAW

Stephen Worme
THE BARBADOS LIGHT AND POWER COMPANY LTD.

BELARUS

RUP BELENERGOSETPROEKT

Anastasia Akulich **BOROVTSOV & SALEI** Aliaksandr Anisovich

PROMALIDIT Anastasia Belenkevich

FBK BEL - PKF INTERNATIONAL Vladimir G. Biruk CAPITAL GROUP

Sergei Boiko MINSK CABLE (ELECTRICAL) NFTWORK

Dmitry Bokhan VERKHOVODKO & PARTNERS LLC

Katsiaryna Buraya SYSOUEV, BONDAR, KHRAPOUTSKI SBH LAW OFFICE

Irina Butko EGOROV PUGISNKY AFANASIEV AND PARTNERS (EPA&P)

Alexander Ruzo EGOROV PUGISNKY AFANASIEV AND PARTNERS (EPA&P)

Maksim Chernykh MINSK CABLE (ELECTRICAL) NETWORK

Eugenia Chetverikova **PWC BELARUS**

Sergey Chistyakov STEPANOVSKI, PAPAKUL & PARTNERS ATTORNEYS-AT-LAW

Aliaksandr Danilevich DANII FVICH & VOI OZHINFTS

Tatsiana Fadzeyeva Aliaksei Fidzek

PWC RFI ARLIS Valentine Galich

VERDICT LAW OFFICE Maria Golovko

ARZINGER & PARTNERS INTERNATIONAL LAW FIRM

Nikolai Gorelik ARZINGER & PARTNERS INTERNATIONAL LAW FIRM

Elena Hmeleva VERKHOVODKO & PARTNERS LLC

Antonina Ivanova ANTONINA IVANOVA LEGAL PRACTICE

Ulyana Kavalionak BNT LEGAL & TAX

Yurij Kazakevitch RÖDL & PARTNER, BELARUS

Dmitry Khalimonchyk SOFTCLUB LLC

Alexandre Khrapoutski SYSOUEV, BONDAR, KHRAPOUTSKI SBH LAW OFFICE

Sergey Khromov VERKHOVODKO & PARTNERS LLC

Siarhei Khvastovich ALTHAUS LTD.

Alexander Kirienko AGENCY OF TURNAROUND TECHNOLOGIES

Nina Knyazeva VERKHOVODKO &

PARTNERS LLC Alexander Kononov

GRANT THORNTON

Nadezhda Koroleva SYSOLIEV RONDAR KHRAPOUTSKI SBH LAW OFFICE

Alexander Korsak ARZINGER & PARTNERS INTERNATIONAL LAW FIRM

Mikhail Y. Kostyukov ATTORNEY-AT-LAW Dmitry Kovalchik

STEPANOVSKI, PAPAKUL & PARTNERS ATTORNEYS-AT-LAW Yuriv Kozikov

BOROVTSOV & SALEI Yevgeniya Leonidovna Kravchenko

AZ CONSULTANT Inna Leus MINISTRY OF JUSTICE

Yuliya Liashenko VLÁSOVA MIKHEL & PARTNERS

Alexander Ließem BNT LEGAL & TAX

Sergei Makarchuk CHSH CERHA HEMPEL SPIEGELFELD HLAWATI BELARUS

Natalya Makhanek **GRANT THORNTON**

Maksim Maksimov VERKHOVODKO & PARTNERS LLC

Viktor Marinitch RÖDL & PARTNER, BELARUS

Elena Mashonskaya ARZINGER & PARTNERS INTERNATIONAL LAW FIRM

Sergey Mashonsky ARŽINGER & PARTNERS INTERNATIONAL LAW FIRM

Yuliya Matsiuk ARZINGER & PARTNERS INTERNATIONAL LAW FIRM

Irina Mazurina VERDICT LAW OFFICE

Aleksei Mikhailov ARZINGER & PARTNERS INTERNATIONAL LAW FIRM

Anna Miritskava BNT LEGAL & TAX Yulia Mironchik ARZINGER & PARTNERS INTERNATIONAL LAW FIRM

Aleksandr Mironichenko MINISTRY OF ECONOMY

Dmitry Montik LAWYFR

Andrei Mucha MINSK CABLE (ELECTRICAL) NFTWORK

Vitaliy Nasanovich VFRKHOVODKO & PARTNERS II C

Valentina Neizvestnaya RSM BFI AUDIT

Elena Orda NATIONAL BANK OF THE REPUBLIC OF BELARUS

Veronika Pavlovskava ARZINGER & PARTNERS INTERNATIONAL LAW FIRM

Dzina Pinchuk **PWC BELARUS** Sergey Pinchuk LAWYER

Victor Pleonkin NATIONAL BANK OF THE REPUBLIC OF BELARUS

Vera Poklonskava EGOROV PUGISNKY AFANASIEV AND PARTNERS (EPA&P)

Kirill Prihodko ARZINGER & PARTNERS INTERNATIONAL LAW FIRM

Anna Rusetskaya EGOROV PUGIŚNKY AFANASIEV AND PARTNERS (EPA&P)

Olga Rybakovskaya MINISTRY OF ENERGY

Illia Salei **BOROVTSOV & SALEI** Vassili I. Salei BOROVTSOV & SALEI

Elena Sapego STEPANOVSKI, PAPAKUL & PARTNERS ATTORNEYS-AT-LAW

Liubov Sergeevna Kulba GOELLNER SPEDITION

Anna Shalimo VERKHOVODKO & PARTNERS LLC

Katsiaryna Shmatsina AMERICAN BAR ASSOCIATION SECTION OF INTERNATIONAL LAW

Yuliya Shuba BOROVTSOV & SALEI

Maksim Slepitch ARZINGER & PARTNERS INTERNATIONAL LAW FIRM

Vitaliy Sorokin NATIONAL BANK OF THE REPUBLIC OF BELARUS

Klim Stashevsky ARZINGER & PARTNERS INTERNATIONAL LAW FIRM

Alla Sundukova MINISTRY OF TAXES AND DUTIES **Dmitry Tihno**

PWC BELARUS Nikita Tolkanitsa CHSH CERHA HEMPEL SPIEGELFELD HLAWATI BELARUS

Elizaveta Trakhalina ARZINGER & PARTNERS INTERNATIONAL LAW FIRM

Nikita Nikolayevich Trosko VLASOVA MIKHEL & PARTNERS

Dennis Turovets EGOROV PUGISNKY AFANASIEV AND PARTNERS (EPA&P)

Alena Usenia ARZINGER & PARTNERS INTERNATIONAL LAW FIRM Pavel Velishkevich

GRANT THORNTON Irina Veremeichuk VFRKHOVODKO &

PARTNERS LLC Igor Verkhovodko VERKHOVODKO & PARTNERS II C

Dmitry Viltovsky ARZINGER & PARTNERS INTERNATIONAL LAW FIRM

Ekaterina Zabello VLASOVA MIKHEL & PARTNERS

Vadzim Zakreuski MINISTRY OF ENERGY

Olga 7dobnova VLASOVA MIKHEL & PARTNERS

Ekaterina Zheltonoga VERDICT LAW OFFICE

Maksim 7hukov SYSOUEV, BONDAR, KHRAPOUTSKI SBH LAW OFFICE

Maxim Znak JURZNAK LAW FIRM LLC

Hubert André-Dumont MCGUIRFWOODS LLP

Ian Rael NOTARIAAT 14 Herlinde Baert

NOTARIAAT 14 Matthias Bastiaen PWC BFI GIUM

Michel Bonne VAN BAEL & BELLIS

Patrick Boone PWC BELGIUM

Hakim Boularbah LIEDEKERKE WOLTERS WAELBROECK KIRKPATRICK. MEMBER OF LEX MUNDI

Stan Brijs NAUTADUTILH Sara Cappelle MONARD LAW

Martijn De Meulemeester PWC BFI GIUM

Kris De Schutter LOYENS & LOEFF

Didier De Vliegher NAUTADUTILH

Eric Dirix COUR DE CASSATION

Camille Dümm NATIONAL BANK OF BELGIUM

David DuPont ASHURST LLP Danaïs Fol LOYENS & LOEFF Alex Franchimont CROWELL & MORING Alain François EUBELIUS ATTORNEYS

Liesbet Fransen FEDERAL PUBLIC SERVICE FINANCE

Pierre-Yves Gillet CABINET D'ARCHITECTE

Conny Grenson
EUBELIUS ATTORNEYS

Jean-Luc Hagon NAUTADUTILH

Cedric Hauben DLA PIPER UK LLP Sophie Jacmain NAUTADUTILH

An Jacobs LIEDEKERKE WOLTERS WAELBROECK KIRKPATRICK, MEMBER OF LEX MUNDI

Evelien Jamaels CROWELL & MORING

Stéphanie Kervyn de Meerendré DEMINOR SA

Marianne Laruelle

Stephan Legein FEDERAL PUBLIC SERVICE FINANCE

Nathalie Locht
MCGUIREWOODS LLP

Catherine Longeval VAN BAEL & BELLIS

Axel Maeterlinck SIMONT BRAUN

Allan Magerotte
EUBELIUS ATTORNEYS

Jan Moerkerke ROYAL FEDERATION OF MORTGAGE KEEPERS OF BEI GIUM

Pascale Moreau PWC BELGIUM

Johan Mouraux DLA PIPER UK LLP

Leo Peeters
PEETERS ADVOCATEN-AVOCATS

Emmanuel Plasschaert CROWELL & MORING

Johan Poedts SIBELGA

Aurélie Pollie NAUTADUTILH

Eric Schmitz PWC BELGIUM

Kristof Slootmans DLA PIPER UK LLP

Frédéric Souchon PWC BELGIUM

Timothy Speelman

MCGUIREWOODS LLP

Bernard Thuysbaert

DEMINOR SA

Bram Van Cauwenberge NAUTADUTILH

Jan Van Celst DLA PIPER UK LLP Gill Van Damme

PWC BELGIUM

Yannick Van Ranst

FEDERAL PUBLIC SERVICE FINANCE

Bart Van Rossum B.T.V. Robert Vermetten
TRANSPORT & PROJECT
LOGISTICS

Ivan Verougstraete
COUR DE CASSATION

Katrien Vorlat

Bram Vuylsteke NOTARY BRAM VUYLSTEKE

Tom Wallyn PWC BELGIUM

Luc Weyts

Dirk Wouters
WOUTERS, VAN MERODE
& CO. BEDRIJFSREVISOREN
BVBA - MEMBER OF RUSSELL
REDFORD INTERNATIONAL

Nicola Zenoni

BELIZE

Emil Arguelles
ARGUELLES & COMPANY LLC

Jenny Armstrong
BELIZE COMPANIES AND
CORPORATE AFFAIRS REGISTRY

Andrew Bennett GLENN D. GODFREY & CO. LLP

Herbert Bradley
HERBERT BRADLEY CUSTOM
HOUSE BROKERS

Christopher Coye
COURTENAY COYE LLP

Ana Maria Espat STRUKTURE ARCHITECTS

Russell Longsworth CARIBBEAN SHIPPING AGENCIES LTD.

Fred Lumor FRED LUMOR & CO.

Tania Moody BARROW & WILLIAMS

Estevan Perera ESTEVAN PERERA & COMPANY LLP

Vanessa Retreage REYES RETREAGE LLP

Aldo Reyes REYES RETREAGE LLP

Wilfred Rhaburn
W. RHABURN CONSULTING

Patricia Rodriguez BELIZE COMPANIES AND CORPORATE AFFAIRS REGISTRY

Giacomo Sanchez GRANT THORNTON LLP

Llewelyn Usher INTERNATIONAL FINANCIAL SERVICES COMMISSION

Saidi Vaccaro

ARGUELLES & COMPANY LLC

Lisa Zayden HORWATH BELIZE LLP

BENIN

BCEAC

FIDUCIAIRE CONSEIL ET ASSISTANCE (FCA)

GUOCE

JOHN W. FFOOKS & CO. Modeste Abiala

Modeste Abiala

BOLLORÉ TRANSPORT

& LOGISTICS

Abdou Kabir Adoumbou CABINET MAÎTRE SAKARIYAOU NOURO-GUIWA

Rodolphe Kadoukpe Akoto

Rafikou Agnila Alabi CABINET MAÎTRE RAFIKOU ALABI

Françoise Amoussou NOUVELLE VISION

Aum Rockas Amoussouvi
CABINET RAFIKOU A. ALABI

Charles Badou
CABINET D'AVOCATS
CHARLES BADOU

Ferdinand Bokossa Yaou FNGINFFR

Is-Dine Bouraima AGENCE DE PROMOTION DES INVESTISSEMENTS ET DES EXPORTATIONS (APIEX)

Sètondji Pierre Codjia CABINET D'AVOCATS CHARLES BADOU

Bonaventure Dansou AFRICA HANDLING AND LOGISTICS

Michel Degbo SOCIÉTÉ BÉNINOISE D'ENERGIE ELECTRIQUE

Nadine Dossou Sakponou CABINET ROBERT M. DOSSOU

Rodrigue Dossou-Togbe

Djakaridja Fofana PWC CÔTE D'IVOIRE

Nadege Honvo

Narcisse Justin Soglo ORDRE NATIONAL DES ARCHITECTES ET URBANISTES

Noel Kelembho SDV LOGISTICS

William Kodjoh-Kpakpassou TRIBUNAL DE PREMIÈRE INSTANCE DE ABOMEY CALAVI

Monique Kothofa Faihun ETUDE MAÎTRE KOTHOFA FAIHUN

Victorien D. Kougblenou AGENCE NATIONALE DU DOMAINE ET DU FONCIER (ANDF)

Alain René Kpetehoto CABINET ARTECH

Sakariyaou Nourou-Guiwa CABINET MAÎTRE SAKARIYAOU NOURO-GUIWA

Arouna Oloulade SOCIÉTÉ BÉNINOISE D'ENERGIE ELECTRIQUE

Claude Olympio
MINISTERE DE LA JUSTICE
ET DE LA LEGISLATION

Jules Pofagi

Alexandrine Falilatou Saizonou-Bedie CABINET D'AVOCATS ALEXANDRINE F. SAIZONOU-BEDIE

Olagnika Salam OFFICE NOTARIAL OLAGNIKA SALAM

Alidou Sare AGENCE NATIONALE DU DOMAINE ET DU FONCIER (ANDF) Hermann Senou ENTREPRISE GÉNÉRALE DE CONSTRUCTION MACKHO

Agbodjan Serge Prince

Yessoufou Tanda MINISTÈRE DU CADRE DE VIE ET DU DÉVELOPPEMENT DURARIE

Jean-Bosco Todjinou ECOPLAN SARL

Gilles Togan MAERSK BENIN SA

Augustin Fatondji Tonan PORT AUTONOME DE COTONOU

Bénoit Wandi AGENCE NATIONALE DU DOMAINE ET DU FONCIER (ANDF)

Adjété Fabrice O. Wilson CABINET MAÎTRE RAFIKOU ALABI

BHUTAN

BHUTAN POWER CORPORATION LTD.

Tika Ram Bhandari CONTINENTAL ACCOUNTS & CONSULTANCY SERVICE

Sonam Chophel CREDIT INFORMATION BUREAU OF BHUTAN

Samten Dhendup
THIMPHU THROMDE

Bhim Dhungel
ZORIG CONSULTANCY PVT. LTD.

Kencho Dorji LEKO PACKERS

Kencho Dorji MINISTRY OF FINANCE

Choki Gyeltshen
MINISTRY OF FINANCE

Goutam Mukherjee KCR PRIVATE LIMITED

Tenzin Namgay NATIONAL LAND COMMISSION SECRETARIAT

MINISTRÝ OF ECONOMIC AFFAIRS

Tashi Penjor

Dorji Phuntsho ROYAL SECURITIES EXCHANGE OF BHUTAN LTD.

Shrowan Pradhan
NICHE FINANCIAL SERVICES

Parishad Rai BHUTAN SILICON METAL PRIVATE LIMITED

Jamyang Sherab GARUDA LEGAL SERVICES

Neelam Thapa LEKO PACKERS Karma Tshewang VISIT ASIA

Prakash Veer Tyagi GATEWAY RAIL FRIGHT LIMITED

Kinley Wangdi CREDIT INFORMATION BUREAU OF BHUTAN

Phuntsho Wangdi MINISTRY OF FINANCE

Sonam Wangdi MINISTRY OF LABOUR AND HUMAN RESOURCES Karma Yeshey
MINISTRY OF
FCONOMIC AFFAIRS

BOLIVIA

PWC BOLIVIA

Fernando Aguirre BUFETE AGUIRRE SOC. CIV.

Ignacio Aguirre BUFETE AGUIRRE SOC. CIV.

Carolina Aguirre Urioste BUFETE AGUIRRE SOC. CIV.

René Alcázar AUTORIDAD DE SUPERVISIÓN DEL SISTEMA FINANCIERO

Richard César Alcócer Garnica AUTORIDAD DE FISCALIZACIÓN Y CONTROL SOCIAL DE ELECTRICIDAD (AE)

Daniela Aragonés Cortez SANJINÉS & ASOCIADOS - AROGADOS

Geovanni Armaza R.
A. R. LOGISTICS BOLIVIA

Johnny Arteaga Chavez DIRECCIÓN GENERAL DE TIERRAS DE SANTA CRUZ

Pedro Asturizaga AUTORIDAD DE SUPERVISIÓN DEL SISTEMA FINANCIERO

Sergio Avendaño RIGOBERTO PAREDES & ASSOCIATES

Rigoberto Paredes Ayllón RIGOBERTO PAREDES & ASSOCIATES

Leonardo Azurduy Saunero QUINTANILLA, SORIA & NISHIZAWA SOC. CIV.

Andrea Bollmann-Duarte SALAZAR SALAZAR & ASOCIADOS

Walter B. Calla Cardenas
COLEGIO DEPARTAMENTAL
DE ARQUITECTOS DE LA PAZ

Grisett Carrasco Guerra C.R. & F. ROJAS ABOGADOS, MEMBER OF LEX MUNDI

Asdrúval Columba Jofre AC CONSULTORES LEGALES

Carla De la Barra RIGOBERTO PAREDES & ASSOCIATES

Sergio Delgadillo BOLIVIAN BANK LAWYER

Jose Diaz

DM CONSULTORES LEGALES
Cynthia Diaz Quevedo

FERRERE ATTORNEYS
Jose Luis Diaz Romero
SERVICIOS GENERALES
EN ELECTRICIDAD Y

CONSTRUCCIÓN (SGEC) Alejandra Guevara GUEVARA & GUTIÉRREZ SC

Sergio Gutierrez GUTIERREZ CONSTRUCCION Y MATERIALES

Jorge Herrera
DM CONSULTORES LEGALES

Juan Carlos Ibañez Pereyra GLOBAL LINES - FREIGHT AND CARGO SRL

Jorge Luis Inchauste GUEVARA & GUTIÉRREZ SC Jaime M. Jiménez Alvarez COLEGIO DE INGENIEROS FI FCTRICISTAS Y FI FCTRÓNICOS LA PAZ

Rodrigo Jiménez-Cusicanqui SALAZAR SALAZAR & ASOCIADOS

Paola Justiniano Arias SANJINÉS & ASOCIADOS - ABOGADOS

Fernando Krutzfeldt Monasterio VON BORRIES BLANCO ESTUDIO DE ABOGADOS

Omar Martinez Velasquez AUTORIDAD DE FISCALIZACIÓN Y CONTROL SOCIAL DE FI FCTRICIDAD (AF)

Aleiandra Bernal Mercado C.R. & F. ROJAS ABOGADOS, MEMBER OF LEX MUNDI

Rubí Mondaca AUTORIDAD DE SUPERVISIÓN DEL SISTEMA FINANCIERO

Ariel Morales Vasquez C.R. & F. ROJAS ABOGADOS, MEMBER OF LEX MUNDI

Ramiro Moreno MORENO BALDIVIESO ESTUDIO DE ABOGADOS

Ana Carola Muñoz Añez INDACOCHEA & ASOCIADOS

Mirko Olmos C.R. & F. ROJAS ABOGADOS, MEMBER OF LEX MUNDI

David Pando AUTORIDAD DE SUPERVISIÓN DEL SISTEMA FINANCIERO

Carlos Pinto FERRERE ATTORNEYS

Rocío Plata RIGOBERTO PAREDES & ASSOCIATES

Oscar Antonio Plaza Ponte Sosa BURO DE INFORMACIÓN

Guillermo Pou Munt CEAS SRL

INFOCENTER SA

Ilda Raga Prado

SOCIEDAD DE INGENIEROS DE BOLIVIA

Joaquín Rodríguez AUTORIDAD DE FISCALIZACIÓN Y CONTROL SOCIAL DE ELECTRICIDAD (AF) Patricio Rojas

CR & F ROIAS AROGADOS MEMBER OF LEX MUNDI

Mariela Rojas Mendieta RURO DE INFORMACIÓN INFOCENTER SA

Sergio Salazar-Arce SALAZAR SALAZAR & ASOCIADOS

Sergio Salazar-Machicado SALAZAR SALAZAR & ASOCIADOS

Sandra Salinas C.R. & F. ROJAS ABOGADOS, MEMBER OF LEX MUNDI

Raúl Sanjinés Elizagoyen SANJINÉS & ASOCIADOS - ABOGADOS

Carla Saracho WBC ABOGADOS SRL Jorge N. Serrate WÜRTH BEDOYA COSTA DU RELS ABOGADOS

Diego Tamayo WÜRTH BEDOYA COSTA DU RELS ABOGADOS

A. Mauricio Torrico Galindo QUINTANILLA, SORIA & NISHIZAWA SOC. CIV.

Ramiro Velasco COLEGIO DE INGENIEROS ELECTRICISTAS Y ELECTRÓNICOS LA PAZ

BOSNIA AND HERZEGOVINA

Jasmin Bešo FERK (REGULATORY COMMISSION FOR ENERGY IN THE FEDERATION OF BOSNIA AND HERZEGOVINA)

Dario Biščević DR SCHENKER

Bojana Bošnjak-London MÁRIĆ & CÓ. LAW FIRM

Mubera Brkovic PWC BOSNIA AND HFR7FGOVINA

Zlatko Čengić UNIONINVEST D.D.

Mia Delić SPAHO LAW OFFICE

Slaven Dizdar

MARIĆ & CO. LAW FIRM Višnja Dizdarević MARIĆ & CO. LAW FIRM

Amina Dugum

Feda Dupovac ADVOKATSKO DRUŠTVO SPAHO D.O.O. SARAJEVO

Dina Grebo CHAMBER OF COMMERCE OF CANTON SARAJEVO

Arijana Hadžiahmetović-Softić MARIĆ & CO. LAW FIRM

Kemal Hadzimusic CHAMBER OF COMMERCE OF CANTON SARAJEVO

Vedran Hadžimustafić WOLF THEISS D.O.O. SARAJEVO

Nermina Hadziosmanovich PWC BOSNIA AND HERZEGOVINA

Samra Hadžović LAW OFFICE HADZOVIC IN ASSOCIATION WITH **WOLF THEISS**

Zijad Hasović KOMORA REVIZORA FBIH

Amir Husić LAGERMAX AED BOSNA I HERZEGOWINA D.O.O.

Nusmir Huskić HUSKIC LAW OFFICE

Emir Ibisevic DELOITTE ADVISORY SERVICES D.O.O.

Arela Jusufbasić-Goloman LAWYERS' OFFICE TKALCIC-DULIC, PREBANIC, RIZVIC & JUSUFBASIC-GOLOMAN

Harun Kahvedžić PUBLIC EMPLOYMENT OFFICE OF ZENICA-DOBOJ CANTON AND UNIVERSITY IN ZENICA

Nedžada Kapidžić NOTARY

Salko Kruho DR SCHENKER

Sejda Kruščica-Fejzić JP ELEKTROPRIVREDA RIH PODRUŽNICA FI EKTRODISTRIRI ICIJA SARAJEVO

Emil Kučković LRC CREDIT BUREAU

Muamer Mahmutovic CHAMBER OF COMMERCE OF CANTON SARAJEVO

Neboisa Makaric ATTORNEY-AT-LAW OFFICE LAWYERS RUZICA TOPIC, NEBOJSA MAKARIC, SASA TOPIC

Branko Marić MARIĆ & CO. LAW FIRM

Mejrima Memić-Drino PUBLIC EMPLOYMENT OFFICE OF ZENICA-DOBOJ CANTON

Emir Naimkadić JP ELEKTROPRIVREDA BIH PODRUŽNICA ELEKTRODISTRIBUCIJA SARAJEVO

Indir Osmic CMS REICH-ROHRWIG HAINZ D.O.O.

Aida Plivac PWC BOSNIA AND HERZEGOVINA

Lejla Popara

Olodar Prebanić LAWYERS' OFFICE TKALCIC-DULIC, PREBANIC, RIZVIC & JUSUFBASIC-GOLOMAN

Đorđe Racković CENTRAL BANK OF BOSNIA AND HERZEGOVINA

Sania Saf UNIONINVEST D.D.

Hasih Salkić JUMP LOGISTICS D.O.O.

Lana Sarailic

Arjana Selimić JP ELEKTROPRIVREDA BIH PODRUŽNICA ELEKTRODISTRIBUCIJA SARAJEVO

Nihad Sijerčić KN KARANOVIĆ & NIKOLIĆ

Emir Spaho ADVOKATSKO DRUŠTVO SPAHO D.O.O. SARAJEVO

Mehmed Spaho ADVOKATSKO DRUŠTVO SPAHO D.O.O. SARAJEVO

Selma Spaho ADVOKATSKO DRUŠTVO SPAHO D.O.O. SARAJEVO

Mile Srdanović FERK (REGULATORY COMMISSION FOR ENERGY IN THE FEDERATION OF BOSNIA AND HERZEGOVINA)

Bojana Tkalčić-Djulić LÁWYERS' OFFICÉ TKALCIC-DULIC, PREBANIC, RIZVIC & JUSUFBASIC-GOLOMAN

Sasa Topic ATTORNEY-AT-I AW OFFICE LAWYERS RUZICA TOPIC, NEBOJSA MAKARIC, SASA TOPIC

Ružica Topić ATTORNEY-AT-LAW OFFICE LAWYERS RUZICA TOPIC, NEBOJSA MAKARIC, SASA TOPIC

Edin Zametica DERK (STATE ELECTRICITY REGULATORY COMMISSION)

BOTSWANA

Jeffrey Bookbinder BOOKBINDER BUSINESS LAW

Andrew Chifedi ANDREWS REMOVAL & FREIGHT

One Damane **MODIMO & ASSOCIATES**

Nigel Dixon-Warren

Candice Dubane COLLINS NEWMAN & CO.

Lesego Gabasiane COLLINS NEWMAN & CO.

Vasie Hager PWC BOTSWANA

Julius Mwaniki Kanja CHIBANDA, MAKGALEMELE & CO.

We-Bathu Kwele CHIBANDA, MAKGALEMELE & CO.

Naledi Leepile PWC BOTSWANA

City Mafa

Fidellis Lekhao BOTSWANA UNIFIED REVENUE SERVICE (BURS)

Queen Letshaho RAHIM KHAN & COMPANY

TECTURA INTERNATIONAL ROTSWANA Mercia Bonzo Makgalemele

CHIBANDA, MAKGALEMELE & CO.

Kgaotsang Matthews MORIBAME MATTHEWS

Kusigani Mbambo BOOKBINDER BUSINESS LAW Finola McMahon OSFI-OFFI SWARI & CO

Ntandoyakhe Mhlanga RAHIM KHAN & COMPANY

Gaselabotlhe Mmolawa BRANDBUCKFT INVESTMENT PTY I TO

Peo Malaika Mmopi BOOKBINDER BUSINESS LAW

Abel Walter Modimo MODIMO & ASSOCIATES

Doreen Moeletsi ROTSWANA LINIFIED REVENUE SERVICE (BURS)

Tiroeaone Mojatale **RRANDRUCKET** INVESTMENT PTY. LTD.

Khumo Morupisi KUA MOSI ENTERPRISES PTY. LTD.

Johannes Mosanawe MINISTRY OF LABOUR AND HOME AFFAIRS

Petros Mosholombe BOTSWANA POWER CORPORATION

Bone Motau COLLINS NEWMAN & CO. Mmatshipi Motsepe MANICA AFRICA PTY. LTD.

Robert Mpabanga TRANSUNION BOTSWANA (PTY) LTD.

Walter Mushi COLLINS NEWMAN & CO.

Olebile Daphney Muzila BOOKBINDER BÚSINESS LAW

Gasepale Nametso SLIGHT SHIFT PTY. LTD. Rajesh Narasimhan

GRANT THORNTON LLP Kwadwo Osei-Ofei

OSEI-OFEI SWABI & CO. Onalenna Otlaadisa Diloro

Rory Peynado GABORONE CITY COUNCIL

Fred Phiri DALGLIESH LINDSAY GROUP ARCHITECTS

Karen Phiri ARMSTRONGS ATTORNEYS

Butler Phirie PWC BOTSWANA

Joanne Robinson OSEI-OFEI SWABI & CO.

Pivush Sharma PIYUSH SHARMA ATTORNEYS

Moemedi I Tafa ARMSTRONGS ATTORNEYS

Girlie Tobedza CHIBANDA. MAKGALEMELE & CO.

Nilusha Weeraratne PWC BOTSWANA

BRA7II

Maysa Abrahao Tavares Verzola SOUZA, CESCON, BARRIEU & FLESCH ADVOGADOS

Eduardo Abrantes SOUZA, CESCON, BARRIEU & FLESCH ADVOGADOS

Marina Agueda DE LUCA, DERENUSSON, SCHUTTOFF E AZEVEDO ADVOGADOS

Antônio Aires DEMAREST ADVOGADOS

Luiz Albieri ALBIERI E ASSOCIADOS

Maria Lúcia Almeida Prado e Silva **DEMAREST ADVOGADOS**

Leila Alves DE LUCA, DERENUSSON, SCHUTTOFF E AZEVEDO **ADVOGADOS**

Franklin Alves de Oliveira Gomes Filho LOBO & DE RIZZO ADVOGADOS

Ivana Amorim de Coelho Bomfim MACHADO, MEYER, SENDACZ E OPICE ADVOGADOS

Gabriel Araujo OLIVERIO DAL FABBRO **ADVOGADOS**

Gianvito Ardito PINHEIRO NETO ADVOGADOS Amanda Arêas SOUZA, CESCON, BARRIEU & FLESCH ADVOGADOS

Luiza Arjona SOUZA, CESCON, BARRIEU & FLESCH ADVOGADOS

Ticiana Ayala CHEDIAK, LOPES DA COSTA, CRISTOFARO, MENEZES CÔRTES, RENNÓ E ARAGÃO ADVOGADOS

Matheus Azevedo Bastos de Oliveira DEMAREST ADVOGADOS

Josef Azulay BARBOSA, MÜSSNICH & ARAGÃO ADVOGADOS

Aldo Azullini GRUPO BECHTRANS

Bruno Balduccini
PINHEIRO NETO ADVOGADOS

Rafael Baptista Baleroni SOUZA, CESCON, BARRIEU & FLESCH ADVOGADOS

Rodrigo Baraldi dos Santos BARALDI ADVOCACIA EMPRESARIAL

Sarah Barbassa SOUZA, CESCON, BARRIEU & FLESCH ADVOGADOS

Priscyla Barbosa VEIRANO ADVOGADOS

Matheus Barcelos BARBOSA, MÜSSNICH & ARAGÃO ADVOGADOS

Sergio Basso AES ELETROPAULO

Fernanda Bastos SOUZA, CESCON, BARRIEU & FLESCH ADVOGADOS

Leonardo Bastos Carvalho LETECH ENGENHARIA

Júlio Henrique Batista GUERRA E BATISTA ADVOGADOS

Roberto Bekierman FRAGA, BEKIERMAN E CRISTIANO ADVOGADOS

Gilberto Belleza
BELLEZA & BATALHA C.
DO LAGO ARQUITETOS
ASSOCIADOS

Marcello Bernardes PINHEIRO NETO ADVOGADOS

Leonardo Bertolazzi BRAGA NASCIMENTO E ZILIO LAW FIRM

Camila Biral Vieira da Cunha Martins DEMAREST ADVOGADOS

Rodrigo Bittencourt ULHÔA CANTO, REZENDE E GUERRA-ADVOGADOS

Alexander Blanco de Oliveira WORLD LINE FREIGHT FORWARDER LTDA

Amir Bocayuva Cunha BARBOSA, MÜSSNICH & ARAGÃO ADVOGADOS

Mellina Bortoli Caliman
PINHEIRO NETO ADVOGADOS

Carlos David Albuquerque Braga SOUZA, CESCON, BARRIEU & FLESCH ADVOGADOS Diana Braga Nascimento Toscani BRAGA NASCIMENTO E ZILIO LAW FIRM

Leonardo Brandao EY SERVIÇOS TRIBUTÁRIOS SS Natalia Brasil Correa da Silva

Sergio Bronstein
VEIRANO ADVOGADOS

João Henrique Brum DOMINGES E. PINHO CONTADORES

Marcus Brumano
DEMAREST ADVOGADOS

Cristina de Freitas Bueno SOUZA, CESCON, BARRIEU & FLESCH ADVOGADOS

Fernanda Ferreira Bastos Buhatem SOUZA, CESCON, BARRIEU & FLESCH ADVOGADOS

Frederico Buosi VELLA PUGLIESE BUOSI GUIDONI

Luiz Guilherme Camargo SOUZA, CESCON, BARRIEU & FLESCH ADVOGADOS

Paulo Campana FELSBERG ADVOGADOS

Raíssa Campelo PINHEIRO NETO ADVOGADOS

Renato Canizares

DEMAREST ADVOGADOS

Angela Carvalho SOUZA, CESCON, BARRIEU & FLESCH ADVOGADOS

Angela Pedreira de Freitas Joaquim de Carvalho SOUZA, CESCON, BARRIEU & FLESCH ADVOGADOS

David Carvalho
KRAFT ADVOGADOS
ASSOCIADOS

Érika Carvalho SOUZA, CESCON, BARRIEU & FLESCH ADVOGADOS

Thiago Carvalho Stob NORONHA ADVOGADOS

Ramon Castilho SOUZA, CESCON, BARRIEU & FLESCH ADVOGADOS

Roberto Castro MACHADO, MEYER, SENDACZ E OPICE ADVOGADOS

Fernanda Cirne Montorfano Gibson SOUZA, CESCON, BARRIEU & FLESCH ADVOGADOS

Ricardo E. Vieira Coelho PINHEIRO NETO ADVOGADOS

Roberta Coelho de Souza Batalha DEMAREST ADVOGADOS

Vivian Coelho dos Santos Breder ULHÔA CANTO, REZENDE E GUERRA-ADVOGADOS

Caroline Cordeiro COSTA E TAVARES PAES SOCIEDADE DE ADVOGADOS

Luiz Felipe Cordeiro CHEDIAK, LOPES DA COSTA, CRISTOFARO, MENEZES CÔRTES, RENNÓ E ARAGÃO ADVOGADOS

Marcel Cordeiro

Pedro Costa BARBOSA, MÜSSNICH & ARAGÃO ADVOGADOS

Bruno Henrique Coutinho de Aguiar RAYES & FAGUNDES ADVOGADOS

Maria Cibele Crepaldi Affonso dos Santos COSTA E TAVARES PAES SOCIEDADE DE ADVOGADOS

Marcelo Leonardo Cristiano FRAGA, BEKIERMAN E CRISTIANO ADVOGADOS

Camilla Cunha BARBOSA, MÜSSNICH & ARAGÃO ADVOGADOS

Gabriel da Câmara de Queiroz

Carlos da Costa e Silva Filho VIEIRA, REZENDE, BARBOSA E GUERREIRO ADVOGADOS

Pedro da Cunha e Silva de Carvalho VELLA PUGLIESE BUOSI GUIDONI

Adriana Daiuto DEMAREST ADVOGADOS

João Luis Ribeiro de Almeida DEMAREST ADVOGADOS

Ana Beatriz de Almeida Lobo VEIRANO ADVOGADOS

Fernando Amaral de Almeida Prado SINERCONSULT

Fabíola Meira de Almeida Santos BRAGA NASCIMENTO E ZILIO LAW FIRM

João Victor de Barros VEIRANO ADVOGADOS

Rodrigo de Castro VEIRANO ADVOGADOS

Rafael De Conti DE CONTI LAW OFFICE Otavio Augusto De Farias

Carratu GUERRA E BATISTA ADVOGADOS

João Claudio De Luca Junior DE LUCA, DERENUSSON, SCHUTTOFF E AZEVEDO ADVOGADOS

Beatriz Gross Bueno de Moraes Gomes de Sá DE VIVO, WHITAKER E CASTRO ADVOGADOS

Daniela de Pontes Andrade LOBO & DE RIZZO ADVOGADOS

Gabriela Dell Agnolo de Carvalho ZEIGLER E MENDONÇA DE BARROS SOCIEDADE DE ADVOGADOS (ZMB)

Nádia Demoliner Lacerda da Silva MUNDIE E ADVOGADOS

Eduardo Depassier LOESER E PORTELA ADVOGADOS

Claudia Derenusson Riedel DE LUCA, DERENUSSON, SCHUTTOFF E AZEVEDO ADVOGADOS Heloisa Bonciani Nader di Cunto DUARTE GARCIA, CASELLI GUIMARÃES E TERRA ADVOGADOS

Cristiano Dias COSTA E TAVARES PAES SOCIEDADE DE ADVOGADOS

Wagner Douglas Dockhorn COPREVI ADVOCACIA PREVIDENCIÁRIA

José Ricardo dos Santos Luz Júnior BRAGA NASCIMENTO E ZILIO LAW FIRM

Rodrigo Duarte VEIRANO ADVOGADOS

Brigida Melo e Cruz Gama Filho PINHEIRO NETO ADVOGADOS

Marcelo Elias PINHEIRO GUIMARÃES ADVOGADOS

Bruna Esch BARBOSA, MÜSSNICH & ARAGÃO ADVOGADOS

Renata Espinola Gomes EY SERVIÇOS TRIBUTÁRIOS SS

João Paulo F.A. Fagundes RAYES & FAGUNDES ADVOGADOS

Fabio Falkenburger
MACHADO, MEYER, SENDACZ
E OPICE ADVOGADOS

Vanessa Felício VEIRANO ADVOGADOS

Thomas Benes Felsberg FELSBERG ADVOGADOS

Josney Ferraz
UNITS AUDITORES
INDEPENDENTES

João Guilherme Ferreira NORONHA ADVOGADOS

Marilia Ferreira de Miranda TABELIÁ DE NOTAS E PROTESTO DE SANTA BRANCA/SP

Gabriella Ferreira do Nascimento

Renata Fialho

VEIRANO ADVOGADOS

Wesley Figueira RUSSELL BEDFORD INTERNATIONAL

Guilherme Filardi DE LUCA, DERENUSSON, SCHUTTOFF E AZEVEDO ADVOGADOS

Nadio Filho SMX LOGISTICS

Rodolpho Finimundi BRAGA NASCIMENTO E ZILIO LAW FIRM

Leandro Amorim C. Fonseca COSTA E TAVARES PAES SOCIEDADE DE ADVOGADOS

Alessandra Fonseca de Morais PINHEIRO NETO ADVOGADOS

Julian Fonseca Peña Chediak CHEDIAK, LOPES DA COSTA, CRISTOFARO, MENEZES CÔRTES, RENNÓ F ARAGÃO ADVOGADOS

Luiz Carlos Fraga FRAGA, BEKIERMAN E CRISTIANO ADVOGADOS Jessica Frisch Rozes Kimelblat SOUZA, CESCON, BARRIEU & FLESCH ADVOGADOS

Everton Gabriel Monezzi BRAGA NASCIMENTO E ZILIO LAW FIRM Rafael Gagliardi DEMAREST ADVOGADOS

Rodrigo Garcia da Fonseca FONSECA E SALLES LIMA ADVOGADOS ASSOCIADOS

Rafaella Gentil Gervaerd CHEDIAK, LOPES DA COSTA, CRISTOFARO, MENEZES CÔRTES, RENNÓ E ARAGÃO ADVOGADOS

Luis Filipe Gentil Pedro MACHADO, MEYER, SENDACZ E OPICE ADVOGADOS

Murilo Germiniani
MACHADO, MEYER, SENDACZ
F OPICE ADVOGADOS

Daniel Giacomini BRAGA NASCIMENTO E ZILIO LAW FIRM

Deborah Christina Giacomini SOUZA, CESCON, BARRIEU & FLESCH ADVOGADOS

Luiz Marcelo Góis BARBOSA, MÜSSNICH & ARAGÃO ADVOGADOS

Rodrigo Gomes Maia NORONHA ADVOGADOS

Diógenes Gonçalves PINHEIRO NETO ADVOGADOS

Renata Gonçalves HALLIBURTON PRODUTOS LTDA

Jean Stnio Goncalves Feitosa BRL GLOBAL LOGISTICS

Maria Eduarda Goston Tisi Ferraz MACHADO, MEYER, SENDACZ E OPICE ADVOGADOS

Eduardo Ferraz Guerra GUERRA E BATISTA ADVOGADOS

Marco Guerra KÖNIG DO BRASIL CARGA INTERNACIONAL LTDA

Raphael Guerra KÖNIG DO BRASIL CARGA INTERNACIONAL L'IDA

António Carlos Guidoni Filho VELLA PUGLIESE BUOSI GUIDONI

Bruno Habib Negreiros Barbosa VEIRANO ADVOGADOS

Enrique Hadad LOESER E PORTELA ADVOGADOS

Felipe Hanszmann VIEIRA, REZENDE, BARBOSA E GUERREIRO ADVOGADOS

Luis Hiar LEFOSSE ADVOGADOS

Alberto Jun II Shin SOUZA, CESCON, BARRIEU & FLESCH ADVOGADOS

Carlos Augusto Leite Junqueira SOUZA, CESCON, BARRIEU & FLESCH ADVOGADOS

Flavio Kelner RAF ARQUITETURA E PLANEJAMENTO LTDA Breno Kingma VIEIRA, REZENDE, BARBOSA E GUERREIRO ADVOGADOS

Dan Kraft KRAFT ADVOGADOS ASSOCIADOS

Gabriela Krieck SOUZA, CESCON, BARRIEU & FLESCH ADVOGADOS

Laila Kurati SERASA SA

Sergio André Laclau
VEIRANO ADVOGADOS

José Paulo Lago Alves Pequeno NORONHA ADVOGADOS

Daniel Lago Rodrigues REGISTRO DE IMÓVEIS DE

TABOÃO DA SERRA Alessandro Lambiasi DE CONTI LAW OFFICE

Thomás Lampster PINHEIRO NETO ADVOGADOS

José Augusto Leal CASTRO, BARROS, SOBRAL, GOMES ADVOGADOS

André Leão COSTA E TAVARES PAES SOCIEDADE DE ADVOGADOS

Alexandre Leite Ribeiro do Valle VM&L SOCIEDADE DE ADVOGADOS

Charles Lenzi
AES ELETROPAULO

Karina Lerner BARBOSA, MÜSSNICH & ARAGÃO ADVOGADOS

Rafael Lins e Silva Nascimento COSTA E TAVARES PAES SOCIEDADE DE ADVOGADOS

Guilherme Lippel SOUZA, CESCON, BARRIEU & FLESCH ADVOGADOS

Maury Lobo de Athayde CHAVES, GELMAN, MACHADO, GILBERTO E BARBOZA

Odilon Lopes UNITS AUDITORES INDEPENDENTES

Tiago Lopes SOUZA, CESCON, BARRIEU & FLESCH ADVOGADOS

Letícia Lucas BARALDI ADVOCACIA EMPRESARIAL

Zora Lyra VIEIRA, REZENDE, BARBOSA E GUERREIRO ADVOGADOS

Marina Maccabelli

Thiago Machado SOUZA, CESCON, BARRIEU & FLESCH ADVOGADOS

Pedro Maciel LEFOSSE ADVOGADOS

Lucilena Madaleno EY SERVIÇOS TRIBUTÁRIOS SS

Renato G.R. Maggio MACHADO, MEYER, SENDACZ E OPICE ADVOGADOS

José Guilherme do Nascimento Malheiro SOUZA, CESCON, BARRIEU & FLESCH ADVOGADOS Estêvão Mallet
MALLET E ADVOGADOS
ASSOCIADOS

Glaucia Mara Coelho MACHADO, MEYER, SENDACZ E OPICE ADVOGADOS

Johnatan Maranhao PINHEIRO NETO ADVOGADOS

Manuel Marinho
PWC BRAZIL

Deborah Marques SOUZA, CESCON, BARRIEU & FLESCH ADVOGADOS

Ana Marra EY SERVIÇOS TRIBUTÁRIOS SS

Stefania Martignago DE LUCA, DERENUSSON, SCHUTTOFF E AZEVEDO ADVOGADOS

Aldo Martinez SOUZA, CESCON, BARRIEU & FLESCH ADVOGADOS

Larissa Martins NORONHA ADVOGADOS

Vinicius Martins SOUZA, CESCON, BARRIEU & FLESCH ADVOGADOS

Renata Martins de Oliveira MACHADO, MEYER, SENDACZ E OPICE ADVOGADOS

Roberta R. Matheus LEFOSSE ADVOGADOS

Gisela Mation MACHADO, MEYER, SENDACZ E OPICE ADVOGADOS

Eduardo Augusto Mattar PINHEIRO GUIMARÃES ADVOGADOS

Gustavo Mattos VELLA PUGLIESE BUOSI GUIDONI

Marcelo Mattos VEIRANO ADVOGADOS

Thiago Medaglia
FELSBERG ADVOGADOS

Davi Medina Vilela VIEIRA, REZENDE, BARBOSA E GUERREIRO ADVOGADOS

Aloysio Meirelles de Miranda ULHÔA CANTO, REZENDE E GUERRA-ADVOGADOS

Adlilon Melo PWC BRAZIL

Adriano Mendes ASSIS E MENDES ADVOGADOS

Camila Mendes Vianna Cardoso KINCAID | MENDES VIANNA ADVOGADOS

Marianne Mendes Webber

Marina Meyer DE LUCA, DERENUSSON, SCHUTTOFF E AZEVEDO ADVOGADOS

Mônica Missaka NORONHA ADVOGADOS

Aline Moraes NORONHA ADVOGADOS

Lycia Moreira FRAGA, BEKIERMAN E CRISTIANO ADVOGADOS

Gustavo Morel
VEIRANO ADVOGADOS

Vladimir Mucury Cardoso CHEDIAK, LOPES DA COSTA, CRISTOFARO, MENEZES CÔRTES, RENNÓ E ARAGÃO ADVOGADOS

Ian Muniz VEIRANO ADVOGADOS

Ana Carolina Musa VIEIRA, REZENDE, BARBOSA E GUERREIRO ADVOGADOS

Cássio S. Namur SOUZA, CESCON, BARRIEU & FLESCH ADVOGADOS

Jorge Nemr *LEITE, TOSTO E BARROS* Flavio Nicoletti Siqueira

STTAS
Walter Nimir
ZEIGLER E MENDONÇA DE

BARROS SOCIEDADE DE ADVOGADOS (ZMB) Sergio Niskier

Vitor Novo LEITE, TOSTO E BARROS

Flavio Nunes

Michael O'Connor GUERRA E BATISTA ADVOGADOS

Evany Oliveira PWC BRAZIL

João Oliveira VEIRANO ADVOGADOS

Lidia Amalia Oliveira Ferranti VM&L SOCIEDADE DF ADVOGADOS

Eduardo Ono Terashima DEMAREST ADVOGADOS

Lucas Passos MACHADO, MEYER, SENDACZ E OPICE ADVOGADOS

Ivana Pedreira Coelho CASTRO, BARROS, SOBRAL, GOMES ADVOGADOS

Rogério Rabelo Peixoto BANCO CENTRAL DO BRASIL

Gabrielle Pelegrini VIEIRA, REZENDE, BARBOSA E GUERREIRO ADVOGADOS

Rafaela Pepe SOUZA, CESCON, BARRIEU & FLESCH ADVOGADOS

Paula Pereira SOUZA, CESCON, BARRIEU & FLESCH ADVOGADOS

Nivio Perez dos Santos NEW-LINK COM. EXT. LTDA

Maria Pia Bastos-Tigre Buchheim BASTOS - TIGRE, COELHO DA ROCHA E LOPES ADVOGADOS

Claudio Pieruccetti

VIEIRA, REZENDE, BARBOSA

VIEIRA, REZENDE, BARBOSA E GUERREIRO ADVOGADOS Antonio Claudio Pinto

da Fonseca CONSTRUTORA MG LTDA

Cássia Pizzotti *DEMAREST ADVOGADOS* Renato Poltronieri

DEMAREST ADVOGADOS Durval Araulo Portela Filho PWC BRAZIL

Marcos Prado SOUZA, CESCON, BARRIEU & FLESCH ADVOGADOS Antonio Celso Pugliese VELLA PUGLIESE BUOSI GUIDONI

Marcelo Pupo FELSBERG ADVOGADOS

Ricardo Quaresma XYZ EXPORT

João Ramos SOUZA, CESCON, BARRIEU & FLESCH ADVOGADOS

Ronaldo Rayes RAYES & FAGUNDES ADVOGADOS

Gabriella Reao ULHÔA CANTO, REZENDE E GUERRA-ADVOGADOS

Anita Reis SOUZA, CESCON, BARRIEU & FLESCH ADVOGADOS

Elisa Rezende
VEIRANO ADVOGADOS

Andreza Ribeiro SOUZA, CESCON, BARRIEU & FLESCH ADVOGADOS

Erika Ribeiro de Menezes Pascoal DE CONTI LAW OFFICE

Laura Ribeiro Vissotto 1º CARTÓRIO DE NOTAS DE SÃO JOSÉ DOS CAMPOS

Luis Fernando Riskalla LEITE, TOSTO E BARROS ADVOGADOS

Beatriz Roditi Lilenbaum NORONHA ADVOGADOS

Viviane Rodrigues SOUZA, CESCON, BARRIEU & FLESCH ADVOGADOS

Marcelo Rolim ROLINVEST

Fábio Rosas SOUZA, CESCON, BARRIEU & FLESCH ADVOGADOS

José Luiz Rossi SERASA SA

Lia Roston RAYES & FAGUNDES ADVOGADOS

Jorge Roylei Kou VELLA PUGLIESE BUOSI GUIDONI

Victor Saldanha BRAGA NASCIMENTO E ZILIO LAW FIRM

Cristina Salvador BARALDI ADVOCACIA EMPRESARIAL

Rodrigo Sanchez SERASA SA

Rafael Santos SOUZA, CESCON, BARRIEU & FLESCH ADVOGADOS

Priscilla Saraiva ULHÔA CANTO, REZENDE E GUERRA-ADVOGADOS

Carolina Guerra Sarti COSTA E TAVARES PAES SOCIEDADE DE ADVOGADOS

Julia Schulz Rotenberg DEMAREST ADVOGADOS

Sabine Schuttoff DE LUCA, DERENUSSON, SCHUTTOFF E AZEVEDO ADVOGADOS Fernando Semerdjian LOBO & DE RIZZO ADVOGADOS

Erik Sernik VELLA PUGLIESE BUOSI GUIDONI

Donizetti Antonio Silva DAS CONSULTORIA

Eduardo Simões Lanna SOUZA, CESCON, BARRIEU & FLESCH ADVOGADOS Michel Sigueira Batista

VIEIRA, REZENDE, BARBOSA E GUERREIRO ADVOGADOS Livia Sousa Borges Leal

DEMAREST ADVOGADOS

Guilherme Spinacé DEMAREST ADVOGADOS

WALTER STUBER CONSULTORIA JURÍDICA

Walter Stuber

Marcos Tabatschnic PWC BRAZIL

Rodrigo Takano MACHADO, MEYER, SENDACZ E OPICE ADVOGADOS

Bruno Tanus Job e Meira SOUZA, CESCON, BARRIEU & FLESCH ADVOGADOS

Celina Teixeira 18° OFICIO DE NOTAS

Rodrigo Teixeira LOBO & DE RIZZO ADVOGADOS

Maurício Teixeira Santos SOUZA, CESCON, BARRIEU & FLESCH ADVOGADOS

Milena Tesser RAYES & FAGUNDES ADVOGADOS

Carlos Augusto Texeira da Silva Gustavo Treistman VEIRANO ADVOGADOS

Gisele Trindade VELLA PUGLIESE BUOSI GUIDONI

Bruno Valente

PWC BRAZIL
Luiz Fernando Valente
De Paiva

PINHEIRO NETO ADVOGADOS Nickolas Valentin Risovas MACHADO, MEYER, SENDACZ E OPICE ADVOGADOS

Christiane Valese RAYES & FAGUNDES ADVOGADOS

Kamile Medeiros Valle SOUZA, CESCON, BARRIEU & FLESCH ADVOGADOS

Ronaldo C. Veirano VEIRANO ADVOGADOS Maria Tereza Vellano

AES ELETROPAULO
Anna Carolina Venturini
PINHEIRO NETO ADVOGADOS

Ademilson Viana

DEMAREST ADVOGADOS

Marcelo Viegas MAR & MAR ENGENHARIA

Ana Cecilia Viegas Madasi PINHEIRO NETO ADVOGADOS Hugo Vieira MUNDIE E ADVOGADOS Victoria Villela Boacnin PINHEIRO NETO ADVOGADOS

FELSBERG ADVOGADOS

Rafael Vitelli Depieri 1° CARTÓRIO DE NOTAS DE SÃO JOSÉ DOS CAMPOS

José Carlos Wahle VEIRANO ADVOGADOS

Eduardo Guimarães Wanderley VEIRANO ADVOGADOS

Karin Yamauti Hatanaka SOUZA, CESCON, BARRIEU & FLESCH ADVOGADOS

Natalia Yazbek
VEIRANO ADVOGADOS

Flavio Yoshida RAYES & FAGUNDES ADVOGADOS

Andre Zanin de Oliveira FEDERAÇÃO NACIONAL DAS AGÊNCIAS DE NAVEGAÇÃO MARÍTIMA FENAMAR

BRUNEI DARUSSALAM

ABDULLAH AHMAD ARCHITECTS

ARKITEK IBRAHIM ECO BUMI ARKITEK

KHA ARKITEK

RIDZLAN LIM ADVOCATES & SOLICITORS

Zainon Abang LANDS DEPARTMENT, MINISTRY OF DEVELOPMENT

Rena Azlina Abd Aziz REGISTRY OF COMPANIES & BUSINESS NAMES

Amiruddin Abdul Aziz ARKITEK AZIZ

HJH Siti Norishan HJ Abdul Ghafor AUTORITI MONETARI BRIJNEI DARUSSALAM

Nur Shahreena Abdullah TABUNG AMANAH PEKERJA

Saharana Ahmad LANDS DEPARTMENT, MINISTRY OF DEVELOPMENT

Hajah Norajimah Haji Aji DEPARTMENT OF LABOR, MINISTRY OF HOME AFFAIRS

Erma Ali Rahman REGISTRY OF COMPANIES & BUSINESS NAMES

Aishah Alkaff

Najibah Aziz ROYAL CUSTOMS AND EXCISE DEPARTMENT

Mohammed Roaizan bin Haji Johari AUTORITI MONETARI BRUNEI DARUSSALAM

Kasmat Bin Hj Kaling NBT (BRUNEI)

Mahri Bin Hj Latif GEMILANG LATIF ASSOCIATES

Mohamad Iskandar Zulkarnain Bin Omar Ali ZULS PARTNERS LAW OFFICE

Penigran Nina Jasmine Binti AUTORITI MONETARI BRI INEL DARI ISSAI AM Siti Norzainah Binti Azharan AUTORITI MONETARI BRUNEI DARUSSALAM

Robin Cheok
CHEOK ADVOCATES
& SOLICITORS

Wong Chung Hong CHUNG HONG SDN. BHD.

Zul'Amali DP H Idris ARKITEK IDRIS

Kunal Fabiani

Simon Guidecoq

Mohammad Faizal Haji Ali BRUNEI METHANOL COMPANY

Nina Jasmine Haji Bahrin AUTORITI MONETARI BRUNEI DARUSSALAM

Norzanah Hambali LANDS DEPARTMENT, MINISTRY OF DEVELOPMENT

Norizzah Hazirah Hj Awg Hussin DEPARTMENT OF LABOR, MINISTRY OF HOME AFFAIRS

Farah Kong AUTORITI MONETARI BRUNEI DARUSSALAM

Susan Law D'SUNLIT SDN BHD

Simon Leong
KR KAMARULZAMAN
& ASSOCIATES

Kathy Lim C H WILLIAMS TALHAR & WONG SDN BHD

Muhammad Billy Lim Abdul Aziz *ARKITEK REKAJAYA*

Harold Ng CCW PARTNERSHIP

Ahmad Norhayati SEPAKAT SETIA PERUNDING ENGINEERING CONSULTANT

Siti Norishan AUTORITI MONETARI BRUNEI DARUSSALAM

Ghazalin Pengarah LANDS DEPARTMENT, MINISTRY OF DEVELOPMENT

Awangku Aziz Pengiran Ali Hassan ENERGY AND INDUSTRY DEPARTMENT

Dayang Hajah Rahayu Dato Paduka Haji Abdul Razak DARUSSALAM ASSETS SDN BHD

Veronica K Rajakanu ZULS PARTNERS LAW OFFICE

Wario Tacbad

ARKITEK HAZA

B.T. FORWARDING COMPANY

Bernard Tan Thiam Swee

Ting Tiu Pheng ARKITEK TING

Cecilia Wong TRICOR (B) SDN BHD

Kie Kong Yeong B.T. FORWARDING COMPANY

Soon Teck Yu PETAR PERUNDING SDN BHD Mahmoud Syaheer Yusoff TABUNG AMANAH PEKERJA

Zulina Zainal Abidin ROYAL CUSTOMS AND EXCISE DEPARTMENT

BULGARIA

Svetlin Adrianov PENKOV, MARKOV & PARTNERS

Stefan Angelov
V CONSULTING BULGARIA

Rusalena Angelova DJINGOV, GOUGINSKI, KYUTCHUKOV & VELICHKOV

Elitsa Asenova KINKIN & PARTNERS

Ina Bankovska KINKIN & PARTNERS

Mileslava Bogdanova-Misheva TSVETKOVA BEBOV KOMAREVSKI

Marina Borisova KINKIN & PARTNERS

Plamen Borissov BORISSOV & PARTNERS

Emil Cholakov LM LEGAL SERVICES LTD.

Christopher Christov PENEV LLP

Nikolay Cvetanov PENKOV, MARKOV & PARTNERS

Ralitza Damyanova DELCHEV & PARTNERS LAW FIRM

Maria Danailova DANAILOVA, TODOROV AND PARTNERS LAW FIRM

Emil Delchev DELCHEV & PARTNERS LAW FIRM

Daniel Borisov Delev SOFIA MUNICIPALITY - TOWN HALL

Kostadinka Deleva GUGUSHEV & PARTNERS

Valeria Dieva KALAIDJIEV & GEORGIEV

George Dimitrov DIMITROV, PETROV & CO.

Tzvetelina Dimitrova GEORGIEV, TODOROV & CO.

Alexandra Doytchinova SCHOENHERR

Simeon Draganov GEODESY, CARTOGRAPHY AND CADASTER AGENCY

Silvia Dulevska BULGARIAN NATIONAL BANK

Krasimir Gebrev GEODESY, CARTOGRAPHY AND CADASTER AGENCY

Zornitsa Genova CEZ DISTRIBUTION BULGARIA AD, MEMBER OF CEZ GROUP

Ani Petkova Georgieva
NATIONAL REVENUE AGENCY

Tatiana Gerganova SOFIA MUNICIPALITY - TOWN HALL

Ralitsa Gougleva DJINGOV, GOUGINSKI, KYUTCHUKOV & VELICHKOV Kristina Gouneva DOBREV & LYUTSKANOV

Katerina Gramatikova DOBREV & LYUTSKANOV

Hristian Gueorguiev DINOVA RUSEV & PARTNERS

Stefan Gugushev
GUGUSHEV & PARTNERS

Yassen Hristev
KINKIN & PARTNERS

Hristina Hristova DHL EXPRESS BULGARIA

Velyana Hristova PENKOV, MARKOV & PARTNERS

Krasimira Ignatova PWC BULGARIA

Iliya Iliev
PRIMORSKA AUDIT
COMPANY - MEMBER
OF RUSSELL BEDFORD

Ginka Iskrova PWC BULGARIA

Rossen Ivanov ARSOV, NACHEV, GANEVA

Vesela Kabatliyska DINOVA RUSEV & PARTNERS

Angel Kalaidjiev
KALAIDJIEV & GEORGIEV

Vladi Kalinov SOFIA MUNICIPALITY - TOWN HALI

Dessislava Karpulska PWC BULGARIA

Hristina Kirilova KAMBOUROV & PARTNERS

Violeta Kirova BOYANOV & CO. Nikolay Kolev

BOYANOV & CO.
Rada Koleva
PWC BULGARIA

Ilya Komarevski TSVETKOVA BEBOV KOMAREVSKI

Yavor Kostov ARSOV, NACHEV, GANEVA

Yordan Kostov

Stephan Kyutchukov DJINGOV, GOUGINSKI, KYUTCHUKOV & VELICHKOV

Anita Laleva NATIONAL REVENUE AGENCY

Nina Lazarova REGISTRY AGENCY OF BULGARIA

Jordan Manahilov BULGARIAN NATIONAL BANK

Todor Manev DOBREV & LYUTSKANOV

Svetozar Manolov SOFIA MUNICIPALITY - TOWN HALL

Hristina Manolova DANAILOVA, TODOROV AND PARTNERS LAW FIRM

Ivan Marinov DELCHEV & PARTNERS LAW FIRM

Elena Marinova

BULGARIAN NATIONAL BANK Dimitrinka Metodieva GUGUSHEV & PARTNERS Slavi Mikinski LEGALEX LAW OFFICE

Yordan Minkov DINOVA RUSEV & PARTNERS

Lyubomira Miteva KINKIN & PARTNERS

Yordanka Mravkova REGISTRY AGENCY OF BULGARIA

Vladimir Natchev ARSOV, NACHEV, GANEVA

Yordan Naydenov BOYANOV & CO.

Hristo Nihrizov DIMITROV, PETROV & CO.

Maria Pashalieva PENKOV, MARKOV & PARTNERS

Viktor Pavlov
DIRECTORATE FOR STATE
SUPERVISION CONTROL
IN CONSTRUCTION

Ilian Petkov ISPDD Teodora Popova

PENEV LLP

Bozhko Poryazov DELCHEV & PARTNERS LAW FIRM

Maria Pramatarova SOFIA MUNICIPALITY - TOWN HALL

Nikolay Radev KINKIN & PARTNERS

Silvia Ribanchova SCHOENHERR

Milen Rusev DINOVA RUSEV & PARTNERS

Aneta Sarafova DANAILOVA, TODOROV AND PARTNERS LAW FIRM

Boiko Sekiranov SOFIA MUNICIPALITY - TOWN

Gergana Shinikova

Julian Spassov MCGREGOR & PARTNERS

Krum Stanchev ELIA PLC Petar Stefanov

RUTEX
Nina Stoeva
LEGALEX LAW OFFICE

Tsvetelina Stoilova KINKIN & PARTNERS

Roman Stoyanov PENKOV, MARKOV & PARTNERS

Donka Stoyanova DIMITROV, PETROV & CO.

Vessela Tcherneva-Yankova V CONSULTING BULGARIA

Yordan Terziev ARSOV, NACHEV, GANEVA

Alexandrina Terziyska GUGUSHEV & PARTNERS Laura Thomas LM LEGAL SERVICES LTD.

Kaloyan Todorov DANAILOVA, TODOROV AND PARTNERS LAW FIRM Svilen Todorov TODOROV & DOYKOVA I AW FIRM

Lyubomira Todorova KINKIN & PARTNERS

Toma Tomov DOBREV & LYUTSKANOV

Dilyana Tsoleva KINKIN & PARTNERS

Georgi Tzvetkov DJINGOV, GOUGINSKI, KYUTCHUKOV & VELICHKOV

Dimitar Georgiev Valkanov SOFIA WATER

Miroslav Varnaliev UNIMASTERS LOGISTICS PLC

Siyana Veleva KINKIN & PARTNERS

Dimitar Plamenov Velichkov GEODESY, CARTOGRAPHY AND CADASTER AGENCY

Mariana Velichkova TSVETKOVA BEBOV KOMAREVSKI

Nedyalka Vylcheva DELCHEV & PARTNERS LAW FIRM

Monika Yaneva KALAIDJIEV & GEORGIEV

Sofia Yordanova

lliyana Zhoteva REGISTRY AGENCY OF BULGARIA

BURKINA FASO

BCEAO

CREDITINFO VOLO

GIFA SARL

JOHN W. FFOOKS & CO.

NAVITRANS

Pierre Abadie CABINET PIERRE ABADIE

Seydou Balama ETUDE MAÎTRE BALAMA SEYDOU

Victoire Bambara
CABINET D'AVOCATS
MOUMOUNY KOPIHO

Arsène Bazi AB ENERGIE

Aimé Bonkoungou SONABEL

Dieudonne Bonkoungou SCPA THEMIS-B

Bobson Coulibaly CABINET D'AVOCATS BARTHÉLEMY KERE

Sansan Césaire Kambou CABINET D'ARCHITECTURE AGORA BURKINA

Aly Kanaté

Vincent Armand Kobiané ARDI – ARCHITECTES CONSEILS

Moumouny Kopiho CABINET D'AVOCATS MOUMOUNY KOPIHO

Armand Kpoda SCPA THEMIS-B

Sawadogo Natou CABINET D'AVOCATS MOUMOUNY KOPIHO Ali Neya CABINET D'AVOCATS ALI NEYA

Sayouba Neya CABINET D'AVOCATS ALI NEYA

Eric N'Guessan

Lamoussa H. Ouattara CABINET D'AVOCATS MOUMOUNY KOPIHO

Anna T. Ouattara-Sory CABINET ME PAULIN SALAMBÉRÉ

André Ouedraogo CABINET BONKOUNGOU

Madina Ouedraogo BUREAU D'ASSISTANCE À LA CONSTRUCTION (BAC) SARL

Martin Ouedraogo UNION INTERNATIONALE DE NOTARIAT

N. Henri Ouedraogo DIRECTION GÉNÉRALE DES IMPÔTS

Oumarou Ouedraogo CABINET OUEDRAOGO

Ousmane Honore Ouedraogo MAISON DE L'ENTREPRISE DU BURKINA FASO

Roger Omer Ouédraogo ASSOCIATION PROFESSIONNELLE DES TRANSITAIRES & COMMISSIONNAIRES EN DOUANE AGRÉES

Assana Pare
CABINET D'AVOCATS
MOUMOUNY KOPIHO

Jules Sadou CABINET D'AVOCATS MOUMOUNY KOPIHO

Kady Salia CABINET D'AVOCATS MOUMOUNY KOPIHO

Hermann Lambert Sanon GROUPE HAGE

Moussa Ousmane Sawadogo DIRECTION GÉNÉRALE DES IMPÔTS

Abdoul Aziz Son CABINET PIERRE ABADIE

Marc N. Souga CABINET D'AVOCATS MOUMOUNY KOPIHO

Alassane Tiemtore AUTORITÉ DE RÉGULATION DU SOUS-SECTEUR DE L'ELECTRICITÉ (ARSE)

Franceline Toé-Bouda CABINET D'AVOCATS ME FRANCELINE TOÉ-BOUDA

Bouba Yaguibou SCPA YAGUIBOU & ASSOCIÉS

Raïssa Yo CABINET D'AVOCATS ALI NEYA

Albert Zoma

CARINET D'AVOCATS ALI NEYA

CARINET D'AVOCATS ALI NEYA

Ousmane Prosper Zoungrana TRIBUNAL DE GRANDE INSTANCE DE OUAGADOUGOU

BURUNDI

AGENCE DE PROMOTION DES INVESTISSEMENTS

BANQUE DE LA RÉPUBLIQUE DU BURUNDI

MINISTÈRE DES FINANCES

OBR PSD

Gahama Alain FINABANK SA

Jean Marie Barambona UNIVERSITÉ DU BURUNDI

Cyprien Bigirimana MINISTÈRE DE LA JUSTICE

Remy Bigirimana GUICHET UNIQUE DE BURUNDI

Jean-Marie Bukware GUICHET UNIQUE DE CRÉATION D'ENTREPRISE

Joseph Gitonyotsi

Ange-Dorine Irakoze
RUBEYA & CO. ADVOCATES

René-Claude Madebari LEGAL SOLUTION CHAMBERS

Stanislas Makoroka UNIVERSITÉ DU BURUNDI

Anatole Miburo
CABINET ANATOLE MIBURO

Anatole Nahayo
UNIVERSITÉ DU BURUNDI

Horace Ncutiyumuheto NCUTI LAW FIRM & CONSULTANCY

Claude Ndayimirije CGPR

Charles Nihangaza CONSULTANT CHARLES NIHANGAZA

Janvier Nsengiyumva REGIDESO

Emmerence Ntahonkuriye DIRECTION GÉNÉRAL DE L'URBANISME ET L'HABITAT (DGUH)

Happy-Hervé Ntwari LEGAL SOLUTION CHAMBERS

Patrick-Didier Nukuri BURUNDI LEGAL SPACE

Déogratias Nzemba AVOCAT À LA COUR

Hubert Jacques Nzigamasabo ABUTIP

Willy Rubeya RUBEYA & CO. ADVOCATES

Benjamin Rufagari GPO PARTNERS BURUNDI, A CORRESPONDENT FIRM OF DEI OITTE

Fabien Segatwa ETUDE ME SEGATWA

Gabriel Sinarinzi
CABINET ME GABRIEL SINARINZI

CABO VERDE

Tiago Albuquerque Dias DELOITTE

David Almada
D. HOPFFER ALMADA
& ASSOCIADOS

Bruno Andrade Alves PWC PORTUGAL

Luís Filipe Bernardo

Jelson C. Vicente

AGENCIA DESPACHO

ADLIANEIRO JOSE MARIA I RV

Susana Caetano PWC PORTUGAI Vasco Carvalho Oliveira Ramos ENGIC ENGENHEIROS ASSOCIADOS I DA

Ilídio Cruz ILIDIO CRUZ & ASSOCIADOS - SOCIEDADE DE ADVOGADOS RL

Paulo David UBAGO GROUP -FRESCOMAR, SA

Manuel de Pina SAMP - SOCIEDADES DE ADVOGADOS

Daniel Delgado INLOGISTICS - AGÊNCIA DE NAVEGAÇÃO E TRANSITÁRIOS SA

Dúnia Delgado

Jorge Lima Delgado Lopes CONSULTOR GOVERNAÇÃO FLETRÓNICA

Amanda Fernandes ILIDIO CRUZ & ASSOCIADOS - SOCIEDADE DE ADVOGADOS RL

Brites Fernandes
PMAR CABO VERDE

Tomás Garcia Vasconcelos DELOITTE

Joana Gomes Rosa ADVOCACIA - CONSULTORIA

Avdesh Kumar IMD TRADING, I DA

Mirco Lima PISO - SOC. DE IMOBILIÁRIA E CONTRUCÕES, LDA

José Maria Lima Barbosa Vicente AGENCIA DESPACHO ADUANEIRO JOSE MARIA LBV

Teresa Livramento Monteiro DULCE LOPES, SOLANGE LISBOA RAMOS, TERESA LIVRAMENTO MONTEIRO-SOCIEDADE DE ADVOGADOS

Ana Cristina Lopes Semedo BANCO DE CABO VERDE

João Medina NEVILLE DE ROUGEMONT & ASSOCIADOS

Fernando Aguiar Monteiro

Wanderleya Nascimento SAMP - SOCIEDADES DE ADVOGADOS

Alexandra Nunes

João Nunes CSA – CABO VERDE SHIPPING AGENCY, LDA

João Pereira

Luis Quinta MAERSK LINE CABO VERDE, SA

Clóvis Ramos ILIDIO CRUZ & ASSOCIADOS - SOCIEDADE DE ADVOGADOS RL

Rafael Rocha Fernandes MUNICIPALITY OF PRAIA

José Rui de Sena AGÊNCIA DE DESPACHO ADUANEIRO FERREIRA E SENA LDA Lidia Sancha
ILIDIO CRUZ &
ASSOCIADOS - SOCIEDADE
DE ADVOGADOS RI

Viviane Santos SAMP - SOCIEDADES DE ADVOGADOS

Tito Lívio Santos Oliveira Ramos ENGIC ENGENHEIROS ASSOCIADOS LDA

Lanre Smith BOM SPEC, LDA Armindo Sousa

FPS

José Spinola FPS

Salvador Varela ADVOCACIA CONSULTORIA JURÍDICA

Leendert Verschoor PWC PORTUGAL

CAMBODIA

CREDIT BUREAU (CAMBODIA) CO. LTD.

Chankoulika Bo BNG LEGAL

Lam Bui MAERSK LINE CAMBODIA

Seng Bun Huy MAR ASSOCIATES

Buth Bunsayha ACLEDA BANK PLC

Sreypeou Chaing
CSP & ASSOCIATES LAW FIRM

Vajiravann Chamnan DFDL MEKONG (CAMBODIA) CO. LTD.

Eaknguon Chea

Phanin Cheam MUNICIPALITY OF PHNOM PENH BUREAU OF URBAN AFFAIRS

Heng Chhay R&T SOK & HENG LAW OFFICE

Rina Chhun HBS LAW

Ouk Chittra ELECTRICITÉ DU CAMBODGE (EDC)

Sopheak Virya Chroeng ARBITRATION COUNCIL FOUNDATION

Sou Doungchay MAR ASSOCIATES

Monyrith Eng HML LAW GROUP & CONSULTANTS Darwin Hem

Pagnawat Heng P&A ASIA LAW OFFICE

Charles Ngoc-Khoi Hoang HBS LAW

Sovanvotey Hok HBS LAW

Hans Hwang SOK XING & HWANG

Xing Jiajia SOK XING & HWANG

Sophorne Kheang DFDL MEKONG (CAMBODIA) CO. LTD. Robert M. King *EY*

Sylvain Larbi

Sereyrath Kiri SCIARONI & ASSOCIATES

Kunthy Koy KN LEGAL CONSULTING

BNG LEGAL
Alex Larkin
DFDL MEKONG
(CAMBODIA) CO. LTD.

Kang Leap HML LAW GROUP & CONSULTANTS

Souhuoth Leng
P&A ASIA LAW OFFICE

Chanmakara Ly DFDL MEKONG (CAMBODIA) CO. LTD.

Tayseng Ly HBS LAW

Samvutheary Mao HML LAW GROUP & CONSULTANTS

Sadao Matsubara HBS LAW

Nimmith Men ARBITRATION COUNCIL FOUNDATION

Samorn Mike HBS LAW

Sophanny Mom ARBITRATION COUNCIL FOUNDATION

Kaing Monika
THE GARMENT
MANUFACTURERS

ASSOCIATION IN CAMBODIA
Koy Neam
KN LEGAL CONSULTING

Vandeth Nguon PWC CAMBODIA

Nith Niteyana SOK SIPHANA & ASSOCIATES

Daniel Noonan SCIARONI & ASSOCIATES

Clint O'Connell DFDL MEKONG

(CAMBODIA) CO. LTD.
Sophea Om

ACLEDA BANK PLC Sokvirak Pheang PWC CAMBODIA

Porchhay Phoung

SCIARONI & ASSOCIATES

Charkreymorkord Pok

BNG LEGAL Sok Ren Polina

SOK SIPHANA & ASSOCIATES

Robert Porter VDB LOI

Allen Prak P&A ASIA LAW OFFICE

Borapyn Py DFDL MEKONG (CAMBODIA) CO. LTD.

Matthew Rendall SOK SIPHANA & ASSOCIATES

Navinth Rethda R&T SOK & HENG LAW OFFICE

Chris Robinson
DFDL MEKONG
(CAMBODIA) CO. LTD.

Somarith Sam ELECTRICITÉ DU CAMBODGE (EDC)

Vattanakvisal San BNG LEGAL

Chhe Sao Elen SOK SIPHANA & ASSOCIATES

Neak Seakirin NEAK LAW OFFICE

Leung Seng VDB LOI Bopha Sin

BNG LEGAL
Sao Socheata

SOK SIPHANA & ASSOCIATES

Chanraksa Soeung P&A ASIA LAW OFFICE

Lor Sok SOK XING & HWANG

Neou Sonika SOK SIPHANA & ASSOCIATES

Tiv Sophonnora R&T SOK & HENG LAW OFFICE

Samnangvathana Sor DFDL MEKONG (CAMBODIA) CO. LTD.

Sou Sorphea SOK XING & HWANG

Nget Sovannith
P&A ASIA LAW OFFICE

Kun Sovanrithy
SOK SIPHANA & ASSOCIATES

Kheng Taingpor MAR ASSOCIATES

Heng Thy
PWC CAMBODIA

Thavsothaly Tok BNG LEGAL

Reangsey Darith Touch

Kong Vibol GENERAL DEPARTMENT OF TAXATION

Vannida Yen ARBITRATION COUNCIL FOUNDATION

Lyhout Yin HBS LAW

Thearith You SOK SIPHANA & ASSOCIATES

Potim Yun VDB LOI

CAMEROON

ETUDE ME ETOKE

Armelle Silvana Abel MOJUFISC MONDE JURIDIOUE ET FISCAL

Armelle Silvana Abel Piskopanis MOJUFISC MONDE JURIDIOUF FT FISCAI

Roland Abeng THE ABENG LAW FIRM

Elisabeth Ajamen

BEAC SIÈGE

Oscar Alebga THE ABENG LAW FIRM

Rosine Pauline Amboa MOJUFISC MONDE

Cyrano Atoka CABINET FRANCINE NYOBE Lolita Bakala Mpessa CAMEROUN AUDIT INTERNATIONAL (CAC INTERNATIONAL)

Thomas Didier Remy Batoumbouck CADIRE

Pierre Bertin Simbafo BICEC

Isidore Biyiha GUICHET UNIQUE DES OPERATIONS DU COMMERCE EXTERIEUR-GIE

Ahmadou Bouba Oumarou

Elvis Chenwi CHENWI & ASSOCIES

Paul Marie Djamen MOBILE TELEPHONE NETWORKS CAMEROON (MTN)

Aurélien Djengue Kotte CABINET EKOBO Joseph Djeuga

SOTRAFIC

Laurent Dongmo JING & PARTNERS

William Douandji
ARCHITECT AND PARTNERS

Narcisse Ekome Essake EKOME ESSAKE & ASSOCIÉS

Ebot Elias Arrey ARC CONSULTANTS LTD.

Philippe Claude Elimbi Elokan

Marie Marceline Enganalim ETUDE ME ENGANALIM MARCELINE

Cédric Enyime VANTURE CONSULTING

Hyacinthe Clément Fansi Ngamou NGASSAM, FANSI & MOUAFO AVOCATS ASSOCIÉS

Berlise Fimeni Djieya ATANGA LAW OFFICE

Sorelle Fonssouo Mogo JING & PARTNERS

Marie Cécile Fopoussi Philippe Fouda Fouda BEAC SIÈGE

Nicaise Ibohn THE ABENG LAW FIRM

Paul T. Jing JING & PARTNERS

Manguele Joseph
BOLLORÉ AFRICA LOGISTICS

Thérese Joumessi ATANGA LAW OFFICE

Christian Kamdoum PWC CAMEROUN

Claude Koumba CFAO CAMEROON

Jean-Aime Kounga THE ABENG LAW FIRM

Gaelle Kuitche NGASSAM, FANSI & MOUAFO AVOCATS ASSOCIÉS

Serge Madola Tchande Magloire

PWC CAMEROUN

Philippe Mbele Michel-Antoine Mben

Michel-Antoine Mben NGASSAM, FANSI & MOUAFO AVOCATS ASSOCIÉS Augustin Yves Mbock Keked CADIRF

Jacques Mbongue Eboa CABINET D'AVOCATS GÉRARD WOLBER

Constantin Didier Medou Medou CABINET MEDOU

Ivan Mélachéo
VANTURE CONSULTING

Jules Minamo KARVAN FINANCE

Mungu Mirabel
THE ABENG LAW FIRM
Danielle Moukouri

D. MOUKOURI & PARTNERS
Jean Jacques Mpanjo Lobe

MCA AUDIT & CONSEIL

Arielle Christiane Marthe
Mpeck

ATANGA LAW OFFICE
Marie Agathe Ndeme

CADIRE

Manfred Ndock Ekoum

Manfred Ndock Ekoume GUINESS CAMEROON

Bernard Ngaibe THE ABENG LAW FIRM

Ntah Charlote Ngara ATANGA LAW OFFICE

Virgile Ngassam Njiké NGASSAM, FANSI & MOUAFO AVOCATS ASSOCIÉS

Dieu le Fit Nguiyan UNIVERSITÉ DE DOUALA

Urbain Nini Teunda George Njangtang CONTEC SARL

Carine Obama Fossey MOJUFISC MONDE JURIDIOUF FT FISCAL

Jacob Oben
JING & PARTNERS

Jasmine Ouethy MUEKE A DOUALA AU CAMEROUN

Ernest Pilo

llias Poskipanis MOJUFISC MONDE JURIDIQUE ET FISCAL

Paul-Gérard Pougoue

Bolleri Pym UNIVERSITÉ DE DOUALA Claude Simo

CL AUDIT ET CONSEI

Aurelie Joelle Tatang Ngadjeu ATANGA LAW OFFICE

Hélène Florette Tchidjip Kapnang ATANGA LAW OFFICE

Alain Tchiegang Dieukwa ATANGA LAW OFFICE

Emmanuel Tchiffo ATANGA LAW OFFICE Pierre Morgant Tchuikwa

CADIRE

Marcelle Tello NGASSAM, FANSI & MOUAFO AVOCATS ASSOCIÉS

Floriand Tiemeni Djieya ATANGA LAW OFFICE Nadine Tinen Tchadgoum PRICEWATERHOUSECOOPERS TAX & LEGAL SARL

Chrétien Toudjui AFRIQUE AUDIT CONSEIL BAKER TILLY

Bergerele Reine Tsafack Dongmo MOJUFISC MONDE JURIDIQUE ET FISCAL

Eliane Yomsi KARVAN FINANCE

Philippe Zouna PWC CAMEROUN

CANADA

TRANSUNION CANADA

David Bish TORYS LLP

Paul Boshyk MCMILLAN LLP

David Chapman PWC CANADA

John Craig FASKEN MARTINEAU DUMOULIN LLP

Kim Deochand

CORPORATIONS CANADA

Audrey Diamant

Isabelle Foley
CORPORATIONS CANADA

Ross Francis FOGLER RUBINOFF

Robert Frazer BLAKE, CASSELS & GRAYDON, MEMBER OF LEX MUNDI

Paul Gasparatto
ONTARIO ENERGY BOARD

Attila Gaspardy
PWC CANADA

Salma Gilani BLAKE, CASSELS & GRAYDON,

MEMBER OF LEX MUNDI Christopher Gillespsie GILLESPIE-MUNRO INC.

Yoine Goldstein MCMILLAN LLP

Talia Gordner BLANEY MCMURTRY LLP

John Gotts PWC CANADA

Mary Grozdanis FOGLER RUBINOFF

John J. Humphries TORONTO CITY HALL

A. Max Jarvie

MCMILLAN LLP

Andrew Kent

MCMILLAN LLP

Jordan Knowles

BLAKE, CASSELS & GRAYDON,

MEMBER OF LEX MUNDI Joshua Kochath

COMAGE CONTAINER LINES
Eric Leinveer
BLAKE, CASSELS & GRAYDON,

MEMBER OF LEX MUNDI Jon A. Levin FASKEN MARTINEAU

DUMOULIN LLP Alex Liszka IBI GROUP INC. Catherine MacInnis IBI GROUP INC.

Mike Maodus BLAKE, CASSELS & GRAYDON, MEMBER OF LEX MUNDI

Matthew Merkley BLAKE, CASSELS & GRAYDON, MEMBER OF LEX MUNDI

William Northcote

Meaghan Parry BLAKE, CASSELS & GRAYDON, MEMBER OF LEX MUNDI

Daniel Peterson

DAVIES WARD PHILLIPS &

VINEBERG LLP (TORONTO)

Martin Pinard
CORPORATIONS CANADA

Gautam Rishi

Gaynor Roger SHIBLEY RIGHTON LLP

Harris M. Rosen FOGLER RUBINOFF

Patrick Shaunessy TORYS LLP

Daniel Styler

BLAKE, CASSELS & GRAYDON,

MEMBER OF LEX MUNDI

John Tobin

Shane Todd FASKEN MARTINEAU DUMOULIN LLP

Sharon Vogel
BORDEN LADNER GERVAIS LLP

George Waggott MCMILLAN LLP

Andrea White SHIBLEY RIGHTON LLP

CENTRAL AFRICAN REPUBLIC

GUICHET UNIQUE DE FORMALITÉS DES ENTREPRISES (GUFE)

Elisabeth Ajamen BEAC SIÈGE

Jean Christophe Bakossa L'ORDRE CENTRAFRICAIN DES ARCHITECTES

Jean-Noël Bangue COUR DE CASSATION DE BANGUI

Blaise Banguitoumba ENERCA (ENERGIE CENTRAFRICAINE)

Thierry Chaou SOFIA CREDIT

Maurice Dibert-Dollet MINISTÈRE DE LA JUSTICE

Emile Doraz-Serefessenet CABINET NOTAIRE DORAZ-SEREFESSENET

Jacques Eboule SDV LOGISTICS

Philippe Fouda Fouda BEAC SIÈGE

Cyr Gregbanda BAMELEC

Marious Guibaut Metongo BOLLORÉ AFRICA LOGISTICS EN RÉPUBLIQUE CENTRAFRICAINE Laurent Hankoff ENERCA (ENERGIE CENTRAFRICAINE)

Ludovic Médard Kolengue Kaye AVOCATS SANS FRONTIÈRES

Jean Paul Maradas Nado MINISTÈRE DE L'URBANISME

Serge Médard Missamou CLUB OHADA RÉPUBLIQUE CENTRAFRICAINE

Yves Namkomokoina TRIBUNAL DE COMMERCE DE BANGUI

Rigo-Beyah Parse CABINET PARSE

Tahina Nathalie Rajaonarivelo JOHN W. FFOOKS & CO.

Francky Rakotondrina
JOHN W. FFOOKS & CO.

Ghislain Samba Mokamanede BAMELEC

CHAD

3ACE COMMERCE ENERGIE ET ETUDE

Elisabeth Ajamen BEAC SIÈGE

Oscar d'Estaing Deffosso

Thomas Dingamgoto CABINET THOMAS DINGAMGOTO

Mahamat Ousman Djidda ARCHITECTURAL

Philippe Fouda Fouda BEAC SIÈGE

Prosper Kemayou TRANSIMEX TCHAD SA

Mahamat Kikigne

Jean Paul Nendigui N CONSULTING

Guy Emmanuel Ngankam PRICEWATERHOUSECOOPERS TAX & LEGAL SARL

Issa Ngarmbassa ETUDE ME ISSA NGAR MBASSA

Benga Nomen Christopher EXPRESS CARGO

Joseph Pagop Noupoué

EY JURIDIQUE ET FISCAL TCHAD

Jean Bernard Padare SOCIÉTÉ CIVILE PROFESSIONNELLE PADARE & GONFOULI

Nissaouabé Passang ETUDE ME PASSANG

Anselme Patipéwé Njiakin EY JURIDIQUE ET FISCAL TCHAD

Diane Sobmeka Pofinet SOCIÉTÉ CIVILE PROFESSIONNELLE PADARE & GONFOULI

Tahina Nathalie Rajaonarivelo JOHN W. FFOOKS & CO.

Claudia Randrianavory JOHN W. FFOOKS & CO.

Nastasja Schnorfeil-Pauthe

Ahmat Senoussi ARCHITECTURAL

Abakar Ousman Sougui DIRECTION DE LA PROMOTION ECONOMIQUE ET DU SECTEUR PRIVÉ Nadine Tinen Tchadgoum PRICEWATERHOUSECOOPERS TAX & LEGAL SARL

Masrangue Trahogra

CABINET D'AVOCATS ASSOCIÉS

Abdoulaye Yacouba MAIRIE DE N'DJAMENA

Mahamat Tahir Youssouf Nahar GUICHET UNIQUE DE CREATIONS D'ENTREPRIES

Sobdibé Zoua

CABINET SOBDIBÉ ZOUA

Patedjore Zoukalne MINISTÈRE DE L'URBANISME, DE L'HABITAT, DES AFFAIRES FONCIÈRES ET DES DOMAINES

CHILE

BOLETÍN DE INFORMACIONES COMFRCIAI ES

Andrea Abdala MORALES, BESA & CÍA LTDA

Leticia Acosta Aguirre REDLINES GROUP

Rodrigo Albagli ALBAGLI ZALIASNIK ABOGADOS

Fernando Arab MORALES. BESA & CÍA LTDA

Luis Avello

Angeles Barría PHILIPPI, PRIETOCARRIZOSA FERRERO DU & URÍA

María José Becker MORALES, BESA & CÍA LTDA

Sandra Benedetto PWC CHILE

Jorge Benitez Urrutia

María José Bernal PHILIPPI, PRIETOCARRIZOSA FERRERO DU & URÍA

Mario Bezanilla ALCAÍNO ABOGADOS

Fernando Binder PWC CHILE

Rodrigo Cabrera Ortiz ENEL DISTRIBUCIÓN CHILE SA

Marcelo Caceres Jara CACERES STUDIO ARQUITECTURA

Raimundo Camus Varas YRARRÁZAVAL, RUIZ-TAGLE, GOLDENBERG, LAGOS & SILVA

Miguel Capo Valdes BESALCO SA

Héctor Carrasco SUPERINTENDENCIA DE BANCOS Y INSTITUCIONES FINANCIERAS CHILE

María Jesus Carrasco URENDA, RENCORET, ORREGO Y DÖRR

Isaac Cea
ICEA PROYECTOS E

INSTALACIONES ELECTRICAS Andrés Chirgwin CHIRGWIN LARRETA PEÑAFIEL

Nury Clavería BESALCO SA

Gonzalo Cordero MORALES, BESA & CÍA LTDA M. Alejandra Corvalán A. YRARRÁZAVAL, RUIZ-TAGLE, GOLDENBERG, LAGOS & SILVA

Francisco De Sarratea

Gonzalo Errázuriz URENDA, RENCORET, ORREGO Y DÖRR

José Tomás Errázuriz BARROS & ERRÁZURIZ

Peter Faille URENDA, RENCORET, ORREGO Y DÖRR

Sebastian Garcia URENDA, RENCORET, ORREGO Y DÖRR

Sebastian Garrido
ALESSANDRI ABOGADOS

Silvio Geroldi Iglesias GEROARQ

Raúl Gómez Yáñez URENDA, RENCORET, ORREGO Y DÖRR

Carolina Gonzalez

Diego González MORALES, BESA & CÍA LTDA

Sofía Haupt
ALESSANDRI ABOGADOS

Cristian Hermansen Rebolledo

Daniela Hirsch ALBAGLI ZALIASNIK ABOGADOS

Javier Hurtado CÁMARA CHILENA DE LA CONSTRUCCIÓN

Fernando Jamarne Banduc ALESSANDRI ABOGADOS

Daniel Labbé V. YRARRÁZAVAL, RUIZ-TAGLE, GOLDENBERG, LAGOS & SILVA

Tomás Landeta URENDA, RENCORET, ORREGO Y DÖRR

Ignacio Larraín PHILIPPI, PRIETOCARRIZOSA FERRERO DU & URÍA

Michel Laurie PWC CHILE

Juan Ignacio León Lira REYMOND & CÍA, ABOGADOS

Jose Luis Letelier CARIOLA DIEZ PEREZ-COTAPOS

Jorge Lohse

Santiago Lopez PWC CHILE

María Esther López Di Rubba BANCO DE CHILE

Gianfranco Lotito CLARO & CÍA, MEMBER OF LEX MUNDI

Nicolás Maillard MAILLARD & CELIS ABOGADOS

Dominque Manzur URENDA, RENCORET, ORREGO Y DÖRR

Juan Pablo Matus
CARIOLA DIEZ PEREZ-COTAPOS

Sebastian Melero PHILIPPI, PRIETOCARRIZOSA FERRERO DU & URÍA

Nicolás Miranda Larraguibel ALESSANDRI ABOGADOS Raúl Muñoz Prieto RUSSELL BEDFORD CHILE - MEMBER OF RUSSELL BEDFORD INTERNATIONAL

Juan Pablo Navarrete CAREY Y CÍA LTDA

Pablo Novoa CARIOLA DIEZ PEREZ-COTAPOS

Nicolás Ocampo CAREY Y CÍA LTDA

Alberto Oltra DHL GLOBAL FORWARDING

Sergio Orrego URENDA, RENCORET, ORREGO Y DÖRR

Gerardo Ovalle Mahns YRARRÁZAVAL, RUIZ-TAGLE, GOLDENBERG, LAGOS & SILVA

Luis Parada Hoyl BAZ|DLA PIPER

Miguel Pávez B. RUSSELL BEDFORD CHILE - MEMBER OF RUSSELL BEDFORD INTERNATIONAL

Daniela Peña Fergadiott BARROS & ERRÁZURIZ

Vicente Portales CLARO & CÍA, MEMBER OF LEX MUNDI

Alberto Pulido A.

PHILIPPI, PRIETOCARRIZOSA
FERRERO DU & URÍA

Nina Radovic Fanta BESALCO SA

Gianfranco Raglianti CAREY Y CÍA LTDA

Felipe Rencoret

URENDA, RENCORET,

ORREGO Y DÖRR

Alfonso Reymond Larrain REYMOND & CÍA, ABOGADOS

Ignacio Riffo CHIRGWIN LARRETA PEÑAFIEL

Cristian Riquelme ALBAGLI ZALIASNIK ABOGADOS

Edmundo Rojas García CONSERVADOR DE BIENES RAÍCES Y COMERCIO DE SANTIAGO

Alvaro Rosenblut ALBAGLI ZALIASNIK ABOGADOS

Bernardita Saez ALESSANDRI ABOGADOS

Hugo Sánchez Ramírez SUPERINTENDENCIA DE INSOLVENCIA Y REEMPRENDIMIENTO

Andrés Sanfuentes PHILIPPI, PRIETOCARRIZOSA FERRERO DU & URÍA

Francisco Selamé

Ximena Silberman CAREY Y CÍA LTDA

Andrés Siles URENDA, RENCORET, ORREGO Y DÖRR

Marcela Silva PHILIPPI, PRIETOCARRIZOSA FFRRERO DU & URÍA

Luis Fernando Silva Ibañez YRARRÁZAVAL, RUIZ-TAGLE, GOLDENBERG, LAGOS & SILVA Alan Smith

Jorge Timmermann BAZ|DLA PIPER

Ricardo Tisi CARIOLA DIEZ PEREZ-COTAPOS

Carlos Torres REDLINES GROUP

Víctor Hugo Valenzuela Millán

Felipe Valle CARIOLA DIEZ PEREZ-COTAPOS

Nicolás Velasco Jenschke SUPERINTENDENCIA DE INSOLVENCIA Y REEMPRENDIMIENTO

Sergio Yávar GUERRERO OLIVOS

Arturo Yrarrázaval Covarrubias YRARRÁZAVAL, RUIZ-TAGLE, GOLDENBERG, LAGOS & SILVA

Jean Paul Zalaquett ENEL DISTRIBUCIÓN CHILE SA

Matías Zegers BAZ|DLA PIPER

Barbara Zlatar CARIOLA DIEZ PEREZ-COTAPOS

CHINA

Shanghai Jialiang CPAs Limited

SHANGHAI XUNNIU INVESTMENT MANAGEMENT CO. LTD.

STEINBERG HKC
WHITE & CASE LLP

Jacob Blacklock LEHMAN, LEE & XU

Russell Brown LEHMANBROWN

Qiang Chai CHINA INSTITUTE OF REAL ESTATE APPRAISERS AND AGENTS

Elliott Youchun Chen
JUNZEJUN LAW OFFICES

Jie Chen JUN HE LAW OFFICE, MEMBER OF LEX MUNDI

Jun Chen SHANGHAI CITY DEVELOPMENT LAW FIRM

Li Chen JINAN SHANTONG TAX CONSULTING

Mingqing Chen
JUN HE LAW OFFICE,
MEMBER OF LEX MUNDI

Tao Chen
JUN HE LAW OFFICE,
MEMBER OF LEX MUNDI

MEMBER OF LEX MUNE
Xiaofeng Chen
BEIJING HUANZHONG

Xinping Chen
ZHONG LUN LAW FIRM

& PARTNERS

Diogo Colaço OLICARGO INTERNATIONAL FREIGHT FORWARDER (SHANGHAI) CO. LTD.

Lei Cui WEIHENG LAW FRIM

Fei Dang MMLC GROUP Michael Diaz Jr. DIAZ, REUS & TARG, LLP Zhitong Ding CREDIT REFERENCE CENTER OF PEOPLE'S BANK OF CHINA

Tina Dong LEHMAN, LEE & XU

Zack Dong REEDSMITH

Lijing Du JUN HE LAW OFFICE, MEMBER OF LEX MUNDI

Helen Feng ANGELA WANG & CO.

Shuai Gao AEROSPACE CONSTRUCTION COMPANY OF CHINA

Grace Geng ZHONG LUN LAW FIRM

Adam Gilbourne EASY IMEX LTD. Shuquan He SHANGHAI UNIVESITY

Sherry Hu HOGAN LOVELLS

Ziyan Huang JUN HE LAW OFFICE, MEMBER OF LEX MUNDI

Wilson Huo ZHONG LUN LAW FIRM - BEIJING

Shan Jin KING & WOOD MALLESONS

Xin Jin KING & WOOD MALLESONS

Catherine Jing REEDSMITH

Jiang Junlu KING & WOOD MALLESONS

Ioana Kraft
EUROPEAN UNION CHAMBER
OF COMMERCE IN CHINA

Jack Kai Lei KUNLUN LAW FIRM

Audry Li ZHONG LUN LAW FIRM

Juan Li CHINA INSTITUTE OF REAL ESTATE APPRAISERS AND AGENTS

Qing Li JUN HE LAW OFFICE, MEMBER OF LEX MUNDI

Rachel Li ZHONG LUN LAW FIRM - BEIJING

Ellen Liu MAYER BROWN JSM

Grace Liu RUSSELL BEDFORD HUA-ANDER CPAS - MEMBER OF RUSSELL BEDFORD INTERNATIONAL

Ning Liu JUN HE LAW OFFICE, MEMBER OF LEX MUNDI

Sherry Liu NORONHA ADVOGADOS

Yanyan Liu KUNLUN LAW FIRM

Lucy Lu KING & WOOD MALLESONS

Scarlett Lu
KING & WOOD MALLESONS

Xiaomin Luo PENGYUAN CREDIT SERVICES CO. LTD. Hongli Ma JUN HE LAW OFFICE, MEMBER OF LEX MUNDI

Jonathan Mok ANGELA WANG & CO.

Matthew Mui PWC CHINA Matthew Murphy MMLC GROUP

Xiaochen Ni EUROPEAN UNION CHAMBER OF COMMERCE IN CHINA

Lei Niu ZHONG LUN LAW FIRM

Peng Pan
KING & WOOD MALLESONS

Giovanni Pisacane
GWA GREATWAY ADVISORY

Han Shen
KING & WOOD MALLESONS

Tina Shi MAYER BROWN JSM

Ruiqiu Song KING & WOOD MALLESONS

Ice Sun PWC CHINA Yufan Sun

YUTAN SUN JUN HE LAW OFFICE, MEMBER OF LEX MUNDI

Terence Tung
MAYER BROWN JSM
Angela Wang

ANGELA WANG & CO.

Eric Wang MAYER BROWN JSM

Guoqi Wang RUSSELL BEDFORD HUA-ANDER CPAS - MEMBER OF RUSSELL BEDFORD INTERNATIONAL

Jessica Wang J & BACH INTERNATIONAL LOGISTICS CO. LTD.

Jinghua Wang JUN HE LAW OFFICE, MEMBER OF LEX MUNDI

Lihua Wang JUN HE LAW OFFICE, MEMBER OF LEX MUNDI

Longxin Wang YINGKE LAW FIRM

Thomas Wang SHANGHAI BOSS & YOUNG

Wallace Wang MAYER BROWN JSM

Xiaolei Wang CREDIT REFERENCE CENTER OF PEOPLE'S BANK OF CHINA

Xiaolu Wang ENHESA

Xuehua Wang BEIJING HUANZHONG & PARTNERS

Anthea Wong PWC CHINA

Kent Woo GUANGDA LAW FIRM

Yuanbao Wu XIONGZHI LAW FIRM

Xiaosong Xie BEIJING HUANZHONG & PARTNERS

Xiaohong Xiong PENGYUAN CREDIT SERVICES CO. LTD. Benny Xu J & BACH INTERNATIONAL LOGISTICS CO. LTD.

Yuan Xu SHANDONG STARMEN CO. LTD.

Qing Yang KUNLUN LAW FIRM

Tianyao Yang *LEHMANBROWN*

CREDIT REFERENCE CENTER OF PEOPLE'S BANK OF CHINA

Andy Yeo
MAYER BROWN JSM

Hang Yu SIEMENS CHINA

Natalie Yu SHANGHAI LI YAN

Xia Yu MMLC GROUP

Jianan Yuan JUN HE LAW OFFICE, MEMBER OF LEX MUNDI

Alan Zhang
KING & WOOD MALLESONS

Jessica Zhang PWC CHINA

Lingjuan Zhang YINGKE LAW FIRM

Xin Zhang GLOBAL LAW OFFICE

Yi Zhang
KING & WOOD MALLESONS

Young Zhang BEIJING XINHAI CUSTOMS CLEARANCE CO. LTD.

George Zhao
KING & WOOD MALLESONS
Xingjian Zhao

DIAZ, REUS & TARG, LLP Crys Zheng LEHMAN, LEE & XU

Fei Zheng JUN HE LAW OFFICE, MEMBER OF LEX MUNDI

Jianying Zheng JUN HE LAW OFFICE, MEMBER OF LEX MUNDI

Christina Zhu HOGAN LOVELLS

Viviane Zhu

DACHENG LAW OFFICES

Wei Zhu SHANGHAI XINHAI CUSTOMS BROKERS COMPANY

Weina Zhu DENTONS

Delong Zou JUN HE LAW OFFICE, MEMBER OF LEX MUNDI

Roy Zou HOGAN LOVELLS

COLOMBIA EINCE LTDA

Enrique Álvarez JOSÉ LLOREDA CAMACHO & CO.

Méndez Andrea Daniela PWC COLOMBIA

Santiago Arango JOSÉ LLOREDA CAMACHO & CO. Alexandra Arbeláez Cardona RUSSELL BEDFORD COLOMBIA - MEMBER OF RUSSELL BEDFORD INTERNATIONAL

Laura Arboleda PARRA RODRÍGUEZ ABOGADOS SAS

Felipe Aristizábal NIETO & CHALELA

Laura Ariza REAL CARGA LTDA

Patricia Arrázola-Bustillo GÓMEZ-PINZÓN ZULETA ABOGADOS SA

Estefania Arteaga TMF COLOMBIA LTDA

Cesar Barajas PARRA RODRÍGUEZ ABOGADOS SAS

Maria Cristina Barco Becerra PRODESA Y CIA SA

Luis Alfredo Barragán BRIGARD & URRUTIA, MEMBER OF LEX MUNDI

Santiago Barrientos PARRA RODRÍGUEZ ABOGADOS SAS

Aurora Barroso PARRA RODRÍGUEZ ABOGADOS SAS

Claudia Benavides Galvis BAKER & MCKENZIE

Fernando Bermúdez Durana MUÑOZ TAMAYO & ASOCIADOS

Andres Bernal REAL CARGA LTDA

Joe Ignacio Bonilla Gálvez MUÑOZ TAMAYO & ASOCIADOS

Juan Pablo Bonilla Sabogal POSSE HERRERA RUIZ

Martha Bonnet CAVELIER ABOGADOS

Mario Camargo HM & COMPANY LTDA Claudia Marcela Camargo

Arias
PWC COLOMBIA
Samuel Cano

JOSÉ LLOREDA

CAMACHO & CO.

Darío Cárdenas

CÁRDENAS & CÁRDENAS

Natalia Caroprese JOSÉ LLOREDA CAMACHO & CO.

Carlos Carvajal JOSÉ LLOREDA CAMACHO & CO.

Luis Miguel Carvajal CODENSA SA ESP Fernando Castañeda

ORGANIZACIÓN CORONA Elvin Chiviri CAMACOL

Felipe Cuberos PHILIPPI PRIETOCARRIZOSA FERRERO DU & URÍA

Lyana De Luca BRIGARD & URRUTIA, MEMBER OF LEX MUNDI

Patrick Del Duca ZUBER LAWLER & DEL DUCA Jennifer Diaz PRODESA Y CIA SA

Juan Carlos Diaz GENELEC DE COLOMBIA SAS

Maria Fernanda Diaz Chacon BAKER & MCKENZIE

Luis Aurelio Diaz Jiménez GRUPO EMPRESARIAL OIKOS SAS

Carlos Fradique-Méndez BRIGARD & URRUTIA, MEMBER OF LEX MUNDI

Luis Gallo Medina GALLO MEDINA ABOGADOS ASOCIADOS

Wilman Garzón CODENSA SA ESP

Julianna Giorgi POSSE HERRERA RUIZ

Hugo Gonzalez CAVELIER ABOGADOS

Sandra Liliana Gutiérrez RUSSELL BEDFORD COLOMBIA - MEMBER OF RUSSELL BEDFORD INTERNATIONAI

Santiago Gutiérrez JOSÉ LLOREDA CAMACHO & CO.

William Rene Gutierrez Oregon INSTITUTO COLOMBIANO AGROPECLIARIO

Edwar Hernandez GENELEC DE COLOMBIA SAS

Thomas Holguin
BRIGARD & URRUTIA,
MEMBER OF LEX MUNDI

Carlos Jair Gómez Guzmán PARRA RODRÍGUEZ ABOGADOS SAS

Carlos Mario Lafaurie Escorce

Nubia Lamprea CODENSA SA ESP

Jorge Lara-Urbaneja ARCINIEGAS LARA BRICEÑO PLANA

Margarita Llorente Carreño AMARILO SA

William Marín
PRODUCTOS FAMILIA

Miguel Martinez GENELEC DE COLOMBIA SAS

Camilo Martínez Beltrán DLA PIPER MARTINEZ BELTRÁN

Néstor Humberto Martínez Neira MARTINEZ NEIRA ABOGADOS

Alejandro Medina PHILIPPI PRIETOCARRIZOSA FERRERO DU & URÍA

Juan Camilo Medina Contreras PWC COLOMBIA

Christoph Möller PARRA RODRÍGUEZ ABOGADOS SAS

Juan Felipe Morales Acosta JOSÉ LLOREDA CAMACHO & CO.

Luis Gabriel Morcillo-Méndez BRIGARD & URRUTIA, MEMBER OF LEX MUNDI

Francisco Javier Morón López PARRA RODRÍGUEZ ABOGADOS SAS Luis E. Nieto NIETO & CHALELA

Caterine Noriega Cárdenas GESTIÓN LEGAL COLOMBIA

Juan Sebastián Noriega Cárdenas GESTIÓN LEGAL COLOMBIA

Adriana Carolina Ospina Jiménez BRIGARD & URRUTIA

MEMBER OF LEX MUNDI

BAKER & MCKENZIE

Juan Andrés Palacios LEWIN & WILLS ABOGADOS

Álvaro Parra PARRA RODRÍGUEZ ABOGADOS SAS

Gonzalez

Santiago Parra Salazar PARRA RODRÍGUEZ ABOGADOS SAS

Naufal Pedraza
PRODUCTOS FAMILIA

Carolina Posada POSSE HERRERA RUIZ

Daniel Posse POSSE HERRERA RUIZ

Natalia Eugenia Quijano Uribe CODENSA SA ESP

Luisa Rico Sierra LEYVA ONTIER

Irma Isabel Rivera BRIGARD & URRUTIA, MEMBER OF LEX MUNDI

Cristina Robayo Herrera PARRA RODRÍGUEZ ABOGADOS SAS

Luis Carlos Robayo Higuera RUSSELL BEDFORD COLOMBIA - MEMBER OF RUSSELL BEDFORD INTERNATIONAI

Laura Rodriguez

CAVELIER ABOGADOS

Adrián Rodríguez LEWIN & WILLS ABOGADOS

Jaime Alberto Rodríguez Cuestas NOTARÍA 13 DE BOGOTÁ

Bernardo Rodríguez Ossa PARRA RODRÍGUEZ ABOGADOS SAS

Sonia Elizabeth Rojas Izaquita GALLO MEDINA ABOGADOS ASOCIADOS

Leonardo Romero PRODESA Y CIA SA

Katherine Romero Hinestrosa PARRA RODRÍGUEZ ABOGADOS SAS

Cristina Rueda Londoño PRIETO & CARRIZOSA SA

Ricardo Saldarriaga JOSÉ LLOREDA CAMACHO & CO.

Nader Samih PRODUCTOS FAMILIA

Paula Samper Salazar GÓMEZ-PINZÓN ZULETA ABOGADOS SA

Ana Sanabria TMF GROUP

Jorge Sarmiento
CAVELIER ABOGADOS

Raúl Alberto Suárez Arcila SUÁREZ ARCILA & ABOGADOS ASOCIADOS

Diego Muñoz Tamayo MUÑOZ TAMAYO & ASOCIADOS

Gustavo Tamayo Arango JOSÉ LLOREDA CAMACHO & CO.

Olga Viviana Tapias RUSSELL BEDFORD COLOMBIA - MEMBER OF RUSSELL BEDFORD INTERNATIONAL

Paola Tapiero TRADE LEADER

Faunier David Toro Heredia CODENSA SA ESP

Natalia Tovar Ibagos EXPERIAN - DATACRÉDITO

Nataly Traslaviña PARRA RODRÍGUEZ ABOGADOS SAS

Maria Camila Valdés GALLO MEDINA ABOGADOS ASOCIADOS

Daniel Vargas Umaña EXPERIAN - DATACRÉDITO

Frank Velandia TECLOGIC LTDA

Patricia Vergara GÓMEZ-PINZÓN ZULETA ABOGADOS SA

Lilalba Vinasco INSTITUTO COLOMBIANO AGROPECUARIO

Alirio Virviescas NOTARÍA 41 DE BOGOTÁ

Adriana Zapata

CAVELIER ABOGADOS

COMOROS

BANQUE CENTRALE DES COMORES

Cabinet d'Avocats Saïd Ibrahim

Mohamed Abdou PRÉFECTURE MORONI

Hilmy Aboudsaid COMORES CARGO INTERNATIONAL

Zainoudine Ahamada MINISTÈRE DE L'ÉCONOMIE ET DU COMMERCE

Aida Ahmed Yahaia I2A SOCIETE IMMOBILIERE DES COMORES

Moissi Ali ENERGIE COMOROS

Feissoili Ali Oubeidi CABINET FEISSOILI

Omar Said Allaoui ECDI

Salim Amir

Mouzaoui Amroine MOUVEMENT DES ENTREPRENEURS COMORIENNES (MODEC)

Youssoub Ibn Ismael Aticki BARREAU DE MORONI

Assoumani Hassani MINISTÈRE DE L'ÉCONOMIE ET DU COMMERCE

Kabasse Ibrahima MINISTÈRE DE L'ÉCONOMIE ET DU COMMERCE Madiane Mohamed Issa CABINET D'AVOCAT BAHASSANI

Faouzi Mohamed Lakj TRIBUNAL DE COMMERCE COMOROS

Mohamed Maoulida

AUDIT CONSEIL-INTERNATIONAL

Farahati Moussa MOUVEMENT DES ENTREPRENEURS COMORIENNES (MODEC)

Azad Mze CABINET D'AVOCATS MZE

Ibrahim A. Mzimba CABINET MZIMBA AVOCATS

Halidi Ali Omar MINISTÈRE DE L'ÉCONOMIE ET DU COMMERCE

Marco Raymond

Abdillah Mohamed Soihiri

CONGO, DEM. REP.

Albert-Blaise Akoka DELOITTE RDC

Nathalie Banza SDV LOGISTICS

Billy Batunzy
CABINET BATUNZY

Siku Beya CABINET LUKOMBE & LES AVOCATS

Hugo Bolanshi YAV & ASSOCIATES

Jonathan Bononge ROCAT SARL

Guillaume Bononge Litobaka ROCAT SARL

François Bota kilukidi WILVAN ARCHITECTURE Claude Cherubala

VARCONN Nicaise Chikuru

Nicaise Chikuru Munyiogwarha CHIKURU & ASSOCIÉS

Kankenga Daniel CONSORTIUM DE CONSTRUCTION D'ELECTRICITÉ ET MULTI SERVICE (COCEM)

Siegfried Dibong
PWC CONGO (DEMOCRATIC
REPUBLIC OF)

Prosper Djuma Bilali CABINET MASAMBA

Holly Embonga Tomboli CHIKURU & ASSOCIÉS

Jose Engbanda Mananga GUICHET UNIQUE DE CRÉATION D'ENTREPRISE

Irénée Falanka CABINET IRÉNÉE FALANKA

Amisi Herady GUICHET UNIQUE DE CRÉATION D'ENTREPRISE

Lydie Isengingo Luanzo BARREAU DE KINSHASA/ MATETE

Cedrick Kala Konga EGEC

Rene Kala Konga EGEC

Nicky Kanyiki Katshindi PROCREDIT BANK Benoit Kapila SDV LOGISTICS

Donatien Kasseyet Kalume AXCESS-CONGO

Gracia Kavumvula MINISTÈRE DES AFFAIRES FONCIÈRES

Dieu Donné Kfuma CABINET KHUMA ET BEKOMBE

Arly Khuty CABINET EMERY MUKENDI WAFWANA & ASSOCIÉS

Marc Kongomayi Mulumba SOCIÉTÉ NATIONALE D'ELECTRICITÉ (SNEL)

Christ Kuty CABINET EMERY MUKENDI WAFWANA & ASSOCIÉS

Emmanuel Le Bras

Jean-Marie Lepriya Molenge

Desiré Likolo

Jean-Pierre Kevin Lofumbwa DELOITTE RDC

Francis Lugunda Lubamba CABINET LUKOMBE & LES AVOCATS

Carol Lutaladio DIRECTION GÉNÉRALE DES DOUANES ET ACCISES

Brigitte Luyambuladio

Aubin Mabanza
KLAM & PARTNERS AVOCATS

Béatrice Mabanza

Yves Madre DELOITTE RDC

Robert Majambo
YAV & ASSOCIATES

Steve Manuana CABINET EMERY MUKENDI WAFWANA & ASSOCIÉS

Aristide Mbayo Makyata DIRECTION GÉNÉRALE DES DOUANES ET ACCISES

Patou Monkinda Molanga PROCREDIT BANK

Louman Mpoy
MPOY LOUMAN & ASSOCIÉS

Christine Mpunga Tshim BANQUE CENTRALE DU CONGO Tarin Muhongo PWC CONGO (DEMOCRATIC

REPUBLIC OF)

Céléstine Mukalay Kionde
SOCIÉTÉ NATIONALE

D'ELECTRICITÉ (SNEL) Vaval Mukobo CABINET NGALIEMA

Eliance Muloji Wa Mbuyi CABINET NGALIEMA

Jean Pierre Muyaya Kasanzu CABINET EMERY MUKENDI WAFWANA & ASSOCIÉS

Philippe Mvita Kabasele BANQUE CENTRALE DU CONGO

Jean-Paul Mvuni Malanda CABINET NGALIEMA

Gabriel Mwepu Numbi DIRECTION GÉNÉRALE DES DOUANES ET ACCISES Nicaise Navanga SDV LOGISTICS

Joseph Ngalamulume Lukalu CABINET YOKO ET ASSOCIÉS

Patrick Ngandu CABINET NGALIEMA

Placide Nkala Basadilua GUICHET UNIQUE DE CRÉATION D'ENTREPRISE

Victorine Bibiche Nsimba Kilembe

CABINET YOKO ET ASSOCIÉS

Marlyne Nzailu PWC CONGO (DEMOCRATIC REPUBLIC OF)

Léon Nzimbi PWC CONGO (DEMOCRATIC REPUBLIC OF)

Laurent Okitonembo CABINET DJUNGA & RISASI

Pierre Risasi CABINET DJUNGA & RISASI

Freddy Mulamba Senene MULAMBA & ASSOCIATES LAW FIRM

Moise Tangala CABINET IRÉNÉE FALANKA

Antoine Tshibuabua Mbuyi SOCIÉTÉ NATIONALE D'ELECTRICITÉ (SNEL)

Seraphin Umba
YAV & ASSOCIATES

Willy Vangu Malanda WILVAN ARCHITECTURE

Ngaliema Zephyrin CABINET NGALIEMA

CONGO, REP.

Elisabeth Ajamen BEAC SIÈGE

Patrice Bazolo PWC

Prosper Bizitou PWC

Claude Coelho CABINET D'AVOCATS CLAUDE COELHO

Alexis Debi PWC

Lydie Diawara SNE (SOCIÉTÉ NATIONALE D'ELECTRICITÉ)

Georges Ebale TRIBUNAL DE COMMERCE DE BRAZZAVILLE

Zahour El Hiouli BUSINESS LAWYER AND INTERPRETER

Mathias Essereke CABINET D'AVOCATS MATHIAS ESSEREKE

Philippe Fouda Fouda

Joe Pépin Foundoux PWC

Gaston Gapo ATELIER D'ARCHITECTURE ET D'URBANISME

Moïse Kokolo *PWC*

Sylvert Bérenger Kymbassa Boussi ETUDE MAÎTRE BÉATRICE DIANZOLO, HUISSIER DE JUSTICE Salomon Louboula
ETUDE NOTARIALE LOUBOULA

Jay Makoundou PWC Benic Mbanwie Sarr

PWC Françoise Mbongo CABINET MBONGO

Gaspard Ngoma MINISTÈRE DE LA CONSTRUCTION, DE L'URBANISME, DE LA VILLE ET DU CADRE DE VIE

Paul Obambi CHAMBRE DE COMMERCE, D'INDUSTRIE, D'AGRICULTURE ET DES METIERS DE BRAZZAVILLE

Jean-Marc Ognango DELOITTE

Regina Nicole Okandza Yoka DIRECTION GÉNÉRALE DES IMPÔTS

Claude Joël Paka ORDRE NATIONAL DES AVOCATS DU CONGO BARREAU DE BRAZZAVILLE

Aimé Pambou BOLLORÉ TRANSPORTS & LOGISTIQUES

Andre François Quenum CABINET ANDRE FRANCOIS QUENUM

Francky Rakotondrina JOHN W. FFOOKS & CO.

Jean Jacques Youlou

Volana Sandra Zakariasy JOHN W. FFOOKS & CO.

Alpha Zinga Moko

COSTA RICA

BATALLA SALTO LUNA

TRANSUNION

Luis Acuna ASESORES LEGALES EN PROPIEDAD INDUSTRIAL

John Aguilar-Quesada AGUILAR CASTILLO LOVE

Paula Amador PWC COSTA RICA

Arnoldo André LEXINCORP

Alejandro Antillón PACHECO COTO

Arturo Apéstegui PACHECO COTO

Carlos Araya CENTRAL LAW - QUIROS ABOGADOS

Carlos Arias OLLER ABOGADOS

Luis Diego Barahona PWC COSTA RICA

Alejandro Bettoni Traube DONINELLI & DONINELLI - ASESORES JURÍDICOS ASOCIADOS

Arturo Bonilla Merino
SOLANO, ROJAS & BONILLA

Eduardo Calderón-Odio BLP ABOGADOS

Natalia Callejas Aquino AGUILAR CASTILLO LOVE Giorginella Carranza G LOGISTICS COSTA RICA SA

Adriana Castro BLP ABOGADOS

Margot Chinchilla

Andrey Dorado ARIAS LAW

Roberto Esquivel
OLLER ABOGADOS

Dieter Gallop Fernández G LOGISTICS COSTA RICA SA

Miguel Golcher Valverde COLEGIO DE INGENIEROS ELECTRICISTAS, MECÁNICOS E INDUSTRIALES

Karla González-Bolaños BLP ABOGADOS

Jorge Hernández COLEGIO DE INGENIEROS ELECTRICISTAS, MECÁNICOS E INDUSTRIALES

Randall Zamora Hidalgo COSTA RICA ABC

Stephanie Howard Peña AGUILAR CASTILLO LOVE

Elvis Jiménez Gutiérrez SUPERINTENDENCIA GENERAL DE ENTIDADES FINANCIERAS

Vicente Lines ARIAS LAW

José Pablo Masís

Andrés Mercado OLLER ABOGADOS

Pamela Meza OLLER ABOGADOS

Ignacio Monge Dobles PACHECO COTO

Jorge Montenegro SCGMT ARQUITECTURA Y DISEÑO

Eduardo Montoya Solano SUPERINTENDENCIA GENERAL DE ENTIDADES FINANCIERAS

Ana Cristina Mora EXPERTIS GHP ABOGADOS

Ricardo Murillo SOCIACO Cecilia Naranjo

*LEX COUNSEL*Pedro Oller

OLLER ABOGADOS Diana Pál-Hegedüs PÁL-HEGEDÜS &

ORTEGA ABOGADOS Marianne Pál-Hegedüs Ortega GÓMEZ & GALINDO

ABOGADOS Mauricio París

EXPERTIS GHP ABOGADOS Natasha Perez

LEXINCORP COSTA RICA Andrea Saenz AGUILAR CASTILLO LOVE

Juliana Salamanca Valderrama BDG BUILDING PROJECTS SA

Cristina Salas Trejos LEXINCORP COSTA RICA

José Luis Salinas GRUPO INMOBILIARIO DEL PARQUE

Luis Sánchez FACIO & CAÑAS, MEMBER OF LEX MUNDI Tracy Varela Calderón ARIAS LAW

Alonso Vargas LEXINCORP

Eugenio Vargas LEXINCORP

Marianela Vargas PWC

Abril Villegas
OLLER ABOGADOS

Jonathan Villegas Alvarado SOCIACO

Guillermo Emilio Zúñiga González EXPERTIS GHP ABOGADOS

Jafet Zúñiga Salas SUPERINTENDENCIA GENERAL DE ENTIDADES FINANCIERAS

CÔTE D'IVOIRE

DCEAO

CABINET EXPERTISES

CREDITINEO VOI O

EOLIS

Claude Aman BOLLORÉ AFRICA LOGISTICS

Nathalie Assou ELISHA & ASSOCIÉS

Alexandre Bairo KSK SOCIÉTÉ D'AVOCATS

Abou Berte TIERI

Binde Binde AFRICA TRANS-LOGISTICS INTERNATIONAL

Amaury Boscio

Lassiney Kathann Camara CLK AVOCATS

Thierry Court TIERI

Arsène Dablé SCPA DOGUÉ-ABBÉ YAO & ASSOCIÉS

Zirignon Constant Delbe MINISTÈRE DE L'AGRICULTURE ET DU DÉVELOPPEMENT RURAL

Issa Diabaté KOFFI & DIABATÉ

Lynn Diagou SCPA DOGUÉ-ABBÉ YAO & ASSOCIÉS

Aboubakar-Sidiki Diarrassouba CLK AVOCATS

Cheick Diop CABINET DU DOCTEUR CHEICK DIOP AVOCATS

Aly Djiohou

IJF CONSEILS JURIDIQUES

Seydou Dongo KOFFI & DIABATÉ

Yolande Doukoure Séhinabou DSY ARCHITECTE

Dorothée K. Dreesen ETUDE MAÎTRE DREESEN Jean-Pierre Elisha

ELISHA & ASSOCIÉS Esmel Emmanuel Essis GUICHET UNIQUE DE L'INVESTISSEMENT EN

CÔTE D'IVOIRE - CEPICI

Ramatou Fall GUICHET UNIQUE DE L'INVESTISSEMENT EN CÔTE D'IVOIRE - CEPICI Claude-Andrée Groga CABINET JEAN-FRANÇOIS CHAUVEAU

Annick Imboua-Niava IMBOUA-KOUAO-TELLA (IKT) & ASSOCIÉS

Nanette Kaba Ackah BOLLORÉ AFRICA LOGISTICS

Barnabe Kabore

Kitifolo Kignaman-Soro WEBB FONTAINE CÔTE D'IVOIRE

Kouamé Klemet KSK SOCIÉTÉ D'AVOCATS

Angaman Koaudio KSK SOCIÉTÉ D'AVOCATS

Guillaume Koffi KOFFI & DIABATÉ

Noël Koffi CABINET NOËL Y. KOFFI

Yocoli Grâce Konan SCPA DOGUÉ-ABBÉ YAO & ASSOCIÉS

Kiyobien Kone KSK SOCIÉTÉ D'AVOCATS

Antoine Koné Yoha ORAKYZEMA ARCHITECTOURA

Marc Arthur Kouacou MAZARS CI

Guillaume Kouame BOLLORÉ AFRICA LOGISTICS

Hermann Kouao IMBOUA-KOUAO-TELLA (IKT) & ASSOCIÉS

Marylene Kouassi KSK SOCIÉTÉ D'AVOCATS

Blaise Kouassi Kouadio SIELD

Marie Leonard WEBB FONTAINE CÔTE D'IVOIRE

Charlotte-Yolande Mangoua ETUDE DE MAÎTRE MANGOUA

Djimasna N'Doningar COUR COMMUNE DE JUSTICE ET D'ARBITRAGE (CCJA) DE L'OHADA

Georges N'Goan CABINET N'GOAN, ASMAN & ASSOCIÉS

Eric N'Guessan EY

Patricia N'Guessan CABINET DE L'INDENIÉ Isabelle Niamkey

Jacques Otro CONSEIL NATIONAL DE L'ORDRE DES ARCHITECTES

Madou Ouattara

CLK AVOCATS

Athanase Raux CABINET RAUX, AMIEN & ASSOCIÉS

Zinda Sawadogo KSK SOCIÉTÉ D'AVOCATS

Melissa Seri IMBOUA-KOUAO-TELLA (IKT) & ASSOCIÉS

Lanciné Sidibé GUICHET UNIQUE DU PERMIS DE CONSTRUIRE

Mamadou Sylla LABORATOIRE DU BATIMENT FT DES TRAVAUX PUBLICS Osther Tella IMBOUA-KOUAO-TELLA (IKT) & ASSOCIÉS

Gwénaelle Teruin CABINET JEAN-FRANÇOIS CHAUVEAU

Euphrasie Tiacoh
ANYRAY & PARTNERS

Eloi Kouakou Yao CLK AVOCATS

Didier Yao Koffi Kan AITM

Volana Sandra Zakariasy JOHN W. FFOOKS & CO.

Seydou Zerbo SCPA DOGUÉ-ABBÉ YAO & ASSOCIÉS

CROATIA

PWC CROATIA

ZAGREB STOCK EXCHANGE

Ivona Andelovic ODVJETNIČKO DRUŠTVO GLINSKA & MIŠKOVIĆ D.O.O.

Andrea August AGENCY FOR INVESTMENTS AND COMPETITIVENESS

Zoran Avramović
MINISTRY OF JUSTICE

Milan Bandić CENTRAL CITY ADMINISTRATION OF ZAGREB

Hrvoje Bardek BARDEK, LISAC, MUŠEC, SKOKO D.O.O. IN COOPERATION WITH CMS REICHROHRWIG HAINZ

RECHTSANWÄLTE GMBH Maja Baričević CROATIAN BANK FOR RECONSTRUCTION AND DEVELOPMENT

Marija Bartoluci LEKO I PARTNERI ATTORNEYS-AT-LAW

Nera Beroš LEKO I PARTNERI ATTORNEYS-AT-LAW

Zoran Bohaček CROATIAN BANKING ASSOCIATION

Martina Bosak LEKO I PARTNERI ATTORNEYS-AT-LAW

Željka Bregeš COMMERCIAL COURT

Mijo Brković HROK D.O.O.

Rajka Bunjevac CROATIAN CHAMBER OF ARCHITECTS

Belinda Čačić ČAČIĆ & PARTNERS LAW FIRM

Iva Crnogorac DIVJAK, TOPIĆ & BAHTIJAREVIĆ

Saša Divjak DIVJAK, TOPIĆ & BAHTIJAREVIĆ

Renata Duka MINISTRY OF JUSTICE

Mirta Dusparić CROATIAN BANK FOR RECONSTRUCTION AND DEVELOPMENT

Bozidar Feldman MATIC, FELDMAN & HERMAN LAW FIRM Mirela Fučkar MINISTRY OF JUSTICE

Tomislava Furčić LAW OFFICE FURCIC

lvan Gjurgjan GJURGJAN & ŠRIBAR RADIĆ LAW FIRM

Marta Glasnovic
EY SAVJETOVANJE D.O.O.

Dino Gliha ČAČIĆ & PARTNERS LAW FIRM

Krešimir Golubić

Anja Grbeš MAČEŠIĆ & PARTNERS LTD.

Iva Grgić BARDEK, LISAC, MUŠEC, SKOKO D.O.O. IN COOPERATION WITH CMS REICHROHRWIG HAINZ RECHTSANWÄLTE GMBH

Sonja Herceg CROATIAN BANK FOR RECONSTRUCTION AND DEVELOPMENT

Sandra Hutter CROATIAN ENERGY REGULATORY AGENCY

Branimir Iveković IVEKOVIĆ LAW OFFICE

Tina Jakupak COMMERCIAL COURT

Vinka Jelavić AGENCY FOR INVESTMENTS AND COMPETITIVENESS

Irina Jelčić HANŽEKOVIĆ & PARTNERS LTD., MEMBER OF LEX MUNDI

Tamara Jelić Kazić ODVJETNIČKO DRUŠTVO BARDEK, LISAC, MUŠEC, SKOKO D.O.O. IN COOPERATION WITH CMS REICH-ROHRWIG HAINZ

Saša Jovičić WOLF THEISS Ana Junaković LAKTIC & PARTNERS LAW FIRM LTD.

Tena Jurišić ODVJETNIČKO DRUŠTVO GLINSKA & MIŠKOVIĆ D.O.O.

Ančica Kačić

CENTRAL CITY

ADMINISTRATION OF ZAGREB

Andrijana Kastelan ŽURIĆ I PARTNERI D.O.O.

Mislav Kemec

Filip Kočiš AGENCY FOR INVESTMENTS AND COMPETITIVENESS

Bruno Koko

Iva Kemec Kokot ZAGREB CIVIL LAW NOTARY

Katarina Kokot

Vesna Kadić Komadina CUSTOMS DIRECTORATE OF CROATIA

Dean Kovač AGENCY FOR INVESTMENTS AND COMPETITIVENESS

Linda Križić DIVJAK, TOPIĆ & BAHTIJAREVIĆ

Anita Krizmanić MAČEŠIĆ & PARTNERS LTD. Dinko Lauš LAURA D.O.O.

Sandra Lauš LAURA D.O.O.

Ivan Ljubic CROATIAN CHAMBER OF ARCHITECTS

Marko Lovrić DIVJAK, TOPIĆ & BAHTIJAREVIĆ

Ana Lubura

GARK KONZALTING D.O.O.

Miran Mačešić MAČEŠIĆ & PARTNERS LTD.

Josip Madirazza MADIRAZZA & PARTNERS

Mihaela Malenica VIDAN ATTORNEYS-AT-LAW

Ivan S. Maleš ODVJETNIČKO DRUŠTVO GLINSKA & MIŠKOVIĆ D.O.O.

Ivana Manovelo MAČEŠIĆ & PARTNERS LTD.

Danko Markovinović STATE GEODETIC ADMINISTRATION

Josip Martinić WOLF THEISS

VIDAN ATTORNEYS-AT-LAW

Tin Matić TIN MATIĆ LAW OFFICE Danijel Meštrić

VARAŽDIN COUNTY
Damir Mikulić

THE CITY OF VARAŽDIN
Andrea Mršić

BOŽIĆ AND PARTNERS Zeljana Muslim

FINANCIAL AGENCY - HITRO. HR CENTER

Dominik Musulin DIVJAK, TOPIĆ & BAHTIJAREVIĆ

Vladimir Nol
EY SAVJETOVANJE D.O.O.
Jelena Orlic

WOLF THEISS Marina Pavić PRALJAK & SVIĆ

Josip Peric BOŽIĆ AND PARTNERS

Igor Periša
HIGH COMMERCIAL COURT OF
THE REPUBLIC OF CROATIA

Tatjana Pinhak MINISTRY OF JUSTICE

Ivan Pižeta ŠAVORIĆ & PARTNERS

Miroslav Plašćar ŽURIĆ I PARTNERI D.O.O.

Lucija Popov CROATIAN NOTARIES CHAMBER

Marko Praljak *PRALJAK & SVI*Ć

Branimir Puskarić KORPER & PARTNERI LAW FIRM

Hrvoje Radić GJURGJAN & ŠRIBAR RADIĆ LAW FIRM

Josipa Rebrina EY SAVJETOVANJE D.O.O.

Tihana Ana Relijic VIDAN ATTORNEYS-AT-LAW Sanja Rodek LEKO I PARTNERI ATTORNEYS-AT-LAW

Boris Šavorić ŠAVORIĆ & PARTNERS

Katarina Savuk ODVJETNIČKO DRUŠTVO GLINSKA & MIŠKOVIĆ D.O.O.

Slaven Šego ŠEGO LAW OFFICE

Zvonimir Sever CROATIAN CHAMBER OF CIVIL ENGINEERS

Dino Simonoski Bukovski ŽURIĆ I PARTNERI D.O.O.

Dušanka Šimunović CROATIAN CHAMBER OF ARCHITECTS

Ana-Marija Skoko BARDEK, LISAC, MUŠEC, SKOKO D.O.O. IN COOPERATION WITH CMS REICHROHRWIG HAINZ RECHTSANWÄLTE GMBH

Valentina Šokec KORPER & PARTNERI LAW FIRM

Alan Soric ALAN SORIC & ALEKSANDRA TOMEKOVIC DUNDA LAW OFFICE

Morena Šoštarić GJURGJAN & ŠRIBAR RADIĆ LAW FIRM

Irena Šribar Radić GJURGJAN & ŠRIBAR RADIĆ LAW FIRM

Marko Stilinović ČAČIĆ & PARTNERS LAW FIRM

Jana Štrangarević ČAČIĆ & PARTNERS LAW FIRM Vatroslav Subotic

Vatroslav Subotic MINISTRY OF LABOUR AND PENSION SYSTEM

Ivana Sučević-Sorić

MELIN

Goranka Šumonia Lak

Goranka Šumonja Laktić LAKTIC & PARTNERS LAW FIRM LTD.

Marin Svić PRALJAK & SVIĆ

Tin Težak MADIRAZZA & PARTNERS

Ana Udiljak *PRALJAK & SVIĆ*

Luka Urbac Odvjetničko društvo GLINSKA & MIŠKOVIĆ D.O.O.

Hrvoje Vidan VIDAN ATTORNEYS-AT-LAW

Igor Vidra MINISTRY OF JUSTICE

Željko Vrban HEP DISTRIBUTION SYSTEM OPERATOR LTD.

Mario Vukelić HIGH COMMERCIAL COURT OF THE REPUBLIC OF CROATIA

Petar Živković DIVJAK, TOPIĆ & BAHTIJAREVIĆ

Jelena Zjacic MAČEŠIĆ & PARTNERS LTD.

Bosiljko Zlopaša CUSTOMS DIRECTORATE OF CROATIA Andrej Žmikić DIVJAK, TOPIĆ & BAHTIJAREVIĆ LAW FIRM

Ivan Zornada WOLF THEISS

Anamaria Zuvanic ODVJETNIČKO DRUŠTVO GLINSKA & MIŠKOVIĆ D.O.O.

CYPRUS

DEPARTMENT OF CUSTOMS & EXCISE

Olga Adamidou ANTIS TRIANTAFYLLIDES & SONS LLC

Achilleas Amvrosiou

ARTEMIS BANK INFORMATION
SYSTEMS LTD.

Irene Anastasiou MINISTRY OF INTERIOR

Irene Anastassiou
DR. K. CHRYSOSTOMIDES
& CO. LLC

Andreas Andreou CYPRUS GLOBAL LOGISTICS

Marios Andreou PWC CYPRUS

Chryso Antoniou ALEXANDROS ECONOMOU LLC

loanna Apostolidou MINISTRY OF FINANCE, TAX DEPARTMENT

Katia Argyridou PWC CYPRUS

Pavlos Aristodemou

Anita Boyadjian INFOCREDIT GROUP LTD.

Charalambos Charalambous MINISTRY OF INTERIOR

Georgia P. Charalambous DELOITTE

Harry S. Charalambous

Hadjinicolaou Christina MINISTRY OF FINANCE, TAX DEPARTMENT

Antonis Christodoulides PWC CYPRUS

Stavros Christofi KPMG

Constantinos Christofides

Kypros Chrysostomides DR. K. CHRYSOSTOMIDES & CO. LLC

Chrysostomos Chrysostomou TOWN PLANNING AND HOUSING DEPARTMENT

Chryso Dekatris DR. K. CHRYSOSTOMIDES & CO. LLC

Achilleas Demetriades LELLOS P. DEMETRIADES LAW OFFICE LLC

Eleni Droussioti DR. K. CHRYSOSTOMIDES & CO. LLC

Alexandros Economou
ALEXANDROS ECONOMOU LLC

Lefteris S. Eleftheriou CYPRUS INVESTMENT PROMOTION AGENCY

Elikkos Elia DEPARTMENT OF LANDS AND SURVEYS Elena Frixou

ARTEMIS BANK INFORMATION
SYSTEMS LTD.

Demetris Georgiades

Elvira Georgiou ANTIS TRIANTAFYLLIDES & SONS LLC

Phedra Gregoriou
MINISTRY OF JUSTICE
AND PUBLIC ORDER

Michael Grekas KPMG

Marios Hadjigavriel ANTIS TRIANTAFYLLIDES & SONS LLC

Costas Hadjimarcou LEPTOS ESTATES

Andreas loannides ELECTRICITY AUTHORITY OF CYPRUS

Elena Ioannides DR. K. CHRYSOSTOMIDES & CO. LLC

Kypros Ioannides HADJIANASTASSIOU, IOANNIDES LLC (DELOITTE LEGAL)

Elefhteria Ioannou MINISTRY OF ENERGY, COMMERCE, INDUSTRY AND TOURISM

Georgios Karrotsakis INSOLVENCY SERVICE, DEPARTMENT OF REGISTRAR OF COMPANIES AND OFFICIAL RECEIVER

Erodotos Kassapis RUSSELL BEDFORD INTERNATIONAL

Christia-Lydia Kastellani DR. K. CHRYSOSTOMIDES & CO. LLC

Maria Katsikidou ALEXANDROS ECONOMOU LLC

Harris Kleanthous DELOITTE

Christina Kotsapa ANTIS TRIANTAFYLLIDES & SONS LLC

Kyriacos Kouros MINISTRY OF INTERIOR - TECHNICAL SERVICES

Theodoros Kringou FIRST CYPRUS CREDIT BUREAU

Nicholas Ktenas ANDREAS NEOCLEOUS & CO. LEGAL CONSULTANTS

Andrie Kypridemou INSOLVENCY SERVICE, DEPARTMENT OF REGISTRAR OF COMPANIES AND OFFICIAL RECEIVER

Olga Lambrou-Ioannou MOUAIMIS & MOUAIMIS LLC

Andreas Lelekis CHRYSSES DEMETRIADES & CO. LLC

Margarita Liasi *KPMG*

Antonis Loizou ANTONIS LOIZOU & ASSOCIATES

Michalis Marcou ELECTRICITY AUTHORITY OF CYPRUS George V. Markides

Pieris M. Markou DELOITTE

Zoe Mina DELOITTE

Michalis Mouaimis
MOUAIMIS & MOUAIMIS LLC

Panayotis Mouaimis MOUAIMIS & MOUAIMIS LLC

Demetris Nicolaou HARNEYS

Varnavas Nicolaou PWC CYPRUS

Andry Panteli P.G. ECONOMIDES & CO LIMITED - MEMBER OF RUSSELL BEDFORD INTERNATIONAL

Christos Papamarkides DELOITTE

Andriana Patsalosavvi MINISTRY OF INTERIOR - TECHNICAL SERVICES

Chrysilios Pelekanos PWC CYPRUS

Carolos Petrou PETA CO. LTD. George Petrou PETA CO. LTD.

loanna Petrou PWC CYPRUS

Maria Petsa CYPRUS STOCK EXCHANGE

Haris Satsias LELLOS P. DEMETRIADES LAW OFFICE LLC

Louiza Shiali PWC CYPRUS

Ioanna Siammouti ANTIS TRIANTAFYLLIDES & SONS LLC

Andreas Sokratous
MINISTRY OF INTERIOR

Eliza Stasopoulou CYPRUS STOCK EXCHANGE

Athina Stephanou
MINISTRY OF FINANCE,
TAX DEPARTMENT

Anna Stylianou ARTEMIS BANK INFORMATION SYSTEMS LTD.

Electra Theodorou

ALEXANDROS ECONOMOU LLC

Georgia Theodorou PWC CYPRUS

Stelios Triantafyllides ANTIS TRIANTAFYLLIDES & SONS LLC

Vasiliki Triantafyllides ANTIS TRIANTAFYLLIDES & SONS LLC

Tryfonas Tryfonos DEPARTMENT OF REGISTRAR OF COMPANIES AND OFFICIAL RECEIVER

Andrie Tsima MINISTRY OF FINANCE, TAX DEPARTMENT

Alexandros Tsirides COSTAS TSIRIDES & CO. LLC

Ekaterina Varfolomeeva PWC CYPRUS

Chrysilios Vassiliou DELOITTE Christiana Vassiliou Miliou ANTIS TRIANTAFYLLIDES & SONS LLC

Olga-Maria Zenon ANTIS TRIANTAFYLLIDES & SONS LLC

CZECH REPUBLIC

KPMG ČESKÁ REPUBLIKA, S.R.O.

Jan Andruško WHITE & CASE Denisa Assefová

SCHOENHERR Lukáš Balada

MUNICIPALITY OF PRAGUE 1, TRADE LICENSING DEPARTMENT

Libor Basl BAKER & MCKENZIE

Tomáš Běhounek BNT ATTORNEYS-AT-LAW

Rudolf Bicek SCHOENHERR

David Bujgl SQUIRE PATTON BOGGS V.O.S. ADVOKÁTNÍ KANCELÁŘ

Jan Capek EY

Ivan Chalupa SQUIRE PATTON BOGGS V.O.S. ADVOKÁTNÍ KANCELÁŘ

Peter Chrenko PWC CZECH REPUBLIC

Pavel Cirek
ENERGY REGULATOR
OFFICE CZECH REPUBLIC

Vladimír Čížek SCHOENHERR Martin Dančišin

GLATZOVÁ & CO. Kamila Daňková WHITE & CASE

Pavel Dejl KOCIÁN ŠOLC BALAŠTÍK, ADVOKÁTNÍ KANCELÁŘ, S.R.O.

Svatava Dokoupilova CZECH OFFICE FOR SURVEYING, MAPPING AND CADASTRE

Kristýna Domokošová WHITE & CASE

Dagmar Dubecka KOCIÁN ŠOLC BALAŠTÍK, ADVOKÁTNÍ KANCELÁŘ, S.R.O.

Jiří Dvořák TH ENERGO Tereza Erénvi

Iereza Erenyi PRK PARTNERS S.R.O. ADVOKÁTNÍ KANCELÁŘ, MEMBER OF LEX MUNDI

Jindřich Fuka *GLATZOVÁ* & CO.

Michal Hanko BUBNIK, MYSLIL & PARTNERS

Marie Hasíková SCHOENHERR Tomas Heinv

WHITE & CÁSE Vít Horáček LEGALITÉ ADVOKÁTNÍ KANCELÁŘ S.R.O.

Ondřej Hromádko MUNICIPALITY OF PRAGUE 1, TRADE LICENSING DEPARTMENT

David Ilczyszyn WHITE & CASE Anezka Janouskova MINISTRY OF JUSTICE

Lucie Janouskova CZECH ASSOCIATION OF ENERGY SECTOR EMPLOYERS

Lucie Kačerová KOCIÁN ŠOLC BALAŠTÍK, ADVOKÁTNÍ KANCELÁŘ, S.R.O.

Jan Klas CZECH ASSOCIATION OF ENERGY SECTOR EMPLOYERS

Martina Kneiflová

Eva Koci MINISTRY OF FINANCE

Filip Košťál WOLF THEISS RECHTSANWÄLTE GMBH & CO.

Jan Krampera DVOŘÁK HAGER & PARTNERS

Petr Kucera CRIF - CZECH CREDIT BUREAU AS

Bohumil Kunc NOTARIAL CHAMBER OF THE CZECH REPUBLIC - NOTÁŘSKÁ KOMORA ČESKÉ REPUBLIKY

Petr Kusy MINISTRY OF FINANCE

Lukas Lejcek BDP-WAKESTONE S.R.O.

Jakub Lichnovský PRK PARTNERS S.R.O. ADVOKÁTNÍ KANCELÁŘ, MEMBER OF LEX MUNDI

Daniela Machova NOTARIAL CHAMBER OF THE CZECH REPUBLIC - NOTÁŘSKÁ KOMORA ČESKÉ REPUBLIKY

Peter Maysenhölder BNT ATTORNEYS-AT-LAW

Veronika Merjavá WHITE & CASE David Musil PWC CZECH REPUBLIC

Barbora Nedvědová

Jiří Nekovar EURO-TREND, S.R.O. - MEMBER OF RUSSELL BEDFORD INTERNATIONAI

Radim Neubauer NOTARIAL CHAMBER OF THE CZECH REPUBLIC - NOTÁŘSKÁ KOMORA ČESKÉ REPUBLIKY

Veronika Odrobinova DVOŘÁK HAGER & PARTNERS

Tomáš Procházka DVOŘÁK HAGER & PARTNERS

Štěpán Radkovský CZECH NATIONAL BANK

Tomáš Richter CLIFFORD CHANCE

Michal Rohacek FINANCNI SPRAVA - GENERAL FINANCIAL DIRECTORATE

Jaroslav Schulz INCZ CZ, S.R.O.

Mike Silin DHL CZECH REPUBLIC

Dana Sládečková CZECH NATIONAL BANK

Petr Smerkl WHITE & CASE Aleš Smetanka KOCIÁN ŠOLC BALAŠTÍK, ADVOKÁTNÍ KANCELÁŘ, S.R.O.

Kristýna Solomonová MUNICIPALITY OF PRAGUE 1, TRADE LICENSING DEPARTMENT

Pavel Srb WOLF THEISS RECHTSANWÄLTE GMBH & CO.

Tomas Strelecek
MINISTRY OF JUSTICE

Petra Stupkova PRK PARTNERS S.R.O. ADVOKÁTNÍ KANCELÁŘ, MEMBER OF LEX MUNDI

Marek Švehlík ŠVEHLÍ & MIKULÁŠ ADVOKÁTI, S.R.O.

Sarka Tlaskova NOTARIAL CHAMBER OF THE CZECH REPUBLIC - NOTÁŘSKÁ KOMORA ČESKÉ REPUBLIKY

Daniel Vejsada PRK PARTNERS S.R.O. ADVOKÁTNÍ KANCELÁŘ, MEMBER OF LEX MUNDI

Aneta Vermachová
MINISTRY OF JUSTICE

Jiri Vlastnik VEJMELKA & WÜNSCH, S.R.O.

Stanislav Votruba PREDISTRIBUCE

VRÁNA & PARTNERS Andrea Vrbkova

VEJMELKA & WÜNSCH, S.R.O.
Jonathan Weinberg

WHITE & CASE

Tomas Zach KOCIÁN ŠOLC BALAŠTÍK, ADVOKÁTNÍ KANCELÁŘ. S.R.O.

DENMARK

Elsebeth Aaes-Jørgensen NORRBOM VINDING, MEMBER OF IUS LABORIS

Bo Andersen REVISION KØBENHAVN I/S

Peter Bang

PLESNER

Thomas Bang LETT LAW FIRM Jacob Christensen

PLESNER Frants Dalgaard-Knudsen

Agnes Cathrine Emdal Navntoft KROMANN REUMERT.

MEMBER OF LEX MUNDI Anne Birgitte Gammeljord ROVSING & GAMMELJORD

Thomas Hansen

Silan Harmankaya

Anna Amalie Jensen KROMANN REUMERT, MEMBER OF LEX MUNDI

Jens Steen Jensen KROMANN REUMERT, MEMBER OF LEX MUNDI

Jacob C. Jørgensen LAWYER

Trine Kahr BRUUN & HJEJLE Lars Kjaer BECH-BRUUN LAW FIRM

Troels Kjersgaard LETT LAW FIRM

Christian Kjølbye PLESNER

Kamilla Krebs KROMANN REUMERT, MEMBER OF LEX MUNDI

Mikkel Stig Larsen KROMANN REUMERT, MEMBER OF LEX MUNDI

Susanne Schjølin Larsen KROMANN REUMERT, MEMBER OF LEX MUNDI

Lise Lauridsen
BECH-BRUUN LAW FIRM

Pelle Lykke Rørbæk
ROVSING & GAMMELIORD

Kasper Lykkegaard Sorensen SPEDMAN GLOBAL LOGISTICS AB

Nikolas Meyer-Karlsen KROMANN REUMERT, MEMBER OF LEX MUNDI

Robert Mikelsons

Morten Bang Mikkelsen PWC DENMARK

Jesper Mortensen

PLESNER
Andreas Nielsen
BRUUN & HJEJLE

PLESNER

HORTEN

Michael Vilhelm Nielsen

Susanne Norgaard
PWC DENMARK

Jim Øksnebjerg ADVOKATPARTNERSELSKABET

Carsten Pedersen BECH-BRUUN LAW FIRM

Lars Lindencrone Petersen

BECH-BRUUN LAW FIRM
Marianne Philip

KROMANN REUMERT, MEMBER OF LEX MUNDI

Sofie Precht Poulse BECH-BRUUN LAW FIRM

Tessa Maria Rosenberg BECH-BRUUN LAW FIRM

Kim Sejberg

Thomas Christian Thune BECH-BRUUN LAW FIRM

DJIBOUTI

BANQUE CENTRALE DE DIIBOUTI

DIRECTION DE L'HABITAT ET DE L'URBANISME

Mohamed Abayazid Houmed CABINET AVOCATS ASSOCIÉS DJIBOUTI ABAYAZID & ABDOURAHMAN

Mohamed Abdi Hassan CABINET ARKIMED

Ahmed Abdourahman Cheik

Sadik Ali Imael CABINET ZK

Idriss Assoweh CABINET ASSOWEH & ASSOCIÉS Houssein Mahamoud Barreh SERVICE DES DOMAINES ET DE LA CONSERVATION FONCIÈRE

Thierno Barry

Loubna Bawazir BANK OF AFRICA MER ROUGE

Idriss Bouha
MASSIDA SMART SOLUTIONS

Sofia Curradi

Ali Dini AVOCAT À LA COUR

Hassan Mohamed Egue DIRECTION LEGISLATION & CONTENTIEUX DE LA DIRECTIONS DES IMPOTS

Félix Emok N'Dolo GROUPE CHD

Fahmi Fouad

Djama Guelleh ELECTRICITÉ DE DJIBOUTI

Mélanie Guerinot MÉLANIE GUERINOT

Tolmone A. Haid GOBAD ARCHITECTS

Ramiss Houmed

Moustafa Houssein Ali ELECTRICITÉ DE DJIBOUTI

Zeinab Kamil Ali CABINET ZK

Ismael Mahamoud

Abdoulrazak Mohamed Ali CABINET AVOCATS ASSOCIÉS DJIBOUTI ABAYAZID &

Ibrahim Mohamed Omar

Abdallah Mohammed Kamil ETUDE MAÎTRE MOHAMMED KAMIL

Idriss Omar BUREAU D'ETUDE TECHNIQUE ET CONSEILS (BETC)

Mahado Omar BUREAU D'ETUDE TECHNIQUE ET CONSEILS (BETC)

Mohamed Robleh Djama
CABINET D'AVOCAT ROBLEH

Ayman Said

Aicha Youssouf Abdi
CABINET CECA

DOMINICA

Kertist Augustus WATERFRONT AND ALLIED WORKERS UNION

A.D. Jno Baptiste JNO. BAPTISTE SHIPPING & CUSTOMS BROKERAGE INTERNATIONAI

Rose Anne Charles LAWRENCE ALICK C. CHAMBERS

Jo-Anne Commodore
SUPREME COURT REGISTRY

Yakima Cuffy DE FREITAS & DE FREITAS AND JOHNSON

Lisa de Freitas DE FREITAS & DE FREITAS AND JOHNSON Evelina E-M. Baptiste MAGISTRATE COURT

Marvlyn Estrado KPB CHARTERED ACCOUNTANTS

Rhoda Joseph INVEST DOMINICA AUTHORITY

Glen Khan
INDEPENDENT REGULATORY
COMMISSION

Noelize Knight Didier HARRIS & HARRIS

Michelle Matthew NATIONAL CO-OPERATIVE CREDIT UNION LIMITED

Bertilia McKenzie DOMINICA ELECTRICITY SERVICES LIMITED (DOMLEC)

Severin McKenzie MCKENZIE ARCHITECTURAL & CONSTRUCTION SERVICES INC.

Richard Peterkin GRANT THORNTON

Eugene G. Royer EUGENE G. ROYER CHARTERED ARCHITECT

Dawn Yearwood
YEARWOOD CHAMBERS

DOMINICAN REPUBLIC

Rhadys Abreu de Polanco UNION INTERNACIONAL DEL NOTARIADO LATINO

María Teresa Acta HEADRICK RIZIK ALVAREZ & FERNÁNDEZ

Juan Alcalde

Melba Alcántara HEADRICK RIZIK ALVAREZ & FERNÁNDEZ

Merielin Almonte MERIELIN ALMONTE ESTUDIO I EGAI

Patricia Álvarez MEDINA GARRIGÓ ABOGADOS

Ana Alvira Mera AGENCIA DE ADUANAS MERA

Maria Amalia Lorenzo DELOITTE RD, SRL

Tamara Aquino

JJ ROCA & ASOCIADOS

Flavia Baez de George CASTILLO Y CASTILLO

Jennifer Beauchamps JIMÉNEZ CRUZ PEÑA

Luis Eduardo Bernard GONZÁLEZ TAPIA ABOGADOS

Gustavo Biaggi BIAGGI & MESSINA

Laura Bobea MEDINA GARRIGÓ ABOGADOS

Marvin Cardoza DIRECCIÓN GENERAL DE IMPUESTOS INTERNOS

Roberto Carvajal Polanco CARVAJAL POLANCO & ASOCIADOS SRL

Andre Ceara DMK LAWYERS SANTO DOMINGO

Milvio Coiscou Castro COISCOU & ASOCIADOS

José Colón EDESUR Ludovino Colón

Pamela Contreras

JJ ROCA & ASOCIADOS

Leandro Corral GUZMÁN-ARIZA

Rachel Cortes HEADRICK RIZIK ALVAREZ & FERNÁNDEZ

José Cruz Campillo JIMÉNEZ CRUZ PEÑA

Caleb de la Rosa DYNATEC

Leonardo de la Rosa DYNATEC

Sarah de León Perelló HEADRICK RIZIK ALVAREZ & FFRNÁNDFZ

Rosa Díaz JIMÉNEZ CRUZ PEÑA

Rafael Dickson Morales DICKSON MORALES -ABOGADOS | CONSULTORES

Ruben Edmead

MARÍTIMA DOMINICANA

Zenon Felipe MARÍTIMA DOMINICANA

Ingrid Fermín-Terrero SEIBEL DARGAM HENRÍOUEZ & HERRERA

María Fernández A. de Pou RUSSIN, VECCHI & HEREDIA RONETTI

Alejandro Fernández de Castro PWC DOMINICAN REPUBLIC

Mary Fernández Rodríguez HEADRICK RIZIK ALVAREZ & FERNÁNDEZ

Romina Figoli HEADRICK RIZIK ALVAREZ & FERNÁNDEZ

Milagros Figuereo JOB, BÁEZ, SOTO & ASOCIADOS - MEMBER OF RUSSELL BEDFORD INTERNATIONAI

Gloria Gasso

Sandra Goico SEIBEL DARGAM HENRÍQUEZ & HERRERA

Víctor Gómez HEADRICK RIZIK ALVAREZ & FERNÁNDEZ

Pablo González Tapia GONZÁLEZ TAPIA ABOGADOS

María Hernández

EY

Paula Hernández Mera GONZÁLEZ TAPIA ABOGADOS

David Infante
DELOITTE RD, SRL

Luis J. Jiménez JIMÉNEZ CRUZ PEÑA

Alejandro Lama HEADRICK RIZIK ALVAREZ & FERNÁNDEZ

José M. López

Paola Mañón Taveras SEIBEL DARGAM HENRÍOUEZ & HERRERA

Fernando Marranzini HEADRICK RIZIK ALVAREZ & FERNÁNDEZ Carlos Marte
AGENCIA DE COMERCIO
EXTERIOR CM

Jesús Geraldo Martínez Alcántara SUPERINTENDENCIA DE BANCOS

Vanessa Mateo

JJ ROCA & ASOCIADOS

Fabiola Medina MEDINA GARRIGÓ ABOGADOS

Laura Medina JIMÉNEZ CRUZ PEÑA

Ligia Melo MEDINA GARRIGÓ AROGADOS

Melissa Mercedes

JJ ROCA & ASOCIADOS

Rodolfo Mesa Chávez MESA & MESA AROGADOS

Apolinar Muñoz SCHAD CONSULTING

Natia Núñez HEADRICK RIZIK ALVAREZ & FERNÁNDEZ

Indira Ogando

DELOITTE RD. SRL

Pamela Ogando DIRECCIÓN GENERAL DE IMPUESTOS INTERNOS

Ramón Ortega

Henry Pastrano Lluberes JIMENEZ CRUZ PEÑA

Elisabetta Pedersini

AARON SUERO & PEDERSINI

Kaulynam Peralta EDESUR

Yakaira Pérez

Luisa Ericka Pérez Hernández

SUPERINTENDENCIA DE BANCOS Edward Piña Fernández

BIAGGI & MESSINA
Julio Pinedo

PWC DOMINICAN REPUBLIC Aimée Prieto PRIETO CABRERA &

ASOCIADOS

Arturo Ramirez

AARON SUERO & PEDERSINI

Sayra J. Ramirez
PRIETO CABRERA &
ASOCIADOS

Alejandro Miguel Ramírez Suzaña *RAMIREZ SUZAÑA*

& ASOCIADOS

Eduardo Ramos E.

COMISIÓN NACIONAL DE

DEFENSA DE LA COMPETENCIA

(PRO-COMPETENCIA)
Reynaldo Ramos Morel

RAMOS MOREL & ASOCIADOS

Jaime Roca

JJ ROCA & ASOCIADOS

Naomi Rodríguez HEADRICK RIZIK ALVAREZ

& FERNÁNDEZ

Mariel Romero
FDESUR

Katherine Rosa JIMÉNEZ CRUZ PEÑA

Juan Rosario

Wendy Sánchez TRANSUNION DOMINICAN REPLIBLIC

Felicia Santana

JJ ROCA & ASOCIADOS

Melissa Silie MEDINA GARRIGÓ ABOGADOS

Manuel Silverio JIMÉNEZ CRUZ PEÑA

Llilda Solano DMK LAWYERS SANTO DOMINGO

Juan Tejeda PWC DOMINICAN REPUBLIC

Laura Troncoso OMG

Richard Troncoso DELOITTE RD, SRL

Robert Valdez SCHAD CONSULTING

Gisselle Valera Florencio JIMÉNEZ CRUZ PEÑA

Vilma Veras Terrero JIMÉNEZ CRUZ PEÑA

Jeannerette Vergez Soto JOB, BÁEZ, SOTO & ASOCIADOS - MEMBER OF RUSSELL BEDFORD INTERNATIONAL

Monica Villafaña RUSSIN, VECCHI & HEREDIA BONETTI

Dilcia Villanueva FDFSUR

Chery Zacarías MEDINA GARRIGÓ ABOGADOS

ECUADOR

Claudio Mesias Agama Chiluisa EMPRESA ELECTRICA DE QUITO

Pablo Aguirre PWC ECUADOR

María Isabel Aillón PÉREZ, BUSTAMANTE Y PONCE, MEMBER OF LEX MUNDI

Mario Armendáriz DLL LAW OFFICE

Mariella Baquerizo EQUIFAX ECUADOR BURÓ DE INFORMACIÓN CREDITICIA C.A.

Esteban Baquero
FERRERE ABOGADOS
Diego Cabezas-Klaere

CABEZAS & CABEZAS-KLAERE

Luis Cabezas-Klaere
CABEZAS & CABEZAS-KLAERE

Juan José Campaña del Castillo P&P ABOGADOS

David Cornejo PWC ECUADOR

Augusto Curillo EMPRESA ELECTRICA DE QUITO

Juan Carlos Darquea
FERRERE ABOGADOS

Fernando Del Pozo Contreras GALLEGOS, VALAREZO & NEIRA

Paola Gachet FERRERE ABOGADOS

Martín Galarza Lanas PUENTE SÁENZ & GALARZA ATTORNEYS-AT-LAW, CIA LTDA

Leopoldo González R.
PAZ HOROWITZ ABOGADOS

Arturo Griffin Valdivieso
PÉREZ, BUSTAMANTE Y PONCE,
MEMBER OF LEX MUNDI

Pedro José Hajj Ferri FERRERE ABOGADOS

Rubby Lucero
CABEZAS & CABEZAS-KLAERE

Marisol Naranjo Benites SOUTH TRADE & SOLUTIONS ECUADOR

Francisco Javier Naranjo Grijalva FEDI EX

Jessahe Navarrete DLL LAW OFFICE

Luis Nolivos NOLIVOS LAWYERS

Wolfgang Oberer SCHRYVER

Letty Ordoñez EMPRESA PÚBLICA DE MOVILIDAD Y OBRAS PÚBLICAS

Andrea Pavón VICSAN LOGISTICS SA Ciro Pazmiño Yánez

P&P ABOGADOS Ciro Pazmiño Zurita

P&P ABOGADOS

Rodrigo Martin Pesantes Sáenz
PÉREZ, BUSTAMANTE Y PONCE,
MEMBER OF LEX MUNDI

Ramiro Pinto PINTO & GARCÉS ASOC. CÍA LTDA - MEMBER OF RUSSELL BEDFORD INTERNATIONAL

Patricia Ponce Arteta
BUSTAMANTE & BUSTAMANTE

Sandra Reed-Serrano PÉREZ, BUSTAMANTE Y PONCE, MEMBER OF LEX MUNDI

Santiago Reyes

DLL LAW OFFICE

Leonardo Sempértegui SEMPÉRTEGUI ONTANEDA

Estefanía Sigcha Orrico DLL LAW OFFICE

José Urizar FERRERE ABOGADOS

Hernan Vela Albuja ISEFE

David Villafuerte TRADING SOLUTIONS CONSULTORES SA

Manuel Zurita MZ SISTEMAS ELECTRICOS Y ELECTRONICOS

EGYPT, ARAB REP.

CAIRO GOVERNORATE UTILITY DATA CENTER

EGYPTIAN HOLDING COMPANY OF WATER AND WASTE WATER

ISLAND AGENCIES AND SERVICES

Naguib Abadir NACITA CORPORATION

Omar Abd el Salam AL KAMEL LAW OFFICE

Alaa Abd El Wahed GENERAL ORGANIZATION OF EXPORT & IMPORT CONTROL

Mohamed Abd El-Sadek INTERNATIONAL CENTER FOR LAW, INTELLECTUAL PROPERTY AND ARBITRATION (ICLIPA) Ayman Abdallah AM LAW FIRM

Abdel Latif Abdel Moneam 3A INTERNATIONAL

Mostafa Abdel Rahim HELMY, HAMZA & PARTNERS, MEMBER FIRM OF BAKER & MCKENZIE INTERNATIONAL

Mohamed Abdel-Aziz SOUTH CAIRO ELECTRICITY DISTRIBUTION COMPANY

Doha Abdelfattah

Hanan Abdelgamad Aly ECG ENGINEERING CONSULTANTS GROUP SA

Mostafa Abdel-Rahim HELMY, HAMZA & PARTNERS, MEMBER FIRM OF BAKER & MCKENZIE INTERNATIONAL

Sherine Abdullah EGYPTIAN ELECTRICITY UTILITY AND CONSUMER PROTECTION

Amr Mohamed Abo El Fetouh GENERAL AUTHORITY FOR INVESTMENT GAFI

Ahmed Abou Ali HASSOUNA & ABOU ALI

Gamal A. Abou Ali

HASSOUNA & ABOU ALI Abeer Abu Zeid

YOUSSRY SALEH & PARTNERS
Nermine Abulata

MINISTRY OF INDUSTRY AND FOREIGN TRADE

Mona Adel Hussein TALAL ABU-GHAZALEH LEGAL (TAG-LEGAL)

Hoda Adel Saleh KARIM ADEL LAW OFFICE

Mohamed Reda Afifi ENGINEERING CONSULTANCIES OFFICE

Mohamed Aggag MINISTRY OF JUSTICE

Karim Ahmed ASMA MARINE GLOBAL LOGISTICS AND FREIGHT FORWARDER

Suzan Saad Ahmed AL-SAAD FOR ENGINEERING DESIGNS

Yulia V. Akinfieva YOUSSRY SALEH & PARTNERS

Ashraf Al Wakeel CENTRAL BANK OF EGYPT

Mahmoud AlFeki

Nadia Ali CAIRO GOVERNORATE

Mamdouh Ali Ahmed Ashraf Alkafrawy

Mohamed Allam

AM LAW FIRM

Serene Almaleh

Abd El Wahab Aly Ibrahim ABD EL WAHAB SONS

Mahmoud Alzayat

ALZAYAT LAW FIRM

Ahmed Amin SCOPE

Sayed Ammar AL KAMEL LAW OFFICE Madonna Azmy MAHER MILAD ISKANDER & CO.

Tarek Badawy SARWAT A. SHAHID LAW FIRM

Waleed Badr EASTMED SHIPPING GROUP

Shaban Baker CENTRAL BANK OF EGYPT Khaled Balbaa

KPMG HAZEM HASSAN

Wagih Barakat AAW CONSULTING ENGINEERS

Salma Basset NOUR AND SELIM, IN ASSOCIATION WITH AL TAMIMI & COMPANY

Alah Bassyouni

Mansour Boriek

ALEXANDRIA PORT AUTHORITY,

MINISTRY OF TRANSPORTATION

Joseph Sami Boutros
AL ALAMEYA COMPANY

Helena Constantine MAHER MILAD ISKANDER & CO.

Mohamed Darwish EL SAID DARWISH & PARTNERS

Menna El Abdeeny
MINISTRY OF INDUSTRY
AND FORFIGN TRADE

Abdallah El Adly

Yehia H. El Bably EL BABLY LAW FIRM

Assem El Hawy NOUR AND SELIM, IN ASSOCIATION WITH AL TAMIMI & COMPANY

Mohamed Refaat El Houshi
THE EGYPTIAN CREDIT
BUREAU I-SCORE

Medhat El Kaddy

Hassan El Maraashly

AAW CONSULTING ENGINEERS

Mohamed El Rafie

Ibrahim El Salamoni HEGAZI LAW

Ramy El Sayed Fawzy GENERAL AUTHORITY FOR INVESTMENT GAFI

Yasmine El Shahed SHALAKANY LAW OFFICE, MEMBER OF LEX MUNDI

Aly El Shalakany SHALAKANY LAW OFFICE, MEMBER OF LEX MUNDI

Emad El Shalakany SHALAKANY LAW OFFICE, MEMBER OF LEX MUNDI

Khaled El Shalakany SHALAKANY LAW OFFICE, MEMBER OF LEX MUNDI

Sherry El Shalakany SHALAKANY LAW OFFICE, MEMBER OF LEX MUNDI

Khaled El Sharkawy
SARWAT A. SHAHID LAW FIRM
Mohamed El Sherbini
SARWAT A. SHAHID I AW FIRM

Passant El Tabei PWC EGYPT Hossam Elden Fida

Ashraf Elibrachy
IBRACHY LEGAL CONSULTANCY

Alaa Elkadry PRIVATE PRACTITIONER

Mostafa Elshafei

IBRACHY LEGAL CONSULTANCY

Ehab Ahmed Elsharaby

KARIM ADEL LAW OFFICE Essam Elshazly HORUS AIR AND SEA

TRANSPORT
Karim Emam
PWC FGYPT

Mohsen Emam

CENTRAL BANK OF EGYPT Shahdan Essam

TALAL ABU-GHAZALEH LEGAL (TAG-LEGAL) Haitham Essmat

JOUDY INTERNATIONAL FOR IMPORT & EXPORT

Ahmed Ezzat NOUR AND SELIM, IN ASSOCIATION WITH AL TAMIMI & COMPANY

Salma Ezzat SHALAKANY LAW OFFICE, MEMBER OF LEX MUNDI

Mariam Fahmy SHALAKANY LAW OFFICE, MEMBER OF LEX MUNDI

Hazem Fathi HASSOUNA & ABOU ALI

Shereen Fouad EGYPTIAN ELECTRICITY HOLDING COMPANY

Mennatullah Hamdy MINISTRY OF INDUSTRY AND FOREIGN TRADE

Hany Hanna MINISTRY OF JUSTICE

Mohamed Hashish SOLIMAN, HASHISH AND PARTNERS

Hassan Hassaan DLA MATOUK BASSIOUNY (PART OF DLA PIPER GROUP)

Dina Hassan SHALAKANY LAW OFFICE, MEMBER OF LEX MUNDI

Mohab Hassan HELMY, HAMZA & PARTNERS, MEMBER FIRM OF BAKER & MCKENZIE INTERNATIONAL

Tarek Hassib AL KAMEL LAW OFFICE

Mostafa Helmy
IBRACHY LEGAL CONSULTANCY

Omneia Helmy FACULTY OF ECONOMICS AND POLITICAL SCIENCE, CAIRO UNIVERSITY

Taher Helmy
HELMY, HAMZA & PARTNERS,
MEMBER FIRM OF BAKER &
MCKENZIE INTERNATIONAL

Hossam Hilal GRANT THORNTON I I P

Mohamed Hisham Hassan MINISTRY OF INVESTMENT

Badawi Hozaien HOZAIEN LAW OFFICE

Haytham Hussein EGYPTIAN GLOBAL LOGISTICS Nada Hussein SHALAKANY LAW OFFICE, MEMBER OF LEX MUNDI

Muhammad Hussein Sabaa FACHHOCHSCHULE SÜDWESTFALEN

Abdel Hamid Ibrahim EGYPTIAN FINANCIAL SUPERVISORY AUTHORITY

Badawy Ibrahim MINISTRY OF FINANCE

Mona Ibrahim

Mehiar Joulji SARWAT A. SHAHID LAW FIRM

Saif Allah Kadry SOLIMAN, HASHISH AND PARTNERS

Mohamed Kafafi THE EGYPTIAN CREDIT BUREAU I-SCORE

Omar Sherif Kamal El Din SHALAKANY LAW OFFICE, MEMBER OF LEX MUNDI

Khaled Sherif Kamal El Dine SHALAKANY LAW OFFICE, MEMBER OF LEX MUNDI

Mohamed Kamel AL KAMEL LAW OFFICE

Mohamed Kandel AL KAMEL LAW OFFICE

Ahmed Khairi MINISTRY OF JUSTICE

Mohanad Khaled BDO KHALED & CO.

Taha Khaled BDO KHALED & CO.

Ahmed Khaleel

Mohamed Khodeir GENERAL AUTHORITY FOR INVESTMENT GAFI

Ashraf Maamoun Farag BOSCH CENTER

Gomaa M. Madny MINISTRY OF TRADE AND INDUSTRY

Ibrahim Maher DLA MATOUK BASSIOUNY (PART OF DLA PIPER GROUP)

Ahmed Maher Badr Afifi MINISTRY OF JUSTICE

Lamia Mahgoub PWC EGYPT

Yaser Gamaluddin Mahmoud Hamam THE EGYPTIAN LAW FIRM

Magdy Makky

CUSTOMS ADMINISTRATION
Mustafa Makram

BDO KHALED & CO.
Abouelela Mohamed
ORIENTAL WEAVERS

Ahmed Mohamed
MINISTRY OF INDUSTRY
AND FORFIGN TRADE

Yasmin Mohamed Mahran TALAL ABU-GHAZALEH LEGAL (TAG-LEGAL)

Ola Mohammed Hassan TALAL ABU-GHAZALEH LEGAL (TAG-LEGAL)

Eman Mohey HASSOUNA & ABOU ALI

Alia Monieb
IBRACHY LEGAL CONSULTANCY

Mohamed Ahmed Salah El Din Mostafa El Sayed MINISTRY OF JUSTICE

Marina Mouris IBRACHY & DERMARKAR I AW FIRM

Mostafa Nagi TANTA ECONOMIC COURT OF APPEAL

Mariam Negm AM LAW FIRM Shimaa Omar

Snimaa Omar READYMADE GARMENTS EXPORT COUNCIL

Ryham Ragab RAGAB LAW FIRM

Tamer Ragy RAGY & PARTNERS LAW FIRM

Said Ramadan Arafa EGYPTIAN FINANCIAL SUPERVISORY AUTHORITY

Hoda Sabry ALEXANDRIA PORT AUTHORITY, MINISTRY OF TRANSPORTATION

Nouv Salama AL KAMEL LAW OFFICE

Maaly Salim MINISTRY OF TRADE AND INDUSTRY

Zeinab Samir AL KAMEL LAW OFFICE

Mohamed Serry SERRY LAW OFFICE Khalil Shaat

MUNICIPALITY OF GREATER CAIRO

Doaa M. Shabaan
INTERNATIONAL CENTER FOR
LAW, INTELLECTUAL PROPERTY
AND ARBITRATION (ICLIPA)

Mohammad Shamroukh MINISTRY OF JUSTICE

Sharif Shihata SHALAKANY LAW OFFICE, MEMBER OF LEX MUNDI

Mohamed Fakhry Shousha EGYPTIAN FINANCIAL SUPERVISORY AUTHORITY

Shaimaa Solaiman CHALLENGE LAW FIRM

Frédéric Soliman SOLIMAN, HASHISH AND PARTNERS

Mamdouh Taha GENERAL ORGANIZATION OF EXPORT & IMPORT CONTROL

Randa Tharwat
NACITA CORPORATION

Nariman Wagdy YOUSSRY SALEH & PARTNERS

Sara Wagdy NACITA CORPORATION

Mona Wahba Aly El Din GENERAL AUTHORITY FOR INVESTMENT GAFI

Haidy Waheed

Amr Youssef IBRACHY LEGAL CONSULTANCY

Mohamed Youssef INTERNATIONAL COMPANY FOR YARN

Darah Zakaria SHARKAWY & SARHAN LAW FIRM Mona Zobaa GENERAL AUTHORITY FOR INVESTMENT GAFI

EL SALVADOR

LEÓN SOL ARQUITECTOS

Francisco Armando Arias Rivera *ARIAS LAW*

Mauricio Bernal AES EL SALVADOR

Abraham Bichara AES EL SALVADOR

Rafael Burgos ARIAS LAW

Alexander Cader PWC EL SALVADOR

Claudia Castellanos LA OFICINA DE PLANIFICACIÓN DEL ÁREA METROPOLITANA DE SAN SALVADOR (OPAMSS)

Carlos Roberto Alfaro Castillo AGUILAR CASTILLO LOVE

Christian Castro AES EL SALVADOR

Armando Chacon LEXINCORP

Walter Chávez

Eduardo Iván Colocho Catota INNOVATIONS & INTEGRATED SOLUTIONS, SA DE CV

Luis Alfredo Cornejo Martínez CORNEJO & UMAÑA, LTDA DE CV - MEMBER OF RUSSELL BEDFORD INTERNATIONAL

Celina Cruz LA OFICINA DE PLANIFICACIÓN DEL ÁREA METROPOLITANA DE SAN SALVADOR (OPAMSS)

Porfirio Díaz Fuentes DLM, ABOGADOS, NOTARIOS & CONSULTORES

David Ernesto Claros Flores GARCÍA & BODÁN

Enrique Escobai

Guillermo Escobar LEXINCORP

Roberta Gallardo de Cromeyer ARIAS LAW

Edwin Gálvez AES EL SALVADOR

Gabriela García SUPERINTENDENCIA DEL SISTEMA FINANCIERO

Raúl González CONSEJO NACIONAL DE ENERGÍA (CNE)

Yudy Guerrero GOLD SERVICE

Gerardo Guidos

Guillermo Guidos EXPERTIS

Antonio Guirola Moze

LEXINCORP

Luis Roberto Hernández Arita HERNÁNDEZ ARITA INGENIEROS

Benjamín Valdez Iraheta

Hexiell Jarquin
DLM, ABOGADOS, NOTARIOS
& CONSULTORES

Ligia Maria Lazo Ventura LAZO ARQUITECTOS ASOCIADOS

Thelma Dinora Lizama de Osorio SUPERINTENDENCIA DEL SISTEMA FINANCIERO

Mario Lozano ARIAS LAW

Lorena Madrid AGUILAR CASTILLO LOVE

Guillermo Massana ATCASAL ASOCIACIÓN DE TRANSPORTISTAS DE CARGA DE EL SALVADOR

Astrud María Meléndez de Chávez ASOCIACIÓN PROTECTORA DE CRÉDITOS DE EL SALVADOR (PROCREDITO)

Antonio R. Méndez-Llort ROMERO PINEDA & ASOCIADOS, MEMBER OF LEX MUNDI

Raúl Alberto García Mirón BUFETE GARCÍA MIRÓN & CÍA

Miriam Eleana Mixco Reyna GOLD SERVICE

Ricardo Molina NOVITAS

Fernando Montano ARIAS I AW

Jose Navas ALL WORLD CARGO, SA DE CV

Moises Orlando Pacas M. ATCASAL ASOCIACIÓN DE TRANSPORTISTAS DE CARGA DE EL SALVADOR

Geraldine Palma AES EL SALVADOR Carlos Pastrana

RESTAURO ELETTRICITÀ È COSTRUZIONI Sergio Perez

AES EL SALVADOR

Mónica Pineda Machuca

PACHECO COTO
Adriana Portillo

Ana Patricia Portillo Reyes LATAMLEX - GUANDIQUE SEGOVIA QUINTANILLA

Emilio Rivera PWC EL SALVADOR

Carlos Roberto Rodríguez CONSORTIUM CENTRO AMÉRICA ABOGADOS

Rene Rodas GEMMA LOGISTICS

Otto Rodríguez Salazar

Mario Enrique Sáenz SÁENZ & ASOCIADOS

Jaime Salinas GARCÍA & BODÁN

Oscar Samour CONSORTIUM CENTRO AMÉRICA ABOGADOS

Ernesto Sánchez ARIAS LAW

Alonso V. Saravia ASOCIACIÓN SALVADOREÑA DE INGENIEROS Y ARQUITECTOS (ASIA)

Luis Tevez BENJAMÍN VALDEZ & ASOCIADOS Oscar Torres GARCÍA & BODÁN

Laura Urrutia

Mauricio Antonio Urrutia Urrutia SUPERINTENDENCIA DEL SISTEMA FINANCIERO

Julio C. Vargas Solano GARCÍA & BODÁN

Karla Elizabeth Zelaya Rodríguez SUPERINTENDENCIA DEL SISTEMA FINANCIERO

EQUATORIAL GUINEA

EV

SEGESA (SOCIEDAD DE ELECTRICIDAD DE GUINFA FCUATORIAI)

Elisabeth Ajamen BEAC SIÈGE

Rui Andrade VDA - VIEIRA DE ALMEIDA & ASSOCIADOS

Maria Araujo VDA - VIEIRA DE ALMEIDA & ASSOCIADOS

Irene Balaguer Delgado

Francisco Campos Braz SOLEGE

Angel-Francisco Ela Ngomo Nchama JUZGADO DE INSTRUCCION

DE BATA Philippe Fouda Fouda BEAC SIÈGE

Soraia Lacerda MIRANDA ALLIANCE

Marta López-Pena González

João Mayer Moreira VDA - VIEIRA DE ALMEIDA & ASSOCIADOS

Jose Mbara PWC EOUATORIAL GUINEA

Paulino Mbo Obama
OFICINA DE ESTUDIOS - ATEG

Ponciano Mbomio Nvo GABINETE JURIDICO DE PONCIANO MBOMIO NVO

Diosdado Nchama MINISTERIO DE MINAS, INDUSTRIA Y ENERGIA

Frida Ndong K5 FREEPORT OIL CENTRE

José Emilio Ndong ABUY ASESORES

Honorio Ndong Obama ATTORNEY-AT-LAW

Nanda Nzambi PWC EQUATORIAL GUINEA

Edna Oliveira MIRANDA ALLIANCE

Antonio Ondo Obiang Mangue ARAB CONTRACTORS CO.

Zenika Sanogho PWC EQUATORIAL GUINEA Raguel Teresa Serón Calvo

L&S ABOGADOS Sergio Abeso Tomo GABINETE Y AGENCIA T&E Boulbaba Zitouni Ben Yahia GUINEA SERVICES PROVIDERS SI

FRITREA

Senai Andemariam BERHANE GILA-MICHAEL I AW FIRM

Berhane Gila Michael BERHANE GILA-MICHAEL I AW FIRM

ESTONIA

Juulika Aavik ADVOKAADIBÜROO SORAINEN AS

Angela Agur NJORD LAW FIRM

Oliver Ämarik ADVOKAADIBÜROO SORAINEN AS

Aet Bergmann BNT ATTORNEYS-AT-LAW ADVOKAADIBÜROO OÜ

Nikita Divissenko VARUL MEMBER OF TARK GRUNTE SUTKIENE

Ülleke Eerik ESTONIAN LAND BOARD

Kelli Eilart ADVOKAADIBÜROO SORAINEN AS

Carri Ginter ADVOKAADIBÜROO SORAINEN AS

Janek Hamidžanov METAPRINT LTD.

Andres Juss ESTONIAN LAND BOARD

Sander Kärson VARUL MEMBER OF TARK GRUNTE SUTKIENE

Katre Kasepold ESTONIAN LOGISTICS AND FREIGHT FORWARDING ASSOCIATION

Jevgeni Kazutkin HOUGH, HUTT & PARTNERS OÜ Kätlin Klaos

PWC ESTONIA
Edward Kostjuk

HOUGH, HUTT & PARTNERS OÜ

ESTONIAN SUPREME COURT Tanja Kriisa

PWC ESTONIA

Paul Künnap

ADVOKAADIBÜROO

SORAINEN AS

ADVOKAADIBUROO SORAINEN AS

LAW OFFICE TARK

Gaily Kuusik

DELOITTE ADVISORY AS

Martti Lemendik METAPRINT LTD. Hannes Lentsius PWC ESTONIA

Kerstin Linnart ALIANCE OF INDEPENDENT LEGAL ADVISERS

Berit Loog
MINISTRY OF JUSTICE

Karin Madisson ADVOKAADIBÜROO SORAINEN AS Ants Mailend

ADVOKAADIBÜROO

SORAINEN AS

Kaps Meelis ELEKTRILEVI OÜ

Veiko Meos CREDITINFO EESTI AS

Margus Mugu COBALT LEGAL

Sandra-Kristin Noot ELLEX RAIDLA ADVOKAADIBÜROO OÜ

Arne Ots ELLEX RAIDLA ADVOKAADIBÜROO OÜ

Olavi Ottenson DELOITTE ADVISORY AS

Kaitti Persidski ESTONIAN CHAMBER OF NOTARIES

Martin-Johannes Raude ELLEX RAIDLA ADVOKAADIBÜROO OÜ

Tõnu Roosve ELEKTRILEVI ÖÜ

Einar Rosin KPMG BALTICS OÜ

Kertu Ruus ADVOKAADIBÜROO SORAINEN AS

Katrin Sarap NJORD LAW FIRM

Häli Sokk ADVOKAADIBÜROO SORAINEN AS

Lisette Suik ADVOKAADIBÜROO SORAINEN AS

Aivar Taro COBALT LEGAL

Triin Toom ADVOKAADIBÜROO SORAINEN AS

Veikko Toomere NJORD LAW FIRM

Neve Uudelt ALIANCE OF INDEPENDENT LEGAL ADVISERS

Kai Vainola ADVOKAADIBÜROO SORAINEN AS

Ingmar Vali
CENTRE OF REGISTERS &
INFORMATION SYSTEMS

Paul Varul VARUL MEMBER OF TARK GRUNTE SUTKIENE

Peeter Viirsalu VARUL MEMBER OF TARK GRUNTE SUTKIENE

ETHIOPIA

Dagnachew Tesfaye Abetew DAGNACHEW TESFAYE AND MAHLET MESGANAW LAW OFFICE

Million Alemu LEGAL PRACTITIONER AND CONSULTANT

Girma Alemu Mengesha ASSEFA & ASSOCIATES

Assefa Ali Beshir ASSEFA & ASSOCIATES Fikadu Asfaw FIKADU ASFAW AND

ASSOCIATES LAW OFFICE

FLK TRADING PLC Henok Assefa PRECISE CONSULT

Sisay Asres

Yodit Assefa THE MOTOR & ENGINEERING COMPANY

Ato Awoke Asfaw

AWOKE ASFAW AUTHORIZED

ACCOUNTING

Asrat Bekele
ASGB CONSULTING

Fekadu Bekele ETHIOPIA REVENUES AND CUSTOMS AUTHORITY (ERCA)

Semere Wolde Bonger NATIONAL BANK OF ETHIOPIA

Hailu Burayu *LAWYER* Kumlachew Dagne

Abinet Damtachew CONSTRUCTION PROXY
Wondowosen Degefa

Wondowosen Degeta ETHIOPIA REVENUES AND CUSTOMS AUTHORITY (ERCA)

Teklay Gebrehiwot

Simon Getachew Kassaye PWC

Berhane Ghebray
BERHANE GHEBRAY
& ASSOCIATES

Solomon Gizaw HST CONSULTING

Yodit Gurji FIKADU ASFAW AND ASSOCIATES LAW OFFICE

Deborah Haddis Berhanu MESFIN TAFESSE AND ASSOCIATES LAW OFFICE

Getu Jemaneh

DELOITTE CONSULTING

PVT. LTD. CO.

Apollo Karumba *PWC*

Belay Ketema BELAY KETEMA LAW OFFICE

Tamrat Kidanemariam Domenico TAMRAT KIDANEMARIAM DOMENICO LAW OFFICE

Tadesse Kiros TADESSE KIROS LAW OFFICE

Mehrteab Leul
MEHRTEAB LEUL & ASSOCIATES

Yenehun Mamo YENEHUN BIRLIE LAW OFFICE

Mahlet Mesganaw Getu DAGNACHEW TESFAYE AND MAHLET MESGANAW I AW OFFICE

Mekdes Mezgebu MESFIN TAFESSE AND ASSOCIATES LAW OFFICE

Nuredin Mohammed

Belayneh Molla Adgeh MB CONSULTING PRIVATE LIMITED COMPANY

Titus Mukora PWC KENYA

Mekonnen Muluneh Shiferaw PWC

Habte Petros YICHALAL TRANSIT SERVICE AND FREIGHT FORWARDING PLC

Nigussie Seid ETHIOPIA REVENUES AND CUSTOMS AUTHORITY (ERCA)

Meklit Seifu DELNESSAHOU TADESSE - COUNSELOR AND ATTORNEY-AT-LAW

Biruh Setargew PWC

Kidist Sheferaw

Kebede Shai ETHIOPIA REVENUES AND CUSTOMS AUTHORITY (ERCA)

MESFIN TAFESSE AND ASSOCIATES LAW OFFICE Getu Shiferaw

MEHRTEAB LEUL & ASSOCIATES
Mekdes Shiferaw

LOGISTIC SERVICES

Ameha Sime

AMEHA SIME B.C.

GREEN INTERNATIONAL

Delnessahou Tadesse DELNESSAHOU TADESSE - COUNSELOR AND ATTORNEY-AT-LAW

Fasil Tadesse FLK TRADING PLC

Mesfin Tafesse MESFIN TAFESSE AND ASSOCIATES LAW OFFICE

Dereje Taffese

Solomon Demissie Tegegn NET ENGINEERING CONSULTANCY

Michael Tekie MEHRTEAB LEUL & ASSOCIATES

Gaim Yibrah Tesema GAIM YIBRAH

Seyoum Yonhannes Tesfy ADDIS ABABA UNIVERSITY

Gizeshwork Tessema GIZE PLC

Wossenyeleh Tigu MESFIN TAFESSE AND ASSOCIATES LAW OFFICE

Osborne Wanyoike PWC

Getahun Worku

Haileyesus Worku WOYN CHEMICALS PLC

Mekidem Yehiyes MESFIN TAFESSE AND ASSOCIATES LAW OFFICE

Seyoum Yohannes Tesfay ADDIS ABABA UNIVERSITY

Sintayehu Zeleke FEDERAL HIGH COURT

FIJI

WAF NATIONAL OFFICE

Eddielin Almonte PWC FIJI Lisa Apted

KPMĠ Nicholas Barnes MUNRO LEYS

Jone Cavubati
FIJI EXPORT COUNCIL

Rhea Chand MUNRO LEYS

Sangeeta Chand MINISTRY OF JUSTICE

William Wylie Clarke HOWARDS LAWYERS Visvanath Das

FIJI REVENUE AND
CUSTOMS AUTHORITY
Isireli Fa
THE FIJI LAW SOCIETY / FA
& COMPANY BARRISTERS

& SOLICITORS

Dilip Jamnadas

JAMNADAS AND ASSOCIATES

Jerome Kado

Viren Kapadia SHERANI & CO.

Azam Khan MINISTRY OF LOCAL GOVERNMENT

Mohammed Afzal Khan KHAN & CO. BARRISTERS & SOLICITORS

Emily King MUNRO LEYS

Peter Ian Knight
CROMPTONS SOLICITORS

Krishneel Krishna FIJI REVENUE AND CUSTOMS AUTHORITY

Madhulesh Lakhan
WILLIAMS & GOSLING LTD.

Hemendra Nagin SHERANI & CO.

Supreena Naidu AP LEGAL

Jon Orton ORTON ARCHITECTS

Armish Pal AP LEGAL Pradeep Patel

RDO

Mohnish Prasad
FIJI REVENUE AND
CUSTOMS AUTHORITY

Varunendra Prasad VP LAWYERS

Mele Rakai SHERANI & CO. Janet Raman

MUNRO LEYS Shelvin Singh SHELVIN SINGH LAWYERS

Narotam Solanki PWC FIJI

Eparama Tawake
FIJI ELECTRICITY AUTHORITY

Ana Tuiketei

FINLAND

Manne Airaksinen ROSCHIER ATTORNEYS LTD.

Timo Airisto WHITE & CASE

Petri Avikainen WHITE & CASE

Hillevi Ekstrom

OY NIKLASHIPPING LTD.

Marja Eskola PWC FINLAND Oona Fromholdt CASTRÉN & SNELLMAN ATTORNEYS LTD.

Esa Halmari HEDMAN PARTNERS

Johanna Haltia-Tapio HANNES SNELLMAN ATTORNEYS LTD.

Joni Hatanmaa
HEDMAN PARTNERS

Seppo Havia DITTMAR & INDRENIUS

Henrietta Hindström ROSCHIER ATTORNEYS LTD.

Harri Hirvonen

Lauri Jääskeläinen MINISTRY OF THE ENVIRONMENT

Pekka Jaatinen CASTRÉN & SNELLMAN ATTORNEYS LTD.

Johanna Jarvinen PANALPINA AB

Sarianna Järviö WHITE & CASE

Juuso Jokela SUOMEN ASIAKASTIETO OY

Mika Karppinen HANNES SNELLMAN ATTORNEYS LTD.

Milla Kokko-Lehtinen PWC FINLAND

Sini Laajala HEDMAN PARTNERS

Kaisa Lamppu PWC FINLAND

Anna-llona Lehtonen ROSCHIER ATTORNEYS LTD.

Jan Lilius HANNES SNELLMAN ATTORNEYS LTD.

Johanna Lilja ROSCHIER ATTORNEYS LTD.

Jaakko Maijala RUSSELL BEDFORD INTERNATIONAL

Olli Mäkelä HANNES SNELLMAN ATTORNEYS LTD.

Kimmo Mettälä KROGERUS ATTORNEYS LTD.

Linda Miettinen
EVERSHEDS ATTORNEYS LTD.

EVERSHEDS ATTORNEYS LTD Mia Mokkila

ROSCHIER ATTORNEYS LTD.

Marta Monteiro HANNES SNELLMAN ATTORNEYS LTD.

Eeva-Leena Niemelä ROSCHIER ATTORNEYS LTD.

Janne Nurminen ROSCHIER ATTORNEYS LTD.

Emma Nyyssölä ASIANAJOTOIMISTO WHITE & CASE OY

Jani Pitkänen EVERSHEDS ATTORNEYS LTD.

Arttur Puoskari WHITE & CASE

Mikko Rajala BIRD & BIRD ATTORNEYS LTD.

Vuokko Rajamäki ROSCHIER ATTORNEYS LTD. Krista Rekola WHITE & CASE

Ingrid Remmelgas
ROSCHIER ATTORNEYS LTD.

Peter Salovaara EVERSHEDS ATTORNEYS LTD.

Petri Seppälä PWC FINLAND

Nikolas Sjöberg KROGERUS ATTORNEYS LTD.

Aatos Solhagen ASIANAJOTOIMISTO WHITE & CASE OY

Dina Stolt ROSCHIER ATTORNEYS LTD.

Petri Taivalkoski ROSCHIER ATTORNEYS LTD.

Jenni Teurokoski HEDMAN PARTNER.

Tuuli Vapaavuori-Vartiainen EVERSHEDS ATTORNEYS LTD.

Seija Vartiainen PWC FINLAND

Marko Vuori KROGERUS ATTORNEYS LTD.

Gunnar Westerlund
ROSCHIER ATTORNEYS I TO

FRANCE

EAU DE PARIS MAIRIE DE PARIS

Claire Adenis-Lamarre MILLER ROSENFALCK LLP

Nadhia Ameziane DENTONS

Yves Ardaillou BERSAY ASSOCIES

Vincent Audoir ALLEZ & ASSOCIÉS

Julien Bellapianta ATS INTERNATIONAL

Hervé Beloeuvre FIDUCIAIRE BELOEUVRE ET ASSOCIÉS

Stéphane Bénézant SCP GRANRUT AVOCATS

Florence Bequet-Abdou

Pierre Binon
BANQUE DE FRANCE

Andrew Booth

ANDREW BOOTH ARCHITECT

Isabelle-Victoria Carbuccia IVCH PARIS

Frédéric Cauvin PWC SOCIÉTÉ D'AVOCATS

Stéphanie Chatelon
TAJ, MEMBER OF DELOITTE
TOUCHE TOHMATSU LIMITED

Chloé Chiapusso-Ello SCP GRANRUT AVOCATS

Jean-Pierre Clavel SCP JEAN-PIERRE CLAVEL

Stephan de Groër JEANTET AARPI

Jean-Paul Decorps ETUDE MAÎTRE JEAN-PAUL DECORPS

Antoine Delacarte GUILLEMIN FLICHY AARPI

Djaffer Doulache CABINET RCA Segolene Dufetel MAYER BROWN INTERNATIONAL LLP

Jean-Marc Dufour FRANCE ECOMMERCE INTERNATIONAL

Odile Dupeyré SOLVEIG AVOCATS

Philippe Durand PWC SOCIÉTÉ D'AVOCATS

Thomas Ehrecke Benoit Fauvelet BANQUE DE FRANCE

Ingrid Fauvelière JEANTET AARPI

Ivan Féron PWC SOCIÉTÉ D'AVOCATS

Louis Feuillee WHITE & CASE

Nataline Fleury ASHURST LLP

Lionel Galliez CONSEIL SUPÉRIEUR DU NOTARIAT (PARIS)

Nassim Ghalimi VEIL JOURDE

Régine Goury MAYER BROWN INTERNATIONAL LLP

François Grenier Kevin Grossmann

CABINET GROSSMANN
Karl Hepp de Sevelinges

Marc Jobert

JOBERT & ASSOCIÉS Ruben Koslar

JEANTET AARPI Paul Lafuste VEIL JOURDE

Daniel Arthur Laprès AVOCAT À LA COUR D'APPEL DE PARIS

Annie Le Berre PWC SOCIÉTÉ D'AVOCATS

Alann Le Guillou WHITE & CASE

Olivier Lopez COHEN & GRESSER, AARPI

Elsa Lourdeau MAYER BROWN INTERNATIONAL LLP

Alexandre Majbruch DENTONS

Wladimir Mangel MAYER BROWN INTERNATIONAL LLP

Frederic Mercier MATHEZ TRANSPORTS INTERNATIONAUX SA

Orane Mikolajayk

Nathalie Morel MAYER BROWN INTERNATIONAL LLP

Nathalie Nègre-Eveillard WHITE & CASE

Michel Nisse PWC SOCIÉTÉ D'AVOCATS

Catherine Ottaway
HOCHE SOCIÉTÉ D'AVOCATS

Sabine Paul MILLER ROSENFALCK LLP Arnaud Pédron
TAJ SOCIÉTÉ D'AVOCATS

Arnaud Pelpel PELPEL AVOCATS

Thomas Philippe MAYER BROWN INTERNATIONAL LLP

Marie-Hélène Pinard-Fabro PWC SOCIÉTÉ D'AVOCATS

Emmanuelle Ries
MILLER ROSENFALCK LLP

Jean-Francois Riffard UNIVERSITE CLERMONT AUVERGNE, ECOLE DU DROIT

Nicolas Rontchevsky AVOCAT ET PROFESSEUR AGRÉGÉ DES FACULTÉS DE DROIT

Pierre-Yves Rossignol
SCP GRANRUT AVOCATS

Guillaume Rougier-Brierre GIDE LOYRETTE NOUEL, MEMBER OF LEX MUNDI

Philippe Roussel Galle UNIVERSITÉ PARIS DESCARTES

Hugues Roux
BANOUE DE FRANCE

Abibatou Samb-Diouck ETUDE SAMB-DIOUCK

Michael Samol

Maxime Samson

Pierre-Nicolas Sanzey
STEPHENSON HARWOOD

Emmanuel Schulte BERSAY ASSOCIES

Maxime Simonnet DENTONS

Johannes Singelnstein RACINE AVOCATS

Isabelle Smith Monnerville SMITH D'ORIA

Lionel Spizzichino WILLKIE FARR & GALLAGHER LLP

Jean Tarrade CONSEIL SUPÉRIEUR DU NOTARIAT (PARIS)

Steven Theallier
MAYER BROWN
INTERNATIONAL LLP

François Vergne GIDE LOYRETTE NOUEL, MEMBER OF LEX MUNDI

Nicolas Walker

Ronène Zana PWC SOCIÉTÉ D'AVOCATS

GABON

JOHN W. FFOOKS & CO. MUNICIPALITÉ DE LIBREVILLE

Angéla Adibet

DELOITTE JURIDIQUE ET FISCAL

Elisabeth Ajamen BEAC SIÈGE

Philippe Bergon ACTION RAPIDE TRANSIT

Jean-Pierre Bozec

Nicolas Chevrinais EY FFA JURIDIQUE ET FISCAL

Regine D'Almeida Mensah OHADA LEGIS Sylvain Diangatebe Malongo SOCIÉTÉ D'ENERGIE ET D'EAU DU GABON (SEEG)

Anaïs Edzang Pouzere
PRICEWATERHOUSECOOPERS
TAX & LEGAL SA

Gilbert Erangah ETUDE MAÎTRE ERANGAH

Augustin Fang
CABINET AUGUSTIN FANG
Philippe Fouda Fouda

BEAC SIÈGE Gagan Gupta

OLAM INTERNATIONAL
Désiré Lasseghe

CNSS

Kevin Lebreton ACTION RAPIDE TRANSIT

Athanase Ndoye Loury
SYNDIC JUDICIAIRE

Eric Mbah CONSERVATION DE LA PROPRIETÉ FONCIÈRE ET DES HYPOTHÈOUES

Louis Pascal Mbighi
MINISTÈRE DE L'ECONOMIE

Gaetan Mboza
3M-PARTNERS & CONSEILS

Davy Mendoume MINISTÈRE DE L'ECONOMIE

Yannick Mokanda MINISTÈRE DE L'ECONOMIE Claude Mombo

MINISTÈRE DE L'ECONOMIE Haymard Moutsinga

AVOCAT À LA COUR Thierry Ngomo

ARCHI PRO INTERNATIONAL
Lubin Ntoutoume
CABINET SCP NTOUTOUME

ET MEZHER
Jean Serge Ogoula
CELLULE E-TAXES

Laurent Pommera
PRICEWATERHOUSECOOPERS

TAX & LEGAL SA Christophe Adrien Relongoué PRICEWATERHOUSECOOPERS

TAX & LEGAL SA
Anne Rodot

ACTION RAPIDE TRANSIT
Fabien Tannhof
SOCIÉTÉ D'ENERGIE ET
D'EAU DU GABON (SEEG)

H. Tchiffambeu
3M-PARTNERS & CONSEILS

Ines Vaz PRICEWATERHOUSECOOPERS

TAX & LEGAL SA
Laetitia Yuinang
OLAM INTERNATIONAL

GAMBIA. THE

Malick Bah NATIONAL ENVIRONMENT AGENCY

Abdul Aziz Bensouda

AMIE BENSOUDA & CO.

Amie N.D. Bensouda

AMIE BENSOUDA & CO.

Odzangbateh Dake PWC GHANA

Ida Denise Drameh
IDA D. DRAMEH & ASSOCIATES

Dzidzedze Fiadjoe PWC GHANA

Sheriff Gaye BOLLORÉ TRANSPORT & LOGISTICS

Sarane Hydara MAHFOUS ENGINEERING CONSULTANTS

Lamin S. Jatta
ACCORD ASSOCIATES

Kebba Jobe DABANI ELECTRICAL ENTERPRISE

Sulayman Jobe DT ASSOCIATES, INDEPENDENT CORRESPONDENCE FIRM OF DELOITTE TOUCHE TOHMATSU LIMITED

Sulayman M. Joof S.M. JOOF AGENCY

Mariam Kante BOLLORÉ TRANSPORT & LOGISTICS

Abdoullah Konateh MAHFOUS ENGINEERING CONSULTANTS

George Kwatia PWC GHANA

Anna Njie AMIE BENSOUDA & CO.

Clement Okey PWC GHANA

Baboucarr Owl NATIONAL WATER AND ELECTRICITY COMPANY LTD.

Ibrahima Salla TRUST BANK LTD

Janet Ramatoulie Sallah-Njie TORODO CHAMBERS

Mary Abdoulie Samba-Christensen LEGAL PRACTITIONER

Aji Penda B. Sankareh DT ASSOCIATES, INDEPENDENT CORRESPONDENCE FIRM OF DELOITTE TOUCHE TOHMATSU LIMITED

Bakary Sanneh DEPARTMENT OF PHYSICAL PLANNING AND HOUSING

Joseph E. Sarre GAMBIA ARCHITECTURAL AND PLANNING CONSULTANTS

Yassin Senghore SENGHORE LAW PRACTICE

Hawa Sisay-Sabally LAWYER

Salieu Taal TEMPLE LEGAL PRACTITIONERS

GEORGIA

Marekh Amirashvili INTERNATIONAL ADVOCATES LLC

Davit Askurava NATIONAL BUREAU OF ENFORCEMENT

Nino Bakhia NATIONAL AGENCY OF PUBLIC REGISTRY

Sandro Bakhsoliani INSTA LLC

Mikheil Baliashvili ARCHITECTURAL BUREAU

David Bardavelidze

OCEANNET GEORGIA LTD.

Giorgi Begiashvili BEGIASHVILI & CO. LIMITED LAW OFFICES

Levan Berdzenishvili GEORGIAN TRANS EXPEDITION LTD.

Tatia Berekashvili MINISTRY OF ECONOMY AND SUSTAINABLE DEVELOPMENT

Nino Berianidze MINISTRY OF ECONOMY AND SUSTAINABLE DEVELOPMENT

Revaz Beridze ERISTAVI & PARTNERS

Nino Bezhitashvili MINISTRY OF ECONOMY AND SUSTAINABLE DEVELOPMENT

Sandro Bibilashvili

Temur Bolotashvili GEORGIAN INSTITUTE OF BUILDING

Arsen Bortsvadze

AMPER CO. ENERGY

SOLUTIONS

Giorgi Chichinadze

MINISTRY OF ECONOMY AND
SUSTAINABLE DEVELOPMENT

Zurab Chkheidze BEGIASHVILI & CO. LIMITED LAW OFFICES

Ekaterine Danelia NODIA, URUMASHVILI & PARTNERS

Giorgi Eliadze FINE LIFE

Khatia Esebua ALLIANCE GROUP HOLDING

Mariam Gabashvili ERISTAVI & PARTNERS

Zviad Gabisonia

Nikoloz Gamkrelidze CAUCASTRANSEXPRESS LTD.

Teymuraz Gamrekelashvili TELASI

Teona Gaprindashvili NODIA, URUMASHVILI & PARTNERS

Ekaterina Gazadze GEORGIAN STOCK EXCHANGE

Archil Giorgadze

DECHERT GEORGIA II C

Givi Giorgadze
INVESTORS COUNCIL

Lasha Gogiberidze BGI LEGAL

Lali Gogoberidze MINISTRY OF ECONOMY AND SUSTAINABLE DEVELOPMENT

Alexander Gomiashvili JSC CREDIT INFO GEORGIA

Levan Gotua BEGIASHVILI & CO. LIMITED LAW OFFICES

Goga Gujejiani KAUKASUS TRANSPORT LOGISTIK

Nana Gurgenidze LEGAL PARTNERS ASSOCIATED (LPA) LLC

Jaba Gvelebiani LEGAL PARTNERS ASSOCIATED (LPA) LLC Gia Jandieri NEW ECONOMIC SCHOOL

David Javakhadze MINISTRY OF ECONOMY AND SUSTAINABLE DEVELOPMENT

George Jugeli INVESTORS COUNCIL

David Kakabadze Grigol Kakauridze

Grigoi Kakauridze MINISTRY OF ECONOMY AND SUSTAINABLE DEVELOPMENT

Nikoloz Kakauridze AZIMUTI LTD.

David Kakhiani MONTAGE GEORGIA

Irakli Kandashvili Oguz Kaan Karaer

MAQRO CONSTRUCTION Irma Kavtaradze

MINISTRY OF ECONOMY AND SUSTAINABLE DEVELOPMENT Mari Khardziani

NATIONAL AGENCY OF PUBLIC REGISTRY

Dachi Kinkladze GEORGIA REVENUE SERVICE

Sergi Kobakhidze PWC GEORGIA

Aieti Kukava ALLIANCE GROUP HOLDING

Sophio Kurtauli NATIONAL BUREAU OF ENFORCEMENT

Nino Kvinikadze NODIA, URUMASHVILI & PARTNERS

Natia Lapiashvili DECHERT GEORGIA LLC

Danelia Lasha *AZIMUTI LTD*.

Ela Lekishvili
F-CHAIN

Irakli Lekishvili TOYOTA CAUCASUS LLC

Tea Loladze MINISTRY OF ECONOMY AND SUSTAINABLE DEVELOPMENT

Mirab-Dmitry Lomadze

Sofia Machaladze ERISTAVI & PARTNERS

Irakli Mamaladze TEGETA MOTORS

Jaba Mamulashvili BEGIASHVILI & CO. LIMITED LAW OFFICES

Nicola Mariani DECHERT GEORGIA LLC

Elene Mebonia LEGAL PARTNERS ASSOCIATED (LPA) LLC

Salome Meladze

Salome Meunargia LEGAL PARTNERS ASSOCIATED (LPA) LLC

Roin Migriauli LAW OFFICE MIGRIAULI & PARTNERS

Giorgi Mikautadze TBILISI CITY COURT

BĠI LEGAL

la Mikhelidze GEORGIA REVENUE SERVICE Sophie Natroshvili Lasha Nodia NODIA, URUMASHVILI & PARTNERS

Tamta Nutsubidze
BEGIASHVILI & CO.
LIMITED LAW OFFICES

Papuna Papiashvili NATIONAL BUREAU OF ENFORCEMENT

George Paresishvili GEORGIAN STOCK EXCHANGE

Simon Parsons

Tsisnami Sabadze MINISTRY OF ECONOMY AND SUSTAINABLE DEVELOPMENT

Natia Sakhokia NATIONAL BUREAU OF ENFORCEMENT

Levan Samanishvili OCEANNET GEORGIA LTD.

Mikheil Sarjveladze
MINISTRY OF JUSTICE

Manzoor Shah
GLOBALINK LOGISTICS GROUP

Tea Sonishvili
MINISTRY OF ECONOMY AND
SUSTAINABLE DEVELOPMENT

Levan Targamadze SABA CONSTRUCTION

Giorgi Tavartkiladze DELOITTE

Tamara Tevdoradze

Antonina Tselovalnikova GIANTI LOGISTICS

Besik Tsimakuridze

Tamar Tvildiani
TOYOTA CAUCASUS II C

Kote Ukleba ELECTRICAL SERVICE GROUP

Samson Uridia GEORGIA REVENUE SERVICE

Zviad Voshakidze TELASI

Emre Yetiskin MAQRO CONSTRUCTION

GERMANY

Helge Aulmann REED SMITH LLP

Marc Bäumer REED SMITH LLP

Anna-Lena Baur GSK STOCKMANN + KOLLEGEN

Judith Becker REED SMITH LLP

Mark Bekker

BEKKER LOGISTICA

Henning Berger

WHITE & CASE

Philipp Johannes Bergmann REED SMITH LLP

Jennifer Bierly GSK STOCKMANN + KOLLEGEN

Justus Binder REED SMITH LLP Heiko Büsing

PRICEWATERHOUSECOOPERS
LEGAL AKTIENGESELLSCHAFT
RECHTSANWAITSGESELLSCHAFT

Thomas Büssow PWC GERMANY Andreas Eckhardt

PRICEWATERHOUSECOOPERS

LEGAL AKTIENGESELLSCHAFT

RECHTSANWAITSGESEIJSCHAFT

Sigrun Erber-Faller NOTARE ERBER-FALLER UND VORAN

Johann-Friedrich Fleisch DLA PIPER UK LLP

Alexander Freiherr von Aretin GRAF VON WESTPHALEN RECHTSANWÄLTE PARTNERSCHAFT

Simon Grieser REED SMITH LLP

Andrea Gruss MERGET + PARTNER

Klaus Günther OPPENHOFF & PARTNER

Daniel Hacker PRICEWATERHOUSECOOPERS LEGAL AKTIENGESELLSCHAFT RECHTSANWALTSGESELLSCHAFT

Marc Alexander Häger OPPENHOFF & PARTNER

Sebastian Harder
PRICEWATERHOUSECOOPERS
LEGAL AKTIENGESELLSCHAFT
RECHTSANWAITSGESELLSCHAFT

Nadine Haubner MAYER BROWN LLP

Tina Hoffmann

Götz-Sebastian Hök DR. HÖK STIEGLMEIER & PARTNER

Elke Holthausen-Dux MOCK PARTNERSCHAFT VON RECHTSANWÄLTEN MBB

Peter Holzhäuser PRICEWATERHOUSECOOPERS LEGAL AKTIENGESELLSCHAFT RECHTSANWALTSGESELLSCHAFT

Markus Jakoby JAKOBY RECHTSANWÄLTE

Helmuth Jordan JORDAN & WAGNER RECHTSANWALTSGESELLSCHAFT

Alexander Kollmorgen K&L GATES LLP Jörg Kraffel

WHITE & CASE Ernst-Otto Kuchenbrandt DEUTSCHE BUNDESBANK

Baerbel Kuhlmann

Claudia Kuhn REED SMITH LLP

Andreas Lange
MAYER BROWN LLP
Peter Limmer

NOTARE DR. LIMMER & DR. FRIEDERICH Steffen Lindemann

MAYER BROWN LLP René Lochmann

REED SMITH LLP
Sabine Malik
SCHUFA HOLDING AG

Werner Meier
SIMMONS & SIMMONS

Frank Mizera

Marius Moeller PWC GERMANY

Isaschar Nicolaysen DLA PIPER UK LLP

Dirk Otto DENK RECHTSANWAELTE

John Piotrowski JAKOBY RECHTSANWÄLTE

Sebastian Prügel WHITE & CASE

Angela Reimer DIAZ REUS & TARG LLP

Anselm Reinertshofer REED SMITH LLP

Sebastian Reinsch JANKE & REINSCH

Alexander Reus

DIAZ REUS & TARG LLP

Malte Richter MAYER BROWN LLP

Martina Rothe ASHURST LLP Jan Rudolph

Jan Rudolph LINKLATERS LLP

Philipp Ruehland PRICEWATERHOUSECOOPERS LEGAL AKTIENGESELLSCHAFT RECHTSANWALTSGESELLSCHAFT

Diedrich Schröder DLA PIPER UK LLP

Volker Schwarz HEUSSEN RECHTSANWALTSGESELLSCHAFT MBH

Kirstin Schwedt LINKLATERS LLP

Mike Silin DHL CZECH REPUBLIC

Marce Spielberger REED SMITH LLP

Kai Sebastian Staak PRICEWATERHOUSECOOPERS LEGAL AKTIENGESELLSCHAFT RECHTSANWALTSGESELLSCHAFT

Dirk Stiller PWC GERMANY

Karl-Thomas Stopp MOCK PARTNERSCHAFT VON RECHTSANWÄLTEN MBB

Tobias Taetzner PWC GERMANY

Kévin Paul-Hervé Tanguy PRICEWATERHOUSECOOPERS LEGAL AKTIENGESELLSCHAFT RECHTSANWALTSGESELLSCHAFT

Jonathan Tobler DLA PIPER UK LLP

Matei Ujica REED SMITH LLP

Arne Vogel M&P DR. MATZEN & PARTNER MBB

Oscar Weller

IANKE & REINSCH

Hartmut Wicke NOTARE DR. WICKE UND HERRLER

Marco Wilhelm MAYER BROWN LLP

Thomas Winkler DOMUS AG - MEMBER OF RUSSELL BEDFORD INTERNATIONAL

Gerlind Wisskirchen
CMS HASCHE SIGLE

Uwe Witt PRICEWATERHOUSECOOPERS LEGAL AKTIENGESELLSCHAFT RECHTSANWALTSGESELLSCHAFT

GHANA

Solomon Ackom

GRIMAI DI GHANA I TD.

George Kingsley Acquah STANDARD CHARTERED BANK GHANA LIMITED

John Acquah GRIMALDI GHANA LTD.

Larry Adjetey

LAW TRUST COMPANY

Sena Agbekoh AB & DAVID

Irene Agyenim-Boateng AB & DAVID

George Ahiafor XDSDATA GHANA LTD.

Kweku Ainuson
AB LEXMALL & ASSOCIATES
Cecilia Akyeampong

TOWN AND COUNTRY
PLANNING DEPARTMENT

Mellisa Amarteifio SAM OKUDZETO & ASSOCIATES

Nene Amegatcher SAM OKUDZETO & ASSOCIATES

Kennedy Paschal Anaba LAWFIELDS CONSULTING

Kweku Brebu Andah BAKER TILLY ANDAH + ANDAH CHARTERED ACCOUNTANTS

Wilfred Kwabena Anim-Odame LANDS COMMISSION

Iris Annan BENTSI-ENCHILL, LETSA & ANKOMAH, MEMBER OF LEX MUNDI

Daisy Joana Antwi NTRAKWAH & CO.

Kwabena Asante Offei BENTSI-ENCHILL, LETSA & ANKOMAH, MEMBER OF LEX MUNDI

Akousa Akoma Asiama NTRAKWAH & CO.

Bridget Atta-Konadu NTRAKWAH & CO.

Nana Akwasi Awuah AB LEXMALL & ASSOCIATES

Joyce Bediako NTRAKWAH & CO.

Ayesha Bedwei PWC GHANA

Thomas Blankson XDSDATA GHANA LTD.

Binditi Chitor

AB I FXMALL & ASSOCIATES

Diana Asonaba Dapaah SAM OKUDZETO & ASSOCIATES

Ras Afful Davis CLIMATE SHIPPING & TRADING

Jerry Dei

SAM OKUDZETO & ASSOCIATES

Judith Donkoh NTRAKWAH & CO.

Kofi Edem Penty RENAISSANCE LAW CHAMBERS

Christina Furler FURLER ARCHITECTS LTD.

Abeku Gyan-Quansah PWC GHANA

Rhoda Gyepi-Garbrah NTRAKWAH & CO.

Roland Horsoo BOUYGUES CONSTRUCTION

Daniel Imadi BENTSI-ENCHILL, LETSA & ANKOMAH, MEMBER OF LEX MUNDI

Rosa Kudoadzi BENTSI-ENCHILL, LETSA & ANKOMAH, MEMBER OF LEX MUNDI

Isaac Kunko
AB LEXMALL & ASSOCIATES

Mary Kwarteng PWC GHANA

George Kwatia PWC GHANA

Yaw Kyere AB LEXMALL & ASSOCIATES

Eric Nii Yarboi Mensah

Godwin Ofosuhene Nkrumah BENTSI-ENCHILL, LETSA & ANKOMAH, MEMBER OF LEX MUNDI

Kwadwo Ntrakwah NTRAKWAH & CO.

Nana Yaw Ntrakwah NTRAKWAH & CO.

Abena Ntrakwah-Mensah NTRAKWAH & CO.

Wordsworth Odame Larbi

Sam Okudzeto
SAM OKUDZETO & ASSOCIATES

Rexford Assasie Oppong KNUST

Prince Oppong Boakye BENTSI-ENCHILL, LETSA & ANKOMAH, MEMBER OF LEX MUNDI

Patience Ose-Nyarko TOWN AND COUNTRY PLANNING DEPARTMENT

Vera Owusu Osei AB & DAVID

Cynthia Jumu Quarcoo CQ LEGAL & CONSULTING

Henry Layea Quartey
BAKER TILLY ANDAH + ANDAH
CHARTERED ACCOUNTANTS

Benjamin Quaye MINISTRY OF LAND AND NATURAL RESOURCES OF THE REPUBLIC OF GHANA

Jacob Saah SAAH & CO.

Shirley Somuah NTRAKWAH & CO.

Ebenezer Teye Agawu CONSOLIDATED SHIPPING AGENCIES LIMITED

Joyce Franklyn Thompson NTRAKWAH & CO.

M.C. Vasnani CONSOLIDATED SHIPPING AGENCIES LIMITED

Thecla Wricketts BENTSI-ENCHILL, LETSA & ANKOMAH, MEMBER OF LEX MUNDI

GREECE

EYDAP SA

Sophia Ampoulidou DRAKOPOULOS LAW FIRM

Evangelos Angelopoulos E ANGELOPOULOS LAW OFFICE

Amalia Balla POTAMITIS-VEKRIS

George Bersis POTAMITIS-VEKRIS Dimitris Bimpas IME GSEVEE

Ira Charisiadou CHARISIADOU LAW OFFICE

Viktoria Chatzara IKRP ROKAS & PARTNERS

Theodora Christodoulou KLC LAW FIRM

Alkistis Christofilou IKRP ROKAS & PARTNERS

Evangelia Christopoulou

Vasiliki Christou KLC LAW FIRM

Leda Condoyanni HELLENIC CORPORATE GOUVERNANCE COUNCIL

Eleni Dikonimaki TEIRESIAS SA - BANK INFORMATION SYSTEMS

Sotirios Douklias KG LAW FIRM

Panagiotis Drakopoulos DRAKOPOULOS LAW FIRM

Anastasia Dritsa KYRIAKIDES GEORGOPOULOS I AW FIRM

Elisabeth Eleftheriades KG LAW FIRM

Stergios Frastanlis ZEPOS & YANNOPOULOS LAW FIRM, MEMBER OF LEX MUNDI

Dionyssia I. Gamvrakis SARANTITIS LAW FIRM

Georgios Garoufis PWC GREECE

Dionysios Gavounelis KIP LAW FIRM

Gerasimos Georgopoulos GENIKO EMBORIKO MITROO - GEMI

Antonis Giannakodimos ZEPOS & YANNOPOULOS LAW FIRM, MEMBER OF LEX MUNDI

Antonios Gkiokas PWC GREECE

Christos Goulas KREMALIS LAW FIRM, MEMBER OF IUS LABORIS

Aikaterini Grivaki
PWC GREECE

Dimitris V. Hatzihristidis ELECTRICAL ENGINEER

Efthymios Kallitsis

Theodora D. Karagiorgou *KOUTALIDIS LAW FIRM* Artemis Karathanassi

PWC GREECE
Catherine Karatzas
KARATZAS & PARTNERS

Aristotelis Katranis KYRIAKIDES GEORGOPOULOS LAW FIRM Rita Katsoula POTAMITIS-VEKRIS

Dionysios Kazaglis SARANTITIS LAW FIRM

Anna Kazantzidou VAINANIDIS ECONOMOU & ASSOCIATES LAW FIRM

Anastasia Kelveridou KYRIAKIDES GEORGOPOULOS LAW FIRM

Efthymios Kleftogiannis PWC GREECE

Constantinos Klissouras KIP LAW FIRM

loanna Kompou PWC GREECE

Georgia Konstantinidou DRAKOPOULOS LAW FIRM

Lena Kontogeorgou NOTARY

Panos Koromantzos BAHAS, GRAMATIDIS & PARTNERS

Olga Koromilia PWC GREECE

Liana Kosmatou C. PAPACOSTOPOULOS & ASSOCIATES

Zafiria Kosmidou KARATZAS & PARTNERS Dimitrios Kotsionis MICHAEL KYPRIANOU

& Co. LLC Vasiliki (Cecilia) Kousouri KYRIAKIDES GEORGOPOULOS

LAW FIRM

Dimitrios Kremalis

KREMALIS LAW FIRM

MEMBER OF IUS LABORIS
Irene C. Kyriakides
KYRIAKIDES GEORGOPOULOS

Panos Lolonis HELLENIC CADASTRE AND

MAPPING AGENCY
Artemis Malliaropoulou
INTERNATIONAL
CRIMINAL COURT

Effrosyni-Maria Mantalia ELIAS PARASKEVAS ATTORNEYS 1933

Evangelos Margaritis DRAKOPOULOS LAW FIRM Emmanuel Mastromanolis ZEPOS & YANNOPOULOS LAW

FIRM, MEMBER OF LEX MUNDI Alexandros N. Metaxas SARANTITIS LAW FIRM

Maria Moschopoulou ELIAS PARASKEVAS ATTORNEYS 1933

Marilisa Myrat
KARATZAS & PARTNERS

Anthony Narlis

CALBERSON SA Anastasia Oikonomopoulou

KLC LAW FIRM Athina Palli

ZEPOS & YANNOPOULOS LAW FIRM, MEMBER OF LEX MUNDI Christina Papachristopoulou

KIP LAW FIRM

Elena Papachristou

ZEPOS & YANNOPOULOS LAW
FIRM, MEMBER OF LEX MUNDI

Konstantinos Papadiamantis POTAMITIS-VEKRIS

Lily Papakiriaki KYRIAKIDES GEORGOPOULOS LAW FIRM

Dimitris Papamentzelopoulos KLC LAW FIRM

Christina Papanikolopoulou ZEPOS & YANNOPOULOS LAW FIRM, MEMBER OF LEX MUNDI

Stavros Papantonis ACTION AUDITING SA - MEMBER OF RUSSELL BEDFORD INTERNATIONAL

Martha Papasotiriou UNITYFOUR

Dimitris E. Paraskevas ELIAS PARASKEVAS ATTORNEYS 1933

Marios Petropoulos KREMALIS LAW FIRM, MEMBER OF IUS LABORIS

Spiros Pilios GENESIS WORLD TRANS

Katerina Politi KYRIAKIDES GEORGOPOULOS LAW FIRM

Panagiotis Polychronopoulos KELEMENIS & CO.

Stathis Potamitis POTAMITIS-VEKRIS

Vicky Psaltaki SARANTITIS LAW FIRM

Mary Psylla PWC GREECE

Eva Rodaki PWC GREECE

Vasiliki Salaka KARATZAS & PARTNERS

Ioannis Sarakinos SARAKINOS LAW

Nikolaos Siakantaris UNITYFOUR

Konstantinos Siakoulis GENIKO EMBORIKO MITROO - GEMI

Ioannis Skandalis PWC GREECE

Ioanna Stamou KARATZAS & PARTNERS

Alexia Stratou KREMALIS LAW FIRM, MEMBER OF IUS LABORIS

Georgios Thanopoulos IME GSEVEE

Athanasios Thoedorou

Iohn Trinidakis

John Tripidakis JOHN TRIPIDAKIS & ASSOCIATES LAW FIRM

Kimon Tsakiris KG LAW FIRM

Angeliki Tsatsi KARATZAS & PARTNERS

Antonios Tsavdaridis IKRP ROKAS & PARTNERS

Panagiota Tsinouli KYRIAKIDES GEORGOPOULOS I AW FIRM

Panagiota D. Tsitsa NOTARY PANAGIOTA TSITSA

Katerina Tzamalouka KYRIAKIDES GEORGOPOULOS I AW FIRM Alexia Tzouni POTAMITIS-VEKRIS

Spyros Valvis PWC GREECE

Penny Vithoulka
C. PAPACOSTOPOULOS
& ASSOCIATES

Konstantinos Vlachakis NOTARY

Kalliopi Vlachopoulou KELEMENIS & CO.

Lydia Vradi KARATZAS & PARTNERS

Sofia Xanthoulea JOHN TRIPIDAKIS & ASSOCIATES LAW FIRM

Fredy Yatracou PWC GREECE

Stergios Zygouras KOUTALIDIS LAW FIRM

GRENADA

DANNY WILLIAMS & CO. GRENADA ELECTRICITY

SERVICES LTD.

W.R. AGOSTINI & CO.

Raymond Anthony RAYMOND ANTHONY & CO.

James Bristol HENRY, HENRY & BRISTOL

Carlyle Felix
MINISTRY OF ECONOMIC
DEVELOPMENT, PLANNING,
TRADE, COOPERATIVES AND
INTERNATIONAL BUSINESS

Melissa Garraway
SEON & ASSOCIATES

Kim George KIM GEORGE & ASSOCIATES

Carlyle Glean Jr. GLEAN'S CONSTRUCTION & ENGINEERING CO.

Cyrus Griffith

LABOUR DEPARTMENT

Annette Henry

MINISTRY OF LEGAL AFFAIRS
Keith Hosten

HOSTEN'S (ELECTRICAL SERVICES) LTD.

Ernie James
MINISTRY OF ECONOMIC
DEVELOPMENT, PLANNING,
TRADE, COOPERATIVES AND
INTERNATIONAL BUSINESS

Nigel A. John LATITUDES CONSULT

Garvey Louison
LOUISON CONSULTING

Debra Brenda Mason GRENADA NUTMEG & COCOA PRODUCTS

Gail Ann Newton GRENADA PORT AUTHORITY

Karen Samuel SAMUEL PHILLIP & ASSOCIATES

Safiya Sawney TRADSHIP INTERNATIONAL

Valentino Sawney
TRADSHIP INTERNATIONAL

David R. Sinclair SINCLAIR ENTERPRISES LIMITED

Isabelle Slinger
INSTITUTE OF CHARTERED
ACCOUNTANTS OF THE
EASTERN CARIBBEAN

Sharon Tenny GRENADA INDUSTRIAL DEVELOPMENT CORPORATION

Alana Twum-Barimah SUPREME COURT REGISTRY

Shireen Wilkinson
WILKINSON, WILKINSON
& WILKINSON

GUATEMALA

EMPRESA ELÉCTRICA DE GUATEMALA SA

PROTECTORA DE CRÈDITO COMERCIAL

Oty Aixa Farfán Álvarez SUPERINTENDENCIA DE ADMINISTRACIÓN TRIBUTARIA

Erwin Ronaldo Alvarez Urbina INSTAELECTRA XPRESS

Nancy Amaya ATA SERVICIOS

Pedro Aragón ARAGÓN & ARAGÓN

Mario René Archila Cruz ARIAS LAW

Jorge Luis Arenales de la Roca ARIAS LAW

José Alejandro Arévalo Alburez SUPERINTENDENCIA DE BANCOS

Elías Arriaza Sáenz CONSORTIUM - RACSA

Sandra Audicio
MARINE CARGO LINE, SA

María de los Angeles Barillas Buchhalter SARAVIA & MUÑOZ

Nancy Barrera PWC GUATEMALA

Jose Rodrigo Barrillas Garcia NOVALES ABOGADOS

Jorge Rolando Barrios BONILLA, MONTANO, TORIELLO & BARRIOS

Elmer Erasmo Beltetón Morales REGISTRO GENERAL DE LA PROPIEDAD DE GUATEMALA (RGP)

Luis Gustavo Berganza REGISTRO GENERAL DE LA PROPIEDAD DE GUATEMALA (RGP)

Axel Beteta

Eva Cacacho González
OIL+4 ABOGADOS SA

Emanuel Callejas CARRILLO & ASOCIADOS

Natalia Callejas Aquino AGUILAR CASTILLO LOVE

Rodrigo Callejas Aquino CARRILLO & ASOCIADOS

Delia Cantoral

Jorge Castañeda SPEC

Raul Castañeda

Juan Carlos Castillo Chacón AGUILAR CASTILLO LOVE Eduardo Castillo Cortes CASTILLO ARQUITECTOS Maria Mercedes Castro

GARCÍA & BODÁN

Juan Carlos Chavarría

EY

Jose Andres Fuxet Ciani

LEXINCORP

Julio Contreras REGISTRO GENERAL DE LA PROPIEDAD DE GUATEMALA (RGP)

Juan Luis De la Roca REGISTRO MERCANTIL

Eleonora de Palma *ATA SERVICIOS* Luis Pedro Del Valle

Luis Pedro Del Valle ARIAS LAW

Claudia Lavinia Figueroa REGISTRO GENERAL DE LA PROPIEDAD DE GUATEMALA (RGP)

José María Flores Tintí

Abel Francisco Cruz Calderón SUPERINTENDENCIA DE ADMINISTRACIÓN TRIBUTARIA

Joel Estuardo Gamarro Palomo

Giovanni Garcia ATA SERVICIOS

Jose Gonzalez

Omar Gonzalez ARQUITECTURA Y DISENO

Liz Gordillo Anleu ARIAS I AW

Diego Hernández QIL+4 ABOGADOS SA

Carlos Guillermo Herrera REGISTRO GENERAL DE LA PROPIEDAD DE GUATEMALA (RGP)

Pamela Jimenez ARIAS LAW Eva Maria Lima MUNICIPALIDAD DE

GUATEMALA

Ruy Llanera

COMERICAL AMERICANA DE

CONSTRUCCIONES (CONAME)

María Isabel Luján Zilbermann
OII +4 AROGADOS SA

Juan Andrés Marroquín CARRILLO & ASOCIADOS

César Enrique Marroquín Fernández SUPERINTENDENCIA DE BANCOS

Marco Antonio Martinez CPS LOGISTICS Luis Amilcar

Mazariegos Ramos Abelardo Medina MINISTRY OF ECONOMY

Magbis Mardoqueo Méndez López REGISTRO GENERAL

DE LA PROPIEDAD DE GUATEMALA (RGP) Ricardo Mendez Tello

Edgar Mendoza PWC GUATEMALA

FEGSA

Pedro Mendoza Montano IURISCONSULTI ABOGADOS Y NOTARIOS Edvin Montoya LEXINCORP

Maria Eugenia Morales Aceña CORTE SUPREMA DE JUSTICIA GUATEMALA

Anajoyce Oliva MUNICIPALIDAD DE GUATEMAI A

Julio César Ordóñez Montenegro BANCO G&T CONTINENTAL

Carlos Ortega MAYORA & MAYORA SC

Jorge A. Osoy MUNICIPALIDAD DE GUATEMALA

Roberto Ozaeta PWC GUATEMALA

Marco Antonio Palacios PALACIOS & ASOCIADOS

Raul Antonio Palma Cruz ATA SERVICIOS

Erick Palomo REGISTRO GENERAL DE LA PROPIEDAD DE GUATEMALA (RGP)

Maria Jose Pepio Pensabene CÁMARA GUATEMALTECA DE LA CONSTRUCCIÓN

Claudia Pereira MAYORA & MAYORA SC

Hugo Arévalo Perez ARÉVALO PEREZ, IRALDA Y ASOCIADOS SC

Mélida Pineda CARRILLO & ASOCIADOS

Edi Orlando Pineda Ramírez SUPERINTENDENCIA DE BANCOS

Gabriela Posadas QIL+4 ABOGADOS SA

Manuel Ramírez

Ada Celeste Rios Cruz De Sandoval REGISTRO DE GARANTIAS MOBILIARIAS

Andres Rivera ACEROS ARQUITECTÓNICOS

Francisco Rivera
SUPERINTENDENCIA DE
ADMINISTRACIÓN TRIBUTARIA

Alfredo Rodríguez Mahuad CONSORTIUM - RACSA Ranulfo Rafael Rojas Cetina

CORTE SUPREMA DE JUSTICIA GUATEMALA Federico Rolz MR. BODEGUITAS

Jose Rosales GARCÍA & BODÁN Luis Alfonso Ruano

CGW

Maricela Sagastume
REGISTRO GENERAL
DE LA PROPIEDAD DE
GUATEMALA (RGP)

Glendy Salguero
PWC GUATEMALA

Salvador Augusto Saravia Castillo SARAVIA & MUÑOZ

Alfredo Skinner-Klee SKINNER-KLÉE & ASOCIADOS

Alejandro Solares
OIL+4 ABOGADOS SA

Claudia Solares REGISTRO DE GARANTIAS MOBILIARIAS

Francisco Solórzano SUPERINTENDENCIA DE ADMINISTRACIÓN TRIBUTARIA

José Augusto Toledo Cruz ARIAS I AW

Arelis Yariza Torres de Alfaro SUPERINTENDENCIA DE BANCOS

Rodrigo Valladares REGISTRO MERCANTIL

Elmer Vargas PACHECO COTO

Ivar Vega RV INSTALACIONES

Roselyn Villatoro NOVALES ABOGADOS

Marlon Virula

GUINEA

Camara Abdoul Kabele
CABINET CAMARA ABDOUL

Yves Constant Amani CABINET D'AVOCATS BAO & FILS

Toure Aïssata Aribot PORT AUTONOME DE CONAKRY

Pierre Kodjo Avode SYLLA & PARTNERS

Mohamed Aly Baldé PWC GUINEA

Mody Sory Barry DIRECTION NATIONALE DES IMPÔTS

Aguibou Bérété MINISTÈRE DE L'INDUSTRIE, DES PME ET DE LA PROMOTION DU SECTEUR PRIVÉ

Renaud Bidault DÉMÉNAGEMENTS INTERNATIONAUX ET GARDE-MEUBLES

Ismaila Camara
MAERSK LOGISTICS SA

Souleymane Camara

Francis Charles Haba CABINET BABADY ET FRANCIS SCPA

Sally Oussouby Cissoko DIRECTION NATIONALE DES IMPÔTS

Fatoumata Condé APIP GUINÉE - AGENCE DE PROMOTION DES INVESTISSEMENTS PRIVÉS

Abdelaziz Derrahi ELECTRICITÉ DE GUINÉE

Ahmadou Diallo CHAMBRE DES NOTAIRES

Mamadou Aliou Diallo GROUPE MAD

Youssouf Diallo CHAMBRE DES NOTAIRES

Hann Dienaba Keita

Barry Fatoumata CABINET ARCHI PLUS

Naby Moussa Fofana BANQUE CENTRALE DE GUINÉE (BCRG) Soukeina Fofana BANQUE CENTRALE DE GUINÉE (BCRG)

Guy Laurent Fondjo AFRILAND FIRST BANK

Joachim Gbilimou

Yéké Goumou MINISTÈRE DE L'INDUSTRIE, DES PME ET DE LA PROMOTION DU SECTEUR PRIVÉ

Madigbe Kaba SYLLA & PARTNERS

Rene-Marie Kadouno

Diawara Karamokoba APIP-GUINÉE DIRECTION GÉNÉRALE DES DOUANES

Aribot Karim DIRECTION NATIONALE DES IMPÔTS

Namory Keita DIRECTION NATIONALE DES IMPÔTS

Mariama Ciré Keita Diallo NIMBA CONSEIL SARL

Fatoumata Koulibaly BANQUE CENTRALE DE GUINÉE (BCRG)

Maténin Kourouma APIP GUINÉE - AGENCE DE PROMOTION DES INVESTISSEMENTS PRIVÉS

Nounké Kourouma ADMINISTRATION DES GRANDS PROJETS ET DES MARCHÉS PUBLICS

Boua Kouyaté SECRÉTARIAT DU DIALOGUE PERMANENT PUBLIC-PRIVÉ

Gbamon Kpoulomou TRIBUNAL DE PREMIÈRE INSTANCE DE MAFANCO

Mohamed Lahlou PWC GUINEA

Augustin Lovichi ELECTRICITÉ DE GUINÉE

Jean Alfred Mathos NOTAIRE MATHOS JEAN ALFRED

Kaba Moriba CABINET D'AVOCAT KABA MORIBA

Badara Niang

Lamah Pierre COMMISSION NATIONALE OHADA DE GUINÉE

Rassi Raja CABINET D'AVOCAT KOUMY

Mamadou Saliou Baldé MINISTÈRE DE LA CONSTRUCTION, DE L'URBANISME ET HABITAT

David Sandouno
BUREAU DES TRAVAUX
TOPOGRAPHIQUES

Camara Mamadou Sanoussy NOTAIRE CAMARA MAMADOU SANOUSSY

Satouma Yari Sounah ETUDE YANSANE Mohamed Sidiki Sylla

SYLLA & PARTNERS

Paul Tchagna

PWC GUINEA

Abdourahamane Tounkara GUINÉE CONSULTING

Aboubacar Salimatou Toure BANQUE DE DÉVELOPPEMENT DE GUINÉE

Mohamed Lamine Touré BANQUE CENTRALE DE GUINÉE (BCRG)

Mariama Cire Traore

Barry Traoré

CABINET MAÎTRE FATOUMATA

AMADOU BARRY

Diallo Youssouf

Kalivogui Zeze CABINET D'AVOCAT DE ME KALIVOGUI ZEZE

Togba Nicolas Zomy
CABINET MAÎTRE ZOMY

GUINEA-BISSAU

BCFAO

CREDITINFO VOLO

ELECTRICIDADE E AGUAS DA GUINE-BISSAU

MINISTÉRIO DA ECONOMIA E INTEGRAÇÃO REGIONAL

MINISTÉRIO DA JUSTIÇA

Serge Agbomenou BISSAU EQUIPAMENTOS

José Alves Té MINISTÉRIO DA JUSTIÇA

Duarte Amaral da Cruz MC&A - SOCIEDADE DE ADVOGADOS RL

Emílio Ano Mendes GB LEGAL - MIRANDA ALLIANCE

Luís Antunes LUFTEC – TÉCNICAS ELÉCTRICAS LDA

Jorcelene Badilé Nhaga LUD TRÂNSITO - TRANSITÁRIOS BISSAU

Serafim Baptista LUD TRÂNSITO - TRANSITÁRIOS BISSAU

Tiago Bastos AICEP PORTUGAL GLOBAL

Humiliano Alves Cardoso GABINETE ADVOCACIA

Malam Cassama PRIVATE SECTOR REHABILITATION AND AGRO-INDUSTRIAL DEVELOPMENT PROJECT

Januario Pedro Correia BANCO DA ÁFRICA OCCIDENTAL

Seco Dafe BANCO DA ÁFRICA OCCIDENTAL

Adelaida Mesa D'Almeida JURISCONTA SRL

Ibrahim Demba MAERSK LOGISTICS

Mamadjan Djalo MADJENS SARL

Jose Carlos Esteves JCE CONSULTING

Juliano Augusto Fernandes JULAFER & LOPESFINO ADVOGADOS ASSOCIADOS Alcide Gomes QUID JURIS SARL

Fernando Gomes TSK LEGAL ADVOGADOS E JURISCONSULTOS

Vladimir Jorge Gomes BANQUE ATLANTIQUE

Neil Gomes Pereira CENTRO DE FORMALIZAÇÃO DE EMPRESAS

Liliane Gomis MAERSK LINE

Numna Gorky Mendes de Medina GENERAL DIRECTORATE OF CONTRIBUTIONS AND TAXES

Monica Indami BISSAU FIRST INSTANCE COURT, COMMERCIAL DIVISION

Alceine Indjai BUREAU PROSPECTIVA BISSAU

Carlos Leles CÁMARA MUNICIPAL DE BISSAU

Suzette Maria Lopes da Costa Graça CONSERVATÓRIA DO REGISTO PREDIAL, COMERCIAL E AUTOMÓVEI

Gregorio Malu TRANSMAR SERVICES LDA

Miguel Mango AUDI - CONTA LDA

Duarte Marques da Cruz MC&A - SOCIEDADE DE ADVOGADOS RL

Vítor Marques da Cruz MC&A - SOCIEDADE DE ADVOGADOS RL

Marciano Mendes EQUITAS-ADVOCACIA & CONSULTORIA JURIDICA

Ismael Mendes de Medina GB LEGAL - MIRANDA ALLIANCE

Ruth Monteiro TSK LEGAL ADVOGADOS E JURISCONSULTOS

Halen Armando Napoco EQUITAS-ADVOCACIA & CONSULTORIA JURIDICA

Eduardo Pimentel
CENTRO DE FORMALIZAÇÃO
DE EMPRESAS

Carlos Pinto Pereira

Tony Luis Pires

Armando Procel REPÚBLICA DA GUINÉ-BISSAU

Fernando Resina da Silva VDA - VIEIRA DE ALMEIDA & ASSOCIADOS

Marta Sampaio MEDITERRANEAN SHIPPING COMPANY LISBON (MSC)

Frederico Sanca
MAERSK LINE
Suleimane Seide
MINISTRY OF FINANCE

José Semedo TSK LEGAL ADVOGADOS E JURISCONSULTOS

Dickson Siedi ARQUIDIS ESTUDOS E PROJECTOS Alfredo Silva CÁMARA MUNICIPAL DE RISSAU

A. Ussumane So LOSSER LDA BUSINESS DEVELOPMENT CONSULTANTS

Jorge Sousa CAMARA DE COMERCIO INDUSTRIA PORTUGAL GUINÉ BISSAU (CCIPGB)

Fernando Tavares TRANSMAR SERVICES LDA

Fernando Teixeira ORDEM NACIONAL DOS ARQUITECTOS

Gabriel Umabano TSK LEGAL ADVOGADOS E JURISCONSULTOS

Carlos Vamain GOMES & VAMAIN ASSOCIADOS

GUYANA

DIGICOM

RODRIGUES ARCHITECTS LTD.

Tracey Bancroft CITY ENGINEERS OFFICE MAYOR & COUNCILLORS OF CITY OF GEORGETOWN

Wiston Beckles
CORREIA & CORREIA LTD.

Marcel Bobb FRASER, HOUSTY & YEARWOOD ATTORNEYS-AT-LAW

Julius Campbell CORREIA & CORREIA LTD.

Desmond Correia
CORREIA & CORREIA LTD.

Lucia Desir-John
D & J SHIPPING SERVICES

Rocky Hanoman POLLONAIS, BLANC, DE LA BASTIDE & JACELON

Renford Homer GUYANA POWER & LIGHT INC. Kalam Azad Juman-Yassin

GUYANA OLYMPIC ASSOCIATION Kashir Khan ATTORNEY-AT-LAW

Rhonda La Fargue

Edward Luckhoo LUCKHOO & LUCKHOO Alexis Monize

GUYANA OFFICE FOR INVESTMENT Harry Noel Narine PKF INTERNATIONAL

Charles Ogle MINISTRY OF LABOUR, HUMAN SERVICES AND SOCIAL SECURITY

Carolyn Paul AMICE LEGAL CONSULTANTS INC

Vishwamint Ramnarine PFK BARCELLOS, NARINE & CO.

Reginald Roach
R&D ENGINEERING SERVICES

Ronald Roberts
INDEPENDENT CONTRACTOR

Ryan Ross GUYANA POWER & LIGHT INC. Shantel Scott FRASER, HOUSTY & YEARWOOD ATTORNEYS-AT-LAW

Judy Semple-Joseph CREDITINFO GUYANA

Leslie Sobers ATTORNEY-AT-LAW

Allyson West
PRICEWATERHOUSECOOPERS
LIMITED

Tonika Wilson-Gabriel
PRICEWATERHOUSECOOPERS
LIMITED

Horace Woolford GUYANA POWER & LIGHT INC.

Roger Yearwood BRITTON, HAMILTON & ADAMS

HAITI

BANQUE DE LA RÉPUBLIQUE D'HAÏTI

MÉROVÉ-PIERRE - CABINET D'EXPERTS-COMPTABLES

Theodore Achille III UNOPS

Marc Kinson Antoine ADEKO ENTERPRISES

Jude Baptiste CABINET JUDE BAPTISTE FT ASSOCIÉS

Larissa Bogat

CABINET LISSADE

Jean Baptiste Brown BROWN LEGAL GROUP

Martin Camille Cangé ELECTRICITÉ D'HAÏTI

Karl B. Couba

David Lafortune BROWN LEGAL GROUP

Ronald Laraque *AAU*

Patrick Laurent CABINET PATRICK LAURENT & ASSOCIÉS

Camille Leblanc
CABINET LEBLANC & ASSOCIÉS

Garry Lhérisson ATELIER D'ARCHITECTURE FT D'URBANISME

Dieuphète Maloir SAM CONSTRUCTION

Joel Nexil AIR COURRIER & SHIPPING

Jean Yves Noël NOËL, CABINET D'EXPERTS-COMPTABLES

Joseph Paillant BUCOFISC

Micosky Pompilus CABINET D'AVOCATS CHAIMERS

Margarette Antoine Sanon CABINET MARGARETTE ANTOINE SANON

Michel Succar

CABINET LISSADE

Salim Succar CABINET LISSADE

Jean Vandal VANDAL & VANDAI

HONDURAS

CNBS - COMISIÓN NACIONAL DE BANCOS Y SEGUROS

COMISIÓN NACIONAL

Mario Aguero

Daniel Aguilera TRANSCOMA

Edward Aguilera TRANSCOMA

Olvin Aguilera TRANSCOMA

Vanessa Aguilera TRANSCOMA

Juan José Alcerro Milla AGUILAR CASTILLO LOVE

Alberto Alvarez AGUILAR CASTILLO LOVE

Valmir Araujo OPERADORA PORTUARIA CENTROAMERICANA

Geovanni Ayestas EMPRESA NACIONAL DE ENERGIA

José Simón Azcona INMOBILIARIA ALIANZA SA

Freddy Castillo GARCÍA & BODÁN

Helui Castillo COHEP (CONSEJO HONDUREÑO DE LA EMPRESA PRIVADA)

Jaime Alberto Colindres Rosales DYCELES S DE RL

Natalie Ann Cooper Umaña INVERSIONES CELAQUE SA

Alejandra Cruz CASCO-FORTIN, CRUZ & ASOCIADOS

Graciela Cruz GARCÍA & BODÁN

Heidy Cruz GARCÍA & BODÁN

Gilda Espinal Veliz ASJ - ASOCIACIÓN PARA UNA SOCIEDAD MÁS JUSTA

Jose Luis Haya ARQUITECNIC

Evangelina Lardizábal ARIAS LAW

Erick Lezama ARIAS LAW

Rafael Enrique Medina Elvir CÁMARA DE COMERCIO E INDUSTRIA DE TEGUCIGALPA

Jesús Humberto Medina-Alva CENTRAL LAW MEDINA, ROSENTHAL & ASOCIADOS

Juan Carlos Mejía Cotto INSTITUTO DE LA PROPIEDAD

E. Mendoza COHEP (CONSEJO HONDUREÑO DE LA EMPRESA PRIVADA)

Ramón E. Morales PWC HONDURAS

Juan Diego Napky GARCÍA & BODÁN

Vanessa Oquelí GARCÍA & BODÁN Gabriela Padilla
CASCO-FORTIN, CRUZ
& ASOCIADOS

Dino Rietti

AROUITECNIC

José Rafael Rivera Ferrari CONSORTIUM LEGAL

Milton Gabriel Rivera Urquía PWC HONDURAS

Conrado Rodriguez *ADVOCATUS LAW FIRM* Enrique Rodriguez Burchard

AGUILAR CASTILLO LOVE Fanny Rodríguez del Cid

Germany Salgado ADVOCATUS LAW FIRM

René Serrano ARIAS LAW

ARIAS LAW

Juan Sinclair EMPRESA NACIONAL DE ENERGÍA ELÉCTRICA

Gustavo Solorzano COHEP (CONSEJO HONDUREÑO DE LA EMPRESA PRIVADA)

Cristian Stefan Handal ADVOCATUS LAW FIRM

Valerya Theodoracopoulos ARIAS LAW

Mariano Turnes OPERADORA PORTUARIA CENTROAMERICANA

Daysi Gricelda Urquía Hernández TRANSUNION

Armando Urtecho López COHEP (CONSEJO HONDUREÑO DE LA EMPRESA PRIVADA)

Lizzeth Villatoro CASCO-FORTIN, CRUZ & ASOCIADOS

Mauricio Villeda Jr. GUTIERREZ FALLA & ASOCIADOS

Jose Emilio Zablah Ulloa PWC HONDURAS

Mario Rubén Zelaya ENERGÍA INTEGRAL S. DE RL DE CV

Benito Arturo Zelaya Cálix LEXINCORP

HONG KONG SAR, CHINA

AECOM ASIA COMPANY LIMITED

ALLEN & OVERY

STEINBERG HKC

Albert P.C. Chan THE HONG KONG POLYTECHNIC UNIVERSITY

Nick Chan SQUIRE PATTON BOGGS

Vashi Chandiramani
EXCELLENCE INTERNATIONAL

Jacqueline Chiu MAYER BROWN JSM

Nikki Chong ASHURST HONG KONG

Lillian Chow THE OFFICIAL RECEIVER'S OFFICE OF THE SPECIAL ADMINISTRATIVE REGION OF HONG KONG Selraniy Chow PWC HONG KONG

Robert Chu FINANCIAL SERVICES AND THE TREASURY BUREAU OF THE GOVERNMENT OF THE HONG KONG SPECIAL ADMINISTRATIVE REGION

Tony Chu VICTON REGISTRATIONS LTD.

Cynthia Chung DEACONS, MEMBER OF LEX MUNDI

Jimmy Chung RUSSELL BEDFORD HONG KONG - MEMBER OF RUSSELL BEDFORD INTERNATIONAL

Joanna Chung FINANCIAL SERVICES AND THE TREASURY BUREAU OF THE GOVERNMENT OF THE HONG KONG SPECIAL ADMINISTRATIVE REGION

Victor Dawes
TEMPLE CHAMBERS

Jorge Forton DUN & BRADSTREET (HK) LTD.

Wilson Fung MAYER BROWN JSM Keith Man Kei Ho

WILKINSON & GRIST Samuel Ho TRANSUNION LIMITED

Reynold Hung PWC HONG KONG

Peter Kwon
ASHURST HONG KONG

Billy Lam MAYER BROWN JSM

Christie Lam HONG KONG FINANCIAL SECRETARY

Kai Chiu Lam CLP POWER HONG KONG LIMITED

Eva Lau THE LAND REGISTRY OF HONG KONG

Ka Shi Lau BCT FINANCIAL LIMITED (BCTF) I BANK CONSORTIUM TRUST COMPANY LIMITED (BCTC)

Yolanda Lau ADDLESHAW GODDARD

Gina Lee TRANSUNION LIMITED

TRANSUNION LIMITED

Camille Leung

SQUIRE PATTON BOGGS

Jenny Liu ASHURST HONG KONG

Terry LK Kan SHINEWING SPECIALIST ADVISORY SERVICES LIMITED

Albert Lo TRANSUNION LIMITED

Kathy Lo FINANCIAL SERVICES AND THE TREASURY BUREAU OF THE GOVERNMENT OF THE HONG KONG SPECIAL ADMINISTRATIVE REGION

Psyche S.F. Luk FAIRBAIRN CATLEY LOW & KONG

Louise Ng SQUIRE PATTON BOGGS Mat Ng JLA-ASIA

James Ngai RUSSELL BEDFORD HONG KONG - MEMBER OF RUSSELL REDEORD INTERNATIONAL

Kok Leong Ngan CLP POWER HONG KONG LIMITED

Yeung Or INLAND REVENUE DEPARTMENT, HKSAR Martinal Quan

METOPRO ASSOCIATES LIMITED
Hin Han Shum

SQUIRE PATTON BOGGS Holden Slutsky

PACIFIC CHAMBERS
Brett Stewien
ADDLESHAW GODDARD

Keith Tam

Tammie Tam MAYER BROWN JSM

Yuk Ting Fiona Fok JLA-ASIA

PWC HONG KONG
William Tsang
Y H TSANG & CO.

Anita Tsang

Lawrence Tsong
TRANSUNION LIMITED

Paul Tsui HONG KONG ASSOCIATION OF FREIGHT FORWARDING & LOGISTICS LTD. (HAFFA)

King Wai Leonard Chan

Christopher Whiteley ASHURST HONG KONG

Fergus Wong PWC HONG KONG

David Wu CYTS-SPIRIT LOGISTICS LTD.

Erica Xiong RUSSELL BEDFORD HONG KONG - MEMBER OF RUSSELL BEDFORD INTERNATIONAL

Yuan Xu SHANDONG STARMEN CO. LTD.

Kwok Kuen Yu COMPANIES REGISTRY

Sunny Yu FINANCIAL SERVICES AND THE TREASURY BUREAU OF THE GOVERNMENT OF THE HONG KONG SPECIAL ADMINISTRATIVE REGION

HUNGARY

HELLMANN WORLDWIDE LOGISTICS KFT

Balázs Balog RETI, ANTALL AND PARTNERS LAW FIRM

Dénes Balog ELMŰ HÁLÓZATI KFT

Sándor Békési PARTOS & NOBLET HOGAN LOVELLS

Sándor Benkei ÓBUDA-ÚJLAK ZRT

Hédi Bozsonyik SZECSKAY ATTORNEYS-AT-LAW Beata Bujnoczki PRICEWATERHOUSECOOPERS HUNGARY LTD.

Szilágyi Csaba ÓBUDA-ÚJLAK ZRT

Sárosi Csanád *OBUDA-UJALK*

Zsuzsanna Cseri CSERI & PARTNERS LAW OFFICES

Krisztián Devecz PARTOS & NOBLET HOGAN LOVELLS

Nóra Elmer-Szabó SÁNDOR SZEGEDI SZENT-IVÁNY KOMÁROMI EVERSHEDS SUTHERLAND

Gyula Gábriel BOGSCH & PARTNERS

Laszlo Gaspar FBIS ARCHITECTS

Mihály Gerhát PRICEWATERHOUSECOOPERS HUNGARY LTD.

Ervin Gombos GMBS KFT

Zoltán Gurszky ELMŰ HÁLÓZATI KFT

Csaba Attila Hajdu BNT ATTORNEYS-AT-LAW

Tamás Halmos PARTOS & NOBLET HOGAN LOVELLS

Attila Horváth ÓBUDA-ÚJUAK ZRT

Dóra Horváth RETI, ANTALL AND PARTNERS LAW FIRM

József Horváth ÓBUDA-ÚJLAK ZRT

Andrea Jádi Németh BPV / JÁDI NÉMETH ATTORNEYS-AT-LAW

Atilla Jambor Dr. JÁMBOR ATTILA LAW OFFICE

Zoltán Janosi PARTOS & NOBLET HOGAN LOVELLS

Ferenc Kalla GTF KFT

Veronika Kiss PARTOS & NOBLET HOGAN LOVELLS

Andrea Kladiva CSERI & PARTNERS LAW OFFICES

Andrea Kocziha PRICEWATERHOUSECOOPERS HUNGARY LTD.

Csaba Kovács ELMŰ HÁLÓZATI KFT

Gergely Kovács BOGSCH & PARTNERS

Miklós Machács MEASUREMENT AND TECHNICAL SAFETY AUTHORITY (BUDAPEST CAPITAL CITY GOVERNMENT OFFICE)

Csaba Máté ÓBUDA-ÚJLAK ZRT

Dóra Máthé PRICEWATERHOUSECOOPERS HUNGARY LTD. Kinga Mekler SÁNDOR SZEGEDI SZENT-IVÁNY KOMÁROMI EVERSHEDS SUTHERLAND

Zsolt Miklóshalmi ÓBUDA-ÚJLAK ZRT

Mariann Miskovics SÁNDOR SZEGEDI SZENT-IVÁNY KOMÁROMI EVERSHEDS SUTHERLAND

László Mohai MOHAI LAW OFFICE

Gyorgy Nadas UNIVERSITY OF DEBRECEN

Viktor Nagy BISZ CENTRAL CREDIT INFORMATION PLC

Sándor Németh SZECSKAY ATTORNEYS-AT-LAW

Christopher Noblet PARTOS & NOBLET HOGAN LOVELLS

Galbavi Pál ÓBUDA-ÚJLAK ZRT

Örs Pénzes

Sipka Péter UNIVERSITY OF DEBRECEN

Eszter Piller PRICEWATERHOUSECOOPERS HUNGARY LTD.

Henriett Rabb UNIVERSITY OF DEBRECEN

Rita Rado CSERI & PARTNERS LAW OFFICES

Richard Safcsak

BISZ CENTRAL CREDIT
INFORMATION PLC

Zsófia Sallai BNT ATTORNEYS-AT-LAW

István Sándor KELEMEN, MESZAROS, SANDOR & PARTNERS

Szilvia Szeleczky BUDAPEST 1ST DISTRICT MUNICIPALITY

Ágnes Szent-Ivány SÁNDOR SZEGEDI SZENT-IVÁNY KOMÁROMI EVERSHEDS SUTHERLAND

Adám Tóth DR. TÓTH ÁDÁM KÖZJEGYZŐI IRODA

József Vizer RSM HUNGARY TAX AND FINANCIAL ADVISORY SERVICES PLC

Marton Leo Zaccaria
UNIVERSITY OF DEBRECEN

ICELAND

REYKJAVIK MUNICIPAL BUILDING CONTROL OFFICER

Ásta Sólveig Andrésdóttir REGISTERS ICELAND

Benedikt Egill Árnason LOGOS, MEMBER OF LEX MUNDI

Ragnar Tomas Árnason LOGOS, MEMBER OF LEX MUNDI

Heiðar Ásberg Atlason LOGOS, MEMBER OF LEX MUNDI

Stefán Árni Auðólfsson LMB LEGAL SERVICES Margrét Berg Sverrisdóttir COURT OF ARBITRATION OF THE ICELAND CHAMBER OF COMMERCE

Arnar Bjarnason

Jakob Björgvin Jakobsson ARCTIC LEGAL SERVICES

Karen Bragadóttir TOLLSTJÓRI - DIRECTORATE OF CUSTOMS

Margret Anna Einarsdottir JÓNATANSSON & CO. LEGAL SERVICES

Eymundur Einarsson ENDURSKOÐUN OG RÁÐGJÖF EHF

Ásta Margrét Eiríksdóttir BBA LEGAL

Ólafur Eiríksson LOGOS, MEMBER OF LEX MUNDI

Sigríður Anna Ellerup REGISTERS ICELAND

Björg Finnbogadóttir REGISTERS ICELAND

Anna Björg Guðjónsdóttir BBA I EGAI

Gudrun Gudmundsdottir JÓNAR TRANSPORT

Marta Guðrún Blöndal COURT OF ARBITRATION OF THE ICELAND CHAMBER OF COMMERCE

Andri Gunnarsson NORDIK LEGAL SERVICES

Reynir Haraldsson JÓNAR TRANSPORT

Hörður Davíð Harðarson TOLLSTJÓRI - DIRECTORATE OF CUSTOMS

Burkni Maack Helgason CREDITINFO ICELAND

Jón Ingi Ingibergsson PWC ICELAND

Aðalsteinn E. Jónasson LEX LAW OFFICES

Hróbjartur Jónatansson JÓNATANSSON & CO. LEGAL SERVICES

Lára V. Júlíusdóttir LÖGMENN LAUGAVEGI 3 EHF

Antoine Lochet BBA LEGAL

Bjorn Mar Olafsson PWC ICELAND

Helga Melkorka Óttarsdóttir LOGOS, MEMBER OF LEX MUNDI

Kristján Pálsson JÓNAR TRANSPORT

Ásgeir Á. Ragnarsson BBA LEGAL

Arna Sigurjónsdóttir LMB LEGAL SERVICES

Gunnar Sturluson LOGOS, MEMBER OF LEX MUNDI

Rúnar Svavar Svavarsson VEITUR, DISTRIBUTION-ELECTRICAL SYSTEM

Jón Þórarinsson CREDITINFO ICELAND

Helgi Þór Þorsteinsson LEX LAW OFFICES Steinþór Þorsteinsson TOLLSTJÓRI - DIRECTORATE OF CUSTOMS

Jon Vilhjalmsson EFLA CONSULTING ENGINEERS

INDIA

ASHOK DHINGRA ASSOCIATES

ASIATIC ELECTRICAL SWITCHGEAR (P) LTD.

AUM ARCHITECTS
CONSUITA JURIS

M.D. ARCHITECTS

FCA INDIA AUTOMOBILES

JAYNIX ENGINEERING PVT. LTD.

MAHARANI LAXMI AMMANNI CENTRE FOR SOCIAL SCIENCE RESEARCH

Ajay Abad SKP BUSINESS CONSULTING LLP

Jolly Abraham DESAI & DIWANJI

Alfred Adebare LEXCOUNSEL

Ca Surabhi Agarwal SS KOTHARI MEHTA & CO.

Kritika Agarwal
MAJMUDAR & PARTNERS

Sanjay Kumar Agarwal Vinav Agarwal

MIRC ELECTRONICS LIMITED

Mayank Aggarwal

LUTHRA & LUTHRA

LAW OFFICES

Neeharika Aggarwal KNM & PARTNERS

Rahul Agrawal ZOOM IN GROUP Padmakar Agte POWER SOLUTIONS

Jotinder Ahluwalia RELIANCE INFRASTRUCTURE

Aqil Ahmed SOUTH DELHI MUNICIPAL CORPORATION

Praveen Alok KHAITAN AND COMPANY

Saurabh Babulkar SETH DUA & ASSOCIATES

Surendrakumar Badge BEST

Tarun Baidya VARDHAMAN CUSTOMS CLEARING & FORWARDING AGENCIES

Shashi Bala MUNICIPAL CORPORATION OF GREATER MUMBAI

Shrenik N. Bamb SHRENIK N. BAMB & ASSOCIATES

Pallavi Banerjee

J. SAGAR ASSOCIATES,

ADVOCATES & SOLICITORS

Pritam Banerjee DEUTSCHE POST DHL GROUP

Anupam Bansal ABRD ARCHITECTS

Neeraj Bansal JAWAHARLAL NEHRU PORT TRUST Raghav Bansal RSB LEAGUE CONSULTANTS, ATTORNEYS & SOLICITORS

Shashwat Bansal RSB LEAGUE CONSULTANTS, ATTORNEYS & SOLICITORS

Subhash Bansal RSB LEAGUE CONSULTANTS, ATTORNEYS & SOLICITORS

Sumitava Basu JURIS CORP

Sumant Batra
KESAR DASS B & ASSOCIATES

Neeraj Bhagat NEERAJ BHAGAT & CO.

M.L. Bhakta KANGA & CO

Pradeep Bhandari
INTUIT MANAGEMENT
CONSULTANCY

M.P. Bharucha
BHARUCHA & PARTNERS

Deepak Bhaskar

Moksha Bhat TRILEGAL

Gurleen Bhatia
KNM & PARTNERS

Gurpriya Bhatia
I.L.A. PASRICH & COMPANY

Saurav Bhattacharya PWC INDIA Sukanya Bhattacharya

LUTHRA & LUTHRA LAW OFFICES Mona Bhide

DAVE & GIRISH & CO. Hetal Bilaye NISHITH DESAI ASSOCIATES

Nidhi Bothra VINOD KOTHARI & CO. PRACTICING COMPANY SECRETARIES

Amit Brid
BRID ELECTRIC CORPORATION

J.K. Budhiraja
INSOLVENCY PROFESSIONAL
AGENCY OF INSTITUTE OF COST
ACCOUNTANTS OF INDIA

K.K. Chadha

Harshala Chandorkar TRANSUNION CIBIL LIMITED

Sravani Channapragada J. SAGAR ASSOCIATES, ADVOCATES & SOLICITORS

Charu Lata UNIVERSAL LEGAL

Anand Chatrath B. M. CHATRATH & CO.

Jyoti Chaudhari LEGASIS SERVICES PRIVATE Saniiv Kumar Chaudhary

Aseem Chawla PHOENIX LEGAL Chandni Chawla

PHOENIX LEGAL

Daizy Chawla

SINGH & ASSOCIATES,

ADVOCATES AND SOLICITORS

Manjula Chawla PHOENIX LEGAL

Vinita Chhatwal
I.L.A. PASRICH & COMPANY

Vinod Chithore

MUNICIPAL CORPORATION
OF GREATER MUMBAI

Priyanka Choksi DESAI & DIWANJI

Poorvi Chothani LAWYER

Sachin Chugh
SINGHI CHUGH & KUMAR,
CHARTERED ACCOUNTANTS

Chirag Dabhi
C & D LOGISTICS

Manish Dadhania PRECISION SINTERED PRODUCTS

Chetan Daga SUDIT K. PAREKH AND CO. Neelesh Datir

ALBIEA Amin Dayani Rhuta Deobagkar TRILEGAL

Sunil Deole DEOLE BROS

Nimish Desai NHD FORWARDERS PVT. LTD.

Vishwang Desai DESAI & DIWANJI Pushkar Deshpande

Pushkar Deshpande KOCHHAR & CO.

Rishi Dev RISHI DEV ARCHITECTS AND ASSOCIATES

Farida Dholkawala DESAI & DIWANJI

Rajiv Dogra KODIAK CONTAINER LINES PVT. LTD.

Rakesh Dogra Anagha Dongre SUDIT K. PAREKH AND CO.

Rajesh Dongre

Jigar Doshi SKP BUSINESS CONSULTING LLP

Jitendra R. Doshi SHREEJI SERVICES

Maulik Doshi SKP BUSINESS CONSULTING LLP

Atul Dua
SETH DUA & ASSOCIATES

Manojkumar Dubal MANOJ DUBAL & ASSOCIATES

Harshit Dusad JURIS CORP Riya Dutta ADVAYA LEGAL

Sunil G. Ambre SUNIL AMBRE & ASSOCIATES

Ritika Ganju
PHOFNIX I FGAI

Anuj Garg INDIA LAW OFFICES

Pankaj Garg NATIONAL COMPANY LAW TRIBUNAL

Rahul Garg PWC INDIA Sarthak Garg PHOENIX LEGAL Abhinav Gaur LAWYER

Rajeev Kumar Gera GERA & ASSOCIATES Tarun Ghia Arup Ghosh TATA POWER DELHI DISTRIBUTION LTD.

Manoj Gidwani SKP BUSINESS CONSULTING LLP

Prabhakar Giri VARDHAMAN CUSTOMS CLEARING & FORWARDING AGENCIES

Mukund Godbole GODBOLEMUKADAM AND ASSOCIATES

Ankit Goel GTECH INFRA ENGINEERS PVT. LTD.

Gourav Goyal NEERAJ BHAGAT & CO. Amit Gupta

AAY AAR ELECTRICALS CONTROL (P) LTD. Ashish Gupta

Ashish Gupta
ARMS & ASSOCIATES
Atul Gupta

TRILEGAL
G. D. Gupta
AAY AAR ELECTRICALS
CONTROL (P) LTD.

Gunjan Gupta SINGHANIA & PARTNERS LLP

Naveen Gupta

DASS GUPTA AND ASSOCIATES
Pulkit Gupta

Sameer Gupta PHOENIX LEGAL

Shubham Gupta LUTHRA & LUTHRA LAW OFFICES

Sudhanshu Gupta SINGHANIA & PARTNERS LLP

Prakash Hamirwasia SKP BUSINESS CONSULTING LLP

Parma Nand Hans MNC MANAGEMENT SOLUTIONS & KAPSON LAW

Anil Harish D.M. HARISH & CO.

Bhanu Harish SINGHANIA & PARTNERS LLP

Akil Hirani *MAJMUDAR & PARTNERS*

Michael D. Holland FIABCI

Suresh L. Hulikal ALLIANZ DE ARCHITECTURE

Jomy Jacob OFFICE OF CHIEF COMMISSIONER OF CUSTOMS

Jyoti N. Jadhav SUPER FREIGHT

Pravin Jadhav VASTU SHILP

Bhagwan Jagwani KRUTI SYSTEMS

Sameena Jahangir RGM LEGAL Anshul Jain

LUTHRA & LUTHRA LAW OFFICES

Dheeraj Jain RHA PRAXIS INITIATIVE

Nikita Jain SKP BUSINESS CONSULTING LLP Rohit Jain SINGHANIA & PARTNERS LLP

Sanjiv Kumar Jain VARDHAMAN CUSTOMS CLEARING & FORWARDING AGENCIES

Sanyogita Jain KNM & PARTNERS

Chinmay Jani CHINMAY JANI ARCHITECT

Abhinava Jayaswal LAWYER

Anand Kumar Jha CENTRAL BOARD OF EXCISE & CUSTOMS

Abhijit Joglekar
RELIANCE INFRASTRUCTURE
I TD.

Sanjay Joseph INCOME TAX DEPARTMENT (INDIA)

Piyush Joshi CLARUS LAW ASSOCIATES

Yogesh Joshi SPEEDWELL TECHNOLOGIES PVT JTD

Kunal Juneja MP LAW OFFICES

Kumalya Kale SHELTER ASSOCIATES

Vikas Kallianpur VASTU SHILP

Atul Kansal INDUS ENVIRONMENTAL SERVICES PVT. LTD.

Pranay Kapadia NAVYATA LIFESPACE

Aditi Kapoor TRILEGAL

Vishal Kapoor MINISTRY OF POWER

Rajas Kasbekar RAJAS KASBEKAR PRIVATE PRACTICE

Shrinath Kasi
RELIANCE INFRASTRUCTURE

Kripi Kathuria PHOENIX LEGAL

Vandita Kaul DEPARTMENT OF FINANCIAL SERVICES, MINISTRY OF FINANCE

Charandeep Kaur TRILEGAL

Ramneet Kaur ASP ASSOCIATES

Mitalee Kaushal KNM & PARTNERS

Arun Kedia VAV LIFE SCIENCES P. LTD.

Sanjay Kesari EMPLOYEE'S PROVIDENT FUND ORGANISATION

Giridhar Kesavan VINZAS SOLUTIONS INDIA PVT. LTD.

Gautam Khaitan

Farrukh Khan *DIWAN ADVOCATES* Mohd. Wasiq Khan *DIWAN ADVOCATES* Dhiraj Khandelwal KHANDELWAL DHIRAJ & ASSOCIATES

Naveen Khanna SUNRISE FREIGHT FORWARDERS

Tanya Khare KHAITAN AND COMPANY

Rajeev Kharyal TATA POWER DELHI DISTRIBUTION LIMITED

Gautam Khurana INDIA LAW OFFICES

Ankit Khushu KACHWAHA & PARTNERS

Kamal Kishore SUNRISE FREIGHT FORWARDERS

Shashank Kokil Ravinder Komaragiri THE TATA POWER COMPANY LIMITED

Shinoj Koshy LUTHRA & LUTHRA LAW OFFICES

Saniya Kothari LEXCOUNSEL Vinod Kothari

VINOD KOTHARI & CO. PRACTICING COMPANY SECRETARIES Gordhan Kukreja

LAWYER
Abhijeet Kulkarni
CAPEX EQUIPMENT
RENTAL SOLUTIONS

Anup Kulkarni J. SAGAR ASSOCIATES, ADVOCATES & SOLICITORS

Jagmohan Kumar AARKITEK COMBINE

Manoj Kumar MANOJ & ASSOCIATES

Mrityunjay Kumar DHINGRA & SINGH - ATTORNEYS-AT-LAW

Mukesh Kumar
KNM & PARTNERS

Nitin Kumar AARKITEK COMBINE

Raj Kumar *RAJ ENGINEERS*

Vinay Kumar MADHAV DESIGN GROUP Arvind Kumar Bhatnagar ARVIND KUMAR & ASSOCIATES

Parveen Kumar Sharma CERSAI

Manoj Kumar Singh SINGH & ASSOCIATES, ADVOCATES AND SOLICITORS

Shreedhar T. Kunte SHARP & TANNAN GROUP - MEMBER OF RUSSELL BEDFORD INTERNATIONAL

Samira Lalani PHOENIX LEGAL Minhaz Lokhandwala DESAI & DIWANJI

Khushboo Luthra
SINGHANIA & PARTNERS LLP

Balkrishna M. Mandrekar SUPER FREIGHT

Divya Malcolm KOCHHAR & CO. Yogesh Malhan SINGH & ASSOCIATES, ADVOCATES AND SOLICITORS

Pragati Malik SPACES ARCHITECTURE STUDIO

Vipender Mann KNM & PARTNERS Rishabh G. Mastaram

Manish Mathur MATHUR ASSOCIATES N ARCHITECTS

RGM LEGAL

HL Meena DEPARTMENT OF INDUSTRIES

Ajoy Mehta MUNICIPAL CORPORATION OF GREATER MUMBAI

Atul Mehta
MEHTA & MEHTA

Dara Mehta
LITTLE & CO.

Dipti Mehta

MEHTA & MEHTA

Pankaj Mehta
FORTUNE LEGAL ADVOCATES

& LEGAL CONSULTANTS
Preeti G. Mehta
KANGA & CO.

Anand Mohan Mishra UNO ARCH

Gunjan Mishra LUTHRA & LUTHRA LAW OFFICES

Nikhil Mohan Mishra UNO ARCH

Nilendu Mishra MINISTRY OF CORPORATE AFFAIRS - REGISTRAR

Saurabh Misra SAURABH MISRA & ASSOCIATES, INTERNATIONAL LAWYERS

Amit B. Mistry LAXMICHAND CHHEDA CONSULTANCY

Ajay Mital SOUTH DELHI MUNICIPAL CORPORATION

Bhavin Modi SPACE VISION - ARCHITECT & PLANNER

Hemal Modi SHARP & TANNAN GROUP - MEMBER OF RUSSELL BEDFORD INTERNATIONAL

Priyanka Mongia PHOENIX LEGAL Avikshit Moral

JURIS CORP
Jitendra Mukadam
GODBOLEMUKADAM
AND ASSOCIATES

Hardik Mungekar DAISARIA ASSOCIATES

Tanvi Muraleedharan JURIS CORP

Priyanka Naik SUDIT K. PAREKH AND CO. Vijay Nair

Vijay Nair KNM & PARTNERS Ratnakar Nama ARCHITECT

Vijayan Nambiar DELIGHT LOGISTICS PVT. LTD. Vaibhav Nautiyal INDUS ENVIRONMENTAL SERVICES PVT. LTD.

Harendar Neel J. SAGAR ASSOCIATES, ADVOCATES & SOLICITORS

Sanjay Nirmal MUNICIPAL CORPORATION OF GREATER MUMBAI

Parag Pai MITI

Divyanshu Pandey
J. SAGAR ASSOCIATES,
ADVOCATES & SOLICITORS

Janak Pandya NISHITH DESAI ASSOCIATES

Niraj Pangam G.L. PANGAM & ASSOCIATES

Ajay Pant INDUS ENVIRONMENTAL SERVICES PVT. LTD.

Amit Parab SHELTER ASSOCIATES

Rajiv Paralkar DEOLE BROS

Kunal Pareek TATA POWER DELHI DISTRIBUTION LTD.

Amir Z. Singh Pasrich
I.L.A. PASRICH & COMPANY

Sameer Patel
DESAI & DIWANJI

Sanjay Patil BDH INDUSTRIES LIMITED

Vijay E. Patil MUNICIPAL CORPORATION OF GREATER MUMBAI

Soumya Patnaik J. SAGAR ASSOCIATES, ADVOCATES & SOLICITORS

Alok Patnia
ALOK RANJAN & ASSOCIATES

Ashish Patole

Ashok Poojary
MARS SHIPPING AGENCY

Joseph Pookkatt

APJ-SLG LAW OFFICES

Rashmi Pradeep CYRIL AMARCHAND MANGALDAS

Anush Raajan BHARUCHA & PARTNERS

Ajay Raghavan *TRILEGAL*

Ravishankar Raghavan MAJMUDAR & PARTNERS

Hafeez Rahman
I.L.A. PASRICH & COMPANY

Vasanth Rajasekaran SETH DUA & ASSOCIATES

N.V. Raman MP LAW OFFICES

Sharanya G. Ranga ADVAYA LEGAL

Dipak Rao SINGHANIA & PARTNERS LLP

Meghna Rao SINGHANIA & PARTNERS LLP

Yomesh Rao YMS CONSULTANTS LTD.

Shruti Rathore
DIWAN ADVOCATES

Ankita Ray CYRIL AMARCHAND MANGALDAS

Purushottam Redekar GM ARCH PVT. LTD.

Hiren Ruparel BALAJI SHIPPING AGENCY

Dheeraj Ruri DEEP CONSULTANCY AND BUSINESS SERVICES

Rajneesh Sabharwal TATA POWER DELHI DISTRIBUTION LTD.

Suparna Sachar O.P. KHAITAN & CO.

Shamik Saha PHOENIX LEGAL

Priyanka Sahi GRANT THORNTON INDIA LLP

M. S. Sahoo

INSOLVENCY AND BANKRUPTCY BOARD OF INDIA (IBBI)

Keshav Saini KNM & PARTNERS Sirisha Sampat KANGA & CO.

Hitesh Sanghvi HITESH SANGHVI LAW OFFICES

Kanwar Sanjay SWAIT ARCH. Daya Saran SUPER FREIGHT

Jaspal Sarowa JASPAL SAROWA

Heemanshu Satija P. J. ASSOCIATES

Vijay Satpute POWER SOLUTIONS

Sunil Sawant
POWER SOLUTIONS

Sukrit Seth SETH DUA & ASSOCIATES

Tarun Sethi
AARKITEK COMBINE

Aashit Shah J. SAGAR ASSOCIATES, ADVOCATES & SOLICITORS

Dilip S. Shah
RELIANCE INFRASTRUCTURE

Gunjan Shah

DESAI & DIWANJI

Manish Shah SUDIT K. PAREKH AND CO.

Paresh Shah RPS LOGISTICS

Prasham Shah JURIS CORP

Raj Shah NINA ELECTRICAL CORPORATION

Vijay Shah

Garima Shahi SINGHANIA & PARTNERS LLP

A. Shaila MAHARASHTRA SALES TAX DEPARTMENT

Ashwani Sharma R.S. ASSOCIATES Himani Sharma AXON PARTNERS LLP

L.N. Sharma R.S. ASSOCIATES Manoranjan Sharma KNM & PARTNERS

Rupali Sharma KOCHHAR & CO.

Saumya Sharma *LEXCOUNSEL* Saurabh Sharma

Shipra Sharma MINISTRY OF SHIPPING

Sangita Shet

JURIS CORP

Sujoy Shet MITI

Santosh Shetty
INTERNATIONAL
CARGO TERMINALS
AND INFRASTRUCTURE
PRIVATE LIMITED

Ashutosh Shingate EATON INDUSTRIAL SYSTEMS PRIVATE LIMITED

Arjun Shiv TRILEGAL Vishnu Shriram

PHOENIX LEGAL
Prabhat Shroff

SHROFF & COMPANY

Vikram Shroff NISHITH DESAI ASSOCIATES

Akash Shukla PWC INDIA

A.K. Singh

VARDHAMAN CUSTOMS

CLEARING & FORWARDING

AGENCIES

Aakarsh Singh UNIVERSAL LEGAL

Akanksha Singh DIWAN ADVOCATES

Bhisham Singh
MNC MANAGEMENT
SOLUTIONS & KAPSON LAW

Dileep Singh SAMSUNG INDIA ELECTRONICS PVT. LTD.

Dinesh Singh SCL PVT. LIMITED Ranvir Singh

R.S. ASSOCIATES
Sajai Singh
J. SAGAR ASSOCIATES.

J. SAGAR ASSOCIATES, ADVOCATES & SOLICITORS Shailendra Singh

Sheetlesh Singh MNRD & ASSOCIATES

Subodh Singh
OFFICE OF CHIEF
COMMISSIONER OF CUSTOMS

Vijiya Singh APJ-SLG LAW OFFICES

Amardeep Singh Bhatia MINISTRY OF CORPORATE AFFAIRS - REGISTRAR

Shakti Singh Champawat DESAI & DIWANJI

Mukesh Singhal KNM & PARTNERS

Ravinder Singhania SINGHANIA & PARTNERS LLP

Alok Sinha ALOK SINHA & CO. Neha Sinha LUTHRA & LUTHRA LAW OFFICES

Praveer Sinha TATA POWER DELHI DISTRIBUTION LIMITED

Sanjay Sinha MINISTRY OF LABOUR & EMPLOYMENT

Suharsh Sinha

AZB & PARTNERS

Vineet Sinha

KNM & PARTNERS

Veena Sivaramakrishnan

JURIS CORP

Preetha Soman
NISHITH DESAL ASSOCIATES

Shweta Soni FORTUNE LEGAL ADVOCATES & LEGAL CONSULTANTS

Akhil Srivastava

Rudra Srivastava

Aravind Srivatsan
PWC INDIA
Nitim Subhash

INDIMET PVT. LTD.

Surendra Suri

DEEP CONSULTANCY AND

BUSINESS SERVICES
Abhishek Swaroop
LUTHRA & LUTHRA
LAW OFFICES

Anuja Talukder PWC INDIA

Medha Tamhanekar UNIVERSAL LEGAL

Rajesh Tayal KNM & PARTNERS

Stephanie Tellis LEGASIS SERVICES PRIVATE Chetan Thakkar

Anand Thakur
KEI INDUSTRIES LTD.

KANGA & CO

Piyush Thareja NEERAJ BHAGAT & CO.

Pooja Thomas PHOENIX LEGAL Amit Tiwari

VENTRANS INDIA Suhas Tuljapurkar LEGASIS SERVICES PRIVATE

Prakash Veer Tyagi GATEWAY RAIL FRIGHT LIMITED

Ramesh K. Vaidyanathan ADVAYA LEGAL

Uday Y. Vajandar THE BRIHAN MUMBAI ELECTRIC SUPPLY & TRANSPORT UNDERTAKING

Chahat Varma INDIA LAW OFFICES Ashok Vashist

R.S. ASSOCIATES Ajay Verma JURIS CHAMBERS

Dipankar Vig MP LAW OFFICES

Sameep Vijayvergiya DHINGRA & SINGH - ATTORNEYS-AT-LAW Nilesh Vikamsey KHIMJI KUNVERJI & CO.

Vinayak Vishwas Patil CREATIVE CONSULTANTS & DESIGNERS

Rajiv Wadhwa AAY AAR ELECTRICALS CONTROL (P) LTD.

Rajiv Wadhwa PLVK POWER ENGINEERS & CONSULTANTS

Girish Wadwekar MOKSHA COMMUNICATIONS

Abhijeet Yadav THE TATA POWER COMPANY LIMITED

Akriti Yadav KNM & PARTNERS

KNM & PARTNERS

Manoj Yadav

NEERAJ BHAGAT & CO.

Neha Yadav

Sanjay Yadav SOUTH DELHI MUNICIPAL CORPORATION

Sumiti Yadava CLARUS LAW ASSOCIATES

INDONESIA

BPJS KETENAGAKERJAAN

HERMAWAN JUNIARTO I AW FIRM

INDONESIA NOTARY ORGANIZATION

MENTARI FREIGHT SERVICES
PT ANTAR BENIJA CAHAYA

PT MULYA ABADI ASRO

Hizban Achmad
INDO KARYA SENIOR

Robertus Adinugraha MELLI DARSA & CO. Shamy Adrian

LAND DATA AND INFORMATION CENTER Nafis Adwani ALI BUDIARDJO, NUGROHO,

REKSODIPUTRO, MEMBER OF LEX MUNDI Widiarahmi Afiandari NURJADIN SUMONO

MULYADI & PARTNERS Eko Agus Supiadi UPTSA (UNIT PELAYANAN TERPADU SATU ATAP) SURABAYA TIMUR

(ONE-STOP SHOP)
Hilman Ahmad
LAND DATA AND
INFORMATION CENTER

Lia Alizia MAKARIM & TAIRA S.

Fessy Alwi NOTARY

Cindy Anjani ADNAN KELANA HARYANTO

& HERMANTO

Karina Antonio

NURJADIN SUMONO

MULYADI & PARTNERS

Sasono Ardi Hersubeno PT PLN (PERSERO), EAST JAVA DISTRIBUTION

Hizkia Ardianto

FY

Cucu Asmawati SIMBOLON & PARTNERS I AW FIRM

Ibrahim Assegaf ASSEGAF, HAMZAH & PARTNERS

Nyoman Astawa PT PLN (PERSERO) INDONESIA STATE ELECTRICITY CORPORATION

Hamud M. Balfas LAW OFFICE OF HBP & PARTNERS

Reynalda Basya Ilyas BUDIDJAJA & ASSOCIATES

Dimas Bimo MELLI DARSA & CO.

Fabian Buddy Pascoal HANAFIAH PONGGAWA & PARTNERS

Prianto Budi PT PRATAMA INDOMITRA KONSULTAN - MEMBER OF RUSSELL BEDFORD INTERNATIONAL

Tony Budidjaja BUDIDJAJA & ASSOCIATES

Didin Cahya Wahyudin INDONESIAN PUBLIC TAX CONSULTANTS ASSOCIATION (AKP2I ASOSIASI KONSULTAN PAJAK PUBLIK INDONESIA)

Deded Chandra BPJS KESEHATAN

Teresa Chiquita
MAKARIM & TAIRA S

Roy Coastrio LAWYER

Juni Dani BUDIDJAJA & ASSOCIATES

Melli Darsa MELLI DARSA & CO.

Reginald A. Dharma

ADNAN KELANA HARYANTO

& HERMANTO

Nawangwulan Dilla Savitri RIVAI TRIPRASETIO & PARTNERS

Natasha Djamin
OENTOENG SURIA & PARTNERS

Bama Djokonugroho
BUDIDJAJA & ASSOCIATES

Estu Dvah

Asma El Moufti PT TERMINAL PETIKEMAS SURABAYA

Ahmad Fadli BRIGITTA I. RAHAYOE & PARTNERS

Nurulita Fauzie BRIGITTA I. RAHAYOE & PARTNERS

Edly Febrian Widjaja BUDIDJAJA & ASSOCIATES

BUDIDJAJA & ASSOCIATE. Fajar Febriandi PT TOYOTA MOTOR

MANUFACTURING
Ratna Febrina
SF CONSULTING

Lr. Fetnayeti MINISTRY OF TRADE

Aprilda Fiona Butarbutar APRILDA FIONA & PARTNERS LAW FIRM

Sinuhadji Frans Yoshua
OENTOENG SURIA & PARTNERS

Widigdya Gitaya WSG & COMPANY

Michael Hadi PT KREDIT BIRO INDONESIA JAYA (KBIJ)

Joei Hadi Nata Tan TYCON CONTRACTOR

Mohammad Iqbal Hadromi HADROMI & PARTNERS

Melanie Sri Handayani BANK INDONESIA Abdul Haris M. Rum

HIMPUNAN KONSULTAN HUKUM PASAR MODAL

Hariyanto S.H. HARIYANTO & PARTNERS

Stefanus Haryanto ADNAN KELANA HARYANTO & HERMANTO

Ibnu Hasan
TNB & PARTNERS

Yansah Hasstriansyah BADAN PELAYANAN TERPADU SATU PINTU (BPTS)

Erwandi Hendarta HADIPUTRANTO, HADINOTO & PARTNERS

Anang Hidayat PT GPI LOGISTICS

Nurman Hidayat INDONESIA INVESTMENT COORDINATING BOARD

Brigitta Imam Rahayoe BRIGITTA I. RAHAYOE & PARTNERS

Adiwidya Imam Rahayu BRIGITTA I. RAHAYOE & PARTNERS

Deshaputra Intanperdana HADROMI & PARTNERS

Jamaslin James Purba JAMES PURBA & PARTNERS

Pak Jatmiko DISTRICT COURT OF SURABAYA

Edy Junaedi BADAN PELAYANAN TERPADU SATU PINTU (BPTS)

Brinanda Lidwina Kaliska MAKARIM & TAIRA S.

Mirza Karim KARIMSYAH LAW FIRM

Othman Karim KARIMSYAH LAW FIRM

Shakuntala Kartikasari PTI ARCHITECTS

Anita Lucia Kendarto NOTARIS & PEJABAT PEMBUAT AKTA TANAH

Johan Kurnia HADIPUTRANTO, HADINOTO & PARTNERS

Ayu Katarina Kusnadi
OENTOENG SURIA & PARTNERS

Winita E. Kusnandar

Diana Kusumasari BUDIDJAJA & ASSOCIATES

Jatmiko Adi Kusumo INTERIORS & CO.

Rosevelt Riedel Lontoh ALI BUDIARDJO, NUGROHO, REKSODIPUTRO, MEMBER OF LEX MUNDI

Noorfina Luthfiany BANK INDONESIA

Syamsul Ma'Arif MAHKAMAH AGUNG REPUBLIK INDONESIA

Bobby R. Manalu SIREGAR SETIAWAN MANALU

Yasser Mandela BUDIDJAJA & ASSOCIATES

Manumpak Manurung

Benny Marbun PT PLN (PERSERO) INDONESIA STATE ELECTRICITY CORPORATION

Ahmad Maulana ASSEGAF, HAMZAH & PARTNERS

Mario Maurice Sinjal NURJADIN SUMONO MULYADI & PARTNERS

Amalia Mayasari SIMBOLON & PARTNERS LAW FIRM

Ella Melany HANAFIAH PONGGAWA & PARTNERS

Any Miami PWC INDONESIA

Kristo Molina WITARA CAKRA ADVOCATES (IN ASSOCIATION WITH WHITE & CASE LLP)

Fifiek Mulyana SH MULYANA ABRAR & ADVOCATES

Sri Mulyati
RIVAI TRIPRASETIO & PARTNERS

Alexander Nainggolan HADROMI & PARTNERS

Safita Ratna Narthfilda OENTOENG SURIA & PARTNERS

Imran Nating
INDONESIAN ASSOCIATION
OF RECEIVERS AND
ADMINISTRATORS (AKPI)

Ratih Nawangsari
OENTOENG SURIA & PARTNERS

Rizana Noor PT KREDIT BIRO INDONESIA JAYA (KBIJ)

Monasisca Noviannei INDONESIA INVESTMENT COORDINATING BOARD

Putra Nugraha WITARA CAKRA ADVOCATES (IN ASSOCIATION WITH WHITE & CASE LLP)

Reza Nurtjahja PT URBANE INDONESIA

Inta Oviyantari PTI ARCHITECTS

Heru Pambudi MINISTRY OF FINANCE

Agung Pangestu Wijaya PT DANADIPA BERTU

Ay Tjhing Phan PWC INDONESIA

Abraham Pierre *KPMG*

Deni Prasetyo LAND DATA AND INFORMATION CENTER

Norbertus Hengky Pratoko INDONESIAN LOGISTICS AND FORWARDERS ASSOCIATION

Fredie Pratomo PT BINATAMA AKRINDO Ety Puspitasari CKB LOGISTICS

Indra Raharja APRILDA FIONA & PARTNERS LAW FIRM

Dewi Sri Rahayu NOTARIS & PPAT

Tantia Rahmadhina RIVAI TRIPRASETIO & PARTNERS

Dhamma Ratna NOTARIS & PEJABAT PEMBUAT AKTA TANAH

Jean H. Reksodiputro PT PEFINDO BIRO KREDIT

Sophia Rengganis PWC INDONESIA Rengganis Rennganis HADROMI & PARTNERS

Reza Riztama PT PRATAMA INDOMITRA KONSULTAN - MEMBER OF RUSSELL BEDFORD

INTERNATIONAL

Mahesa Rumondor
ADNAN KELANA HARYANTO

Valdano Ruru MAKARIM & TAIRA S.

& HFRMANTO

Ayudi Rusmanita NURJADIN SUMONO MULYADI & PARTNERS

Indra Safitri HIMPUNAN KONSULTAN HUKUM PASAR MODAL

Ayundha Sahar
OENTOENG SURIA & PARTNERS

Rika Salim

OENTOENG SURIA & PARTNERS

Darma Saputra

BANK INDONESIA

Widodo Saputro PT ANDHIKA PRIMA PERKASA

Mahardikha K. Sardjana HADIPUTRANTO, HADINOTO & PARTNERS

Nur Asyura Anggini Sari BANK INDONESIA

Haryo Sedewo INDONESIA INVESTMENT COORDINATING BOARD

Harment Sembiring INDONESIA NATIONAL SINGLE WINDOW

Ibrahim Senen ARMAND YAPSUNTO MUHARAMSYAH & PARTNERS (AYMP)

Erwin Setiawan *EY*

Indra Setiawan ALI BUDIARDJO, NUGROHO, REKSODIPUTRO, MEMBER OF LEX MUNDI

Arief Setyadi PKF ACCOUNTANTS & BUSINESS ADVISERS

Lardi SH LARDI & PARTNERS Taji M. Sianturi TAJI & REKAN

Kevin Omar Sidharta ALI BUDIARDJO, NUGROHO, REKSODIPUTRO, MEMBER OF LEX MUNDI

Obed Simamora LAND OFFICE OF SURABAYA Ricardo Simanjuntak RICARDO SIMANJUNTAK & PARTNERS

Yudianta Medio N. Simbolon SIMBOLON & PARTNERS I AW FIRM

Nien Rafles Siregar SIREGAR SETIAWAN MANALU

Ardi Haqi Solla OTORITAS JASA KEUANGAN - INDONESIA FINANCIAL SERVICES AUTHORITY

Nadia Soraya TNB & PARTNERS

Risbert Soelaiman

Selvana Stella Oviona BUDIDJAJA & ASSOCIATES

Tirtamarta Sudarman PT PESAT JAYA UTAMA

Bambang Suprijanto

Puspita W. Surono
MINISTRY OF FINANCE

Atik Susanto
OENTOENG SURIA & PARTNERS

Hantriono Susizo MINISTRY OF FINANCE

Otje Sutedi PTI ARCHITECTS

ST Suwandi PT BINTANG TIMUR

Randy Suwenli HANAFIAH PONGGAWA & PARTNERS

Aria Suyudi CONSULTANT

Pieter Talaway
PIETER TALAWAY &
ASSOCIATES

Kurniawan Tanzil MAKARIM & TAIRA S.

Arief Tejo S.
INDONESIAN LOGISTICS AND
FORWARDERS ASSOCIATION

Achmad Tri Cahyono OTORITAS JASA KEUANGAN - INDONESIA FINANCIAL SERVICES AUTHORITY

Gatot Triprasetio
RIVAI TRIPRASETIO & PARTNERS

Runi Tusita PWC INDONESIA

Trina Uli SIMBOLON & PARTNERS LAW FIRM

Sony Panji Wicaksono BANK INDONESIA

Haykel Widiasmoko ABDUL HAKIM GARUDA NUSANTARA, HARMAN & PARTNER

Arojoto Wisanto BAM DECORIAT INDONESIA

Garry Wood PT KREDIT BIRO INDONESIA JAYA (KBIJ)

Pelopor Yanto LAND DATA AND INFORMATION CENTER

Jono Yeo
BUDIDJAJA & ASSOCIATES

Akbar Zainuri KARIMSYAH LAW FIRM Mohammad Zamroni ZAMRO LAW FIRM

Jacob Zwaan *KPMG*

IRAN, ISLAMIC REP.

TRADE PROMOTION
ORGANIZATION OF IRAN

Sareh Abadtalab STATE ORGANIZATION FOR REGISTRATION OF DEEDS AND PROPERTIES

Camellia Abdolsamad INTERNATIONAL LAW OFFICE OF DR. BEHROOZ AKHLAGHL& ASSOCIATES

Morteza Adab COMPANY REGISTRATION OFFICE

Ali Ahmadi TEHRAN CHAMBER OF COMMERCE, INDUSTRIES AND MINES

Mousa Ahmadi ISLAMIC AZAD UNIVERSITY

Behrooz Akhlaghi INTERNATIONAL LAW OFFICE OF DR. BEHROOZ AKHLAGHI & ASSOCIATES

Hamidreza Alipour Shirsavar ISLAMIC AZAD UNIVERSITY

Ali Amani DAYA-RAHYAFT AUDITING & MANAGEMENT SERVICES

Gholam Ali Asghari GREAT TEHRAN ELECTRICITY DISTRIBUTION COMPANY (GTEDC)

Zayer Ayat IRANIAN NATIONAL TAX ADMINISTRATION (INTA)

Toktam Aynehkar PERSOL CORPORATION

Fatemeh Bagherzadeh FARJAM LAW OFFICE

Rambod Barandoust CONSULTANT

Hamid Berenjkar OFFICE OF HAMID BERENJKAR

Somayeh Bodaghi CENTRAL BANK OF THE ISLAMIC REPUBLIC OF IRAN

Golsa Daghighi INTERNATIONAL LAW OFFICE OF DR. BEHROOZ AKHLAGHI & ASSOCIATES

Gholam-Hossein Davani DAYA-RAHYAFT AUDITING & MANAGEMENT SERVICES

Morteza Dezfoulian

Sofie Djagharbekian TOROSSIAN, AVANESSIAN & ASSOCIATES

Sepideh Dowlatshahi BARTAR ASSOCIATES LAW FIRM

Maryam Ebrahimi

Maryam Ebrahimi Ghaleaziz STATE ORGANIZATION FOR REGISTRATION OF DEEDS AND PROPERTIES

Roza Einifar INTERNATIONAL LAW OFFICE OF DR. BEHROOZ AKHLAGHI & ASSOCIATES Shirin Ozra Entezari

DR. SHIRIN O. ENTEZARI

& ASSOCIATES

Seyyed Amir Hossein Etesami SECURITIES AND EXCHANGE ORGANIZATION OF IRAN

Shahin Fadakar INTERNATIONAL LAW OFFICE OF DR. BEHROOZ AKHLAGHI & ASSOCIATES

Soroosh Falahati BAYAN EMROOZ INTERNATIONAL LAW FIRM

Allahyar Ghajar TEHRAN MUNICIPALITY -FANAVARAN SHAHR CO.

Nasim Gheidi GHEIDI & ASSOCIATES I AW OFFICE

S. Arash H. Mirmalek PERSOL CORPORATION

Amir Hosseini PERSOL CORPORATION

Nasim Jahanbani GREAT TEHRAN ELECTRICITY DISTRIBUTION COMPANY (GTEDC)

Mohammad Jalili
IRAN CREDIT SCORING

Jafar Jamali SECURITIES AND EXCHANGE ORGANIZATION OF IRAN

Hossein Kakhki IRAN CUSTOMS OFFICE

Farid Kani ATIEH ASSOCIATES

Majid Mahallati
A.M. MAHALLATI & CO.

Gholam Reza Malekshoar CENTRAL BANK OF THE ISLAMIC REPUBLIC OF IRAN

Mahnaz Mehrinfar INTERNATIONAL LAW OFFICE OF DR. BEHROOZ AKHLAGHI & ASSOCIATES

Fatemeh Sadat Mirsharifi MINISTRY OF COMMERCE

Ali Mirzaie STATE ORGANIZATION FOR REGISTRATION OF DEEDS AND PROPERTIES

Golazin Mokhtari ATIEH ASSOCIATES

Hamidreza Mokhtarian MEHR INTERNATIONAL I AW FIRM

Mehdi Mousavi PERSOL CORPORATION

Vahid Nasiri BAYAN EMROOZ INTERNATIONAL LAW FIRM

Fariba Norouzi
PARSIAN INSURANCE CO.

Rasoul Nowrouzi

Zohreh Papi CENTRAL BANK OF THE ISLAMIC REPUBLIC OF IRAN

Farmand Pourkarim TEHRAN MUNICIPALITY -FANAVARAN SHAHR CO.

Mohammad Rahmani BAYAN EMROOZ INTERNATIONAL LAW FIRM

Yahya Rayegani PRAELEGAL IRAN Atiyeh Rezaei DR. SHIRIN O. ENTEZARI & ASSOCIATES

Negin Saberi INTERNATIONAL LAW OFFICE OF DR. BEHROOZ AKHLAGHI & ASSOCIATES

Emadaldin Sakhaei MINISTRY OF ECONOMIC AND FINANCE AFFAIRS

Encyeh Seyed Sadr INTERNATIONAL LAW OFFICE OF DR. BEHROOZ AKHLAGHI & ASSOCIATES

Ahmad Shabanifard INTERNATIONAL CENTRE OF HIGHER EDUCATION, AUSTRALIA

Sara Shabanifard
RS COMPONENT

Khatereh Shahbazi INTERNATIONAL LAW OFFICE OF DR. BEHROOZ AKHLAGHI & ASSOCIATES

Farzan Shirvanbeigi TEHRAN MUNICIPALITY -FANAVARAN SHAHR CO.

Rajat Ratan Sinha RCS PVT. LTD. BUSINESS ADVISORS GROUP

Pedram Soltani PERSOL CORPORATION

Sepideh Taheri STATE ORGANIZATION FOR REGISTRATION OF DEEDS AND PROPERTIES

Mohammad Reza Talischi PERSOL CORPORATION

Ebrahim Tavakoli BARTAR ASSOCIATES LAW FIRM

Vrej Torossian TOROSSIAN, AVANESSIAN & ASSOCIATES

Gholam Hossein Vahidi
DR. VAHIDI & ASSOCIATES

Zohreh Yazdani Paraei ENGINEER

Ahmad Yousefi ATTORNEY-AT-LAW

Parham Zahedi GHEIDI & ASSOCIATES LAW OFFICE

Hamed Zamami BARTAR ASSOCIATES LAW FIRM

Elham Zareie INTERNATIONAL LAW OFFICE OF DR. BEHROOZ AKHLAGHI & ASSOCIATES

IRAQ

ΕY

GEZAIRI TRANSPORT IRAQI COMPANY LTD.

Ahmed Abboud Al Janabi MENA ASSOCIATES, MEMBER OF AMERELLER RECHTSANWÄLTE

Hadeel Salih Abboud Al-Janabi MENA ASSOCIATES, MEMBER OF AMERELLER RECHTSANWÄLTE

Mohammad Abdul Hassan

Ammar Abdul Jabbar PROGER SPA

Alkaznaji Abdulhassan ALKAZNAJI ABDULHASSAN Hazim Akram ATTORNEY-AT-LAW

Qussay Jafar Al Alawi

Mohammed Al-Badri AMANAT BAGHDAD (BAGHDAD MAYORALTY)

Hussein Al-Fadhili ATTORNEY-AT-LAW

Hussein Al-Hadeethi

Nafa Ali MINISTRY OF ELECTRICITY

Qismah Ali CENTRAL BANK OF IRAQ

Ihsan Jasim Al-Khalidi MINISTRY OF PLANNING

Rashid Al-Khouri
RASHID AL-KHOURI

Zuhair Al-Maliki AL-MALIKI & ASSOCIATES I AW FIRM

Ghath Raad Al-Nidawi
MINISTRY OF PLANNING

Rukaya Sabaah Al-Oqabee MINISTRY OF PLANNING

Sattar Al-Qassy

Azhar Al-Rubaie MINISTRY OF PLANNING

Ali Al-Rubaii Maysa Alshukr

MÁYSA ALSHUKR

Florian Amereller AMERELLER RECHTSANWÄLTE

Suhaib Asad PWC JORDAN

Raad N. Athab RAAD N. ATHAB

Munther B. Hamoudi
AL-BURAQ ENGINEERING
CO. LTD.

Malik Bair MENA ASSOCIATES, MEMBER OF AMERELLER RECHTSANWÄLTE

Ahmed Dawood BHC LAW FIRM LLC

Greg Englefield
CONFLUENT LAW GROUP

Rafeef Hadeed CENTRAL BANK OF IRAQ

Safaa Hadi Ghani CENTRAL BANK OF IRAQ

Nadhim Mansi Hafid

Daniel Heintel

MENA ASSOCIATES,

MEMBER OF AMERELLER

RECHTSANWÄITE

Abdulaziz Jabbar Abdulaziz COMPANY REGISTRAR DIRECTOR GENERAL

Mohamad Rasool Jaber

Riyadh Hassan Japak

Shahad Jassem BHC LAW FIRM LLC

Deepak John BRIDGEWAY SHIPPING & CLEARING SERVICES

Jwad Kadhim Kareem AL-SHAMS SHOW Mohamad Khalil

Ahmed Abbas Khareem

Mohamad Khareem

Zaid Mahdi ADIB COMPANY

Modher Taha Majeed AL TAMIMI & COMPANY ADVOCATES & LEGAL CONSULTANTS

Hassan Melih HASSAN MELIH

Ali Mohammad Kanbar

Khalid Mozan

AL MOZAN COMPANIES GROUP

Rasha Nadeem BHC LAW FIRM LLC

Adnan K. Nahidh SIYAH GROUP

Ammar Naji CONFLUENT LAW GROUP

Tom Nolda CONFLUENT LAW GROUP

Ammar Ralobide

AMMAR RALOBIDE

Akram Saeed ATTORNEY-AT-LAW

Dhirar Salim KASB GENERAL CONTRACTING

Kareem Salim Kamash GENERAL COMMISSION FOR TAXES

Mohammed Mustafa Sami PROGER SPA

Ahmed Sauode AHMED SAUODE

Abdelrahman Sherif
DLA MATOUK BASSIOUNY
(PART OF DLA PIPER GROUP)

Stephan Stephan

Khaled Yaseen
AL-SAQER ADVISERS
& LEGAL SERVICES

Dahlia Zamel MENA ASSOCIATES, MEMBER OF AMERELLER

RECHTSANWÄLTE Havthem Zaved

PWC JORDAN

FSR INTERNATIONAL

Seán Barton MCCANN FITZGERALD

John Comerford COONEY CAREY CONSULTING LTD. - MEMBER OF RUSSELL BEDFORD INTERNATIONAL

Miranda Cox PWC IRELAND

Emma Doherty

Gavin Doherty
EUGENE F. COLLINS SOLICITORS

Gillian Dully LK SHIELDS SOLICITORS, MEMBER OF IUS LABORIS

Kenneth Egan ARTHUR COX, MEMBER OF LEX MUNDI

Garret Farrelly MATHESON

Laura Feely
FUGENE F. COLLINS SOLICITORS

Frank Flanagan MASON HAYES & CURRAN

Orla Hegarty
UNIVERSITY COLLEGE DUBLIN

Thomas Johnson IRISH BUILDING CONTROL INSTITUTE

William Johnston ARTHUR COX, MEMBER OF LEX MUNDI

Liam Kennedy
A&L GOODBODY

Eamonn Madden COONEY CAREY CONSULTING LTD. - MEMBER OF RUSSELL BEDFORD INTERNATIONAL

Bernadette McArdle IRISH BUILDING CONTROL INSTITUTE

Gerry McCartney IRISH CREDIT BUREAU

Brid McCoy

AMOSS SOLICITORS

Eddie Meaney DHL EXPRESS

Kevin Meehan COMPASS MARITIME LTD.

Heather Murphy MATHESON

James O'Boyle THE PROPERTY REGISTRATION AUTHORITY

Brian O'Malley
A&L GOODBODY

Laura O'Sullivan MASON HAYES & CURRAN

Maurice Phelan
MASON HAYES & CURRAN

Kevin Quinn PWC IRELAND

Brendan Ringrose WHITNEY MOORE

Mark Traynor A&L GOODBODY

Joe Tynan
PWC IRELAND
Marcus Walsh

A&L GOODBODY

Patrick Walshe

PHILIP LEE SOLICITORS

Emma Weld-Moore

DANIEL MURPHY SOLICITORS

Maura Young IRISH CREDIT BUREAU

ISRAEL

Ben Baharav S. HOROWITZ & CO., MEMBER OF LEX MUNDI

Moshe Balter BALTER, GUTH, ALONI LLP

Yuval Bar-Gil YIGAL ARNON & CO.

Jacob Ben-Chitrit YIGAL ARNON & CO.

Jeremy Benjamin GOLDFARB SELIGMAN & CO.

Marina Benvenisti RUTH CARGO

Rona Bergman Naveh GROSS, KLEINHENDLER, HODAK, HALEVY, GREENBERG & CO. Roy Caner ERDINAST BEN NATHAN & CO. ADVOCATES

Doron Cohen RAVEH, RAVID & CO. CPAS - MEMBER OF RUSSELL BEDFORD INTERNATIONAL

Itay Deutsch NASCHITZ, BRANDES, AMIR & CO.

Jonathan Finklestone ERDINAST BEN NATHAN & CO. ADVOCATES

Eliran Furman YIGAL ARNON & CO.

Viva Gayer ERDINAST BEN NATHAN & CO. ADVOCATES

Tuvia Geffen NASCHITZ, BRANDES, AMIR & CO.

GOLDFARB SELIGMAN & CO.

HESKIA-HACMUN LAW FIRM

Liron HaCohen YIGAL ARNON & CO.

Yael Hershkovitz GROSS, KLEINHENDLER, HODAK, HALEVY, GREENBERG & CO.

Tali Hirsch Sherman MINISTRY OF CONSTRUCTION AND HOUSING

Mirit Hoffman Reif
DAVE WOLF & CO. LAW FIRM

Yossi Katsav
RUTH CARGO

Zeev Katz PWC ISRAEL

Vered Kirshner PWC ISRAEL

Adam Klein GOLDFARB SELIGMAN & CO.

Gideon Koren GIDEON KOREN & CO. LAW OFFICES

Andrew Larah STEINMETZ, HARING, GURMAN & CO.

Hadas Lavi S. HOROWITZ & CO., MEMBER OF LEX MUNDI

Dana Leshem ERDINAST BEN NATHAN & CO. ADVOCATES

Michelle Liberman
S. HOROWITZ & CO.,
MEMBER OF LEX MUNDI

Sharon Liberman PWC ISRAEL

Amnon Lorch
YIGAL ARNON & CO.

Liron Mendelevitz KRIEF ALBATROS LTD.

Michael Mograbi PELTRANSPORT

Rotem Muntner RUTH CARGO

Gil Oren YIGAL ARNON & CO.

Daniel Justin Permut STEINMETZ, HARING, GURMAN & CO. Doron Sadan PWC ISRAEL

DAN SHARON - CONSULTING ENGINEERS 2002 LTD.

Daniel Singerman COFACEBDI

Yoav Tal ERDINAST BEN NATHAN & CO. ADVOCATES

Eran B. Taussig
BALTER, GUTH, ALONI LLP

Eylam Weiss WEISS-PORAT & CO.

Zeev Weiss WEISS-PORAT & CO.

Ita Yarmish

DAVE WOLF & CO. LAW FIRM

Michal Zohar Neistein NASCHITZ, BRANDES, AMIR & CO.

ITALY

WHITE & CASE LLP

Paolo Acciari MINISTERO DELL'ECONOMIA E FINANZE

Fabrizio Acerbis PWC ITALY

Giuseppe Alemani ALEMANI E ASSOCIATI

lacopo Aliverti Piuri

Federico Antich STUDIO DELL'AVVOCATO ANTICH

Umberto Antonelli STUDIO LEGALE ASSOCIATO AD ASHURST LLP

Gea Arcella CIVIL LAW NOTARY, LAWYER

Claudia Adele Aresu PWC - TAX AND LEGAL SERVICES

Roberto Argeri CLEARY GOTTLIEB STEEN & HAMILTON LLP

Gaetano Arnò PWC - TAX AND LEGAL SERVICES

Clemente Arricale PRIVATE ENGINEER -CLEMENTE ARRICALE

Gianluigi Baroni PWC - TAX AND LEGAL SERVICES

Alvise Becker PWC - TAX AND LEGAL SERVICES Vlad Beffa

STUDIO SAVOIA
Susanna Beltramo
STUDIO LEGALE BELTRAMO

Claudia Beranzoli COURT OF APPEAL OF ROME

Carlo Berarducci
CARLO BERARDUCCI
ARCHITECTURE

Paola Bernardo PWC - TAX AND LEGAL SERVICES

Marta Bianchi PWC - TAX AND LEGAL SERVICES Edoardo Augusto Bononi STUDIO LEGALE ASSOCIATO AD ASHURST LI P

Gianluca Borraccia PWC - TAX AND LEGAL SERVICES

Giampaolo Botta SPEDIPORTO - ASSOCIAZIONE SPEDIZIONIERI CORRIERI E TRASPORTATORI DI GENOVA

Giuseppe Broccoli BDA STUDIO LEGALE

Marco Buffarini MINISTERO DELL'ECONOMIA F FINANZE

Claudio Burello PWC - TAX AND LEGAL SERVICES

Sergio Calderara

Federico Calloni STUDIO CORNO - MEMBER OF RUSSELL BEDFORD INTERNATIONAI

Claudia Caluori STUDIO DELL'AVVOCATO ANTICH

Gianluca Cambareri
TONUCCI & PARTNERS

Antonio Campagnoli IL PUNTO REAL ESTATE ADVISOR

Paolo Canal ORSINGHER ORTU – AVVOCATI ASSOCIATI

Stefano Cancarini PWC - TAX AND LEGAL SERVICES

Gianni Carfì Pavia PWC - TAX AND LEGAL SERVICES

Cecilia Carrara LEGANCE AVVOCATI ASSOCIATI

Sandro Cecili ARIETI S.P.A. ACEA GROUP

Nicla Cimmino PWC ITALY Ludovica Citarella

BDA STUDIO LEGALE
Ottavia Civardi

A. HARTRODT ITALIANA SRL

Domenico Colella

ORSINGHER ORTU –

AVVOCATI ASSOCIATI

Stefano Colla PWC - TAX AND LEGAL SERVICES Fabrizio Colonna

STELÉ PERELLI

Mattia Colonnelli de Gasperis COLONNELLI DE GASPERIS STUDIO LEGALE

Barbara Corsetti PORTOLANO CAVALLO STUDIO LEGALE

Filippo Corsini CHIOMENTI STUDIO LEGALE

Barbara Cortesi STUDIO LEGALE GUASTI Marco Cosa

NCTM STUDIO LEGALE
Antonio Cutini

PWC ITALY Salvatore Cuzzocrea PWC - TAX AND LEGAL SERVICES Mariano Davoli PIROLA PENNUTO ZEI & ASSOCIATI

Daniele De Giorgi CLEARY GOTTLIEB STEEN & HAMILTON LLP

Antonio De Martinis SPASARO DE MARTINIS LAW FIRM

Francesca De Paolis STUDIO LEGALE SALVATORE DE PAOLIS Rosa Del Sindaco

ABBATESCIANNI STUDIO LEGALE E TRIBUTARIO Claudio Di Falco CLEARY GOTTLIEB STEEN

& HAMILTON LLP Claudio Di Mario ADL CONSULTING

Silvia Digregorio COURT OF APPEAL OF ROME

Francesco Falsetti SALINI IMPREGILO

Maddalena Ferrari STUDIO NOTARILE FERRARI

Guiseppe Ferrelli STUDIO LEGALE SINATRA

Barbara Mirta Ferri PWC - TAX AND LEGAL SERVICES

Gianclaudio Fischetti PWC - TAX AND LEGAL SERVICES

Paolo Franceschetti AGENZIA DELLE ENTRATE

Emanuele Franchi
PWC ITALY

Pier Andrea Fré Torelli Massini CARABBA & PARTNERS

Filippo Frigerio PORTOLANO CAVALLO STUDIO LEGALE

Marialaura Frittella COCUZZA E ASSOCIATI

Bruno Frugis ITALIAN REVENUE AGENCY Paolo Gallarati

NCTM STUDIO LEGALE Andrea Gangemi PORTOLANO CAVALLO STUDIO LEGALE

Daniele Geronzi LEGANCE AVVOCATI ASSOCIATI

Vincenzo Fabrizio Giglio GIGLIO & SCOFFERI STUDIO LEGALE DEL LAVORO

Antonio Grieco GRIECO E ASSOCIATI

Valentino Guarini PWC - TAX AND LEGAL SERVICES

Federico Guasti STUDIO LEGALE GUASTI Francesca Inchingolo

COURT OF APPEAL OF ROME Francesco Iodice CLEARY GOTTLIEB STEEN

& HAMILTON LLP
Alberto Irace
ARIETI S.P.A. ACEA GROUP

Giovanni Izzo ABBATESCIANNI STUDIO LEGALE E TRIBUTARIO Ignazio La Candia PIROLA PENNUTO ZEI & ASSOCIATI

Pietro La Fortezza DLA PIPER

Cecilia Laporta BDA STUDIO LEGALE

Francesco Laureti NCTM STUDIO LEGALE

Stefano Liotta ARIETI S.P.A. ACEA GROUP

Alessandra Livreri A. HARTRODT ITALIANA SRL

Enrico Lodi CRIF S.P.A.

Ottavia Lombardo DLA PIPER

Claudio Lumaca AGENZIA DELLE ENTRATE

Stefano Macchi di Cellere MACCHI DI CELLERE GANGEMI LLP

Federico Magi PWC - TAX AND LEGAL SERVICES

Carlo Majer LEXELLENT

Roberta Marconi ITALIAN REVENUE AGENCY

Anna Chiara Margottini ORSINGHER ORTU – AVVOCATI ASSOCIATI

Laura Marretta ROMOLOTTI MARRETTA

Donatella Martinelli STUDIO LEGALE ASSOCIATO TOMMASINI E MARTINELLI

Federico Mattei PWC - TAX AND LEGAL SERVICES

Carloandrea Meacci STUDIO LEGALE ASSOCIATO AD ASHURST LLP

Gianluca Medina STUDIO LEGALE ASSOCIATO AD ASHURST LLP

Gilberto Melchiorri UNITED NATIONS ECONOMIC COMMISSION FOR EUROPE

Michele Melchiorri UNITED NATIONS ECONOMIC COMMISSION FOR EUROPE

Laura Mellone BANK OF ITALY

Priscilla Merlino NUNZIANTE MAGRONE

Marco Monaco Sorge TONUCCI & PARTNERS

Maria Teresa Monteduro MINISTERO DELL'ECONOMIA E FINANZE

E FINANZE
Micael Montinari
PORTOLANO CAVALLO

STUDIO LEGALE Davide Moretti BANK OF ITALY

Valeria Morosini TOFFOLETTO E SOCI LAW FIRM, MEMBER OF IUS LABORIS

Monica Negrini BDA STUDIO LEGALE

Gianmatteo Nunziante NUNZIANTE MAGRONE Luca Occhetta
PIROLA PENNUTO ZEI
& ASSOCIATI

Fabiana Padroni RISTUCCIA & TUFARELLI

Luciano Panzani COURT OF APPEAL OF ROME

Ignazio Pasquetti STUDIO PASQUETTI S.I.P. 2C

Giovanni Patti ABBATESCIANNI STUDIO LEGALE E TRIBUTARIO

Gino Pazienza ENER-PRICE

Federica Periale STUDIO LEGALE ASSOCIATO AD ASHURST LLP

Federica Pianta COCUZZA E ASSOCIATI

Annamaria Pinzuti STUDIO LEGALE ASSOCIATO AD ASHURST LLP

Maria Progida PWC - TAX AND LEGAL SERVICES

Daniele Raynaud
RAYNAUD STUDIO LEGALE

Valentina Ricci STELÉ PERELLI

Marianna Ristuccia RISTUCCIA & TUFARELLI Filippo Maria Riva

PWC - TAX AND LEGAL SERVICES Cinzia Romano STUDIO LEGALE

SALVATORE DE PAOLIS Tommaso Edoardo Romolotti ROMOLOTTI MARRETTA

Michele Salemo STUDIOCREDIT

Francesca Salerno LEGANCE AVVOCATI ASSOCIATI

Mike Salerno KRCOM

Giuseppe Santarelli
TONUCCI & PARTNERS

Vera Santomartino MINISTERO DELL'ECONOMIA E FINANZE

Arturo Santoro
PIROLA PENNUTO ZEI
& ASSOCIATI

Guido Savelli SPASARO DE MARTINIS

Paolo Savini AGENZIA DELLE ENTRATE

Filippo Savoia STUDIO SAVOIA

Felice Schipani AGENZIA DELLE ENTRATE

Alice Scotti

Lidia Maria Sella STUDIO CORNO - MEMBER OF RUSSELL BEDFORD INTERNATIONAL

Andrea Semmola STUDIO LEGALE ASSOCIATO AD ASHURST LLP

Susanna Servi CARABBA & PARTNERS Chiara Sestagalli STUDIO LEGALE ASSOCIATO AD ASHURST LLP

Ginevra Sforza PORTOLANO CAVALLO STUDIO LEGALE

Massimiliano Silvetti LEGÁLIA

Carlo Sinatra STUDIO LEGALE SINATRA

Manlio Carlo Soldani Lorenzo Sozio

Lorenzo Sozio SPASARO DE MARTINIS LAW FIRM

Elisa Sulcis STUDIO LEGALE SINATRA

Maria Antonietta Tanico

Andrea Tedioli STUDIO LEGALE TEDIOLI

Giuseppe Telesca AGENZIA DELLE ENTRATE

Roberto Tirone COCUZZA E ASSOCIATI

Francesca Tironi PWC - TAX AND LEGAL SERVICES

Davide Tollardo SPASARO DE MARTINIS LAW FIRM

Giacinto Tommasini STUDIO LEGALE ASSOCIATO TOMMASINI F MARTINFI I I

Stefano Tresca ISEED

Luca Tufarelli RISTUCCIA & TUFARELLI

Valentina Turco PORTOLANO CAVALLO STUDIO LEGALE

Rachele Vacca de Dominicis GRIECO E ASSOCIATI

Mario Valentini PIROLA PENNUTO ZEI & ASSOCIATI

Elisabetta Ventrella BDA STUDIO LEGALE

Fabio Zanchi BDA STUDIO LEGALE

Emilio Zendri ARIETI S.P.A. ACEA GROUP

Domenico Zuccaro CLEARY GOTTLIEB STEEN & HAMIITON II P

Filippo Zucchinelli PWC - TAX AND LEGAL SERVICES

JAMAICA

CARL CHEN & ASSOCIATES
FREIGHT HANDLERS LIMITED

INTERPI AN

MARITIME AND TRANSPORT LIMITED

TRANSPORT LIMITED
RIVI GARDENER &
ASSOCIATE LTD.

THE SHIPPING ASSOCIATION OF JAMAICA

Rollin Alveranga MINISTRY OF WATER, LAND, ENVIRONMENT AND CLIMATE CHANGE

Althea Anderson LEX CARIBBEAN Danielle Archer THE LAW PRACTICE OF DANIELLE S. ARCHER & ASSOCIATES

Gregory Bennett
NATIONAL ENVIRONMENT
& PLANNING AGENCY

Rachel Bond PATTERSON MAIR HAMILTON

Christopher Bovell DUNNCOX

Errington Case JAMAICA PUBLIC SERVICE COMPANY LIMITED

Terrence Cooper CRIF NM CREDIT ASSURE LIMITED

Jemelia Davis THE SUPREME COURT OF JAMAICA

Brian Denning PWC JAMAICA Damion Dodd

PWC JAMAICA
Joan Ferreira-Dallas
ABTAX LIMITED

Nicole Foga FOGA DALEY

Thalia Francis
KPMG
Lecia Gave Taylor

HYLTON & HYLTON
Kay-Ann Graham

NUNES, SCHOLEFIELD DELEON & CO.

Narda Graham DUNNCOX

Gabrielle Grant
MYERS, FLETCHER & GORDON,
MEMBER OF LEX MUNDI

Howard Harris FOGA DALEY

Marsha Henry-Martin MINISTRY OF LOCAL GOVERNMENT & COMMUNITY DEVELOPMENT

Matthew A. Hogarth WILMOT HOGARTH & CO.

Donovan Jackson NUNES, SCHOLEFIELD DELEON & CO.

Topaz Johnson DUNNCOX

Grace Lindo NUNES, SCHOLEFIELD DELEON & CO.

Melinda Lloyd JAMAICA PUBLIC SERVICE COMPANY LIMITED

Rachael Lodge FOGA DALEY

Marlon Lowe

JAMAICA CUSTOMS

DEPARTMENT

Zaila McCalla

THE SUPREME COURT OF JAMAICA Karen McHugh

PWC JAMAICA

Karlene McKenzie CABINET OFFICE OF THE GOVERNMENT OF JAMAICA

Jaime Mendoza UNITED NATIONS CONFERENCE ON TRADE & DEVELOPMENT (UNCTAD), GENEVA Alton Morgan
LEGIS-ALTON E. MORGAN &
CO. ATTORNEYS-AT-LAW

Sharon Neil Smith PATTERSON MAIR HAMILTON

Camara Nelson WEST INDIES HOME CONTRACTORS

Sandralyn Nembhard ABTAX LIMITED

Shyvonne Osborne FOGA DALEY

Gina Phillipps Black MYERS, FLETCHER & GORDON, MEMBER OF LEX MUNDI

Shalise Porteous
NATIONAL LAND AGENCY

Norman Rainford KPMG

Judith Ramlogan COMPANIES OFFICE

Paul Randall CREDITINFO JAMAICA LIMITED

Hilary Reid MYERS, FLETCHER & GORDON, MEMBER OF LEX MUNDI

Norman Shand KINGSTON AND ST. ANDREW CORPORATION

Jacqueline Simmonds JAMAICA PUBLIC SERVICE COMPANY LIMITED

Chantal Simpson MYERS, FLETCHER & GORDON, MEMBER OF LEX MUNDI

Tana'ania Small Davis LIVINGSTON, ALEXANDER & LEVY ATTORNEYS-AT-LAW

Hakon Stefansson
CREDITINEO JAMAICA LIMITED

Craig Stephen
CREDITINFO JAMAICA LIMITED

Danielle Stiebel MYERS, FLETCHER & GORDON, MEMBER OF LEX MUNDI

Humprey Taylor
TAYLOR CONSTRUCTION LTD.

Sherica Taylor LEX CARIBBEAN

John Vassell

Marvalyn Taylor-Wright
TAYLOR-WRIGHT & COMPANY

Lorraine Thomas-Harris LTN LOGISTICS INTERNATIONAL CO. LTD.

Lori-Ann Thompson NATIONAL LAND AGENCY

DUNNCOX Cheriese Walcott

NATIONAL LAND AGENCY Dominic Williams JAMAICA PUBLIC SERVICE COMPANY LIMITED

Lisa Williams LIVINGSTON, ALEXANDER & LEVY ATTORNEYS-AT-LAW

Anwar Wright
TAYLOR-WRIGHT & COMPANY

Scott Wright TAYLOR-WRIGHT & COMPANY

Angelean Young-Daley JAMAICA PUBLIC SERVICE COMPANY LIMITED

JAPAN

KANSAI ELECTRIC POWER

Daiki Akahane LAW OFFICES OF AKAHANE, ISEKI & HONDA (AIH LAW)

Fumika Cho WHITE & CASE

Jeffrey Dressler WHITE & CASE

Takuya Eguchi MORI HAMADA & MATSUMOTO - OSAKA

Toyoki Emoto ATSUMI & SAKAI

Shuntaro Fujii ANDERSON MORI & TOMOTSUNE

Kiyoshi Fujita ADACHI, HENDERSON, MIYATAKE & FUJITA

Miho Fujita ADACHI, HENDERSON, MIYATAKE & FUJITA

Tatsuya Fukui ATSUMI & SAKAI

Shinnosuke Fukuoka NISHIMURA & ASAHI

David Gilmore HERBERT SMITH FREEHILLS

Tomoko Goto NISHIMURA & ASAHI

Taichi Haraguchi ERNST & YOUNG TAX CO.

Yuichi Hasegawa ADACHI, HENDERSON, MIYATAKE & FUJITA

Shunsuke Honda ANDERSON MORI & TOMOTSUNE

Kai Hoshino

Keisuke Imon WHITE & CASE

Hiroshi Inagaki HANKYU HANSHIN EXPRESS CO. LTD.

Ryuji Ino ERNST & YOUNG TAX CO.

Akiko Isoyama PWC TAX JAPAN

Jun Ito KINTETSU WORLD EXPRESS, INC.

Saki Kamiya ANDERSON MORI & TOMOTSUNE

Kazuo Kasai WHITE & CASE

Hiroshi Kasuya BAKER & MCKENZIE

Yuijro Katayama NISHIMURA & ASAHI

Kenji Kawakami FUTABA CORPORATION

Toriuchi Kazuki ALPS LOGISTICS CO. LTD.

Takumi Kiriyama NISHIMURA & ASAHI

Akemi Kito
PWC TAX JAPAN

Akiko Kobayashi CREDIT INFORMATION CENTER CORP. Masayoshi Kobayashi BAKER & MCKENZIE

Hiroyuki Konishi KONISHI TAX AND ACCOUNTING

Yasuyuki Kuribayashi CITY-YUWA PARTNERS

Takafumi Masukata NIPPON EXPRESS CO., LTD.

Hiroaki Matsui NISHIMURA & ASAHI

Naoki Matsuo CITY-YUWA PARTNERS

Nakano Michiaki SOUTH TORANOMON LAW OFFICES

Kazuya Miyakawa PWC TAX JAPAN

Toshio Miyatake ADACHI, HENDERSON, MIYATAKE & FUJITA

Teppei Mogi OH-EBASHI LPC & PARTNERS

Michihiro Mori NISHIMURA & ASAHI

Tatsuaki Murakami NISHIMURA & ASAHI

Hirosato Nabika CITY-YUWA PARTNERS

Hideto Nakai KINDEN CORP. Ken Nakatsuka NAKATSUKA KEN TAX

ACCOUNTING OFFICE Keisuke Nishimura WHITE & CASE

Miho Niunoya ATSUMI & SAKAI

Fumiya Obinata NISHIMURA & ASAHI

Takeshi Ogura OGURA ACCOUNTING OFFICE

Kotaro Okamoto

Daisuke Omote ATSUMI & SAKAI

Takashi Saito
CITY-YUWA PARTNERS

Hitomi Sakai

KOJIMA LAW OFFICES Yuka Sakai

CITY-YUWA PARTNERS

Sara Sandford GARVEY SCHUBERT BARER LAW FIRM

Kei Sasaki ANDERSON MORI & TOMOTSUNE

Tetsuro Sato BAKER & MCKENZIE

Yuri Sugano NISHIMURA & ASAHI

Sachiko Sugawara ATSUMI & SAKAI

Tomoyuki Susukida

WHITE & CASE

Junya Suzuki BAKER & MCKENZIE

Yasuyuki Suzuki STANDARD CHARTERED BANK

Yoshimasa Takagi

Hiroaki Takahashi ANDERSON MORI & TOMOTSUNF

Hiroto Takahashi ATSUMI & SAKAI

Y. Takahashi SANKYU INC

Junichi Tobimatsu TOBIMATSU LAW

Yamamoto Tomohide KINDEN CORP.

Takaharu Totsuka ANDERSON MORI & TOMOTSUNE

Naohiro Toyoda AEON FINANCIAL SERVICE CO. LTD.

Yoshito Tsuji OBAYASHI CORPORATION

Takeo Tsukamoto NISHIMURA & ASAHI

Ichiro Tsumiomri

Shougo Tsuruta PWC TAX JAPAN

Yoshihiro Tsutaya ANDERSON MORI & TOMOTSUNE

Yuichi Urata OH-EBASHI LPC & PARTNERS

Jun Usami WHITE & CASE

Kenji Utsumi NAGASHIMA OHNO & TSUNEMATSU

Tatsuya Yagishita DAITO KOUN CO. LTD.

Mizuho Yamada WHITE & CASE

Michi Yamagami ANDERSON MORI & TOMOTSUNE

Shunichi Yamamoto

JORDAN

DEPARTMENT OF LANDS & SURVEY

FΥ

Hayja'a Abu Al Hayja'a TALAL ABU GHAZALEH LEGAL SERVICES CO.

Nayef Abu Alim PREMIER LAW FIRM LLP

Hanin Abughazaleh AL TAMIMI & COMPANY ADVOCATES & LEGAL CONSULTANTS

Fatina Abweini
MINISTRY OF JUSTICE

Waleed Adi EMRC ENERGY AND MINERALS REGULATORY COMMISSION

Malak Al Hasoun MINISTRY OF JUSTICE

Haifa Al Kiali MAGISTRATES COURT

Zeina Al Nabih AL TAMIMI & COMPANY ADVOCATES & LEGAL CONSULTANTS

Abd El Rahman M. Al Qatawenh *ATTORNEY* Wijdan Al Rabadi EMRC ENERGY AND MINERALS REGULATORY COMMISSION

Ziad Al Shufiyyen
EMRC ENERGY AND MINERALS
REGULATORY COMMISSION

Maha Al-Abdallat CENTRAL BANK OF JORDAN

Mohammad Al-Akhras PWC JORDAN

Rawan Alameddin
HAMMOURI & PARTNERS
LAW FIRM
Fman M. Al-Dabhas

INTERNATIONAL BUSINESS LEGAL ASSOCIATES Ashraf Alia'fari

Zeinab Aljaafreh
CENTRAL BANK OF JORDAN

Omar Aljazy
ALJAZY & CO. ADVOCATES
& LEGAL CONSULTANTS

Sabri S. Al-Khassib AMMAN CHAMBER OF COMMERCE

Liana Al-Mufleh HAMMOURI & PARTNERS LAW FIRM

Naser Al-Mughrabi PWC JORDAN

Moath Alsbin EMRC ENERGY AND MINERALS REGULATORY COMMISSION

Ghada Al-Sha'arawi BEIRUTI ATTORNEYS & COUNSELORS AT LAW

Zaid Al-Sha'rawi CENTRAL BANK OF JORDAN

Hussien Alsorakhi

Eid M. Alwrikat JUSTICE PALACE

Essa Amawi AMAWI & CO. ADVOCATES & LEGAL CONSULTANTS

Mohammed Amawi

AMAWI & CO. ADVOCATES

& LEGAL CONSULTANTS

Ahmad Amoudi CRIF JORDAN

Faisal Asfour
KHALIFEH & PARTNERS
LAWYERS

Raaed Asfour

Murad Awamleh
GREATER AMMAN
MUNICIPALITY

Hatem Barakat Jafar Barham JORDAN CUSTOMS

Aya Bassoumi
HAMMOURI & PARTNERS
I AW FIRM

Ayham Batarseh

ZÁLLOUM & LASWI LAW FIRM Raeda Bawadi MAGISTRATES COURT

Mohammad Beiruti
BEIRUTI ATTORNEYS &
COUNSELORS AT LAW

Yotta Bulmer HAMMOURI & PARTNERS LAW FIRM Anwar Ellaian THE JORDANIAN ELECTRIC POWER CO. LTD. (JEPCO)

Vincent Flamant AQABA CONTAINER TERMINAL

Fadiz A. Freij
BEIRUTI ATTORNEYS &
COUNSELORS AT LAW

Talah Ghosheh

AMAWI & CO. ADVOCATES

& LEGAL CONSULTANTS

Rami Hadidi HADIDI & CO. ATTORNEYS

Tariq Hammouri HAMMOURI & PARTNERS LAW FIRM

George Hazboun
INTERNATIONAL CONSOLIDATED
FOR LEGAL CONSULTATIONS

Reem Hazboun
INTERNATIONAL CONSOLIDATED
FOR LEGAL CONSULTATIONS

Jenan Hijjawi
COMPANIES CONTROL

DEPARTMENT

Mohammad Hussein

AL REFA'I INTERNATIONAL

TRANSPORT & CLEARING EST.

Tayseer Ismail Ibrahim NOUR ALSHARQ TRADE COMPANY ENGINEERING & COMPANY SERVICES

Abdullah Jaradat

ABDULLAH & PARTNERS

Farah Jaradat HAMMOURI & PARTNERS I AW FIRM

Emad Karkar PWC JORDAN

Rakan Kawar ALI SHARIF ZU'BI, ADVOCATES & LEGAL CONSULTANTS, MEMBER OF LEX MUNDI

Samer Kawar SAMER KAWAR & ASSOCIATES, CONSULTANTS AND LEGAL ADVISORS

Ahmed Khalifeh
HAMMOURI & PARTNERS
LAW FIRM

Nadeen Khraset

ABDULLAH & PARTNERS

Nadeen Khresab ABDULLAH LAW FIRM Hussein Kofahy

CENTRAL BANK OF JORDAN
Ammar Krayim

KRAYIM CONSTRUCTION Lama Krayim

KRAYIM ĆONSTRUCTION Rasha Laswi ZALLOUM & LASWI LAW FIRM

Firas Malhas INTERNATIONAL BUSINESS LEGAL ASSOCIATES

Ola Khalil Mohammad CENTRAL BANK OF JORDAN Nour Nayef Momani

CENTRAL BANK OF JORDAN
Hala Mujalli
GREATER AMMAN
MUNICIPALITY

Khaldoun Nazer KHALIFEH & PARTNERS LAWYERS Majd Nemeh
INTERNATIONAL CONSOLIDATED
FOR LEGAL CONSULTATIONS

Hamza Obidat INTERNATIONAL CONSOLIDATED FOR LEGAL CONSULTATIONS

Mohammad Ouglat

Mhanna Qattan GREATER AMMAN MUNICIPALITY

Naji Qutieshat INTERNATIONAL BUSINESS LEGAL ASSOCIATES

Osama Y. Sabbagh THE JORDANIAN ELECTRIC POWER CO. LTD. (JEPCO)

Tareq Sahouri SAHOURI & PARTNERS LLC

Siwar Saket KHALIFEH & PARTNERS LAWYERS

Majdi Salaita ALI SHARIF ZU'BI, ADVOCATES & LEGAL CONSULTANTS, MEMBER OF LEX MUNDI

Lana Salameh JC LAW

Omar Salhea ISTD

Omar Sawadha HAMMOURI & PARTNERS LAW FIRM

Manhal Sayigh THE JORDANIAN ELECTRIC POWER CO. LTD. (JEPCO)

Adele Shaban JC LAW

Mohammed Y. Shaban

AMIN KAWAR & SONS CO.

Nadia Shahin AMIN KAWAR & SONS CO.

Areen Shraideh
INTERNATIONAL BUSINESS
LEGAL ASSOCIATES

Stephan Stephan PWC JORDAN

Mohammed-Hanif Tarajia ABDULLAH & PARTNERS

Moawyah Tarawneh KHALIFEH & PARTNERS LAWYERS

Khaled Tuffaha KPMG KAWASMY & PARTNERS CO.

Azzam Zalloum ZALLOUM & LASWI LAW FIRM

Mahmoud Ziuod THE JORDANIAN ELECTRIC POWER CO. LTD. (JEPCO)

Deema Abu Zulaikha TALAL ABU GHAZALEH LEGAL SERVICES CO.

Kareem Zureikat

KAZAKHSTAN

Dinara Abdirova OLYMPEX ADVISERS

Emil Halilyevich Abdrashitov NOTARY ASSOCIATION OF THE ALMATY CITY

Sardar Inarovich Abdysadykov NOTARY ASSOCIATION OF THE ALMATY CITY

Kuben Abzhanov BAKER & MCKENZIE Kuben Abzhanov GRATA INTERNATIONAL

Saule Akhmetova GRATA INTERNATIONAL

Altynbek Akpanov ECONOMIC RESEARCH INSTITUTE KAZAKHSTAN

Akmaral Akylbayeva ARNA PARTNERS

Gaukhar Alibekova MINISTRY OF NATIONAL ECONOMY

Assel Aralbayeva SUPREME COURT OF THE REPUBLIC OF KAZAKHSTAN

Andrey Artyushenko ARTYUSHENKO & PARTNERS

Samat Aryshev ALMATY ENERGO ZBYT

Yermek Aubakirov MICHAEL WILSON & PARTNERS LTD. 7arina Baikenzhina

WHITE & CASE
Rakhat Baisuanov

ARNA PARTNERS
Aigul Baizhanova

MINISTRY OF JUSTICE

Elmira Battal SYNERGY PARTNERS LAW FIRM

Aidos Bekov JSC STATE CREDIT BUREAU

Arman Berdalin

SAYAT ZHOLSHY & PARTNERS

Aidyn Bikebayev SAYAT ZHOLSHY & PARTNERS

Timur Bizhanov MINISTRY OF REGIONAL DEVELOPMENT

Aizhan Bozaeva MINISTRY OF FINANCE

Aziza Bozhakanova MINISTRY OF JUSTICE

Victoria Chagay ARTYUSHENKO & PARTNERS

Alexander Chumachenko AEQUITAS LAW FIRM

Yuliya Chumachenko AEQUITAS LAW FIRM

Dmitriy Chumakov SAYAT ZHOLSHY & PARTNERS

Saltanat Dauletova KPMG KAZAKHSTAN

Ruslan Degtyarenko
DENTONS KAZAKHSTAN LLP

Inara Elemanova CENTIL LAW FIRM

Sungat Essimkhanov NUCLEAR AND ENERGY SUPERVISION AND CONTROL COMMITTEE OF THE MINISTRY OF ENERGY

Alexander Giros
PARADIGM PROJECTS
KAZAKHSTAN

Ardak Idayatova AEOUITAS LAW FIRM

AEQUITAS LAW FIRM Majra Iskakova

ALMATY ENERGO ZBYT

Kamil Jambakiyev NORTON ROSE FULBRIGHT

Galiya Joldybayeva MINISTRY OF NATIONAL ECONOMY Mariyash Kabikenova REHABILITATION MANAGER

Elena Kaeva PWC KAZAKHSTAN

Aybek Kambaliyev GRATA INTERNATIONAL

Saltanat Kamenova ECONOMIC RESEARCH INSTITUTE KAZAKHSTAN

Maksud Karaketov CENTIL LAW FIRM

Alimzhan Karkinbaev MINISTRY OF REGIONAL DEVELOPMENT

Anel Kassabulatova SIGNUM LAW FIRM

Aigerim Kauldasheva SUPREME COURT OF THE REPUBLIC OF KAZAKHSTAN

Madina Kazhimova MINISTRY OF NATIONAL ECONOMY

Saltanat Kemalova

Lyazzat Kereitbayeva MINISTRY OF NATIONAL FCONOMY

Yekaterina Khamidullina AEQUITAS LAW FIRM

Olga Kim CENTIL LAW FIRM

Askar Konysbayev
GRATA INTERNATIONAL

Alexander Korobeinikov BAKER & MCKENZIE

Nurlan Kubenov KPMG KAZAKHSTAN

Gaukhar Kudaibergenova SIGNUM LAW FIRM

Tair Kulteleev AEQUITAS LAW FIRM

Gulmira Lamacharipova MINISTRY OF JUSTICE

Elena Lee MICHAEL WILSON & PARTNERS LTD.

Madina Makanova Yerzhan Manasov LINKAGE & MIND LLP

Marzhan Mardenova PWC KAZAKHSTAN

Yessen Massalin OLYMPEX ADVISERS

Nurkhan Mermankulov SUPREME COURT OF THE REPUBLIC OF KAZAKHSTAN

Bolat Miyatov GRATA INTERNATIONAL

Victor Mokrousov DECHERT KAZAKHSTAN LLP

Elena Motovilova
MINISTRY OF FINANCE

Andrei Mukazhanov ALMATY ENERGO ZBYT

Daniyar Mussakhan NORTON ROSE FULBRIGHT

Abylkhair Nakipov SIGNUM LAW FIRM

Yevgeniya Nossova DECHERT KAZAKHSTAN LLP

Kulbatyrov Nurlan ECONOMIC RESEARCH INSTITUTE KAZAKHSTAN Islambek Nurzhanov SYNERGY PARTNERS LAW FIRM

Ruslan Omarov FIRST CREDIT BUREAU

Sergazy Omash SUPREME COURT OF THE REPUBLIC OF KAZAKHSTAN

Kazieva Orynkul STATE REVENUE COMMITTEE

Yuliya V. Petrenko BMF PARTNERS LAW FIRM LLP

Andrey Yuriyevich Ponomarenko ALMATY BRANCH OF THE RSE RESEARCH AND PRODUCTION CENTER OF LAND CADASTRE

Aigerim Raikhanova CENTIL LAW FIRM

Taizhanova Roza
OLYMPEX ADVISERS

Darya Ryapissova GRATA INTERNATIONAL

Gaukhar Sapina MINISTRY OF NATIONAL ECONOMY

Talgat Sariev

Nazym Seidakhmetova SIGNUM LAW FIRM

Yerlan Serikbayev MICHAEL WILSON & PARTNERS LTD.

Aida Shadirova DECHERT KAZAKHSTAN LLP

Abai Shaikenov

DENTONS KAZAKHSTAN LLP

Elmira Shamayeva

Sofia Shaykhrazieva CENTIL LAW FIRM

Meruert Sisembaeva MINISTRY OF FINANCE

Alzhan Stamkulov SYNERGY PARTNERS LAW FIRM

Nurzhan Stamkulov SYNERGY PARTNERS LAW FIRM

Ulan Stybayev SIGNUM LAW FIRM

Zhaslan Alimgazinovich Sultanbekov FIRMA PARITET LTD.

Zarina Syzdykova GRATA INTERNATIONAI

Dana Tokmurzina PWC KAZAKHSTAN

Mirat Tokombayev NUCLEAR AND ENERGY SUPERVISION AND CONTROL COMMITTEE OF THE MINISTRY OF ENERGY

Yerzhan Toktarov SAYAT ZHOLSHY & PARTNERS

Botanova Totynur STATE REVENUE COMMITTEE

Shynggys Turez ECONOMIC RESEARCH INSTITUTE KAZAKHSTAN

Maria Turganbaeva
MINISTRY OF JUSTICE
Nurken Turmakhambetov

MINISTRY OF REGIONAL DEVELOPMENT

Alexandr Tyo CENTIL LAW FIRM Aigerim Tyurebayeva KPMG KAZAKHSTAN

Anara Urakova BMF PARTNERS LAW FIRM LLP

Azim Usmanov CENTIL LAW FIRM

Aliya Utegaliyeva PWC KAZAKHSTAN

Nikita Sergeevich Vasilchuk ENERGOPROMSTROIPROEKT I.I.C

Sergei Vataev DECHERT KAZAKHSTAN LLP

Larissa Yemelyanova AEQUITAS LAW FIRM

Aigerim Yermahanova MINISTRY OF NATIONAL ECONOMY

Olga Olegovna Yershova NOTARY ASSOCIATION OF THE ALMATY CITY

Yerzhan Yessimkhanov GRATA INTERNATIONAL

Bakytgul Zhabaginova ECONOMIC RESEARCH INSTITUTE KAZAKHSTAN

Saken Zhailauov SAEN ENGINEERING GROUP

Zhanar Zhandossova BMF PARTNERS LAW FIRM LLP

Bulat Zhulamanov SUPREME COURT OF THE REPUBLIC OF KAZAKHSTAN

Liza Zhumakhmetova SIGNUM LAW FIRM

Balykov Daulen Zhumalovich INTER-DISTRICT ECONOMIC COURT OF ALMATY

Sofiya Zhylkaidarova SIGNUM LAW FIRM

KFNYA

PYRAMID BUILDERS

Philip Aluku SDV TRANSAMI

Barack Barkwang COULSON HARNEY LLP

Mohammed A. Bhatti BHATTI ELECTRICAL LIMITED

Hillary Biwott

CAPITAL MARKETS AUTHORITY

Dennis Chiruba

ANJARWALLA & KHANNA

ADVOCATES

Philip Coulson
COULSON HARNEY LLP

KAPLAN & STRATTON
Peter Gachuhi

Oliver Fowler

A4 ARCHITECT

KAPLAN & STRATTON Francis Gichuhi Kamau

Ben Githinji
APT DESIGN SOLUTIONS

William Ikutha Maema ISEME, KAMAU & MAEMA ADVOCATES

Milly Jalega ISEME, KAMAU & MAEMA ADVOCATES

Abdilatif Jarso B.M. MUSAU & CO. ADVOCATES Kenneth Kamaitha KAPLAN & STRATTON

Martha Kamanu-Mutugi KENYA POWER

Cathrine Kamau DELUXE INKS LIMITED

Reuben Njoroge Kamau Kabbau DREAMS ARCHITECTS

Samuel Kamunyu
CAPITAL MARKETS AUTHORITY

Apollo Karumba PWC KENYA

Ronald Khavagali B.M. MUSAU & CO. ADVOCATES

Hassan Kibet ISEME, KAMAU & MAEMA ADVOCATES

Alan Kigen KAMOTHO MAIYO & MBATIA ADVOCATES

William M. Kilonzo
ASSOCIATED SERVICES

Timothy Kiman SIGINON FREIGHT LTD.

Meshack T. Kipturgo SIGINON FREIGHT LTD.

Owen Koimburi MAZARS KENYA

Emmanuel Kubo SISULE MUNYI KILONZO & ASSOCIATES

Evelyn Kyania B.M. MUSAU & CO. ADVOCATES

David Lekerai ISEME, KAMAU & MAEMA ADVOCATES

Eric Lukoye KENYA TRADE NETWORK AGENCY (KENTRADE)

Dominic Makau CENTRAL ELECTRICALS INTERNATIONAL LTD.

Jacob Malelu B.M. MUSAU & CO. ADVOCATES

Nicholas Malonza SISULE MUNYI KILONZO & ASSOCIATES

Esther Manthi
CAPITAL MARKETS AUTHORITY

James Mburu Kamau ISEME, KAMAU & MAEMA ADVOCATES

Ken Melly ISEME KAMAU & MAEMA ADVOCATES (DLA PIPER)

Emma Miloyo DESIGN SOURCE

Mansoor A. Mohamed RUMAN SHIPCONTRACTORS LIMITED

Peter Momanyi MAZARS KENYA

Titus Mukora PWC KENYA

Teresia Munywoki B.M. MUSAU & CO. ADVOCATES

John Muoria WARUHIU K'OWADE & NG'ANG'A ADVOCATES Benjamin Musau B.M. MUSAU & CO. ADVOCATES

Peter Musyimi KENYA LAW REFORM COMMISSION

Susan Mutinda

B.M. MUSAU & CO.

ADVOCATES

Arnold Mutisya
COULSON HARNEY LLP

Joshua Mutua KENYA POWER

Jane Mutulili LA FEMME ENGINEERING SERVICES LTD.

Jacob W. Mwangi THE ARCHITECTURAL ASSOCIATION OF KENYA

Peter Mwaura ANJARWALLA & KHANNA ADVOCATES

James Ndegwa KENYA POWER

Christina Nduba-Banja COULSON HARNEY LLP

Mbage Ng'ang'a WARUHIU K'OWADE & NG'ANG'A ADVOCATES

Christine Njau ISEME, KAMAU & MAEMA ADVOCATES

Victor Njenga KAPLAN & STRATTON

Chege Njoroge LESINKO NJOROGE & GATHOGO

Jacqueline Njoroge B.M. MUSAU & CO. ADVOCATES

Alex Nyagah ARCHBUILD LIMITED

Rose Nyongesa ISEME, KAMAU & MAFMA ADVOCATES

Conrad Nyukuri AXIS KENYA

Robert Oimeke ENERGY REGULATORY COMMISSION (ERC)

John Ojwang NAIROBI CITY COUNTY GOVERNMENT

Sam Omukoko METROPOL CORPORATION LTD.

Esther Omulele

MMC AFRICA LAW

Andrew Ondieki

PWC KENYA

Phillip Onyango

Phillip Onyango KAPLAN & STRATTON

Tom Odhiambo Onyango TRIPLEOKLAW ADVOCATES

Cephas Osoro HORWATH ERASTUS & CO. MEMBER, CROWE HORWARTH INTERNATIONAL

Charles Osundwa KAPLAN & STRATTON

Andrew Ragui *PWC KENYA*

Sonal Sejpal ANJARWALLA & KHANNA ADVOCATES Joseph Taracha CENTRAL BANK OF KENYA

Maureen W. Makutano AXIS KENYA

Angela Waki COULSON HARNEY LLP

Evelyn Wamae KENYA TRADE NETWORK AGENCY (KENTRADE)

Arphaxade Wanjala

Angela Waweru
KAPLAN & STRATTON

John Wekesa KENYA POWER

Edmond Wesonga B.M. MUSAU & CO. ADVOCATES

KIRIBATI

MINISTRY OF PUBLIC WORKS AND UTILITIES

Kenneth Barden
ATTORNEY-AT-LAW

Susan Barrie
TOBARAOI TRAVEL

Raweita Beniata OLP KIRIBATI

lerevita Biriti KIRIBATI CHAMBER OF COMMERCE AND INDUSTRY

Tomitiana Eritama MINISTRY OF LABOUR & HUMAN RESOURCES DEVELOPMENT

Mantaia Kaongotao MK LAW & CO.

Tieri Kautuntamoa BUSINESS & COMPANIES REGULATORY DIVISION, BUSINESS REGULATORY CENTRE, MINISTRY OF COMMERCE, INDUSTRY & COOPERATIVES

Motiti Moriati Koae DEVELOPMENT BANK OF KIRIBATI

Laokiri Koreaua KIRIBATI TAX OFFICE

Tion Neemia SHIPPING AGENCY OF KIRIBATI

Tiiroa Roneti MINISTRY OF COMMERCE, INDUSTRY AND TOURISM

Mautaake Tannang KIRIBATI ELECTRICAL CONSULTING & CONTRACTING SERVICES

Naata Tekeaa DEVELOPMENT BANK OF KIRIBATI

Tauniu Teraoi Moy TOBARAOI TRAVEL

Reei Tioti MINISTRY OF ENVIRONMENT, LANDS & AGRICULTURE DEVELOPMENT (MELAD)

KOREA, REP.

Arnold Yoohum Baek KIM & CHANG

Jennifer Min-Sook Chae KOREA CREDIT BUREAU

Kyoung Soo Chang SHIN & KIM Seung Hee Grace Chang SHINHAN CUSTOMS SERVICE INC.

Paavan Chhabra HEALY CONSULTANTS GROUP PLC

Junghoon Cho KOREAN ELECTRICAL CONTRACTORS ASSOCIATION

Min Kyong Cho WHITE & CASE LLP FOREIGN LEGAL CONSULTANT OFFICE

Sung-Min Cho
JOYANG LOGISTICS

Young-Dae Cho KIM & CHANG Jinhyuk Choi BARUN LAW LLC

Kyung-Joon Choi KIM, CHANGE & LEE

Paul Jihoon Choi BARUN LAW LLC

Sung-Soo Choi KIM & CHANG Isabel Cleaver HEALY CONSULTANTS

GROUP PLC

Robert Flemer

KIM & CHANG

Mark Goodrich WHITE & CASE LLP FOREIGN LEGAL CONSULTANT OFFICE

Jason Ha BARUN LAW LLC Sang-Goo Han

YOON & YANG LLC Sang-Hoon Han SHIN & KIM

Young Huh HEALY CONSULTANTS GROUP PLC

Ji-Sang Hur KOREA CUSTOMS SERVICE

C.W. Hyun KIM & CHANG James I.S. Jeon SOJONG PARTNERS

Jae-Wook Jeong SHIN & KIM Changho Jo

SAMIL PRICEWATERHOUSECOOPERS

Bo Moon Jung
KIM & CHANG

Haeng Chang Jung HANARO TNS Hyukjun Jung

BARÚN LAW LLC Jinku Kang LEF & KO

Kyung-won Kang
SAMIL
PRICEWATERHOLISECOOPERS

Young-Seok Ki SHIN & KIM

Byung-Tae Kim SHIN & KIM Chul Man Kim

Jennifer Min Sun Kim SOJONG PARTNERS

Jong-Hyun Kim SHIN & KIM Ki Young Kim YULCHON LLC Rieu Kim

BARUN LAW LLC Sang-jin Kim KEPCO

Seong Won (David) Kim HANARO TNS Sun Kyoung Kim

YULCHON LLC Wonhyung Kim YOON & YANG LLC

Yoon Young Kim HWANG MOK PARK PC

Youn Jong Kim SHINHAN CUSTOMS SERVICE INC.

Seong-Cheon Ko SAMIL

PRICEWATERHOUSECOOPERS

Joonghoon Kwak LEE & KO

Alex Joong-Hyun Lee SAMIL PRICEWATERHOUSECOOPERS

Dong Hun Lee KOREA CUSTOMS SERVICE

Eugene Lee BARUN LAW LLC

Hongyou Lee PANALPINA KOREA LTD.

Jae-Hahn Lee KIM, CHANGE & LEE

Kyu Wha Lee LEE & KO Kyung Yoon Lee

KIM & CHANG

Moonsub Lee

SOJONG PARTNERS

Sangmin Lee KIM & CHANG Seung Yoon Lee KIM & CHANG

Su Yeon Lee YULCHON LLC

Young Jin Lee SUPREME COURT OF KOREA

Yong-Hee Lim
SAMIL
PRICEWATERHOUSECOOPERS

Yunseok Lim SUPREME COURT OF KOREA

Young Min Kim YOON & YANG LLC Jae Wook Oh

BARUN LAW LLC Yon Kyun Oh KIM & CHANG

Danbi Park
KIM & CHANG
Grace Park
KIM & CHANG

Jihye Park LEE & KO

Sang Il Park HWANG MOK PARK PC

Yong Seok Park SHIN & KIM

Sang-ug Ryu SUPREME COURT OF KOREA

Jeong Seo KIM & CHANG Minah Seo HWANG MOK PARK PC

Ji Seon Kim HWANG MOK PARK PC

Changho Seong SEOUL CENTRAL DISTRICT COURT

Mi-Jin Shin KIM & CHANG Philippe Shin SHIN & KIM

Moon-Bae Sohn KOREA CREDIT BUREAU

Ahn Sooyoung HWANG MOK PARK PC

Kiwon Suh CHEONJI ACCOUNTING CORPORATION

Catherine J. Yeo KIM & CHANG

Elizabeth Shinwon Yoon SHINHAN CUSTOMS SERVICE INC.

Jae-Yoon Yoon
KOREA CUSTOMS SERVICE

Huiwon Yun HUIWON YUN PRIVATE PRACTITIONER

KOSOVO

KPMG ALBANIA SHPK
MINISTRY OF ECONOMIC
DEVELOPMENT (MED)

MINISTRY OF TRADE AND INDUSTRY

USAID PARTNERSHIPS FOR DEVELOPMENT PROJECT

Leonora Beka KALO & ASSOCIATES

Gani Bucaj ENERGY REGULATORY OFFICE

Destan Bujupaj DESTAN BUJUPAJ ENFORCEMENT AGENT

Shyqiri Bytyqi VALA CONSULTING

Ali Curri

KESCO Naim Devetaku VALA CONSULTING

Sokol Elmazaj BOGA & ASSOCIATES

Mirjeta Emini BOGA & ASSOCIATES

Yllka Emini TAX ADMINISTRATION OF KOSOVO

Haxhi Gashi UNIVERSITY OF PRISHTINA, LAW FACULTY

Adea Geci

AB OLIVIER & ASSOCIATES LLC

Lorena Gega PRICEWATERHOUSECOOPERS AUDIT SH.P.K.

Jashar Goga KOSOVO CUSTOMS Valon Hasani

LAWYER Bujar Haxhidauti

KOSOVO CUSTOMS
Rudina Heroi-Puka

KESCO

Naim Huruglica KOSOVO CUSTOMS

Rifat Hyseni TAX ADMINISTRATION OF KOSOVO

Albert Islami ALBERT ISLAMI & PARTNERS

Liresa Kadriu
VALA CONSULTING
Arben Kelmendi
KELMENDI & PARTNERS LLC

Leonik Mehmeti DELOITTE

Fitore Mekaj BOGA & ASSOCIATES

Delvina Nallbani BOGA & ASSOCIATES

Driton Nikaj RAIFFEISEN LEASING KOSOVA SH.P.K.

Besim Osmani AB OLIVIER & ASSOCIATES LLC

Besim Osmani INTERLEX ASSOCIATES LLC

Valdet Osmani ARCHITECT ASSOCIATION OF KOSOVO

PRICEWATERHOUSECOOPERS
AUDIT SH.P.K.

Naser Prapashtica CRIMSON CAPITAL

Blerim Prestreshi SCLR PARTNERS

llaz Ramajli RAMAJLI & PARTNERS CO.

Vigan Rogova ETHEM ROGOVA LAW FIRM

Ariana Rozhaja VALA CONSULTING

Shendrit Sadiku PRICEWATERHOUSECOOPERS KOSOVO

Sami Salihu TAX ADMINISTRATION OF KOSOVO

Arbena Shehu NOTARY CHAMBER OF THE REPUBLIC OF KOSOVO

Teki Shehu Ardi Shita Fatmir Stublla Arbresha Tuhina BAKER TILLY KOSOVO

Gëzim Xharavina ARCHITECTURAL, DESIGN AND ENGINEERING

Arta Xhema BAKER TILLY KOSOVO

Lulzim Zeka BAKER TILLY KOSOVO

Petrit Zeka BAKER TILLY KOSOVO

Shpend Zeka PRICEWATERHOUSECOOPERS KOSOVO

Ruzhdi Zenelaj *DELOITTE*

Ruzhdi Zeqiri CRIMSON CAPITAL

Shaha Zylfiu CENTRAL BANK OF THE REPUBLIC OF KOSOVO

KUWAIT

TALAL ABU-GHAZALEH LEGAL (TAG-LEGAL)

Maged Abd Al Hady HORWATH AL-MUHANNA & CO

Mohammad Abdal ZAIN GROUP

Nader Abdelaziz ASAR – AL RUWAYEH & PARTNERS

Sherif Shawki Abdel-Fattah PRICEWATERHOUSECOOPERS AL-SHATTI & CO.

Farid Abdin MAERSK KUWAIT CO. W.L.L.

Ahmed Abdou ASAR – AL RUWAYEH & PARTNERS

Abdulrazzaq Abdullah ABDULRAZZAQ ABDULLAH & PARTNERS LAW FIRM

Hossam Abdullah
AL-HOSSAM LEGAL

Hani Abu Daqa CREDIT INFORMATION NETWORK

Mohammad Abulwafa ASAR – AL RUWAYEH & PARTNERS

Lina A.K. Adlouni ADLOUNI & PARTNERS LEGAL CONSULTANTS & ATTORNEYS LAW FIRM

Hossam Afify PRICEWATERHOUSECOOPERS AL-SHATTI & CO.

Basma Akbar CAPITAL MARKET AUTHORITY OF KUWAIT

Khaldah Al Ali MINISTRY OF FINANCE

Hanan Al Gharabally CAPITAL MARKET AUTHORITY OF KUWAIT

Jasim Mohammad Al Habib KUWAIT MUNICIPALITY

Hamad M. Al Mashaan AL-AHLIA CONTRACTING GROUP

Heyam Al Mehri MINISTRY OF JUSTICE

Meshari Al Nusf KUWAIT INSURANCE COMPANY

Hashem Al Qallaf KUWAIT CITY FIRST INSTANCE COURT

Rezq Al Sammak
KUWAIT INSURANCE COMPANY

Nouf Al Sanea CAPITAL MARKET AUTHORITY OF KUWAIT

Ahmed Abdul Aziz Al Thuwaikh KUWAIT CITY FIRST INSTANCE COURT

Fahad Al Zumai KUWAIT UNIVERSITY Ayyad Al-Adwani

AL-ADWANI LAW FIRM Aiman Alaraj KEO INTERNATIONAL CONSULTANTS

Waleed Al-Awadhi CENTRAL BANK OF KUWAIT Abdullah Al-Ayoub ABDULLAH KH. AL-AYOUB & ASSOCIATES, MEMBER OF LEX MUNDI

Abrar Alazemi MINISTRY OF FINANCE

Anwar Al-Bisher ALBISHER LEGAL GROUP

Ahmed Aldhoayan ALRAAI LAW FIRM

Areej Aldulaimi MINISTRY OF JUSTICE

Omar Hamad Yousuf Al-Essa THE LAW OFFICE OF AL-ESSA & PARTNERS

Lulwha Alfahad MINISTRY OF FINANCE

Nada F.A. Al-Fahad GEC DAR GULF ENGINEERS CONSULTANTS

Adaweyah Alfailakawi MINISTRY OF COMMERCE AND INDUSTRY

Rawan M. Al-Ghazali THE LAW OFFICES OF MISHARI AL-GHAZALI AND RAWAN MISHARI AL-GHAZALI

Nora Al-Haroun CAPITAL MARKET AUTHORITY OF KUWAIT

Shaikhah Alhelali Hanan Almudhahkah MINISTRY OF FINANCE

Rasha Al-Naibari CAPITAL MARKET AUTHORITY OF KUWAIT

Jasem Al-Oun AREF INVESTMENT GROUP

Waleed Alowaiyesh CAPITAL MARKET AUTHORITY OF KUWAIT

Yousef Alroumi CAPITAL MARKET AUTHORITY OF KUWAIT

Jasem Alsharekh
ALRAAI LAW FIRM
Adnan Alsharrah
CREDIT INFORMATION

NETWORK
Tariq Hamad Alshatti

AL-DOSTOUR LAW FIRM Fahed Al-Subaih CAPITAL MARKET

AUTHORITY OF KUWAIT
Haya Alzayed
MINISTRY OF JUSTICE

Najed Abdul Aziz ABDULRAHMAN MOHAMAD AL-BAHAR AND SONS WLL

Akusa Batwala ASAR – AL RUWAYEH & PARTNERS

Lutfi Ben Fatma AL-TWAIJRI & PARTNERS

Waleed BenHassan CREDIT INFORMATION NETWORK

Piyush Bhandari INTUIT MANAGEMENT CONSULTANCY

Priyanka Bhandari INTUIT MANAGEMENT CONSULTANCY Nada Bourahmah THE LAW OFFICES OF MISHARI AL-GHAZALI AND RAWAN MISHARI AL-GHAZALI

Najmah Brown *AL-ADWANI LAW FIRM* Maysaa Mousa Bushihri

KUWAIT MUNICIPALITY
Twinkle Anie Chacko
ABDULRAZZAQ ABDULLAH
& PARTNERS LAW FIRM

Alok Chugh

Bader Ali Dashti CUSTOMS - GENERAL ADMINISTRATION

Fouad Douglas
PRICEWATERHOUSECOOPERS
AL-SHATTI & CO.

Talal Edan CUSTOMS - GENERAL ADMINISTRATION

Haya Essa Al Zayed MINISTRY OF JUSTICE

Mahmoud Ezzat CAPITAL MARKET AUTHORITY OF KUWAIT

Jomon George HORWATH AL-MUHANNA & CO

Michel Ghanem MEYSAN PARTNERS

Marc-Aurele Grassin MEYSAN PARTNERS Sam Habbas

ASAR – AL RUWAYEH & PARTNERS Mohammed Haneefa

MAERSK KUWAIT CO. W.L.L. Hussein M. Hassan ABDULLAH KH. AL-AYOUB & ASSOCIATES, MEMBER OF LEX MUNDI

Samir Ibrahim ALRAAI LAW FIRM

Jad Jabre ASAR – AL RUWAYEH & PARTNERS

Wael S. Khalifa GLOBAL CLEARINGHOUSE SYSTEMS

Mazen A. Khoursheed PACKAGING & PLASTIC INDUSTRIES CO. KSCC

THE LAW OFFICE OF AL-ESSA & PARTNERS Ahmed Labib ASAR – AL RUWAYEH

Dany Labaky

& PARTNERS

Anju Menon

ABDULLAH KH. AL-AYOUB

& ASSOCIATES, MEMBER

OF LEX MUNDI
Abdulrahman Mohamad
CAPITAL MARKET
AUTHORITY OF KUWAIT

Ayman Nada AL MARKAZ LAW FIRM

Seth Ochieng HEALY CONSULTANTS GROUP PLC

Rabea Saad Al-Muhanna HORWATH AL-MUHANNA & CO. Mohammed Radwan ALRAAI LAW FIRM

Johnson Rajan INTUIT MANAGEMENT CONSULTANCY

Ganesh Ramanath
PRICEWATERHOUSECOOPERS
AI-SHATTI & CO.

Abdulwahab Abdullatif Sadeq

Aya Salih AL-ADWANI LAW FIRM

Ibrahim Sattout ASAR – AL RUWAYEH & PARTNERS

Afrah Shabeeb THE LAW OFFICES OF MISHARI AL-GHAZALI AND RAWAN MISHARI AL-GHAZALI

Chetan Sharma ABDULLAH KH. AL-AYOUB & ASSOCIATES, MEMBER OF LEX MUNDI

Emad Tawfic

David Walker ASAR – AL RUWAYEH & PARTNERS

Abdullah Y. Al Khurafi MIRAS LEGAL

Ahmed Zakaria BOUBYAN CAPITAL INVESTMENT

KYRGYZ REPUBLIC

Almaz Abdiev

DEPARTMENT OF CADASTRE

AND REGISTRATION OF RIGHTS

ON IMMOVABLE PROPERTY

Yulia Abdumanapova BAKER TILLY BISHKEK LLC

Gulnara Akhmatova LAWYER

Atabek Akhmedov GRATA INTERNATIONAL

GRATA INTERNATIONA Sanzhar Aldashev

GRATA INTERNATIONAL Bayansulu Bassepova

PWC KAZAKHSTAN

Kerim Begaliev CENTIL LAW FIRM

Elena Bit-Avragim
VERITAS LAW AGENCY

Samara Dumanaeva KOAN LORENZ

Nurlan Dzhusumaliev MINISTRY OF ECONOMY

Bakytbek Dzhusupbekov DEPARTMENT OF CADASTRE AND REGISTRATION OF RIGHTS ON IMMOVABLE PROPERTY

Victor Efremov VERITAS LAW AGENCY

Akjoltoi Elebesova CREDIT INFORMATION BUREAU ISHENIM

Chynara Esengeldieva KOAN LORENZ

Kymbat Ibakova KOAN LORENZ

Indira Ibraimova MEGA STROY LLC

Aidaraliev Erkin Isagalievich ALTERNATIVA GARANT LAW FIRM Saara Kabaeva KOAN LORENZ

Merim Kachkynbaeva KALIKOVA & ASSOCIATES I AW FIRM

Elena Kaeva PWC KAZAKHSTAN

Amanbek Kebekov DEPARTMENT OF CADASTRE AND REGISTRATION OF RIGHTS ON IMMOVABLE PROPERTY

Sultan Khalilov

KALIKOVA & ASSOCIATES

Evgeny Kim KOAN LORENZ

Nurdin Kumushbekov USAID BEI BUSINESS ENVIRONMENT IMPROVEMENT PROJECT (BY PRAGMA CORPORATION)

Kuttubai Marzabaev ORION CONSTRUCTION COMPANY

Chinara Moldobaeva

Umtul Muratkyzy KOAN LORENZ

Mariya Nazarova PWC KAZAKHSTAN

Karlygash Ospankulova IGROUP, PUBLIC ASSOCIATION

Elena Petrova JSC BISHKEKKYRYLUSH

Nargiz Sabyrova VERITAS LAW AGENCY

Aisanat Safarbek Kyzy GRATA INTERNATIONAL

Emil Saryazhiev CREDIT INFORMATION BUREAU ISHENIM

Erkin Saryazhiev KOMPANION BANK CJSC

Kanat Seidaliev GRATA INTERNATIONAL

Saodat Shakirova ARTE LAW FIRM

Tatvana Shapovalova

Aidin Omuralievich Sharsheev CENTRAL COLLATERAL REGISTRATION OFFICE UNDER MINISTRY OF JUSTICE

Anvar Suleimanov PWC KAZAKHSTAN

Guljan Tashimova
ORION CONSTRUCTION
COMPANY

Nurlan Sadykovich Temiraliev MINISTRY OF JUSTICE

Jibek Tenizbaeva KOAN LORENZ

Idaiat Toktash

Asel Tursuniiazova KUMAREL NURAMIR LLC

Gulnara Uskenbaeva AUDIT PLUS

Gulnara Uskenbaeva SUPPLIER ASSOCIATION -COMMITTEE MEMBER OF CCI

Mansur Usmanov MEGA STROY LLC

LAO PDF

Chonchanok Akarakitkasem LS HORIZON LIMITED (LAO) Anthony Assassa VDB I OI

Phetmany Boualivong ELECTRICITE DU LAOS

Thatsnachone Bounthanh XANGLAO ENGINEERING CONSULTANTS

Siri Boutdakham LAO LAW & CONSULTANCY GROUP

Khammuan Bouxatry ZICOLAW (LAOS) SOLE CO. LTD.

Xaynari Chanthala LS HORIZON LIMITED (LAO)

Chatchai Chanyuttasart HUNG HUANG (LAO) LOGISTICS CO. LTD.

Nawika Charoenkitchatorn LAO PREMIER INTERNATIONAL LAW OFFICE

Sirikarn Chattrastrai LAO PREMIER INTERNATIONAL LAW OFFICE

Rawat Chomsri LAO PREMIER INTERNATIONAL LAW OFFICE

Agnès Couriol DFDL

Bounyong Dalasone LAO PREMIER INTERNATIONAL LAW OFFICE

Bounyasith Daopasith
LAO PREMIER INTERNATIONAL
I AW OFFICE

Aristotle David ZICOLAW (LAOS) SOLE CO. LTD.

Simeuang Douangbouddy XANGLAO ENGINEERING CONSULTANTS

Somlith Duangchanpasert VDB LOI

Daodeuane Duangdara VDB I OI

Steve Goddard ARION LEGAL

Petlumpanh Inthajuck ELECTRICITE DU LAOS

Bounlay Kangmanivanh VDB LOI

Valyna Keochomsi LS HORIZON LIMITED (LAO)

Dokkeo Keovongsa BANK OF LAO PDR

Phetlamphone Khanophet BANK OF LAO PDR

Sisomephieng Khanthalivanh BANK OF LAO PDR

Kan Khuprasert LAO PREMIER INTERNATIONAL LAW OFFICE

Ganesan Kolandevelu KPMG LAO CO. LTD.

Natchar Leedae LAO PREMIER INTERNATIONAL LAW OFFICE

Anna Linden SCIARONI & ASSOCIATES

Ha Manh Nguyen *EY*

Christian Metzger Vongsa Nanthavong ELECTRICITE DU LAOS Tuan Nhu Nguyen

Souvanno S. Phabmixay SV LEGAL ADVOCATE (LAO) CO. LTD.

Viengsavanh Phanthaly ZICOLAW (LAOS) SOLE CO. LTD.

Nampanya Phayboun ZICOLAW (LAOS) SOLE CO. LTD.

Komonchanh Phet-asa ELECTRICITE DU LAOS Vassana Phetlamphanh

ELECTRICITE DU LAOS
Sengny Phimmany

SCIARONI & ASSOCIATES
Khamphaeng Phochanthilath
ZICOLAW (LAOS)

Ketsana Phommachanh

SOLE CO. LTD.

Chansamone Phommachanto

Viengsamone Phommavongsa BANK OF LAO PDR

Phonexay Southiphong DESIGN GROUP CO. LTD.

Latsamy Sysamouth MINISTRY OF JUSTICE

Danyel Thomson DFDL

Arpon Tunjumras LAO PREMIER INTERNATIONAL LAW OFFICE

Huong Vu FY

Patthana Xaykosy LAO PREMIER INTERNATIONAL LAW OFFICE

Monmany Yaganagi LAO INTERCONSULT CO. LTD.

I ATVIA

COLLIERS INTERNATIONAL

Raivis Bušmanis STATE LABOUR INSPECTORATE

Andis Čonka LATVIJAS BANKA

Ainis Dabols LATVIAN ASSOCIATION OF TAX ADVISERS

Andris Dimants COBALT LEGAL

Anete Dimitrovska ELLEX KLAVINS, MEMBER OF LEX MUNDI

Valters Diure ELLEX KLAVINS, MEMBER OF LEX MUNDI

Edvīns Draba LAW FIRM SORAINEN & PARTNERS

Jānis Dreimanis COURT ADMINISTRATION

Zlata Elksniņa-Zaščirinska PWC LATVIA

Kalvis Engīzers COBALT LEGAL Kaspars Freimanis

PRIMUS ATTORNEYS-AT-LAW
Kristīne Gailīte
COBALT LEGAL

Janis Gavars ELLEX KLAVINS, MEMBER OF LEX MUNDI

Andris Ignatenko
ESTMA LTD.

Viesturs Kadiķis PUBLIC UTILITIES COMMISSION

Valters Kalme PUBLIC UTILITIES COMMISSION

Snezhina Kazakova DHL EXPRESS LATVIA

Irina Kostina ELLEX KLAVINS, MEMBER OF LEX MUNDI

Dainis Leons SADALES TIKLS AS

Indriķis Liepa COBALT LEGAL

Dainis Locs
COURT ADMINISTRATION

Rolands Lūsveris SADALES TĪKLS AS

Zane Markvarte MARKVARTE LEXCHANGE I AW OFFICE

Ivo Maskalans COBALT LEGAL

Baiba Orbidane
ELLEX KLAVINS, MEMBER
OF LEX MUNDI

Guna Paidere
REGISTER OF ENTERPRISES

Ilze Rauza PWC LATVIA

Lelde Rozentale STATE LAND SERVICE OF THE REPUBLIC OF LATVIA

Elina Rozulapa

Andris Škutāns

AB WAYS
Sandra Stipniece
CHAMBER OF SWORN
NOTARIES OF LATVIA

Darja Tagajeva PWC LATVIA

Ruta Teresko AZ SERVICE LTD.

Jānis Timermanis AS KREDĪTINFORMĀCIJAS BIROJS

Edgars Timpa STATE LABOUR INSPECTORATE

Ingus Užulis PUBLIC UTILITIES COMMISSION Maris Vainovskis

EVERSHEDS BITĀNS Elina Vilde EVERSHEDS BITĀNS

Sabine Vilka COBALT LEGAL

Armands Viskers BALTIC LEGAL

Krista Zariņa ELLEX KLAVINS, MEMBER OF LEX MUNDI

Agate Ziverte PWC LATVIA

Daiga Zivtina ELLEX KLAVINS, MEMBER OF LEX MUNDI

Vadims Zvicevics COBALT LEGAL

LEBANON

Nadim Abboud LAW OFFICE OF A. ABBOUD & ASSOCIATES

Nina Abdallah KHATTAR ASSOCIATES

Nada Abdelsater-Abusamra ABDELSATER ABUSAMRA & ASSOCIATES - ASAS LAW

Marie Abi Antoun ABDELSATER ABUSAMRA & ASSOCIATES - ASAS LAW

Nancy Abou Ghaida MENA CITY LAWYERS

Riham Al Ali SMAYRA LAW OFFICE

Zeina Azzi

OBEID & MEDAWAR LAW FIRM

Corinne Baaklini

MENA CITY LAWYERS
Jean Baroudi

BAROUDI & ASSOCIATES

Boutros Bou Lattouf EBL BUREAU IN BEIRUT

Tony Boutros RUSSELL BEDFORD INTERNATIONAL

Najib Choucair CENTRAL BANK OF LEBANON

Alice Choueiri MENA CITY LAWYERS

Hadi Diab SMAYRA LAW OFFICE

Mario El Cheikh

Richard El Mouallem PWC LEBANON

Nada Elsayed PWC LEBANON

Hadi Fathallah ESCO FATHALLAH & CO.

Izzat Fathallah ESCO FATHALLAH & CO.

Wafic Fathallah ESCO FATHALLAH & CO.

Ribal Fattal LAW OFFICE OF A. ABBOUD & ASSOCIATES

Elie Feghali
BADRI AND SALIM EL
MEOUCHI LAW FIRM,

MEOUCHI LAW FIRM, MEMBER OF INTERLEGES Lea Ferzli

BAROUDI & ASSOCIATES

Serena Ghanimeh ABDELSATER ABUSAMRA & ASSOCIATES - ASAS LAW

Ghassan Haddad BADRI AND SALIM EL MEOUCHI LAW FIRM, MEMBER OF INTERLEGES

Rawad Halawi

Rayan Hdayfe EMEA LEGAL COUNSELS

Walid Honein BADRI AND SALIM EL MEOUCHI LAW FIRM, MEMBER OF INTERLEGES

Chawkat Houalla ADIB & HOUALLA LAW OFFICE

Fady Jamaleddine MENA CITY LAWYERS

Mohammad Joumaa

Georges Jureidini COSERV SARL -PANALPINA AGENTS

Elie Kachouh

ELC TRANSPORT SERVICES SAL

Georges Kadige KADIGE & KADIGE LAW FIRM

Michel Kadige KADIGE & KADIGE LAW FIRM

Raydan Kakoun BADRI AND SALIM EL MEOUCHI LAW FIRM, MEMBER OF INTERLEGES

Tatiana Kehdy BAROUDI & ASSOCIATES

Najib Khattar KHATTAR ASSOCIATES

Abdo Maatouk SMAYRA LAW OFFICE

Georges Mallat HYAM G. MALLAT LAW FIRM

Nabil Mallat HYAM G. MALLAT LAW FIRM

Aline Matta TALAL ABU-GHAZALEH LEGAL (TAG-LEGAL)

Rachad Medawar OBEID & MEDAWAR LAW FIRM

Mirvat Moustapha MENA CITY LAWYERS

Andre Nader NADER LAW OFFICE

Rana Nader NADER LAW OFFICE

Toufic Nehme LAW OFFICES OF TOUFIC NEHME

Rana Osman MENA CITY LAWYERS

Nehman Rhayem ELECTRICITÉ DU LIBAN

Mireille Richa TYAN & ZGHEIB LAW FIRM

Jihan Rizk KHATTAR ASSOCIATES

Jihad Rizkallah BADRI AND SALIM EL MEOUCHI LAW FIRM, MEMBER OF INTERLEGES

Yara Romanos BADRI AND SALIM EL MEOUCHI LAW FIRM, MEMBER OF INTERLEGES

Mustafa Saadeh TYAN & ZGHEIB LAW FIRM

Christelle Sakr
TYAN & ZGHFIB I AW FIRM

Nisrine Mary Salhab HYAM G. MALLAT LAW FIRM

Rached Sarkis CONSULTANT

Mona Sfeir HYAM G. MALLAT LAW FIRM

Rami Smayra SMAYRA LAW OFFICE

Nady Tyan TYAN & ZGHEIB LAW FIRM

Alaa Zeineddine EMEA LEGAL COUNSELS

LESOTHO

ARCHIPLAN STUDIO

BIDVEST PANALPINA LOGISTICS

KHATLELI TOMANE MOTEANE (KTM) ARCHITECTS

MASERU MUNICIPAL COUNCIL Emile du Toit

Motselisi Khiba

HARLEY & MORRIS

Mannete Khotle

COMPUSCAN LESOTHO

Makali Lepholisa LESOTHO REVENUE AUTHORITY

Qhalehang Letsika MEI & MEI ATTORNEYS INC.

Mateboho Litlhakanyane QUANTUM CONSULTANTS

Monica Louro
WEBBER NEWDIGATE

Veronica Matiea HIGH COURT

John Mclean COMPUSCAN LESOTHO

Renate Mholo

Denis Molyneaux WEBBER NEWDIGATE

Tseliso Monaphathi HIGH COURT

Ntlatlapa Mosae SELLO-MAFATLE ATTORNEYS

Molupe Mothepu LESOTHO REVENUE AUTHORITY

Daan Roberts
WEBBER NEWDIGATE

Duduzile Seamatha

Tiisetso Sello-Mafatle SELLO-MAFATLE ATTORNEYS

Lindiwe Sephomolo ASSOCIATION OF LESOTHO EMPLOYERS AND BUSINESS

Starford Sharite HIGH COURT

Hennie Smit PWC SOUTH AFRICA Mooresi Tau Thabane

Marorisang Thekiso

Phoka Thene LETŠENG DIAMONDS

Mark Frederick Webber HARLEY & MORRIS

Dieter Winkler COMPUSCAN LESOTHO

LIBERIA

Arthur Abdulai
EXPRESS HANDLING SERVICES

Kofi Abedu-Bentsi BAKER TILLY LIBERIA

Adebayo M. Adeyemi TSC ENGINEERING AND CONSTRUCTION CONSULTANTS, INC.

Rajesh Angepat BOLLORÉ AFRICA LOGISTICS

Patrick Bono FRONTIER LOGISTICS INC

Henry N. Brunson FEDEX

William Buku LIBERIA REVENUE AUTHORITY F. Augustus Caesar Jr. CAESAR ARCHITECTS, INC.

Eva-Mae Campbell CAESAR ARCHITECTS, INC.

Preston Chea Doe THELMA LAW & ASSOCIATES

Clarence Cooper FRONTIER LOGISTICS INC

Henry Reed Cooper COOPER & TOGBAH LAW OFFICE John Davis

LIBERIA BANK FOR DEVELOPMENT AND INVESTMENT Morris Davis

KEMP & ASSOCIATES
Frank Musah Dean

DEAN & ASSOCIATES
Samuel Dennis Jr.
SEB ELECTRICAL TEAM

Moses Dolo
LIBERIA ELECTRICITY
CORPORATION

Fonsia Donzo
CENTRAL BANK OF LIBERIA

Folbay Edwin FRONTIER LOGISTICS INC

Emmanuel Enders SEB ELECTRICAL TEAM

Francis Folleh
BRO'S ELECTRIC
AND CONSTRUCTION
ASSOCIATES (BECCA)

George Fonderson
BAKER TILLY LIBERIA

Christine Sonpon Freeman COOPER & TOGBAH LAW OFFICE

Arthur W.B. Fumbah BAKER TILLY LIBERIA

Lucia Gbala HERITAGE PARTNER & ASSOCIATES, INC.

Deweh Gray FEMALE LAWYERS ASSOCIATION OF LIBERIA

Ernest Hughes LIBERIA ELECTRICITY CORPORATION

Ruth Jappah JSGB & ASSOCIATES LEGAL CONSULTANTS

Cyril Jones JONES & JONES

Abu Kamara LIBERIA BUSINESS REGISTRY

Momolu G. Kanda Kai CONGLOE AND ASSOCIATES INC.

Sophie Kayemba Mutebi PWC

Boakai Kollie ALLIANCE CONSULTING ENGINEERS, PLANNERS & SURVEYORS INC.

Jonah Soe Kotee ASSOCIATION OF LIBERIAN HUMAN RESOURCE PROFESSIONALS (ALHRP)

Kwaiwo Kotee ASSOCIATION OF LIBERIAN HUMAN RESOURCE PROFESSIONALS (ALHRP)

Cooper Kruah HENRIES LAW FIRM Bob Weetol Livingstone
UNITED METHODIST
UNIVERSITY

Jura Lynch ATTORNEY-AT-LAW

Nim'ne E. Mombo

Brenda Brewer Moore ASSOCIATION OF LIBERIAN HUMAN RESOURCE PROFESSIONALS (ALHRP)

Klade Neufville ASSOCIATION OF LIBERIAN HUMAN RESOURCE PROFESSIONALS (ALHRP)

Ndubuisi Nwabudike SANNOH & PARTNERS

James Nyenpan LEGAL WATCH

Bill Nyumah BRO'S ELECTRIC AND CONSTRUCTION ASSOCIATES (BECCA)

Manzuer A. Raji AFSAT CORPORATION

Arabella Reed

Sylvester Rennie LEGAL WATCH

Boye A. Robertson MONROVIA CITY CORPORATIONS (MCC)

Philomena Bloh Sayeh
CENTER FOR NATIONAL
DOCUMENTS & RECORDS
(NATIONAL ARCHIVES)

Ocelia Scott CENTRAL BANK OF LIBERIA

Yancy Seeboe NATIONAL CUSTOM BROKERS ASSOCIATION OF LIBERIA

Steven D. Seimavula

Roland D. Siaka WEST CONSTRUCTION LIBERIA, INC.

Albert S. Sims
SHERMAN & SHERMAN

Robert Smallwood PWC

Victor B. Smith
ALLIANCE CONSULTING
ENGINEERS, PLANNERS
& SURVEYORS INC.

Christoper C. Swen BEST BRAINS TECHNOLOGY LIBERIA LTD. (BBTELL)

Darlington Y. Talery
LIBERIA REVENUE AUTHORITY
Ambrose Taplah
KEMP & ASSOCIATES

Justin Tengbeh
NATIONAL CUSTOM BROKERS
ASSOCIATION OF LIBERIA

Benjamin M. Togbah
COOPER & TOGBAH

I AW OFFICE

Nyenati Tuan TUAN WREH LAW FIRM

J. Awia Vankan
HERITAGE PARTNER &
ASSOCIATES, INC.

T. Negbalee Warner HERITAGE PARTNER & ASSOCIATES, INC.

LIBYA

ALTERAZ ENGINEERING CONSULTANTS

GOLDEN PLANNER ARCHITECTURE AND ENGINEERING

ZAHAF & PARTNERS LAW FIRM

Ahmed Abdulaziz MUKHTAR, KELBASH & ELGHARABLI

Abdallah B. Al Hasse CONSULTANCY HOUSE

Abdudayem Elgharabli MUKHTAR, KELBASH & ELGHARABLI

Abdul Salam El-Marghani

Husam Elnaili

Mahmoud ELSheikh UNIVERSITY OF TRIPOLI

Ahmed Ghattour AHMED GHATTOUR & CO.

Paolo Greco P&A LEGAL

Jalal Hamad
CONSUITANCY HOUSE

Hassan Hassaan DLA MATOUK BASSIOUNY (PART OF DLA PIPER GROUP)

Bahloul Kelbash MUKHTAR, KELBASH & ELGHARABLI

Belkasem Magid Obadi GENERAL ELECTRICITY COMPANY OF LIBYA (GECOL)

Ibrahim Maher DLA MATOUK BASSIOUNY (PART OF DLA PIPER GROUP)

Mahmud Mukhtar MUKHTAR, KELBASH & ELGHARABLI

Ali Naser LIBYAN CREDIT INFORMATION CENTER

Abuejila Saif Annaser

Muftah Saif Annaser SAIF ANNASER LAW OFFICE

Abdulkarim Tayeb

LIBYAN CREDIT

INFORMATION CENTER

Mazen Tumi TUMI LAW FIRM

LITHUANIA

Loreta Andziulyte ECOVIS PROVENTUSLAW LAW FIRM

Artūras Asakavičius LAW FIRM SORAINEN & PARTNERS

Andrea August AGENCY FOR INVESTMENTS AND COMPETITIVENESS

Pavel Balbatunov

Lina Balbatunova

Rimgailė Baliūnaitė NATIONAL COMMISSION FOR ENERGY CONTROL AND PRICES

Petras Baltusevičius DSV TRANSPORT UAB

Jomilė Baranauskaitė VALIUNAS ELLEX Donatas Baranauskas VILNIAUS MIESTO 14 - ASIS NOTARLI BILIRAS

Kornelija Basijokiene GLIMSTEDT

Vilius Bernatonis
TARK GRUNTE SUTKIENE

Andrius Bogdanovičius JSC CREDITINFO LIETUVA

Ausra Brazauskiene LAW FIRM ELLEX VALIUNAS IR PARTNERIAI, MEMBER OF LEX MUNDI

Alina Burlakova LAW FIRM ELLEX VALIUNAS IR PARTNERIAI, MEMBER OF LEX MUNDI

Daiva Čekanavičienė GLIMSTEDT

Robertas Čiočys LAW FIRM ELLEX VALIUNAS IR PARTNERIAI, MEMBER OF LEX MUNDI

Justas Ciomanas LITHUANIAN CHAMBER OF NOTARIES

Giedre Dailidenaite PRIMUS ATTORNEYS-AT-LAW

Ignas Dargužas LAW FIRM SORAINEN & PARTNERS

Aurelija Daubaraitė LAW FIRM SORAINEN & PARTNERS

Asta Daudaitė
MINISTRY OF ECONOMY

Gintaras Daugela BANK OF LITHUANIA

Giedre Domkute AAA LAW

Artur Drapeko

LAW FIRM SORAINEN

& PARTNERS

Dalia Foigt COBALT LEGAL

Reda Gabrilavičiūtė MINISTRY OF JUSTICE

Aida Ganusauskaitė LAW FIRM ELLEX VALIUNAS IR PARTNERIAI, MEMBER OF LEX MUNDI

Karolina Gasparke
BNT ATTORNEYS-AT-LAW

Yvonne Goldammer BNT ATTORNEYS-AT-LAW

Živilė Golubevė NATIONAL COMMISSION FOR ENERGY CONTROL AND PRICES

Joana Gramakovaitė PWC LITHUANIA

Dovile Greblikiene VALIUNAS ELLEX

Kostas Grigaitis AAA LAW

Skomantas Grigas D. ZABIELA, M. RINDINAS AND S. GRIGAS LAW FIRM ZRG

Arturas Gutauskas PRIMUS ATTORNEYS-AT-LAW

Frank Heemann BNT ATTORNEYS-AT-LAW

Rokas Jankus MOTIEKA & AUDZEVIČIUS

leva Kairytė *PWC LITHUANIA* Inga Karulaityte-Kvainauskiene ECOVIS PROVENTUSLAW I AW FIRM

Romualdas Kasperavičius STATE ENTERPRISE CENTRE OF REGISTERS

Milda Kaupelienė MINISTRY OF ECONOMY

Jonas Kiauleikis LAW FIRM SORAINEN & PARTNERS

Laura Kirilevičiūtė MINISTRY OF ECONOMY

Agnė Kisieliauskaitė VALIUNAS ELLEX

Augustas Klezys LAW FIRM SORAINEN & PARTNERS

Tomas Kontautas LAW FIRM SORAINEN & PARTNERS

Dalius Kontrimavičius NATIONAL COMMISSION FOR ENERGY CONTROL AND PRICES

leva Krivickaitė LAW FIRM SORAINEN & PARTNERS

Gediminas Kuncevicius INTERMODAL CONTAINER SERVICE

Egidijus Kundelis

Lauras Lukosius BALTIC FREIGHT SERVICES

Odeta Maksvytytė PRIMUS ATTORNEYS-AT-LAW

Linas Margevicius LEGAL BUREAU OF LINAS MARGEVICIUS

Vilius Martišius METIDA LAW FIRM ZABOLIENE AND PARTNERS

Laura Matukaityte LAW FIRM SORAINEN & PARTNERS

Jolita Meškelytė MINISTRY OF JUSTICE

Tautginas Mickevicius MINISTRY OF JUSTICE

Bronislovas Mikūta STATE ENTERPRISE CENTRE OF REGISTERS

Donata Montvydaitė LAW FIRM ELLEX VALIUNAS IR PARTNERIAI, MEMBER OF LEX MUNDI

Nerijus Nedzinskas PWC LITHUANIA

Michail Parchimovič MOTIEKA & AUDZEVIČIUS

Algirdas Pekšys LAW FIRM SORAINEN & PARTNERS

Šarūnė Prankonytė PRIMUS ATTORNEYS-AT-LAW

Justina Rakauskaitė GLIMSTEDT

Marius Rindinas D. ZABIELA, M. RINDINAS AND S. GRIGAS LAW FIRM ZRG

Greta Roguckytė TARK GRUNTE SUTKIENE

Vytautas Sabalys LAW FIRM SORAINEN & PARTNERS Svajone Saltauskiene VILNIUS CITY 29TH NOTARY'S OFFICE

Simona Šarkauskaitė D. ZABIELA, M. RINDINAS AND S. GRIGAS LAW FIRM ZRG

Arvydas Sedekerskis LITHUANIAN ELECTRIC ENERGY ASSOCIATION

Aušra Sičiūnienė

VILNIUS CITY MUNICIPALITY
Donatas Šliora

TARK GRUNTE SUTKIENE Agneska Stanulevic PWC LITHUANIA

Gintarė Stonienė

Marius Stračkaitis LITHUANIAN CHAMBER OF NOTARIES

leva Tarailiene STATE ENTERPRISE CENTRE OF REGISTERS

Monika Tukačiauskaitė

LAW FIRM SORAINEN

8. DARTNERS

Daiva Ušinskaitė-Filonovienė TARK GRUNTE SUTKIENE

Vygantas Vaitkus NATIONAL COMMISSION FOR ENERGY CONTROL AND PRICES

Vilija Vaitkutė Pavan VALIUNAS ELLEX

Adrijus Vegys

BANK OF LITHUANIA

Aanietė Venckiene

LAW FIRM SORAINEN & PARTNERS

Darius Zabiela D. ZABIELA, M. RINDINAS AND S. GRIGAS LAW FIRM ZRG

Ernesta Žiogienė PRIMUS ATTORNEYS-AT-LAW

Povilas Žukauskas LAW FIRM ELLEX VALIUNAS IR PARTNERIAI, MEMBER OF LEX MUNDI

Audrius Žvybas

LUXEMBOURG

Tom Baumert CHAMBER OF COMMERCE OF THE GRAND-DUCHY OF LUXEMBOURG

Louis Berns
ARENDT & MEDERNACH SA

Sébastien Binard ARENDT & MEDERNACH SA

Eleonora Broman LOYENS & LOEFF LUXEMBOURG SARL Christel Dumont

Catherine Dupont
PWC LUXEMBOURG

DENTONS

Gérard Eischen CHAMBER OF COMMERCE OF THE GRAND-DUCHY OF LUXEMBOURG

Thomas Feider

ADMINISTRATION DE
L'ENREGISTREMENT ET
DES DOMAINES

Margherita Gentili DENTONS Peggy Goossens PIERRE THIELEN AVOCATS

Andreas Heinzmann GSK STOCKMANN + KOLLEGEN

Véronique Hoffeld LOYENS & LOEFF LUXEMBOURG SARL

Chantal Keereman BONN & SCHMITT

François Kremer ARENDT & MEDERNACH SA

Paul Lanois

Florence Lhyvernay OPF PARTNERS

Tom Loesch

LAW FIRM LOESCH

Evelyne Lordong

ARENDT & MEDERNACH SA

Laurent Lucius CHAMBER OF COMMERCE OF THE GRAND-DUCHY OF LUXEMBOURG

Hawa Mahamoud

GSK STOCKMANN + KOLLEGEN

Jeannot Medinger CREOS LUXEMBOURG SA

Philipp Metzschke
ARENDT & MEDERNACH SA

Marco Peters
CREOS LUXEMBOURG SA

Wim Piot PWC LUXEMBOURG

Elisa Ragazzoni PAUL WURTH GEPROLUX SA

Judith Raijmakers LOYENS & LOEFF LUXEMBOURG SARL

Jean-Luc Schaus
DECKER BRAUN AVOCATS

Roger Schintgen
PAUL WURTH GEPROLUX SA

Phillipe Schmit

ARENDT & MEDERNACH SA

Alex Schmitt
BONN & SCHMITT

Valerio Scollo GSK STOCKMANN + KOLLEGEN

Marielle Stevenot MNKS LAW FIRM Massimo Trifilio PWC LUXEMBOURG

Davide Visin PWC LUXEMBOURG

Candice Wiser

BONN & SCHMITT MACEDONIA: FYR

Igor Aleksandrovski APOSTOLSKA & ALEKSANDROVSKI

Ljubinka Andonovska CENTRAL REGISTRY OF THE REPUBLIC OF MACEDONIA

Natasha Andreeva NATIONAL BANK OF THE REPUBLIC OF MACEDONIA

Zlatko Antevski LAWYERS ANTEVSKI

Dina Apostolova EMIL MIFTARI LAW OFFICE

Dina Apostolovska EMIL MIFTARI LAW OFFICE Maja Atanasova GEORGI DIMITROV ATTORNEYS Dragan Blažev TIMELPROJECT ENGINEERING

Vladimir Bocevski CAKMAKOVA ADVOCATES

Jela Boskovic Ognjanoska LAWELL ATTORNEYS

Ljupco Cvetkovski DDK ATTORNEYS-AT-LAW

Dragan Dameski

DDK ATTORNEYS-AT-LAW

Irene Dimitrieviki

CAKMAKOVA ADVOCATES

Elena Dimova CAKMAKOVA ADVOCATES

Ana Georgievska

DIMA FORWARDERS

Dimche Georgievski

DIMA FORWARDERS
Boian Gerovski

IKRP ROKAS & PARTNERS

Katarina Ginoska GEORGI DIMITROV ATTORNEYS

Marijana Gjoreska CENTRAL REGISTRY OF THE REPUBLIC OF MACEDONIA

Angelina Gogusevska TITANIJA DOOEL – SKOPJE

Verica Hadzi Vasileva-Markovska AAG - ANALYSIS AND ADVISORY GROUP

Ana Hadzieva-Angelovska DDK ATTORNEYS-AT-LAW

Aleksandar Ickovski

Maja Jakimovska THE LAW OFFICE OF MAJA JAKIMOVSKA

Aneta Jovanoska Trajanovska LAWYERS ANTEVSKI

Emilija Kelesoska Sholjakovska DDK ATTORNEYS-AT-LAW

Risto Kitev MEPOS OPERATIVA LTD.

Zlatko T. Kolevski KOLEVSKI LAW OFFICE

Stanko Korunoski CENTRAL REGISTRY OF THE REPUBLIC OF MACEDONIA

Vladimir Kostoski APOSTOLSKA & ALEKSANDROVSKI

Andrea Lazarevska GEORGI DIMITROV ATTORNEYS

Ivana Lekic PWC MACEDONIA

Georgi Markov PWC MACEDONIA

Emil Miftari EMIL MIFTARI LAW OFFICE

Vlatko Mihailov

Petra Mihajlovska CAKMAKOVA ADVOCATES

Oliver Mirchevski EVN MACEDONIA

Irena Mitkovska LAWYERS ANTEVSKI

Biljana Mladenovska Dimitrova LAWYERS ANTEVSKI

Martin Monevski MONEVSKI LAW FIRM Vojdan Monevski MONEVSKI LAW FIRM

Svetlana Neceva LAW OFFICE PEPELJUGOSKI

Ilija Nedelkoski CAKMAKOVA ADVOCATES

Elena Nikodinovska EMIL MIFTARI LAW OFFICE

Marina Nikoloska
CAKMAKOVA ADVOCATES

Martin Odzaklieski MINISTRY OF TRANSPORT AND COMMUNICATIONS

Bojana Paneva LAW FIRM TRPENOSKI

Aleksandar Penovski LAW FIRM TRPENOSKI

Ana Pepeljugoska LAW OFFICE PEPELJUGOSKI

Valentin Pepeljugoski LAW OFFICE PEPELJUGOSKI

Iva Petrovska CAKMAKOVA ADVOCATES

Andrea Popovski CENTRAL REGISTRY OF THE REPUBLIC OF MACEDONIA

Sonja Risteska ANALYTICA MK

Ljubica Ruben MENS LEGIS LAW FIRM

Sasho Saltirovski EVN MACEDONIA Radovan Sanclic LAW FIRM TRPENOSKI

Lidija Sarafimova-Danevska NATIONAL BANK OF THE REPUBLIC OF MACEDONIA

Simonida Shosholceva-Giannitsakis IKRP ROKAS & PARTNERS

Djino Skrijelj VICTORIA SPED D.O.O. SKOPJE

Sonja Stojcevska CAKMAKOVA ADVOCATES

Blagoj Stojevski EVN MACEDONIA

Ana Stojilovska ANALYTICA MK

Dragica Tasevska NATIONAL BANK OF THE REPUBLIC OF MACEDONIA

Paul Tobin PWC BULGARIA

Elena Todorovska LAWELL ATTORNEYS

Toni Trajanov MACEDONIAN CREDIT BUREAU AD SKOPJE

Dragan Trajkovski

Svetlana Trendova APOSTOLSKA & ALEKSANDROVSKI

Stefan Trost EVN MACEDONIA

Natasha Trpenoska Trenchevska LAW FIRM TRPENOSKI

Slavce Trpeski AGENCY FOR REAL ESTATE CADASTRE

Vladimir Vasilevski BETASPED D.O.O. Ivana Velkovska PWC MACEDONIA

Tome Velkovski AAG - ANALYSIS AND ADVISORY GROUP

Sladjana Zafirova TIVA-AS D.O.O.E.L. -VALANDOVO

Dragisa Zlatkovski

MADAGASCAR

JOHN W. FFOOKS & CO

Natacha Adrianjakamanarivo CABINET MAZARS FIVOARANA

Liva Harisoa Andriamahady MADAGASCAR LAW OFFICES

Laura Andriamanjato SMR & HR ASSOCIATES SA

Eric Robson Andriamihaja ECONOMIC DEVELOPMENT BOARD OF MADAGASCAR

Tsiry Andriamisamanana

Aimée Andrianasolo OFFICE DE REGULATION ÉLECTRICITÉ (ORE)

Lalaina Andrianina Rakotonaivo LEXEL JURIDIQUE & FISCAL

Andry Andriantsilavo OFFICE DE REGULATION ÉLECTRICITÉ (ORE)

Cedric Catheline
BUREAU DE LIAISON SGS

Frédéric Christophe Ranjatoely LEXEL JURIDIQUE & FISCAL

Eric Diore De Perigny

Yves Duchateau BOLLORÉ AFRICA LOGISTICS MADAGASCAR

Raphaël Jakoba MADAGASCAR CONSEIL INTERNATIONAL

Hanna Keyserlingk CABINET HK JURIFISC

Jody Pruvot CABINET HK JURIFISC

Pascaline R. Rabearisoa DELTA AUDIT DELOITTE

Mirado Ambininjara Rabearintsoa MADAGASCAR LAW OFFICES

Rija Rabeharisoa CABINET MAZARS FIVOARANA

Ketakandriana Rabemananjara OFFICE DE REGULATION ÉLECTRICITÉ (ORE)

Sahondra Rabenarivo
MADAGASCAR LAW OFFICES

Jeannot Julien Padoue Rafanomezana ETUDE DE ME JEANNOT RAFANOMEZANA

Tahina Rajaona MADAGASCAR LAW OFFICES

Pierrette Rajaonarisoa BOLLORÉ AFRICA LOGISTICS MADAGASCAR

Jean Sylvio Rajaonson ETUDE ME. RAJAONSON

Fetrahanta Sylviane Rakotomanana PRICEWATERHOUSECOOPERS TAX & LEGAL MADAGASCAR -PWC MADAGASCAR Corinne Holy Rakotoniaina PRICEWATERHOUSECOOPERS TAX & LEGAL MADAGASCAR -PWC MADAGASCAR

Hery Rakotonindrainy OFFICE DE REGULATION ÉLECTRICITÉ (ORE)

Fidèle Armand Rakotonirina CABINET MAZARS FIVOARANA

Harotsilavo Rakotoson SMR & HR ASSOCIATES SA

Lanto Tiana Ralison PRICEWATERHOUSECOOPERS TAX & LEGAL MADAGASCAR -PWC MADAGASCAR

Handry Orlando Ramananarivo ARTCHIC MADAGASCAR

Andriamahafaly Ramanantsoa MINISTÈRE DE L'EQUIPEMENT, DES PROJETS PRÉSIDENTIELS ET DE L'AMÉNAGEMENT DU TERRITOIRE

Aviva Ramanitra LEXEL JURIDIQUE & FISCAL

Roland Ramarijaona DELTA AUDIT DELOITTE

Laingo Ramarimbahoaka MADAGASCAR CONSEIL INTERNATIONAI

Tsiry Ramiadanarivelo

William Randrianarivelo PRICEWATERHOUSECOOPERS TAX & LEGAL MADAGASCAR -PWC MADAGASCAR

Felanasoa Randrianjafy
MINISTÈRE DE LA JUSTICE

Oméga Rasetanarimalala MINISTÈRE DE L'EQUIPEMENT, DES PROJETS PRÉSIDENTIELS ET DE L'AMÉNAGEMENT DU TERRITOIRE

Sylvia Rasoarilala BANKY FOIBEN'I MADAGASIKARA / BANQUE CENTRALE DE MADAGASCAR

Sahondra Rasoarisoa DELTA AUDIT DELOITTE

Henintsoa Ratiarison MADAGASCAR LAW OFFICES

Michael Ratrimo MADAGASCAR INTERNATIONAL CONTAINER TERMINAL SERVICES LTD.

Mahery Ratsimandresy PRIME LEX

Rotsy Ratsimbarison MADAGASCAR CONSEIL INTERNATIONAL

Théodore Raveloarison

JARY - BUREAU D'ÉTUDES

ARCHITECTURE INGÉNIERIE

Princy Raveloharison
PRICEWATERHOUSECOOPERS
TAX & LEGAL MADAGASCAR PWC MADAGASCAR

Andriamisa Ravelomanana PRICEWATERHOUSECOOPERS TAX & LEGAL MADAGASCAR -PWC MADAGASCAR

Landy Raveloson
CABINET HK JURIFISC

Jean Marcel Razafimahenina DELTA AUDIT DELOITTE

Chantal Razafinarivo
CABINET RAZAFINARIVO

Parson Harivel Razafindrainibe ETUDE RAZAFINDRAINIBE / RAVOAJANAHARY

Lisiniaina Razafindrakoto BUREAU DE LIAISON SGS

Olivier Ribot LEXEL JURIDIQUE & FISCAL

Louis Sagot CABINET D'AVOCAT LOUIS SAGOT

MALAWI

Everson Bandawe ALLIANCE FREIGHT SERVICES LIMITED

Andrew Chimpololo UNIVERSITY OF MALAWI (POLYTECHNIC COLLEGE)

Runcain Chimwala CONTINENTAL FREIGHT AGENCY LIMITED

Richard Chinawa
OCEAN AIR FREIGHT SERVICES

Ricky Chingota SAVJANI & CO.

Maryann Chitseko

Gautoni D. Kainja KAINJA & DZONZI

Innocent Kalua D&A ATTORNEYS Griffin Kamanga

SPINE CARGO CO.

Cyprian Kambili

Dannie J. Kamwaza KAMWAZA DESIGN PARTNERSHIP

Frank Edgar Kapanda SUPREME COURT OF APPEAL

Alfred Kaponda ESCOM

Mavbuto Kasote KAMWAZA DESIGN PARTNERSHIP

Alfred Majamanda
MBENDERA & NKHONO
ASSOCIATES

James Masumbu TEMBENU, MASUMBU & CO.

Noel Misanjo SAVJANI & CO.

Vyamala Aggriel Moyo
PWC MALAWI

Misheck Msiska EY

WILSON & MORGAN

Charles Mvula

DUMA ELECTRICS LTD.
CONTROL SYSTEMS AND

Arthur Alick Msowoya

ENERGY MANAGEMENT
Matthews Mwadzangati
BLANTYRE CITY COUNCIL

Mtchuka Mwale
NICHOLLS & BROOKES

Patricia Mwase CREDIT DATA CREDIT REFERENCE BUREAU LTD.

Yusuf Nthenda CHIDOTHE, CHIDOTHE & COMPANY

Grant Nyirongo ELEMECH DESIGNS Reena Purshtam

Donns Shawa

RD CONSULTANTS

MALAYSIA

BANK NEGARA MALAYSIA

RURSA MALAYSIA

INLAND REVENUE BOARD OF MALAYSIA

PLATINUM TAX CONSULTANTS SDN BHD

WORLDGATE EXPRESS SERVICES SDN BHD

Aniza Abd Manaf CREDIT BUREAU MALAYSIA SDN BHD

Azura Abd Rahman LAND & MINES OFFICE

Nor Azimah Abdul Aziz COMPANIES COMMISSION

Idayu Abdul Rahim COMPANIES COMMISSION

Sonia Abraham AZMAN, DAVIDSON & CO.

Wilfred Abraham

ZUL RAFIQUE & PARTNERS,
ADVOCATE & SOLICITORS

Wan Nur Ain Nabilah

Muhammad Arif Harinder TITIMAS LOGISTICS SDN BHD

Nur Sajati Binti Asan Mohamed AZMI & ASSOCIATES

Wan Amir Azlan
AZMI & ASSOCIATES

Shamsuddin Bardan MALAYSIAN EMPLOYERS FEDERATION

Mohd Nawawi bin Hj Said Abdullah

TENAGA NASIONAL BERHAD
Ahmad Fuad bin Md Kasim

Ahmad Fuad bin Md Kasim TENAGA NASIONAL BERHAD

Che Adnan Bin Mohamad NADI CONSULT ERA SDN BHD

Tahir bin Mohd Deni TENAGA NASIONAL BERHAD

YM Tengku Rohana Binti Tengku Nawawi LAND & MINES OFFICE

KC Chan FREIGHT TRANSPORT NETWORK SDN BHD

Hong Yun Chang TAY & PARTNERS

Lee Cheng Keat
PERUNDING MEKTRIK SDN BHD

Chow Keng Chin INDRA GANDHI & CO.

Eric Chin CTOS DATA SYSTEMS SDN BHD

Jacky Choi JEFF LEONG, POON & WONG

Jack Chor

CHRISTOPHER LEE & CO.
Melinda Marie D'Angelus

AZMI & ASSOCIATES

Ruzaida Daud

ENERGY COMMISSION

Indra Gandhi INDRA GANDHI & CO. Puan Morhaniza Hamir MALAYSIA PRODUCTIVITY CORPORATION

Khalid Hashim

AZMI & ASSOCIATES

Noor Hassan

MALAYSIA PRODUCTIVITY

CORPORATION

Andrew Heng FERRIER HODGSON MH SDN BHD

Abdul Hafiz Bin Hidzir TENAGA NASIONAL BERHAD

Wong Hin Loong AZMAN, DAVIDSON & CO.

Ang Seng Hing USHAMAS FORWARDING (M) SDN BHD

Wei En Hoong
TAY & PARTNERS

Mohamad Ali Abdul Husain NORTH PORT (MALAYSIA) BHD

Dato' Dr. Sallehudin Ishak LAND & MINES OFFICE

Kumarakuru Jai FERRIER HODGSON MH SDN BHD

Abdul Azis Japri TENAGA NASIONAL BERHAD

Norhaiza Jemon
COMPANIES COMMISSION

Manfred Tee Jeok Renn SHEARN DELAMORE & CO.

Jamielyn Jimmy JEFF LEONG, POON & WONG

Dato' Dr. Ir. Andy K. H. Seo

Komathi P. Karuppanan AZMI & ASSOCIATES

Amos Kok JEFF LEONG, POON & WONG

LOH Kok Leong RUSSELL BEDFORD LC & COMPANY - MEMBER OF RUSSELL BEDFORD INTERNATIONAL

Christopher Lee

Cing-Cing Lee
AZMI & ASSOCIATES

Richard Lee JEFF LEONG, POON & WONG

Seen Yin Lee JEFF LEONG, POON & WONG

Jeff Leong JEFF LEONG, POON & WONG

Alex Lian
JEFF LEONG, POON & WONG

Koon Huan Lim SKRINE, MEMBER OF LEX MUNDI

San Peen Lim PWC MALAYSIA

Lim Litt FERRIER HODGSON

MH SDN BHD
Kin Sin Low

JEFF LEONG, POON & WONG Ahmad Lutfi Abdull Mutalip

AZMI & ASSOCIATES

Ir. Bashir Ahamed Maideen

NADI CONSULT ERA SDN BHD John Matthew CHRISTOPHER LEE & CO. Khairon Niza Md Akhir COMPANIES COMMISSION

Arvind Menon
RANHILL BERSEKUTU SDN BHD

Hasliana Mohamad TENAGA NASIONAL BERHAD

Hanani Hayati Mohd Adhan AZMI & ASSOCIATES

Azmi Mohd Ali
AZMI & ASSOCIATES

Nik Mohd Fadhil Bin Salleh FIRE AND RESCUE DEPARTMENT OF KUALA LUMPUR

Muzzamir Mohd Mydin AZMI & ASSOCIATES

Zuhaidi Mohd Shahari AZMI & ASSOCIATES

Rohaizad Mohd Yusof NORTH PORT (MALAYSIA) BHD

Mohd Yusoff Mokhzani Aris MALAYSIA PRODUCTIVITY CORPORATION

Marina Nathan
COMPANIES COMMISSION

Swee Kee Ng SHEARN DELAMORE & CO.

Noor Wahida Noordin MINISTRY OF INTERNATIONAL TRADE AND INDUSTRY

Allison Ong AZMAN, DAVIDSON & CO.

Hock An Ong

Tamilmaran A/L Palaniappan NORTH PORT (MALAYSIA) BHD

Kim Yong Pang FERRIER HODGSON MH SDN BHD

Tan Kar Peng KAMARUDDIN WEE & CO. ADVOCATES & SOLICITORS

Aurobindo Ponniah

Aminah Bt Abd Rahman MINISTRY OF URBAN WELLBEING, HOUSING AND LOCAL GOVERNMENT

Ahmad Ridha Abdul Razak ABRAZ ARKITECTS

Muzawipah Bt Md. Salim TENAGA NASIONAL BERHAD

Sugumar Saminathan MALAYSIA PRODUCTIVITY CORPORATION

Victor Saw Seng Kee PRICEWATERHOUSECOOPERS ADVISORY SERVICES SDN BHD

Zamzuri Selamat SYARIKAT BEKALAN AIR SELANGOR SDN BHD (SYABAS)

Fiona Sequerah CHRISTOPHER LEE & CO.

Jagdev Singh PWC MALAYSIA

Adeline Thor Sue Lyn RUSSELL BEDFORD LC & COMPANY - MEMBER OF RUSSELL BEDFORD INTERNATIONAL

Muhendaran Suppiah MUHENDARAN SRI

Esther Tan
ZUL RAFIQUE & PARTNERS,
ADVOCATE & SOLICITORS

Shu Shuen Tan
ZUL RAFIQUE & PARTNERS,
ADVOCATE & SOLICITORS

Raphael Tay
CHOOI & COMPANY

Hemant Thakore RANHILL BERSEKUTU SDN BHD

Kenneth Tiong THE ASSOCIATED CHINESE CHAMBERS OF COMMERCE AND INDUSTRY OF MALAYSIA (ACCCIM)

Vijayakumar Varutharaju TENAGA NASIONAL BERHAD

Siti Wahida Binti Sheikh Hussien CREDIT BUREAU MALAYSIA SDN BHD

Anne Wai Yee Wong

JEFF LEONG, POON & WONG

Wan Rosmawati Wan Ibrahim MALAYAN BANKING BERHAD

Chee Lin Wong SKRINE, MEMBER OF LEX MUNDI

Keat Ching Wong

ZUL RAFIQUE & PARTNERS,

ADVOCATE & SOLICITORS

Yeoh Keng Yao TITIMAS LOGISTICS SDN BHD

Khairani M. Yusof MALAYSIA PRODUCTIVITY CORPORATION

MALDIVES

AVANT-GARDE LAWYERS

BANK OF MALDIVES PLC

Samih Adam MALDIVES MONETARY AUTHORITY

Junaina Ahmed SHAH, HUSSAIN & CO. BARRISTERS & ATTORNEYS

Mohamed Ahsan ARCHENG STUDIO

Mohamed Shahdy Anwar SUOOD ANWAR & CO. -ATTORNEYS-AT-LAW

Jatindra Bhattray PWC MALDIVES

Asma Chan-Rahim SHAH, HUSSAIN & CO. BARRISTERS & ATTORNEYS

Fazleena Fakir MALDIVES MONETARY AUTHORITY

Aishath Haifa SHAH, HUSSAIN & CO. BARRISTERS & ATTORNEYS

Mohamed Hameed
ANTRAC HOLDING PVT. LTD.

Ameelia Hussain
MALDIVES MONETARY
AUTHORITY

Abdul Rasheed Ibrahim CUSTOMS SERVICE

Ishan Ibrahim

ASIA FORWARDING PVT. LTD.

Yameen Ibrahim SUOOD ANWAR & CO. -ATTORNEYS-AT-LAW

Savithri Karunaratne

Prasanta Misra PWC MALDIVES Mohamed Munavvar MUNAVVAR & ASSOCIATES I AW FIRM

Ahmed Murad
MAZLAN & MURAD
LAW ASSOCIATES

Ismail Nashid MALDIVES CUSTOMS SERVICE

Hassan Raaif Mohamed MALDIVES MONETARY AUTHORITY

Sulakshan Ramanan

Sumeera Rodrigo

Ahmed Saif

Shuaib M. Shah SHAH, HUSSAIN & CO. BARRISTERS & ATTORNEYS

Mizna Shareef SHAH, HUSSAIN & CO. BARRISTERS & ATTORNEYS

Manal Shihab SUOOD ANWAR & CO. -ATTORNEYS-AT-LAW

Fathimath Sodhaf
MALDIVES CUSTOMS SERVICE

Sumudu Wijesundara

Lubna Zahir Hussain THE LAW COMMISSION OF THE MALDIVES

MALI

RCFAO

CREDITINEO VOI O

Assadeck Allasane DIRECTION GÉNÉRALE DES DOLIANES

Oumar Bane
JURIFIS CONSULT

Mariam Bocoum

Mahamane I. Cisse CABINET LEXIS CONSEILS

Boubacar Coulibaly MATRANS Sekou Dembele ETUDE MAÎTRE

SEKOU DEMBELE
Fatoumata D. Diarra
AFRICAN LEGAL & TAX

MAII (ALT-MAII)

Mamadou Diarra CABINET JURI-PARTNER

Mariama Doumbia MATRANS Abdoulaye Fofana

MATRANS
Baba Haidara
ETUDE GAOUSSOU HAIDARA

Gaoussou Haîdara ETUDE GAOUSSOU HAIDARA

Mamadou Ismaïla Konate

Abdoul Karim Samba Timbo Konaté AGENCE D'ARCHITECTURE

Gaoussou A.G. Konaté AGENCE D'ARCHITECTURE CADET

Mohamadi Magassa ICON SARL

CADET

Celestin Maiga

Bérenger Y. Meuke JURIFIS CONSULT

Claudia Randrianavory JOHN W. FFOOKS & CO.

Bourema Sagara
JURIFIS CONSULT

Alassane T. Sangaré NOTARY

Oumar Sanogo DIRECTION DE L'INSPECTION DU TRAVAIL

Djibril Semega CABINET SEAG CONSEIL

Mamadou Moustapha Sow CABINET SOW & ASSOCIÉS

Boubacar Thiam ASSOCIATION PROFESSIONNELLE DES BANQUES ET ETABLISSEMENT FINANCIERS DU MALI

Abdoulaye Toure CELLULE TECHNIQUE DES REFORMES ET DU CLIMAT DES AFFAIRES

Moctar Toure COMMISSION DE REGULATION DE L'ELECTRICITE ET DE L'EAU

Imirane A. Touré DIRECTION NATIONALE DE L'URBANISME ET DE L'HABITAT

Lasseni Touré ETUDE GAOUSSOU HAIDARA

Alassane Traoré ICON SARL

MALTA

CENTRAL BANK OF MALTA

Shawn Agius INLAND REVENUE DEPARTMENT

Matthew Attard

GANADO ADVOCATES

Nicole Attard GVZH ADVOCATES

Mark Attard Montalto MINISTRY OF JUSTICE

Anthony Azzopardi DEPARTMENT OF INDUSTRIAL AND EMPLOYMENT RELATIONS

Kevan Azzopardi MALTA FINANCIAL SERVICES AUTHORITY (MFSA)

Leonard Bonello
GANADO ADVOCATES

Amanda Bonnci GVZH ADVOCATES

Christopher Borg ENEMALTA PLC

Kris Borg DR. KRIS BORG & ASSOCIATES - ADVOCATES

Mario Raymond Borg INLAND REVENUE DEPARTMENT

Martina Borg Steven GVZH ADVOCATES

Karl Briffa GVZH ADVOCATES

Josianne Brimmer FENECH & FENECH ADVOCATES

Joseph Buhagiar MALTA ENTERPRISE

Jeanelle Cachia GVZH ADVOCATES Katia Cachia GVZH ADVOCATES

Simon Camilleri

Joseph Caruana MALTA FINANCIAL SERVICES AUTHORITY (MFSA)

Laragh Cassar CAMILLERI CASSAR ADVOCATES

Kyle DeBattista CAMILLERI PREZIOSI

David Felice ARCHITECTURE PROJECT

Neville Gatt PWC MALTA

Steve Gingell PWC MALTA

Sandro Grech SG MALTA LIMITED -CORRESPONDENT OF RUSSELL BEDFORD INTERNATIONAL

Karl Grech Orr GANADO ADVOCATES

Roberta Gulic Hammett PWC MALTA

Kurt Hyzler GVZH ADVOCATES

Consuelo Marzi GANADO ADVOCATES

Michael Mifsud IDENTITY MALTA AGENCY

Henri Mizzi CAMILLERI PREZIOSI

John Paris CREDITINFO

Jonathan Scerri ENEMALTA PLC

Jude Schembri PWC MALTA

lan Stafrace IAN STAFRACE LEGAL

Pierre Theuma MALTA ENTERPRISE

Dimitris Tsoukalas W.J. PARNIS ENGLAND

Andrei Vella CAMILLERI PREZIOSI

Luca Vella GVZH ADVOCATES

Simone Vella Lenicker

ARCHITECTURE PROJECT

Quentin Zahra EUROFREIGHT

Andrew J. Zammit GVZH ADVOCATES

MARSHALL ISLANDS

BANK OF MARSHALL ISLANDS

MARSHALLS ENERGY COMPANY

Helkena Anni MARSHALL ISLANDS REGISTRY

Kenneth Barden ATTORNEY-AT-LAW

Tune Carlos PACIFIC INTERNATIONAL, INC.

Raquel De Leon MARSHALL ISLANDS SOCIAL SECURITY ADMINISTRATION

Kenneth Gideon PII SHIPPING Avelino R. Gimao Jr. MARSHALL ISLANDS SOCIAL SECURITY ADMINISTRATION

Richard W. Hamlin OKNEY & HAMLIN

Don Hess COLLEGE OF THE MARSHALL ISLANDS

Jerry Kramer
PACIFIC INTERNATIONAL, INC.

Lani Milne
ENVIRONMENTAL PROTECTION
AGENCY - MARSHALL ISLANDS

Philip A. Okney LAW OFFICE OF PHILIP A. OKNEY

Steve Philip CHAMBER OF COMMERCE

Dennis James Reeder REEDER & SIMPSON

Michael Slinger CHAMBER OF COMMERCE

David M. Strauss

MAURITANIA

Mohamed Abdallahi Bellil

Wane Abdelaziz CHAMBRE DE COMMERCE, D'INDUSTRIE ET D'AGRICULTURE DE MAURITANIE

Sid'Ahmed Abeidna SOGECO MAURITANIA

Jemal Abde Nasser Ahmed DIRECTION GÉNÉRALE DES DOUANES

Kane Aly GUICHET UNIQUE MAURITANIA

Mohamed Lemine Ould Babiye BANQUE CENTRALE
DE MALIRITANIE

Dieng Adama Boubou BANQUE CENTRALE DE MAURITANIE

Mohamed Marouf Bousbe

Moulaye Ahmed Boussabou BANQUE CENTRALE DE MAURITANIE

Mohamed Cheikh Abdallah AFACOR - AUDIT FINANCE ASSISTANCE COMPTABLE ORGANISATION SARL

Brahim Ebety

Moulaye El Hassen Kamara SOCERE LAMBERT SOMEC MAURITANIE (SLSM)

Fadel Elaoune MINISTÈRE DES AFFAIRES ECONOMIQUES ET DU DÉVELOPPEMENT

Boumiya Hamoud

Cheikhany Jules CHEIKHANY JULES LAW OFFICE

Oumar Sada Kelly ASSURIM CONSULTING

Mohamed Koum Maloum BETEM INGENIERIES DE L'ENERGIE ET DE L'EAU

Mohamed Lemine O/Bah

Mohamed Lemine Selmane MINISTÈRE DES AFFAIRES ECONOMIQUES ET DU DÉVELOPPEMENT Mohamed Salem Mah TRIBUNAL DE COMMERCE DE NOUAKCHOTT

Moustapha Maouloud GUICHET UNIQUE MAURITANIA

Bah Elbar M'beirik CHAMBRE COMMERCIALE AUPRÈS DE LA COUR D'APPEL DE NOUAKCHOTT

Abdou M'Bodj

Ould Med Yahya DIRECTION GÉNÉRALE DES DOMAINES ET DU PATRIMOINE DE L'ÉTAT

Mazar Mohamed Mahmoud Hmettou SOCIÉTÉ MAURITANIENNE D'ELECTRICITÉ (SOMELEC)

Ahmed Salem Mohamed Vall DIRECTION GÉNÉRALE DES IMPÔTS

Layti Ndiaye SOGECO MAURITANIA

Mine Ould Abdoullah

CABINET D'AVOCAT

OULD ARDOULLAH

Ishagh Ould Ahmed Miské CABINET ISHAGH MISKE

Moustapha Ould Bilal TRIBUNAL DE COMMERCE DE NOUAKCHOTT

M'Hamed Ould Bouboutt MINISTÈRE DES AFFAIRES ECONOMIQUES ET DU DÉVELOPPEMENT

Abdellahi Ould Charrouck ATELIER ARCHITECTURE ET DESIGN

Hassena Ould Ely PORT AUTONOME DE NOUAKCHOTT Ahmed Ould Radhi

BANQUE CENTRALE
DE MAURITANIE
Haimoud Ould Ramdan

MINISTÈRE DE LA JUSTICE Mohamed Elmokhtar Roueiha

BUREAU CAUPID
Aliou Sall
ETUDE ME ALIOU

SALL & ASSOCIÉS
Sophie Teffahi
PORT AUTONOME DE

Mohamed Yarguett

MINISTÈRE DU PÉTROLE, DE
L'ENERGIE ET DES MINES

MAURITIUS

NOUAKCHOTT

SUPREME COURT

Daygarasen Amoomoogum MAURITIUS CHAMBER OF COMMERCE AND INDUSTRY

Wasoudeo Balloo KPMG

Keshav Beeharry
MCB GROUP LIMITED

Khoushwant Bheem Singh NOTARY

Valerie Bisasur BLC CHAMBERS

Urmila Boolell BANYMANDHUB BOOLELL CHAMBERS Satyajit Bundhoo BANYMANDHUB BOOLELL CHAMBERS

Adele Catherine ENSAFRICA (MAURITIUS)

Bernard Chan Sing MAURITIUS NETWORK SERVICES LTD.

D.P. Chinien
REGISTRAR OF COMPANIES
AND BUSINESSES,
CORPORATE AND BUSINESS
REGISTRATION DEPARTMENT

Stephanie Chong Mei Lin Ah Tow MCB GROUP LIMITED

Jenifer Chung PWC MAURITIUS

Jessen Coolen MCB GROUP LIMITED

Asmaa Coowar PWC MAURITIUS

Amritraj Dassyne CHAMBERS OF NOTARIES OF MAURITIUS

Veda Dawoonauth
EVERSHEDS SUTHERLAND
(MAURITIUS)

Martine de Fleuriot de la Colinière ENSAFRICA (MALIRITILIS)

A. Delbar CUSTOMS HOUSE BROKERS ASSOCIATION

Carolyn Desvaux de Marigny ENSAFRICA (MAURITIUS)

Shalinee Dreepaul-Halkhoree JURISTCONSULT CHAMBERS

Amil Emandin ASSOCIATION PROFESSIONNELLE DES TRANSITAIRES

EVERSHEDS SUTHERLAND (MAURITIUS)
J. Gilbert Gnany

MCB GROUP LIMITED
Tilotma Gobin Jhurry
BANK OF MAURITIUS

Chavi Gonpot

Yannick Fok

Yandraduth Googoolye
BANK OF MAURITIUS

Moorari Gujadhur MADUN GUJADHUR CHAMBERS

Gopaul Gupta VELOGIC LTD.

Arvin Halkhoree JURISTCONSULT CHAMBERS

Arzeenah Hassunally PWC MAURITIUS

Rubishwur Hemoo MINISTRY OF LOCAL GOVERNMENT AND OUTER ISLANDS

Nooreena Hosany MINISTRY OF LOCAL GOVERNMENT AND OUTER ISLANDS

Deoyani Hurrynag

Navin Jowaheer WASTEWATER MANAGEMENT AUTHORITY Nishi Kichenin

Thierry Koenig ENSAFRICA (MAURITIUS)

Anthony Leung Shing PWC MAURITIUS

Jayram Luximon
CENTRAL ELECTRICITY BOARD

Malcolm Moller

Bala Moonsamy

CMT INTERNATIONAL LTD.

Ramdas Mootanah ARCHITECTURE & DESIGN LTD.

Manisha Mootoocurpen BANYMANDHUB BOOLELL CHAMBERS

Ashwin Mudhoo
JURISTCONSULT CHAMBERS

Loganayagan Munian ARTISCO INTERNATIONAL

Khemila Narraidoo
JURISTCONSULT CHAMBERS

Nicholas Ng EVERSHEDS SUTHERLAND (MAURITIUS)

Daniel Ng Cheong Hin MAURITIUS CARGO COMMUNITY SERVICES LTD.

Stéphanie Odayen JURISTCONSULT CHAMBERS

Nawsheen Oozeer BOARD OF INVESTMENT (MAURITIUS)

Cristelle Parsooramen BANYMANDHUB BOOLELL CHAMBERS

Elsie Rasolohery Pascal ENSAFRICA (MAURITIUS)

Hasanali Pirbhai

MADUN GUJADHUR

CHAMBERS
Varuna Punchoo
NOTARY

Iqbal Rajahbalee BLC CHAMBERS

Lilowtee Rajmun MAURITIUS EXPORT ASSOCIATION

Vivekanand Ramburun CUSTOMS AND EXCISE DEPARTMENT

Dhanraj Ramdin
MAURITIUS REVENUE

AUTHORITY
Jayshen Rammah
MERITS CONSULTING

ENGINEERS LTD.
Annabelle Ribet
JURISTCONSULT CHAMBERS

Nicolas Richard

JURISTCONSULT CHAMBERS

André Robert

BLC ROBERT & ASSOCIATES
Purmessur Sarwansingh

MINISTRY OF LOCAL GOVERNMENT AND OUTER ISLANDS

Hurrydeo Seebchurrun CENTRAL ELECTRICITY BOARD

Geetanjali Seewoosurrun
CENTRAL ELECTRICITY BOARD

Gilbert Seeyave BDO FINANCIAL SERVICES LTD. Steven Sarangavany Sengayen STEVEN & ASSOCIATES I AW FIRM

Bhavish Sewraz

JURISTCONSULT CHAMBERS

Deviantee Sobarun REGISTRAR GENERAL

Menzie Sunglee CENTRAL ELECTRICITY BOARD

Dhanesswurnath Vikash Thakoor BANK OF MAURITIUS

Muhammad R.C. Uteem UTEEM CHAMBERS

Amy Vaulbert de Chantilly JURISTCONSULT CHAMBERS

Nashenta Vuddamalay Zindel ENSAFRICA (MAURITIUS)

Bobby Yerkiah

MEXICO

COMISIÓN REGULADORA DE ENERGÍA

INSTITUTO REGISTRAL Y CATASTRAL DEL ESTADO DE NUEVO LEÓN

NOTARÍA PÚBLICA 6.

SECRETARIAT OF LABOUR AND SOCIAL WELFARE

Andrea Melissa Alanís Ochoa PENA MOURET ABOGADOS SC

Jaime Alejandro Gutiérrez Vidal INSTITUTO FEDERAL DE ESPECIALISTAS DE CONCURSOS MERCANTILES

Federico Alvarez Gonzalez WHITE & CASE SC

Miguel Andrade Gómez ASOCIACIÓN MEXICANA DE AGENTES

Lesly Arellano
RIVADENEYRA, TREVINO
& DE CAMPO SC

Francisco Samuel Arias González NOTARY PUBLIC 28

Francisco Javier Arias Vazque

José Alejandro Astorga Hilbert INSTITUTO FEDERAL DE ESPECIALISTAS DE CONCURSOS MERCANTILES

Rodrigo Avendano WHITE & CASE SC

Maria Paulina Avendaño Verduzco GOODRICH, RIQUELME Y ASOCIADOS

Alberto Avila FEDERATION OF INTERAMERICAN CONSTRUCTION INDUSTRY (FIIC)

Elsa Regina Ayala Gómez SECRETARÍA DE ECONOMÍA, DIRECCIÓN GENERAL DE NORMATIVIDAD MERCANTIL (RUG)

Alfonso Azcona Anaya ZITYMERKA SA DE CV

Vanessa Barajas HUB LOGISTICS MEXICO

Jorge Barrero Stahl
SANTAMARINA Y STETA SC

Rodrigo Barros MINISTRY OF FINANCE

Hernando Becerra de Cima GONZALEZ CALVILLO SC

Luis Horacio Bortoni Vazquez SECRETARIA DE DESARROLLO URBANO (SEDUE) -SECRETARIAT FOR URBAN DEVELOPMENT AND ECOLOGY

Andrea Burgos Harfush CREEL, GARCÍA-CUÉLLAR, AIZA Y ENRIQUEZ SC

Gilberto Calderon GALAZ, YAMAZAKI, RUIZ URQUIZA SC, MEMBER OF DELOITTE TOUCHE TOHMATSU I IMITED

Adrian Martin Camacho Fernandez COMISIÓN FEDERAL DE ELECTRICIDAD

Enrique Camarena Dominguez MAQUEO, DE GARAY Y AGUILAR SC

Samuel Campos Leal GONZALEZ CALVILLO SC

Carlos Cano
PWC MEXICO

Jaime Cantú MULTITRASLADOS

Tomás Cantú González CANTU ESTRADA Y MARTINEZ (CEM ABOGADOS)

Carlos Carbajal J.A. TREVIÑO ABOGADOS SA DE CV

Fernando Antonio Cardenas Gonzalez NOTARY PUBLIC #44

Lisa Carral F. SANTAMARINA Y STETA SC

Pedro Carreon PWC MEXICO

María Casas López BAKER & MCKENZIE

Kathalina Chapa Peña CAF-SIAC CONTADORES

Carlos Chávez GALICIA ABOGADOS SC

Ernesto Chávez INTERCONTINENTAL NETWORK SERVICES

Carlos A. Chávez Pereda J.A. TREVIÑO ABOGADOS SA DE CV

Rodrigo Conesa RITCH MUELLER, HEATHER Y NICOLAU, SC

Bruno Cordova PWC MEXICO

Samanta Cornu Sandoval SECRETARIA DE DESARROLLO URBANO (SEDUE) -SECRETARIAT FOR URBAN DEVELOPMENT AND ECOLOGY

Nancy Mireya Coronado Perez DIRECCION DE PROTECCION CIVIL (CIVIL PROTECTION AGENCY)

Jose Covarrubias-Azuela SOLÓRZANO, CARVAJAL, GONZÁLEZ Y PÉREZ-CORREA SC

Juan Paulo Cruz de la Curz PODER JUDICIAL DEL ESTADO DE NUEVO LEÓN

David Cuellar PWC MEXICO Carlos De la Garza MARTINEZ, ALGABA, DE HARO, CURIEL Y GALVAN-DUQUE SC

Jorge de Presno BASHAM, RINGE Y CORREA, MEMBER OF IUS LABORIS

Franco Alberto Del Valle Prado DEL VALLE, PRADO Y FERNANDEZ. SC

Tracy Delgadillo Miranda J.A. TREVIÑO ABOGADOS SA DE CV

Julia Díaz MULTITRASLADOS

Carlos Diez Garcia GONZALEZ CALVILLO SC

Felipe Dominguez MOORE STEPHENS OROZCO MEDINA SC

Dolores Enriquez

David Escalante
KPMG CARDENAS DOSAL SC

Isaura Escobar DELEGACIÓN DE AZCAPOTZAI CO

Miguel Espitia
BUFETE INTERNACIONAL

Miguel Espitia
GLOBAL BUSINESS UNIVERSITY

Alfredo Falconer Orbe COMISION NACIONAL BANCARIA Y DE VALORES

Lucía Fernández GONZALEZ CALVILLO SC

Victor Fernandez Sanchez COMISIÓN FEDERAL DE ELECTRICIDAD

Pedro Flores
MOORE STEPHENS
OROZCO MEDINA SC
Julio Flores Luna

GOODRICH, RIQUELME Y ASOCIADOS Valente Fuentes Tello

MAQUEO, DE GARAY Y AGUILAR SC Manuel Galicia GALICIA AROGADOS SC

Maria Antonieta Galvan Carriles TRIBUNAL SUPERIOR DE JUSTICIA DEL LA

CIUDAD DE MÉXICO Mauricio Gamboa TRANSUNION DE MEXICO SA SIC

Brenda Garcia PWC MEXICO

Eduardo Garcia Fraschetto SÁNCHEZ DEVANNY ESEVERRI SC

Paulo Gabriel Garza González PODER JUDICIAL DEL ESTADO DE NUEVO LEÓN

Arturo Garza-Mátar SÁNCHEZ DEVANNY ESEVERRI SC

Jose Alberto Gonzalez

KPMG CARDENAS DOSAL SC

Pamela Gonzalez GONZALEZ CALVILLO SC Ricardo Gonzalez Orta GALAZ, YAMAZAKI, RUIZ URQUIZA SC, MEMBER OF DELOITTE TOUCHE TOHMATSU LIMITED

Antonio Gonzalez Rodriguez GALAZ, YAMAZAKI, RUIZ URQUIZA SC, MEMBER OF DELOITTE TOUCHE TOHMATSU LIMITED

Jose Gonzalez-Elizondo
BAKER & MCKENZIE

Alvaro Gonzalez-Schiaffino BASHAM, RINGE Y CORREA, MEMBER OF IUS LABORIS

James Graham

Sergio Granados

Adrian Guarneros SERVICIO DE ADMINISTRACIÓN TRIRI ITARIA

Antonio Guerra Gomez GUERRA GOMEZ, ABOGADOS

Mario Alberto Gutiérrez

Yves Hayaux-du-Tilly NADER, HAYAUX & GOEBEL

F. Abimael Hernández SOLÓRZANO, CARVAJAL, GONZÁLEZ Y PÉREZ-CORREA SC

Roberto Hernandez Garcia

David Hoyos de la Garza SÁNCHEZ DEVANNY ESEVERRI SC

Ricardo Ibarra SERVICIO DE ADMINISTRACIÓN

Ivan Imperial
KPMG CARDENAS DOSAL SC

María Concepción Isoard Viesca RITCH MUELLER, HEATHER Y NICOLAU, SC

TRIRI ITARIA

Jorge Jiménez RUSSELL BEDFORD MÉXICO - MEMBER OF RUSSELL BEDFORD INTERNATIONAL

Diana Juárez Martínez BAKER & MCKENZIE

Adrian Kohlmann KOVA INNOVACIÓN

Alfredo Kupfer Dominguez SÁNCHEZ DEVANNY ESEVERRI SC

Ricardo León-Santacruz SÁNCHEZ DEVANNY ESEVERRI SC

Luis Leyva Martinez COMISION NACIONAL BANCARIA Y DE VALORES

Carlos López Juárez GOODRICH, RIQUELME Y ASOCIADOS

Alfonso López Lajud SÁNCHEZ DEVANNY ESEVERRI SC

Rogelio Lopez-Velarde LOPEZ VELARDE, HEFTYE Y SORIA SC

Jose Antonio Lozada Capetillo TRIBUNAL SUPERIOR DE JUSTICIA DEL LA CIUDAD DE MÉXICO Arturo Lozano Guerrero CANTU ESTRADA Y MARTINEZ (CEM ABOGADOS)

Gerardo Maltos GRUPO SYS

Gabriel Manrique RUSSELL BEDFORD MÉXICO -MEMBER OF RUSSELL BEDFORD INTERNATIONAL

Esteban Maqueo Barnetche MAQUEO, DE GARAY Y AGUILAR SC

José Antonio Marquez González NOTARY PUBLIC #2

Renato Martínes Quezada EC LEGAL

Carlos Manuel Martinez

Gerardo Martínez RIVADENEYRA, TREVINO & DE CAMPO SC

Victor Hugo Núñez Martínez MEXICAN TAX ADMINISTRATION SERVICE (SAT)

Juan Sergio Alfonso Martínez González COMISIÓN FEDERAL DE ELECTRICIDAD

Ana Lilia Martínez Valdés SECRETARÍA DE ECONOMÍA -MINISTRY OF ECONOMY

Mariana Maxinez GALAZ, YAMAZAKI, RUIZ URQUIZA SC, MEMBER OF DELOITTE TOUCHE TOHMATSU I IMITED

Jose Alberto Miguel Perez SECRETARÍA DE ECONOMÍA, DIRECCIÓN GENERAL DE NORMATIVIDAD MERCANTIL (RUG)

Angel Humberto Montiel Trujano TRIBUNAL SUPERIOR DE JUSTICIA DEL LA

CIUDAD DE MÉXICO

Ignacio R. Morales Lechuga NOTARÍA 116

Daniel Moran GONZALEZ CALVILLO SC

Guillermo Moran GALAZ, YAMAZAKI, RUIZ URQUIZA SC, MEMBER OF DELOITTE TOUCHE TOHMATSU LIMITED

Emilio Rodriguez Muniz MEXICAN TAX ADMINISTRATION SERVICE (SAT)

Eloy F. Muñoz M. IMEYEL SOLUCIONES INTEGRALES SA DE CV

Juan Nájera NDA NAJERA DANIELI & ASOCS

Jorge Narváez Hasfura BAKER & MCKENZIE

Javier Luis Navarro Velasco BAKER & MCKENZIE

Mario Neave GALAZ, YAMAZAKI, RUIZ URQUIZA SC, MEMBER OF DELOITTE TOUCHE TOHMATSU I IMITED

Pablo Nosti Herrera MIRANDA & ESTAVILLO SC María José Ortiz Haro GALICIA ABOGADOS SC

Gilberto Osio SOLÓRZANO, CARVAJAL, GONZÁLEZ Y PÉREZ-CORREA SC

Cynthia Irene Osio Sanchez COMAD SC

Raúl Paniahua NADER, HAYAUX & GOEBEL

Sonia Paredes Sepúlveda PENA MOURET ABOGADOS SC

Victor Paz CAF-SIAC CONTADORES

Gabriel Peña Mouret PENA MOURET ABOGADOS SC

Sergio Peña Zazueta TRANSUNION DE MEXICO SA SIC

Arturo Perdomo
GALICIA ABOGADOS SC

Eduardo Perez Armienta MOORE STEPHENS OROZCO MEDINA SC

Luis Uriel Pérez Delgado GOODRICH, RIQUELME Y ASOCIADOS

José Jacinto Pérez Silva OPERADORA TERRA REGIA SA

Pablo Perezalonso Eguía RITCH MUELLER, HEATHER Y NICOLAU, SC

Fernando Pérez-Correa SOLÓRZANO, CARVAJAL, GONZÁLEZ Y PÉREZ-CORREA SC

Guillermo Piecarchic PMC LAW SC

José Piecarchic Cohen PMC LAW SC

Federico Pineda HUB LOGISTICS MEXICO

Ricardo Platt FEDERATION OF INTERAMERICAN CONSTRUCTION INDUSTRY (FIIC)

Gizeh Polo CREEL, GARCÍA-CUÉLLAR, AIZA Y ENRIQUEZ SC

Víctor Manuel Ponce Rosendo JUNTA LOCAL DE CONCILIACIÓN Y ARBITRAJE DE NUEVO LEON

David Eugenio Puente-Tostado SÁNCHEZ DEVANNY ESEVERRI SC

Eric Quiles Gutierrez WHITE & CASE SC

Olga Cristina Ramirez Acosta SECRETARIA DE DESARROLLO URBANO (SEDUE) -SECRETARIAT FOR URBAN DEVELOPMENT AND ECOLOGY

Jorge Francisco Ramirez Mazlum MEXICAN TAX ADMINISTRATION SERVICE (SAT)

Manuel Ramos BUFETTE DE OBRAS, SERVICIOS Y SUMINISTROS SA DE CV

Carolina Ramos Ballesteros MIRANDA & ESTAVILLO SC

Brindisi Reyes Delgado RITCH MUELLER, HEATHER Y NICOLAU, SC Eduardo Reyes Díaz-Leal BUFETE INTERNACIONAL

Héctor Reyes Freaner BAKER & MCKENZIE

Hector Francisco Reyes Lopez SECRETARIA DE DESARROLLO URBANO (SEDUE) -SECRETARIAT FOR URBAN DEVELOPMENT AND ECOLOGY

Claudia Ríos PWC MEXICO

Fernando Rivadeneyra RIVADENEYRA, TREVINO & DE CAMPO SC

Jose Ignacio Rivero GONZALEZ CALVILLO SC

Beatriz Robles
CAF-SIAC CONTADORES

Alba Rodriguez Chamorro COMISION NACIONAL BANCARIA Y DE VALORES

Irazu Rodríguez Garza COMISIÓN FEDERAL DE ELECTRICIDAD

Cecilia Rojas GALICIA ABOGADOS SC

Maria Eugenia Romero Torres MINISTRY OF FINANCE

Raúl Sahagun BUFETE INTERNACIONAL

Juan Pablo Sainz NADER, HAYAUX & GOEBEL

José Roberto Salinas SALINAS PADILLA, ROMAN ÁVILA & ASSOCIATES, LEGAL FIRM SC

Jorge Sanchez GALAZ, YAMAZAKI, RUIZ URQUIZA SC, MEMBER OF DELOITTE TOUCHE TOHMATSU LIMITED

Lucero Sánchez de la Concha BAKER & MCKENZIE

Luis Sanchez Galguera GALAZ, YAMAZAKI, RUIZ URQUIZA SC, MEMBER OF DELOITTE TOUCHE TOHMATSU LIMITED

Rodrigo Sanchez Mejorada SÁNCHEZ-MEJORADA, VELASCO Y RIBÉ

Karla Sanchez Reyes SECRETARÍA DE ECONOMÍA, DIRECCIÓN GENERAL DE NORMATIVIDAD MERCANTIL (RUG)

Alberto Sanchez Rodriguez DIRECCION DE PROTECCION CIVIL (CIVIL PROTECTION AGENCY)

Cristina Sanchez Vebber SÁNCHEZ DEVANNY ESEVERRI SC

Carlos Sánchez-Mejorada y Velasco SÁNCHEZ-MEJORADA Y ASOCIADOS

Cristina Sánchez-Urtiz MIRANDA & ESTAVILLO SC

Quetzalcoatl Sandoval Mata VELEZ Y SANDOVAL SC

Ricardo Sandoval Ortega COMISIÓN FEDERAL DE ELECTRICIDAD

María Esther Sandoval Salgado INSTITUTO FEDERAL DE ESPECIALISTAS DE CONCURSOS MERCANTILES José Santiago GRUPO IMEV, SA DE CV

Monica Schiaffino Pérez

Arturo Suárez KPMG CARDENAS DOSAL SC

Juan Francisco Torres Landa Ruffo HOGAN LOVELLS

Jaime A. Tovar Villegas NOTARÍA 116

Jaime A. Treviño
J.A. TREVIÑO ABOGADOS

Roberto Treviño Ramos PODER JUDICIAL DEL ESTADO DE NUEVO LEÓN

Alfonso Vargas RITCH MUELLER, HEATHER Y NICOLAU, SC

Layla Vargas Muga GOODRICH, RIQUELME Y ASOCIADOS

Camilo Vazquez Lopez SANTAMARINA Y STETA SC

Denise Carla Vazquez Wallach SECRETARÍA DE ECONOMÍA, DIRECCIÓN GENERAL DE NORMATIVIDAD MERCANTIL (RUG)

José Luis Vega Garrido GOODRICH, RIQUELME Y ASOCIADOS

Rodrigo Vejar Félix MAQUEO, DE GARAY Y AGUILAR SC

Luis Miguel Velasco Lizárraga SÁNCHEZ DEVANNY ESEVERRI SC

Enrique Lavin Velez MEXICAN TAX ADMINISTRATION SERVICE (SAT)

Adrian Roberto Villagomez Aleman COMAD SC

Claudio Villavicencio GALAZ, YAMAZAKI, RUIZ URQUIZA SC, MEMBER OF DELOITTE TOUCHE TOHMATSU LIMITED

Paula Villavicencio GONZALEZ CALVILLO SC

Juan Pablo Villela Vizcaya CREEL, GARCÍA-CUÉLLAR, AIZA Y ENRIQUEZ SC

Antonio Zuazua

KPMG CARDENAS DOSAL SC

MICRONESIA, FED. STS.

Marcelino Actouka POHNPEI UTILITIES CORPORATION

Nixon Anson POHNPEI UTILITIES CORPORATION

Rusty Carlos POHNPEI STATE ENVIRONMENTAL PROTECTION AGENCY

Lam Dang CONGRESS OF THE FSM

Erick Divinagracia RAMP & MIDA LAW FIRM

Mark Heath MICRONESIA REGISTRATION ADVISORS, INC. Jerry Kramer PACIFIC INTERNATIONAL, INC.

Simon Lihpai

DIVISION OF FORESTRY &

MARINE CONSERVATION

Ronald Pangelinan A&P ENTERPRISES INC.

Salomon Saimon MICRONESIAN LEGAL SERVICES CORPORATION

Nora Sigrah FSM DEVELOPMENT BANK

Joseph Vitt POHNPEI TRANSFER & STORAGE, INC.

MOLDOVA

NATIONAL COMMISSION FOR FINANCIAL MARKETS

UNION FENOSA

Alexei Bosneaga MINISTRY OF REGIONAL DEVELOPMENT AND CONSTRUCTION

Andrei Caciurenco ACI PARTNERS LAW OFFICE

Olga Ceban NATIONAL UNION OF JUDICIAL OFFICERS

Roman Ceban MOLDOVA BUSINESS PEOPLE ASSOCIATION

Valeriu Cernei GLADEI & PARTNERS

Valentina Chiper MINISTRY OF ECONOMY

Ludmila Ciubaciuc PWC MOLDOVA Daniel Cobzac

COBZAC & PARTNERS

Andrei Crigan

MOLDOVA BUSINESS

PEOPLE ASSOCIATION

Anastasia Dereveanchina

PWC MOLDOVA
Silviu Foca

BIROUL DE CREDIT - MOLDOVA
Iulia Furtuna

TURCAN CAZAC Ana Galus

TURCAN CAZAC Vasile Gherasim

POPA & ASSOCIATES
Roger Gladei

GLADEI & PARTNERS
Victoria Goncearuc
COBZAC & PARTNERS

Silvia Grosu PWC MOLDOVA

Andrian Guzun SCHOENHERR

Patricia Handraman GLADEI & PARTNERS

Ana lovu COBZAC & PARTNERS

Vladimir Iurkovski

Roman Ivanov VERNON DAVID & ASSOCIATES

Cristina Martin ACI PARTNERS LAW OFFICE Angela Matcov AGENCY OF LAND RELATIONS AND CADASTRE STATE ENTERPRISE "CADASTRU"

Mihaela Mitroi PWC ROMANIA

Alexandru Munteanu PWC MOLDOVA

Serghei Munteanu MINISTRY OF REGIONAL DEVELOPMENT AND CONSTRUCTION

Oxana Novicov NATIONAL UNION OF JUDICIAL OFFICERS

Igor Odobescu ACI PARTNERS LAW OFFICE

Aelita Orhei GLADEI & PARTNERS

Vladimir Palamarciuc TURCAN CAZAC

Bodiu Pantelimon SRL RECONSCIVIL

Carolina Parcalab ACI PARTNERS LAW OFFICE

Iulian Paşatii GLADEI & PARTNERS

Maya Pircalab ACI PARTNERS LAW OFFICE

Vladimir Plehov Dumitru Popescu

PWC MOLDOVA

Irina Popușoi COBZAC & PARTNERS

Irina Rotari MINISTRY OF ECONOMY

Elena Sadovici CUSTOMS SERVICE OF THE REPUBLIC OF MOLDOVA

Alexandru Savva

Adrian Sorocean
ACI PARTNERS LAW OFFICE

Tatiana Stavinschi PWC MOLDOVA

Liviu Surdu GLORINAL SRL

Lilia Tapu PWC MOLDOVA

Cristina Tiscul-Diaconu ACI PARTNERS LAW OFFICE

Alexander Tuceac

Alexander Turcan

MONGOLIA

Amarmurun Amartuvshin LEHMAN, LEE & XU

Odgerel Amgalan MONLOGISTICS WORLDWIDE LLC

Dunnaran Baasankhuu MINTER ELLISON

Munkhjargal Baashuu GTS ADVOCATES LLP

Telenged Baast MONLOGISTICS WORLDWIDE LLC

Minjae Baek ANDERSON AND ANDERSON LLP

Molor Bakhdal

Nandinchimeg Banzragch TSOGT & NANDIN

Delgermaa Bataa NEW LOGISTICS LLC

Uranzaya Batdorj TSETS LLP

Dashzeveg Bat-Erdene

Azzaya Batsuuri
ELECTROSETIPROJECT, LLC

Solongo Battulga GTS ADVOCATES LLP

Altanduulga Bazarragchaa UBEDN

Jacob Blacklock LEHMAN, LEE & XU

Bayar Budragchaa ELC LLP ADVOCATES

David C. Buxbaum ANDERSON AND ANDERSON LLP

Tsendmaa Choijamts

Khatanbat Dashdarjaa
ARLEX CONSULTING SERVICES

Zoljargal Dashnyam GTS ADVOCATES LI P

Otgontuya Davaanyam ANDERSON AND ANDERSON LLP

Tseveensuren Davkharbayar MONGOL ADVOCATES

Onchinsuren Dendevsambuu

Elisabeth Ellis

Gerel Enebish LEHMAN, LEE & XU

Sanjkhand Erdenebaatar PWC MONGOLIA

Alimaa Erdenebat HOGAN LOVELLS

Oyunbold Ganchimeg
THE BANK OF MONGOLIA

Dulguun Gantumur MINTER ELLISON

Simon Guidecoq

Dermot Kane
KANE TUNELLING LLC

Undram Lhagvasuren ANAND ADVOCATES LAW FIRM

Azzaya Lkhachin PWC MONGOLIA

Amarjargal Lkhagvaa LEHMAN, LEE & XU

Ganzorig Luvsan UBEDN

Bayarmanla Manljav MONGOLYN ALT (MAK) CORPORATION

Christopher Melville HOGAN LOVELLS

Ulziimaa Naidandorj MONGOLIAN COMPANY FORMATION LLC

Mend-Amar Narantsetseg GTS ADVOCATES LLP

Tsogt Natsagdorj TSOGT & NANDIN

Enkhtsetseg Nergui ANAND ADVOCATES LAW FIRM

Bayarsaikhan Nyamragchaa TSAST CONSTRUCTION LLC

Sebastian Rosholt MINTER ELLISON

Scott Schlink
MINTER ELLISON

Bayarjargal Sodbaatar ANAND ADVOCATES LAW FIRM

Tumurkhuu Sukgbaatar UBEDN

Ganbayar Surmaajav THE BANK OF MONGOLIA

Ganbagana Togtokhbayar DELOITTE

Enkhtuvshin Tsetsegmaa ANDERSON AND ANDERSON LLP

Ganzaya Tsogtgerel ANDERSON AND ANDERSON LLP

Dudgen Turbat THE BANK OF MONGOLIA

Munkh-Orgil Tuvaandorj
ANAND ADVOCATES LAW FIRM

Alicia Yen HEALY CONSULTANTS GROUP PLC

Khosbayar Zorig
ARLEX CONSULTING SERVICES

MONTENEGRO

CEDIS

MINISTRY OF ECONOMY

Anja Abramovic
PRELEVIĆ LAW FIRM

Jelena Bogetić BDK ADVOKATI

Bojana Bošković MINISTRY OF FINANCE

Bojan Božović HARRISONS SOLICITORS

Dragoljub Cibulić BDK ADVOKATI

Milan Dakic BDK ADVOKATI

Vladimir Dašić BDK ADVOKATI

Savo Djurović ADRIATIC MARINAS D.O.O.

Dragan Draca PRICEWATERHOUSECOOPERS CONSULTING D.O.O.

Veselin Dragićević CHAMBER OF ECONOMY OF MONTENEGRO, SECTOR FOR ASSOCIATIONS AND ECONOMIC DEVELOPMENT

Sladana Dragović NORMAL COMPANY

Dragana Filipovic MINISTRY OF SUSTAINABLE DEVELOPMENT AND TOURISM

Mile Gujić NORMAL COMPANY

Danilo Gvozdenović MINISTRY OF SUSTAINABLE DEVELOPMENT AND TOURISM

Fata Hodžić LAW OFFICE VUJAČIĆ

Ana Jankov

BDK ADVOKATI

Nada Jovanovic

CENTRAL BANK OF MONTENEGRO Milica Jovicevic

MONTENOMAX

Radoš-Lolo Kastratović ADVOKATSKA KANCELARIJA

Milica Komar VUKMIROVIC MISIC LAW FIRM

Ana Krsmanović MINISTRY OF FINANCE

Nikola Martinović ADVOKATSKA KANCELARIJA

Milica Milanovic PRICEWATERHOUSECOOPERS CONSULTING D.O.O.

Ivan Nikolic TOTAL SPED

Novica Pesic PESIC & BAJCETA

Zorica Pesic Bajceta PESIC & BAJCETA Luka Popović

BDK ADVOKATI Dragana Radević

CEED Radovan Radulovic

MONTENOMAX

Ivan Radulović MINISTRY OF FINANCE

Dražen Raičković FINANCEPLUS

Branka Rajicic

PRICEWATERHOUSECOOPERS

CONSULTING D.O.O.

Sead Salkovic FINANCEPLUS

Slaven Šćepanović SCEPANOVIC LAW OFFICE

Marko Tintor CENTRAL BANK OF MONTENEGRO

Vera Vucelic
HARRISONS SOLICITORS

Saša Vujačić LAW OFFICE VUJAČIĆ

Jelena Vujisić LAW OFFICE VUJAČIĆ

Tatjana Vujosevic MINISTRY OF SUSTAINABLE DEVELOPMENT AND TOURISM

Lana Vukmirovic Misic VUKMIROVIC MISIC LAW FIRM

Sandra Zdravkovic

MONTECCO INC D.O.O.

Djordje Zejak BDK ADVOKATI

Jelena Zivkovic

MOROCCO

PORTNET SA

Idriss Abou Mouslim

Sidimohamed Abouchikhi CREDITINFO MAROC

Abdelkrim Karim Adyel

Samir Agoumi DAR ALKHIBRA

Ali Alamri MOROCCAN CARGO PARTNER

Aishah Alkaff Amina Ammor

CREDITINFO MAROC

Maïlis Andrieu

CHASSANY WATRELOT

& ASSOCIÉS

Redouane Assakhen CENTRE RÉGIONAL D'INVESTISSEMENT

Adnane Bahija DAR ALKHIBRA

Fassi-Fihri Bassamat CABINET BASSAMAT & ASSOCIÉE

Toufiq Benali MINISTÈRE DE L'URBANISME ET DE L'AMÉNAGEMENT DU TERRITOIRE

Meriem Benis HAJJI & ASSOCIÉS

Badria Benjelloun MINISTÈRE DE L'URBANISME ET DE L'AMÉNAGEMENT DU TERRITOIRE

Karim Benkirane ESPACE TRANSIT

Mohamed Benkirane
ESPACE TRANSIT

Meriem Benzakour

CABINET D'AVOCATS MORSAD

Oussama Boualam

Ali Bougrine
UGGC LAW FIRM

Bouchaib Chahi AGENCE NATIONALE DE LA CONSERVATION FONCIÈRE DU CADASTRE ET DE LA CARTOGRAPHIE (ANCFCC)

Abdallah Chater CENTRE RÉGIONAL D'INVESTISSEMENT

Anas Chorfi AGENCE MAROCAINE POUR LE DEVELOPPEMENT DE L'ENTREPRISE (AMDE)

Mahat Chraibi
PWC ADVISORY MAROC

Marie-Amélia da Silva Marques CHASSANY WATRELOT

& ASSOCIÉS Driss Debbagh KETTANI LAW FIRM

Merieme Diouri
ETUDE DE NOTARIAT MODERNE

Mohssin El Makoudi DAR ALKHIBRA

Hamid Errida ACCOUNTHINK MAROC SARLAU

Kunal Fabiani Safia Fassi-Fihri BFR ASSOCIÉS Simon Guidecog

Houda Habachi BAKOUCHI & HABACHI -HB LAW FIRM LLP

Kamal Habachi BAKOUCHI & HABACHI -HB LAW FIRM LLP

Amin Hajji HAJJI & ASSOCIÉS

Zohra Hasnaoui CABINET H-AVOCATS

Ahmad Hussein
CABINET H-AVOCATS

Bahya Ibn Khaldoun UNIVERSITÉ M.V. SOUISSI RABAT, MAROC Younes Jalal TRANSIT JALAL

Rita Kettani

Nadia Kettani KETTANI LAW FIRM

KETTANI LAW FIRM Yassir Khalil

YASSIR KHALIL STUDIO Abdelatif Laamrani

LAAMRANI LAW OFFICE Hakim Lahlou LAHLOU-ZIOUI & ASSOCIÉS

Mhammed Lahlou
ETUDE DE NOTARIAT MODERNE

Zineb Laraqui CABINET ZINEB LARAQUI

Mohamed Amine Mahboub ETUDE DE ME MAHBOUB

Amine Mahfoud

AMINE MAHFOUD NOTAIRE

Noureddine Marzouk PWC ADVISORY MAROC

Adil Morsad CABINET D'AVOCATS MORSAD

Ahmed Morsad

CABINET D'AVOCATS MORSAD

Tayeb Mohamed Omar AVOCAT AU BARREAU DE CASABLANCA

Hicham Oughza

DAR ALKHIBRA

Mohamed Oulkhouir CHASSANY WATRELOT & ASSOCIÉS

Abderrahim Outass FONCTION LIBÉRALE

Mohamed Rifi PWC ADVISORY MAROC

Morgane Saint-Jalmes

Mehdi Salmouni-Zerhouni SALMOUNI-ZERHOUNI I AW FIRM

Ghalia Sebti

Farhat Smail ADMINISTRATION DES DOUANES ET IMPOTS INDIRECTS

Rachid Tahri ASSOCIATION DES FREIGHT FORWARDERS DU MAROC

Rim Tazi LPA-CGR AVOCATS

Kenza Yamani CHASSANY WATRELOT & ASSOCIÉS

Amine Zniber ETUDE DE NOTAIRE ZNIBER

Meryem Zoubir CHASSANY WATRELOT & ASSOCIÉS

MOZAMBIOUE

HPF ADVOGADOS

Amina Abdala TTA – SOCIEDADE DE ADVOGADOS

Duarte Amaral da Cruz MC&A - SOCIEDADE DE ADVOGADOS RL

Luís Antunes LUFTEC – TÉCNICAS ELÉCTRICAS LDA Henrique Castro Amaro AMARO ARQUITECTOS E ASSOCIADOS LDA

Carolina Balate
PWC MOZAMBIOUE

Goncalo Barros Cardoso
GUILHERME DANIEL
& ASSOCIADOS

Ebrahim Bhikhá
PWC MOZAMBIQUE

Abubacar Calú ELECTROVISAO LDA Eduardo Calú

SAL & CALDEIRA, ADVOGADOS, LDA Alexandra Carvalho

Monjardino
ATTORNEY-AT-LAW
Natércio Chambule

MAPUTO CITY COURT (COMMERCIAL CHAMBER) Pedro Chilengue

MOTT MACDONALD PDNA MOÇAMBIQUE, LDA

Pedro Couto CGA - COUTO, GRAÇA E ASSOCIADOS, SOCIEDADE DE ADVOGADOS

Avelar da Silva INTERTEK INTERNATIONAL LTD.

Thera Dai CGA - COUTO, GRAÇA E ASSOCIADOS, SOCIEDADE DE ADVOGADOS

Guilherme Daniel GUILHERME DANIEL & ASSOCIADOS

Fabrícia de Almeida Henriques HENRIQUES, ROCHA & ASSOCIADOS (MOZAMBIQUE LEGAL CIRCLE ADVOGADOS)

Arlinda de Lurdes Nhaquila CONSERVATÓRIA DO REGISTO DAS ENTIDADES LEGAIS

Alferio Dgedge FL&A - FERNANDA LOPES & ASSOCIADOS ADVOGADOS

Fulgêncio Dimande MANICA FREIGHT SERVICES SARL

Teresa Empis Falcão VDA - VIEIRA DE ALMEIDA & ASSOCIADOS

Ahmad Essak PWC MOZAMBIQUE

Vanessa Fernandes CGA - COUTO, GRAÇA E ASSOCIADOS, SOCIEDADE DE ADVOGADOS

Telmo Ferreira CGA - COUTO, GRAÇA E ASSOCIADOS, SOCIEDADE DE ADVOGADOS

Maria Fatima Fonseca MAPUTO CITY COURT (COMMERCIAL CHAMBER)

Pinto Fulane BANCO DE MOÇAMBIQUE

Nipul K. Govan HENRIQUES, ROCHA & ASSOCIADOS (MOZAMBIQUE LEGAL CIRCLE ADVOGADOS)

Jorge Graça CGA - COUTO, GRAÇA E ASSOCIADOS, SOCIEDADE DE ADVOGADOS

Abdul Satar Hamid BDO MOZAMBIQUE Zara Jamal

Adriano João PWC MOZAMBIQUE

Katia Jussub CM&A - CARLOS MARTINES & ASSOCIADOS

Gimina Langa SAL & CALDEIRA, ADVOGADOS, LDA

Rui Loforte CGA - COUTO, GRAÇA E ASSOCIADOS, SOCIEDADE DE ADVOGADOS

B. Longamane FL&A - FERNANDA LOPES & ASSOCIADOS ADVOGADOS

Fernanda Lopes FL&A - FERNANDA LOPES & ASSOCIADOS ADVOGADOS

Mara Lopes HENRIQUES, ROCHA & ASSOCIADOS (MOZAMBIQUE LEGAL CIRCLE ADVOGADOS)

Eugénio Luis BANCO DE MOÇAMBIQUE

Duarte Marques da Cruz MC&A - SOCIEDADE DE ADVOGADOS RL

Vítor Marques da Cruz MC&A - SOCIEDADE DE ADVOGADOS RL

Stayleir Marroquim MARROQUIM, NKUTUMULA, MACIA & ASSOCIADOS

Carlos Martins CM&A - CARLOS MARTINES & ASSOCIADOS

João Martins PWC MOZAMBIQUE

Tiago Martins TRANSITEX GLOBAL LOGISTICS OPERATIONS PTY. LTD.

João Mayer Moreira VDA - VIEIRA DE ALMEIDA & ASSOCIADOS

Ana Berta Mazuze HENRIQUES, ROCHA & ASSOCIADOS (MOZAMBIQUE LEGAL CIRCLE ADVOGADOS)

Jean-Louis Neves Mandelli SHEARMAN & STERLING LLP

Ilidio Nhamahango BDO MOZAMBIQUE

Kekobad Patel CONFEDERAÇÃO DAS ASSOCIAÇÕES ECONÓMICAS DE MOÇAMBIQUE (CTA)

Diana Ramalho SAL & CALDEIRA, ADVOGADOS, LDA

Arsénio Ricardo ELECTROCUAMBA

Christopher Tanner FAO REPRESENTATION

Acacio Tembe MOTT MACDONALD PDNA MOÇAMBIQUE, LDA

Constancio Tevete FL&A - FERNANDA LOPES & ASSOCIADOS ADVOGADOS

Liana Utxavo MANICA FREIGHT SERVICES SARL

Cesar Vamos Ver SAL & CALDEIRA, ADVOGADOS, LDA Ricardo Veloso PWC ANGOLA

Joaquim Vilanculos FL&A - FERNANDA LOPES & ASSOCIADOS ADVOGADOS

MYANMAR

AGX LOGISTICS MYANMAR CO. LTD.

DUANE MORRIS & SELVAM LLP MYANMAR

PRICEWATERHOUSECOOPERS MYANMAR CO. LTD.

RAJAH & TANN LLP

Quamruddin Ahmed BAY LINE SHIPPING PTE. LTD.

Mar Mar Aung DFDL

Sam Britton ZICOLAW MYANMAR LTD.

Sher Hann Chua TILLEKE & GIBBINS MYANMAR LTD.

William Greenlee DFDL

Yu Lin Khoo ZICOLAW MYANMAR LTD.

Nay Myo Myat Ko CARE FREIGHT SERVICES LTD.

U Moe Kyaw Aye MYANMAR CUSTOMS

YANGON CITY ELECTRICITY
SUPPLY BOARDS

Jean Loi VDB LOI

Ah Lonn Maung DFDL

Myo Min DIRECTORATE OF INVESTMENT AND COMPANY ADMINISTRATION (DICA)

Yee Mon Mon YANGON CITY ELECTRICITY SUPPLY BOARDS

Nila Mu *DICA*

Mya Myint Zu DFDL

Win Naing WIN & CHO LAW FIRM

Nwe Oo TILLEKE & GIBBINS MYANMAR LTD.

Su Wai Phyo ZICOLAW MYANMAR LTD.

Key Pwint Phoo Wai
CARE FREIGHT SERVICES LTD.

U San Lwin JLPW LEGAL SERVICES

Kyaw Soe Min MYANMA APEX BANK

Cheah Swee Gim KELVIN CHIA YANGON LTD.

Yuwadee Theanngarm TILLEKE & GIBBINS MYANMAR LTD.

U Myint Thein MYINT THEIN & SON

Danyel Thomson

Su Su Tin WIN THIN & ASSOCIATES Hnin Thet Wai ZICOLAW MYANMAR LTD.

Lucy Wayne LUCY WAYNE & ASSOCIATES LIMITED

Htut Khaung Win YANGON CITY DEVELOPMENT COMMITTEE

Khin Phyu Win MYANMAR GLOBAL LAW FIRM

Myo Win VDB LOI

Zaw Win YANGON CITY DEVELOPMENT COMMITTEE

Cho Cho Wynn
THILAWA SPECIAL ECONOMIC
ZONE MANAGEMENT

Kyaw Ye Tun MINISTRY OF FINANCE

NAMIBIA

Gino Absai KPMG ADVISORY SERVICES (NAMIBIA) PTY. LTD.

Joos Agenbach
KOEP & PARTNERS

Tiaan Bazuin NAMIBIAN STOCK EXCHANGE

Adeline Beukes STANDARD BANK NAMIBIA LIMITED

Daneale C. Beukes ENGLING, STRITTER & PARTNERS

Clifford Bezuidenhout ENGLING, STRITTER & PARTNERS

Benita Blume H.D. BOSSAU & CO.

Hanno D. Bossau H.D. BOSSAU & CO.

Stephanie Busch ENSAFRICA | NAMIBIA Andy Chase STAUCH+PARTNERS

ARCHITECTS
Esi Chase
ADVOCATE

Dirk Hendrik Conradie CONRADIE & DAMASEB

Myra Craven

André Davids MAERSK NAMIBIA PTY. LTD.

Britt du Plessis STANDARD BANK NAMIBIA

Marcha Erni TRANSUNION

Ulrich Etzold

Johann Espag CLARKE ARCHITECTS

ETZOLD-DUVENHAGE FIRM
Stefan Hugo

PWC NAMIBIA
Frank Köpplinger
KÖPPLINGER BOLTMAN

Norbert Liebich
TRANSWORLD CARGO
PTY LTD

Anneri Lück PWC NAMIBIA Prisca Mandimika
MINISTRY OF LANDS
AND RESETTIEMENT

John Mandy MMM CONSULTANCY

Marie Mandy MMM CONSULTANCY

Tiago Martins TRANSITEX GLOBAL LOGISTICS OPERATIONS PTY. LTD.

Memory Mbai KPMG ADVISORY SERVICES (NAMIBIA) PTY. LTD.

Johan Nel PWC NAMIBIA

Tim Parkhouse NAMIBIAN EMPLOYER'S FEDERATION

Frank Sauerbach DEUTSCHE GESELLSCHAFT FÜR INTERNATIONALE ZUSAMMENARBEIT (GIZ)

Johny M. Smith
WALVIS BAY CORRIDOR GROUP

Helmut Stolze CONRADIE & DAMASEB

Axel Stritter
ENGLING, STRITTER
& PARTNERS

Erentia Tromp
INSTITUTE OF CHARTERED
ACCOUNTANTS OF NAMIBIA

Willem van Greunen KÖPPLINGER BOLTMAN

Stefan van Zijl
KOEP & PARTNERS

NEPAL

Lalit Aryal LA & ASSOCIATES CHARTERED ACCOUNTANTS

Narayan Bajaj NARAYAN BAJAJ & ASSOCIATES

Jaya Raj Bhandari

NÉPAL ÉLECTRICITY AUTHORITY
Ankit Dhakal

DHAKAL & GHIMIRE LAW OFFICES, PVT. LTD.

Sarita Duwal

JKK AND ASSOCIATES

Suraj Guragain LA & ASSOCIATES CHARTERED ACCOUNTANTS

Janak Raj Joshi MINISTRY OF LAND REFORM AND MANAGEMENT

Rabin K.C. CORPORATE LAW ASSOCIATES

Shreedhar Kapali SHANGRI-LA FREIGHT PVT. LTD.

Jha Kaushlendra JKK AND ASSOCIATES

Gourish K. Kharel KTO INC.

Amir Maharjan SAFE CONSULTING ARCHITECTS & ENGINEERS PVT. LTD.

Ashok Man Kapali SHANGRI-LA FREIGHT PVT. LTD.

Bijaya Mishra PRADHAN, GHIMIRE & ASSOCIATES

Anjan Neupane NEUPANE LAW ASSOCIATES Usha Pandey
PRADHAN, GHIMIRE
& ASSOCIATES

Dev Raj Paudyal UNIVERSITY OF SOUTHERN OUFFNSI AND

Devendra Pradhan PRADHAN, GHIMIRE & ASSOCIATES

Rajan Sharma NEPAL FREIGHT FORWARDERS ASSOCIATION

P. L. Shrestha EVERGREEN CARGO SERVICES PVT. LTD.

Rajeshwor Shrestha SINHA VERMA LAW CONCERN

Ramji Shrestha PRADHAN, GHIMIRE & ASSOCIATES

Suman Lal Shrestha H.R. LOGISTIC PVT. LTD.

Mahesh Kumar Thapa SINHA VERMA LAW CONCERN

NETHERLANDS

MINISTRY OF FINANCE

Joost Achterberg KENNEDY VAN DER LAAN

Maarten Appels VAN DOORNE NV

Ruud Berndsen

LIANDER

Gert Jan Boeve VAN BENTHEM & KEULEN NV

Reint Bolhuis AKD LAWYERS & CIVIL LAW NOTARIES

Matthijs Bolkenstein EVERSHEDS SUTHERLAND BV

Roland Brandsma PWC NETHERLANDS

Ate Bremmer KENNEDY VAN DER LAAN

Martin Brink
VAN BENTHEM & KEULEN NV

Margriet de Boer JUST LITIGATION ADVOCATUUR BV

Wyneke de Gelder PWC NETHERLANDS

Taco de Lange AKD LAWYERS & CIVIL LAW NOTARIES

Rolef de Weijs HOUTHOFF BURUMA

Marc Diepstraten PWC NETHERLANDS

Menno Duin VERENIGING VAN ROTTERDAMSE CARGADOORS

Sharon Edoo EVERSHEDS SUTHERLAND BV

Noël Ellens FRUYTIER LAWYERS IN BUSINESS

Arjan Enneman EXPATAX BV

Jan Hockx LEXENCE

Mick Hurks HÖCKER ADVOCATEN

Niels Huurdeman HOUTHOFF BURUMA Marcel Kettenis
PWC NETHERLANDS

Edwin M.A.J. Kleefstra STOLP+KAB ADVISEURS EN ACCOUNTANTS BV

Christian Koedam
PWC NETHERLANDS

Gerard Koster BAKER & MCKENZIE AMSTERDAM NV

Thomas Kraan STICHTING BUREAU KREDIET REGISTRATIE

Andrej Kwitowski *AKADIS BV*

Martijn Lentz CHAMBER OF COMMERCE

Lucas Lustermans EVERSHEDS SUTHERLAND BV

Danique Meijer HVK STEVENS LEGAL BV

Sharon Neven PWC NETHERLANDS

Matthias Noorlander AUTHORITY FOR CONSUMERS AND MARKETS

Peter Plug OFFICE OF ENERGY REGULATION

Hugo Reumkens VAN DOORNE NV

Jan Willem Schenk HVK STEVENS LEGAL BV

Rutger Schimmelpenninck HOUTHOFF BURUMA

Jack Schrijver BAKER & MCKENZIE AMSTERDAM NV

Maaike Sips PWC NETHERLANDS

Fedor Tanke BAKER & MCKENZIE AMSTERDAM NV

Manon Ultee PWC NETHERLANDS

Kor Van Dijk BAKER & MCKENZIE AMSTERDAM NV

Gert-Jan van Gijs VAT LOGISTICS (OCEAN FREIGHT) BV

Wies van Kesteren DE BRAUW BLACKSTONE WESTBROEK

IJsbrand Van Straten STIBBE

Frédéric Verhoeven HOUTHOFF BURUMA

Janine Verweij OFFICE OF ENERGY REGULATION

Reinout Vriesendorp

DE BRAUW BLACKSTONE

WESTRROEK

Floris-Jan Werners VAN DOORNE NV

Stephan Westera *LEXENCE* Marcel Willems

FIELDFISHER NV
Bianco Witjes
LIANDER

Bob Zonderwijk VAN DOORNE NV

NEW ZEALAND

RSM NEW ZEALAND (AUCKLAND)

Mo Al Obaidi HESKETH HENRY LAWYERS

Michael Brosnahan MINISTRY OF BUSINESS, INNOVATION & EMPLOYMENT

Daniel Brunt
NEW ZEALAND
CUSTOMS SERVICE
Paul Chambers

ANDERSON CREAGH LAI LIMITED Philip Coombe PANALPINA WORLD TRANSPORT I I P

Robyn Cox
MINISTRY OF BUSINESS,
INNOVATION & EMPLOYMENT

George Culver PWC NEW ZEALAND

John Cuthbertson PWC NEW ZEALAND Matthew Davie

BELL GULLY
Corey Dixon

PWĆ NEW ZEALAND Laura Drake

SIMPSON GRIERSON, MEMBER OF LEX MUNDI

Igor Drinkovic
MINTER ELLISON RUDD WATTS

Ashton Dunn ASTECH ELECTRICAL LTD.

Jonathan Embling MINTER ELLISON RUDD WATTS

Alexandra Flaus WEBB HENDERSON

Michael Gartshore WEBB HENDERSON

lan Gault BELL GULLY

Tony Gault PWC NEW ZEALAND

Syvaie Ghamry
MINTER ELLISON RUDD WATTS

Lucy Harris SIMPSON GRIERSON, MEMBER OF LEX MUNDI

James Hawes SIMPSON GRIERSON, MEMBER OF LEX MUNDI

Matthew Kersey RUSSELL MCVEAGH

Jeffrey Lai ANDERSON CREAGH LAI LIMITED

Kate Lane
MINTER ELLISON RUDD WATTS

Michael Langdon
MINTER ELLISON RUDD WATTS

RUSSELL MCVEAGH Annaliese McIntyre

Alex MacDuff

WEBB HENDERSÓN Andrew Minturn QUALTECH INTERNATIONAL LTD.

Phillipa Muir SIMPSON GRIERSON, MEMBER OF LEX MUNDI Robert Muir LAND INFORMATION NEW ZEALAND

lan Page

Mihai Pascariu MINTER ELLISON RUDD WATTS

AUCKLAND CITY COUNCIL

Marcus Playle RUSSELL MCVEAGH

Silvana Schenone MINTER ELLISON RUDD WATTS

Kelvin Sue SIMPSON GRIERSON, MEMBER OF LEX MUNDI

Andrew Tetzlaff SIMPSON GRIERSON, MEMBER OF LEX MUNDI

Jennifer Tunna

LOWNDES

Ben Upton SIMPSON GRIERSON, MEMBER OF LEX MUNDI

Simon Vannini Mike Whale LOWNDES

NICARAGUA

Guillermo Abella INTERMODAL | CMA CGM

Samantha Aguilar LATAMLEX NICARAGUA

Yara Valesia Alemán Sequeira ARIAS LAW

Bernardo Arauz
BAUTRANS & LOGISTICS

Humberto Argüello

Alfredo Artiles

Maria Alejandra Aubert Carcamo GARCÍA & BODÁN

Juan Ramon Aviles Molina

Soledad Balladares
SUPERINTENDENCIA DE BANCOS

Henrik Bang
EXPORTADORA ATLANTIC SA
Ana Carolina Baquero Urroz

Minerva Adriana Bellorín Rodríguez PACHECO COTO

LATIN ALLIANCE

Flavio Andrés Berríos Zepeda MULTICONSULT & CIA LTDA

Blanca Buitrago GARCÍA & BODÁN

Edmundo Castillo EXPERTIS CASTILLO Y FIALLOS

Francisco Castro PWC NICARAGUA Brenda Darce

CFTRFX

Maricarmen Espinosa de Molina MOLINA & ASOCIADOS

CENTRAL LAW

Ana Gabriel Espinoza

ARIAS I AW

Maria Antonieta Fiallos EXPERTIS CASTILLO Y FIALLOS Diana Fonseca ARIAS LAW

Terencio Garcia Montenegro GARCÍA & BODÁN

Maryeling Suyen Guevara Sequeira *ARIAS LAW*

Federico Gurdian GARCÍA & BODÁN

Eduardo Gutierrez PACHECO COTO

Denisse Gutiérrez Rayo GARCÍA & BODÁN

Gerardo Hernandez CONSORTIUM LEGAL

Rodrigo Ibarra Rodney ARIAS LAW

Eduardo Lacayo TRANSUNION

Brenda Ninoska Martínez Aragón CONSORTIUM LEGAL

Jose Ivan Mejia Miranda GARCÍA & BODÁN

Xiomara Mena CFTRFX

Fernando Midence Mantilla ALVARADO Y ASOCIADOS, MEMBER OF LEX MUNDI

Soraya Montoya Herrera

Jeanethe Morales Núñez SUPERINTENDENCIA DE BANCOS

Tania Muñoz KPMG

Luis Murillo REX CARGO NICARAGUA SA

Ramón Ortega

Jose René Orúe Cruz CENTRO DE MEDIACION Y ARBITRAJE CMA

Silvio Guillermo Otero Quiroz GLOBALTRANS INTERNACIONAL

Ivania Paguaga *ARIAS LAW*

Antonio Palomares DISNORTE-DISSUR

Andrea Paniagua
PWC DOMINICAN REPUBLIC

Wilder Pérez AIMAR GROUP

Rigoberto Pineda PINEDA GARCÍA & ASOCIADOS

Alonso Porras PACHECO COTO

Olga Renee Torres LATIN ALLIANCE

Yader Oswaldo Reyes Membreno *GRUPO VESTA*

Erwin Rodriguez PWC NICARAGUA

Carlos Taboada Rodríguez CONSORTIUM LEGAL

Patricia Rodríguez MULTICONSULT & CIA LTDA

Alfonso José Sandino Granera CONSORTIUM LEGAL

Rodrigo Taboada CONSORTIUM LEGAL Carlos Téllez

GARCÍA & BODÁN

Joe Henry Thompson ESTUDIO JURÍDICO ADUANERO

Diógenes Velásquez V. PACHECO COTO

Gustavo Viales ASOCIACIÓN NICARAGÜENSE DE AGENTES NAVIERAS

Diana Zelaya GARCÍA & BODÁN

Mario Zelaya DGUERRERO INGS. SA

NIGER

BCEAO

CREDITINFO VOLO

MINISTÈRE DE L'ENERGIE ET DU PETROLE

PROJET SÉCURITÉ DES INSTALLATIONS ELECTRIQUES INTÉRIEURES AU NIGER (SIEIN)

VILLE DE NIAMEY

Abdallah Abdoulati
BANQUE CENTRALE DES ETATS
DE L'AFRIOUE DE L'OUEST

Cyprien Abdoulaye DIRECTION GÉNÉRALE DES IMPÔTS

Daouda Adamou OFFICE NOTARIAL AHD

Issoufou Adamou NIGELEC

Mohamadou Amadou FIDUCIAIRE CONSEILS ET AUDIT

Issouf Baco SOCIÉTÉ NIGÉRIENNE DE TRANSIT (NITRA)

Ibrahim Boubacar Arbi CABINET D'INGÉNIERIE CONSEIL (CIC-NIGER SARL)

Amadou Boukar CELLULE DE PARTENARIAT PUBLIC PRIVÉ

Mohamed Amadou Boukar ETUDE DE MAÎTRE MOHAMED AMADOU BOUKAR

Moustapha Boukari CABINET BOUKARI

Moussa Coulibaly
CABINET D'AVOCATS
SOUNA-COULIBALY

Moussa Dantia MAISON DE L'ENTREPRISE NIGER

Aïssatou Djibo ETUDE DE MAÎTRE DJIBO AÏSSATOU

Ali Djimba CAT LOGISTICS

Mai Moussa Ellhadji Basshir TRIBUNAL DE GRANDE INSTANCE HORS CLASSE DE NIAMFY

Boureïma Fodi CABINET D'AVOCATS SOUNA-COULIBALY

Abder Rhamane Halidou Abdoulaye CHAMBRE NATIONALE DES NOTAIRES DU NIGER

Souley Hammi Illiassou CABINET KOUAOVI

Ali Idrissa Sounna TOUTELEC NIGER SA

Seybou Issifi URBAMED CONSULT Habibou Kane Kadoure AGENCE PROJEDIS AFRIQUE

Bernar-Oliver Kouaovi CABINET KOUAOVI

Fati Kountche-Adji CABINET FATI KOUNTCHE

Zeinabou Labo Maiga MINISTÈRE DE LA JUSTICE

Lambert Lainé ETUDE DE MAÎTRE ACHIMI RILIWANOU

Aly Mamadou Ousmane MINISTÈRE DU COMMERCE ET DE LA PROMOTION DU SECTEUR PRIVÉ

Sabiou Mamane Naissa TRIBUNAL DE COMMERCE DE NIAMEY

Mamane Sani Manane BUREAU D'ETUDES BALA & HIMO

Ali Moctar CHAMBRE DES NOTAIRES DU NIGER

Sadou Mounkaila HASKÉ SOLAIRE

Yayé Mounkaïla CABINET D'AVOCATS MOUNKAILA-NIANDOU

Ibrahim Mounouni BUREAU D'ETUDES BALA & HIMO

Ali Hamidou Nafissatou CELLULE DE PARTENARIAT PUBLIC PRIVÉ

Linda Rakotonavalona JOHN W. FFOOKS & CO.

Achimi M. Riliwanou ETUDE DE MAÎTRE ACHIMI RILIWANOU

Idrissa Tchernaka SCPA LBTI & PARTNERS

Hamadou Yacouba ETUDE DE MAÎTRE DODO DAN GADO HAOUA

Wouro Yahia ETUDE D'AVOCATS MARC LE BIHAN & COLLABORATEURS

Ali Yeya DIRECTION GÉNÉRALE DES IMPÔTS

Tinni Younoussa BATE INTERNATIONAL

NIGERIA

ASO VILLA DEMO DAY

CREDIT REGISTRY SERVICES (CREDIT BUREAU) PLC

FEDERAL INLAND REVENUE SERVICE

LAGOS STATE GOVERNMENT

NIGERIAN MARITIME ADMINISTRATION & SAFETY AGENCY

ljeoma Abalogu GBENGA BIOBAKU & CO.

Ismail Abdulaziz

POINTBLANK ATTORNEYS
Stella Abdulkadir

JACOBS & BIGAELS
Bala Abdullahi
BANK OF AGRICULTURE

Fariha Abdullahi
DIKKO AND MAHMOUD
SOLICITORS AND ADVOCATES

Mohammed K. Abdulsalam

Innocent Abidoye
NNENNA EJEKAM ASSOCIATES

Lemea Abina STERLING PARTNERSHIP

Oluseyi Abiodun Akinwunmi AKINWUNMI & BUSARI LEGAL PRACTITIONERS

Zainab Abolarin
CRC CREDIT BUREAU LIMITED

Akinbiyi Abudu

Peter Adaji CORPORATE AFFAIRS COMMISSION

Bashir H. Adamu

Alawale Adebambo
PERCHSTONE & GRAEYS

Olufunmilayo Adebanjo FIRST BANK OF NIGERIA PLC

Olaleye Adebiyi WTS ADEBIYI & ASSOCIATES

Olasupo Musa Adedokun NATIONAL COLLATERAL REGISTRY

Joseph Adegbite NIGERIAN PORTS AUTHORITY

Kunle Adegbite

Bode Adegoke
BLOOMFIELD LAW PRACTICE

Steve Adehi STEVE ADEHI AND CO.

Olufunke Adekoya AELEX, LEGAL PRACTITIONERS & ARBITRATORS

Ademola Adesalu CRC CREDIT BUREAU LIMITED

Adebayo Adewale BAWAG CHAMBERS

Agbolade Adeyemi
UDO UDOMA & BELO-OSAGIE

Tunji Adeyemi BANWO & IGHODALO

Olamilekan Adeyemo PWC NIGERIA

Mary Adeyi DIKKO AND MAHMOUD SOLICITORS AND ADVOCATES

Albert Adu ALLIANCE LAW FIRM

Dayo Adu BLOOMFIELD LAW PRACTICE

Daniel Agbor

UDO UDOMA & BELO-OSAGIE

Akram Ahmed

BHAGAVAN CLEARING AGENCY NIGERIA LTD. Balarabe Ahmed

MAERSK LINE NIGERIA
Fatima Aigbomian

STERLING PARTNERSHIP
Michael Ajaegbo

ALLIANCE LAW FIRM
Kunle Ajagbe
PERCHSTONE & GRAEYS

Babatunde Ajibade SPA AJIBADE & CO.

Odein Ajumogobia

AJUMOGOBIA & OKEKE

Blessing Ajunwo
ALLIANCE LAW FIRM

Ahmed Akanbi

AKANBI & WIGWE LEGAL

PRACTITIONERS

Azeez Akande JACKSON, ETTI & EDU Manuel Akinshola

JACOBS & BIGAELS Iwilade Akintayo KUSAMOTU & KUSAMOTU

Bukola Akinwonmi OLANIWUN AJAYI LP Jesuloba Akinyele OLANIWUN AJAYI LP

Dafe Akpeneye PWC NIGERIA Folake Alabi

OLANIWUN AJAYI LP
Temidayo Alade

OLANIWUN AJAYI LP Ezinne Alajemba AKANBI & WIGWE LEGAL

Toyosi Alasi BANWO & IGHODALO

Joke Aliu ALUKO & OYEBODE

Al-Amin Aliyu CORPORATE AFFAIRS COMMISSION

Maimunat Aliyu CORPORATE AFFAIRS COMMISSION

Usman Aliyu Mahmud NIGERIAN COMMUNICATIONS COMMISSION

Jonathan Aluju OLANIWUN AJAYI LP

Chioma Amadi AKANBI & WIGWE LEGAL PRACTITIONERS

Kayode Amodu

J.B. MAJIYAGBE & CO.

Sola Arifayan IKEYI & ARIFAYAN

Oluseye Arowolo DELOITTE Jude Ashiedu

EDUJETAGE
Oluwapelumi Asiwaju
G. ELIAS & CO. SOLICITORS

AND ADVOCATES
Zion Athora

FY

Ebunoluwa Awosika
AJUMOGOBIA & OKEKE

Anthony Ayalogu NIGERIAN CUSTOMS

Israel Aye STERLING PARTNERSHIP

Seth Azubuike
PERCHSTONE & GRAEYS
Tomilehin Babafemi
G. ELIAS & CO. SOLICITORS

AND ADVOCATES

Zainab Babalola

AKINWUNMI & BUSARI

LEGAL PRACTITIONERS

Bisola Babington
PERCHSTONE & GRAEYS

Jerry Bakut NIGERIAN EXPORT PROCESSING ZONE AUTHORITY Mohammed Bawa CENTRAL BANK OF NIGERIA

Risikat Bukola Bello MINISTRY OF PHYSICAL PLANNING AND URBAN DEVELOPMENT

Gilbert Benson-Oladeinbo G. ELIAS & CO. SOLICITORS AND ADVOCATES

Ibifubara Berenibara AELEX, LEGAL PRACTITIONERS & ARBITRATORS

Betty Biayeibo PUNUKA ATTORNEYS & SOLICITORS

Taofeek Bola Shittu IKEYI & ARIFAYAN

Cephas Caleb ALUKO & OYEBODE

Afolabi Caxton-Martins ADCAX NOMINEES LTD.

Mercy Chibuike-Iheama CENTRE FOR MANAGEMENT DEVELOPMENT (CMD)

Ukata Christian

AFRIGLOBE SHIPPING LINES LTD.

Kyzito Dakyen

CENTRAL BANK OF NIGERIA

Bisola Dere STERLING PARTNERSHIP

Obinna Dike ALLIANCE LAW FIRM

Damilola Durosimi-Etti OLANIWUN AJAYI LP

Colin Egemonye
GOLDSMITHS SOLICITORS

Osaro Eghobamien S.A.N. PERCHSTONE & GRAEYS

Emmanuel Egwuagu OBLA & CO.

Nnenna Ejekam NNENNA EJEKAM ASSOCIATES

Tunde Ekundayo GIANT VIEWS PLUS

David Elesinmogun ELESINMOGUN & EGWUATU

Theophilus I. Emuwa *AELEX*

Kenneth Erikume PWC NIGERIA

Idongesit Essien NIGERIAN EXPORT PROMOTION COUNCIL (NEPC)

Samuel Etuk
1ST ATTORNEYS

Samuel Etukakpan ENABLING BUSINESS ENVIRONMENT SECRETARIAT

Ekiomado Ewere-Isaiah JACKSON, ETTI & EDU

William Ezeagu NIGERIAN EXPORT PROMOTION COUNCIL (NEPC)

Nosike Ezebo IKEYI & ARIFAYAN

Anse Agu Ezetah CHIEF LAW AGU EZETAH & CO.

Kenechi Ezezika IKEYI & ARIFAYAN

Babatunde Fagbohunlu ALUKO & OYEBODE

Omowumi Fajemiroye OLANIWUN AJAYI LP Oluwabamise Fatoke PERCHSTONE & GRAEYS

Yetunde Filani WTS ADEBIYI & ASSOCIATES

Augustine Fischer APM TERMINALS

Fatai Folarin DELOITTE

Tajudeen Funsho
TAJUDEEN AO FUNSHO
AND ASSOCIATE

Bolaji Gabari SPA AJIBADE & CO.

Peter Gai CORPORATE AFFAIRS COMMISSION

Hassana Gambo
UNIVERSAL ARCHITECTS AND
ENGINEERING CONSULTS

Lionel Garrick
FORTELEGAL PARTNERS

Remi Gbajumo
MAGISTRATE COURT (LAGOS)

Akalonu Gertrude Uzochikwa CORPORATE AFFAIRS COMMISSION

Sagir Gezawa S. S. GEZAWA & CO.

Temitope Giwa OLANIWUN AJAYI LP

Osayaba Giwa-Osagie GIWA-OSAGIE & CO

Lateefat Hakeem-Bakare AJUMOGOBIA & OKEKE

Ibrahim Hashim ELECTROMECH PRIME UTILITY RESOURCES LTD.

Tokunbo Ibrahim PWC NIGERIA

Joseph Idiong ASSOCIATION OF NIGERIAN EXPORTERS

Maymunah Idris FEDERAL MINISTRY OF JUSTICE

Anjola Ige OLANIWUN AJAYI LP Chimezie Ihekweazu CHIKWEM CHAMBERS

Chidinma Ihemedu ALLIANCE LAW FIRM

Oluwabukola Iji SPA AJIBADE & CO.

Emmanuel Ikeakonwu

Nduka Ikeyi IKEYI & ARIFAYAN

Meshach Ikpe ABUBAKAR D. SANI & CO.

Funmi llamah ENABLING BUSINESS ENVIRONMENT SECRETARIAT

Ifedolapo Ilesanmi KUSAMOTU & KUSAMOTU

Oyeniyi Immanuel STREAMSOWERS & KÖHN

Ifedayo Iroche
PERCHSTONE & GRAEYS

Paul Kalejaiye KUSAMOTU & KUSAMOTU

Okorie Kalu
PUNUKA ATTORNEYS

& SOLICITORS

Evarist Kameja MKONO & CO. ADVOCATES Jelilat Kareem CRC CREDIT BUREAU LIMITED Olatunde King

BANWO & IGHODALO Dolapo Kokuyi DETAIL COMMERCIAL

SOLICITORS

Ayodele Kusamotu KUSAMOTU & KUSAMOTU

Folabi Kuti PERCHSTONE & GRAEYS

Alhassan L. Alhassan HOPE ATTORNEYS Mobolaji Ladapo OLANIWUN AJAYI LP

Abubakar Ladi Dahiru CORPORATE AFFAIRS COMMISSION

Ishaya Livinus Etsu NIGERIAN ELECTRICITY REGULATORY COMMISSION (NERC)

Tahav lorse-Sheriffs
ASSOCIATED ATTORNEY

Obinna Maduako
OLANIWUN AJAYI LP

Abubakar Mahmoud DIKKO AND MAHMOUD SOLICITORS AND ADVOCATES

Muhammad Mainassara CENTRAL BANK OF NIGERIA

Abdu Maiwada Abubakar KANO MAGISTRATE COURT

Oghogho Makinde ALUKO & OYEBODE

Brenda Masangwa MKONO & CO. ADVOCATES

Kolawole Mayomi SPA AJIBADE & CO.

Felicia Mosuro ADCAX NOMINEES LTD.

Bashir Mudi KANO URBAN PLANNING AND DEVELOPMENT AUTHORITY (KNUPDA)

Oluwatoyin Nathaniel G. ELIAS & CO. SOLICITORS AND ADVOCATES

Ugochi Ndebbio *KPMG*

Juliet Ndoh IMO STATE UNIVERSITY

Justine Nidiya CORPORATE AFFAIRS COMMISSION

Ifunanya Nwajagu FEDERAL MINISTRY OF JUSTICE

Obinna Nwankwo NATIONAL COLLATERAL REGISTRY

Ugochukwu Obi PERCHSTONE & GRAEYS

ALLIANCE LAW FIRM
Nnamdi Obinwa

V. Uche Obi

KPMG Chiiioke Odo

DELOITTE

Onyinye Odogwu PUNUKA ATTORNEYS & SOLICITORS

Abutu Odu OLAJIDE OYEWOLE LLP E.A. Offiong NATIONAL COLLATERAL REGISTRY

Ugonna Ogbuagu IKEYI & ARIFAYAN

Nelson Ogbuanya NOCS CONSULTS

Godson Ogheneochuko UDO UDOMA & BELO-OSAGIE

Ozofu Ogiemudia UDO UDOMA & BELO-OSAGIE

Abimbola Ogunbanjo CHRIS OGUNBANJO & CO. Makinde Ogunleye

CORPORATE CASTLES LTD. Yvonne Ogunoiki IKEYI & ARIFAYAN

Adebola Ogunsanya OLANIWUN AJAYI LP

Gloria Ogwu PUNUKA ATTORNEYS & SOLICITORS

Oladimeji Ojo ALUKO & OYEBODE

Cindy Ojogbo OLANIWUN AJAYI LP

Mercy Ojukwu CENTRAL BANK OF NIGERIA

Chinyere Okafor G. ELIAS & CO. SOLICITORS AND ADVOCATES

Ikenna Okafor PERCHSTONE & GRAEYS

Ngo-Martins Okonmah *ALUKO & OYEBODE* Chukwuma Okoroafor

SOLOLA & AKPANA
Chidubem Okoye
OLANIWUN AJAYI LP

Oluwatosin Okunrinboye AJUMOGOBIA & OKEKF

Stephen Ola Jagun JAGUN ASSOCIATES

Eniola Oladunjoye BANWO & IGHODALO Moshood Olajide

PWC NIGERIA

Kola B. Olatunbosun

ARCHITEXT ASSOCIATES
Funmilayo Olofintuyi
KUSAMOTU & KUSAMOTU

Adebayo Ologe PERCHSTONE & GRAEYS

Olumide Ologe CORPORATE AFFAIRS COMMISSION

Ajibola Olomola *KPMG*

Afolasade Olowe JACKSON, ETTI & EDU

Temi Olowu *UDO UDOMA & BELO-OSAGIE* Uma Olugo

1ST ATTORNEYS
Olufunke Olutoye
ALUKO & OYEBODE

Peter Oluwafemi JUDE & PARTNERS Tolulope Omidiji PWC NIGERIA

Emmanuel Omoju WTS ADEBIYI & ASSOCIATES Bayo Omole

MATRIX SOLICITORS

David Omoleye KANO DISTRIBUTION ELECTRICITY COMPANY

Seun Omothosho

CRC CREDIT BUREAU LIMITED
Oluwatunmise Omotoyinbo
OLANIWUN AJAYI LP

Funke Onakoya AKINWUNMI & BUSARI LEGAL PRACTITIONERS

Adetola Onayemi OFFICE OF THE VICE PRESIDENT

Gabriel Onojason
ALLIANCE LAW FIRM

Fred Onuobia G. ELIAS & CO. SOLICITORS AND ADVOCATES

Aaron Onyebuchi STRACHAN PARTNERS

Amede Oputa
DE SPLENDOR SOLICITORS

Nnamdi Oragwu PUNUKA ATTORNEYS & SOLICITORS

Benedict Oregbemhe SPA AJIBADE & CO.

Gbenga Oregun GMT LIMITED

Ola Orewale
AELEX, LEGAL PRACTITIONERS
& ARBITRATORS

Tunde Osasona WHITESTONE WORLDWIDE LTD.

Olufunmilayo Osifuye LAGOS STATE PHYSICAL PLANNING & DEVELOPMENT AUTHORITY

Olufemi Ososanya HLB Z.O. OSOSANYA & CO.

Ignatius Nwosu Owelle
HOMELUX CONSTRUCTION
& FOURMENT COLLID

Abraham Oyakhilome FIRST & FIRST INTERNATIONAL AGENCIES

Olajumoke Oyebode PWC NIGERIA

Oluwatomiwa Oyedara AKINWUNMI & BUSARI LEGAL PRACTITIONERS

Taiwo Oyedele PWC NIGERIA

Bukola Oyeneyin

Abiodun Oyeledun DETAIL COMMERCIAL SOLICITORS

AKANBI & WIGWE LEGAL PRACTITIONERS Olubukola Oyerinde

PWC NIGERIÁ

Ademola Oyewuni
TIGER SHIPPING

Samuel Oyeyipo NIGERIAN EXPORT PROMOTION COUNCIL (NEPC)

Patrick Oyong FEDERAL MINISTRY OF JUSTICE

Samuel Pamah
BENSON AND BROTHERS

Mahendra Pandey EKO ELECTRICITY DISTRIBUTION PLC

COMPANY

Tunde Popoola CRC CREDIT BUREAU LIMITED

Sulayman Bolanle Raheem MINISTRY OF PHYSICAL PLANNING AND URBAN DEVELOPMENT

Nura Sagir Umar HIGH COURT OF JUSTICE - KANO

Kofo Salam-Alada CENTRAL BANK OF NIGERIA

Sheriff Salami CRC CREDIT BUREAU LIMITED

Simisola Salu PWC NIGERIA

Temitope Samagbeyi EY

Abubakar Sani *ABUBAKAR D. SANI & CO.*

Yewande Senbore OLANIWUN AJAYI LP

Eric Sesu PWC NIGERIA

Taofeek 'Bola Shittu IKEYI & ARIFAYAN

Christine Sijuwade
UDO UDOMA & BELO-OSAGIE

Olusina Sipasi
AELEX, LEGAL PRACTITIONERS
& ARRITRATORS

Olugbenga Sodipo IKEYI & ARIFAYAN

Similoluwa Somuyiwa *OLANIWUN AJAYI LP*

Adeola Sunmola
UDO UDOMA & BELO-OSAGIE

Femi Sunmonu
FEMI SUNMONU &
ASSOCIATES-QAIS CONRAD
LAUREATE SOLICITORS
& NOTARY PUBLIC

Rafiu Sunmonu DELMORE ENGINEERING AND CONSTRUCTION COMPANY LIMITED

Kolade T. Olawuni BABALAKIN & CO.

ljeoma Uche *KPMG*

Kelechi Ugbeva BLACKWOOD AND STONE LP

Chinyerugo Ugoji *AELEX*

Ovie E. Ukiri *AJUMOGOBIA & OKEKE*

Aniekan Ukpanah UDO UDOMA & BELO-OSAGIE

Adamu M. Usman F.O. AKINRELE & CO.

Ebere Uzum

UDO UDOMA & BELO-OSAGIE

Uzoamaka Wemambu STANBIC IBTC BANK LTD.

Uchechukwu Wigwe AKANBI & WIGWE LEGAL PRACTITIONERS

Kamaluddeen Yahaya KAMALUDDEEN YAHAYA & CO.

Samuel Yisa

Naomi Zayumba MKONO & CO. ADVOCATES

NORWAY

NORWEGIAN BUILDING AUTHORITY

Nanette Arvesen ADVOKATFIRMAET THOMMESSEN AS

Jan L. Backer WIKBORG, REIN & CO. Eli Beck Nilsen PWC NORWAY

Stig Berge ADVOKATFIRMAET THOMMESSEN AS

Elin Bergman
MENON ECONOMICS

John Ole Bjørnerud *HAFSLUND*

Ingrid Fladberg Brucker ADVOKATFIRMA SIMONSEN VOGT WIIG

Camilla Bull HOMBLE OLSBY ADVOKATFIRMA AS

Per Arne Dæhli ADVOKATFIRMAET SELMER DA

Tron Dalheim ARNTZEN DE BESCHE ADVOKATFIRMA AS

Lars Davidsen HAFSLUND Lill Egeland ADVOKATFIRMA

SIMONSEN VOGT WIIG Knut Ekern

PWC NORWAY
Turid Ellingsen
STATENS KARTVERK

Marius Moursund Gisvold WIKBORG, REIN & CO.

Gjermund Grimsby MENON ECONOMICS

Leo A. Grünfeld MENON ECONOMICS

Jarand Gule YARA INTERNATIONAL ASA

Erlend Haaskjold ARNTZEN DE BESCHE ADVOKATFIRMA AS

Johan Astrup Heber WIKBORG, REIN & CO.

Hilde Høksnes ADVOKATFIRMAET SELMER DA

Heidi Holmelin ADVOKATFIRMAET SELMER DA

Odd Hylland PWC NORWAY

Anette Istre ADVOKATFIRMA SIMONSEN VOGT WIIG

Andreas Jarbø ADVOKATFIRMAET SELMER DA

Kyrre Width Kielland ADVOKATFIRMA RÆDER DA

Jarle Kjelingtveit UNIL AS

Eirin Kogstad ARNTZEN DE BESCHE ADVOKATFIRMA AS

Bente Langsrud ARNTZEN DE BESCHE ADVOKATFIRMA AS

Per Einar Lunde PWC NORWAY Leif Petter Madsen WIKBORG, REIN & CO.

William Peter Nordan ADVOKATFIRMA SIMONSEN VOGT WIIG

Christina Norland
ADVOKATFIRMAET SELMER DA

Ole Kristian Olsby HOMBLE OLSBY ADVOKATERMA AS

Einar Riddervold PWC NORWAY

Ståle Skutle Arneson ADVOKATFIRMA SIMONSEN VOGT WIIG

Fredrik Sparre-Enger ADVOKATFIRMAET SELMER DA

Iselin Stolpestad THE BRONNOYSUND REGISTER CENTER

Svein Sulland

ADVOKATFIRMAET SELMER DA

Liss Sunde

Kaare Christian Tapper WIKBORG, REIN & CO.

Ragnar Ulsund HAFSLUND

Kai Sølve Urke WIKBORG, REIN & CO.

Oyvind Vagan THE BRONNOYSUND REGISTER CENTER

OMAN

MUSCAT ELECTRICITY
DISTRIBUTION COMPANY

MUSCAT MUNICIPALITY

Hussein Al Balushi MAZOON ELECTRICITY COMPANY

Dali Al Habboub SNR DENTON & CO.

Hamed Amur Al Hajri OMAN CABLES INDUSTRY (SAOG)

Mohammed Al Khalili AL BUSAIDY MANSOOR IAMAL & CO.

Al Waleed Al Kiyumi SNR DENTON & CO.

Abdulredha Al Lawati SNR DENTON & CO.

Habib Murad Ali Al Raisi CENTRAL BANK OF OMAN (CBO)

Hamood Al Rawahi SAHAR ASKALAN LEGAL ADVOCACY & CONSULTANCY (SALEGAL)

Ahmed Al Salmi SAHAR ASKALAN LEGAL ADVOCACY & CONSULTANCY (SALEGAL)

Eman Al Shahry
SASLO - SAID AL
SHAHRY & PARTNERS

Said bin Saad Al Shahry SASLO - SAID AL SHAHRY & PARTNERS

Thamer Al Shahry SASLO - SAID AL SHAHRY & PARTNERS

Wafa Al Shuaibi SASLO - SAID AL SHAHRY & PARTNERS Zuhaira Al Sulaimani CURTIS MALLET - PREVOST, COLT & MOSLE LLP

Haitham Omar Albalulah MOHAMMED IBRAHIM LAW FIRM

Najat Al-Ismaily SNR DENTON & CO.

Ahmed Aljahweri M.O. HOUSING

Adil Alsobhi ALSOBHI CONSTRUCTION

Umaima Al-Wahaibi SNR DENTON & CO.

Ahmed Amor Al Esry

EΥ

Sahar Askalan SAHAR ASKALAN LEGAL ADVOCACY & CONSULTANCY (SALEGAL)

Russell Aycock PWC OMAN

Azhar Azmi SAHAR ASKALAN LEGAL ADVOCACY & CONSULTANCY (SALEGAL)

Piyush Bhandari INTUIT MANAGEMENT CONSULTANCY

Priyanka Bhandari INTUIT MANAGEMENT CONSULTANCY

Sadaf Buchanan SNR DENTON & CO.

Francis D'Souza

Jamie Gibson TROWERS & HAMLINS

Justine Harding SNR DENTON & CO.

Davis Kallukaran HORWATH MAK GHAZALI LLC

Faiz Khan AL BUSAIDY MANSOOR JAMAL & CO.

Pushpa Malani

PWC OMAN

Mansoor Jamal Malik

AL BUSAIDY MANSOOR

JAMAL & CO. Fathia Mbarak TROWERS & HAMLINS

Yashpal Mehta Unmi Muraleedharan MUAMIR DESIGN & ENGG CONSULTANCY LLC

Ahmed Naveed Farooqui OMAN CABLES INDUSTRY (SAOG)

Raghavendra Pangala SEMAC & PARTNERS LLC

Dhanalakshmi Pillai Perumal SNR DENTON & CO.

Johnson Rajan INTUIT MANAGEMENT CONSULTANCY

Mohammed Raza EY

Khalid Rhamtalah Al-Badwi RAJAB AL KATHIRI & ASSOCIATES LEGAL CONSULTANTS

Nick Simpson SNR DENTON & CO.

Ahmed Subai SASLO - SAID AL SHAHRY & PARTNERS

Roy Thomas OMAN CABLES INDUSTRY (SAOG)

Rajesh Vaidyanathan KHIMJI RAMDAS

Simon Ward

CURTIS MALLET - PREVOST,

COLT & MOSLE LLP

PAKISTAN

CARGO CORPORATION

FEDERAL BOARD OF REVENUE

MAFRSK LINE

NATIONAL ELECTRIC POWER REGULATORY AUTHORITY

Tahir Abbas MCC PORT QASIM

Zaheer Abbas Chughtai

QAISER & ABBAS ATTORNEYS

& CORPORATE COUNSELLORS

Mahmood Abdul Ghani MAHMOOD ABDUL GHANI & CO.

Umer Abdullah ABDULLAH & HUSSAIN

Farid Ud Din Ahmad

Khalil Ahmad
KARIM CHAMRER

Nadeem Ahmad ORR, DIGNAM & CO. ADVOCATES

Rana Ahmad RANA IJAZ & PARTNERS

Jawad Ahmed MUHAMMAD FAROOQ & CO. CHARTERED ACCOUNTANTS

Shabbir Ahmed MCC PORT QASIM

Shahid Ahmed
PROCON ENGINEERING PVT.
LTD., PART OF MASTER MOTOR
CORPORATION PVT LTD.

Waheed Ahmed LEGIS INN ATTORNEYS & CORPORATE CONSULTANTS

Jamil Ahmed Khan ERECTION ENGINEERS AND CONTRACTORS

Majid Ahmed Khan ERECTION ENGINEERS AND CONTRACTORS

Muhammed Anas Ajmal NAVEENA EXPORTERS

Mehmood Alam
TMT LAW SERVICES

Abbas Ali EY

Akhtar Ali AKHTAR ALI ASSOCIATES

Syed Ahmed Ali SURRIDGE & BEECHENO

Tabassum Ali
TMT LAW SERVICES
Sved Ali Zafar

MANDVIWALLA & ZAFAR

A.R. Asad

DACO INTERNATIONAL

TRANSPORT PVT. LTD.

Jam Asif Mehmood

AHMED & OAZI

Bushra Aslam
SECURITIES AND EXCHANGE
COMMISSION

Muhammad Awais

Jahanzeb Awan KHALID ANWER & CO.

Anum Azhar SAAD RASOOL LAW ASSOCIATES

Shaezer Azmat EY

Fawad Baluch KHALID ANWER & CO.

Hasan Hameed Bhatti LAHORE WASTE MANAGEMENT COMPANY

Akeel Bilgrami NAJMI BILGRAMI COLLABORATIVE PVT. LTD.

Huzaima Bukhari HUZAIMA & IKRAM

Aitzaz Aslam Chaudhary SAAD RASOOL LAW ASSOCIATES

Waheed Chaudhary LEGIS INN ATTORNEYS & CORPORATE CONSULTANTS

Salman Chima CHIMA & IBRAHIM

Khurram Shehzad Chughtai IUS & RFM

Faisal Daudpota KHALID DAUDPOTA & CO.

Junaid Daudpota
KHALID DAUDPOTA & CO.

Diana Dsouza

DATACHECK PVT. LTD.

Huma Ejaz Zaman MANDVIWALLA & ZAFAR

Ikram Fayaz QAMAR ABBAS & CO.

Kausar Fecto KAUSAR FECTO & CO. CHARTERED ACCOUNTANTS

Aman Ghanchi

Asma Ghayoor SINDH BUILDING CONTROL AUTHORITY

Irfan Mir Halepota LAW FIRM IRFAN M. HALEPOTA

Asma Hameed Khan SURRIDGE & BEECHENO

Ikramul Haq HUZAIMA & IKRAM

Salman Haq

Khalil Hashmi SYNTHETIC PRODUCTS ENTERPRISES LIMITED

Saim Hashmi AHMED & QAZI

Faiz-ul Hassan LAND ADMINISTRATION & REVENUE MANAGEMENT INFORMATION SYSTEM (LARMIS)

Mohammad Hassan Bakshi ASSOCIATION OF BUILDERS AND DEVELOPERS OF PAKISTAN (ABAD)

Khizer Hayat

DANYAL AGENCIES

Dilawar Hussain
DS ENGINEERING SERVICES

Shaukat Hussain Sved Intisar Hussain

Syed Intisar Hussain AL HAJ FAW MOTORS (PVT.) LIMITED

Azhar Iqbal QURESHI LAW ASSOCIATES

Hasan Irfan Khan IRFAN & IRFAN

LEGIS INN ATTORNEYS &
CORPORATE CONSULTANTS

Muzaffar Islam LEGIS INN ATTORNEYS & CORPORATE CONSULTANTS

llyas Jabbar STATE BANK OF PAKISTAN Tariq Nasim Jan

DATACHECK PVT. LTD. Zafarullah Jan KARACHI INTERNATIONAL

CONTAINER TERMINAL
Ismail Javed
IAVED LIMAR ENTERPRISES

Rubina Javed TEXPERTS INTERNATIONAL

M. Javed Hassan TEXPERTS INTERNATIONAL

Babur Kabir MCC PORT QASIM

Minam Karim LMA EBRAHIM HOSAIN, BARRISTERS, ADVOCATES & CORPORATE LEGAL CONSULTANTS

Habib Kazi KHALID ANWER & CO.

Mayhar Kazi RIAA BARKER GILLETTE KARACHI

Aftab Ahmed Khan SURRIDGE & BEECHENO

Ahmad Shahzad Khan MARIUM ASSOCIATES

Ameer Khan
INDUS MOTORS CO. LTD.

Arif Khan

OAMAR ABBAS & CO.

Bilal Khan AL HAJ FAW MOTORS (PVT.) LIMITED

Hilal Khan AL HAJ FAW MOTORS (PVT.) LIMITED

Jahan Khan SHAHEEN LOGISTICS PVT. LTD.

Shahzeb N. Khan RIAA BARKER GILLETTE

Shair Khan MCC PORT QASIM

Faiz Ullah Khan Niazi SAAD RASOOL LAW ASSOCIATES

Misbah Kokab
TMT LAW SERVICES

Muhammad Saleem Kundi KUNDI SERVICES I TD.

Ali Abbas Lali SAAD RASOOL LAW ASSOCIATES

Irfan Majeed
NAVEENA EXPORTERS

Mohsin Malik BUILDERS ASSOCIATES PVT. LTD.

Nadeem Malik PROCON ENGINEERING PVT. LTD., PART OF MASTER MOTOR CORPORATION PVT. LTD.

Muhammad Mansoor UF LOGISTICS

Basharat Mehmood QURESHI LAW ASSOCIATES

Aitzaz Manzoor Memon RIAA BARKER GILLETTE KARACHI

Muhammad Mudassir ADVOCATE HIGH COURT

Syed Muhammad Ijaz HUZAIMA & IKRAM Kashif Mukhtar

NATIONAL INDUSTRIES
Anwar Kashif Mumtaz

SAIDUDDUN & CO.
Faiza Muzaffar
LEGIS INN ATTORNEYS &

CORPORATE CONSULTANTS

Mohammad Nadeem

PROCON ENGINEERING PVT. LTD., PART OF MASTER MOTOR CORPORATION PVT. LTD.

Muhammad Gohar Nawaz LAHORE WASTE MANAGEMENT COMPANY

Faryal Nazir LMA EBRAHIM HOSAIN, BARRISTERS, ADVOCATES & CORPORATE LEGAL CONSULTANTS

Omaimah Nazir Owais Patel DATACHECK PVT. LTD.

Ahmad Pervez Mirza

ARCHITECTS AFFILIATION

Faisal Perwaiz Umer PERWAIZ UMAR ENTERPRISES

Shahbakht Pirzada RIAA BARKER GILLETTE KARACHI

Khushbakht Qaiser QAISER & ABBAS ATTORNEYS & CORPORATE COUNSELLORS

Zarfishan Qaiser QAISER & ABBAS ATTORNEYS & CORPORATE COUNSELLORS

Naveed Qamar PROCON ENGINEERING PVT. LTD., PART OF MASTER MOTOR CORPORATION PVT. LTD.

Adnan Qureshi QURESHI LAW ASSOCIATES

Junaid Qureshi PAKISTAN INTERNATIONAL CONTAINER TERMINAL

Abdul Rahman QAMAR ABBAS & CO.

Nageen Rahman KPMG

Zaki Rahman LMA EBRAHIM HOSAIN, BARRISTERS, ADVOCATES & CORPORATE LEGAL CONSULTANTS

Arslan Rana MCC PORT QASIM

Kashif Rasheed
PAK SUZUKI MOTOR CO. LTD.

Ghulam Rasool HAIDER SHAMSI & CO., CHARTERED ACCOUNTANTS

Saad Rasool SAAD RASOOL LAW ASSOCIATES

Tayyab Raza TMT LAW SERVICES

Abdur Razzaq QAMAR ABBAS & CO.

Khalid A. Rehman SURRIDGE & BEECHENO

Saad Saboor

Ahmed Saeed SAAD RASOOL LAW ASSOCIATES

Rana Sajjad RANA IJAZ & PARTNERS

Aftab Salahuddin

Jawad A. Sarwana *ABRAHAM & SARWANA*

Shakil Sarwar
GHANDHARA NISSAN I TD

Mohammad Ali Seena SURRIDGE & BEECHENO

Zulfiqar Shah LAND ADMINISTRATION & REVENUE MANAGEMENT INFORMATION SYSTEM (LARMIS)

Muhammad Shahid SYNTHETIC PRODUCTS ENTERPRISES LIMITED

Shabir Sharif MASTRADE21

Arshad Shehzad TAXPERTS

Adnan Sheikh AKRAM SHEIKH LAW ASSOCIATES

Barrister Sherjeel AKRAM SHEIKH LAW ASSOCIATES

Muneeb Ahmed Shiekh MANDVIWALLA & ZAFAR

Muhammad Siddique SECURITIES AND EXCHANGE COMMISSION

Masood Siddiqui ASHAKOOR & BROS

Ameena Suhail QURESHI LAW ASSOCIATES

Haris Syed Raza GERRY'S DNATA PVT. LTD.

Muhammad Tahir STATE BANK OF PAKISTAN

Waqas Ahmed Tamimi DELOITTE YOUSUF ADIL, CHARTERED ACCOUNTANTS

Ali Thaheem SURRIDGE & BEECHENO

Saud ul-Hassan *EY*

Farhan Ullah ATTORNEY

Fiza Usama LEGIS INN ATTORNEYS & CORPORATE CONSULTANTS

Chaudhary Usman LMA EBRAHIM HOSAIN, BARRISTERS, ADVOCATES & CORPORATE LEGAL CONSULTANTS Hana Yahyal SAIDUDDUN & CO.

Muhammad Yousuf HAIDER SHAMSI & CO., CHARTERED ACCOUNTANTS

Syed Zeeshan Ali

PALAU

Jun Aclan

Kenneth Barden
ATTORNEY-AT-LAW

Tito Cabunagan PALAU PUBLIC UTILITY CORPORATION

Maria Cristina Castro WESTERN CAROLINE TRADING CO.

Anthony Frazier

Sterlina Gabriel BUREAU OF LAND AND SURVEYS

Wilbert Kamerang PALAU SHIPPING COMPANY, INC.

Mouias Kangichi
KOROR STATE GOVERNMENT

Carlos Mariano CARLOS MARIANO LAW FIRM

Ramsey Ngiraibai KOROR PLANNING AND ZONING OFFICE

Techur Rengulbai
BUREAU OF PUBLIC WORKS

William L. Ridpath
WILLIAM L. RIDPATH,
ATTORNEY-AT-LAW (AMCIT)

V. Tikei Sbal
FINANCIAL INSTITUTIONS
COMMISSION

Rhinehart Silas
BUREAU OF REVENUE,
CUSTOMS AND TAXATION

Ken Sugiyama
PALAU PUBLIC UTILITY
CORPORATION

Sylcerius Tewalei BUREAU OF LABOUR

PANAMA

Alvaro Aguilar LOMBARDI AGUILAR GROUP

Gabriel Aguilar

Aristides Anguizola

MORGAN & MORGAN Mercedes Araúz de Grimaldo

MORGAN & MORGAN Khatiya Asvat

PATTON, MORENO & ASVAT Fernando Aued

PATTON, MORENO & ASVAT Francisco A. Barrios G. PWC PANAMA

Gustavo Adolfo Bernal ETESA

Klaus Bieberach Schriebl

Giovanna Cardellicchio *APC BURÓ SA* Johanna Castillo

ARIAS LAW

Luis Chalhoub ICAZA, GONZALEZ-RUIZ & ALEMAN

Julio César Contreras III AROSEMENA NORIEGA & CONTRERAS

Gonzalo Córdoba

Juan Carlos Croston MANZANILLO INTERNATIONAL TERMINAL OPERATOR MIT

Eduardo De Alba ARIAS, FÁBREGA & FÁBREGA

Claudio De Castro ARIAS, FÁBREGA & FÁBREGA

Jorge G. Lombardi Dutari LOMBARDI AGUILAR GROUP

Marisol Ellis ICAZA, GONZALEZ-RUIZ & ALEMAN

Felipe Escalona GALINDO, ARIAS & LÓPEZ

Ricardo Eskildsen Morales ESKILDSEN & ESKILDSEN

María Cristina Fábrega ARIAS LAW

Juan Pablo Fabrega Polleri FABREGA, MOLINO & MULINO

L. Fernandes THE PANAMA MARITIME CHAMBER

Michael Fernandez CÁMARA PANAMEÑA DE LA CONSTRUCCIÓN (CAPAC)

Enna Ferrer ALFARO, FERRER & RAMÍREZ

Angie Guzmán MORGAN & MORGAN

Edgar Herrera GALINDO, ARIAS & LÓPEZ

Jorge L. Lara T. INGENIERÍA LARA SA

Cristina Lewis de la Guardia GALINDO, ARIAS & LÓPEZ

Esteban Lopez Moreno KATZ Y LOPEZ

Ivette Elisa Martínez Saenz PATTON, MORENO & ASVAT

Olmedo Miranda Boyd AROSEMENA NORIEGA & CONTRERAS

David M. Mizrachi Fidanque MIZRACHI, DAVARRO & URIOLA

Erick Rogelio Muñoz SUCRE, ARIAS & REYES

Mayrolis Parnther *ARIAS LAW*

Hassim Patel PWC PANAMA

Sebastián Perez UNION FENOSA -EDEMET - EDECHI

Nayda Price PATTON, MORENO & ASVAT

Linda Quintero PINZON LOZANO & ASOCIADOS ARQUITECTOS

Anel Roach
ALEMAN, CORDERO,
GALINDO & LEE

Mario Rognoni AROSEMENA NORIEGA & CONTRERAS Nelson E. Sales ALFARO, FERRER & RAMÍREZ

Daniel Sessa GALINDO, ARIAS & LÓPEZ

Yinnis Solís de Amaya UNION FENOSA -EDEMET - EDECHI

Hermes Tello ELECTROMECHANICAL CONSULTING GROUP

Ramón Varela MORGAN & MORGAN

Gabriela Vasquez GALINDO, ARIAS & LÓPEZ

Mario Vlieg ALEMAN, CORDERO, GALINDO & LEE

PAPUA NEW GUINEA

CREDIT & DATA BUREAU LIMITED

PWC PAPUA NEW GUINEA

Rob Addis PENTAGON FREIGHT SERVICES (PNG) LTD.

lan Clarke DENTONS

Paul Cullen DENTONS Rebecca Cullen

DENTONS Gibson Geroro

GERORO LAWYERS

Simon Guidecoq

Lea Henao STEAMSHIPS TRADING COMPANY LTD.

Clarence Hoot INVESTMENT PROMOTION AUTHORITY

Lauari Ikavape INVESTMENT PROMOTION AUTHORITY

Timothy Koris
PNG POWER LTD.

Sarah Kuman ALLENS

Peter Lowing

LEAHY LEWIN NUTLEY
SUITIVAN

Doug Mageo PNG POWER LTD.

Stephen Massa DENTONS

Steve Patrick

GADENS LAWYERS

Ray Paul PNG CUSTOMS SERVICE

Daroa Peter INVESTMENT PROMOTION AUTHORITY

Lou Pipi NCDC MUNICIPALITY

Nancy Pogla ALLENS LINKLATERS

Desmond Pokajam INVESTMENT PROMOTION AUTHORITY

Herjit Saini DENTONS

Renee Siaguru ALLENS Sinton Spence Mbe SINTON SPENCE CHARTERED ACCOUNTANTS

Lilian Sukot PNG POWER LTD.

Alex Tongayu
INVESTMENT PROMOTION
ALITHORITY

Sally Weatherstone DENTONS

Stuart Wilson LCS ELECTRICAL & MECHANICAL CONTRACTORS

Alicia Yen HEALY CONSULTANTS GROUP PLC

PARAGUAY

Perla Alderete VOUGA ABOGADOS

Bruno Angulo PWC PARAGUAY

Sandybelle Avalos RUSSELL BEDFORD INTERNATIONAL

Enrique Benitez
BDO AUDITORES CONSULTORES

Maximo Gustavo Benitez Gimenez SUPERINTENDENCIA DE BANCOS - BCP

Alex Berkemeyer
BERKEMEYER, ATTORNEYS
& COUNSELORS

Hugo T. Berkemeyer BERKEMEYER, ATTORNEYS & COUNSELORS

Juan Ramírez Biedermann ESTUDIO JURÍDICO LIVIERES GUGGIARI

Carlos Cañete BDO AUDITORES CONSULTORES

Pedro Cuevas ADMINISTRACIÓN NACIONAL DE ELECTRICIDAD

Sergio Dejesus KEMPER – DEJESUS & PANGRAZIO ABOGADOS Y CONSULTORES

Natalia Enciso Benitez NOTARY PUBLIC

Maria Ines Galeano
OLMEDO ABOGADOS

Néstor Gamarra SERVIMEX SACI

Liliana Maria Giménez de Castillo DIRECCIÓN GENERAL DE LOS REGISTROS PÚBLICOS

Lourdes Gonzalez DIRECCIÓN GENERAL DE LOS REGISTROS PÚBLICOS

Nadia Gorostiaga PWC PARAGUAY

Sigfrido Gross Brown ESTUDIO JURIDICO GROSS BROWN

GROSS BROWN
Marcelo Gul Pavoni
TMF GROUP

Carl Gwynn GWYNN & GWYNN -LEGAL COUNSELLORS

Norman Gwynn SUPREME COURT OF JUSTICE

Manfred Heyn FERRERE ABOGADOS Christian Kemper KEMPER – DEJESUS & PANGRAZIO ABOGADOS Y CONSULTORES

Gabriel Lamas ONIX SACI CONSULTING + ENGINEERING

Pablo Livieres Guggiari ESTUDIO JURÍDICO LIVIERES GUGGIARI

Nestor Loizaga FERRERE ABOGADOS Augusto Mengual

Oscar A. Mersan Galli MERSÁN ABOGADOS

María Esmeralda Moreno Rodríguez Alcalá MORENO RUFFINELLI & ASOCIADOS

Monica Núñez BERKEMEYER, ATTORNEYS & COUNSELORS

Anibal Pangrazio
KEMPER – DEJESUS &
PANGRAZIO ABOGADOS
Y CONSUITORES

Rocío Penayo MORENO RUFFINELLI & ASOCIADOS

Yolanda Pereira BERKEMEYER, ATTORNEYS & COUNSELORS

María Antonia Ramírez de Gwynn GWYNN & GWYNN -LEGAL COUNSELLORS

Veronica Recalde KEMPER – DEJESUS & PANGRAZIO ABOGADOS Y CONSULTORES

Mauricio Salgueiro VOUGA ABOGADOS

Rafael Salomoni SALOMONI & ASOCIADOS

Cecilia Sánchez VOUGA ABOGADOS

Angela Schaerer de Sosa ESCRIBANA PÚBLICA

Carlos Torres GRUPO IBD

Maria Gloria Triguis Gonzalez BERKEMEYER, ATTORNEYS & COUNSELORS

Emmanuel Trulls
FERRERE ABOGADOS

Andres Vera VOUGA ABOGADOS

David Vera VOUGA ABOGADOS

Walter Vera VOUGA ABOGADOS

Carlos Vouga VOUGA ABOGADOS Rodolfo Vouga Muller

VOUGA ABOGADOS

PERU

AGUIRRE ABOGADOS & ASESORES

WHITE & CASE SC

Guillermo Acuña Roeder RUBIO LEGUÍA NORMAND

Marco Antonio Alarcón Piana ESTUDIO LUIS ECHECOPAR GARCÍA SRL Cesar Angulo MUÑIZ, RAMÍREZ, PERÉZ-TAIMAN & OLAYA ABOGADOS

Evelin Aragon Grados

Jimy Atunga Rios M.A.V. LOGISTICA Y TRANSPORTE SA

Guilhermo Auler
AULER Y PINTO ABOGADOS

Brian Avalos PAYET, REY, CAUVI, PÉREZ ABOGADOS

Arelis Avila Tagle

Jose Luis Ayllon Carreño CÁMARA PERUANA DE LA CONSTRUCCIÓN

Guillermo Bracamonte MIRANDA & AMADO

Stephany Giovanna Bravo de Rueda Arce RANSA COMERCIAL SA

Wilfredo Caceres ESTUDIO MUÑIZ, RAMIREZ, PEREZ-TAIMAN & OLAYA

Renzo Camaiora

GALLO BARRIOS PICKMANN

Fernando Castro MUÑIZ, RAMÍREZ, PERÉZ-TAIMAN & OLAYA ABOGADOS

Alvaro Chuquipiondo BARRIOS & FUENTES ABOGADOS

Sandra Copacondori BARRIOS & FUENTES ABOGADOS

Tomas Cosco RUSSELL BEDFORD PERÚ -MEMBER OF RUSSELL BEDFORD INTERNATIONAL

Ricardo de la Piedra ESTUDIO OLAECHEA, MEMBER OF LEX MUNDI

Jose Dedios PAYET, REY, CAUVI, PÉREZ ABOGADOS

Carlos Roberto Drago Llanos

Alex Espinoza PWC PERU

Hugo Espinoza Rivera

María del Pilar Falcón Castro ESTUDIO LLONA & BUSTAMANTE ABOGADOS

Napoleón Fernández

Fiama Fernandez Saldamando CONUDFI Luis Enrique Narro Forno

SUNAT Luis Fuentes BARRIOS & FUENTES

Julio Gallo

ABOGADOS

GALLO BARRIOS PICKMANN Lorena Galvez

GALLO BARRIOS PICKMANN Alejandra Giufra Chavez ESTUDIO LLONA & BUSTAMANTE ABOGADOS

Diego Gomez

BARRIOS & FUENTES

ABOGADOS

Rafael Gonzales
BARRIOS & FUENTES
AROGADOS

Gerardo Guzman
DELMAR UGARTE ABOGADOS

Carlos Hernández Ladera RANSA COMERCIAL SA

Jose Antonio Honda ESTUDIO OLAECHEA, MEMBER OF LEX MUNDI

Diego Huertas del Pino BARRIOS & FUENTES ABOGADOS

Felipe Eduardo Iannacone Silva SUNAT

César Ballón Izquierdo RANSA COMERCIAL SA

Sacha Larrea SCOTIABANK PERU

Alexandra Lemke BARRIOS & FUENTES ABOGADOS

Gonzalo Leo BARRIOS & FUENTES ABOGADOS

Juan Carlos Leon Siles

German Lora PAYET, REY, CAUVI, PÉREZ ABOGADOS

Rafael Lulli Meyer REBAZA, ALCÁZAR & DE LAS CASAS ABOGADOS FINANCIEROS

Cesar Luna Victoria RUBIO LEGUÍA NORMAND

Milagros Maravi Sumar RUBIO LEGUÍA NORMAND

Orlando Marchesi PWC PERU

Carlos Martínez Ebell RUBIO LEGUÍA NORMAND

Jesús Matos ESTUDIO OLAECHEA, MEMBER OF LEX MUNDI

Gino Menchola PWC PERU

Jorge Miranda RUBIO LEGUÍA NORMAND

Diego Muñiz ESTUDIO OLAECHEA, MEMBER OF LEX MUNDI

Juan Carlos Novoa SOCIEDAD NACIONAL DE MINERÍA, PETRÓLEO Y ENERGÍA

Lilian Oliver SUNARP

Alexandra Orbezo REBAZA, ALCÁZAR & DE LAS CASAS ABOGADOS FINANCIEROS

Luis Orrego DELMAR UGARTE ABOGADOS

Ariel Orrego-Villacorta BARRIOS & FUENTES ABOGADOS

Cristina Oviedo PAYET, REY, CAUVI, PÉREZ ABOGADOS

David Pacheco ESTUDIO OLAECHEA, MEMBER OF LEX MUNDI

Nélida Palacios SUNARP Roxana Antonieta Pantigozo Delgado SUNAT

Edmundo Paredes SUPERINTENDENCY OF BANKING, INSURANCE AND PRIVATE PENSION FUND ADMINISTRATOR

Lucianna Polar ESTUDIO OLAECHEA, MEMBER OF LEX MUNDI

Angélica Portillo Flores SUNARP

Juan Manuel Prado Bustamante ESTUDIO LLONA & BUSTAMANTE ABOGADOS

Maribel Príncipe Hidalgo RUBIO LEGUÍA NORMAND

María José Puertas GALLO BARRIOS PICKMANN

Cesar Puntriano PWC PERU

Manuel Quindimil CÁMARA DE COMERCIO AMERICANA DEL PERÚ

Bruno Marchese Quintana RUBIO LEGUÍA NORMAND

Fernando M. Ramos BARRIOS & FUENTES ABOGADOS

Alonso Rey Bustamante PAYET, REY, CAUVI, PÉREZ ABOGADOS

José Miguel Reyes BARRIOS & FUENTES ABOGADOS

Andrea Rieckhof
GALLO BARRIOS PICKMANN

Andres Rieckhof REBAZA, ALCÁZAR & DE LAS CASAS ABOGADOS FINANCIEROS

Anggie Rivera BARRIOS & FUENTES ABOGADOS

Juan Manuel Robles RUBIO LEGUÍA NORMAND

Erick Rojas CÁMARA PERUANA DE LA CONSTRUCCIÓN

Martin Ruggiero PAYET, REY, CAUVI, PÉREZ ABOGADOS

Felix Arturo Ruiz Sanchez RUBIO LEGUÍA NORMAND

Carolina Sáenz RUBIO LEGUÍA NORMAND

Carolina Salcedo ESTUDIO MUÑIZ, RAMIREZ, PEREZ-TAIMAN & OLAYA

Raúl Sanchez BARRIOS & FUENTES ABOGADOS

Raul Sanchez Sabogal

Pablo Santos CONUDFI

Pablo Santos Curo ADEX

Victor Scarsi LUZ DEL SUR

Martin Serkovic ESTUDIO OLAECHEA, MEMBER OF LEX MUNDI Hugo Silva RODRIGO, ELÍAS, MEDRANO ABOGADOS

Ricardo P. Silva ESTUDIO MUÑIZ, RAMIREZ, PEREZ-TAIMAN & OLAYA

Carla Sinchi PAYET, REY, CAUVI, PÉREZ ABOGADOS

Enrique Sebastián Soto Ruiz CONGRESO DE LA REPUBLICA

Jose Steck

Edmundo Taboada BARRIOS & FUENTES ABOGADOS

Carlos Tapia NPG ABOGADOS

Claudia Tejada BARRIOS & FUENTES ABOGADOS

Xenia Tello ESTUDIO OLAECHEA, MEMBER OF LEX MUNDI

Ricardo Arturo Toma Oyama SUNAT

Arturo Tuesta PWC PERU

Manuel A. Ugarte
DELMAR UGARTE ABOGADOS

Jean A. Unda Valverde SOCIEDAD NACIONAL DE MINERÍA, PETRÓLEO Y ENERGÍA

Jack Vainstein
VAINSTEIN & INGENIEROS SA

Erick Valderrama RUSSELL BEDFORD PERÚ - MEMBER OF RUSSELL BEDFORD INTERNATIONAL

Yelitza Valdivia MIRANDA & AMADO

Mitchell Alex Valdiviezo Del Carpio RUBIO I EGUÍA NORMAND

Manuel Villa-García ESTUDIO OLAECHEA, MEMBER OF LEX MUNDI

Rafael Villaran ESTUDIO LUIS ECHECOPAR GARCÍA SRL

Agustín Yrigoyen GARCÍA SAYÁN ABOGADOS

Sabino Zaconeta Torres ASOCIACIÓN PERUANA DE AGENTES MARÍTIMOS

PHILIPPINES

CREDIT INFORMATION CORPORATION

DEPARTMENT OF ENERGY

Go Abigail
SIGUION REYNA MONTECILLO
& ONGSIAKO

Juan Paolo Agbayani MARTINEZ VERGARA GONZALEZ & SERRANO

Ma. Carmen Agcaoili-Orena AGCAOILI & ASSOCIATES

Shirley Alinea MARTINEZ VERGARA GONZALEZ & SERRANO

Charina Amanda B. Javier SKALA ARCHITECTS
Henry D. Antonio
KPMG R G. MANARAT & CO.

Rosario Carmela Asutria SEC

Francis Avellana BAP CREDIT BUREAU, INC.

Alex B. Runes MERALCO

Manuel Batallones BAP CREDIT BUREAU, INC.

TRADECON TRADING & CONSTRUCTION Vera Marie Bautista

Merope Bautista

SYCIP SALAZAR HERNANDEZ & GATMAITAN Rosario Cherry Bernaldo SHAREHOLDERS ASSOCIATION OF THE

PHILIPPINES (SHAREPHIL)

Ronald Bernas

QUISUMBING TORRES,

MEMBER FIRM OF BAKER &

MCKENZIE INTERNATIONAL Irene Joy Besido Garcia KAPUNAN GARCIA & CASTILLO LAW OFFICES

Kristine Bongcaron

MARTINEZ VERGARA

GONZALEZ & SERRANO

Pearl Grace Cabali PUYAT JACINTO SANTOS LAW OFFICE

Juan Arturo Iluminado Cagampang de Castro DE CASTRO & CAGAMPANG-DE CASTRO LAW FIRM

Justina Callangan SEC

Renato Calma ORTEGA, BACORRO, ODULIO, CALMA & CARBONELL

Roselle Caraig ISLA LIPANA & CO.

Mia Carmela Imperial QUISUMBING TORRES, MEMBER FIRM OF BAKER & MCKENZIE INTERNATIONAL

Domingo Castillo SYCIP SALAZAR HERNANDEZ & GATMAITAN

Jon Edmarc R. Castillo SYCIP SALAZAR HERNANDEZ & GATMAITAN

Luis M. Catibayan BUREAU OF IMPORT SERVICES

Ria Danielle Ching KPMG R.G. MANABAT & CO.

Kenneth L. Chua QUISUMBING TORRES, MEMBER FIRM OF BAKER & MCKENZIE INTERNATIONAL

Juan Paolo E. Colet

Toni Angeli Coo

Karl Raymond Cruz SYCIP SALAZAR HERNANDEZ & GATMAITAN

Robert Dalaodao IN-LINE FORWARDER

Thomas John Thaddeus de Castro AGCAOILI & ASSOCIATES

Emerico O. de Guzman ANGARA ABELLO CONCEPCION REGALA & CRUZ LAW OFFICES (ACCRALAW) Hector De Leon, Jr.
SYCIP SALAZAR HERNANDEZ
& GATMAITAN

Ann Sherrol De los Santos SHAREHOLDERS ASSOCIATION OF THE PHILIPPINES (SHAREPHIL)

Anthony Dee SYCIP SALAZAR HERNANDEZ & GATMAITAN

Corazon Del Castillo SIGUION REYNA MONTECILLO & ONGSIAKO

Evelyn Dela Cerna FAST LINK

Aimee Rose dela Cruz ISLA LIPANA & CO.

Jenny Jean Domino SYCIP SALAZAR HERNANDEZ & GATMAITAN

Rolando Ducut IN-LINE FORWARDER

Alexander Dy VILLANUEVA GABIONZA & DY LAW OFFICES

Karla Eunice PAREDES GARCIA AND GOLEZ LAW OFFICE

Colonel Jesus Fernandez
LOCAL GOVERNMENT
OF OUFZON CITY

Florida Fomaneg ISLA LIPANA & CO.

Catherine Franco QUISUMBING TORRES, MEMBER FIRM OF BAKER & MCKENZIE INTERNATIONAL

Arnelito Garcia
AB GARCIA
CONSTRUCTION INC.

Geraldine S. Garcia FOLLOSCO MORALLOS & HERCE

Vicente Gerochi IV SYCIP SALAZAR HERNANDEZ & GATMAITAN

Ma. Cecilia Gironella GIRONELLA LAW OFFICE

Carlo Miguel Romeo S. Go SYCIP SALAZAR HERNANDEZ & GATMAITAN

Manuel Z. Gonzalez MARTINEZ VERGARA GONZALEZ & SERRANO

George Matthew Habacon SYCIP SALAZAR HERNANDEZ & GATMAITAN

Judy Hao ANGARA ABELLO CONCEPCION REGALA & CRUZ LAW OFFICES (ACCRALAW)

Jose Emmanuel Hernandez DE GUZMAN SAN DIEGO MEIIA & HERNANDEZ

Tadeo F. Hilado ANGARA ABELLO CONCEPCION REGALA & CRUZ LAW OFFICES (ACCRALAW)

Benito Jose L. de los Santos ABS LAW FIRM

Charmane Kanahashi PAREDES GARCIA AND GOLEZ LAW OFFICE

Justin Vincent La Chica ROMULO, MABANTA, BUENAVENTURA, SAYOC & DE LOS ANGELES, MEMBER OF LEX MUNDI Carina Laforteza SYCIP SALAZAR HERNANDEZ & GATMAITAN

Fredieric Landicho NAVARRO AMPER & CO.

Hiyasmin Lapitan SYCIP SALAZAR HERNANDEZ & GATMAITAN

Everlene Lee ANGARA ABELLO CONCEPCION REGALA & CRUZ LAW OFFICES (ACCRALAW)

Jennifer Lee QUASHA ANCHETA PENA & NOLASCO

Jeva Lee AB GARCIA CONSTRUCTION INC.

Ana Liezl Pelayo IN-LINE FORWARDER

Joyce Liza Chan QUISUMBING TORRES, MEMBER FIRM OF BAKER & MCKENZIE INTERNATIONAL

Roane Alfredo Lopez ORTEGA, BACORRO, ODULIO, CALMA & CARBONELL

Herbert M. Bautista LOCAL GOVERNMENT OF QUEZON CITY

Mel A. Macaraig CASTILLO LAMAN TAN PANTALEON & SAN JOSE

Sam Angelo Maducdoc KPMG R.G. MANABAT & CO.

Marlon G. Mariano LOCAL GOVERNMENT OF QUEZON CITY

Hector A. Martinez PLATON, MARTINEZ FLORES SAN PEDRO & LEAÑO

Michael Mejia DE GUZMAN SAN DIEGO MEJIA & HERNANDEZ

Enriquito J. Mendoza ROMULO, MABANTA, BUENAVENTURA, SAYOC & DE LOS ANGELES, MEMBER OF LEX MUNDI

Maria Teresa Mercado-Ferrer SYCIP SALAZAR HERNANDEZ & GATMAITAN

Marianne Miguel SYCIP SALAZAR HERNANDEZ & GATMAITAN

Jesusito G. Morallos FOLLOSCO MORALLOS & HERCE

Gregorio S. Navarro NAVARRO AMPER & CO.

Perpetua Calliope Ngo MARTINEZ VERGARA GONZALEZ & SERRANO

Krisanto Karlo Nicolas NICOLAS & DE VEGA LAW OFFICES

Harold Ocampo ISLA LIPANA & CO.

Jude Ocampo OCAMPO & SURALVO LAW OFFICES

Karen Ocampo OCAMPO & SURALVO LAW OFFICES

Gwyneth Ong MARTINEZ VERGARA GONZALEZ & SERRANO Mariah-Rose Rafaela Ong KPMG R.G. MANABAT & CO.

Maria Christina Ortua SYCIP SALAZAR HERNANDEZ & GATMAITAN

Ma. Milagros Padernal UY SINGSON ABELLA & CO.

Sheila Mae Panares

Benedicto Panigbatan SYCIP SALAZAR HERNANDEZ & GATMAITAN

Gil Christopher Paredes KPMG R.G. MANABAT & CO.

Hilario Paredes PAREDES GARCIA & GOLEZ LAW OFFICE

Ma. Patricia Paz SYCIP SALAZAR HERNANDEZ & GATMAITAN

Maria Pilar Pilares-Gutierrez CASTILLO LAMAN TAN PANTALEON & SAN JOSE

Maybellyn Pinpin-Malayo ISLA LIPANA & CO.

Hailin Quintos SYCIP SALAZAR HERNANDEZ & GATMAITAN

Revelino Rabaja ISLA LIPANA & CO.

Janice Kae Ramirez QUASHA ANCHETA PENA & NOLASCO

Frederika Rentoy LOCAL GOVERNMENT OF QUEZON CITY

Elaine Patricia S. Reyes-Rodolfo ANGARA ABELLO CONCEPCION REGALA & CRUZ LAW OFFICES (ACCRALAW)

Leandro Ben Robediso KPMG R.G. MANABAT & CO.

Pedro P. Rodriguez LOCAL GOVERNMENT OF QUEZON CITY

Ricardo J. Romulo ROMULO, MABANTA, BUENAVENTURA, SAYOC & DE LOS ANGELES, MEMBER OF LEX MUNDI

Renz Jeffrey A. Ruiz SYCIP SALAZAR HERNANDEZ & GATMAITAN

Patrick Henry D. Salazar QUISUMBING TORRES, MEMBER FIRM OF BAKER & MCKENZIE INTERNATIONAL

Neptali Salvanera ANGARA ABELLO CONCEPCION REGALA & CRUZ LAW OFFICES (ACCRALAW)

Rodolfo San Diego DE GUZMAN SAN DIEGO MEJIA & HERNANDEZ

Jennilyn Sio SHAREHOLDERS ASSOCIATION OF THE PHILIPPINES (SHAREPHIL)

Neil Sison
SISON CORILLO PARONE & CO.

Felice Suzanne Soria ANGARA ABELLO CONCEPCION REGALA & CRUZ LAW OFFICES (ACCRALAW)

Manilyn Rose Sotelo ISLA LIPANA & CO.

Erdan Suero Cristina Suralvo

OCAMPO & SURALVO LAW OFFICES

Shennan Sy KALAW SY VIDA SELVA & CAMPOS

Fidel T. Valeros PUYAT JACINTO SANTOS LAW OFFICE

Gloria Victoria Y. Taruc ENERGY REGULATORY COMMISSION

Carlos Martin Tayag ROMULO, MABANTA, BUENAVENTURA, SAYOC & DE LOS ANGELES, MEMBER OF LEX MUNDI

Amando Tetangco Jr.
BANGKO SENTRAL NG PILIPINAS

Jolina Pauline Tuazon PUYAT JACINTO SANTOS LAW OFFICE

Roland Glenn Tuazon ROMULO, MABANTA, BUENAVENTURA, SAYOC & DE LOS ANGELES, MEMBER OF LEX MUNDI

Martin Victorino Cusi VILLANUEVA GABIONZA & DY LAW OFFICES

Virginia B. Viray PUYAT JACINTO SANTOS LAW OFFICE

Gil Roberto Zerrudo QUISUMBING TORRES, MEMBER FIRM OF BAKER & MCKENZIE INTERNATIONAL

POLAND

ENERGY REGULATORY OFFICE

NAPRAWA KABLI ENERGETYCZNYCH ANDRZEJ ROGOWSKI

Wojciech Andrzejewski KANCELARIA PRAWNA PISZCZ, NOREK I WSPÓLNICY SP.K.

Marcin Bącal CHAJEC, DON-SIEMION & ZYTO LEGAL ADVISORS

Tomasz Baranczyk PWC POLAND

Michał Barłowski WARDYŃSKI & PARTNERS

Justyna Bartnik MORAWSKI & PARTNERS LAW FIRM

Wojciech Bieganski DLA PIPER WIATER SP.K.

Paulina Blukacz MINISTRY OF FINANCE

Joanna Bugajska *JAMP*

Rafał Burda DLA PIPER WIATER SP.K.

Kinga Cekiera BREVELLS CEKIERA OLEKSIEWICZ SP.K.

Olga Chodorowska KAMIŃSKI & PARTNERS KANCELARIA PRAWNICZA SP.K.

Małgorzata Chruściak CMS CAMERON MCKENNA

Łukasz Chruściel RACZKOWSKI PARUCH LAW FIRM IUS LABORIS POLAND GLOBAL HR LAWYERS Karolina Czapska RACZKOWSKI PARUCH LAW FIRM IUS LABORIS POLAND GLOBAL HR LAWYERS

Katarzyna Czwartosz WHITE & CASE M. STUDNIAREK I WSPÓLNICY - KANCELARIA PRAWNA SP.K.

Michał Dąbrowski MINISTRY OF JUSTICE

Aleksandra Danielewicz DLA PIPER WIATER SP.K.

Andrzej Dmowski RUSSELL BEDFORD POLAND SP. Z O.O. - MEMBER OF RUSSELL BEDFORD INTERNATIONAL

Ewa Don-Siemion CHAJEC, DON-SIEMION & ZYTO LEGAL ADVISORS

Bartosz Draniewicz KANCELARIA PRAWA GOSPODARCZEGO I EKOLOGICZNEGO DR BARTOSZ DRANIEWICZ

Edyta Dubikowska SQUIRE PATTON BOGGS

Patryk Filipiak FILIPIAKBABICZ LEGAL, ZIMMERMAN FILIPIAK RESTRUKTURYZACJA SA

Maciej Geromin ALLERHAND INSTITUTE

Michał Gliński WARDYŃSKI & PARTNERS

Magdalena Gmur DLA PIPER WIATER SP.K. Rafał Godlewski

WARDYŃSKI & PARTNERS
Bartosz Groele

ALLERHAND INSTITUTE Andrzej Grześkiewicz

Marcin Hołówka KANCELARIA ADWOKATA MARCINA HOŁÓWKI

Łukasz Iwański ENERGOMIX

Michal Jadwisiak WHITE & CASE M. STUDNIAREK I WSPÓLNICY - KANCELARIA PRAWNA SP.K.

Jakub Jędrzejak WKB WIERCIŃSKI, KWIECIŃSKI, BAEHR SP.K.

Magdalena Kalińska WKB WIERCIŃSKI, KWIECIŃSKI, BAEHR SP.K.

Mateusz Kaliński KANCELARIA PRAWA RESTRUKTURYZACYJNEGO I UPADLOSCIOWEGO TATARA I WSPOLPRACOWNICY

Karolina Kalucka DLA PIPER WIATER SP.K.

Aleksandra Kaminska DENTONS

Tomasz Kański SOŁTYSIŃSKI KAWECKI & SZLEZAK

lwona Karasek-Wojciechowicz JAGIELLONIAN UNIVERSITY

Zbigniew Korba DELOITTE DORADZTWO PODATKOWE SP. Z O.O.

Jacek Korzeniewski BAKER & MCKENZIE

Aleksandra Kozlowska DLA PIPER WIATER SP.K.

Adam Królik KANCELARIA PRAWA RESTRUKTURYZACYJNEGO I UPADLOSCIOWEGO TATARA I WSPOLPRACOWNICY

lga Kwasny MOORE STEPHENS CENTRAL AUDIT SP. Z O.O.

Ewa Łachowska-Brol Wierzbowski Eversheds Sutherland Sp.K., Member OF Eversheds Sutherland (Furope) Himited

Wojciech Langowski

Katarzyna Lawinska BAKER & MCKENZIE

Agnieszka Lehwark DLA PIPER WIATER SP.K.

Monika Leszko DLA PIPER WIATER SP.K.

Konrad Piotr Lewandowski MAURICE WARD & CO. SP. Z.O.O.

Agnieszka Lisiecka WARDYŃSKI & PARTNERS

Tomasz Listwan MOORE STEPHENS CENTRAL AUDIT SP. Z O.O.

Paweł Ludwiniak

Konrad Marciniuk
MILLER CANFIELD

Adam Marszałek DLA PIPER WIATER SP.K.

Pawel Meus GIDE LOYRETTE NOUEL POLAND WARSAW

Tomasz Michalik MDDP MICHALIK DŁUSKA DZIEDZIC I PARTNERZY

Anna Miernik

Tomasz Milewski MILLER CANFIELD

Joanna Młot CMS CAMERON MCKENNA

Adam Morawski MORAWSKI & PARTNERS LAW FIRM

Grzegorz Namiotkiewicz

Michal Niemirowicz-Szczytt LEX IUVAT KANCELARIA RADCY PRAWNEGO MICHAL NIEMIROWICZ-SZCZYTT

Dominika Nowak

DLA PIPER WIATER SP.K.

Marta Osowska WHITE & CASE M. STUDNIAREK I WSPÓLNICY - KANCELARIA PRAWNA SP.K.

Tomasz Ostrowski White & Case M. Studniarek I WSPÓLNICY - KANCELARIA PRAWNA SP.K.

Sławomir Paruch RACZKOWSKI PARUCH LAW FIRM IUS LABORIS POLAND GLOBAL HR LAWYERS

Krzysztof Pawlak SOŁTYSIŃSKI KAWECKI & SZLĘZAK Agata Pawlak-Jaszczak KANCELARIA PRAWNA PISZCZ, NOREK I WSPÓLNICY SP.K.

Malgorzata Pietrzak-Paciorek
BAKER & MCKENZIE

Mariusz Purgał TOMASIK, PAKOSIEWICZ, GROELE ADWOKACI I RADCOWIE PRAWNI SP.P.

Anna Ratajczyk-Sałamacha GIDE LOYRETTE NOUEL POLAND WARSAW

Radosław Rudnik CHAJEC, DON-SIEMION & ZYTO LEGAL ADVISORS

Szymon Sakowski DLA PIPER WIATER SP.K.

Marek Sawicki DLA PIPER WIATER SP.K.

Gabriela Siegmund SOŁTYSIŃSKI KAWECKI & SZLEZAK

Karol Skibniewski SOŁTYSIŃSKI KAWECKI & SZLĘZAK

Michal Snitko-Pleszko BLACKSTONES

Marek Sosnowski GIDE LOYRETTE NOUEL POLAND WARSAW

Maciej Stepien PWC POLAND

Małgorzata Studniarek DLA PIPER WIATER SP.K.

Michał Subocz WHITE & CASE M. STUDNIAREK I WSPÓLNICY - KANCELARIA PRAWNA SP.K.

Michal Suska

Filip Świtała MINISTRY OF FINANCE

Jadwiga Szabat ECOVIS SYSTEM REWIDENT SP. Z O.O.

Leonart Szanajca-Kossakowski DLA PIPER WIATER SP.K.

Emil Szczepanik
MINISTRY OF JUSTICE

Łukasz Szegda WARDYŃSKI & PARTNERS

Marcelina Szwed

DLA PIPER WIATER SP.K.

Maciej Szwedowski SOUIRE PATTON BOGGS

Karol Tatara
KANCELARIA PRAWA

KANCELAKIA PKAWA RESTRUKTURYZACYJNEGO I UPADLOSCIOWEGO TATARA I WSPOLPRACOWNICY

Dariusz Tokarczuk GIDE LOYRETTE NOUEL POLAND WARSAW

Mateusz Tusznio WARDYŃSKI & PARTNERS

Dominika Wagrodzka BNT NEUPERT ZAMORSKA & ZAMORSKA PARTNERZY SP.J.

Emilia Waszkiewicz BAKER & MCKENZIE

Cezary Wernic
MINISTRY OF FINANCE

Sebastian Wieczorek DENTONS Anna Wietrzyńska-Ciołkowska DLA PIPER WIATER SP.K.

Anna Wojciechowska WKB WIERCIŃSKI, KWIECIŃSKI, BAEHR SP.K.

Jakub Woliński BNT NEUPERT ZAMORSKA & ZAMORSKA PARTNERZY SP.J.

Steven Wood BLACKSTONES

Anna Wyrzykowska WKB WIERCIŃSKI, KWIECIŃSKI, BAEHR SP.K.

Edyta Zalewska GIDE LOYRETTE NOUEL POLAND WARSAW

Maciej Zalewski WHITE & CASE M. STUDNIAREK I WSPÓLNICY - KANCELARIA PRAWNA SP.K.

Anna Ziemian DLA PIPER WIATER SP.K.

Darius Zimnicki CHAJEC, DON-SIEMION & ZYTO LEGAL ADVISORS

Agnieszka Ziółek CMS CAMERON MCKENNA

Katarzyna Zukowska WARDYŃSKI & PARTNERS

Krzysztof Żyto CHAJEC, DON-SIEMION & ZYTO LEGAL ADVISORS

PORTUGAL

Victor Abrantes
INTERNATIONAL SALES AGENT

Anabela Aguilar Salvado PEDRO RAPOSO & ASSOCIADOS

Bruno Andrade Alves PWC PORTUGAL

Igor Amarii MBS ADVOGADOS

Joana Andrade Correia RAPOSO BERNARDO & ASSOCIADOS

Luís Antunes LUFTEC – TÉCNICAS ELÉCTRICAS LDA

Filipa Arantes Pedroso MORAIS LEITÃO, GALVÃO TELES, SOARES DA SILVA & ASSOCIADOS, MEMBER OF LEX MUNDI

Miguel Azevedo GARRIGUES PORTUGAL SLP - SUCURSAL

João Banza PWC PORTUGAL

Manuel P. Barrocas BARROCAS ADVOGADOS

Jeanine Batalha Ferreira PWC PORTUGAL

Mark Bekker BEKKER LOGISTICA

Antonio Belmar da Costa ASSOCIAÇÃO DOS AGENTES DE NAVEGAÇÃO DE PORTUGAL (AGEPOR)

Andreia Bento Simões MORAIS LEITÃO, GALVÃO TELES, SOARES DA SILVA & ASSOCIADOS, MEMBER OF LEX MUNDI

João Bettencourt da Camara CREDINFORMAÇÕES - EQUIFAX João Cadete de Matos BANCO DE PORTUGAL

Susana Caetano PWC PORTUGAL

Vicente Caldeira Pires PEDRO RAPOSO & ASSOCIADOS

Inës Calor CICS.NOVA, UNIVERSIDADE NOVA DE LISBOA

Francisco Campilho EDP DISTRIBUIÇÃO -ENERGIA, SA

Vitor Campos NATIONAL LABORATORY FOR CIVIL ENGINEERING - LNEC

Rui Capote PLEN - SOCIEDADE DE ADVOGADOS, RL

Fernando Cardoso da Cunha GALI MACEDO & ASSOCIADOS

João Carneiro MIRANDA & ASSOCIADOS

Petra Carreira GARRIGUES PORTUGAL SLP - SUCURSAL

Isa Carvalho MBS ADVOGADOS

Jaime Carvalho Esteves PWC PORTUGAL

Filipa Castanheira de Almeida MORAIS LEITÃO, GALVÃO TELES, SOARES DA SILVA & ASSOCIADOS, MEMBER OF LEX MUNDI

Tiago Castanheira Marques ABREU ADVOGADOS

João Duarte de Sousa GARRIGUES PORTUGAL SLP - SUCURSAL

Sara Ferraz Mendonça MORAIS LEITÃO, GALVÃO TELES, SOARES DA SILVA & ASSOCIADOS, MEMBER OF LEX MUNDI

Ana Luisa Ferreira ABREU ADVOGADOS

Rita Ferreira Lopes MORAIS LEITÃO, GALVÃO TELES, SOARES DA SILVA & ASSOCIADOS, MEMBER OF LEX MUNDI

Eduardo Fonseca PWC PORTUGAL

Rui Gloria TOCHA, CHAVES & ASSOCIADOS, SROC - MEMBER OF RUSSELL BEDFORD INTERNATIONAL

Nuno Gundar da Cruz MORAIS LEITÃO, GALVÃO TELES, SOARES DA SILVA & ASSOCIADOS, MEMBER OF LEX MUNDI

Tiago Lemos PLEN - SOCIEDADE DE ADVOGADOS, RL

Bruno Lobato MOUTEIRA GUERREIRO, ROSA AMARAL & ASSOCIADOS - SOCIEDADE DE ADVOGADOS RL

Helga Lopes Ribeiro MOUTEIRA GUERREIRO, ROSA AMARAL & ASSOCIADOS - SOCIEDADE DE ADVOGADOS RL Tiago Gali Macedo GALI MACEDO & ASSOCIADOS

Ana Margarida Maia MIRANDA & ASSOCIADOS

Carlos Pedro Marques EDP DISTRIBUIÇÃO -ENERGIA, SA

Catarina Medeiros PWC PORTUGAL

Patricia Melo Gomes MORAIS LEITÃO, GALVÃO TELES, SOARES DA SILVA & ASSOCIADOS, MEMBER OF LEX MUNDI

Joaquim Luís Mendes GRANT THORNTON CONSULTORES LDA.

Andreia Morins

António Mouteira Guerreiro MOUTEIRA GUERREIRO, ROSA AMARAL & ASSOCIADOS - SOCIEDADE DE ADVOGADOS RL

Rita Nogueira Neto GARRIGUES PORTUGAL SI P - SUCURSAI

Eduardo Paulino MORAIS LEITÃO, GALVÃO TELES, SOARES DA SILVA & ASSOCIADOS, MEMBER OF LEX MUNDI

João Branco Pedro NATIONAL LABORATORY FOR CIVIL ENGINEERING - LNEC

Inga Petkelyte-Kilikeviciene KPL LEGAL

Pedro Catão Pinheiro GALI MACEDO & ASSOCIADOS

Acácio Pita Negrão PLEN - SOCIEDADE DE ADVOGADOS, RL

Margarida Ramalho ASSOCIAÇÃO DE EMPRESAS DE CONSTRUÇÃO, OBRAS PÚBLICAS E SERVIÇOS

Sara Reis MIRANDA & ASSOCIADOS

Maria João Ricou CUATRECASAS, GONÇALVES PEREIRA, RL (PORTUGAL)

Ana Robin de Andrade MORAIS LEITÃO, GALVÃO TELES, SOARES DA SILVA & ASSOCIADOS, MEMBER OF LEX MUNDI

Telmo Rodrigues

ABREU ADVOGADOS

Filomena Rosa
INSTITUTO DOS REGISTOS
E DO NOTARIADO

Pedro Rosa GARRIGUES PORTUGAL SLP - SUCURSAL

Francisco Salgueiro
NEVILLE DE ROUGEMONT
& ASSOCIADOS

Maria do Ceu Santiago MBS ADVOGADOS

Filipe Santos Barata GÓMEZ-ACEBO & POMBO ABOGADOS, SLP SUCURSAL EM PORTUGAL

Cláudia Santos Malaquias MIRANDA & ASSOCIADOS

Cristina Serrazina PEDRO RAPOSO & ASSOCIADOS Ana Sofia Silva CUATRECASAS, GONÇALVES PEREIRA, RL (PORTUGAL)

Rui Silva

João Silva Pereira BARROCAS ADVOGADOS

Inês Sousa Godinho GÓMEZ-ACEBO & POMBO ABOGADOS, SLP SUCURSAL EM PORTUGAL

Francisco Sousa Guedes SGOC SOUSA GUEDES, OLIVEIRA COUTO & ASSOCIADOS, SOC. ADVOGADOS RL

Carmo Sousa Machado ABREU ADVOGADOS

Rui Souto RAPOSO SÁ MIRANDA & ASSOCIADOS

Ricardo Veloso PWC ANGOLA

Diogo Vitorino Martins MOUTEIRA GUERREIRO, ROSA AMARAL & ASSOCIADOS - SOCIEDADE DE ADVOGADOS RL

PUERTO RICO (U.S.)

AUTORIDAD DE ENERGÍA ELÉCTRICA

Martha L. Acevedo-Peñuela O'NEILL & BORGES LLC

Olga Angueira COLEGIO DE ARQUITECTOS Y ARQUITECTOS PAISAJISTAS DE PUERTO RICO

Antonio A. Arias-Larcada MCCONNELL VALDÉS LLC

Hermann Bauer O'NEILL & BORGES LLC

Jorge Capó Matos O'NEILL & BORGES LLC Odemaris Chacon

ESTRELLA, LLC

Manuel De Lemos

MANUEL DE LEMOS

AIA ARQUITECTOS

Carla Diaz PWC PUERTO RICO

Antonio Escudero Viera MCCONNELL VALDÉS LLC

Ubaldo Fernandez
O'NEILL & BORGES LLC

Alfonso Fernández

Nelson William González COLEGIO DE NOTARIOS DE PUERTO RICO

Pedro Janer CMA ARCHITECTS & ENGINEERS LLP

Rubén M. Medina-Lugo CANCIO, NADAL, RIVERA & DÍAZ

Oscar O. Meléndez-Sauri MALLEY TAMARGO & MELÉNDEZ-SAURI LLC

Juan Carlos Méndez REICHARD & ESCALERA

Antonio Molina PIETRANTONI MÉNDEZ & ALVAREZ LLC Luis Mongil-Casasnovas CANCIO, NADAL, RIVERA & DÍAZ

Jose Armando Morales Rodriguez JAM CARGO SALES INC.

Jhansel Núñez

Virmarily Pacheco COLEGIO DE NOTARIOS DE PUERTO RICO

Diego R. Puello Álvarez MCCONNELL VALDÉS LLC

Marta Ramirez O'NEILL & BORGES LLC

Roberto E. Reyes Perez REYES PEREZ & ASSOCIATES LLC

Jesus Rivera BANCO POPULAR DE PUERTO RICO

Kenneth Rivera-Robles FPV & GALÍNDEZ CPAS, PSC - MEMBER OF RUSSELL BEDFORD INTERNATIONAL

Victor Rodriguez
MULTITRANSPORT
& MARINE CO.

Victor Rodriguez PWC PUERTO RICO

Edgardo Rosa FPV & GALÍNDEZ CPAS, PSC - MEMBER OF RUSSELL BEDFORD INTERNATIONAL

Jorge M. Ruiz Montilla MCCONNELL VALDÉS LLC

Jaime Santos PIETRANTONI MÉNDEZ & ALVAREZ LLC

Tania Vazquez Maldonado BANCO POPULAR DE PUERTO RICO

Raúl Vidal y Sepúlveda OMNIA ECONOMIC SOLUTIONS LLC

QATAR

Hani Al Naddaf AL TAMIMI & COMPANY ADVOCATES & LEGAL CONSULTANTS

Abdulla Mohamed Al Naimi QATAR CREDIT BUREAU

Grace Alam BADRI AND SALIM EL MEOUCHI LAW FIRM, MEMBER OF INTERLEGES

Rashed Albuflasa NOBLE GLOBAL LOGISTICS

Mohammad Alkhalifa MINISTRY OF JUSTICE

Maitha Al-Naemi MINISTRY OF JUSTICE

Maryam Al-Thani QATAR CREDIT BUREAU

Zied Alzobi MINISTRY OF JUSTICE

Amira Awad MINISTRY OF JUSTICE

MINISTRY OF JUSTIC Imran Ayub KPMG OATAR

Piyush Bhandari INTUIT MANAGEMENT CONSULTANCY Priyanka Bhandari INTUIT MANAGEMENT CONSUITANCY

Alexis Coleman
PINSENT MASONS LLP

Michael Earley SULTAN AL-ABDULLA & PARTNERS

Fouad El Haddad LALIVE LLC

Ahmed Eljaale AL TAMIMI & COMPANY ADVOCATES & LEGAL CONSULTANTS

Dalal K. Farhat Harb FD CONSULT

Mohammed Fouad SULTAN AL-ABDULLA & PARTNERS

Walid Honein BADRI AND SALIM EL MEOUCHI LAW FIRM, MEMBER OF INTERLEGES

Rafiq Jaffer AL TAMIMI & COMPANY ADVOCATES & LEGAL CONSULTANTS

Tamsyn Jones KPMG QATAR

Dani Kabbani EVERSHEDS

Upuli Kasthuriarachchi PWC QATAR

Pradeep Kumar DIAMOND SHIPPING SERVICES

Frank Lucente
AL TAMIMI & COMPANY
ADVOCATES & LEGAL
CONSULTANTS

Seem Maleh
AL TAMIMI & COMPANY
ADVOCATES & LEGAL
CONSULTANTS

Julie Menhem EVERSHEDS

Muhammad Mitha AL TAMIMI & COMPANY ADVOCATES & LEGAL CONSULTANTS

Peter Motti DENTONS

Sujani Nisansala PWC OATAR

Neil O'Brien

Ferdinand Ray Ona II
NOBLE GLOBAL LOGISTICS

Michael Palmer SQUIRE PATTON BOGGS (MEA) LLP

Sony Pereira NATIONAL SHIPPING AND MARINE SERVICES COMPANY WLL

Johnson Rajan INTUIT MANAGEMENT CONSULTANCY

Sohaib Rubbani PWC QATAR

Lilia Sabbagh BADRI AND SALIM EL MEOUCHI LAW FIRM, MEMBER OF INTERLEGES

Mohamed Samy
MINISTRY OF JUSTICE

Murad Sawalha AL TAMIMI & COMPANY ADVOCATES & LEGAL CONSULTANTS

Zain Al Abdin Sharar QATAR INTERNATIONAL COURT AND DISPUTE RESOLUTION CENTRE

Ali Sophie TALAL ABU-GHAZALEH LEGAL (TAG-LEGAL)

Abdul Aziz Mohammed Sorour MINISTRY OF JUSTICE

Tabara Sy LALIVE LLC

ROMANIA

ARHIPAR SRL

Elena Abdulgani MCGREGOR & PARTNERS SCA

Daniel Alexie

Cosmin Anghel
CLIFFORD CHANCE BADEA SCA

Mihai Anghel TUCA ZBÂRCEA & ASOCIAȚII

Gabriela Anton TUCA ZBÂRCEA & ASOCIAȚII

Francesco Atanasio FNFI

Ioana Avram EVERSHEDS LINA & GUIA SCA

Andreea Badea DLA PIPER DINU SCA

Andrei Badiu 3B EXPERT AUDIT - MEMBER OF RUSSELL BEDFORD INTERNATIONAL

Georgiana Balan D&B DAVID ŞI BAIAS LAW FIRM

Florina Balanescu ENEL

Irina Elena Bănică POP & PARTNERS SCA ATTORNEYS-AT-LAW

Paula Boteanu
DLA PIPER DINU SCA

Mihai Bucuiuman

Sandra Cahu DLA PIPER DINU SCA Maria Cambien

PWC ROMANIA
Victor Cândea
STATE INSPECTORATE
FOR CONSTRUCTIONS

loana Cercel D&B DAVID ŞI BAIAS LAW FIRM

Marius Chelaru STOICA & ASOCIAȚII -SOCIETATE CIVILĂ DE AVOCAȚI

Teodor Chirvase Veronica Cocârlea

JINGA & ASOCIAŢII

Raluca Coman CLIFFORD CHANCE BADEA SCA

Razvan Constantinescu DENTONS EUROPE - TODOR SI ASOCIATII SPARL

Paula Corban DLA PIPER DINU SCA

Anamaria Corbescu DENTONS EUROPE - TODOR SI ASOCIATII SPARL Oana Cornescu TUCA ZBÂRCEA & ASOCIAȚII

Sergiu Cretu ŢUCA ZBÂRCEA & ASOCIAŢII

Alexandru Cristea ȚUCA ZBÂRCEA & ASOCIAȚII

Tiberiu Csaki DENTONS EUROPE - TODOR SI ASOCIATII SPARL

Radu Damaschin NESTOR NESTOR DICULESCU KINGSTON PETERSEN

Anca Danilescu ZAMFIRESCU RACOȚI & PARTNERS ATTORNEYS-AT-LAW

Dan Dascalu D&B DAVID ŞI BAIAS LAW FIRM

Adrian Deaconu TAXHOUSE SRL

Luminița Dima NESTOR NESTOR DICULESCU KINGSTON PETERSEN

Rodica Dobre PWC ROMANIA

Monia Dobrescu MUŞAT & ASOCIAŢII

Constantin Dragos-Mircea OFFICE OF ARCHITECTURE

Laura Adina Duca NESTOR NESTOR DICULESCU KINGSTON PETERSEN

Alina Dumitrascu CABINET CONSULTANTA ECONOMICA MERCESCU

Geanina Dumitru ENEL (FORMER ELECTRICA MUNTENIA SUD)

Nastasia Dumitru DLA PIPER DINU SCA

Lidia Dutu DLA PIPER DINU SCA Serban Epure

BIROUL DE CREDIT

Iulia Ferăstrău-Grigore

MARAVELA & ASOCIAȚII
Raluca Gabor

ŢUCA ZBÂRCEA & ASOCIAȚII Adriana Gaspar

NESTOR NESTOR DICULESCU KINGSTON PETERSEN

Monica Georgiadis DLA PIPER DINU SCA

Ştefan Ghenciulescu ORDINUL ARHITECŢILOR DIN ROMANIA

George Ghitu MUŞAT & ASOCIAŢII

Fanizzi Giuseppe ENEL

Ana-Maria Hrituc

Magda Grigore MARAVELA & ASOCIAȚII

Adina Grosu DENTONS EUROPE - TODOR SI ASOCIATII SPARL

PROTOPOPESCU, PUSCAS SI ASOCIAȚII Florentina Hurdubei ȚUCA ZBÂRCEA & ASOCIAȚII

Romina lancu DLA PIPER DINU SCA

Camelia lantuc
CLIFFORD CHANCE BADEA SCA

Alexandra Ichim

Alina Ignat REGIONAL INSPECTORATE FOR CONSTRUCTIONS BUCHAREST

Mariana Ionescu ORDINUL ARHITECȚILOR DIN ROMANIA

Cătălina Iordache BUCHAREST CITY HALL

Diana Emanuela Ispas NESTOR NESTOR DICULESCU KINGSTON PETERSEN

Horia Ispas TUCA ZBÂRCEA & ASOCIAȚII

Cristian Lina EVERSHEDS LINA & GUIA SCA

Edita Lovin RETIRED JUDGE OF ROMANIAN SUPREME COURT OF JUSTICE

lleana Lucian MUSAT & ASOCIATII

Madalina Mailat
CLIFFORD CHANCE BADEA SCA

Smaranda Mandrescu POP & PARTNERS SCA ATTORNEYS-AT-LAW

Gelu Titus Maravela MARAVELA & ASOCIAȚII

Alexandra-Mikaela Măruţoiu NESTOR NESTOR DICULESCU KINGSTON PETERSEN

Neil McGregor MCGREGOR & PARTNERS SCA

Mariana Mercescu CABINET CONSULTANTA ECONOMICA MERCESCU

Mirela Metea MARAVELA & ASOCIATII

Maria Cristina Metelet POP & PARTNERS SCA ATTORNEYS-AT-LAW

Cătălina Mihăilescu ȚUCA ZBÂRCEA & ASOCIAȚII

Stefan Mihartescu D&B DAVID ŞI BAIAS LAW FIRM

Mihaela Mitroi

Marian Mustareata NATIONAL BANK OF ROMANIA

Adriana Neagoe NATIONAL BANK OF ROMANIA Larisa-Georgiana Negoias

DLA PIPER DINU SCA

Manuela Marina Nestor

NESTOR NESTOR DICUI ESCU

KINGSTON PETERSEN Andreea Nica DLA PIPER DINU SCA

Theodor Catalin Nicolescu NICOLESCU & PERIANU LAW FIRM

Raluca Onufreiciuc SĂVESCU & ASOCIATII

Gabriela Oprea CLIFFORD CHANCE BADEA SCA

Andrei Ormenean
MUSAT & ASOCIATII

Bogdan Papandopol DENTONS EUROPE - TODOR SI ASOCIATII SPARL

Mircea Parvu SCPA PARVU SI ASOCIATII

Gheorghe Pătrașcu BUCHAREST CITY HALL Laurentiu Petre SĂVESCU & ASOCIAȚII

Sergiu Petrea SC TECTO ARHITECTURA SRL

Ana Maria Placintescu MUŞAT & ASOCIAŢII

Carolina Pletniuc EVERSHEDS LINA & GUIA SCA

Claudiu Pop POP & PARTNERS SCA ATTORNEYS-AT-LAW

Mihai Popa *MUŞAT & ASOCIAŢII* Alina Elena Popescu *MARAVELA & ASOCIAŢII*

Iulian Popescu MUŞAT & ASOCIAŢII

Mariana Popescu NATIONAL BANK OF ROMANIA

Tiberiu Potyesz BITRANS LTD.

Olga Preda POP & PARTNERS SCA ATTORNEYS-AT-LAW

Elena Monica Preotescu DLA PIPER DINU SCA

Sebastian Radocea
TUCA ZBÂRCEA & ASOCIATII

Laura Radu STOICA & ASOCIAŢII -SOCIETATE CIVILĂ DE AVOCAŢI

Magdalena Raducanu DENTONS EUROPE - TODOR SI ASOCIATII SPARL

Alexandra Radulescu DLA PIPER DINU SCA

Dana Rădulescu

Argentina Rafail DENTONS EUROPE - TODOR SI ASOCIATII SPARL

Corina Ricman CLIFFORD CHANCE BADEA SCA

Bogdan Riti MUŞAT & ASOCIAŢII

Ioan Roman MARAVELA & ASOCIAȚII

Angela Rosca TAXHOUSE SRL

Florica Salaytah STATE INSPECTORATE FOR CONSTRUCTIONS

Cristina Sandu TAXHOUSE SRL

Raluca Sanucean TUCA ZBÂRCEA & ASOCIAȚII

Andrei Săvescu SĂVESCU & ASOCIAȚII

Corina Simion PWC ROMANIA

Alina Solschi MUŞAT & ASOCIAŢII

Oana Soviani DENTONS EUROPE - TODOR SI ASOCIATII SPARL

Diana Stan ORDINUL ARHITECŢILOR DIN ROMANIA

Georgiana Stan

Ionut Stancu NESTOR NESTOR DICULESCU KINGSTON PETERSEN

Marie-Jeanna Stefanescu RATEN-CITON Tania Stefanita TAXHOUSE SRL

Sorin Corneliu Stratula STRATULA MOCANU & ASOCIATII

Cătălina Sucaciu MARAVELA & ASOCIAȚII

Alina Tacea MUŞAT & ASOCIAŢII

Felix Tapai

Diana Tătulescu NESTOR NESTOR DICULESCU KINGSTON PETERSEN

Amelia Teis D&B DAVID ȘI BAIAS LAW FIRM

lulian Țepure ORDINUL ARHITECȚILOR DIN ROMANIA

Ciprian Timofte TUCA ZBÂRCEA & ASOCIAȚII

Anda Todor DENTONS EUROPE - TODOR SI ASOCIATII SPARL

Adela Topescu PWC ROMANIA

Andra Trantea
DLA PIPER DINU SCA

Madalina Trifan DENTONS EUROPE - TODOR SI ASOCIATII SPARL

Ada Ţucă JINGA & ASOCIAŢII

Cristina Tutuianu PWC ROMANIA

Andrei Vartires DENTONS EUROPE - TODOR SI ASOCIATII SPARL

Cosmin Vasilescu DENTONS EUROPE - TODOR SI ASOCIATII SPARL

Cristina Gabriela Vedel POP & PARTNERS SCA ATTORNEYS-AT-LAW

Luigi Vendrami DHL INTERNATIONAL ROMANIA

Daniel Nicolae Vinerean

Maria Vlad

JINGA & ASOCIAŢII

Andrei Zaharescu
BUCHAREST CITY HALL

Stefan Zamfirescu
ZAMFIRESCU RACOŢI &
PARTNERS ATTORNEYS-AT-LAW

RUSSIAN FEDERATION

FEDERAL CUSTOMS SERVICE

FEDERAL SERVICE FOR STATE REGISTRATION, CADASTER AND CARTOGRAPHY IN MOSCOW

FEDERAL SERVICE FOR STATE REGISTRATION, CADASTER AND CARTOGRAPHY IN ST. PETERSBURG

HYUNDAI MOTOR MANUFACTURING RUS, LLC

INTRANS

MOSENERGOSBYT

SAINT PETERSBURG SUPPLY COMPANY

WHITE & CASE LLP RUSSIA

Andrei Afanasiev BAKER & MCKENZIE - CIS, LIMITED Teymur Akhundov ALRUD LAW FIRM

Vera Akimkina Andrei Andreev UNIFFEDER

Anatoly E. Andriash NORTON ROSE FULBRIGHT (CENTRAL EUROPE) LLP

Aleksei Anisimov KHAZOV, KASHKIN & PARTNERS

Vitaly Anisimov GRATA INTERNATIONAL

Irina Anyukhina ALRUD LAW FIRM

Suren Avakov AVAKOV TARASOV & PARTNERS

Vladimir S. Averyanov LAW OFFICE OF AVERYANOV & OLENEV

Anna Babich

MANNHEIMER SWARTLING

Vladimir Barbolin

Marc Bartholomy CLIFFORD CHANCE

Gleb Bazurin LINIYA PRAVA LAW FIRM

Edward Bekeschenko
BAKER & MCKENZIE - CIS,
LIMITED

Evgenia Belokon NORTON ROSE FULBRIGHT (CENTRAL EUROPE) LLP

Victoria Belykh

OKB - UNITED CREDIT BUREAU

Artem Berlin KACHKIN & PARTNERS Mikhail Beshtoyev

Dmitry Bessolitsyn
PRICEWATERHOUSECOOPERS

Roman Bevzenko PEPELIAEV GROUP

Ekaterina Boeva ALRUD LAW FIRM

Sergey Bogatyev BEITEN BURKHARDT RECHTSANWÄLTE (ATTORNEYS-AT-LAW)

Andrey Bondarchuk
COMMITTEE ON URBAN
DEVELOPMENT AND
ARCHITECTURE OF
ST PETERSBURG

Natalia Borisevich
UNITED CONSULTING GROUP

Julia Borozdna
PEPELIAEV GROUP

Thomas Brand BRAND & PARTNER

Olga Chirkova HANNES SNELLMAN ATTORNEYS LTD.

Alexander Chizhov

Dmitry Churin CAPITAL LEGAL SERVICES

Marat Davletbaev NEKTOROV, SAVELIEV & PARTNERS

Darya Degtyareva ALRUD LAW FIRM Svetlana Demicheva

German Derbushev
PRICEWATERHOUSECOOPERS
LEGAL

Yana Dianova GRATA INTERNATIONAL

Daniel Dmitriev ENERGIA LLC

Olga Duchenko KACHKIN & PARTNERS

Elizaveta Dvoinishnikova CAPITAL LEGAL SERVICES Arslan Dyakiev

PRICEWATERHOUSECOOPERS LEGAL

Natalia Dybina KHAZOV, KASHKIN & PARTNERS

Sergey Fedorov BORENIUS ATTORNEYS RUSSIA LTD.

Victoria Feleshtin LEVINE BRIDGE Ilya Fomin GOLSBLAT BLP

Dzhaniko Gagua N-LOGISTICS

Marsel Galiautdinov JSC LUKOIL

Magomed Gasanov ALRUD LAW FIRM

Vladimir Vladimirovich Golobokov CENTER FOR INNOVATION AND INFORMATION TECHNOLOGY FOUNDATION

Lidia Gorshkova PEPELIAEV GROUP

Anton Grebennikov FWD FREIGHT AND FORWARDING

Vladimir Grigoriyev COMMITTEE ON URBAN DEVELOPMENT AND ARCHITECTURE OF ST PETERSBURG

Anna Grishchenkova KORELSKIY ISCHUK ASTAFIEV (KIAP)

Igor Guschev DUVERNOIX LEGAL

Teymur Guseynov EGOROV PUGINSKY AFANASIEV & PARTNERS

George Gutiev GOLSBLAT BLP Roman Ibriyev

MOESK
Anton Isakov
GOLSBLAT BLP

Roman Ishmukhametov BAKER & MCKENZIE

Polina Kachkina KACHKIN & PARTNERS Nikita Kalinichenko

NEKTOROV, SAVELIEV & PARTNERS Maxim Kalinin BAKER & MCKENZIE

Lilia Kalinina PENNVILLE HOLDINGS LIMITED Nadezhda Karavanova DEPARTMENT OF URBAN PLANNING POLICY OF MOSCOW

Kamil Karibov BEITEN BURKHARDT RECHTSANWÄLTE (ATTORNEYS-AT-LAW)

Pavel Karpunin CAPITAL LEGAL SERVICES

Ekaterina Karunets BAKER & MCKENZIE - CIS, LIMITED

Roman Kashkin KHAZOV, KASHKIN & PARTNERS

Ivan Khaydurov HOUGH TROFIMOV & PARTNERS

Evgeny Khazanov ROLL STANDARD

Snezhana Kitaeva

LENENERGO Ksenia Kochneva

DLA PIPER

Vadim Kolomnikov DEBEVOISE & PLIMPTON LLP

Oleg Kolotilov KULKOV, KOLOTILOV & PARTNERS (KK&P)

Aleksey Konevsky PEPELIAEV GROUP

Anastasia Konovalova NORTON ROSE FULBRIGHT (CENTRAL EUROPE) LLP

Vadim Konyushkevich LINIYA PRAVA LAW FIRM

Alexander Korkin PEPELIAEV GROUP Evgenia Korotkova

DECHERT LLP Evgeniy Koshkarov

Igor Kostennikov YUST LAW FIRM

ARIVIST

Vadim Kovalyov CAPITAL LEGAL SERVICES

Dmitriy Kozlov
UNITED CONSULTING GROUP

Alyona Kozyreva NORTON ROSE FULBRIGHT (CENTRAL EUROPE) LLP

Leonid Kropotov DLA PIPER

Ekaterina Krylova AGENCY FOR STRATEGIC INITIATIVES

Elena Kukushkina BAKER & MCKENZIE - CIS, LIMITED

Leonid Kulakov COMMITTEE ON URBAN DEVELOPMENT AND ARCHITECTURE OF ST PETERSBURG

Dmitry Kunitsa MORGAN LEWIS

Roman Kuzmin LINIYA PRAVA LAW FIRM

Sergei L. Lazarev RUSSIN & VECCHI

Ekaterina Lazorina

Bogdan Lebed
BUDMAKS CONSTRUCTION

Sergei Lee CASTRÉN & SNELLMAN INTERNATIONAL LTD.

Evgeny Lidzhiev LIDINGS LAW FIRM

Sergey Likhachev GOLSBLAT BLP

Anastasiya Likhanova GEOMETRIYA

Gregory Linkov CENTER FOR INNOVATION AND INFORMATION TECHNOLOGY FOUNDATION

Yulia Litovtseva PEPELIAEV GROUP

Dmitry Lobachev KHRENOV & PARTNERS

Maxim Losik CASTRÉN & SNELLMAN INTERNATIONAL LTD.

Stepan Lubavsky

Yulia Ludinova COMMITTEE ON URBAN DEVELOPMENT AND ARCHITECTURE OF ST PETERSBURG

Sergey Lyadov TRANS BUSINESS

Ilya Lyubchenko
UNITED CONSULTING GROUP

Aleksandr Lyuboserdov PROFESSIONAL LEGAL CENTER

Alexei Yurievich Makarovsky

Bagel Maksim Anatolyevich GARANT ENERGO

Sofya Mamonova NORTON ROSE FULBRIGHT (CENTRAL EUROPE) LLP

Alisa Manaka MOESK

Vilena Mandrika RUSSIN & VECCHI

lgor Marmalidi PEPELIAEV GROUP

Igor Matveyev BORENIUS ATTORNEYS RUSSIA LTD.

Ekaterina Mayorova ALRUD LAW FIRM

Vladimir Meleshin EXPRESS REGISTRATOR

Anastasia Mergasova CAPITAL LEGAL SERVICES Maria Mikhailova

MORGAN LEWIS
Stanislav Mikhaylov
HOLDING RBI

Nadezhda Minina NEKTOROV, SAVELIEV & PARTNERS

Dmitry Mishin
PRICEWATERHOUSECOOPERS
LEGAL

Michael Morozov KPMG RUSSIA

Natalya Morozova VINSON & ELKINS

Ivan Nasonov N-LOGISTICS Elena Nazarova SCHNFIDER GROUP Kliment Nechaev CAPITAL LEGAL SERVICES

Tatiana Nikolayevna Nekrasova

Dmitry Nekrestyanov KACHKIN & PARTNERS

Tatyana Neveeva EGOROV PUGINSKY AFANASIEV & PARTNERS

Petr Nikitenko LIDINGS LAW FIRM

Alexey Nikitin BORENIUS ATTORNEYS RUSSIA LTD.

Pavel Novikov BAKER & MCKENZIE - CIS, LIMITED

Anton Novoseltsev LIDINGS LAW FIRM Gennady Odarich

PRICEWATERHOUSECOOPERS LEGAL

Elena Ogawa *LEVINE BRIDGE* Irina Onikienko

CAPITAL LEGAL SERVICES
Julia Oprenko

NORTON ROSE FULBRIGHT (CENTRAL EUROPE) LLP

Ekaterina Orlova ATTORNEY

Olga Pankova BAKER & MCKENZIE

Sergey Petrachkov ALRUD LAW FIRM

Maya Petrova BORENIUS ATTORNEYS RUSSIA LTD.

Sergei Pikin ENERGY DEVELOPMENT FUND

Ivan Podbereznyak
DEBEVOISE & PLIMPTON LLP

Anna Ponomareva GOLSBLAT BLP

Sergei Vladimirovich Popov OOO SKIV

Ilya Povetkin *LENENERGO*

Natalia Prisekina RUSSIN & VECCHI

Svetlana Prokofieva LENENERGO

Alexandr Pyatigor MOESK

Daniil Rivin BAKER & MCKENZIE

Anton Romanov

DMSTR CONSTRUCTION

Alexander Rostovsky CASTRÉN & SNELLMAN INTERNATIONAL LTD.

Kirill Rubashevskiy *LINIYA PRAVA LAW FIRM*

Ekaterina Rudova CAPITAL LEGAL SERVICES

Alexander Rudyakov YUST LAW FIRM

Anna Rybalko DELOITTE & TOUCHE CIS

Marianna Rybynok
KHRENOV & PARTNERS

Gudisa Sakania MOESK Artem Samoylov LINIYA PRAVA LAW FIRM

Kirill Saskov KACHKIN & PARTNERS

Ulf Schneider SCHNEIDER GROUP

Maxim Semenyako
IUSLAND LAW OFFICES

Vladimir Shabanov YIT SAINT-PETERSBURG JSC

Alexei Shcherbakov
TSDS GROUP OF COMPANIES

Alexander Shevchuk

ASSOCIATION OF

INSTITUTIONAL INVESTORS

Yulia Aleksandrovna Shirokova MOESK

Vladimir Skrynnik JUST PRIVATUM LAW FIRM

Yury Smolin DE BERTI JACCHIA FRANCHINI FORLANI STUDIO LEGALE

Mihail Sergeevich Smolko GSP GROUP

Nikolay Solodovnikov PEPELIAEV GROUP

Julia Solomkina LEVINE BRIDGE

Ksenia Soloschenko CASTRÉN & SNELLMAN INTERNATIONAL LTD.

Elena Solovyeva AGENCY FOR STRATEGIC INITIATIVES

Sergey Sosnovsky PEPELIAEV GROUP

Ksenia Stepanischeva LIDINGS LAW FIRM

Elena Subocheva RUSSIN & VECCHI

llya Sukharnikov EY VALUATION AND ADVISORY SERVICES LLC

Andrey Sukhov DEPARTMENT OF URBAN PLANNING POLICY OF MOSCOW

Fredrik Svensson MANNHEIMER SWARTLING

Dagadina Svetlana CLIFF LEGAL SERVICES

Dmitry Tarasov AVAKOV TARASOV & PARTNERS

Julia Tarasova LEVINE BRIDGE

Ilya Tarbaev ABZ-DORSTROY

Vladlena Terekhina PRICEWATERHOUSECOOPERS LEGAL

Tatiana Tereshchenko PRIME ADVICE ST. PETERSBURG LAW OFFICE

Evgeny Timofeev GOLSBLAT BLP

Evgeniy Tregubenko T&T SERVICES, LLC

Sergey A. Treshchev SQUIRE PATTON BOGGS MOSCOW LLC

Alexander Tsakoev NORTON ROSE FULBRIGHT (CENTRAL EUROPE) LLP Alexandra Ulezko KACHKIN & PARTNERS

Olga Varlamova PENNVILLE HOLDINGS LIMITED

Anastasia Vasilieva BEITEN BURKHARDT RECHTSANWÄLTE (ATTORNEYS-AT-LAW)

Sergey Vasilliev DLA PIPER

Artem Vasyutin
DELOITTE & TOUCHE CIS

Inna Vavilova PRIME ADVICE ST. PETERSBURG LAW OFFICE

Stanislav Veselov ALRUD LAW FIRM

Denis E. Voevodin DENTONS

Aleksei Volkov NATIONAL BUREAU OF CREDIT HISTORIES

Yuriy Vorobyev PEPELIAEV GROUP

Viktoria Aleksandrovna Vostrosablina MOESK

Andrey Yakushin CENTRAL BANK OF RUSSIA

Vadim Yudenkov OOO GEOTECHNIC

Sergey Yurov MONASTYRSKY, ZYUBA, STEPANOV & PARTNERS

Vladislav Zabrodin CAPITAL LEGAL SERVICES

Roman Zaitsev DENTONS

Marina Zaykova CLOSED STOCK COMPANY STS ENERGY

Andrey Zelenin LIDINGS LAW FIRM

Andrey Zharskiy
ALRUD LAW FIRM

Roman Zhavner EGOROV PUGINSKY AFANASIEV & PARTNERS

Artem Zhavoronkov DENTONS Evgeny Zhilin YUST LAW FIRM

Ekaterina Znamenskaya NEKTOROV, SAVELIEV & PARTNERS

RWANDA

BOLLORÉ AFRICA LOGISTICS

GM CORPORATE CONSULT LIMITED (GMCC)

Emmanuel Abijuru CAPITAL PERFORMANCE ADVOCATES

Angel Phionah Ampurire TRUST LAW CHAMBERS

Ray Amusengeri

Richard Balenzi
TRUST LAW CHAMBERS

Alberto Basomingera CABINET ZÉNITH LAW FIRM Natacha Bugondo

Flavia Busingye EAST AFRICAN COMMUNITY SECRETARIAT

Louis de Gonzague Mukerangabo VISION TECHNOLOGIES COMPANY

Paul Frobisher Mugambwa PWC

Claver Gakwavu RWANDA ENERGY GROUP

Patrick Gashagaza GPO PARTNERS RWANDA

Jean Havugimana ECODESEP LTD.

Francois Xavier Kalinda UNIVERSITY OF RWANDA

Désiré Kamanzi ENSAFRICA RWANDA

Wilson Karegyeya RWANDA UTILITIES AND REGULATORY AUTHORITY

Tushabe Karim RWANDA DEVELOPMENT BOARD

Didas Kayihura FOUNTAIN ADVOCATES

Eudes Kayumba LANDMARK STUDIO Théophile Kazeneza CABINET D'AVOCATS KAZENEZA

Valence Kimeny NATIONAL BANK OF RWANDA

Patrice Manirakiza

Isaïe Mhayimana

Alvin Mihigo R & PARTNERS LAW FIRM

Calvin Mitali EQUITY JURIS CHAMBERS

Merard Mpabwanamaguru CITY OF KIGALI - ONE STOP CENTER FOR CONSTRUCTION

Alex Mugire RWANDA CUSTOMS Richard Mugisha

TRUST LAW CHAMBERS
Elonie Mukandoli
NATIONAL BANK OF RWANDA

Léopold Munderere CABINET D'AVOCATS-CONSEILS

Jacques Munyandamutsa RWANDA ENERGY UTILITY CORPORATION LIMITED

Pascal Mutesa
RWANDA ENERGY UTILITY
CORPORATION LIMITED

Patrick Mutimura BMP CONSULTING

Pothin Muvara RWANDA NATURAL RESOURCES AUTHORITY, OFFICE OF THE REGISTRAR OF LAND TITLES

Grace Nishimwe RWANDA NATURAL RESOURCES AUTHORITY, OFFICE OF THE REGISTRAR OF LAND TITLES

Aimable Nkuranga TRANSUNION RWANDA

Martin Nkurunziza GPO PARTNERS RWANDA Pius Ntazinda TRUST LAW CHAMBERS

Fred Nuwagaba EAST AFRICAN COMMUNITY SECRETARIAT

Christy Nyarwaya PWC

Emile Nzabamwita

CASE CONSULTANTS

Dieudonne Nzafashwanayo ENSAFRICA RWANDA

Aaron Nzeyimana CMA-CGM RWANDA

Seth Ochieng HEALY CONSULTANTS GROUP PLC

Nelson Ogara

Josue Penaloza Quispe BRALIRWA LTD.

Fred Rwihunda RFM ENGINEERING LTD.

Yves Sangano RWANDA DEVELOPMENT BOARD, OFFICE OF THE REGISTRAR GENERAL OF RWANDA

Pierre Valery Singizumukiza SINGIZUMUKIZA PIERRE VALERY - NOTARY PUBLIC

Asante Twagira ENSAFRICA RWANDA

Nelly Umugwaneza

M. Aimee Uwanyiligira RWANDA ENERGY UTILITY CORPORATION LIMITED

Maureen Wamahiu TRANSUNION RWANDA

Stephen Zawadi MILLENNIUM LAW CHAMBERS

SAMOA

BETHAM BROTHERS ENTERPRISES LTD.

LESA MA PENN

Ferila Brown PLANNING AND URBAN MANAGEMENT AGENCY

Lawrie Burich

QUANTUM CONTRAX LTD.

Shelley Burich QUANTUM CONTRAX LTD.

Henry Tamotu Ah Ching Fiona Ey

CLARKE EY LAWYERS

Patrick Fepulea'l FEPULEA'I & SHUSTER

Taulapapa Brenda Heather-Latu *LATU LAWYERS*

Komisi Koria CLARKE EY LAWYERS

Herman Kruse KRUSE, ENARI & BARLOW

Matafeo George Latu LATU LAWYERS

Tima Leavai

Peato Sam Ling SAMOA SHIPPING SERVICES LTD.

Sala Theodore Sialau Toalepai SAMOA SHIPPING SERVICES LTD. Keilani Soloi SOLOI SURVEY SERVICES

Leiataua Tom Tinai INSTITUTION OF PROFESSIONAL ENGINEERS SAMOA (IPES)

Leilani Va'a-Tamat VAAI HOGLUND & TAMATI LAW FIRM

Shane Wulf
MWK LAWYERS

SAN MARINO

Renzo Balsimelli UFFICIO URBANISTICA

Dennis Beccari AVV. ERIKA MARANI

Gian Luca Belluzzi STUDIO COMMERCIALE BELLUZZI

Gianna Burgagni STUDIO LEGALE E NOTARILE

Cecilia Cardogna STUDIO LEGALE E NOTARILE

Vincent Cecchetti CECCHETTI, ALBANI & ASSOCIATI

Debora Cenn

Alberto Chezzi STUDIO CHEZZI

Marco Ciacci BANCA AGRICOLA

Sara Cupioli UFFICIO TRIBUTARIO DELLA REPUBBLICA DI SAN MARINO

Alessandro de Mattia AZIENDA AUTONOMA DI STATO PER I SERVIZI PUBBLICI

Laura Ferretti
SEGRETERIA DI STATO
INDUSTRIA ARTIGIANATO E
COMMERCIO TRASPORTI E
RICERCA - DIPARTIMENTO

Marcello Forcellini STUDIO CHEZZI

Davide Gasperoni UFFICIO TRIBUTARIO DELLA REPUBBLICA DI SAN MARINO

Simone Gatti WORLD LINE

Cinzia Guerretti WORLD LINE

Anna Maria Lonfernini STUDIO LEGALE E NOTARILE LONFERNINI

Erika Marani AVV. ERIKA MARANI

Lucia Mazza UFFICIO TECNICO DEL CATASTO

Daniela Mina Gianluca Minguzzi

ANTAO PROGETTI S.P.A.
Emanuela Montanari

Lorenzo Moretti STUDIO LEGALE E NOTARILE

Alfredo Nicolini LAWYER

Sara Pelliccioni STUDIO LEGALE E NOTARILE AVV. MATTEO MULARONI - IN ASSOCIAZIONE CON BUSSOLETTI NUZZO & ASSOCIATI Giuseppe Ragini STUDIO LEGALE E NOTARILE GIUSEPPE RAGINI

Daniela Reffi UFFICIO TECNICO DEL CATASTO

Marco Giancarlo Rossini STUDIO LEGALE E NOTARILE

SÃO TOMÉ AND PRÍNCIPE

AGER - AUTORIDADE GERAL DE REGULACAO

CÂMARA DOS DESPACHANTES OFICIAIS - SÃO TOMÉ F PRÍNCIPE

António de Barros A. Aguiar SOCOGESTA

Eudes Aguiar AGUIAR & PEDRONHO STUDIO

Adelino Amado Pereira AMADO PEREIRA & ASSOCIADOS, SOCIEDADE DE ADVOGADOS

André Aureliano Aragão
JURISCONSULTA & ADVOGADO

Nuno Barata MIRANDA & ASSOCIADOS

Jeanine Batalha Ferreira PWC PORTUGAL

Lara Beirao CENTRAL BANK OF SÃO TOMÉ E PRÍNCIPE

Angelo De Jesus Bonfim AMADO PEREIRA & ASSOCIADOS, SOCIEDADE DE ADVOGADOS

Miris Botelho Bernardo TRIBUNAL DE 1A INSTANCIA DE SAO TOMÉ (JUIZO CIVEL)

Sukayna Braganca BANCO INTERNACIONAL DE SÃO TOMÉ E PRÍNCIPE

Paula Caldeira Dutschmann MIRANDA & ASSOCIADOS

Jaime Carvalho Esteves PWC PORTUGAL

Tânia Cascais MIRANDA & ASSOCIADOS

Mirian Castelo David Pontífice BANCO INTERNACIONAL DE SÃO TOMÉ E PRÍNCIPE

Francisco Chibeles ECOMOVEL

Olinto Costa DIRECTORATE OF TAXES

Inês Barbosa Cunha PWC PORTUGAL

Jaime de Oliveira ODL & ASSOCIADOS

Celiza Deus Lima
ODL & ASSOCIADOS

Cláudia do Carmo Santos MIRANDA & ASSOCIADOS

Stela dos Santoa Soares POSSER DA COSTA ADVOGADOS ASSOCIADOS

Agostinho Fernandes BANCO INTERNACIONAL DE SÃO TOMÉ E PRÍNCIPE

Edmar Ferriera Carvalho

LAWYER

Maria Figueiredo MIRANDA & ASSOCIADOS

Salvador Fonseca DIRECTORATE OF TAXES Abdulay Godinho DIRECÇÃO DOS REGISTOS E NOTARIADO DE SÃO TOMÉ

Ronísima Gomes Santana BANCO INTERNACIONAL DE SÃO TOMÉ E PRÍNCIPE

Fernando Lima da Trindade MINISTRY OF PUBLIC WORKS, GEOGRAPHICAL-CADASTRE, NATURAL RESOURCES, AND ENVIRONMENT

Pascoal Lima Dos Santos Daio LAWYER

João Mayer Moreira VDA - VIEIRA DE ALMEIDA & ASSOCIADOS

Herlander Rossi Medeiros DIRECÇÃO GERAL DOS REGISTROS E DO NOTARIADO

Silvino Mendes DIRECÇÃO DE OBRAS PÚBLICAS E URBANISMO

Manuel Morais EQUADOR - VIAGENS E TURISMO LDA (AGENTE BELLETRANS)

Raul Mota Cerveira VDA - VIEIRA DE ALMEIDA & ASSOCIADOS

Victor Nascimento DESPACHANTE VICTOR NASCIMENTO

Virna Neves STP COUNSEL, MEMBER OF THE MIRANDA ALLIANCE

Zerna Nezef STP COUNSEL, MEMBER OF THE MIRANDA ALLIANCE

Anastácio Oliveira

Ana Posser
POSSER DA COSTA
ADVOGADOS ASSOCIADOS

Guilherme Posser da Costa POSSER DA COSTA ADVOGADOS ASSOCIADOS

Cosme Bonfim Afonso Rita CÂMARA DE COMÉRCIO, AGRICULTURA E SERVIÇOS

GUICHÉ ÚNICO PARA EMPRESAS Vitor Santos

Ilma Salvaterra

EBIC – EMPRESA DE CONSTRUÇÃO CIVIL

Edinha Soares Lima SOLIMA & ASSOCIADOS

Manikson Trigueiros POSSER DA COSTA ADVOGADOS ASSOCIADOS

Afonso Varela
PRIVATE PRACTITIONER

Idalécio Viana

SAUDI ARABIA

DELOITTE & TOUCHE

EY

THE LAW FIRM OF HATEM ABBAS GHAZZAWI & CO.

Khalid Abdulaziz PWC SAUDI ARABIA

Rupert Agius-Pease KPMG

Naif Bader Al-Harbi UNIFIED REGISTRY - MINISTRY OF COMMERCE & INDUSTRY Omar Al Ansari LEGAL ADVISORS, ABDULAZIZ I. AL-AJLAN & PARTNERS IN ASSOCIATION WITH BAKER & MCKENZIE LIMITED

Fayez Al Debs PWC SAUDI ARABIA

Abdulrahman Saleh Alzeraigi Al Sohaibani ABDULNASIR AL SOHAIBANI

Abdullah Al Tamimi AL TAMIMI & COMPANY ADVOCATES & LEGAL CONSULTANTS

Sulaiman Al Tuwaijri SAUDI ARABIAN GENERAL INVESTMENT AUTHORITY

Khalid Al-Abdulkareem CLIFFORD CHANCE

Luay Alamr ALAMR GROUP COMPANY FOR ENGINEERING CONSULTANCY

Nizar Al-Awwad SAUDI CREDIT BUREAU - SIMAH

Fahad AlDehais

Eisa Aleisa SAUDI ARABIA CUSTOMS

Nasser Alfaraj LEGAL ADVISORS, ABDULAZIZ I. AL-AJLAN & PARTNERS IN ASSOCIATION WITH BAKER & MCKENZIE LIMITED

Afnan K. Al-Haboudal
AL-GHAZZAWI PROFESSIONAL
ASSOCIATION

Fatima Alhasan LEGAL ADVISORS, ABDULAZIZ I. AL-AJLAN & PARTNERS IN ASSOCIATION WITH BAKER & MCKENZIE LIMITED

Nicholas Diacos Al-Hejailan THE LAW FIRM OF SALAH AL-HEJAILAN

Omar AlHoshan ALHOSHAN CPAS & CONSULTANTS - MEMBER OF RUSSELL BEDFORD INTERNATIONAL

Abdulaziz Alhussan OSOOL LAW FIRM

Naif Aljbaly NAIF ALJBALY LAW FIRM

Sultan Almasoud SHERMAN & STERLING IN ASSOCIATION WITH DR. SULTAN ALMASOUD & PARTNERS

Saud Almelhem

DEPARTMENT OF ZAKAT

& INCOME TAX

Aiman Meqham Almeqham AL-MEQHAM CERTIFIED PUBLIC ACCOUNTANTS

Nabil Abdullah Al-Mubarak

Naif I. Alnammi SAUDI ARABIA CUSTOMS

Sultan Alqudiry SAUDI CREDIT BUREAU - SIMAH

Waleed Khaled AlRudaian SAUDI ARABIAN GENERAL INVESTMENT AUTHORITY

Ahmad Alsadhan CLIFFORD CHANCE

Abdulmohsen Alshenify SAUDI ARABIA CUSTOMS Wisam AlSindi ALSINDI LAW FIRM

Abdullah Alsowayan SAUDI ARABIAN MONETARY AGENCY

Hussain Alsudairy MINISTRY OF MUNICIPAL AND RURAL AFFAIRS

Faisal Alzamil

Haroon Ansary PWC SAUDI ARABIA

Lamisse Bajunaid *ALSINDI LAW FIRM*

John Balouziyeh DENTONS

Nada Bashammakh ALSINDI LAW FIRM

Piyush Bhandari INTUIT MANAGEMENT CONSULTANCY

Priyanka Bhandari INTUIT MANAGEMENT CONSULTANCY

Kamal El-Batnigi KPMG

Emad El-Hout

ALFANAR PRECAST

Majed Mohammed Garoub
LAW FIRM OF MAJED
M. GAROUB

Fehem Hashmi CLIFFORD CHANCE

Amgad Husein DENTONS

Christopher H. Johnson JOHNSON & PUMP IN ASSOCIATION WITH AL-SHARIF LAW FIRM

Zaid Mahayni SEDCO HOLDING

Mohammed Majed AlQahtani UNIFIED REGISTRY - MINISTRY OF COMMERCE & INDUSTRY

Justin McGettigan *KPMG*

Rukn Eldeen Mohammed OMRANIA & ASSOCIATES

Humaid Mudhaffr SAUDI CREDIT BUREAU - SIMAH

Grahame Nelson
AL TAMIMI & COMPANY
ADVOCATES & LEGAL
CONSULTANTS

Johnson Rajan INTUIT MANAGEMENT CONSULTANCY

Faisal Saad Al-Bedah
SAUDI ARABIA CUSTOMS

Emad Salameh
AL TAMIMI & COMPANY
ADVOCATES & LEGAL
CONSUITANTS

Muhammad Anum Saleem EVERSHEDS LAW FIRM

Subahi Mohammed Subahi AL-GHAZZAWI PROFESSIONAL ASSOCIATION

Mohammed Yaghmour PWC SAUDI ARABIA

Soudki Zawaydeh

SENEGAL

BCEAO

CREDITINFO VOLO

Baba Aly Barro PRICEWATERHOUSECOOPERS TAX & LEGAL SA

Mamadou Berthe
ATELIER D'ARCHITECTURE

Ibrahima Diagne

Amadou Diouldé Diallo MINISTÈRE DE L'URBANISME ET DE L'ASSAINISSEMENT

Abdoul Aziz Dieng CENTRE DE GESTION AGRÉE DE DAKAR

Malick Dieng

Alioune Badara Diop

Amadou Diop GAINDE 2000

Angelique Pouye Diop APIX AGENCE CHARGÉE DE LA PROMOTION DE L'INVESTISSEMENT ET DES GRANDS TRAVAUX

Fodé Diop ART INGÉNIERIE SUARL

Medieumbe Diouf

Abdoulaye Drame CABINET ABDOULAYE DRAME

Fama de Sagama Fall Gueye ONAS

Ibrahim Faye SCI LA PROMOBILIERE

Moustapha Faye SOCIÉTÉ CIVILE PROFESSIONNELLE D'AVOCATS FRANÇOIS SARR & ASSOCIÉS

Catherine Faye Diop ORDRE DES ARCHITECTES DU SÉNÉGAL

Balla Gningue SCP MAME ADAMA GUEYE & ASSOCIÉS

Antoine Gomis SCP SENGHOR & SARR, NOTAIRES ASSOCIÉS

Matthias Hubert
PRICEWATERHOUSECOOPERS
TAX & LEGAL SA

Abdou Kader Konaté ARCHITECTE DPLG

Malick Kandji APIX AGENCE CHARGÉE DE LA PROMOTION DE L'INVESTISSEMENT ET DES GRANDS TRAVAUX

Abdou Dialy Kane CABINET MAÎTRE ABDOU DIALY KANE

Mahi Kane PRICEWATERHOUSECOOPERS TAX & LEGAL SA

Sidy Kanoute AVOCAT À LA COUR

AVOCAT À LA COUR Mouhamed Kebe

GFNI & KFBF

Mamadou Lamine Ba

Doudou Charles Lo

Cheikh Loum Pouye FINKONE TRANSIT SA

Mamadou Mbaye SCP MAME ADAMA GUEYE & ASSOCIÉS

Ngouda Mbaye HECTO ENERGY Saliou Mbaye

HECTO ENERGY
Birame Mbaye Seck

DIRECTION DU DEVELOPPEMENT URBAIN

Elodie Dagneaux Ndiaye APIX AGENCE CHARGÉE DE LA PROMOTION DE L'INVESTISSEMENT ET DES GRANDS TRAVAUX

Sadel Ndiaye SCP NDIAYE & MBODJ

Absatou Ndiaye Samaké GENI & KEBE

Moustapha Ndoye CABINET MAITRE MOUSTAPHA NDOYE

Macoumba Niang REGISTRE DU COMMERCE ET DU CREDIT MOBILIER

Herinjiva Tahirisoa Rakotonirina

Abibatou Samb-Diouck ETUDE SAMB-DIOUCK

François Sarr SOCIÉTÉ CIVILE

PROFESSIONNELLE D'AVOCATS FRANÇOIS SARR & ASSOCIÉS

Daniel-Sédar Senghor SCP SENGHOR & SARR, NOTAIRES ASSOCIÉS

Codou Sow-Seck GENI & KEBE

Ndatté Sy SENELEC

Ibra Thiombane CABINET JURAFRIK CONSEIL EN AFFAIRES (JCA)

Ndèye Khoudia Tounkara ETUDE ME MAYACINE TOUNKARA ET ASSOCIÉS

SERBIA

HARRISONS

Milos Anđelković WOLF THEISS

Senka Anđelković NATIONAL ALLIANCE FOR LOCAL ECONOMIC DEVELOPMENT

Aleksandar Andrejic PRICA & PARTNERS LAW OFFICE

Aleksandar Arsic PRICEWATERHOUSECOOPERS CONSULTING D.O.O.

Vlado Babic *AIR SPEED*

Jovan Beara UVRA

Slavko Bingulac IMMORENT SINGIDUNUM D.O.O.

Jelena Bojovic NATIONAL ALLIANCE FOR LOCAL ECONOMIC DEVELOPMENT

Bojana Bregovic WOLF THEISS Milan Brkovic

ASSOCIATION OF

SERBIAN BANKS

Marina Bulatovic WOLF THEISS Marija Čabarkapa

AVS LEGAL

Ana Čalić Turudija

PRICA & PARTNERS LAW OFFICE

Dragoljub Cibulić

BDK ADVOKATI

Vladimir Dabić THE INTERNATIONAL CENTER FOR FINANCIAL MARKET DEVELOPMENT

Marina Dacijar BELGRADE COMMERCIAL COURT

Milan Dakic BDK ADVOKATI

Jovica Damnjanovic DEVELOPMENT CONSULTING GROUP

Vladimir Dašić BDK ADVOKATI

Gili Dekel

Lidija Djeric LAW OFFICES POPOVIC, POPOVIC & PARTNERS

Uroš Djordjević ŽIVKOVIĆ & SAMARDŽIĆ LAW OFFICE

Zeljko Djuric CONTINENTAL WIND

Jelena Kuveljic Dmitric

Dragan Draca PRICEWATERHOUSECOOPERS CONSULTING D.O.O.

llija Drazic DRAŽIĆ, BEATOVIĆ & PARTNERS LAW OFFICE

Dragan Gajin NEWTON LAW GROUP

Jovana Gavrilovic PRICA & PARTNERS LAW OFFICE

Jelena Gazivoda LAW OFFICES JANKOVIĆ, POPOVIĆ & MITIĆ

Danica Gligorijevic PRICA & PARTNERS LAW OFFICE

Miloš Ilić ŽIVKOVIĆ & SAMARDŽIĆ LAW OFFICE

Marko Janicijevic TOMIC SINDJELIC GROZA LAW OFFICE

Ana Jankov BDK ADVOKATI

Mihajlo Jovanović ADVOKATSKA KANCELARIJA OLJACIC & TODOROVIC

Nemanja Kačavenda A.D. INTEREUROPA, BELGRADE

Irena Kalmić BDK ADVOKATI

Dušan Karalić DMK TAX & FINANCE

Marija Karalić DMK TAX & FINANCE

Milica Košutić LAW OFFICES JANKOVIĆ, POPOVIĆ & MITIĆ

Vidak Kovacevic WOLF THEISS Ivan Krsikapa *NINKOVIĆ LAW OFFICE*

Zach Kuvizić KUVIZIC & TADIC LAW OFFICE

Kosta D. Lazic LAW OFFICE KOSTA D. LAZIC

Milan Lazić KN KARANOVIĆ & NIKOLIĆ Ružica Mačukat

SERBIAN BUSINESS REGISTERS AGENCY (SBRA) Miladin Maglov

SERBIAN BUSINESS REGISTERS AGENCY (SBRA)

Aleksandar Mančev PRICA & PARTNERS LAW OFFICE Djordje Mijatov

LÁW OFFICE ILIĆ
Predrag Milenković
DRAŽIĆ, BEATOVIĆ &
PARTNERS LAW OFFICE

Milena Mitić KN KARANOVIĆ & NIKOLIĆ

Aleksandar Mladenović MLADENOVIC & STANKOVIC IN COOPERATION WITH ROKAS INTERNATIONAL I AW FIRM

Veljko Nešić PRICA & PARTNERS LAW OFFICE

Dimitrije Nikolić GEBRUDER WEISS D.O.O.

Djurdje Ninković NINKOVIĆ LAW OFFICE

Bojana Noskov

Zvonko Obradović SERBIAN BUSINESS REGISTERS AGENCY (SBRA)

lgor Oljačić ADVOKATSKA KANCELARIJA

OLJACIC & TODOROVIC
Stefan Pavlovic
MLADENOVIC & STANKOVIC
IN COOPERATION WITH ROKAS
INTERNATIONAL LAW FIRM

Časlav Petrović ZAVIŠIN SEMIZ & PARTNERS

Jasmina Petrović CITY OF BELGRADE, URBANISM DEPARTMENT

Mihajlo Prica PRICA & PARTNERS LAW OFFICE

Branka Rajicic
PRICEWATERHOUSECOOPERS
CONSULTING D.O.O.

Branimir Rajsic KARANOVIC & NIKOLIC I AW FIRM

Marko Repić ADVOKATSKA KANCELARIJA OLJACIC & TODOROVIC

Sonja Sehovac ŽIVKOVIĆ & SAMARDŽIĆ I AW OFFICE

Stojan Semiz ZAVIŠIN SEMIZ & PARTNERS

Neda Spajić ŽIVKOVIĆ & SAMARDŽIĆ

LAW OFFICE Marko Srdanović MUNICIPALITY OF SURCIN

Mirjana Stankovic DEVELOPMENT CONSULTING GROUP Dragana Stanojević USAID BUSINESS ENABLING PROJECT - BY CARDNO EMERGING MARKETS USA LTD.

Milica Stojanović LAW OFFICES JANKOVIĆ, POPOVIĆ & MITIĆ

Petar Stojanović JOKSOVIC, STOJANOVIĆ AND PARTNERS

Nikola Sugaris ZAVIŠIN SEMIZ & PARTNERS

Robert Sundberg DEVELOPMENT CONSULTING GROUP

Marko Tesanovic
WOLF THEISS
Ana Tomic

JOKSOVIC, STOJANOVIĆ AND PARTNERS

Jovana Tomić ŽIVKOVIĆ & SAMARDŽIĆ LAW OFFICE

Snežana Tosić SERBIAN BUSINESS REGISTERS AGENCY (SBRA)

Goran Vucic JOKSOVIC, STOJANOVIĆ AND PARTNERS

Srećko Vujaković MORAVCEVIC, VOJNOVIC & PARTNERS IN COOPERATION WITH SCHOENHERR

Tanja Vukotić Marinković SERBIAN BUSINESS REGISTERS AGENCY (SBRA)

Milena Vuković Buha AJILON SOLUTIONS

Miloš Vulić PRICA & PARTNERS LAW OFFICE

Djordje Zejak BDK ADVOKATI

Miloš Živković ŽIVKOVIĆ & SAMARDŽIĆ LAW OFFICE

Igor Živkovski ŽIVKOVIĆ & SAMARDŽIĆ LAW OFFICE

SEYCHELLES

PUBLIC UTILITIES CORPORATION

Fanette Albert SEYCHELLES PLANNING AUTHORITY

Clifford Andre LAW CHAMBER OF CLIFFORD ANDRE

Justin Bacharie ELECTRICAL CONSULTANT SEYCHELLES

Karishma Beegoo

Terry Biscornet
SEYCHELLES PLANNING
AUTHORITY

Cyril Bonnelame OCEANA FISHERIES

Juliette Butler

APPLEBY

Petar Chakarov HEALY CONSULTANTS GROUP PLC

Francis Chang-Sam LAW CHAMBERS OF FRANCIS CHANG-SAM Alex Ellenberger

ADD LOCUS ARCHITECTS LTD.

Joseph Francois SEYCHELLES PLANNING AUTHORITY

Bernard Georges GEORGES & GEORGES

Fred Hoareau COMPANY AND LAND REGISTRY

Brian Julie
BRYAN JULIE LAW CHAMBERS

Conrad Lablache PARDIWALLA TWOMEY LABLACHE

Alison Lister SEYCHELLES REVENUE COMMISSION

Carlos Loizeau
CENTRAL BANK OF SEYCHELLES

Malcolm Moller APPLEBY

Marcus Naiken HUNT, DELTEL & CO. LTD.

Margaret Nourice STAMP DUTY COMMISSION

Brian Orr MEJ ELECTRICAL

Zara Pardiwalla PARDIWALLA TWOMEY LABLACHE

Wendy Pierre COMPANY AND LAND REGISTRY

Victor Pool OFFICE OF THE ATTORNEY GENERAL

Lisa Rouillon ATTORNEY-AT-LAW

Serge Rouillon ATTORNEY-AT-LAW

Divino Sabino PARDIWALLA TWOMEY LABLACHE

Veerghese Samuel OFFICE OF THE ATTORNEY GENERAL

Anthony Savy de St. Maurice AQUARIUS SHIPPING AGENCY LTD.

Kieran B. Shah BARRISTER & ATTORNEY-AT-LAW

Brohnsonn Winslow WINSLOW NAYA CONSULTING

SIERRA LEONE

Amos Odame Adjei PWC GHANA

Alfred Akibo-Betts NATIONAL REVENUE AUTHORITY

Padrina Ardua Annan PWC GHANA

Awoonor Renner
BCAR - BEACARD CHAMBERS
AWOONOR RENNER

Gideon Ayi-Owoo

Isiaka Balogun KPMG

Abdul Akim Bangura ASSOCIATION OF CLEARING AND FORWARDING AGENCIES SIERRA LEONE Mallay F. Bangura ELECTRICITY DISTRIBUTION AND SUPPLY AUTHORITY

Philip Bangura BANK OF SIERRA LEONE

Ayesha Bedwei PWC GHANA

Adiatu Iyamide Betts KPMG

Anthony Y. Brewah BREWAH & CO.

Nicholas Colin Browne-Marke COURT OF APPEALS

Siman Mans Conteh INCOME TAX BOARD OF APPELLATE COMMISSIONERS

Kwesi Amo Dadson PWC GHANA

Samiria Decker CLAS CONSULT LTD.

Momoh Dumbuya ELECTRICITY DISTRIBUTION AND SUPPLY AUTHORITY

Manilius Garber JARRETT-YASKEY, GARBER & ASSOCIATES: ARCHITECTS (JYGA)

Francis Kwame Gerber HALLOWAY & PARTNERS SOLICITORS

Cyril Jalloh NATIONAL SOCIAL SECURITY AND INSURANCE TRUST

Mohamed Jalloh

AKIM AND SATU C&F AGENCY

Ahmed Yassin Jallo-Jamboria

Ransford Johnson LAMBERT & PARTNERS, PREMIERE CHAMBERS

Jerrie Kamara *KPMG*

Alieyah Keita

Patrick Syl Kongo NATIONAL REVENUE AUTHORITY

Lansana Kotor-Kamara FAST TRACK COMMERCIAL COURT

George Kwatia PWC GHANA

Millicent Lewis-Ojumu CLAS CONSULT LTD.

Michala Mackay CORPORATE AFFAIRS COMMISSION OF SIERRA LEONE

Ibrahim Mansaray FAST TRACK COMMERCIAL COURT

Clifford Marcus-Roberts KPMG

Tamba P. Ngegba MINISTRY OF WORKS HOUSING AND INFRASTRUCTURE (MWH&I)

Francis Nyama ELECTRICITY DISTRIBUTION AND SUPPLY AUTHORITY

Afolabi Oluwole CUSTOMERWORTH

Eduard Parkinson
ELECTRICITY DISTRIBUTION
AND SUPPLY AUTHORITY

Alusine Sesay JUDICIARY OF SIERRA LEONE Sahid Mohammed Sesay SERRY KAMAL & CO

Mohamed Sherrington Samura ELECTRICITY GENERATION AND TRANSMISSION COMPANY (EGTC)

Vivian Solomon SUPREME COURT OF SIERRA LEONE

Millicent Stronge DELUXE CHAMBER

Donald Samuel Williams NATIONAL REVENUE AUTHORITY (NRA), LARGE TAXPAYERS OFFICE (LTO), DOMESTIC TAX DEPARTMENT (DTD)

Oluyemisi Williams CLAS CONSULT LTD.

Prince Williams CORPORATE AFFAIRS COMMISSION OF SIERRA LEONE

SINGAPORE

MINISTRY OF TRADE & INDUSTRY

STATE COURTS

Lim Ah Kuan SP POWERGRID LTD.

Yvonne Ang PUBLIC UTILITIES BOARD

Caroline Berube HJM ASIA LAW & CO LLC

Piyush Bhandari INTUIT MANAGEMENT CONSULTANCY

Priyanka Bhandari INTUIT MANAGEMENT CONSULTANCY

Andrew Chan
ALLEN & GLEDHILL LLP

Ewe Jin Chan ECAS CONSULTANT PTE. LTD.

Jason Chan ALLEN & GLEDHILL LLP

Tan Chau Yee HARRY ELIAS PARTNERSHIP

YC Chee RSM CHIO LIM LLP

Hooi Yen Chin POLARIS LAW CORPORATION

Ng Chin Lock SP POWERGRID LTD.

Chee Beow Chng CHIP ENG SENG CORPORATION LTD.

Eng Christopher INSOLVENCY AND PUBLIC TRUSTEE'S OFFICE

Kit Min Chye TAN PENG CHIN LLC

Kamil Dada TETRAFLOW PTE LTD.

Charmaine Deng BUILDING & CONSTRUCTION AUTHORITY

Miah Fok CREDIT BUREAU SINGAPORE PTE. LTD.

Joseph Foo THE NATIONAL ENVIRONMENT AGENCY

Sandy Foo DREW NAPIER Kohe Hasan REED SMITH Kaiwei Ho

MINISTRY OF MANPOWER

Jay Jay JUST R. TRANSPORT ENTERPRISE PTE. LTD.

Chong Kah Kheng RAJAH & TANN SINGAPORE LLP Poh Chee Kai

BUILDING & CONSTRUCTION AUTHORITY

Soo How Koh
PWC SINGAPORE

Wong Kum Hoong ENERGY MARKET AUTHORITY

Huen Poh Lai RSP ARCHITECTS PLANNERS & ENGINEERS (PTE) LTD.

K. Latha ACCOUNTING & CORPORATE REGULATORY AUTHORITY, ACRA

Dave Lau
ACCOUNTING &
CORPORATE REGULATORY
AUTHORITY, ACRA

Yvonne Lay INLAND REVENUE AUTHORITY OF SINGAPORE

Lee Lay See RAJAH & TANN SINGAPORE LLP

Eng Beng Lee RAJAH & TANN SINGAPORE LLP

Yuan Lee WONG TAN & MOLLY LIM LLC

Edwin Leow
NEXIA TS TAX SERVICES
PTF | TD

Yik Wee Liew WONG PARTNERSHIP LLP

Joshua Lim ACCOUNTING & CORPORATE REGULATORY AUTHORITY, ACRA

Kenneth Lim ALLEN & GLEDHILL LLP

Meng May Lim
BUILDING & CONSTRUCTION
AUTHORITY

Peng Hong Lim
PH CONSULTING PTE. LTD.

William Lim CREDIT BUREAU SINGAPORE PTE. LTD.

Wai Hui Ling BUILDING & CONSTRUCTION AUTHORITY

STRAITS LAW
Eugene Luah
DREW NAPIER

Joseph Liow

Chang Bek Mei BUILDING & CONSTRUCTION AUTHORITY

Loh Meiling NEXIA TS TAX SERVICES PTE. LTD.

Nikisha Mirpuri REED SMITH Girish Naik PWC SINGAPORE Daryl Ng

DNKH LOGISTICS

Beng Hong Ong WONG TAN & MOLLY LIM LLC

Teo Han Ping MINISTRY OF MANPOWER

Mark Quek ALLEN & GLEDHILL LLP

Teck Beng Quek LAND TRANSPORT AUTHORITY

Johnson Rajan INTUIT MANAGEMENT CONSULTANCY

Lim Bok Hwa Sandy JUST R. TRANSPORT ENTERPRISE PTE. LTD.

Jimmy Soh YUSEN LOGISTICS SINGAPORE PTE LTD.

Hak Khoon Tan ENERGY MARKET AUTHORITY

Henry Tan
NEXIA TS TAX SERVICES
PTE. LTD.

Kristy Tan

ALLEN & GLEDHILL LLI
Martin Tan

URBAN REDEVELOPMENT AUTHORITY

Tay Lek Tan PWC SINGAPORE

Yong Seng Tay ALLEN & GLEDHILL LLP

Joo Heng Teh TEH JOO HENG ARCHITECTS

Siu Ing Teng

SINGAPORE LAND AUTHORITY
Edwin Tong

ALLEN & GLEDHILL LLP
Keam Tong Wong
WOH HUP PRIVATE LIMITED

Kok Siong Wong STEVEN TAN RUSSELL BEDFORD PAC - MEMBER OF RUSSELL BEDFORD INTERNATIONAL

Siew Kwong Wong ENERGY MARKET AUTHORITY

Isaac Yong FIRE SAFETY & SHELTER DEPARTMENT

Lin Zhan REED SMITH

Yin Zili BUILDING & CONSTRUCTION AUTHORITY

SLOVAK REPUBLIC

ZÁRECKÝ ZEMAN Beáta Babačová

Beáta Babačová ČECHOVÁ & PARTNERS S.R.O.

Ján Budinský CRIF - SLOVAK CREDIT BUREAU, S.R.O.

Peter Čavojský CLS ČAVOJSKÝ & PARTNERS, S.R.O

Katarína Čechová ČECHOVÁ & PARTNERS S.R.O.

Tomas Cermak WEINHOLD LEGAL

Tomáš Cibuľa WHITE & CASE S.R.O.

Peter Drenka HAMALA KLUCH VÍGLASKÝ S.R.O.

Jan Dvorecky SCM LOGISTICS S.R.O. Matúš Fojtl GEODESY, CARTOGRAPHY AND CADASTRE AUTHORITY

Marek Follrich
SOUIRE PATTON BOGGS

Roman Hamala HAMALA KLUCH VÍGLASKÝ S.R.O.

Tatiana Hlušková MINISTRY OF ECONOMY

Peter Hodál WHITE & CASE S.R.O. Veronika Hrušovská PRK PARTNERS S.R.O.

Lucia Huntatová JNC LEGAL S.R.O.

Miroslav Jalec ZÁPADOSLOVENSKÁ DISTRIBUČNÁ AS

Mária Juraševská PWC SLOVAKIA

Michaela Jurková ČECHOVÁ & PARTNERS S.R.O.

Tomáš Kamenec ZUKALOVÁ - ADVOKÁTSKA KANCELÁRIA S.R.O.

Marián Kapec ZÁPADOSLOVENSKÁ DISTRIBUČNÁ AS

Kristina Klenova WHITE & CASE S.R.O.

Martin Kluch HAMALA KLUCH VÍGLASKÝ S.R.O.

Ivan Kolenič ČECHOVÁ & PARTNERS S.R.O.

Roman Konrad PROFINAM, S.R.O.

Miroslav Kopac NATIONAL BANK OF SLOVAKIA

Jakub Kováčik CLS ČAVOJSKÝ & PARTNERS, S.R.O

Karol Kovács NOTARSKA KOMORA SLOVENSKEJ REPUBLIKY

Gabriela Kubicová PWC SLOVAKIA

Soňa Lehocká ALIANCIAADVOKÁTOV AK, S.R.O.

Alex Medek
WHITE & CASE S.R.O.
Nina Molcanova

PWC SLOVAKIA

Petra Murinová

DEDÁK & PARTNERS

Miloš Nagy ZÁPADOSLOVENSKÁ DISTRIBUČNÁ AS

Jaroslav Niznansky JNC LEGAL S.R.O. Andrea Olšovská

PRK PARTNERS S.R.O. Simona Rapavá WHITE & CASE S.R.O.

Gerta Sámelová-Flassiková ALIANCIAADVOKÁTOV AK, S.R.O.

Zuzana Satkova PWC SLOVAKIA

Nikoleta Scasna PWC SLOVAKIA Christiana Serugova PWC SLOVAKIA

Michal Simunic ČECHOVÁ & PARTNERS S.R.O.

Jaroslav Škubal PRK PARTNERS S.R.O.

Jakub Vojtko JNC LEGAL S.R.O. Otakar Weis PWC SLOVAKIA

Katarina Zaprazna PWC SLOVAKIA

Michal Záthurecký WHITE & CASE S.R.O.

Miroslav Zaťko ČECHOVÁ & PARTNERS S.R.O.

Dagmar Zukalová ZUKALOVÁ - ADVOKÁTSKA KANCELÁRIA S.R.O.

SLOVENIA

Nika Bosnič ODVETNIKI ŠELIH & PARTNERJI

Maša Drkušič *ODI LAW FIRM*

Andrej Ekart LOCAL COURT MARIBOR

Mojca Fakin FABIANI, PETROVIČ, JERAJ, REJC ATTORNEYS-AT-LAW LTD.

Aleksander Ferk
PWC SVETOVANJE D.O.O.

Ana Filipov FILIPOV O.P.D.O.O.

Pavle Flere Alenka Gorenčič DFI OITTE

Mia Gostinčar LAW FIRM MIRO SENICA AND ATTORNEYS LTD.

Eva Gostisa JADEK & PENSA D.O.O. - O.P. Hermina Govekar Vičič

BANK OF SLOVENIA

Damijan Gregorc

LAW FIRM MIRO SENICA

AND ATTORNEYS LTD.

Barbara Hočevar PWC SVETOVANJE D.O.O.

Branko Ilić *ODI LAW FIRM* Andraž Jadek

Matjaž Jan *ODI LAW FIRM* Andrej Jarkovič

Andrej Jarkovič LAW FIRM JANEŽIČ & JARKOVIČ LTD.

Jernej Jeraj FABIANI, PETROVIČ, JERAJ, REJC ATTORNEYS-AT-LAW LTD.

Boris Kastelic FINANCIAL INSTITUTION OF THE REPUBLIC OF SLOVENIA

Lovro Kleindienst
TRANSOCEAN SHIPPING

Sašo Koderman ODVETNIK SEDMAK

Miro Košak NOTARY OFFICE KOŠAK

Gregor Kovačič JADEK & PENSA D.O.O. - O.P.

Neža Kranjc ODVETNIKI ŠELIH & PARTNERJI Nina Kristarič JADEK & PENSA D.O.O. - O.P. Uroš Križanec

SKM LAW FIRM Sabina Lamut

LAMUTS D.O.O

Borut Leskovec

JADEK & PENSA D.O.O. - O.P.

Vesna Ložak ODVETNISKA DRUZBA NEFFAT

Jera Majzelj *ODVETNIKI ŠELIH & PARTNERJI*

Miroslav Marchev PWC SVETOVANJE D.O.O.

Nastja Merlak JADEK & PENSA D.O.O. - O.P.

Matjaž Miklavčič SODO D.O.O.

Bojan Mlaj ENERGY AGENCY OF THE REPUBLIC OF SLOVENIA

Eva Možina SCHOENHERR

Domen Neffat

ODVETNISKA DRUZBA NEFFAT

Mateja Odar ODVETNIKI ŠELIH & PARTNERJI

Neli Okretič JADEK & PENSA D.O.O. - O.P.

Ela Omersa FABIANI, PETROVIČ, JERAJ, REJC ATTORNEYS-AT-LAW LTD.

Sonja Omerza *DELOITTE* Aliaz Perme

Nataša Pipan-Nahtigal ODVETNIKI ŠELIH & PARTNERJI

Petra Plevnik

LAW FIRM MIRO SENICA

AND ATTORNEYS LTD.

Bojan Podgoršek *NOTARIAT*

Anja Primožič DELOITTE

Špela Remec ODVETNIKI ŠELIH & PARTNERJI

Jasmina Rešidović NOTARY OFFICE KOŠAK

Patricija Rot JADEK & PENSA D.O.O. - O.P.

Sanja Savič *DELOITTE*

Bostjan Sedmak ODVETNIK SEDMAK

Branka Sedmak

JADEK & PENSA D.O.O. - O.P.

Andreja Škofič Klanjšček DELOITTE

Nives Slemenjak SCHOENHERR

Rok Starc NOTARY OFFICE KOŠAK

Gregor Strojin SUPREME COURT OF THE REPUBLIC OF SLOVENIA

Tilen Terlep ODVETNIKI ŠELIH & PARTNERJI

Katarina Vodopivec SUPREME COURT OF THE REPUBLIC OF SLOVENIA

Irena Vodopivec Jean BANK OF SLOVENIA Ana Vran FABIANI, PETROVIČ, JERAJ, REJC ATTORNEYS-AT-LAW I TO

Katja Wostner

Petra Zapušek JADEK & PENSA D.O.O. - O.P.

Nina Žefran

Tina Žvanut Mioč JADEK & PENSA D.O.O. - O.P.

SOLOMON ISLANDS

CREDIT & DATA BUREAU LIMITED

Agnes Atkin MINISTRY OF LAND, HOUSING AND SURVEY

Don Boykin
PACIFIC ARCHITECTS LTD.

Anthony Frazier

Julie Haro PREMIERE GROUP OF COMPANIES LTD.

John Katahanas SOL - LAW

Sebastian Keso TRADCO SHIPPING

Judy Kirchner BJS AGENCIES LTD.

Silverio Lepe

Wayne Morris MORRIS & SOJNOCKI CHARTERED ACCOUNTANTS

Maurice Nonipitu KRAMER AUSENCO

Andrew Radclyffe

Gregory Joseph Sojnocki MORRIS & SOJNOCKI CHARTERED ACCOUNTANTS

John Sullivan

Makario Tagini GLOBAL LAWYERS, BARRISTERS & SOLICITOR

Whitlam K. Togamae WHITLAM K TOGAMAE LAWYERS

Yolande Yates GOH & PARTNERS

SOMALIA

Abdul Rahmad Haji Abdalla Abdalla BANADIR REGIONAL ADMINISTRATION -MUNICIPALITY OF MOGADISHU

Ismail Abdullahi MINISTRY OF LABOUR AND SOCIAL AFFAIRS

Abdikarin Mohamed Ahmed HORN LEGAL CONSULTING SERVICES

Tahlil H. Ahmed HORN LEGAL CONSULTING SERVICES

Maryan Ahmed Harun HORN LEGAL CONSULTING SERVICES

Mohamed Ali SIMATECH INTERNATIONAL -SIMA MARINE LTD. Daud Ali Abdulle HOLAC CONSTRUCTION COMPANY

Abdulkadir Ali Adow MAYOR'S OFFICE AT THE MUNICIPALITY OF MOGADISHU

Bile Dhoore FAST AFRICA MODERN ENGINEERING COMPANY (FAMECO)

Abdi Abshir Dorre SOMALI CHAMBER OF COMMERCE & INDUSTRY

Mohamed Dubad EAST AFRICA MODERN ENGINEERING COMPANY (FAMECO)

Hassan Mohammed Farah HOLAC CONSTRUCTION COMPANY

Omar Mohamed Farah HOLAC CONSTRUCTION COMPANY

Abdiwahid Osman Haii MOGADISHU LAW OFFICE

Mahad Hassan HORN LEGAL CONSULTING SERVICES

Mahdi Hassan DARYEEL SHIPPING AND FORWARDING

Sadia Hassan

Abdirahman Hassan Wardere MOGADISHU UNIVERSITY

Hassan Abukar Hirabe HOLAC CONSTRUCTION

Said Mohamed Hussein MINISTRY OF COMMERCE & INDLISTRY

Ahmed Jama Kheire ADAMI GENERAL SERVICE

Godfrey Maina Macharia

Ahmed Mahmoud

Abdiwahid Mohamed SOMALI CHAMBER OF COMMERCE & INDUSTRY

Mariam Mohamed

Bashir Mohamed Sheikh MOGADISHLI LINIVERSITY

Ali Mohamud Mahadalle HIIAZ CI FARANCE AND FORWARDING SERVICE

Samia Saciid FAST AFRICA MODERN ENGINEERING COMPANY (EAMECO)

Hassan Yussuf INTERNATIONAL BANK OF SOMALIA

SOUTH AFRICA

BIDVEST PANALPINA LOGISTICS

PINSENT MASONS AFRICA LLP

Douglas Ainslie BOWMANS

Nicolaos Akritidis PARADIGM ARCHITECTS

Okyerebea Ampofo-Anti WEBBER WENTZEL

Kobus Blignaut ATTORNEY

Zamadeyi Cebisa WFBBFR WFNT7FI Brendon Christian BUSINESS LAW BC

Haydn Davies WEBBER WENTZEI

Gretchen de Smit

Heather Dodd SAVAGE + DODD ARCHITECTS

Anine Greef TRANSLINION

Daneille Halters TRANSUNION

Nastascha Harduth WFRKSMANS INC.

Julian Jones CLIFFE DEKKER HOFMEYR INC.

Tobie Jordaan CLIFFE DEKKER HOFMEYR INC.

J. Michael Judin
JUDIN COMBRINCK INC. ATTORNEYS

Lisa Koenig TRANSUNION

Jeffrey Kron NORTON ROSE FULBRIGHT SOUTH AFRICA

David Kruver CONCARGO PTY. LTD.

Johnathan Leibbrandt WEBBER WENTZEL

Eric Levenstein WERKSMANS INC.

Shoavh Loonat **ENUMERATE CONSULTING**

Kyle Mandy PWC SOUTH AFRICA

Venashrie Mannar ADAMS & ADAMS

Tiago Martins TRANSITEX GLOBAL LOGISTICS OPERATIONS PTY. LTD.

Patt Mazibuko CITY OF IOHANNESBURG -BUILDING DEVELOPMENT MANAGEMENT

Terrick McCallum BAKER & MCKENZIE

Katlego Mmuoe

Azwindini Molaudzi CITY OF JOHANNESBURG -BUILDING DEVELOPMENT MANAGEMENT

Laban Naidoo CITY OF JOHANNESBURG -BUILDING DEVELOPMENT MANAGEMENT

Graeme Palmer
GARLICKE & BOUSFIELD INC.

Shannon Quinn ILIDIN COMBRINCK INC. ATTORNEYS

Kwanele Radebe THE STANDARD BANK OF SOUTH AFRICA LIMITED

Malope Ramagaga CITYPOWER

Lucinde Rhoodie CLIFFE DEKKER HOFMEYR INC.

Wesley Rosslyn-Smith UNIVERSITY OF PRETORIA

Richard Shein ROWMANS David Short

FAIRBRIDGES ATTORNEYS

Rajat Ratan Sinha RĆS PVT. LTD. BUSINESS ADVISORS GROUP

Richard Steinbach NORTON ROSE FULBRIGHT SOLITH AFRICA

Danie Strachan ADAMS & ADAMS

7aidah Swart WOLFSOHN AND ASSOCIATES

Anton Theron TONKIN CLACEY PRETORIA

Paul Vermeulen CITYPOWER

Jean Visagie PWC SOUTH AFRICA

Rory Voller COMPANIES AND INTELLECTUAL PROPERTY COMMISSION (CIPC)

Anthony Whittaker CITYPOWER

St. Elmo Wilken **FNS**

Gareth Williams-Wynn KARTER MARGUB & ASSOCIATES

Colin Wolfsohn WOLFSOHN AND ASSOCIATES

SOUTH SUDAN

Mufti Othaneil Akum MINISTRY OF JUSTICE

Roda Allison Dokolo LOMORO & CO. ADVOCATES

Monyluak Alor Kuol LIBERTY ADVOCATES LLP

Jimmy Araba Parata ENGINEERING COUNCIL OF SOUTH SUDAN

Gabriel Isaac Awow MINISTRY OF JUSTICE

Premal Bataviya INFOTECH GROUP

Leo Bouma NEWTON LAW GROUP

Soro Edward Eli IMPORT FORUM INTERNATIONAL LIMITED

Halim Gebeili NEWTON LAW GROUP

Ajo Noel Julius Kenyi AJO & CO. ADVOCATES

Benson Karuiru

Jimmy Kato JIREH SERVICES COMPANY LIMITED

Nawaz Khan SOUTH SUDAN ENGINEERING SOLUTIONS

Hellen Achiro Lotara NATIONAL MINISTRY OF LABOUR, PUBLIC SERVICE & HUMAN RESOURCES DEVELOPMENT

Monywiir Marial AIO & CO. ADVOCATES

Ramadhan A.M. Mogga RAMADHAN & LAW **ASSOCIATES**

Issa Muzamil JUBA ASSOCIATED ADVOCATES

Peter Atem Ngor RHINO STARS

Peter Pitya MINISTRY OF HOUSING

Lomoro Robert Bullen LOMORO & CO. ADVOCATES

Jeremaih Sauka MINISTRY OF JUSTICE

James Tadiwe NATIONAL CONSULTANTS **ASSOCIATION**

Mut Turuk TURUK & CO.ADVOCATES

Daniel Wani ENGINEERING COUNCIL OF SOUTH SUDAN

Simon Patrick Wani AJO & CO. ADVOCATES

SPAIN

EQUIFAX IBERICA

MINISTERIO DE ECONOMÍA INDUSTRIA Y COMPETITIVIDAD

Basilio Aguirre REGISTRO DE LA PROPIEDAD DE ESPAÑA

Iñigo Alejandre ASHURST LLP

Maria Alonso DLA PIPER SPAIN

Angel Alonso Hernández URÍA & MENÉNDEZ, MEMBER OF LEX MUNDI

Alfonso Alvarado Planas DIRECCIÓN GENERAL DE INDUSTRIA, ENERGÍA Y MINAS

Javier Álvarez J&A GARRIGUES SLP

Jacobo Archilla Martín-Sanz ASOCIACION/ COLEGIO NACIONAL DE INGENIEROS DEL ICAI

Irene Arévalo WHITE & CASE

Serena Argente Escartín RAPOSO BERNARDO & ASSOCIADOS

Nuria Armas RANCO DE ESPAÑA

Ana Armijo ASHURST LLP

Denise Bejarano PÉREZ - LI ORCA

Monika Beltram MONEREO MEYER MARINFI - I O ABOGADOS

Vicente Bootello J&A GARRIGUES SLP Agustín Bou

IALISAS Héctor Bouzo Cortejosa

SOLCAISUR S.L. Antonio Bravo **EVERSHEDS NICEA**

Laura Camarero BAKER & MCKENZIE

Rosalia Cambronero DIRECCIÓN GENERAL DEL ESPACIO PÚBLICO. AYUNTAMIENTO DE MADRID

Lola Cano BANCO DE ESPAÑA

Ignacio Castrillón Jorge IBERDROLA DISTRIBUCIÓN ELÉCTRICA SAU

Miguel Cruz Amorós PWC SPAIN

Pelayo de Salvador Morell DESALVADOR REAL FSTATE LAWYERS

Iván Delgado González PÉREZ - ÎLORCA

Rossanna D'Onza BAKER & MCKENZIE

Iván Escribano J&A GARRIGUES SLP Julia Fernández Esteban

EVERSHEDS NICEA Adriadna Galimany GÓMEZ-ACEBO &

POMBO ABOGADOS Patricia Garcia BAKER & MCKENZIE

Valentín García González CUATRECASAS, **GONCALVES PEREIRA**

Ignacio García Silvestre **BAKER & MCKENZIE**

Borja García-Alamán J&Á GARRIGUES SLP

Cristino Gomez ARKITANDEM SL

Manuel Gomez J&A GARRIGUES SLP

Juan Ignacio Gomeza Villa NOTARIO DE BILBAO

Flaminia González-Barba Bolza WHITE & CASE

Alvaro González-Escalada

David Grasa Graell AGG

Carlos Hernández METROPOLITANA DE ADUANAS Y TRANSPORTES & ICONTAINERS.COM

Juan Miguel Hernandez Herrera URÍA & MENÉNDEZ MEMBER OF LEX MUNDI

Gabriele Hofmann FOURI AW ABOGADOS

Pablo Hontoria PÉREZ - LLORCA

Alejandro Huertas León J&A GARRIGUES SLP Guillermo Lillo Jaramillo

I&A GARRIGUES SLE María Lourdes López Rivera

Esperanza Lopez Rodriguez URÍA & MENĖNDEZ, MEMBER OF LEX MUNDI

Marina Lorente J&A GARRIGUES SLP

PWC SPAIN

RANCO DE ESPAÑA Julio Isidro Lozano LVA LUIS VIDAL + ARCHITECTS

Joaquin Macias ASHURST LLP

Alberto Lorenzo

Alberto Manzanares ASHURST IIP

Gregorio Marañon Medina MARAÑON LONGORIA SL

Daniel Marín GÓMEZ-ACEBO & POMBO ABOGADOS

Ignacio Martín Martín Fernández CAZORLA ABOGADOS, SLP Marina Martinez RAKER & MCKENZIE

Jorge Martín-Fernández CLIFFORD CHANCE

Alberto Mata THE SPAIN AMERICAN BAR ASSOCIATION

José Manuel Mateo J&A GARRIGUES SLP

María Jesús Mazo Venero CONSEJO GENERAL DEL NOTARIADO

José María Menéndez Sánchez ASOCIACION/ COLEGIO NACIONAL DE INGENIEROS DEL ICAI

Valentín Merino Lónez VALENTÍN MERINO AROUITECTOS SI

Alberto Monreal Lasheras PWC SPAIN

Pedro Manuel Moreira Dos Santos SCA LEGAL SLP

Enrique Moreno Serrano URÍA & MENÉNDEZ, MEMBER OF LEX MUNDI

Pedro Neira CAZORLA ABOGADOS, SLP

Àlex Nistal Vázquez MONEREO, MEYER & MARINEL-LO ABOGADOS SLP

Nicolás Nogueroles Peiró COLEGIO DE REGISTRADORES DE LA PROPIEDAD Y MERCANTILES DE ESPAÑA

Rafael Núñez-Lagos de Miguel LIRÍA & MENÉNDEZ MEMBER OF LEX MUNDI

Álvaro Felipe Ochoa Pinzón J&A GARRIGUES SLP

luan Oñate LINKI ATERS

Francisco Pablo DHI EXPRESS

Isabel Palacios CLIFFORD CHANCE

Daniel Parejo Ballesteros J&A GARRIGUES SLP

Julio Peralta de Arriba

WHITE & CASE Patricia Pila

DLA PIPER SPAIN

María José Plaza ASOCIACION/

COLEGIO NACIONAL DE INGENIEROS DEL ICAI Carlos Pol

IAUSAS Carolina Posse GÓMEZ-ACEBO & POMBO ABOGADOS

Ignacio Quintana Flena PWC SPAIN

Nelson Raposo Bernardo RAPOSO BERNARDO & ASSOCIADOS

Álvaro Rifá URÍA MENÉNDEZ

Javier Rodríguez GÓMEZ-ACEBO & POMBO ABOGADOS

Eduardo Rodríguez-Rovira URÍA & MENÉNDEZ, MEMBER OF LEX MUNDI

Álvaro Rojo I&A GARRIGUES SLP

Javier Romeu TIBA INTERNACIONAL SA

Mireia Sabate BAKER & MCKENZIE

Jaime Salvador RUSSELL BEDFORD ESPAÑA AUDITORES Y CONSULTORES SI - MEMBER OF RUSSELL BEDFORD INTERNATIONAL

Eduardo Santamaría Moral I&A GARRIGUES SLP

Pablo Santos Fita **DELOITTE ABOGADOS**

Marcos Soberón LINKI ATERS

Raimon Tagliavini URÍA MENÉNDEZ

Francisco Téllez de Gregorio FOURLAW ABOGADOS

Adrián Thery J&A GARRIGUES SLP

Ivan Tintore Subirana METROPOLITANA DE ADUANAS Y TRANSPORTES & ICONTAINERS COM

Aleiandro Valls BAKER & MCKENZIE

Adrián Vázguez I IRÍΔ & MENÉNDEZ MEMBER OF LEX MUNDI

Juan Verdugo I&A GARRIGUES SLP

Fernando Vives Ruiz J&A GARRIGUES SLP

SRI LANKA

Asanka Abeysekera TIRUCHELVAM ASSOCIATES

Anushika Abeywickrama F.J. & G. DE SARAM

Nihal Sri Ameresekere CONSULTANTS 21 LTD.

Nandi Anthony CREDIT INFORMATION BUREAU OF SRI LANKA

Surangi Arawwawala PWC ŠRI LANKA

Peshala Attygalle NITHYA PARTNERS

Harsha Cabral CHAMBERS OF HARSHA CABRAL

Dilmini Cooray D.L. & F. DE SARAM

Savantha De Saram D.L. & F. DE SARAM

Chamari de Silva F.J. & G. DE SARAM

Suvendrini Dimbulana D.L. & F. DE SARAM

Nilmini Ediriweera

JULIUS & CREASY Manjula Ellepola

F.J. & G. DE SARAM Amila Fernando

JULIUS & CREASY Anjali Fernando

F.J. & G. DE SARAM Avomi Fernando EMPLOYERS' FEDERATION OF CEYLON

P.N.R. Fernando COLOMBO MUNICIPAL COLINCII

Thuwaraka Ganeshan TIRUCHELVAM ASSOCIATES

Thambippillai Gobalasingam DFI OITTE

Jivan Goonetilleke D.L. & F. DE SARAM

Naomal Goonewardena NITHYA PARTNERS

Shehara Gunasekera F.J. & G. DE SARAM M. Basheer Ismail

David Jacob FITS EXPRESS PVT. LTD.

Sonali Jayasuriya-Rajapakse D.L. & F. DE SÁRAN

Niral Kadawatharatchie FREIGHT LINKS INTERNATIONAL (PTE.) LTD.

Rajah Kadirgama FAST TRANSIT LOGISTICS PVT. LTD.

Charana Kanankegamage F.J. & G. DE SARAM

H.E.I. Karunarathna COLOMBO MUNICIPAL COLINCII

Chamila Karunarathne F.J. & G. DE SARAM

Sankha Karunaratne F.J. & G. DE SARAM

Janaka Lakmal CREDIT INFORMATION BUREAU OF SRI LANKA

Ishara Madarasinghe F.J. & G. DE SARAM

Sujeewa Mudalige PWC SRI LANKA

Kandiah Neelakandan NEELAKANDAN & NFFI AKANDAN

Abirami Nithiananthan TIRLICHELVAM ASSOCIATES

Nirosha Peiris TIRUCHELVAM ASSOCIATES

Priyantha Peiris COLOMBO MUNICIPAL COUNCIL

Dayaratne Perera CÓLOMBO MUNICIPAL COUNCIL

Nissanka Perera PWC SRI LANKA

W.A. Chulananda Perera DEPARTMENT OF CUSTOMS

Sunil Premarathna DEPARTMENT OF CUSTOMS

Nishan Premathiratne CHAMBERS OF HARSHA CARRAI

Sabaratnam Rajendran DEPARTMENT OF CUSTOMS

Rasheedha Ramjani TIRUCHELVAM ASSOCIATES

Hiranthi Ratnayake PWC SRI LANKA

Sanjeewanie Ratnayake CRÉDIT INFORMATIÓN BUREAU OF SRI LANKA

Mohamed Rizni SPEED INTERNATIONAL FREIGHT SYSTEMS LTD.

Heshika Rupasinghe TIRUCHELVAM ASSOCIATES

Shane Silva JULIUS & CREASY

Priya Sivagananathan JULIUS & CREASY

A.H. Sumathipala NEELAKANDAN & NEELAKANDAN

Harshana Suriyapperuma SECURITIES & EXCHANGE COMMISSION

J.M. Swaminathan JULIUS & CREASY

Shehara Varia F.J. & G. DE SARAM

G.G. Weerakkody COLOMBO MUNICIPAL COLINCII

Charmalie Weerasekera I AWYFR

Oshani Wijewardena D.L. & F. DE SARAM

John Wilson JOHN WILSON PARTNERS

ST. KITTS AND NEVIS

Michella Adrien THE LAW OFFICES OF MICHELLA ADRIEN

Charlene Berry SCOTIABANK

Neil Coates GRANT THORNTON

Rayana Dowden WEBSTER LAW FIRM Bernie Greaux

TROPICAL SHIPPING Dahlia Joseph Rowe JOSEPH ROWE

ATTORNEYS-AT-LAW Adeola Moore INLAND REVENUE AUTHORITY

Shaunette Pemberton **GRANT THORNTON**

Steadroy Pemberton FIVE DIÁMOND SERVICES COMPANY LTD

Tony Scatliffe II R & T DESIGN-BUILD CONSULTANTS GROUP LTD.

Heidi Lynn Sutton LAW OFFICES OF T.A.C.T. LIBURD & H.D. SUTTON

Sanshe N.N. Thompson ST. KITTS FI FCTRICITY DEPARTMENT

Deborah Tyrell HALIX CORPORATION

Larry Vaughan
CUSTOMS AND EXCISE DEPARTMENT

Leonora Walwyn WAIWYNIAW

Lennox Warner LENNOX WARNER AND PARTNER

Charles Wilkin QC KELSICK, WILKIN & FERDINAND

Collin Williams ROYAL LOGISTICS

ST. LUCIA

Clive Antoine MINISTRY OF SUSTAINABLE DEVELOPMENT, ENERGY, SCIENCE AND TECHNOLOGY

Natalie Augustin GLITZENHIRN AUGUSTIN & CO.

Oswald Augustin JOSEPH SHIPPING

Judge Francis Belle EASTERN CARIBBEAN SUPREME COURT

Sardia Cenac-Prospere FLOISSAC FLEMING & ASSOCIATES

Geoffrey Duboulay FLOISSAC FLEMING & ASSOCIATES

Michael Duboulay FLOISSAC FLEMING & ASSOCIATES

Lydia Faisal RICHARD FREDERICK AND LYDIA FAISALS' CHAMBERS

Svlma Finisterre **FÍNISTERRE ATTORNEYS**

Brenda Floissac-Fleming FLOISSAC FLEMING & ASSOCIATES

Peter I. Foster PETER I. FOSTER & ASSOCIATES

Carol J. Gedeon CHANCERY CHAMBERS

Garth George ST. LUCIA ELECTRICITY SERVICES LTD.

Chervl Goddard-Dorville FLOISSAC FLEMING & ASSOCIATES

Claire Greene-Malaykhan PETER I. FOSTER & ASSOCIATES

Natasha James EASTERN CARIBBEAN SUPREME COURT

John Larcher J.H. LARCHER'S ELECTRICS LTD.

Kareem Larcher J.H. LARCHER'S ELECTRICS LTD.

Bradley Paul BRADLEY PAUL ASSOCIATES

Richard Peterkin **GRANT THORNTON** Candace Polius

POLIUS & ASSOCIATES Martin S. Renee RENEE'S CONSTRUCTION COMPANY

Matthew T. Sargusingh TRI-FINITY ASSOCIATES

Catherine Sealys PROCUREMENT SERVICES INTERNATIONAL

Chala Smith REGISTRY OF COMPANIES AND INTELLECTUAL PROPERTY

Finelle Smith **GRANT THORNTON**

Avery Trim MINISTRY OF PHYSICAL DEVELOPMENT. HOUSING. AND URBAN RENEWAL

Leandra Gabrielle Verneuil CHAMBERS OF JENNIFER RFMY & ASSOCIATES

ST. VINCENT AND THE GRENADINES

CENTRAL WATER AND SEWERAGE AUTHORITY

ST. VINCENT FLECTRICITY SERVICES LTD

Kav R.A. Bacchus-Browne KAY BACCHUS-BROWNF CHAMRERS

Stanley DeFreitas DEFREITAS & ASSOCIATES

Vilma Diaz de Gonsalves CORPORATE SERVICES INC.

Theona R. Flizee-Stapleton COMMERCE & INTELLECTUAL PROPERTY OFFICE (CIPO)

7hinga Horne Edwards LAW CHAMBERS OF ZHINGA HORNE EDWARDS

Stanley John ELIZABETH LAW CHAMBERS

Moulton Mayers MOULTON MAYERS **ARCHITECTS**

Martin Sheen COMMERCE & INTELLECTUAL PROPERTY OFFICE (CIPO)

Shelford Stowe MINISTRY OF HOUSING, INFORMAL HUMAN SETTLEMENTS, LANDS AND SURVEYS

Trevor Thompson TVA CONSULTANT

SUDAN

Omer Abdel Ati OMER ABDELATI LAW FIRM

Ali Abdelrahman Khalil SHAMI, KHALIL & SIDDIG ADVOCATES

Mohammed Abdullah Mohammed SDV LOGISTICS

Wala Hassan Aboalela EL KARIB & MEDANI ADVOCATES

Abdalla Abuzeid ABDALLA A. ABUZEID & ASSOCIATES

Mohamed Ibrahim Adam DR. ADAM & ASSOCIATES

Hatim Al Hag

Abdalla Bashir Ibrahim Alataya MAHMOUD ELSHEIKH OMER & ASSOCIATES ADVOCATES

Imtinan Ali CIASA

Omer El Sharif Abdulla EMIRATES ISLAMIC BANK

Ahmed Eldirdiri SUDANESE COMMERCIAL LAW OFFICE (SCLO)

Mohamed Elebodi

Ahmed M. Elhillali AMERICAN SUDANESE CONSULTING INC.

Mustafa Elshiekh

Hatim Elshoush EL BARKAL ENGINEERING COMPANY

Evhab Fadl MAHMOUD ELSHEIKH OMER & ASSOCIATES ADVOCATES

Huzeifa Fareed Ahmed Osman MAHMOUD ELSHEIKH OMER & ASSOCIATES ADVOCATES

Nazar Hamad AL SHAIEA COMPANY

Amr Hamad Omar EMIRATES ISLAMIC BANK

Ahmed Hamoda Elnour SUDAN ELECTRIC DISTRIBUTION COMPANY

Elwaleed Hussein CIASA

Mohamed Ibrahim SOMARAIN ORIENTAL CO.

Alaa Jalal Eldin Mohamed Ibrahim MAHMOUD ELSHEIKH OMER & ASSOCIATES ADVOCATES

Ahmed Mahdi MAHMOUD FI SHFIKH OMFR & ASSOCIATES ADVOCATES

Ghada Mahmoud Flieedawi SOMARAIN ORIENTAL CO.

Tarig Mahmoud Elsheikh Omer MAHMOUD ELSHEIKH OMER & ASSOCIATES ADVOCATES

Amin Mekki Medani EL KARIB & MEDANI **ADVOCATES**

Lamis Mohamed Abdalgadir MAHMOUD ELSHEIKH OMER & ASSOCIATES ADVOCATES

Sayab Mohamed Osman Ibrahim Swar

MAHMOUD ELSHEIKH OMER & ASSOCIATES ADVOCATES

Tarig Monim TM ADVISORY

Tario Mubarak EL KARIB & MEDANI ADVOCATES

Abdulhakim Omar SDV LOGISTICS

Ravan Omer OMER ABDELATI LAW FIRM

Enas Salih SHAMI, KHALIL & SIDDIG ADVOCATES

Abdelkhalig Shaib ASAR – AL RUWAYEH & PARTNERS

Wafa Shami SHAMI, KHALIL & SIDDIG ADVOCATES

Husameldin Taha SUDANESE COMMERCIAL LAW OFFICE (SCLO)

Marwa Taha SHAMI, KHALII & SIDDIG ADVOCATES

Abdel Gadir Warsama Ghalib DR. ABDFI GADIR WARSAMA GHALIB & ASSOCIATES LEGAL FIRM

Mohamed Zain KAYAN CONSULTANCY

SURINAME

NOTARIAAT RI OM

Robert Bottse HBN LAW

Sieglien Burleson

Dennis Chandansingh DCA ACCOUNTANTS & CONSULTANTS

Anneke Chin-A-Lin

Joanne Danoesemito VSH SHIPPING

Anoeschka Debipersad A.E. DEBIPERSAD & **ASSOCIATES**

Norman Doorson MANAGEMENT INSTITUTE GLIS

Marcel K. Eyndhoven N.V. ENERGIEBEDRIJVEN SURINAME

Kenneth Foe A. Man

Dirk Heave

Rachelle Jong-Along-Asan HAKRINBANK NV

Antoon Kara LIM A. PO LAW FIRM

Johan Kastelein KASTELEIN DESIGN

Satish Mahes HAKRINBANK NV

Henk Naarendorp CHAMBER OF COMMERCE & INDUSTRY

Joanne Pancham CHAMBER OF COMMERCE & INDUSTRY

Edwards Rediosentone N.V. ENERGIEBEDRIJVEN

Adiel Sakoer NV EKLIPZE LOGISTICS

Tjanderwatie Sieglien Sewdien COSTER ADVOCATEN

Priia Soechitram CHAMBER OF COMMERCE & INDUSTRY

Albert D. Soedamah LAWFIRM SOEDAMAH & ASSOCIATES

Jane Peggy Tjon COSTER ADVOCATEN

Silvano Tjong-Ahin MANAGEMENT INSTITUTE GLIS

Carol-Ann Tjon-Pian-Gi LAWYER AND SWORN **TRANSLATOR**

Milton van Brussel BDO

Jennifer van Dijk-Silos LAW FIRM VAN DIJK-SILOS

Kenneth van Gom GOM FOOD INDUSTRIES NV

Baboelal Widjindra CHAMBER OF COMMERCE & INDUSTRY

Andy Wong N.V. ENERGIEBEDRIJVEN SURINAME

Anthony Wong GENERAL CONTRACTORS ASSOCIATION OF SURINAME

SWAZII AND

FEDERATION OF SWAZILAND EMPLOYERS AND CHAMBER OF COMMERCE

KPMG

Lucas Bhembe EZULWINI MUNICIPALITY

Ray Dlamini **BICON CONSULTING ENGINEERS**

Veli Dlamini INTERFREIGHT PTY. LTD. Chris Forte SWAZI SURVEYS

Earl John Henwood HENWOOD & COMPANY

Andrew Linsey PWC SWAZILÁND

Mangaliso Magagula MAGAGULA & HLOPHE

Nhlanhla Maphanga LANG MITCHELL ASSOCIATES

Gabsile Maseko ROBINSON BERTRAM

Tshidi Masisi-Hlanze MASISI-HLANZE ATTORNEYS

Sabelo Masuku HOWE MASUKU NSIBANDE ATTORNEYS

Thandiwe Mkandla HENWOOD & COMPANY

Kenneth J. Motsa ROBINSON BERTRAM

George Mzungu M&E CONSULTING ENGINEERS

Knox Nxumalo ROBINSON BERTRAM

Kobla Quashie KOBLA OUASHIE AND **ASSOCIATES**

José Rodrigues RODRIGUES & ASSOCIATES

Bongani Simelane MUNICIPAL COUNCIL OF MBABANE

Pieter Smoor INTEGRATED DEVELOPMENT CONSULTANTS (IDC)

John Thomson MORMOND ELECTRICAL **CONTRACTORS**

Manene Thwala THWALA ATTORNEYS

Bradford Mark Walker **BRAD WALKER ARCHITECTS**

Patricia Zwane TRANSUNION ITC SWAZILAND PTY. LTD.

SWEDEN

STOCKHOLM CITY HALL

Charles Andersson ASHURST ADVOKATBYRÅ AB

Therese Andersson ÖHRLINGS **PRICEWATERHOUSECOOPERS** AΒ

Mats Berter MAQS LAW FIRM

Alexander Broch ÖRESUNDS REDOVISNING AB

Laura Carlson STOCKHOLM UNIVERSITY, DEPARTMENT OF LAW

Åke Dahlqvist

Mia Edlund BAKER & MCKENZIE

Lars Hartzell ELMZELL ADVOKATBYRÅ AB, MEMBER OF IUS LABORIS

Elisabeth Heide ASHURST ADVOKATBYRÅ AB

Erik Hygrell WISTRAND ADVOKATBYRÅ Rickard Jansson PANALPINA AB

Kim Jokinen ÖHRLINGS **PRICEWATERHOUSECOOPERS**

Elena Kadelburger MILLER ROSENFALCK LLP

Almira Kashani MILLER ROSENFALCK LLP

Jarle Kjelingtveit UNIL ÁS

Rikard Lindahl ADVOKATEIRMAN VINGE KR MEMBER OF LEX MUNDI

Dennis Linden I ANTMÄTFRIFT

Inger Lindhe LANTMÄTERIET

Heléne Lindqvist BOLAGSVERKET - SWEDISH COMPANIES REGISTRATION OFFICE (SCRO)

Christoffer Monell MANNHEIMER SWARTLING *ADVOKATBYRÅ*

Karl-Arne Olsson WESSLAU SODERQVIST **ADVOKATBYRA**

Jesper Schönbeck ADVOKATFIRMAN VINGE KB, MEMBER OF LEX MUNDI

Mikael Söderman ADVOKATFIRMAN **BASTLING & PARTNERS**

Astrid Trolle Adams MILLER ROSENFALCK LLP

Petter Vaeren FLOOD HERSLOW HOME

Albert Wållgren ADVOKATFIRMAN VINGE KB, MEMBER OF LEX MUNDI

Carl Johan Wallnerström SWEDISH ENERGY MARKETS INSPECTORATE (ENERGIMARKNADSINSPEKTIONEN)

Magnus Wennerhorn WHITE & CASE

Anna Werner ELMZELL ADVOKATBYRÅ AB, MEMBER OF IUS LABORIS

SWITZERLAND

Rashid Rahar BÄR & KARRER AG

Marc Bernheim STAIGER ATTORNEYS-AT-LAW LTD.

Myriam Büchi-Bänteli PWC SWITZERLAND

Lukas Bühlmann PWC SWITZERI AND Martin Burkhardt

LENZ & STAEHELIN Massimo Calderan AITENBURGER LTD

LEGAL + TAX Ivo Cathry FRORIEP LEGAL AG

Boudry Charles IAIIVF

Flavio Delli Colli LENZ & STAFHFLIN

Stefan Eberhard OBERSON ABELS SA Suzanne Eckert WENGER PLATTNER

Jana Essebier VISCHER AG

Robert Furter PESTALOZZI, MEMBER OF LEX MUNDI

Gaudenz Geiger STAIGER ATTORNEYS-AT-LAW LTD.

Riccardo Geiser ALTENBURGER LTD. LEGAL + TAX

Matthias Giger CEVA LOGISTICS

SCHELLENBERG WITTMER LTD.

Thomas H. Henle
IL INDUSTRIE-LEASING LTD.

Anouk Hirt BÄR & KARRER AG Ani Homberger LALIVE David Jenny VISCHER AG

L. Mattias Johnson FRORIEP LEGAL AG

Cyrill Kaeser LENZ & STAEHELIN

Michael Kramer PESTALOZZI, MEMBER OF LEX MUNDI

Cédric Lenoir *LALIVE*

Beat Luescher AZ ELEKTRO AG

Valerie Meyer Bahar NIEDERER KRAFT & FREY AG

Kaisa Miller *EY*

Andrea Molino MAG LEGIS SA

Konrad Moor BÜRGI NÄGELI LAWYERS

Marco Mühlemann

Angela Oppliger VISCHER AG

Daniela Reinhardt PWC SWITZERLAND

Alexander Reus DIAZ REUS & TARG LLP

Roman Rinderknecht

Ueli Schindler AECOM/URS

Daniel Schmitz
PWC SWITZERLAND

Corinne Studer
HANDELSREGISTERAMT
DES KANTONS

Jean-Paul Vulliéty *LALIVE*

Patrick Weber EKZ ELEKTRIZITÄTSWERKE DES KANTONS ZÜRICH

Stefan Zangger BELGLOBE INTERNATIONAL LLC

Marc Zimmermann

SYRIAN ARAB REPUBLIC

ΕY

Alaa Ahmad SYRIAN STRATEGIC THINK TANK RESEARCH CENTER

Sadi Alkhouri KPMG SYRIA

Serene Almaleh SULTANS LAW Layla Alsamman

DÉLOITTE SYRIA Jamil Ammar

RUTGERS LAW SCHOOL

Ghada Armali SARKIS & ASSOCIATES

Reem Awad COMMERCE & ENGINEERING CONSULTANTS

Mohammad Khaled Darwicheh TALAL ABU-GHAZALEH LEGAL (TAG-LEGAL)

Richard El Mouallem PWC LEBANON Nada Elsayed

PWC LEBANON

Anas Ghazi

MEETHAK - LAWYERS

& CONSULTANTS

Gordon Gray NATIONAL U.S.-ARAB CHAMBER OF COMMERCE

Fadi Kardous KARDOUS LAW OFFICE

Mamon Katbeh CENTRAL BANK OF SYRIA

Hussein Khaddour SYRIAN LEGAL BUREAU

Alaa Nizam *ALAA NIZAM LAW OFFICE*

Gabriel Oussi OUSSI LAW FIRM

Fadi Sarkis SARKIS & ASSOCIATES

Arem Taweel EBRAHEEM TAWEEL LAW OFFICE

Ebraheem Taweel EBRAHEEM TAWEEL LAW OFFICE

TAIWAN, CHINA

Jack Chang YANGMING PARTNERS

Kuo-Ming Chang JOINT CREDIT INFORMATION CENTER

Sur-Form Chang ACER INCORPORATED

Victor Chang LCS & PARTNERS

Christine Chen
WINKLER PARTNERS

Daniel Chen
WINKLER PARTNERS

Edgar Y. Chen TSAR & TSAI LAW FIRM, MEMBER OF LEX MUNDI

Emily Chen LCS & PARTNERS Nicholas V. Chen

COUNCII

PAMIR LAW GROUP
Romy Chen
NATIONAL DEVELOPMENT

Ying-Hua Chen TAIWAN STOCK EXCHANGE Yo-Yi Chen FORMOSA TRANSNATIONAL

Chun-Yih Cheng FORMOSA TRANSNATIONAL

Cathy Chin TAIWAN INTERNATIONAL LOGISTICS & SUPPLY CHAIN ASSOCIATION

May Chou *APL*

Philip T. C. Fei FEI & CHENG ASSOCIATES

Mark Harty LCS & PARTNERS

Sophia Hsieh TSAR & TSAI LAW FIRM, MEMBER OF LEX MUNDI

Chin-Yun Hsu SECURITIES AND FUTURES BUREAU, FINANCIAL SUPERVISORY COMMISSION

Robert Hsu BOLLORÉ LOGISTICS TAIWAN LTD.

Jamie Huang HUANG & PARTNERS

Margaret Huang LCS & PARTNERS

T.C. Huang
HUANG & PARTNERS
Charles Hwang

YANGMING PARTNERS
Gloria luan

YANGMING PARTNERS

Jung-Chang Lai TAIPEI CITY GOVERNMENT

Wei-Ping Lai YU-DING LAW FIRM

En-Fong Lan PRIMORDIAL LAW FIRM

Jenny Lee PAMIR LAW GROUP

TSAR & TSAI LAW FIRM, MEMBER OF LEX MUNDI

Vivian Lee HUANG & PARTNERS

HUANG & PARTNERS
John Li

LCS & PARTNERS

Justin Liang

BAKER & MCKENZIE

Angela Lin LEXCEL PARTNERS

Frank Lin REXMED INDUSTRIES CO. LTD.

Jeffrey Lin JOINT CREDIT INFORMATION CENTER

Kien Lin JOINT CREDIT INFORMATION CENTER

Lilian Lin FINANCIAL SUPERVISORY COMMISSION, BANKING BUREAU

Ming-Yen Lin DEEP & FAR, ATTORNEYS-AT-LAW

Nelson J. Lin HUANG & PARTNERS

Rich Lin

LCS & PARTNERS Sheau Chyng Lin PRIMORDIAL LAW FIRM Tien-Tsai Lin
NATIONAL CUSTOMS BROKERS
ASSOCIATION OF ROC

Veronica Lin EIGER

You-Jing Lin CHI-SHENG LAW FIRM

Julia Liu
BOLLORÉ LOGISTICS
TAIWAN LTD.
Kang-Shen Liu

LEXCEL PARTNERS
Shu-Ying Liu
MINISTRY OF
ECONOMIC AFFAIRS

Wanyi Liu
FINANCIAL SUPERVISORY
COMMISSION,
BANKING BUREAU

Stacy Lo

Alice Lu LCS & PARTNERS

Judy Lu LEE AND LI, ATTORNEYS-AT-LAW

Wan-Chu Lu MINISTRY OF INTERIOR

GOOD EARTH CPA
Patrick Pai-Chiang Chu
LEE AND LI,

ATTORNEYS-AT-LAW Shiaw-Der Pan MOTC

Lloyd Roberts EIGER

Joseph Ni

Ching-Ping Shao NATIONAL TAIWAN UNIVERSITY

Scarlett Tang TSAR & TSAI LAW FIRM, MEMBER OF LEX MUNDI

Tanya Y. Teng
HUANG & PARTNERS
Bee Leav Teo

BAKER & MCKENZIE

David Tien

LEE AND LI, ATTORNEYS-AT-LAW C.F. Tsai DEEP & FAR,

ATTORNEYS-AT-LAW
Chiun-Yi Tsai
MINISTRY OF
ECONOMIC AFFAIRS

David Tsai LEXCEL PARTNERS

Rita Tsai *APL* Yu-ti Tsai

WINKLER PARTNERS
Huan-Kai Tseng
PWC TAIWAN

Vivian W. Chen PWC TAIWAN Antoine Wang

TBBC LTD.
Felix Yifan Wang
YANGMING PARTNERS

Richard Watanabe PWC TAIWAN Huang William GIBSIN ELECTRICAL

CONSULTANCY

Chun-Feng Wu
TAIWAN INTERNATIONAL
PORTS CORP LTD

Ja-Lin Wu NATIONAL DEVELOPMENT

Pei-Yu Wu BAKER & MCKENZIE

Yen-yi Wu WINKLER PARTNERS

Alex Yeh LCS & PARTNERS

TAJIKISTAN

AITEN CONSULTING GROUP ASSOCIATION OF BANKS OF TAJIKISTAN

BAKER TILLY TAJIKISTAN

Bakhtiyor Abdulloev ABM TRANS SERVICE LLC

Manuchehr Abdusamadzoda CIBT - CREDIT INFORMATION BUREAU IN TAJIKISTAN

Zarrina Adham CJSC MDO HUMO Zulfiya Akchurina GRATA INTERNATIONAL

Ilhom Amirhonov ABM TRANS SERVICE LLC

Dzhamshed Asrorov CJSC MDO HUMO Gulanor Atobek

DELOITTE & TOUCHE LLC
Amirbek Azizov
MINISTRY OF LABOR,
MIGRATION AND EMPLOYMENT

OF POPULATION

Denis Bagrov

CENTIL LAW FIRM

Abdulbori Baybabaev LAW FIRM LEX

Petar Chakarov HEALY CONSULTANTS GROUP PLC

Akhror Edgarov CJSC MDO HUMO

Manvel Harutyunyan GRANT THORNTON LLP

PWC KAZAKHSTAN Assel Khamzina PWC KAZAKHSTAN

Flena Kaeva

Alisher Khoshimov CENTIL LAW FIRM

Khurshed Mirziyoev TAX COMMITTEE UNDER GOVERNMENT OF THE REPUBLIC OF TAJIKISTAN

Kamoliddin Mukhamedov GRATA INTERNATIONAL Rustam Nazrisho

NAZRISHO & MIRZOEV LAW FIRM LLC Temirlan Nildibayev PWC KAZAKHSTAN

Ganchina Nuralieva

Bahodur Nurov GRATA INTERNATIONAL

Anjelika Pazdnyakova GRANT THORNTON LLP

Faizali Rajabov ASSOCIATION OF

CONSTRUCTORS OF TAJIKISTAN

Firdavs S. Mirzoev NAZRISHO & MIRZOEV LAW FIRM LLC

Aisanat Safarbek Kyzy GRATA INTERNATIONAL

Nadir Saidovich SAID LTD.

Emin Sanginzoda MINISTRY OF LABOR, MIGRATION AND EMPLOYMENT OF POPULATION

Kanat Seidaliev

GRATA INTERNATIONAL

Marina Shamilova LEGAL CONSULTING GROUP

Takdir Sharifov TAKDIR SHARIFOV PRIVATE PRACTITIONER

Sherzod Sodatkadamov NAZRISHO & MIRZOEV LAW FIRM LLC

Farzona Tilavova KAMOLOT 1 CONSULTING GROUP

Aliya Utegaliyeva PWC KAZAKHSTAN

Abdurakhmon Yuldoshev MINISTRY OF LABOR, MIGRATION AND EMPLOYMENT OF POPULATION

TANZANIA

II AI A MUNICIPAL COUNCIL

KINONDONI MUNICIPAL COUNCIL

Said Athuman
TANZANIA REVENUE
AUTHORITY

Lydia Dominic

Lucas Elingaya EAST AFRICAN LAW CHAMBERS

Esther April Erners CRB AFRICA LEGAL

Asma Hilal CRB AFRICA LEGAL

Anitha Ishengoma TANESCO LTD.

Protase R.G. Ishengoma ISHENGOMA, KARUME, MASHA & MAGAI ADVOCATES

Sujata Jaffer NEXIA SJ TANZANIA

Faustin Joseph Kahatano ASSOCIATION ARCHITECTS OF TANZANIA

Alex Kalanje ZIMBABWE ELECTRICITY TRANSMISSION & DISTRIBUTION COMPANY

Njerii Kanyama ENSAFRICA TANZANIA ATTORNEYS

Charles Kisoka EAST AFRICAN LAW CHAMBERS

Stanley Mabiti

ABENRY & COMPANY

ADVOCATES

Nkanwa Magina BANK OF TANZANIA

Mandisa Maketa BOLLORÉ AFRICA LOGISTICS

Sunil Maru SUMAR VARMA ASSOCIATES

Salome Masenga I & M BANK TANZANIA Umaiya Masoli BANK OF TANZANIA

Abdul Masunga
ZIMBABWE ELECTRICITY
TRANSMISSION &
DISTRIBUTION COMPANY

Verediana Mkabahati BOLLORÉ AFRICA LOGISTICS

Deogratius Mmasy PWC TANZANIA

Freddy Moshy
TANZANIA REVENUE
AUTHORITY

Mirumbe Mseti PWC TANZANIA

Ayoub Mtafya
NEXLAW ADVOCATES

Angel Mwesiga ABENRY & COMPANY ADVOCATES

Deogratias Myamani BANK OF TANZANIA

Athanasius Nangali ZIMBABWE ELECTRICITY TRANSMISSION & DISTRIBUTION COMPANY

Gerald Nangi AKO LAW IN ASSOCIATION WITH CLYDE & CO.

Stella Ndikimi EAST AFRICAN LAW CHAMBERS

Janet Ndyetabura VELMA LAW

Raymond Ngatuni ENSAFRICA TANZANIA ATTORNEYS

Burure Ngocho ISHENGOMA, KARUME, MASHA & MAGAI ADVOCATES

Alex Thomas Nguluma ENSAFRICA TANZANIA ATTORNEYS

Hope Paul ENSAFRICA TANZANIA ATTORNEYS

Charles R.B. Rwechungura

Eve Hawa Sinare REX CONSULTING LIMITED

Ambassador Mwanaidi Sinare Maajar ENSAFRICA TANZANIA ATTORNEYS

Henry Sondo ABENRY & COMPANY ADVOCATES

Miriam Sudi PWC TANZANIA

David Tarimo PWC TANZANIA

Vulfrida Teye VELMA LAW

Regis Tissier BOLLORÉ AFRICA LOGISTICS

Camilla Yusuf CRB AFRICA LEGAL

THAILAND

ADVANCE ADJUSTING ASSOCIATES CO. LTD. (AAA)

C.K. & P. ELECTRIC CO. LTD. INSPECTRUM ENGINEERING

SERVICES LS HORIZON LIMITED

LS HORIZON LIMITED

MESI ENGINEERING CO. LTD.

METROPOLITAN ELECTRICITY AUTHORITY

MINISTRY OF FINANCE

NEOEX ENTERPRISE CO. LTD.
PEL ENGINEERING CO. LTD.

Panida Agkavikai BANGKOK GLOBAL LAW OFFICES LIMITED

Chavapol Akkaravoranun BAKER & MCKENZIE

Narupat Amornkosit ENERGY REGULATORY COMMISSION (ERC)

Somsak Anakkasela PWC THAILAND

Salinthip Anpattanakul SILK LEGAL COMPANY LTD.

Puangrat Anusanti FY

Janist Aphornratana TMF THAILAND LIMITED

Jedsada Ariyachatkul
THAI CUSTOMS DEPARTMENT

Amara Bhuwanawat
SIAM PREMIER INTERNATIONAL
LAW OFFICE LIMITED

Nuttapon Boonchokchuay
PORT AUTHORITY OF THAILAND

Janpen Boonmool
TVL GLOBAL LOGISTICS

Anawat Buraphachon DEPARTMENT OF PUBLIC WORKS AND TOWN & COUNTRY PLANNING

Thanakorn Busarasopitkul PWC THAILAND

Guillaume Busschaert COMIN THAI ENGINEERING SOLUTIONS CO. LTD.

Brendan Carroll
BAKER & MCKENZIE

Nopadol Chaipunya BANGKOK METROPOLITAN ADMINISTRATION

Panotporn Chalodhorn OFFICE OF THE JUDICIARY

Aye Chananan PANU & PARTNERS

Albert T. Chandler CHANDLER MHM LIMITED

Isorn Chandrawong BANGKOK JURIST LTD.

Udomphan Chantana DEPARTMENT OF LANDS

Phadet Charoensivakon NATIONAL CREDIT BUREAU CO. LTD.

Damrong Charoenying

BANGKOK METROPOLITAN

ADMINISTRATION

Chonlada Chayjaroensuksakul TVL GLOBAL LOGISTICS

Cheewin Chiangkan BAKER & MCKENZIE

Chinnavat Chinsangaram WEERAWONG, CHINNAVAT & PEANGPANOR LTD.

Weerawong Chittmittrapap WEERAWONG, CHINNAVAT & PEANGPANOR LTD.

Suphakorn Chueabunchai CHANDLER MHM LIMITED

Pakwan Chuensunwankul DEPARTMENT OF BUSINESS DEVELOPMENT, MINISTRY OF COMMERCE

Suwanna Chuerboonchai SECURITIES AND EXCHANGE COMMISSION

Nuttita Chungsawat ANTARES ADVISORY LTD.

Paul Connelly INTERNATIONAL LEGAL COUNSELLORS THAILAND LIMITED (ILCT)

Samruay Daengduang DEPARTMENT OF BUSINESS DEVELOPMENT, MINISTRY OF COMMERCE

Monnira Danwiwat BANGKOK GLOBAL LAW OFFICES LIMITED

Thanathat Ghonkaew COMIN THAI ENGINEERING SOLUTIONS CO. LTD.

Thirapa Glinsukon PWC THAILAND

Manita Hengriprasopchoke THANATHIP & PARTNERS COUNSELLORS LIMITED

Kullakarn Indrasawat
THAI CUSTOMS DEPARTMENT

Chalermpol Intarasing TILLEKE & GIBBINS

Monthcai Itisurasing LEED AP

Kanok Jullamon THE SUPREME COURT OF THAILAND

Suthatip Jullamon
THE SUPREME COURT
OF THAILAND

Wallaya Kaewrungruang SIAM COMMERCIAL BANK PCL

Nuttinee Kaewsa-ard NATIONAL CREDIT BUREAU CO. LTD.

Prasert Kongkauroptham THAI CONTRACTORS ASSOCIATION UNDER HM THE KING'S PATRONAGE

Amnart Kongsakda BANGKOK GLOBAL LAW OFFICES LIMITED

Alan Laichareonsup

Phannarat La-Ongmanee

Chanida Leelanuntakul BAKER & MCKENZIE

William Lehane
SIAM PREMIER INTERNATIONAL
LAW OFFICE LIMITED

Woraphong Leksakulchai HUGHES KRUPICA CONSULTING CO. LTD.

Atthapong Limchaikit

INTER CONNECTIONS LOGISTICS

Sakchai Limsiripothong WEERAWONG, CHINNAVAT & PEANGPANOR LTD.

Wassana Limwattanakul TVL GLOBAL LOGISTICS

Weerasak Loysaior THAI CUSTOMS DEPARTMENT

Prateep Lumrungruang DFDL

Arunee Mahathorn THANATHIP & PARTNERS COUNSELLORS LIMITED

Florian Maier
ANTARES ADVISORY LTD.

Thanissorn Masuchand BAKER & MCKENZIE
Rudeewan Mikhanorn

Pongphan Narasin MAZARS THAILAND LTD.

Anuwat Ngamprasertkul PWC THAILAND

Bowornsith Nitiyavanich HUGHES KRUPICA CONSULTING CO. LTD.

Nicha Nutchayangkul LAWPLUS LTD.

Surapol Opasatien NATIONAL CREDIT BUREAU CO. LTD.

Wynn Pakdeejit BAKER & MCKENZIE

Rangsima Pakkoh ENERGY REGULATORY COMMISSION (ERC)

Pakinee Pipatpoka NATIONAL CREDIT BUREAU CO. LTD.

Viroj Piyawattanametha

Harit Na Pombejra SILK LEGAL COMPANY LTD.

Panitt Pongpakdee ONESTOP EXPORT SERVICE Ratana Poonsombudlert

CHANDLER MHM LIMITED
Ruengrit Pooprasert
BLUMENTHAL RICHTER

& SUMFT

Predee Pravichpaibul
WEERAWONG, CHINNAVAT
& PEANGPANOR LTD.

Kanya Pujjusamai THAI CONTRACTORS ASSOCIATION UNDER HM THE KING'S PATRONAGE

Rangsima Rattana LEGAL EXECUTION DEPARTMENT

Warantorn Rattanasombat SIAM PREMIER INTERNATIONAL LAW OFFICE LIMITED

Vunnipa Ruamrangsri PWC THAILAND

Ruthai Rugrachagarn THAI CONTRACTORS ASSOCIATION UNDER HM THE KING'S PATRONAGE

Chaiwat Rungsipanodorn BANGKOK METROPOLITAN ADMINISTRATION

Watchara Sanghattawattana THAI CONTRACTORS ASSOCIATION UNDER HM THE KING'S PATRONAGE

Peangnate Sathiensopon CHANDLER MHM LIMITED

Ubolmas Sathiensopon CHANDLER MHM LIMITED

Peangnate Sawatdipong CHANDLER MHM LIMITED

Alexander James Seeley INTERNATIONAL LEGAL COUNSELLORS THAILAND LIMITED (ILCT) Pradujduan Sirion BANGKOK GLOBAL LAW OFFICES LIMITED

Panya Sittisakonsin BAKER & MCKENZIE

Kulit Sombatsiri THAI CUSTOMS DEPARTMENT

Ratanavadee Somboon LEGAL EXECUTION DEPARTMENT

Kowit Somwaiya LAWPLUS LTD.

Audray Souche DFDL

Korapat Sukhummek PWC THAILAND

Atchara Suknaibaiboon TMF THAILAND LIMITED

Picharn Sukparangsee BANGKOK GLOBAL LAW OFFICES LIMITED

Malee Sumanotayan
THAI CUSTOMS DEPARTMENT

Nuchapa Sungkakorn THAI CUSTOMS DEPARTMENT

Apinan Suntharanan SIAM COMMERCIAL BANK PCL

Pattamakan Suparp TMF THAILAND LIMITED

Tanatis Suraborworn BANGKOK METROPOLITAN ADMINISTRATION

Nattapon Suraratrangsi ZICOLAW

Ruenvadee Suwanmongkol LEGAL EXECUTION DEPARTMENT

Naddaporn Suwanvajukkasikij *LAWPLUS LTD.*

Hunt Talmage CHANDLER MHM LIMITED

Jedsadaporn Tamnanjit MTOUCHE CO. LTD. THAILAND

Jeffery Tan TRICHAROEN ENGINEERING CO., LTD.

Sasivimol Tanasarnti LEGAL EXECUTION DEPARTMENT

Kornjan Tangkrisanakajorn THANATHIP & PARTNERS COUNSELLORS LIMITED

Thitima Tangprasert EY

Ornanong Tesabamroong S.J. INTERNATIONAL LEGAL CONSULTING AND ADVISORY CO., LTD.

Noppramart Thammateeradaycho SIAM PREMIER INTERNATIONAL LAW OFFICE LIMITED

Norarat Theeranukoon BANGKOK GLOBAL LAW OFFICES LIMITED

Atitaya Thongboon LEGAL EXECUTION DEPARTMENT

Waraporn Tungwatcharobol RAJAH & TANN

Kitipong Urapeepatanapong BAKER & MCKENZIE

Supawadee Vajasit

Surasak Vajasit RAJAH & TANN

Chinachart Vatanasuchart TILLEKE & GIBBINS

Kanokkorn Viriyasutum CHANDLER MHM LIMITED

Anthony Visate Loh

Somboon Weerawutiwong PWC THAILAND

Auradee P. Wongsaroj CHANDLER MHM LIMITED

Somchai Yungkarn CHANDLER MHM LIMITED

Yada Yuwataepakorn BAKER & MCKENZIE

TIMOR-LESTE

Jose Abilio CUSTOMS, MINISTRY OF FINANCE

Nur Aini Djafar Alkatiri BANCO CENTRAL DE TIMOR-LESTE

Rui Amendoeira VDA - VIEIRA DE ALMEIDA & ASSOCIADOS

José Borges Guerra MIRANDA & ASSOCIADOS

Paula Caldeira Dutschmann MIRANDA & ASSOCIADOS

Miguel Carreira Martins WONG ALLIANCE

João Cortez Vaz VDA - VIEIRA DE ALMEIDA & ASSOCIADOS

Joana Custóias MIRANDA & ASSOCIADOS

Octaviana Da S. A. Maxanches BANCO CENTRAL DE TIMOR-LESTE

Pascoela M. R. da Silva BANCO CENTRAL DE TIMOR-LESTE

Francisco de Deus Maia BANCO CENTRAL DE TIMOR-LESTE

Luis de Oliveira Sampaio JSMP - JUDICIAL SYSTEMS MONITORING PROGRAMME

Casimiro dos Santos JSMP - JUDICIAL SYSTEMS MONITORING PROGRAMME

Tony Duarte

Anthony Frazier

João Galamba de Oliveira ABREU AND C&C ADVOGADOS

Tereza Garcia André
MIRANDA & ASSOCIADOS

Adi Ghanie PWC INDONESIA

Eusebio Guterres UNIDO BUSINESS REGULATORY CONSULTANT

João Leite MIRANDA & ASSOCIADOS

Carolina Letra CAIXA GERAL DE DEPOSITOS (CGD)

Andre Lopez ANL TIMOR, UNIPESSOAL LDA

Elisa Pereira ABREU AND C&C ADVOGADOS Vega Ramadhan PWC INDONESIA Gaurav Sareen

DELOITTE Dispardo Silva

Ricardo Silva MIRANDA & ASSOCIADOS

Erik Stokes RMS ENGINEERING AND CONSTRUCTION

Fernando Torrão Alves CAIXA GERAL DE DEPOSITOS (CGD)

Tim Robert Watson PWC INDONESIA

TOGO

BCEAO

CREDITINFO VOLO

A. M. Abbi Toyi DIRECTION DES AFFAIRES DOMANIALES ET CADASTRALES

Abbas Aboulaye AUTORITÉ DE RÉGLEMENTATION DU SECTEUR DE L'ELECTRICITÉ (ARSE)

Claude Adama AQUEREBURU AND PARTNERS, SOCIÉTÉ D'AVOCATS JURIDIQUE ET FISCAL

Djifa Emefa Adjale Suku SCP DOGBEAVOU & ASSOCIES

Mensah Adje AQUEREBURU AND PARTNERS, SOCIÉTÉ D'AVOCATS JURIDIQUE ET FISCAL

Kossi Mawuse Adjedomole MARTIAL AKAKPO ET ASSOCIÉS

Komi Adjivon Kowuvi SOCIÉTÉ TOGOLAISE DES EAUX

Koudzo Mawuéna Agbemaple AUTORITÉ DE RÉGLEMENTATION DU SECTEUR DE L'ELECTRICITÉ (ARSE)

Martial Akakpo MARTIAL AKAKPO ET ASSOCIÉS

Nicolas Kossi Akidjetan ORDRE NATIONAL DES ARCHITECTES DU TOGO (ONAT)

Yves Yaovi Akoue ETINSEL

Kossi Adotê Akpagana SCP DOGBEAVOU & ASSOCIES

Eklu Patrick Amendah ORDRE NATIONAL DES ARCHITECTES DU TOGO (ONAT)

Coffi Alexis Aquereburu AQUEREBURU AND PARTNERS, SOCIÉTÉ D'AVOCATS JURIDIQUE ET FISCAL

Cécile Assogbavi ETUDE NOTARIALE ASSOGBAVI

Kossi Ayate TRIBUNAL DE LOME

Antoine Ayivi
LIGUE DES GENIES

Sandrine Badjili MARTIAL AKAKPO ET ASSOCIÉS

Ibrahima Beye PRÉSIDENCE DE LA RÉPUBLIQUE DU TOGO

Assiom Kossi Bokodjin CABINET D'AVOCATS ME TOBLE GAGNON Cedric Chalvon SEGUCE TOGO

Essenouwa Degla COMPAGNIE ENERGIE ELECTRIQUE DU TOGO (CEET)

Kokou Djegnon MINISTÈRE DE L'URBANISME ET DE L'HABITAT

Sédjro Koffi Dogbeavou SCP DOGBEAVOU & ASSOCIES

Essiame Koko Dzoka LAWYER

Aklesso Louis-Edson Edeou VERSUS ARCHITECTURE

Bassimsouwé Edjam-Etchaki DIRECTION DES SERVICES TECHNIQUE DE LA MAIRIE

Mathias A. Edorh-Komahe LAWYER

Koffi Mawunyo Equagoo CABINET D'AVOCATS MAÎTRE MENSAH-ATTOH, KOFFI SYLVAIN

Bérenger Ette PWC CÔTE D'IVOIRE

N'dane Felibigou-Edjeou OTR – COMMISSARIAT DES DOUANES

Akossiwa Fonouvi CABINET DE MAÎTRE GALOLO SOEDJEDE

Ayélé Annie Gbadoe Deckon AQUEREBURU AND PARTNERS, SOCIÉTÉ D'AVOCATS JURIDIQUE ET FISCAL

Mèmèssilé Dominque Gnazo CABINET DE NOTAIRE GNAZO

Tchakoura Gnon OTR – COMMISSARIAT DES DOUANES

Tino Hoffer AQUEREBURU AND PARTNERS, SOCIÉTÉ D'AVOCATS JURIDIQUE ET FISCAL

Atchroe Leonard Johnson SCP AQUEREBURU & PARTNERS

Sandra Ablamba Johnson PRÉSIDENCE DE LA RÉPUBLIQUE DU TOGO

Gilbert Josias CHAMBRE DE COMMERCE ET D'INDUSTRIE DU TOGO (CCIT)

Molgah Kadjaka-Abougnima CABINET DE NOTAIRE KADJAKA-ABOUGNIMA

Amatékoé Kangni MARTIAL AKAKPO ET ASSOCIÉS

Komivi Kassegne COMPAGNIE ENERGIE ELECTRIQUE DU TOGO (CEET)

Kodko Cephas Keoula CHAMBRE DE COMMERCE ET D'INDUSTRIE DU TOGO (CCIT)

Agbéwonou Koudasse CABINET DE MAÎTRE GALOLO SOEDJEDE

Kokou Kpeglo OTR – COMMISSARIAT DES DOUANES

Hokaméto Kpenou AUTORITÉ DE RÉGLEMENTATION DU SECTEUR DE L'ELECTRICITÉ (ARSE)

Emmanuel Mamlan MARTIAL AKAKPO ET ASSOCIÉS Koffi Sylvain Mensah Attoh CABINET MAÎTRE MENSAH-ATTOH

Colette Migan CABINET MAÎTRE MENSAH-ATTOH

Laname Nayante CALAFI

Kwami Obossou OTR – COMMISSARIAT DES DOUANES

Dissadama Ouro-Bodi OFFICE TOGOLAIS DES RECETTES

Francky Rakotondrina JOHN W. FFOOKS & CO.

Tihana Ana Relijic VIDAN ATTORNEYS-AT-LAW

Samuel Sanwogou CHAMBRE DE COMMERCE ET D'INDUSTRIE DU TOGO (CCIT)

Adjémida Douato Soededjede SAFECO

Galolo Soedjede CABINET DE MAÎTRE GALOLO SOEDJEDE

Lazare Sossoukpe SCP DOGBEAVOU & ASSOCIES

Mouhamed Tchassona Traore ETUDE ME MOUHAMED TCHASSONA TRAORE

Gagnon Yawo Toble CABINET D'AVOCATS ME TOBLE GAGNON

Fafavi Tossah Adom SCP DOGBEAVOU & ASSOCIES

Senyo Komla Wozufia COMELEC ÉLECTRICITÉ

Apotevi Zekpa COMPAGNIE ENERGIE ELECTRIQUE DU TOGO (CEET)

Komla Edem Zotchi MARTIAL AKAKPO ET ASSOCIÉS

TONGA

Delores Elliott

Pipiena Faupula MINISTRY OF REVENUE AND CUSTOMS

Lopeti Heimuli MINISTRY OF INFRASTRUCTURE

Taaniela Kula MINISTRY OF LANDS, SURVEY, NATURAL RESOURCES & ENVIRONMENT

Loupua Kuli LEGISLATIVE ASSEMBLY OF TONGA

Mosese Lavemai
PORTS AUTHORITY TONGA

Samisoni Masila TONGA DEVELOPMENT BANK

TONGA DEVELOPMENT BANK Sione Tomasi Naite Fakahua FAKAHUA-FA'OTUSIA

& ASSOCIATES Laki M. Niu LAKI NIU OFFICES

Seini Movete

Sipiloni Raass JAIMI ASSOCIATES - ARCHITECTS

Tuipulotu Taufoou

DATELINE TRANS-AM SHIPPING

Vaimoana Taukolo MINISTRY OF COMMERCE, TOURISM AND LABOUR

Fine Tohi

DATELINE TRANS-AM SHIPPING

Lesina Tonga LESINA TONGA LAW FIRM

Pesalili Tuiano MINISTRY OF INFRASTRUCTURE

Distquaine P. Tu'ihalamaka MINISTRY OF COMMERCE, TOURISM AND LABOUR

Paula Tupou ALPA ELECTRIC COMPANY LIMITED

Christine M. 'Uta'atu UTA'ATU & ASSOCIATES

Tahifisi Vehikite KTEC CONSULTANTS. KINGDOM OF TONGA ENGINEERING CONSULTANTS

Fotu Veikune MINISTRY OF INFRASTRUCTURE

Dianne Warner SKIP'S CUSTOM JOINERY LTD.

TRINIDAD AND TOBAGO

REGULATED INDUSTRIES COMMISSION

Ashmead Ali ASHMEAD ALI & CO.

Linda M. Besson CARIBBEAN EMPLOYERS CONFEDERATION

Luis Dini

Rosanne Dopson J.D. SELLIER & CO.

Thomas Escalante
TRANSUNION

Dennis Fakoory
FAKOORY & COMPANY LTD.

Hadyn-John Gadsby J.D. SELLIER & CO.

Glenn Hamel-Smith M. HAMEL-SMITH & CO., MEMBER OF LEX MUNDI

Melissa Inglefield M. HAMEL-SMITH & CO., MEMBER OF LEX MUNDI

Randall Karim MINISTRY OF TRADE, INDUSTRY AND INVESTMENT

Sunil Lalloo GA FARRELL AND ASSOCIATES

Mariella Lange

HSMDT LTD. Orrisha Maharajh

JOHNSON, CAMACHO & SINGH

Kevin Maraj PRICEWATERHOUSECOOPERS LIMITED

Christian Marquez MINISTRY OF TRADE, INDUSTRY AND INVESTMENT

Imtiaz Mohammed DELTA ELECTRICAL CONTRACTORS, LTD.

Nassim Mohammed

David Montgomery HLB MONTGOMERY & CO.

Evelyn Murphy TROPICAL SHIPPING AGENCY UNLIMITED Sheldon Mycoo SYNOVATIONS LIMITED

Kevin Nurse JOHNSON, CAMACHO & SINGH

Kerry Pariag TOWN AND COUNTRY PLANNING DIVISION

Yolander Persaud ASHMEAD ALI & CO.

Sonji Pierre Chase JOHNSON, CAMACHO & SINGH

Catherine Ramnarine M. HAMEL-SMITH & CO., MEMBER OF LEX MUNDI

Krystal Richardson M. HAMEL-SMITH & CO., MEMBER OF LEX MUNDI

Clyde Roach ROTECH SERVICES LTD.

Keith Robinson
PRICEWATERHOUSECOOPERS
LIMITED

Andre Rudder J.D. SELLIER & CO.

Alana T.G. Russell ASHMEAD ALI & CO.

Arun Seenath DELOITTE

Neshan Singh MINISTRY OF TRADE, INDUSTRY AND INVESTMENT

Stephen A. Singh

JOHNSON, CAMACHO & SINGH

Tammy Timal-Toonday GRANT THORNTON ORBIT SOLUTIONS LIMITED

Jonathan Walker M. HAMEL-SMITH & CO., MEMBER OF LEX MUNDI

Turkessa Warwick BROKERAGE SOLUTION

Tonika Wilson-Gabriel
PRICEWATERHOUSECOOPERS

TUNISIA

Mourad Abdelmoula AFINCO, A MEMBER OF NEXIA INTERNATIONAL

Ilhem Abderrahim SOCIÉTÉ TUNISIENNE DE L'ELECRICITÉ ET DU GAZ (STEG)

Adly Bellagha
ADLY BELLAGHA & ASSOCIATES

Zied Ben Ali SOCIÉTÉ TUNISIENNE D'INDUSTRIE ELECTRIQUE ET DE LUMIÈRE (STIEL)

Thouraya Ben Ghenia
TRIBUNAL IMMOBILIER - TUNISIE

Wassim Ben Mahmoud BUREAU WASSEM BEN MAHMOUD

Amel Ben Rahal BANQUE CENTRALE DE TUNISIE

Anis Ben Said GLOBAL AUDITING & ADVISING

Abdelfetah Benahji FERCHIOU & ASSOCIÉS

Slah-Eddine Bensaid SCET-TUNISIE

Abdessattar Berraies CABINET ZAANOUNI & ASSOCIÉS Peter Bismuth
TUNISIE ELECTRO TECHNIQUE

Omar Boukhdir BOLLORÉ AFRICA LOGISTICS

Mongi Bousbia SOCIÉTÉ TUNISIENNE DE L'ELECRICITÉ ET DU GAZ (STEG)

Salaheddine Caid Essebsi CAID ESSEBSI & BEN SALEM ASSOCIÉS

Elyes Chafter CHAFTER RAOUADI LAW FIRM

Zine el Abidine Chafter CHAFTER RAOUADI LAW FIRM

Ali Chaouali SOCIÉTÉ TUNISIENNE DE L'ELECRICITÉ ET DU GAZ (STEG)

Faouzi Cheikh BANQUE CENTRALE DE TUNISIE

Mona Cherif GIDE LOYRETTE NOUEL, MEMBER OF LEX MUNDI

Abdelmalek Dahmani DAHMANI TRANSIT INTERNATIONAL

Mohamed Derbel

Mohamed Lotfi El Ajeri EL AJERI LAWYERS EAL

Sarra Elloumi CABINET ZAANOUNI & ASSOCIÉS

Abderrahmen Fendri CAF MEMBRE DU RÉSEAU INTERNATIONAL PWC

Noureddine Ferchiou FERCHIOU & ASSOCIÉS

Rym Ferchiou FERCHIOU & ASSOCIÉS

Amina Fradi CAF MEMBRE DU RÉSEAU INTERNATIONAL PWC

Imen Guettat CAF MEMBRE DU RÉSEAU INTERNATIONAL PWC

Anis Jabnoun GIDE LOYRETTE NOUEL, MEMBER OF LEX MUNDI

Badis Jedidi MEZIOU KNANI & ASSOCIÉS

Sami Kallel KALLEL & ASSOCIATES

Mabrouk Maalaoui CAF MEMBRE DU RÉSEAU INTERNATIONAL PWC

Slim Malouche MALOUCHE AVOCATS-CONSEILS

Samia Mayara ACCELEA ENGINEERING

Sarah Mebazaa ARCHITECT

Mohamed Mgazzen SOCIÉTÉ TUNISIENNE DE L'ELECRICITÉ ET DU GAZ (STEG)

Amel Mrabet EL AJERI LAWYERS EAL

Mohamed Taieb Mrabet BANQUE CENTRALE DE TUNISIE

Hichem M'rabet SOCIÉTÉ TUNISIENNE DE L'ELECRICITÉ ET DU GAZ (STEG)

Imen Nouira CONSERVATION FONCIÈRE TUNISIA Sofian Obbaia CENTRAL BANK OF TUNISIA

Olfa Othmane BANQUE CENTRALE DE TUNISIE

Habiba Raouadi CHAFTER RAOUADI LAW FIRM

Nizar Sdiri NIZAR SDIRI LAW FIRM

Ferid Smida

OFFICE DE LA TOPOGRAPHIE

ET DU CADASTRE - TUNISIE

Hafedeh Trabelsi CABINET D'ARCHITECTURE HAFEDEH TRABELSI

Wassim Turki AWT AUDIT & CONSEIL

Anis Wahabi AWT AUDIT & CONSEIL

Mohamed Zaanouni CABINET ZAANOUNI & ASSOCIÉS

TURKEY

BOĞAZIÇI ELEKTIK DAĞITIM AŞ (BEDAŞ)

GUNDUZ SIMSEK GAGO AVUKATLIK ORTAKLIGI

Metin Abut MOROĞLU ARSEVEN

Hakan Ağu *PENETRA YMM LTD.*

Zeynep Ahmetoğlu MOROĞLU ARSEVEN

Deniz Akbaş SERAP ZUVIN LAW OFFICES

Fatih Akbulut CAYA GROUP

Efe Can Akıncı ADMD - MAVIOGLU & ALKAN LAW OFFICE

Seda Akipek CERRAHOĞLU LAW FIRM

Mey Akkayan HERGUNER BILGEN OZEKE

Müjdem Aksoy Çevik CERRAHOĞLU LAW FIRM

Sinan Akyüz MINISTRY OF CUSTOMS AND TRADE

Simge Akyüz-Haybat DEVRES LAW OFFICE

Duygu Alkan ADMD - MAVIOGLU & ALKAN LAW OFFICE

Ekin Altıntaş PWC TURKEY

Selin Barlin Aral PAKSOY LAW FIRM

Ergun Benan Arseven MOROĞLU ARSEVEN

Mehmet Mücahit Arvas MINISTRY OF CUSTOMS AND TRADE

Aysun Atıl MINISTRY OF CUSTOMS AND TRADE

Serdar Ay MINISTRY OF CUSTOMS AND TRADE

Aykut Aydin BEZEN & PARTNERS

Murat Ayyıldız ERYÜREKLI LAW OFFICE Elvan Aziz PAKSOY LAW FIRM

Burak Babacan

Derya Baksı TARLAN – BAKSI LAW FIRM

Aslihan Balci SOMAY HUKUK BÜROSU

Naz Bandik Hatipoglu ÇAKMAK AVUKATLIK ORTAKLIĞI

Ayça Bayburan ADMD - MAVIOGLU & ALKAN LAW OFFICE

Harun Bayramoglu ITKIB ISTANBUL TEXTILE AND APPAREL EXPORTERS' ASSOCIATION

Imge Besenk PEKIN & PEKIN

Serdar Bezen BEZEN & PARTNERS

Yeşim Bezen BEZEN & PARTNERS

Ayşe Eda Biçer ÇAKMAK AVUKATLIK ORTAKLIĞI

Cansin Bilal PWC TURKEY

Aysegul Bogrun
ERSOY BILGEHAN LAWYERS
AND CONSULTANTS

Seyma Boydak SERAP ZUVIN LAW OFFICES

Başak Bumin PERA CONSTRUCTION

Esin Çamlıbel TURUNÇ LAW OFFICE

Ümit Can SARIIBRAHIMOĞLU LAW OFFICE

Nabi Can Acar MOROĞLU ARSEVEN

Zeynep Cantimur CAPITAL MARKETS BOARD OF TURKEY

Maria Lianides Çelebi
BENER LAW OFFICE,
MEMBER OF IUS LABORIS

Ersay Cete MINISTRY OF CUSTOMS AND TRADE

Huseyin Batuhan Çolak HERGUNER BILGEN OZEKE

Sertaç Coşgun PWC TURKEY Yavuz Dayıoğlu PWC TURKEY

Gizem Demirci SARIIBRAHIMOĞLU LAW OFFICE

Ebru Demirhan
TABOGLU & DEMIRHAN

Rüçhan Derici 3E DANIŞMANLIK LTD. ŞTI. Emine Devres

DEVRES LAW OFFICE Şule Dilek Çelik CERRAHOĞLU LAW FIRM

Deniz Dinçer Öner PWC TURKEY

Derya Doğan MOROĞUL ARSEVEN

Orkun Dokener 3E DANIŞMANLIK LTD. ŞTI.

Safa Mustafa Durakoğlu ÇAKMAK AVUKATLIK ORTAKLIĞI Hakan Durusel PEKIN & PEKIN Elsen Ece Otlu PWC TURKEY

Gülşen Engin ÇAKMAK AVUKATLIK ORTAKI IĞI

Gökben Erdem Dirican PEKIN & PEKIN

Goktug Ersoy PAKSOY LAW FIRM

Naz Esen *TURUNÇ LAW OFFICE* Özgür Can Geçim

Tuba Gedik PWC TURKEY

Oya Gençay CENTRAL BANK OF THE REPUBLIC OF TURKEY

Mehmet Emir Göka ÇAKMAK AVUKATLIK ORTAKLIĞI

Göksu Gökay PEKIN & PEKIN

Hafize Gökçe ADMD - MAVIOGLU & ALKAN LAW OFFICE

Alev Güçlüer MOROĞLU ARSEVEN

Serkan Gul HERGUNER BILGEN OZEKE

Kenan Güler GÜLER DINAMIK GÜMRÜK MÜŞAVIRLIĞI AŞ

Onur Gülsaran CERRAHOĞLU LAW FIRM

Omer Gumusel PEKIN & BAYAR LAW FIRM

Arzum Gunalcin GÜNALÇIN HUKUK BÜROSU

Nurettin Gündoğmuş

AKTIF INVESTMENT BANK AS
Zeki Gündüz

PWC TURKEY
Burcu Gürav

MOROĞLU ARSEVEN

Can Gurlek
MINISTRY OF ECONOMY

Ayşegül Gürsoy CERRAHOĞLU LAW FIRM

Tuna Gürsu MINISTRY OF CUSTOMS AND TRADE

Göktuğ Halaç BEZEN & PARTNERS

Gülin Halebak Kuşakoğlu TUYID - TURKISH İR SOCIETY

Timur Hülagü CENTRAL BANK OF THE REPUBLIC OF TURKEY

Tolga İpek HERGUNER BILGEN OZEKE

Mustafa Isik MINISTRY OF CUSTOMS AND TRADE

Sevi Islamagec MOROĞLU ARSEVEN

M. Yağız Kacar TURUNÇ LAW OFFICE

Ali Can Kahya MINISTRY OF ECONOMY

Zeynep Kalaycı
PAKSOY LAW FIRM

Ilker Karabulut 3E DANIŞMANLIK LTD. ŞTI.

Özgür Karacaoğlu MINISTRY OF CUSTOMS AND TRADE

Başak Karakoç MOROĞLU ARSEVEN Elcin Karatav

PÉKIN & PEKIN Özge Kavasoğlu THE BANKS ASSOCIATION OF TURKEY

Betül Kencebay TUYID - TURKISH IR SOCIETY

Burak Kepkep PAKSOY LAW FIRM Süleyman Kısaç

TURK TELEKOM
Serhat Kisakurek
BENER LAW OFFICE,
MEMBER OF IUS LABORIS

Özlem Kızıl Voyvoda ÇAKMAK AVUKATLIK ORTAKLIĞI

Selman Koç CERRAHOĞLU LAW FIRM

Serhan Koçaklı KOLCUOĞLU DEMIRKAN KOÇAKLI ATTORNEYS-AT-LAW

Korhan Kocali CERRAHOĞLU LAW FIRM

Galya Kohen
TABOGLU & DEMIRHAN

Umut Korkmaz PEKIN & PEKIN

Vedia Nihal Koyuncu TARLAN – BAKSI LAW FIRM

Nazım Olcay Kurt HERGUNER BILGEN OZEKE

Aybala Kurtuldu SERAP ZUVIN LAW OFFICES

Dilara Leventoğlu

TABOGLU & DEMIRHAN

Orhan Yavuz Mavioğlu ADMD - MAVIOGLU & ALKAN LAW OFFICE

Maral Minasyan KOLCUOĞLU DEMIRKAN KOÇAKLI ATTORNEYS-AT-LAW

Gokhan Mirahmetoglu UNION OF CHAMBERS AND COMMODITY EXCHANGES OF TURKEY

Busra Nur ODAMAN & TASKIN LAW FIRM

Zumbul Odaman Taskin ODAMAN & TASKIN LAW FIRM

Pelin Oguzer MOROĞLU ARSEVEN

Mert Oner *KPMG*

Yavus Oner *KPMG*

Volkan Oray GÜLER DINAMIK GÜMRÜK MÜSAVIRI IĞI AS

Mine Orer ÇAKMAK AVUKATLIK ORTAKLIĞI

Kerem Utku Örer TARLAN – BAKSI LAW FIRM

Burcu Osmanoglu
OSMANOGLU HUKUK |
OSMANOGLU LAW FIRM

Nursen Osmanoglu OSMANOGLU HUKUK | OSMANOGLU LAW FIRM

Mert Özden SARIIBRAHIMOĞLU LAW OFFICE

Yusuf Mansur Özer ERSOY BILGEHAN LAWYERS AND CONSULTANTS

Duygu Ozmen
PEKIN & BAYAR I AW FIRM

Özlem Özyiğit YASED - INTERNATIONAL INVESTORS ASSOCIATION

Ahmed Pekin PEKIN & PEKIN

Ferhat Pekin PEKIN & BAYAR LAW FIRM

İlknur Peksen ERSOY BILGEHAN LAWYERS AND CONSULTANTS

Ecem Pirler ÇAKMAK AVUKATLIK ORTAKLIĞI

Erenalp Rençber PEKIN & PEKIN Dilara Saatçioğlu PWC TURKEY

Gülbin Şahinbeyoğlu CENTRAL BANK OF THE REPUBLIC OF TURKEY

Batuhan Şahmay BENER LAW OFFICE, MEMBER OF IUS LABORIS

Bulent Sarac MINISTRY OF CUSTOMS AND TRADE

Selim Sarıibrahimoğlu SARIIBRAHIMOĞLU LAW OFFICE

Gülce Saydam Pehlivan PAKSOY LAW FIRM

Uğur Sebzeci
BEZEN & PARTNERS
Simal Seker

PWC TURKEY

Selen Senocak

KOLCUOĞLU DEMIRKAN KOÇAKLI ATTORNEYS-AT-LAW

Ömer Kayhan Seyhun CENTRAL BANK OF THE REPUBLIC OF TURKEY

Irmak Seymen ADMD - MAVIOGLU & ALKAN LAW OFFICE

Sinan Şiğva GENERAL DIRECTORATE OF LAND REGISTRY AND CADASTRE

Sezil Simsek
PWC TURKEY

Murat Soylu BEZEN & PARTNERS

Çağıl Sünbül *PWC TURKEY*

Esin Taboğlu TABOGLU & DEMIRHAN

Aysenaz Tahmaz ÇAKMAK AVUKATLIK ORTAKLIĞI

Dilara Tamtürk ADMD - MAVIOGLU & ALKAN LAW OFFICE

Elif Tan MOROĞLU ARSEVEN Eda Tanriverdi TURUNÇ LAW OFFICE Bekir Tarik Yigit GENERAL DIRECTORATE OF LAND REGISTRY AND CADASTRE

Aylin Tarlan Tüzemen TARLAN – BAKSI LAW FIRM

Eser Taşcı TUYID - TURKISH IR SOCIETY

Mehmet Ali Taskin ODAMAN & TASKIN LAW FIRM

Selen Terzi Özsoylu *PAKSOY LAW FIRM* Deniz Torun

ADMD - MAVIOGLU & ALKAN LAW OFFICE Oquz Tumis

3E DANIŞMANLIK LTD. ŞTI.

Mehmet Selcuk Turkoglu CAPITAL MARKETS BOARD OF TURKEY

Ibrahim Tutar
PENETRA YMM LTD.

Burcu Tuzcu Ersin MOROĞLU ARSEVEN

Kayra Üçer HERGUNER BILGEN OZEKE

Sait Uğur ADMD - MAVIOGLU & ALKAN LAW OFFICE

Leyla Ulucan ERSOY BILGEHAN LAWYERS AND CONSULTANTS

Özlem Üntez MINISTRY OF ECONOMY

Burcu Urganci HERGUNER BILGEN OZEKE

Ü. Barış Urhan *TÜSİAD*

Doğa Usluel ÇAKMAK AVUKATLIK ORTAKLIĞI

Anil Uysal TALAL ABU-GHAZALEH LEGAL (TAG-LEGAL)

Ufuk Yalçın HERGUNER BILGEN OZEKE

HERGUNER BILGEN OZEKE Ayşegül Yalçınmani CERRAHOĞLU LAW FIRM

Hasan Yaşar PEKIN & PEKIN

Cüneyt Yetgin GÜLER DINAMIK GÜMRÜK MÜŞAVIRLIĞI AŞ

Muhammet Yiğit
BENER LAW OFFICE,
MEMBER OF IUS LABORIS

Beste Yıldızili TURUNÇ LAW OFFICE

Can Yilmaz SERAP ZUVIN LAW OFFICES

Senay Yılmaz TOBB - THE UNION OF CHAMBERS AND COMMODITY EXCHANGES OF TURKEY

Melis Yüksel SARIIBRAHIMOĞLU LAW OFFICE

Murat Yülek PGLOBAL GLOBAL ADVISORY AND TRAINING SERVICES LTD.

Izzet Zakuto SOMAY HUKUK BÜROSU

Serap Zuvin SERAP ZUVIN LAW OFFICES

UGANDA

MMAKS ADVOCATES

MaryRose Akii FBW GROUP

Daniel Angualia ANGUALIA, BUSIKU & CO. ADVOCATES

Robert Apenya ENGORU, MUTEBI ADVOCATES

Leria Arinaitwe SEBALU & LULE ADVOCATES

Justine Bagyenda BANK OF UGANDA

Edward Balaba

Robert Bbosa KYEYUNE ROBERT

Alice Namuli Blazevic KATENDE, SSEMPEBWA & CO. ADVOCATES

Joseph Buwembo
BUWEMBO & CO. ADVOCATES

Mark Bwambale KAMPALA CAPITAL CITY AUTHORITY (KCCA)

Mulindwa Muwonge Desire
BUWEMBO & CO. ADVOCATES

Matovu Emmy
MARMA TECHNICAL SERVICES

Nasali Joan BUWEMBO & CO. ADVOCATES

Lwanga John Bosco MARMA TECHNICAL SERVICES

Nicholas Kabonge

Marion Kakembo KSK ASSOCIATES

Francis Kamulegeya PWC UGANDA

Ali Kankaka KYAZZE, KANKAKA & CO. ADVOCATES

Doreen Kansiime SEBALU & LULE ADVOCATES

Stephen Kasenge KSK ASSOCIATES

Allan Katangaza BOWMANS (AF MPANGA, ADVOCATES)

Arthur Katende KATENDE, SSEMPEBWA & CO. ADVOCATES

Baati Katende KATENDE, SSEMPEBWA & CO. ADVOCATES

David Katende ENVIROKAD

Sim K. Katende KATENDE, SSEMPEBWA & CO. ADVOCATES

Collins Dicksons Kateshumbwa UGANDA REVENUE AUTHORITY

Vincent Katutsi
KATEERA & KAGUMIRE
ADVOCATES

Assumpta Kemigisha NANGWALA, REZIDA & CO. ADVOCATES

Lucy Kemigisha

Sebaggala M. Kigozi UGANDA MANUFACTURERS ASSOCIATION

Kenneth Kihembo

Mubaraka Nkuutu Kirunda UGANDA MANUFACTURERS ASSOCIATION

Lillian Helen Kuteesa NANGWALA, REZIDA & CO. ADVOCATES

Kyomugasho-Kainobwisho UGANDA REGISTRATION SERVICES BUREAU

Musuuza Lawrence BUWEMBO & CO. ADVOCATES

Arnold Lule ENGORU, MUTEBI ADVOCATES

Michael Malan COMPUSCAN CRB LTD. Richard Marshall

PWC UGANDA

Alex Mbonye Manzi UGANDA SHIPPERS COUNCIL

Paul Moores FRW GROUP

Robert Mugabe UGANDA REGISTRATION SERVICES BUREAU

Patrick Mugalula KATENDE, SSEMPEBWA & CO. ADVOCATES

Albert Mukasa **BKA ADVOCATES**

Cornelius Mukiihi C. MUKIIBI SENTAMU & CO. ADVOCATES

Priscilla Mutebi ENGORU, MUTEBI ADVOCATES

Miriam Nabatanzi UGANDA REGISTRATION SERVICES BUREAU

Harriet Nakaddu PWC UGANDA

Victoria Nakaddu SEBALU & LULE ADVOCATES

Eva Nalwanga Gitta KASIRYE BYARUHANGA

Matthias Nalyanya LEX UGANDÁ ADVOCATES & SOLICITORS

Priscilla Namusikwe SHONUBI, MUSOKE & CO.

Jane Nankabirwa FBW GROUP

Diana Nannono KATENDE, SSEMPEBWA & CO. ADVOCATES

Nusula Kizito Nassuna CAPITAL MARKETS AUTHORITY

Martin Ngugi BROSBAN CONSULTANTS ARCHITECTURE AND PLANNING

Charles Odere LEX UGANDA ADVOCATES & SOLICITORS

Mercy Odu BOWMANS (AF MPANGA, ADVOCATES)

William Okello

Joseph Oteng Otogo ELECTRICITY REGULATORY AUTHORITY

Alex Rezida NANGWALA REZIDA & CO. ADVOCATES

Moses Segawa SEBALU & LULE ADVOCATES Paul Semanda FRW GROUP Alan Shonubi

SHONUBI, MUSOKE & CO. Charles Lwanga Ssemanda

BESTIN LIMITED Ambrose Turyahabwe DHL GLOBAL FORWARDING (U) LTD.

Bemanya Twebaze UGANDA REGISTRATION SERVICES BUREAU

UKRAINE

Yaroslav Abramov INTEGRITES

Denys Absalyamov JSC UKRENERGOCHERMET

Igor Agarkov **ROKADA GROUP**

Mykola Agarkov EGOROV PUGINSKY AFANASIEV & PARTNERS

Mykola Aleksandrov EGOROV PUGINSKY AFANASIEV & PARTNERS

Rotov Alexander CONFEDERATION OF RUII DERS OF LIKRAINE

Anna Babych **AEQUO**

Anastasia Belkina PWC

Gleb Bialyi EGOROV PUGINSKY AFANASIEV & PARTNERS

Aleksandr Biryukov LCF LAW GROUP

Olea Boichuk EGÖRÖV PUGINSKY AFANASIEV & PARTNERS

Bohdan Bon DENTONS

Yulia Bondar HLB UKRAINE Timur Bondaryev

ARZINGER Alexander Borodkin VASIL KISIL & PARTNERS

Pavlo Byelousov AEOUÓ

Kateryna Chechulina CMS CAMERON MCKENNA II C

Iaroslav Cheker **KPMG**

Sergey Chulkov KIFVFNFRGO

Graham Conlon CMS CAMERON MCKENNA LLC

Ivan Demtso **KPMG**

Aleksandr Deputat ELIT GROUP

Dmytro Donenko ENĞARDE ATTORNEYS-AT-LAW

Mariana Dudnyk

Igor Dykunskyy DLF ATTORNEYS-AT-LAW

Anna Folvarochna **ASTERS**

Oleksandr Fomenko KIEVENERGO

Andriy Fortunenko

Oleksandr Frolov CMS CAMERON MCKENNA LLC

Ivan Nikolaevich Gelyukh KIEVENERGO

Leonid Gilevich ILYASHEV & PARTNERS

Vitalii Grusevych CONFEDERATION OF BUILDERS OF UKRAINE

Yaroslav Guseynov PWC

Ilhar Hakhramanov **AVELLUM**

Vitalii Hamalii **PWC**

Mykola Heletiy CMS CAMERÓN MCKFNNA LLC

Dmytro Honcharenko ETÉRNA LAW

Oksana Ilchenko EGOROV PUGINSKY AFANASIEV & PARTNERS

Olga Ivanova ARZINGER

Tetyana Ivanovich SPÉNSER & KAUFFMANN

Jon Johannesson **IBCH**

Oleg Kachmar VASIL KISIL & PARTNERS

Oleg Kanikovskyi PROXEN & PARTNERS

Kostiantyn Karaianov DLA PIPER UKRAINE LLC

Yuriv Katser

Pavlo Khodakovsky ARZINGER

Halyna Khomenko

Vadvm A. Kizlenko ILYASHEV & PARTNERS

Uliana Kolodii ZAMMI FR 3PI Maryana Kolyada

PWC Nataliia Kondrashyna

ASTERS Stanislav Koptilin

ILYASHEV & PARTNERS Andrey Kosharny

FLIT GROUP Andrii Koshman KPMG

Vladimir Kotenko EY

Alla Kozachenko DLA PIPER UKRAINE LLC Alona Kravchenko INYURPOLIS LAW FIRM

Alina Kuksenko **ASTERS**

Vitaliy Kulinich EGOROV PUGINSKY AFANASIEV & PARTNERS

Tatyana Kuzmenko AIĞ LAW FIRM

Oles Kvyat **ASTERS**

Yulia Kyrpa AEQUÓ Oleksii Latsko EGOROV PUGINSKY

AFANASIEV & PARTNERS

Yevgen Levitskyi AEQUO

Nikolay Alexandrovich Lezin KIEVGÓRSTROY

Maksym Libanov NATIONAL SECURITIES AND STOCK MARKET COMMISSION

Nickolas Likhachov SPENSER & KAUFFMANN

Artem Lukyanov DFNTONS

Anastasiya Lytvynenko ALKIRIS LAW FIRM Dmytro Makarenko

STATE SERVICE FOR GEODESY, CARTOGRAPHY AND CADASTER Oleh Malskyy

ETERNA LAW Victor Marchan **DENTONS**

Olexander Martinenko CMS CAMERON MCKENNA II C

Olena Martsynovska DLA PIPER UKRAINE LLC Larysa Melnychuk

ZAMMLER 3PL Arsenyy Milyutin EGORÓV PÚGINSKY AFANASIEV & PARTNERS

Ivan Mustanien ΕY

Adam Mycyk

DENTONS Mariva Natsvna AIG LAW FIRM

Artem Naumov INYURPOLIS LAW FIRM

Yuriy Nechayev

Mykola Negrych GEOS DEVELOPMENT AND CONSTRUCTION Anna Ogrenchuk

LCF LAW GROUP Olena Ohonovska EGOROV PUGINSKY AFANASIEV & PARTNERS

Kateryna Oliynyk EGOROV PUGINSKY AFANASIEV & PARTNERS

Maryna Opirska DLA PIPER UKRAINE LLC

Liliya Palko KPMG

ARZÍNGER

KPMG

Olena Papazova **KPMG** Alesya Pavlynska

Yuriy Petrenko SPENSER & KAUFFMANN Konstantin Pilkov

CAI & LENARD Serhiy Piontkovsky BAKÉR & MCKENZIE Sergiy Popov

Viktor Poternak AIG LAW FIRM

Viktoriia Prokharenko AURORA PJSC

Vadym Samoilenko ASTERS

Olga Samusieva HLB UKRAINE Iuliia Savchenko

ASTERS Maryana Sayenko **ASTÉRS**

Natalia Selyakova DENTONS

Viktor Semenyuta KIEVENERGO

Olga Serbul LAW FIRM IP & C CONSULT LLC

Anna Shabinskava PRIVATE NOTARY SHABINSKAYA ANNA VIKTOROVNA

Stepan Shef HLB UKRAINE Victor Shekera

Naida Shykhkerimova **KPMG**

Dmytro Simashko DLÁ PIPER

Anton Sintsov EGOROV PUGINSKY AFANASIEV & PARTNERS

Anastasia Sotir **AEQUO** Yulia Spolitak ETERNA LAW

Natalia Spyrydonova EGOROV PUGINSKY AFANASIEV & PARTNERS

Andriy Stelmashchuk VASIL KISIL & PARTNERS

Roman Stepanenko EGOROV PUGINSKY AFANASIEV & PARTNERS Andriy Stetsenko

CMS CAMERON MCKENNA LLC Mykola Stetsenko

Artem Stoyanov LCF LAW GROUP

Dmitriy Sykaluk DLF ATTORNEYS-AT-LAW Dmytro Symanov CAÍ & L FNARD

Marharyta Tatarova ETERNÁ LAW Anna Tkachenko

DENTONS Dmytro Tkachenko DLÁ PIPER UKRAINE LLC

Dmytro Tkachenko RIQUEZA CAPITAL GROUP, LLC

Ivan Trofimenko DEPT. OF STATE REGISTRATION AND NOTARIAT AT THE MINISTRY OF JUSTICE OF LIKRAINE

Oleg Tsvyah STATE GÉOKADASTRE Andriy Tsvyetkov

ATTORNEÝS' ASSOCIATION

GESTORS

Serhii Uvarov AVELLUM

Camiel van der Meij

Andriy Valentinovich Vavrish CHIEF DEPARTMENT OF TOWN-PLANNING, ARCHITECTURE AND URBAN ENVIRONMENT DESIGN OF THE KIEV CITY STATE ADMINISTRATION

Slava Vlasov *PWC* Yuliia Volkova

AEQUO

Elena Volyanskaya LCF LAW GROUP

Olexiy Yanov LAW FIRM IP & C CONSULT LLC

Yulia Yashenkova AIG LAW FIRM

Aleksandra Yevstafyeva EGOROV PUGINSKY AFANASIEV & PARTNERS

Vasyl Yurmanovych INTEGRITES

Anton Zaderygolova
DLA PIPER UKRAINE LLC

Galyna Zagorodniuk DLA PIPER UKRAINE LLC

Anna Zorya ARZINGER

UNITED ARAB EMIRATES

ELECTROMECHANICAL WORKS LLC

PEARL HOMES TECHNICAL SERVICES LLC DUBAI UAE

REED SMITH

Qurashi Abdulghani DUBAI MUNICIPALITY

Nadia Abdulrazagh NADIA ABDULRAZAGH ADVOCACY & LEGAL CONSULTATIONS

Saleh Abdurahman ARAA GROUP ADVOCATES & LEGAL CONSULTANTS

Laith Abu Qauod TALAL ABU-GHAZALEH LEGAL (TAG-LEGAL)

Hesam Aghaloui OHM ELECTROMECHANIC

Laila Al Asbahi TAMLEEK REAL ESTATE REGISTRATION TRUSTEE

Mahmood Al Bastaki DUBAI TRADE

Obaid Saif Atiq Al Falasi DUBAI ELECTRICITY AND WATER AUTHORITY

Yousuf Mohd Al Khazraji DUBAI ELECTRICITY AND WATER AUTHORITY

Abdullah Al Nasser ARAA GROUP ADVOCATES & LEGAL CONSULTANTS

Marwan Sultan Al Sabbagh DUBAI ELECTRICITY AND WATER AUTHORITY

Buti Al Subosi TAMLEEK REAL ESTATE REGISTRATION TRUSTEE

Faizan Asif Ali BLUE ZONE ELECTROMECHANICAL LLC Hussain Almatrood AL TAMIMI & COMPANY ADVOCATES & LEGAL CONSULTANTS

Layali AlMulla DUBAI MUNICIPALITY

Mohammed Alsuboosi DUBAI COURTS

Yousaf Al-Suwaidi DUBAI COURTS

Piyush Bhandari INTUIT MANAGEMENT CONSULTANCY

Priyanka Bhandari INTUIT MANAGEMENT CONSULTANCY

Maryam Bin Lahej Al-Falasi DUBAI COURTS

Mazen Boustany BAKER & MCKENZIE

Omar Bushahab BUSINESS REGISTRATION IN DEPARTMENT OF ECONOMIC DEVELOPMENT

Diego Carmona AL TAMIMI & COMPANY ADVOCATES & LEGAL CONSULTANTS

R. Chandran TRANSWORLD SHIPPING

Maggie Chang PWC UNITED ARAB EMIRATES

Pooja Dabir PWC UNITED ARAB EMIRATES

Niaz Ebrahim BRIGHT ELECTRICAL WORKS LLC

Ghassan El Asmar DUBAI ELECTRICITY AND WATER AUTHORITY

Amany El Bagoury
AL SAFAR & PARTNERS
ADVOCATES AND LEGAL
CONSULTANTS

Syed Ali Hussnain Gilani AL MEHER CONTRACTING CO. LLC

Nasim Hashim AFRIDI & ANGELL, MEMBER OF LEX MUNDI

Talal Mohammed Hassan Al-Tamimi AL TAMIMI & COMPANY ADVOCATES & LEGAL CONSULTANTS

Ahmed Hegazy TAMLEEK REAL ESTATE REGISTRATION TRUSTEE

Bedarul Hoque POWER ELECTROMECHANICAL WORKS LLC

Rita Jaballah AL TAMIMI & COMPANY ADVOCATES & LEGAL CONSUITANTS

Tara Jamieson AFRIDI & ANGELL, MEMBER OF LEX MUNDI

Edger Larose Joseph AMPTEC ELECTROMECHANICAL LLC

Sony Joseph INTERTECHS ELECTROMECHANICAL CONTRACTORS LLC

Gul Kalam OHM ELECTROMECHANIC Jonia Kashalaba PWC UNITED ARAB EMIRATES

ARAMEX EMIRATES LLC

Saurbh Kothari AFRIDI & ANGELL, MEMBER OF LEX MUNDI

Vipul Kothari KOTHARI AUDITORS & ACCOUNTANTS

Ravi Kumar DUBAI TRADE

Charles S. Laubach AFRIDI & ANGELL, MEMBER OF LEX MUNDI

Daniele Lavalle AL ETIHAD CREDIT BUREAU

Rana Madi DUBAI MUNICIPALITY

Christine Maksoud
BAROUDI & ASSOCIATES

Arslan Malik OHM ELECTROMECHANIC

Junaid Malik AL ETIHAD CREDIT BUREAU

Srikrishnan Mannapara SONY MEA

Shammas Manthadathil AL MURJAN ELECTRICAL INSTALLATION LLC

Lorance Mathew SAFE PLUS TECHNICAL SERVICES LLC

Mohamed Mihlar INTERGULF LTD. (AN IFFCO GROUP CO.)

Abdulla Mohamed
ARAA GROUP ADVOCATES
& LEGAL CONSULTANTS

Badih Moukarzel HUQOOQ LEGAL PRACTICE

Udayan Mukherjee DENTONS

Mohammed Murshed Alam AL MURJAN ELECTRICAL INSTALLATION LLC

Sarathe Natarajan NAFFCO

Himadri Pathak INTUIT MANAGEMENT CONSULTANCY

Vijendra Vikram Singh Paul TALAL ABU-GHAZALEH LEGAL (TAG-LEGAL)

Iqbal Pedhiwala SHABMANS TRADING EST

Sinoj Philip

Silvia Pretorius AFRIDI & ANGELL, MEMBER OF LEX MUNDI

Motaz Qaoud AL KHAWAJA ENGINEERING CONSULTANCY

Samer Qudah AL TAMIMI & COMPANY ADVOCATES & LEGAL CONSUITANTS

Mohamed Younus Rafeeq BINLAHEJ ELECTROMECHANICAL LLC

Yusuf Rafiudeen DUBAI ELECTRICITY AND WATER AUTHORITY

Ashraf M. Rahman ADAM GLOBAL Azizur Rahman CHANCE ELECTROMECHANICAL WORKS LLC

Mohammed Sanaur Rahman AL BADHA ELECTRICAL & SANITARY INS. LLC

Nooshin Rahmanijade ARAA GROUP ADVOCATES & LEGAL CONSULTANTS

Johnson Rajan INTUIT MANAGEMENT CONSULTANCY Mehul Rajyaguru AL HILI STAR

ELECTROMECHANICAL WORKS LLC Chatura Randeniya

AFRIDI & ANGELL, MEMBER OF LEX MUNDI Jochem Rossel

PWC UNITED ARAB EMIRATES

Mohammad Safwan AL HASHEMI PLANNERS, ARCHITECTS, ENGINEERS

Said Said DUBAI TRADE

Mohammed Ahmed Saleh
DUBAI MUNICIPALITY

Osama Shabaan TALAL ABU-GHAZALEH LEGAL (TAG-LEGAL)

Hassan Shakrouf GLOBAL TEAM UAE

Advaita Sharma ADAM GLOBAL

Clinton Slogrove AL TAMIMI & COMPANY ADVOCATES & LEGAL CONSULTANTS

Izabella Szadkowska AL TAMIMI & COMPANY ADVOCATES & LEGAL CONSULTANTS

Walid Takrouri AL ETIHAD CREDIT BUREAU

Hamad Thani Mutar DUBAI COURTS Nitin Tirath

Mohsen Tomh
OPTIONS ENGINEERING
CONSULTANCIES

DUBAI TRADE

Arun Udayabhanu BRIGHT ELECTRICAL WORKS LLC

Hannan Uddin CHANCE ELECTROMECHANICAL WORKS LLC

Sriram Viswanathan DYNATRADE AUTOMOTIVE GROUP

Gary Watts AL TAMIMI & COMPANY ADVOCATES & LEGAL CONSUITANTS

Jody Waugh
AL TAMIMI & COMPANY
ADVOCATES & LEGAL
CONSULTANTS

Anna White AFRIDI & ANGELL, MEMBER OF LEX MUNDI

Alan Wood PWC UNITED ARAB EMIRATES

Victoria Yates AFRIDI & ANGELL, MEMBER OF LEX MUNDI Baher Yousef ENGINEERING CONSULTANTS GROUP (ECG)

Mohammed Zeen

UNITED KINGDOM

EXPERIAN LTD.

THE INSOLVENCY SERVICE
WHITE & CASE LLP LONDON

Alexandra Adams CLYDE & CO.

Philip Allenby DLA PIPER UK LLP

Clare Barras CMS CAMERON MCKENNA LLP

Corina Barsa CLYDE & CO.

Ravi Basra LUBBOCK FINE - MEMBER OF RUSSELL BEDFORD INTERNATIONAL

Marie Batchelor BIRKETTS LLP

Andrew Booth

ANDREW BOOTH ARCHITECT

Moshe Bordon
MILBANK, TWEED, HADLEY
& MCCLOY LLP

Marlies Braun
WEDLAKE BELL LLP

Rob Briggs
CMS CAMERON MCKENNA LLP

Howard Bushell HER MAJESTY'S LAND REGISTRY

Jonathan Caldwell DLA PIPER UK LLP Brendon Christian

BUSINESS LAW BC

Karen Clarke CMS CAMERON MCKENNA LLP

Colin Cochrane
REED SMITH LLP
Simon Cohen

SHEARMAN & STERLING LLP Michael Collard 5 PUMP COURT CHAMBERS

James Collinson DLA PIPER UK LLP

James Cross REED SMITH LLP Ashley Damiral

CMS CAMERON MCKENNA LLP John Dewar

MILBANK, TWEED, HADLEY & MCCLOY LLP Shannon Diggory

REED SMITH LLP Zaki Ejaz

RIGHT LEGAL ADVICE
Thomas Fancett
CMS CAMERON MCKENNA LLP

Paul Fleming DECHERT LLP

Claire Fourel ASHURST LLP

Nick Francis PWC UNITED KINGDOM

Robert Franklin CLYDE & CO. Jack Gardener CLYDE & CO. Donald Gray DARWIN GŔAY LLP Louise Gullifer

OXFORD UNIVERSITY, COMMERCIAL LAW CENTER

Marc Harvey DLA PIPER ÚK LLP

Andrew Haywood PENNINGTONS MANCHES LLP

Nicky Heathcote HER MAJESTY'S LAND REGISTRY Robert Hillhouse

CIYDE & CO Jess Hogan DLA PIPER UK LLP

Chris Horrocks DECHERT LLP Daden Hunt BIRKETTS LLP Karl Hurley **OFGEM**

Michael Josypenko INSTITUTE OF EXPORT

Katherine Keenan WFDLAKE BELLLIP Pascal Lalande HER MAJESTY'S LAND REGISTRY

Keavy Larkin OFGÉM

Mickael Laurans THE LAW SOCIETY OF ENGLAND & WALES

Bob Ledsome DEPARTMENT FOR COMMUNITIES AND LOCAL GOVERNMENT

Sarah Leslie

SHEPHERD & WEDDERBURN

Monika Lorenzo-Perez REED SMITH LLP

Suzy Lovell CMS CAMERON MCKENNA LLP

Ryan Lynch MEMERY CRYSTAL LLP Joanna Macintosh

LATHAM & WATKINS LLP Neil Maclean

SHEPHERD & WEDDERBURN

Neil Magrath UK POWER NETWORKS Christopher Mallon

SKADDEN, ARPS, SLATE, MEAGHER & FLOM LLP Peter Manning

SIMMONS & SIMMONS LLP

Jane Marsden MEMERY CRYSTAL LLP

Charles Mayo SIMMONS & SIMMONS LLP

Antoinette McManus PWC UNITED KINGDOM

Monika Mecevic DECHERT LLP Paul Miller REED SMITH LLP

Charlotte Moller

Agnes Molnar REED SMITH Recca Navlor REED SMITH LLP Tom Neilson MILBANK, TWEED, HADLEY & MCCLOY LLP

Peter Newman MILBANK, TWEED, HADLEY & MCCLOY LLP

Kevin Nicholson PWC UNITED KINGDOM

Phil Morton CIYDE & CO

Felicia Hanson Ofori-Quaah MILBANK, TWEED, HADLEY & MCCIOY II P

Elizabeth Ormesher CMS CAMERON MCKENNA LLP

Ivan Orsolini REED SMITH LLP Karolina Pechanova DIAZ REUS & TARG LLP

Ross Pooley LATHAM & WATKINS LLP

Helena Potts LATHAM & WATKINS LLP

Alexander Reus DIAZ REUS & TARG LLP

Lizzette Robleto de Howarth THE LAW SOCIETY OF ENGLAND & WALES

Alex Rogan SKADDEN, ARPS, SLATE, MEAGHER & FLOM LLP

David Rough
FREEDOM INFRASTRUCTURE SERVICES

Philippa Scott SHEARMAN & STERLING LLP

Angela Shaw HER MAJESTY'S LAND REGISTRY

Sandra Simoni DEPARTMENT FOR COMMUNITIES AND LOCAL GOVERNMENT

Stuart Swift MILBANK, TWEED, HADLEY & MCCLÓY LLP

DEPARTMENT FOR COMMUNITIES AND LOCAL GOVERNMENT

Julia Vavnzof CIYDE & CO

Amelia Villiers-Stuart WFDIAKE BEILLIP

Alistair White DLA PIPER UK LLP

Geoff Wilkinson
WILKINSON CONSTRUCTION **CONSULTANTS**

Nicholas Williams REED SMITH

Alexandra Wood CLYDE & CO.

David Ziyambi LATHAM & WATKINS LLP

UNITED STATES

LOS ANGELES DEPARTMENT OF WATER AND POWER

Sam J. Alberts DENTONS

Benjamin Alexander GREENBERG GLUSKER FIELDS CLAMAN & MACHTINGER LLP Manish Antani EISNER JAFFE PC

Pamy J. S. Arora CORNELL GROUP, INC.

Eve Brackmann STUART KANF Steven Clark CLARK FIRM PLLC

María Amalia Cruz

Vilas Dhar DHAR LAW. LIP

Joshua L. Ditelberg SEYFARTH SHAW LLP

Motsa Dubois FIABCI

Michael Dyll TEXAS INTERNATIONAL FREIGHT

PARKER, MILLIKEN, CLARK, O'HARA & SAMUFIIAN

Julia Fetherston **BOSTON CONSULTING GROUP**

Irma Foley ORRICK, HERRINGTON & SUTCHEFF LLP

Robert Goethe CORNELL GROUP INC William Gould

TROYGOLLI D PC Javier Gutierrez

STUART KANE Tony Hadley **EXPERIAN**

Thomas Halket HALKET WEITZ LLP

Timi Anyon Hallem MANATT, PHELPS & PHILLIPS, LLP

Donald Hamman STUART KANE

Dennis Harber MIAMI LEGAL, TITLE & REMEDIATION

Sanford Hillsberg TROYGOULD PC

Neil Jacobs NI JACOBS & ASSOCIATES

Christopher Kelleher SEYFARTH SHAW LLP

Joshua Kochath COMAGE CONTAINER LINES

John LaBar HENRY, MCCORD, BEAN, MILLER, GABRIEL & LABAR PLLC

Jen Leary CLIFTON ARSONALIEN LIP

Wen-Ching Lin LAW OFFICES OF WEN-CHING LIN

Bradford L. Livingston SEYFARTH SHAW LLP

Jeffrey Makin ARENT FOX LLP

Dietrick Miller TROYGOULD PC

Stephanie Moura RUSSELL REDEORD INTERNATIONAL

Kelly I Murray PWC LINITED STATES David Newberg COLLIER, HALPERN, NEWBERG, NOLLETTI. LLP

Samuel Nolen RICHARDS, LAYTON & FINGER, P.A., MEMBER OF LEX MUNDI

Christopher O'Connell PARKER, MILLIKEN, CLARK, O'HARA & SAMUELIAN

Richard O'Neill CONSOLIDATED EDISON CO. OF NY, INC.

Fric Pezold SNELL & WILMER Darrell Pierce

DYKEMA Shanen Prout LAW OFFICE OF SHANEN R. PROUT

Kenneth Rosen UNIVERSITY OF ALABAMA SCHOOL OF LAW

Richard Rosen NYC DEPARTMENT OF BUILDINGS

Daren M. Schlecter LAW OFFICE OF DAREN M SCHIECTER

William Shawn SHAWNCOULSON LLP

Joseph Tannous IT CONSTRUCTION Michael Temin FOX ROTHSCHILD LLP

Magda Theodate GLŎBAL EXECUTIVE TRADE CONSULTING

Julie Travis KAMINE CONSTRUCTION LAW

Frederick Turner TURNER & TURNER James J. Varellas III

VARELLAS & VARELLAS lavier Villa RUSSELL BEDFORD

INTERNATIONAL Robert Wallace STUART KANF

Ann Marie Zaletel SEYFARTH SHAW LLP Olga Zalomiy LAW OFFICES OF OLGA

Isaac B. Zaur CLARICK GUERON RFISBAUM LLP

Malka Zeefe DENTONS

ZALOMIY, PC

URUGUAY

EQUIFAX - CLEARING DE INFORMES GRAFTZ NUÑFZ

JIMÉNEZ DE ARÉCHAGA, VIANA & BRAUSE

Marta Alvarez ADMINISTRACIÓN NACIONAL DE USINAS Y TRANSMISIÓN ELÉCTRICA (UTE)

Bernardo Amorín AMORIN ABOGADOS Alfredo Arocena FERRERE ABOGADOS

Gaston Atchugarry GASTON ATCHUGARRY AROUITECTURA-URUGUAY

Leticia Barrios

Juan Bonet GUYER & REGULES, MEMBER OF LEX MUNDI

Sofia Borba ARCHITECT

Luis Burastero Servetto LUIS BURASTERO & ASOC.

Valeria Cabrejos AMORIN ABOGADOS

Lucia Carbajal POSADAS, POSADAS & VECINO

Federico Caresani GALANTE & MARTINS

Augusto Cibils Maria Noel Corchs

TMF GROUP Victoria Costa **HUGHES & HUGHES**

Leonardo Couto JOSE MARIA FACAL & CO.

Hernán de la Fuente ESCRIBANÍA DE LA FUENTF

Fernando De Posadas POSADAS, POSADAS & VECINO

Rosana Díaz SUPERINTENDENCIA DE SERVICIOS FINANCIEROS BANCO CENTRAL DEL URUGUAY

Carolina Diaz De Armas **GUYER & REGULES,** MEMBER OF LEX MUNDI

Analía Fernández Gonzalez RERGSTEIN AROGADOS

Javier Fernández Zerbino BADO, KUSTER, ZERBINO & RACHETTI

Hector Ferreira HUGHES & HUGHES

Fabiana Ferreyra TIME GROUP

Juan Federico Fischer FISCHER & SCHICKENDANTZ

Federico Florin **GUYER & REGULES,** MEMBER OF LEX MUNDI

Sergio Franco PWC URUGUAY Andrés Fuentes ARCIA STORACE FUENTES MEDINA ABOGADOS

Diego Galante GALANTE & MARTINS Margarita Garcia

ESTUDIO I OZANO I TDA. Alejandra García FERRERE ABOGADOS

Daniel García PWC URUGUAY

Enrique Garcia Pini ADMINISTRACIÓN NACIONAL DE USINAS Y TRANSMISIÓN ELÉCTRICA (UTE)

Rodrigo Goncalvez GUYER & REGULES, MEMBER OF LEX MUNDI

Daniel Gonzalez POSADAS, POSADAS & VECINO Nelson Alfredo Gonzalez SDV URUGUAY

Pablo Gonzalez TMF GROUP

Renato Guerrieri GUYER & REGULES, MEMBER OF LEX MUNDI

Tomas Gurmendez POSADAS, POSADAS & VECINO

Andrés Hessdörfer OLIVERA ABOGADOS

Marcela Hughes HUGHES & HUGHES

Alfredo Inciarte Blanco ESTUDIO INCIARTE

Jimena Lanzani GUYER & REGULES, MEMBER OF LEX MUNDI

Santiago Madalena GUYER & REGULES, MEMBER OF LEX MUNDI

Leandro Marques PWC URUGUAY

Ana Claudia Marrero BERGSTEIN ABOGADOS

Enrique Martínez Schickendantz ASOCIACIÓN DE DESPACHANTES DE ADUANA DEL URUGUAY

Leonardo Melos

Ricardo Mezzera
MEZZERA ABOGADOS

Alejandro Miller Artola GUYER & REGULES, MEMBER OF LEX MUNDI

Daniel Ignacio Mosco Gómez GUYER & REGULES, MEMBER OF LEX MUNDI

Pablo Mosto ADMINISTRACIÓN NACIONAL DE USINAS Y TRANSMISIÓN ELÉCTRICA (UTE)

Mateo Noseda GUYER & REGULES, MEMBER OF LEX MUNDI

María Concepción Olivera
OLIVERA AROGADOS

Juan Martín Olivera Amato OLIVERA ABOGADOS

Lucía Patrón FERRERE ABOGADOS

Mariana Pisón BERGSTEIN ABOGADOS

Walter Planells FERRERE ABOGADOS

Maria Clara Porro FERRERE ABOGADOS

María Posada SUPERINTENDENCIA DE SERVICIOS FINANCIEROS -BANCO CENTRAL DEI URUGUAY

María Carolina Queraltó ARCIA STORACE FUENTES MEDINA ABOGADOS

María Macarena Rachetti PWC URUGUAY

Agustín Rachetti Pérez BADO, KUSTER, ZERBINO & RACHETTI

Cecilia Ricciardi FISCHER & SCHICKENDANTZ Carolina Sarroca ARCIA STORACE FUENTES MEDINA ABOGADOS

Eliana Sartori PWC URUGUAY

Leonardo Slinger GUYER & REGULES, MEMBER OF LEX MUNDI

Fabiana Steinberg HUGHES & HUGHES

Dolores Storace ARCIA STORACE FUENTES MEDINA ABOGADOS

Carolina Techera PWC URUGUAY

Lucia Techera GUYER & REGULES, MEMBER OF LEX MUNDI

Juan Ignacio Troccoli FISCHER & SCHICKENDANTZ

Gerardo Viñoles VIÑOLES ARQUITECT STUDIO

Mario Vogel

María Eugenia Yavarone

UZBEKISTAN

UZBEKENERGO

Ulugbek Abdullaev

Jahongir Abdurasulov CHARGES REGISTRY OF THE CENTRAL BANK OF UZBEKISTAN

Ravshan Adilov CENTIL LAW FIRM

Azizbek Akhmadjonov KOSTA LEGAL

Rustam Akramov GRATA INTERNATIONAL

Bobir Artukmetov

Elvina Asanova GRATA INTERNATIONAL

Bokhodir Atakhanov CENTER FOR COORDINATION AND DEVELOPMENT OF SECURITIES MARKET

Jakhongir Azimov DIPLOMAT LAW FIRM

Alisher Chaykhov CHAMBER OF COMMERCE AND INDUSTRY OF UZBEKISTAN (CCIU)

Maxim Dogonkin
KOSTA LEGAL

Nail Hassanov KOSTA LEGAL

Nadira Hassanova AZALIA IMPREX

Kamilla Khamraeva CENTIL LAW FIRM

Sergey Mayorov SIMAY KOM

Muzaffar Salomov CREDIT BUREAU CREDIT INFORMATIONAL-ANALYTICAL CENTRE LLC

Nizomiddin Shakhabutdinov LEGES ADVOKAT LAW FIRM

Alisher Shaykhov CHAMBER OF COMMERCE AND INDUSTRY UZBEKISTAN

Sofia Shaykhrazieva CENTIL LAW FIRM Otabek Suleimanov CENTIL LAW FIRM

Nargiza Turgunova GRATA INTERNATIONAL

VANUATU

UTILITIES REGULATORY AUTHORITY OF VANUATU

Barry Amoss SOUTH SEA SHIPPING (VANUATU) LTD.

Loïc Bernier CAILLARD & KADDOUR

Alan Brown FLETCHER CONSTRUCTION

Shirley Bule BARRETT & PARTNERS

Laurence Cameron PACIFIC CUSTOMS & FREIGHT AGENCIES

Frederic Derousseau UNELCO

Delores Elliott

David Hudson HUDSON & SUGDEN

Bill Jimmy
VANUATU'S OWN LOGISTICS

Chris Kernot
FR8 LOGISTICS LTD.

Sandy Mwetu MUNICIPALITY OF PORT VILA

Mark Pardoe SOUTH SEA SHIPPING (VANUATU) LTD.

Nisha Rambay BARRETT & PARTNERS

Mark Stafford

BARRETT & PARTNERS

Martin St-Hilaire CABINET AJC, AN INDEPENDENT CORRESPONDENT MEMBER OF DFK INTERNATIONAL

VENEZUELA. RB

Claudia Abreu
BAKER & MCKENZIE

Tamara Adrian ADRIAN & ADRIAN

Yanet Aguiar
DESPACHO DE ABOGADOS
MIEMBROS DE NORTON
ROSE FULBRIGHT SC

Juan Enrique Aigster HOET PELAEZ CASTILLO & DUQUE

Servio T. Altuve Jr. SERVIO T. ALTUVE R. & ASOCIADOS

Leidys Amengual CONAPRI

Aixa Añez D'EMPAIRE REYNA & ASOCIADOS

Carlos Bachrich Nagy
DE SOLA PATE & BROWN,
ABOGADOS - CONSULTORES

Marian Basciani DE SOLA PATE & BROWN, ABOGADOS - CONSULTORES

Francesco Castiglione BAKER & MCKENZIE

Geraldine d'Empaire
D'EMPAIRE REYNA

& ASOCIADOS

Arturo De Sola Lander DE SOLA PATE & BROWN, ABOGADOS - CONSULTORES

Carlos Domínguez Hernández HOET PELAEZ CASTILLO & DUQUE

Omar Fernandez Russo CEPACEX

Jose Javier Garcia PWC VENEZUELA

Maria Geige DESPACHO DE ABOGADOS MIEMBROS DE NORTON ROSE FULBRIGHT SC

Luis Ignacio Gil Palacios PALACIOS, ORTEGA Y ASOCIADOS

Adriana Goncalves
BAKER & MCKENZIE

Andres Gonzalez Crespo CASAS RINCON GONZALEZ RUBIO & ASOCIADOS

Diego Gonzalez Crespo CASAS RINCON GONZALEZ RUBIO & ASOCIADOS

Enrique Gonzalez Crespo CASAS RINCON GONZALEZ RUBIO & ASOCIADOS

Alfredo Hurtado HURTADO ESTEBAN Y ASOCIADOS - MEMBER OF RUSSELL BEDFORD INTERNATIONAL

Carla Hurtado

Enrique Itriago RODRIGUEZ & MENDOZA

Daniela Jaimes DESPACHO DE ABOGADOS MIEMBROS DE NORTON ROSE FULBRIGHT SC

Gabriela Longo PALACIOS, ORTEGA Y ASOCIADOS

Sarai Lopez TRANSPORTE INTERNACIONAL LÓGICA OCEÁNICA, CA

Greta Marazzi ADRIAN & ADRIAN

Rafael Alberto Medina Ulacio

Pedro Mendoza MENDOZA DAVILA TOLEDO

Maritza Meszaros BAKER & MCKENZIE

Lorena Mingarelli Lozzi DE SOLA PATE & BROWN, ABOGADOS - CONSULTORES

José Manuel Ortega PALACIOS, ORTEGA Y ASOCIADOS

Pedro Pacheco PWC VENEZUELA

Bruno Paredes LOGISTIKA TSM

Ruth Paz PWC VENEZUELA

Bernardo Pisani RODRIGUEZ & MENDOZA

Eduardo Porcarelli CONAPRI

Juan Carlos Pró-Rísquez DESPACHO DE ABOGADOS MIEMBROS DE NORTON ROSE FUI BRIGHT SC Carlos Rivero CÁMARA DE CONSTRUCCION DE VENEZUELA

Andreína Rondón CONAPRI

Pedro Saghy
DESPACHO DE ABOGADOS
MIEMBROS DE NORTON
ROSE FULBRIGHT SC

Eva Marina Santos HOET PELAEZ CASTILLO & DUOUE

Laura Silva Aparicio HOET PELAEZ CASTILLO & DUQUE

Lenhy Saraid Torrealba Flores EMPRESAS MEDINA

Oscar Ignacio Torres TRAVIESO EVANS ARRIA RENGEL & PAZ

Arnoldo Troconis D'EMPAIRE REYNA & ASOCIADOS

Jose Valecillos D'EMPAIRE REYNA & ASOCIADOS

Delfin Zambrano

VIETNAM

GRANT THORNTON LLP HO CHI MINH CITY POWER CORPORATION (EVN HCMC)

Viet Anh Hoang DIMAC LAW FIRM

Frederick Burke BAKER & MCKENZIE (VIETNAM) LTD.

Tran Cong Quoc BIZCONSULT LAW FIRM

Giles Thomas Cooper DUANE MORRIS LLC Thi Bich Tram Dao

INDOCHINE COUNSEL
Thuy Linh Do
RUSSELL BEDFORD KTC
ASSURANCE & BUSINESS
ADVISORS - MEMBER
OF RUSSELL BEDFORD
INTERNATIONAL

Linh Doan
LVN & ASSOCIATES

Dang The Duc INDOCHINE COUNSEL

Thanh Duong
DIMAC LAW FIRM
Thanh Long Duong

ALIAT LEGAL Lien Duong Hong

PWC VIETNAM
Le Hong Phong
BIZCONSULT LAW FIRM

Dai Thang Huynh

Milton Lawson
FRESHFIELDS BRUCKHAUS
DERINGER

Anh Tuan Le THE NATIONAL CREDIT INFORMATION CENTRE - THE STATE BANK OF VIETNAM

Nhan Le DUANE MORRIS LLC

Phuong Uyen Le Hoang

Loc Le Thi

Logan Leung
RAJAH & TANN LCT LAWYERS

Tien Ngoc Luu VISION & ASSOCIATES Christopher Marjoram

PWC VIETNAM Hoang Minh Duc

DUANE MORRIS LLC

Duy Minh Ngo VB LAW

Anh Thi Tu Nguyen INDOCHINE COUNSEL

Ha Nguyen DIMAC LAW FIRM

Huong Nguyen
MAYER BROWN LLP

Khanh Ly Nguyen RUSSELL BEDFORD KTC ASSURANCE & BUSINESS ADVISORS - MEMBER OF RUSSELL BEDFORD INTERNATIONAL

Minh Tuan Nguyen VIET PREMIER LAW LTD.

Oanh Nguyen BAKER & MCKENZIE (VIETNAM) LTD.

Quoc Phong Nguyen ALIAT LEGAL

Thi Minh Ngoc Nguyen THE NATIONAL CREDIT INFORMATION CENTRE - THE STATE BANK OF VIETNAM

Thi Phuong Lan Nguyen VIETNAM CREDIT INFORMATION JSC (PCB)

Thi Phuong Thao Nguyen VIETNAM CREDIT INFORMATION JSC (PCB)

Tien Hoa Nguyen S&B LAW

Tieu My Nguyen HONOR PARTNERSHIP LAW COMPANY LIMITED (HPLAW)

Tram Nguyen LVN & ASSOCIATES

Tram Nguyen YKVN

Trang Nguyen THE NATIONAL CREDIT INFORMATION CENTRE - THE STATE BANK OF VIETNAM

Dong Huong Nguyen Thi RAJAH & TANN LCT LAWYERS

Hung Duy Pham RUSSELL BEDFORD KTC ASSURANCE & BUSINESS ADVISORS - MEMBER OF RUSSELL BEDFORD INTERNATIONAL

Huong Pham YKVN

Thanh Huong Pham
THE NATIONAL CREDIT
INFORMATION CENTRE - THE
STATE BANK OF VIETNAM

Anh Vu Phan INDOCHINE COUNSEL

Phan Nguyen Minh Phuong VN COUNSEL

Dang Anh Quan

Nguyen Que Tam CSP LEGAL LLC Van Anh Thai RUSSELL BEDFORD KTC -MEMBER OF RUSSELL BEDFORD INTERNATIONAL

Nguyen Thi Hong Thang VN COUNSEL

Dinh The Phuc ELECTRICITY REGULATORY AUTHORITY OF VIETNAM

Tan Heng Thye CSP LEGAL LLC

Chi Anh Tran BAKER & MCKENZIE (VIETNAM) LTD.

Son Tran Duc RAJAH & TANN LCT LAWYERS

Nam Hoai Truong INDOCHINE COUNSEL

Tran Yen Uyen CSP LEGAL LLC

Dzung Vu LVN & ASSOCIATES

Hong Hanh Vu MAYER BROWN LLP

Phuong Vu LVN & ASSOCIATES

Thu Hang Vu HONOR PARTNERSHIP LAW COMPANY LIMITED

Que Vu Thi RAJAH & TANN LCT LAWYERS

Son Ha Vuong VISION & ASSOCIATES

WEST BANK AND GAZA

PALESTINE TRADE CENTER - PALTRADE

Khaldon Abu Alsoud ARAB BANK

Nidal Abu Lawi PALESTINE REAL ESTATE INVESTMENT CO.

Tareq Al Masri MINISTRY OF NATIONAL FCONOMY

Shadi Al-Haj

Sharhabeel Al-Zaeem AL-ZAEEM & ASSOCIATES

Haytham L. Al-Zubi AL-ZUBI LAW OFFICE

Moayad Amouri

Thaer Amro

AMRO & ASSOCIATES

LAW OFFICE

Muhanad Assaf ITTQAN CONSULTING SERVICES

Firas Attereh
HUSSAM ATTEREH GROUP
FOR LEGAL SERVICES

Duaa Aweida ITTQAN CONSULTING SERVICES

Anan Boshnaq E-FREIGHT INTERNATIONAL CO.

Imad Dayyah TRAINING & MANAGEMENT

Ashraf Far ITTQAN CONSULTING SERVICES

Ali Faroun
PALESTINIAN MONETARY
AUTHORITY

INSTITUTE (TAMI)

Philip Farrage
BAKER TILLY INTERNATIONAL

Victor Ghattas ARCO

Lina Ghbeish
PALESTINE CAPITAL
MARKETS AUTHORITY

Hussein Habbab
PALESTINE IJARA COMPANY

Nadeen Haddad THE PALESTINIAN COMPANY FOR OPERATIONAL AND CAPITAL LEASE (PALLEASE)

Mohannad Hajali

Ali Hamoudeh JERUSALEM DISTRICT ELECTRICITY COMPANY (IDECO)

George Handal BETHLEHEM FREIGHT

Omar Hannoun
PALESTINE REAL ESTATE
INVESTMENT CO.

Samir Hulileh PADICO HOLDINGS

Hiba I. Husseini HUSSEINI & HUSSEINI

Ayman Jbail

Bilal Kamal KAMAL LAW FIRM

Rasem Kamal KAMAL & ASSOCIATES -ATTORNEYS AND COUNSELLORS-AT-LAW

Mohamed Khader LAUSANNE TRADING CONSULTANTS

Deena Khalaf AL KAMAL SHIPPING AND CLEARING CO. (LTD.)

Raja Khwialed
COMPANIES CONTROL

Mahmoud Kittana KAMAL LAW FIRM

Sireen Lubbadeh MINISTRY OF NATIONAL ECONOMY

Dima Saad Mashaqi RAMALLAH MUNICIPALITY

Wroud Meliji THE PALESTINIAN COMPANY FOR OPERATIONAL AND CAPITAL LEASE (PALLEASE)

Emir Mushahwar LAW OFFICES OF NABIL A. MUSHAHWAR

Manal Nassar JERUSALEM DISTRICT ELECTRICITY COMPANY (IDECO)

Tony H. Nassar A.F. & R. SHEHADEH LAW OFFICE

Mark-George Nesnas ITTQAN CONSULTING SERVICES

Raed Rajab Wael Saadi *PWC*

Hazem Salah ARAB BANK

Maysa Sarhan PALESTINIAN MONETARY AUTHORITY Suhaib Sharief THE PALESTINIAN COMPANY FOR OPERATIONAL AND CAPITAL LEASE (PALLEASE)

Kareem Fuad Shehadeh A.F. & R. SHEHADEH LAW OFFICE

Mazin Theeb SHAHD ELECTRICAL ENGINEERING CONSULTANTS

Tareq Z. Touqan
EQUITY LEGAL GROUP

Yazeed Zakarneh PALESTINIAN SHIPPERS' COUNCIL

Kosty Ziadeh ZIADEH LAW OFFICE

YEMEN, REP.

Khalid Abdullah SHEIKH MOHAMMED ABDULLAH SONS (EST. 1927)

Tariq Abdullah LAW OFFICES OF SHEIKH TARIQ ABDULLAH

Shafiq Adat LAW OFFICES OF SHEIKH TARIQ ABDULLAH

Jamal Adimi JAMAL ADIMI LAW OFFICE

Ghazi Shaif Al Aghbari AL AGHBARI & PARTNERS LAW FIRM

Maher Al Kladi LAW OFFICES OF SHEIKH TARIO ARDUJU AH

Khaled Al Wazir
KHALED AL WAZIR LAW FIRM

Noura Yahya H. Al-Adhhi CENTRAL BANK OF YEMEN

Yaser Al-Adimi ABDUL GABAR A. AL-ADIMI FOR CONSTRUCTION & TRADE

Ramzi Al-Ariqi GRANT THORNTON YEMEN

Khaled Al-Buraihi KHALED AL-BURAIHI FOR ADVOCACY & LEGAL SERVICES

Ahmed Al-Gharasi AL-GHASARI TRADING

Mohamed Taha Hamood Al-Hashimi MOHAMED TAHA HAMOOD & CO.

Omar Al-Qatani CENTRAL BANK OF YEMEN

Qais Alsanabani Q&A LAW OFFICE

Mahmood Abdulaziz Al-sharmani *LAWYER*

Abdulla Farouk Luqman LUQMAN LEGAL ADVOCATES & LEGAL CONSULTANTS

Amani Hail CENTRAL BANK OF YEMEN

Ejlal Mofadal
CENTRAL BANK OF YEMEN

Laila A. Mohammed AL AGHBARI & PARTNERS LAW FIRM

Zuhair Abdul Rasheed LAW OFFICES OF SHEIKH TARIQ ABDULLAH Khaled Mohammed Salem Ali LUQMAN LEGAL ADVOCATES & LEGAL CONSULTANTS

Nigel Truscott

ZAMBIA

ENERGY MANAGEMENT

Sudhir Balsure SWIFT FREIGHT INTERNATIONAL LTD.

Agatha Ntutuma Banda MINISTRY OF LANDS AND NATURAL RESOURCES

Salome Banda KPMG

Wilson Banda PATENTS AND COMPANIES REGISTRATION AGENCY (PACRA)

Lewis K. Bwalya ZESCO LTD.

Anthony Bwembya PATENTS AND COMPANIES REGISTRATION AGENCY (PACRA)

Lilian Chibale

Bonaventure Chibamba Mutale ELLIS & CO.

Mwelwa Chibesakunda CHIBESAKUNDA & COMPANY, MEMBER OF DLA PIPER GROUP

Sydney Chipoyae JOHN KAITE LEGAL PRACTITIONERS

Alick Chirwa
SINOK LOGISTICS LTD.

Sydney Chisenga CORPUS LEGAL PRACTITIONERS

Bradley Choonga PWC ZAMBIA

Namuyombe Gondwe SWIFT FREIGHT INTERNATIONAL LTD.

Prasad Hettiarachchi ELECTRICAL MAINTENANCE LUSAKA LTD.

Jackie Jhala CORPUS LEGAL PRACTITIONERS

Malcolm G.G. Jhala DELOITTE Bruce Kaemba ZAMBIA CUSTOMS AND

FORWARDING AGENTS

ASSOCIATION Charles Kafunda

HIGH COURT

John K. Kaite

JOHN KAITE LEGAL

PRACTITIONERS
Kelly Kalumba
GREEN COLD ARCHITECTS

Arnold Kasalwe

Johan Lombaard

MANICA AFRICA PTY. LTD.

Fumanikile Lungani CORPUS LEGAL PRACTITIONERS

Christopher Mapani PATENTS AND COMPANIES REGISTRATION AGENCY (PACRA) Ernest Mate CORPUS LEGAL PRACTITIONERS

Bonaventure Mbewe BONAVENTURE MBEWE

Harriet Mdala MUSA DUDHIA & COMPANY

Jyoti Mistry PWC ZAMBIA Mukuka Mubanga ZESCO LTD.

Monde Mukela ENTRY POINT AFRICA

Chintu Y. Mulendema CYMA

Muchinda Muma CORPUS LEGAL PRACTITIONERS

Charles Musonda SIMSLIRVEY MAPPING & CONSULTANTS

Llovd Musonda PATENTS AND COMPANIES REGISTRATION AGENCY (PACRA)

Chanda Musonda-Chiluba AFRICA LEGAL NETWORK (ALN)

Arthi Muthusamy PWC ZAMBIA

Inonge Elizabeth Muuba MUSA DUDHIA & COMPANY

Kafula Mwiche MADISON FINANCIAL SERVICES PLC

Hope Ndao MUSA DUDHIA & COMPANY

Peter Ngoma SIMSURVEY MAPPING & CONSULTANTS

Miriam Sabi

ZRA - TAXPAYER SERVICES

Namakuzu Shandavu CORPUS LEGAL PRACTITIONERS

Lindiwe Shawa PWC ZAMBIA Clavel M. Sianondo

MALAMBO AND COMPANY Chitembo Simwanza

ZESCO LTD. Mutengo Sindano MINISTRY OF LANDS AND

NATURAL RESOURCES Mildred Stephenson

CREDIT REFERENCE BUREAU AFRICA LIMITED T/A TRANSUNION

Jimmy Zulu DELOITTE Lungisani Zulu BANK OF ZAMBIA

ZIMBABWE

FINANCIAL CLEARING BUREAU

Richard Beattie THE STONE/BEATTIE STUDIO

Tim Boulton MANICA AFRICA Peter Cawood PWC ZIMBABWF

Shaxious Cheza ZIMBABWE INVESTMENT

AUTHORITY

Simplicius Julius Chihambakwe CHIHAMBAKWE, MUTIZWA & PARTNERS

Clayton Z. Chikara DHLAKAMA B. ATTORNEYS

Nonhlanhla Chiromo RESERVE BANK OF ZIMBABWE

Ruzayi Chiviri

RESERVE BANK OF ZIMBABWE Beloved Dhlakama

DHLAKAMA B. ATTORNEYS Farayi Dyirakumunda

EXPERT DECISION SYSTEMS ZIMBABWE Paul Fraser

LOFTY & FRASER Takunda Gumbo CHINAWA LAW CHAMBERS

Takura Gumbo ATHERSTONE & COOK

Obert Chaurura Gutu

Charles Jaure ZIMBABWE INVESTMENT **AUTHORITY**

Shamiso Khupe GUTU & CHIKOWERO

Charity Machiridza **BDO TAX & ADVISORY** SERVICES PVT. LTD.

Rita Makarau HIGH COURT ZIMBABWE

Zanudeen Makorie COGHLAN, WELSH & GUEST

Chatapiwa Malaba KANTOR AND IMMERMAN

Oleen Maponga nee Singizi EXPERT DECISION SYSTEMS ZIMBABWE Gertrude Maredza

R. R. Mariwa ZIMBABWE ELECTRICITY TRANSMISSION & DISTRIBUTION COMPANY

GUTU & CHIKOWERO

Tsungirirai Marufu-Maune **GUTU & CHIKOWERO**

David Masaya PWC ZIMBABWE

Collen Masunda RESERVE BANK OF ZIMBABWE

Norman Mataruka RESERVE BANK OF ZIMBABWE

Thembiwe Mazingi COGHLAN, WELSH & GUEST

Jim McComish PEARCE MCCOMISH **ARCHITECTS**

Nyasha Mhunduru **EXPERT DECISION** SYSTEMS ZIMBABWE

H.P. Mkushi SAWYER & MKUSHI

Kundai Msemburi SECURITIES & EXCHANGE COMMISSION

Sithembinkosi Msipa JUDICIAL SERVICES COMMISSION

Benjamin Mukandi FREIGHT WORLD PVT. LTD.

Haruperi Mumbengegwi MANOKORE ATTORNEYS

Tiri Muringani SPEARTEC

Eldard Mutasa HIGH COURT ZIMBABWE Ostern Mutero SAWYER & MKUSHI

Alec Tafadzwa Muza MAWERE & SIBANDA LEGAL PRACTITIONERS

Christina Muzerengi GRANT THORNTON ZIMBABWE

Christopher Muzhingi PWC ZIMBABWE Sympathy Muzondiwa SAWYER & MKUSHI

Duduzile Ndawana GILL, GODLONTON & GERRANS

Itavi Ndudzo MUTAMANGIRA AND **ASSOCIATES**

Maxwell Ngorima BDO TAX & ADVISORY SERVICES PVT. LTD.

Edwell Ngwenya FREIGHT WORLD PVT. LTD.

Tatenda Nhemachena MAWERE & SIBANDA LEGAL PRACTITIONERS

Farai Nyabereka MANOKORE ATTORNEYS

Michael Nyamazana AFRICA CORPORATE ADVISORS

Dorothy Pasipanodya GILL, GODLONTON & GERRANS

Phillipa M. Phillips PHILLIPS LAW

Nobert Musa Phiri MUVINGI & MUGADZA LEGAL PRACTITIONERS

John Ridgewell **BCHOD AND PARTNERS**

Edward Rigby

CASLING, RIGBY, MCMAHON

Unity Sakhe KANTOR & IMMERMAN

Bellina Sigauke RESERVE BANK OF ZIMBABWE

Sichoni Takoleza ZIMBABWE INVESTMENT **AUTHORITY**

Ruby Tapera ZIMBABWE INVESTMENT **AUTHORITY**

Murambiwa Tarabuku PEARCE MCCOMISH **ARCHITECTS**

Takunda Timbe MUVINGI & MUGADZA LEGAL PRACTITIONERS

Sonia Vas

SCANLEN & HOLDERNESS

Adam Bongani Wenyimo GUTU & CHIKOWFRO

Ruvimbo Zakeo

GILL. GODLONTON & GERRANS

Doing Business 2018 is the 15th in a series of annual reports investigating the regulations that enhance business activity and those that constrain it. The report provides quantitative indicators covering 11 areas of the business environment in 190 economies. The goal of the *Doing Business* series is to provide objective data for use by governments in designing sound business regulatory policies and to encourage research on the important dimensions of the regulatory environment for firms.

