Equal Opportunity for All



© 2017 International Bank for Reconstruction and Development / The World Bank 1818 H Street NW, Washington DC 20433 Telephone: 202-473-1000; Internet: www.worldbank.org

Some rights reserved 1 2 3 4 19 18 17 16

This work is a product of the staff of The World Bank with external contributions. The findings, interpretations, and conclusions expressed in this work do not necessarily reflect the views of The World Bank, its Board of Executive Directors, or the governments they represent. The World Bank does not guarantee the accuracy of the data included in this work. The boundaries, colors, denominations, and other information shown on any map in this work do not imply any judgment on the part of The World Bank concerning the legal status of any territory or the endorsement or acceptance of such boundaries.

Nothing herein shall constitute or be considered to be a limitation upon or waiver of the privileges and immunities of The World Bank, all of which are specifically reserved.

Rights and Permissions



This work is available under the Creative Commons Attribution 3.0 IGO license (CC BY 3.0 IGO) http://creativecommons.org/licenses/by/3.0/igo. Under the Creative Commons Attribution license, you are free to copy, distribute, transmit, and adapt this work, including for commercial purposes, under the following conditions:

Attribution—Please cite the work as follows: World Bank. 2017. *Doing Business 2017: Equal Opportunity for All.* Washington, DC: World Bank. DOI: 10.1596/978-1-4648-0948-4. License: Creative Commons Attribution CC BY 3.0 IGO

Translations—If you create a translation of this work, please add the following disclaimer along with the attribution: This translation was not created by The World Bank and should not be considered an official World Bank translation. The World Bank shall not be liable for any content or error in this translation.

Adaptations—If you create an adaptation of this work, please add the following disclaimer along with the attribution: This is an adaptation of an original work by The World Bank. Views and opinions expressed in the adaptation are the sole responsibility of the author or authors of the adaptation and are not endorsed by The World Bank.

Third-party content—The World Bank does not necessarily own each component of the content contained within the work. The World Bank therefore does not warrant that the use of any third-party-owned individual component or part contained in the work will not infringe on the rights of those third parties. The risk of claims resulting from such infringement rests solely with you. If you wish to re-use a component of the work, it is your responsibility to determine whether permission is needed for that re-use and to obtain permission from the copyright owner. Examples of components can include, but are not limited to, tables, figures, or images.

All queries on rights and licenses should be addressed to World Bank Publications, The World Bank Group, 1818 H Street NW, Washington, DC 20433, USA; fax: 202-522-2625; e-mail: pubrights@worldbank.org.

ISBN (paper): 978-1-4648-0948-4 ISBN (electronic): 978-1-4648-0984-2 DOI: 10.1596/978-1-4648-0948-4

ISSN: 1729-2638

Cover design: Corporate Visions, Inc.

Equal Opportunity for All



COMPARING BUSINESS REGULATION FOR DOMESTIC FIRMS IN 190 ECONOMIES

A World Bank Group Flagship Report



Resources on the *Doing Business* website

Current features

News on the *Doing Business* project http://www.doingbusiness.org

Rankings

How economies rank—from 1 to 190 http://www.doingbusiness.org/rankings

Data

All the data for 190 economies—topic rankings, indicator values, lists of regulatory procedures and details underlying indicators http://www.doingbusiness.org/data

Reports

Access to *Doing Business* reports as well as subnational and regional reports, case studies and customized economy and regional profiles

http://www.doingbusiness.org/reports

Methodology

The methodologies and research papers underlying *Doing Business* http://www.doingbusiness.org/methodology

Research

Abstracts of papers on *Doing Business* topics and related policy issues http://www.doingbusiness.org/research

Doing Business reforms

Short summaries of DB2017 business regulation reforms and lists of reforms since DB2006

http://www.doingbusiness.org/reforms

Historical data

Customized data sets since DB2004 http://www.doingbusiness.org/custom-query

Law library

Online collection of business laws and regulations relating to business http://www.doingbusiness.org/law-library

Contributors

More than 12,500 specialists in 190 economies who participate in *Doing Business* http://www.doingbusiness.org/contributors/doing-business

Entrepreneurship data

Data on new business density (number of newly registered companies per 1,000 working-age people) for 136 economies http://www.doingbusiness.org/data/exploretopics/entrepreneurship

Distance to frontier

Data benchmarking 190 economies to the frontier in regulatory practice and a distance to frontier calculator http://www.doingbusiness.org /data/distance-to-frontier

Information on good practices

Showing where the many good practices identified by *Doing Business* have been adopted http://www.doingbusiness.org/data/good-practice



Contents

- iv Foreword
- 1 Overview
- 13 About Doing Business
- 25 Reforming the Business Environment in 2015/16

Case studies

- 44 Getting Electricity

 Factors affecting the reliability of electricity supply
- 52 Getting Credit: Legal Rights
 Two approaches to developing an integrated secured transactions regime
- 58 Getting Credit: Credit Information

 Casting a wide net to expand financial inclusion
- 65 Protecting Minority Investors
 Achieving sound corporate governance
- 72 Paying Taxes
 Assessing postfiling processes
- 79 Trading Across Borders
 Technology gains in trade facilitation
- 87 Annex: Labor Market Regulation
 What can we learn from Doing Business data?
- 96 Annex: Selling to the Government Why public procurement matters
- 102 References
- 114 Data Notes
- 164 Distance to Frontier and Ease of Doing Business Ranking
- 170 Summaries of *Doing Business* Reforms in 2015/16
- 188 Country Tables
- 252 Labor Market Regulation Data
- 272 Acknowledgments

- Doing Business 2017 is the 14th in a series of annual reports investigating the regulations that enhance business activity and those that constrain it.
 Doing Business presents quantitative indicators on business regulation and the protection of property rights that can be compared across 190 economies—from Afghanistan to Zimbabwe—and over time.
- Doing Business measures aspects of regulation affecting 11 areas of the life of a business. Ten of these areas are included in this year's ranking on the ease of doing business: starting a business, dealing with construction permits, getting electricity, registering property, getting credit, protecting minority investors, paying taxes, trading across borders, enforcing contracts, and resolving insolvency. Doing Business also measures features of labor market regulation, which is not included in the ranking.
- Data in *Doing Business 2017* are current as of June 1, 2016. The indicators are used to analyze economic outcomes and identify what reforms of business regulation have worked, where and why.



Foreword

ow in its 14th edition, the *Doing Business* report demonstrates the power of a simple idea: measure and report the actual effect of a government policy.

In the summer of 1983, a group of researchers working with Hernando de Soto got all the permits required to open a small garment business on the outskirts of Lima, Peru. Their goal was to measure how long this took. I read de Soto's book, *The Other Path*, decades ago, but I was so astonished by the answer it reported that I remember it today: 289 days.

De Soto's conjecture, which turned out to be right, was that measuring and reporting would create pressure for improvements in the efficiency of government. In the foreword to the revised edition of his book that he wrote in 2002, de Soto reports that because of changes to regulations and procedures, the same business could get all the required permits in a single day.

In a letter published in the Winter 2006 issue of the *Journal of Economic Perspectives*, Simeon Djankov describes how de Soto's idea grew into this report. When Joseph Stiglitz was the World Bank Chief Economist, he selected the topic and picked the team for *The World Development Report 2002: Building Institutions for Markets.* Djankov, who was a member of this team, reached out to Andrei Shleifer, a professor at Harvard, who had done research on the effects that different legal systems had on market development. Shleifer and co-authors agreed to work on some background papers for the *World*

Development Report that would examine new data on such processes as getting the permits to start a new business that could be compared across countries. In 2003, this data collection effort yielded the first Doing Business report, which presented five indicators for 133 countries.

The *Doing Business* report has had the same effect on policy in many economies that de Soto's initial effort had in Peru. In 2005, it was possible to get the permits to start a business in less than 20 days in only 41 economies. In 2016, this is possible in 130 economies. This history should give us the optimism and impatience to keep launching new ideas and to keep striving for better results. The progress to date should give us optimism. The large amount that remains to be done should make us impatient.

Doing Business 2017 highlights the large disparities between high- and low-income economies and the higher barriers that women face to starting a business or getting a job compared to men. In 155 economies women do not have the same legal rights as men, much less the supporting environment that is vital to promote entrepreneurship.¹ Doing Business 2017 gives prominence to these issues, expanding three indicators—starting a business, registering property and enforcing contracts—to account for gender discriminatory practices. But why the gender focus?

Research shows that gender gaps exist in women's access to economic opportunities. While women represent 49.6% of the world's population, they account

for only 40.8% of the formal workforce. In emerging markets between 31 and 38% of formal small and medium-size enterprises have at least one woman owner, but their average growth rate is significantly lower than that of maleowned firms.² Gender gaps in women's entrepreneurship and labor force participation account for an estimated total income loss of 27% in the Middle East and North Africa, a 19% loss in South Asia, a 14% loss in Latin America and the Caribbean and a 10% loss in Europe.³ Globally, if all women were to be excluded from the labor force income per capita would be reduced by almost 40%.4

To capture ways in which governments set additional hurdles for women entrepreneurs, Doing Business 2017 considers for the first time a number of genderspecific scenarios. The area of company incorporation, for example, now explores whether companies owned by women have the same registration requirements as companies owned by men. It finds that in some economies women must submit additional paperwork or authorizations from their husbands. In the case of property transfers there is a new focus on property ownership and how different sets of rights between men and women affect female entrepreneurs' access to credit. Finally, when it comes to gender equality in court, the enforcing contracts indicator now highlights places where a woman's testimony is given less weight in court than a man's, thereby putting her at a fundamental disadvantage in commercial dealings. Doing Business now incorporates these considerations to better reflect the ease of doing business for the widest range of entrepreneurs in a given economy, female entrepreneurs included. The adjustments build on several years of methodology development and cross-country data collection by the Women, Business and the Law project, housed in the Global Indicators Group.

Doing Business 2017 also contains a discussion of the role business regulatory reform may play in the global goal to reduce income inequality. Of course

there are many determinants of income inequality, including economic growth patterns, the levels and the quality of investments in human capital and the prevalence of bribery and corruption, among many others. Yet some are linked to the regulatory environment for entrepreneurship. Potential entrepreneurs are often discouraged from setting up businesses if the requirements to do so are overly burdensome. When this is the case entrepreneurs often resort to operating within the informal sector which has less protection for labor conditions and is more vulnerable to economic shocks. Having simple, transparent rules for registering a business, paying taxes, getting credit and registering property helps create a level playing field for doing business. Evidence from 175 economies reveals that economies with more stringent entry regulations often experience higher levels of income inequality as measured by the Gini index.5

At its core, Doing Business seeks to provide quantitative measures of business regulation in 11 regulatory areas that are central to how the private sector functions. A growing body of literature shows that government action to create a sound, predictable regulatory environment is central to whether or not economies perform well and whether that performance is sustainable in the long run.⁶ Regulation can aid to correct and prevent traditional types of market failures, such as negative externalities, incomplete markets and information asymmetries. However, regulation can also be used as an intervention when market transactions have led to socially unacceptable outcomes such as improper wealth distribution and inequality.7 Governments have the ability to design and enforce regulation to help ensure the existence of a level playing field for citizens and economic actors within a society.8

Business regulations are a specific type of regulation that can encourage growth and protect individuals in the private sector. The role of the private sector is now almost universally recognized as a

key driver of economic growth and development. Nearly 90% of employment (including formal and informal jobs) occurs within the private sector—this sector has abundant potential that should be harnessed.9 Governments can work together with the private sector to create a thriving business environment. More specifically, effective business regulation can encourage firm start-up and growth as well as minimize the chance for market distortions or failures. Of course, a discussion of the benefits of business regulation must be accompanied by a parallel discussion of its costs. Many businesses complain about the negative impacts of excessive regulation—or as it is more commonly known, "red tape." The answer is not always more regulation; rather, the more effective answer advocated by Doing Business is smarter regulation, that aims to strike a balance between the need to facilitate the activities of the private sector while providing adequate safeguards for the interests of consumers and other social groups.

More economies are taking up the challenge for reform. New Zealand is the economy with the highest ranking this year, taking over from Singapore. Sub-Saharan African economies are also improving their Doing Business scores at a rate that is three times that of OECD high-income economies. This rate of improvement reflects a low base, but is nonetheless encouraging. Indeed, over the past decade there has been more than a doubling in the number of countries in Sub-Saharan Africa that are engaged in one or more business regulatory reforms—a total of 37 economies in this year's report. The overarching goal of Doing Business is to help entrepreneurs in low-income economies face the easier business conditions of their counterparts in high-income economies. The data show persuasively that it is facilitating that convergence, and for that we should celebrate.

The story I told above about an idea launched in 1983 in Peru by Hernando de Soto reminds us that ideas gain power as they pass from person to person,

each of whom improves, extends, or challenges the contributions of others. In the best case, this process of exchange and improvement connects professors in universities, employees of organizations such as the World Bank, government officials, members of civil society organizations, business owners and ordinary citizens. Ideas about improving our institutions will themselves improve only if they keep circulating through this network of people.

We welcome your continued feedback on the *Doing Business* project. As I start in the role of the World Bank's Chief Economist, I am astonished by how much room for improvement there is in everything that people do. This heightens my sense of impatient optimism about the potential for meeting the Bank's two goals: ending extreme poverty and promoting shared prosperity. Doing Business helps us make progress on one crucial strategy for meeting these goals-offering market opportunities to everyone. It should also inspire us to be more ambitious about how to carry out other complementary strategies. We depend on you, the reader, to help us shape, improve, extend and replicate this project. You keep its ideas in motion. You give them power.

NOTES

- World Bank 2015a.
- 2. World Bank Group 2011.
- 3. Cuberes and Teignier 2014.
- 4. Cuberes and Teignier 2014.
- 5. McLaughlin and Stanley 2016.
- 6. Hall and Jones 1999; Rodrick 1998; Jalilian, Kirkpatrick and Parker 2006.
- 7. Parker and Kirkpatrick 2012.
- Bufford 2006.
- 9. World Bank Group 2013.

Paul M. Romer
Chief Economist and

Senior Vice President The World Bank

Nail Rome

Washington, DC



Overview

he opportunity to find a job or develop one's business idea is crucial for most people's personal satisfaction. It creates a sense of belonging and purpose and can provide an income that delivers financial stability. It can raise people out of poverty or prevent them from falling into it.

But what does one need to find a job or to start a business, especially if that job or business is in the private sector? Many things are needed, but well-functioning markets—that are properly regulated so that distortions are minimized—are crucial. Governments play a pivotal role in establishing these well-functioning markets through regulation. If the land registry is not required to provide reliable information on who owns what, for example, the efficacy of the property market is undermined making it difficult for entrepreneurs to acquire property, put their ideas to practice and create new jobs. Without well-regulated credit information sharing systems it is difficult for credit markets to thrive and be more inclusive. A properly functioning tax system is also key. Where the burden of tax administration is heavy-making it difficult to comply with tax obligations—firms will have an incentive to avoid paying all taxes due or may opt for informality, thereby eroding the tax base.

To start a business, entrepreneurs need a business registration system that is efficient and accessible to all. *Doing Business* data on Argentina, for example, show that it takes 14 procedures to start a new business, double the global average of just

seven. So it is perhaps unsurprising that there are only 0.43 formal new businesses per 1,000 adults in Argentina. By contrast, in Georgia—where three procedures are sufficient to start a business—there are over 5.65 formal new businesses per 1,000 adults.

Failure is part of taking risks and innovating. For people to be willing to start a new business there needs to be a welldeveloped system in place for closing businesses that do not succeed. In addition to the complicated entry process in Argentina, if the business fails only 23 cents on the dollar are recovered after going through an insolvency proceeding. By contrast, in the Czech Republic the same business failure would have a recovery rate of 67 cents on the dollar. This higher recovery rate also helps to explain the larger number of new businesses in Prague (at 3.42 formal new businesses per 1,000 adults) than in Buenos Aires.

OLD AND NEW FACTORS COVERED IN DOING BUSINESS

Doing Business focuses on regulation that affects small and medium-size enterprises, operating in the largest business city of an economy, across 11 areas. Ten of these areas—starting a business, dealing with construction permits, getting electricity, registering property, getting credit, protecting minority investors, paying taxes, trading across borders, enforcing contracts and resolving insolvency—are included in the distance to frontier score

- Doing Business measures aspects of regulation that enable or prevent private sector businesses from starting, operating and expanding. These regulations are measured using 11 indicator sets: starting a business, dealing with construction permits, getting electricity, registering property, getting credit, protecting minority investors, paying taxes, trading across borders, enforcing contracts, resolving insolvency and labor market regulation.
- Doing Business 2017 expands the paying taxes indicators to cover postfiling processes—tax audits, tax refunds and tax appeals—and presents analysis of pilot data on selling to the government which measures public procurement regulations.
- Using the data originally developed by Women, Business and the Law, this year for the first time Doing Business adds a gender component to three indicators starting a business, registering property, and enforcing contracts—and finds that those economies which limit women's access in these areas have fewer women working in the private sector both as employers and employees.
- New data show that there has been an increase in the pace of reform—more economies are reforming and implementing more reforms.
- Doing Business has recorded over 2,900 regulatory reforms across 186 economies since 2004. Europe and Central Asia has consistently been the region with the highest average number of reforms per economy; the region is now close to having the same good practices in place as the OECD high-income economies. A number of countries in the region—Georgia, Latvia, Lithuania, and the former Yugoslav Republic of Macedonia—are now ranked among the top 30 economies in Doing Business.
- Better performance in *Doing Business* is on average associated with lower levels of income inequality. This is particularly the case regarding the starting a business and resolving insolvency indicator sets.

and ease of doing business ranking. *Doing Business* also publishes indicators on labor market regulation which are not included in the distance to frontier score or ease of doing business ranking. The economic literature has shown the importance of such regulations for firm and job creation, international trade and financial inclusion. For more discussion on this literature, see the chapter About *Doing Business*.

Over time, *Doing Business* has evolved from focusing mainly on the efficiency of regulatory processes to also measure the quality of business regulation. *Doing Business* not only measures whether there is, for example, a fast, simple and affordable process for transferring property but also whether the land administration has systems in place that ensure the accuracy of the information about that transfer.

This year *Doing Business* expands further by adding postfiling processes to the paying taxes indicators, including a gender component in three of the indicators and developing a new pilot indicator set on selling to the government (figure 1.1). Also for the first time this year *Doing Business* collects data on Somalia, bringing the total number of economies covered to 190.

Although conceptually important, these changes have a small impact on the

FIGURE 1.1 What is changing in *Doing Business?*



Source: Doing Business database.

distance to frontier and the overall doing business ranking. In paying taxes, the new postfiling processes component accounts for only 25% of the overall indicator set and, furthermore, there is a positive correlation between the old and new part of the indicator.² Economies that have efficient processes for paying taxes during the regular filing period also tend to have efficient processes in the postfiling period. For the most part, the formal regulatory environment as measured by Doing Business does not differentiate procedures according to the gender of the business owner. The addition of gender components to three separate indicators has a small impact on each of them and therefore a small impact overall. However, even if business regulation as measured by Doing Business is gender blind in the majority of economies, this does not mean that in practice men and women have equal opportunities as business owners. Firms owned by women, for example, tend to be smaller and less profitable than firms owned by men.3

While economies that do well in the existing dimensions of the regulatory environment covered by *Doing Business* also tend to do well in the new aspects measured this year, it nevertheless is important to document regulatory practices in these new areas. Doing so helps to document standards of good practices in new areas of regulation which policy makers can use to chart out reforms and set benchmarks. For more information on the *Doing Business* methodology, see the data notes.

Taxes

The paying taxes indicator set is expanded this year to include postfiling processes—those processes that occur after a firm complies with its regular tax obligations. These include tax refunds, tax audits and tax appeals. In particular *Doing Business* measures the time it takes to get a value added tax (VAT) refund, deal with a simple mistake on a corporate income tax return that can potentially trigger an

audit and good practices in administrative appeal processes.

The VAT refund is an integral component of a modern VAT system. The VAT has statutory incidence on the final consumer, not on businesses. According to the tax policy guidelines set out by the Organisation for Economic Co-operation and Development (OECD) a VAT system should be neutral and efficient.4 Some businesses will incur more VAT on their purchases than they collect on their taxable sales in a given tax period and therefore should be entitled to claim the difference from the tax authorities. Doing Business data show that OECD highincome economies process VAT refunds the most efficiently with an average of 14.4 weeks to issue a reimbursement (even including some economies where an audit is likely to be conducted).

To analyze tax audits the Doing Business case study scenario was expanded to assume that a company made a simple error in the calculation of its income tax liability, leading to an incorrect corporate income tax return and consequently an underpayment of due income tax liability. The firm discovered the error and voluntarily notified the tax authority. In 74 economies—even following immediate notification by the taxpayer—the error in the income tax return is likely to trigger an audit. And in 38 economies this error will lead to a comprehensive audit of the tax return. OECD high-income economies as well as Europe and Central Asia economies have the simplest processes in place to correct a minor mistake in the income tax return. For an analysis of the data for the indicators, see the case study on paying taxes.

Gender

This year for the first time *Doing Business* adds gender components to three indicator sets included in the distance to frontier score and ease of doing business ranking. These are starting a business, registering property and enforcing contracts. This addition is based on data originally

collected by Women, Business and the Law^5 and updated by Doing Business.

Why is it important to incorporate a measure of gender differences? First, around half of the world's population is female and therefore it is important that Doing Business measures aspects of regulation that specifically impact this large group. For some years now the Women, Business and the Law data have shown, for example, that in some economies a female entrepreneur faces more obstacles than her male counterpart for a variety of economic and business activities. To the extent that these obstacles are ignored, the Doing Business data will be incomplete. More importantly, over the last two decades we have learned a great deal about the relationship between various dimensions of gender inequality and economic growth.6

There is ample evidence that those economies that have integrated women more rapidly into the workforce have improved their international competitiveness by developing export-oriented manufacturing industries that tend to favor the employment of women. For the most part, legal gender disparities have been shown to have a strong link with female labor force participation.⁷ Studies have also shown a clear link between economic growth and development and female labor force participation.⁸

Gender discrimination limits choices and creates distortions that can lead to less efficient outcomes. An employer's decision not to hire a woman based solely on her gender can lead to lower productivity for that particular firm. Where this practice is widespread it can have negative effects at the macro level—an economy's output and growth potential can be lower because of gender discrimination.⁹

The Women, Business and the Law team has documented and measured the legal disparities that are relevant to a woman's economic empowerment. Economies where there are more gender differences

(as measured by Women, Business and the Law) perform worse on average on several important economic and social development variables: formal years of education for women compared to men are lower, labor force participation rates for women compared to men are lower, the proportion of top managers who are women is lower, the proportion of women in parliament is lower, the percentage of women that borrow from financial institutions relative to men is lower and child mortality rates are higher.¹⁰

Doing Business builds on the work of Women, Business and the Law by adding gender components to three indicator sets this year. Starting a business now includes two case studies-one where the entrepreneurs are men and one where the entrepreneurs are women—in order to address a previous lack of data on those economies where women face a higher number of procedures. Registering property now measures legal gender differentiations in property rights for ownership, use and transfer. And enforcing contracts was expanded to measure whether women's and men's testimony have the same evidentiary weight in civil courts. These three areas were selected because there is enough evidence to show their relevance for economic development and because they fit well within the Doing Business methodology. One new area—quotas for women in corporate boards—was studied but not included in this year's report because the evidence in this area has been mixed so far (box 1.1).

Several studies highlight the importance of equal opportunities for women entrepreneurs, creating the need to measure the differences faced by women entrepreneurs when starting a new business. Research also shows the importance of equal rules regarding property rights for men and women. One study finds that after a reform to the family law in Ethiopia that established more equitable property rights over marital property between spouses, there was an increase

in female labor force participation and in more productive sectors.¹² Another study finds that after changes were made to the Hindu Succession Act improving inheritance rights for women in India, there was an increase in education for girls.¹³ Improving land tenure security benefits all, but a study of Rwanda's land tenure regularization program showed that women benefit the most.¹⁴

Twenty-three economies impose more procedures for women than men to start a business. Sixteen limit women's ability to own, use and transfer property. And in 17 economies, the civil courts do not value a woman's testimony the same way as a man's.

Three gender-related measures were added to the starting a business indicator set—whether a woman requires permission to leave the house, whether there are gender-specific identification procedures and whether a married woman requires her husband's permission to start a business. In 17 economies a married woman cannot leave the house without her husband's permission by law. Although in practice this law may not be enforced, it still reduces women's bargaining power within the household and can undermine their ability to pursue a business venture. In three economies the process of obtaining official identification is different for men and women. The official identification document is a pre-requisite to starting a business. Doing Business has not traditionally captured the process of obtaining identification in starting a business; it is assumed that the entrepreneur has identification before deciding to create a new business. However, when capturing gender-specific procedures it is crucial to include female-specific requirements. In Benin, for example, a married woman must present a marriage certificate when applying for identification but the same requirement does not apply to a married man. In four economies a woman requires her husband's explicit permission to start a business. This is the case in the Democratic Republic of

BOX 1.1 Women in corporate boards

Building on Women, Business and the Law data, this year Doing Business collected data on regulation that imposes quotas for women in corporate boards as well as sanctions and incentives for meeting those quotas. The data show that nine economies have such provisions. Seven of the nine economies that define quotas for women in corporate boards or impose penalties for noncompliance are OECD high-income economies—namely Belgium, France, Germany, Iceland, Israel, Italy and Norway. This type of regulation exists in other regions of the world but it is less common. The law in India, for example, requires that publicly-listed companies have at least one director that is a woman. Any business appointing a woman to a management position in Sierra Leone is now eligible for a tax credit equal to 6.5% of that female manager's compensation.

Although the data were collected, they were not included in the *Doing Business* indicators because the empirical evidence on the value of quotas for women in corporate boards is mixed. For example, some studies have questioned the link between women in the boardroom and firm performance, finding either no relationship between gender diversity and performance or even a negative relationship.^a A Norwegian law mandating 40% representation of women in corporate boards is probably the most researched regulation in this area. One study finds that there were no significant reductions in gender wage gaps.^b Another study of the same regulation reports a significant drop in stock prices when the law was made public and a deterioration in operating performance.^c Nevertheless, another study found that firms with women in corporate boards undertake fewer workforce reductions than firms with only male board members.^d

However, there are patterns of positive firm outcomes connected to the presence of women in important decision-making positions. Quoting a broad range of studies, the World Bank argues that low gender diversity in corporate boards "is seen by many as undermining a company's potential value and growth. Higher diversity is often thought to improve the board's functioning by increasing its monitoring capacity, broadening its access to information on its potential customer base, and enhancing its creativity by multiplying viewpoints. Greater diversity implies that board directors can be selected from a broader talent pool." Indeed, there is evidence that companies benefit from fostering an increase in the number of women board directors. A study comparing the top and bottom quartiles of women board directors at *Fortune 500* companies found that where there were higher numbers of women on the board the companies thrived. Analyzing financial measures such as return on equity, return on sales, and return on invested capital, this study established that companies with more women board directors were able to outperform those with fewer by between 42 and 66%.

There is also evidence that companies with greater participation of women in boards tend to have stronger ethical foundations. According to a report from the index provider MSCI, bribery, fraud or other corporate governance scandals are less common in corporations with more women on their boards. The dataset used in this analysis included 6,500 boards globally.^g

- a. van Dijk and others 2012; Adams and Ferreira 2009.
- b. Bertrand and others 2014.
- c. Ahern and Dittmar 2012.
- d. Matsa and Miller 2013.
- e. World Bank 2011.
- f. Joy and others 2007.
- g. Lee and others 2015.

Congo, where by law a married woman needs the authorization of her husband to incorporate a business.

The registering property indicators now include two aspects regarding ownership rights. *Doing Business* measures whether unmarried men and unmarried women have equal ownership rights to property. Only two economies—Swaziland and Tonga—grant fewer rights to unmarried women. However, when the same question is used to compare the property rights of married men with married women, differences arise in 16 economies.

Restrictions on property ownership are far more common for married women because these are normally linked to family and marriage codes.

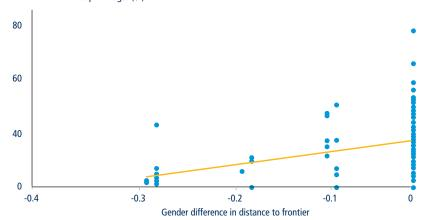
Restrictions for women on starting a business are more frequent in economies in both the Middle East and North Africa and Sub-Saharan Africa. The restrictions measured in registering property are more prevalent in Sub-Saharan Africa, while those measured in enforcing contracts are more present in the Middle East and North Africa. However, these types of restrictions are present in every

region except Europe and Central Asia. Only one OECD high-income economy still has a restriction—in Chile the law provides fewer property rights to married women than to married men.

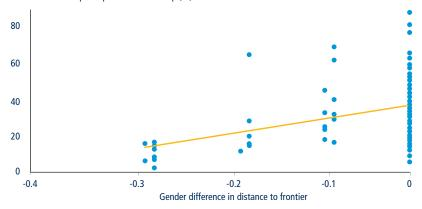
Economies with more restrictions for women tend to have on average lower female labor force participation and a lower percentage of female labor force relative to male. The same relationship applies to women's participation in firm ownership and management (figure 1.2). In fact, the new gender components added to the distance to frontier have a

FIGURE 1.2 Less equal business regulation is associated with fewer women running firms

Firms with female top manager (%)



Firms with female participation in ownership (%)



Sources: Doing Business database; Enterprise Surveys database (http://www.enterprisesurveys.org), World Bank. Note: The relationship between the percentage of firms with female participation in ownership and the difference in distance to frontier due to the addition of gender components in three topics is significant at the 1% level after controlling for income per capita. The same applies when the analysis is done using the percentage of firms with a female top manager.

strong association with outcomes that represent women's economic empowerment. These results are associations and cannot be interpreted in a causal fashion.

Procurement

Public procurement is the process of purchasing goods, services or works by the public sector from the private sector. Overall, public procurement represents on average 10 to 25% of GDP, making the procurement market a unique pool of business opportunities for the private sector.¹⁵ This year *Doing Business* includes an annex with analysis of a pilot indicator set on public procurement regulation called "selling to the government." The procurement process is studied across

five main areas: accessibility and transparency, bid security, payment delays, incentives for small and medium-size enterprises and complaints mechanisms. For accessibility and transparency, the annex discusses data on whether information is accessible to prospective bidders and how that information can be accessed. For bid security, the indicators measure the amount that prospective bidders need to pay upfront in order to be considered in the bidding process and the form of the security deposit. For payment delays, the annex discusses data on the time it takes for the firm to receive payment from the government after the contract is completed and the service has been delivered. The incentives for small

and medium-size enterprises component measures whether economies have set up specific legal provisions or policies to promote fair access for small and medium-size enterprises to government contracts. And for the complaints mechanism component, the indicators measure the process to file a grievance regarding a public procurement project including who can file a complaint, where to file a complaint and the independence of the review body as well as what remedies are granted.

The data show that 97% of the 78 economies analyzed have at least one or more online portals dedicated to public procurement and that close to 90% of economies impose a bid security deposit requirement that suppliers must fulfill for their bid to be considered. In 37% of the economies included in the selling to the government indicators, payment occurs on average within 30 days while in 48% of the economies suppliers can expect to receive payments between 31 and 90 days following completion of the contract. This analysis is presented in the annex on selling to the government and the data are available on the Doing Business website.

ECONOMIES WITH MORE BUSINESS-FRIENDLY REGULATIONS

Doing Business scores economies based on how business friendly their regulatory systems are using the distance to frontier score and the ease of doing business ranking. The distance to frontier score measures the distance of each economy to the "frontier," which represents the best performance observed on each of the indicators across all economies in the Doing Business sample since 2005 or the third year in which data were collected for the indicator. For the getting electricity indicators, for example, the frontier is set at three procedures, 18 days and no cost to obtain a new electricity connection in the economy's largest business city. The worst for the same group of indicators is set at 9 procedures, 248 days and 81 times the economy's income per capita as the cost. In addition, the getting electricity indicators measure the reliability of electricity supply and transparency of tariffs through an index ranging from 0 to 8; in this case 8 is the frontier score. For example, in the case of reliability and transparency, an economy with a score of 6 would be considered to be 75% of the way to the frontier and would have a distance to frontier score of that value. The ease of doing business ranking is based on economies' relative positions on the distance to frontier scores on ten different Doing Business indicator sets. For more details, see the chapter on the distance to frontier and ease of doing business ranking.

There was some change in the 20 economies with the top scores due mainly to the implementation of business regulatory reforms (table 1.1) and, to a much lesser extent, on account of the methodology changes mentioned above. Austria, Georgia and Latvia join the top 20 economies this year. Georgia implemented five reforms as measured by *Doing Business*. And Latvia implemented two – it improved access to credit information (by launching a private credit bureau) and made it easier

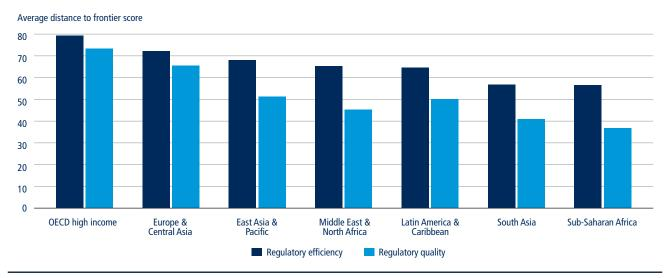
to file taxes (electronically). Although the top 20 economies already have simple, effective and accessible business regulations, they continued to implement reforms this year with a total of 20 reforms implemented among them. Hong Kong SAR, China, for example, made starting a business less costly by reducing the business registration fee while Sweden made it easier to transfer property and Norway made enforcing contracts easier by introducing an electronic filing system.

OECD high-income economies have on average the most business-friendly regulatory systems, followed by Europe and Central Asia (figure 1.3). There is, however, a large variation within those two regions. New Zealand has a ranking of 1 while Greece has a ranking of 61; FYR Macedonia stands at 10 while Tajikistan is at 128. The Sub-Saharan Africa region continues to be home to the economies with the least business-friendly regulations on average. However, this year the regional improvement in the distance to frontier score for Sub-Saharan Africa was almost three times as high as the average improvement for OECD high-income economies. Nevertheless, there is still a long way for Sub-Saharan Africa to go:

it takes 60 days on average to transfer property in that region, for example, compared to only 22 days for the same transaction in OECD high-income economies.

Following the expansion of the scope of the indicators in last year's report, Doing Business now provides further clarity on the differences between well-designed and badly designed regulation. New data on the quality of regulation make it easier to identify where regulation is enabling businesses to thrive and where it is enabling rent seeking. Doing Business measures the quality of regulation by focusing on whether an economy has in place the rules and processes that can lead to good outcomes, linked in each case to Doing Business measures of efficiency. Scores are higher for economies that, for example, have a land administration system that maintains a dependable database and produces credible titles that are respected as reliable by the legal system. Another way that Doing Business measures regulatory quality is through the building quality control index, which evaluates the quality of building regulations, the strength of quality control and safety mechanisms, liability and insurance regimes and professional certification requirements that ultimately

FIGURE 1.3 The biggest gaps between regulatory efficiency and regulatory quality are in the Middle East and North Africa and in Sub-Saharan Africa



Source: Doing Business database.

Note: The distance to frontier score for regulatory efficiency is the aggregate score for the procedures (where applicable), time and cost indicators from the following indicator sets: starting a business (also including the minimum capital requirement indicator), dealing with construction permits, getting electricity, registering property, paying taxes (also including the postfiling index), trading across borders, enforcing contracts and resolving insolvency. The distance to frontier score for regulatory quality is the aggregate score for getting credit and protecting minority investors as well as the regulatory quality indices from the indicator sets on dealing with construction permits, getting electricity, registering property, enforcing contracts and resolving insolvency.

7

nk	Economy	DTF score	Rank	Economy	DTF score	Rank	Economy	DTF sco
1	New Zealand	87.01 1	65	Azerbaijan	67.99 1	128	Tajikistan	55.34
2	Singapore	85.05	66	Oman	67.73 1		Cabo Verde	55.28
3	Denmark	84.87	67	Jamaica	67.54 1		India	55.27
4	Hong Kong SAR, China	84.21	68	Morocco	67.50 1		Cambodia	54.79
5	Korea, Rep.	84.07	69	Turkey	67.19	132	Tanzania	54.48
6	Norway	82.82	70	Panama	66.19	133	Malawi	54.39
	United Kingdom					_		
7			71	Botswana			St. Kitts and Nevis	53.96
8	United States	82.45	72	Brunei Darussalam	65.51		Maldives	53.94
9	Sweden	82.13	73	Bhutan	65.37		Palau	53.81
10	Macedonia, FYR	81.74	74	South Africa	65.20	137	Mozambique	53.78
11	Taiwan, China	81.09	75	Kyrgyz Republic	65.17	138	Grenada	53.75
12	Estonia	81.05	76	Malta	65.01 1	139	Lao PDR	53.29
13	Finland	80.84	77	Tunisia	64.89 1		West Bank and Gaza	53.21
14	Latvia	80.61	78	China	64.28 1		Mali	52.96
							Côte d'Ivoire	
15	Australia	80.26	79	San Marino	64.11			52.31
16	Georgia	80.20	80	Ukraine	63.90		Marshall Islands	51.92
17	Germany	79.87	81	Bosnia and Herzegovina	63.87		Pakistan	51.77
18	Ireland	79.53	82	Vietnam	63.83		Gambia, The	51.70
19	Austria	78.92 ↑	83	Qatar	63.66	146	Burkina Faso	51.33
20	Iceland	78.91	83	Vanuatu	63.66 1	147	Senegal	50.68
21	Lithuania	78.84	85	Tonga	63.58	148	Sierra Leone	50.23
22	Canada	78.57	86	St. Lucia	63.13	149	Bolivia	49.85
23	Malaysia	78.11	87	Uzbekistan	63.03 1		Niger	49.57
24	Poland	77.81	88	Guatemala	62.93		Micronesia, Fed. Sts.	49.48
5	Portugal	77.40	89	Samoa	62.17		Kiribati	49.19
26	United Arab Emirates	76.89 🛧	90	Uruguay	61.85		Comoros	48.69
27	Czech Republic	76.71 🛧	91	Indonesia	61.52 1	154	Togo	48.57
28	Netherlands	76.38	92	Kenya	61.22	155	Benin	48.52
29	France	76.27	93	Seychelles	61.21 1		Algeria	47.76
30	Slovenia	76.14 ↑	94	Saudi Arabia	61.11 1		Burundi	47.37
31	Switzerland	76.06	95	El Salvador	61.02	158	Suriname	47.28
32	Spain	75.73	96	Trinidad and Tobago	60.99	159	Ethiopia	
33	Slovak Republic	75.61	97	Fiji	60.71	160	Mauritania	47.21
34	Japan	75.53	98	Zambia	60.54	161	Zimbabwe	47.10
35	Kazakhstan	75.09	99	Philippines	60.40 1	162	São Tomé and Príncipe	46.75
36	Romania	74.26	100	Lesotho	60.37 1	163	Guinea	46.23
37	Belarus	74.13	101	Dominica	60.27	164	Gabon	45.88
88	Armenia	73.63	102	Kuwait	59.55	165	Iraq	45.61
39	Bulgaria		103	Dominican Republic	59.35		Cameroon	
10	Russian Federation	73.19	104	Solomon Islands	59.17		Madagascar	
1	Hungary	73.07	105	Honduras	59.09	168	Sudan	44.76
12	Belgium	73.00	106	Paraguay	59.03	169	Nigeria	44.63
13	Croatia	72.99	107	Nepal	58.88	170	Myanmar	44.56
14	Moldova	72.75	108	Ghana	58.82 1		Djibouti	44.50
5	Cyprus	72.65	108	Namibia	58.82	172	Guinea-Bissau	41.63
6	Thailand	72.53	110	Sri Lanka	58.79 1		Syrian Arab Republic	41.43
17	Mexico		111	Swaziland	58.34		Liberia	41.43
7	Serbia	72.29	112	Belize	58.06	175	Timor-Leste	40.88
9	Mauritius	72.27	113	Antigua and Barbuda	58.04	176	Bangladesh	40.84
0	Italy	72.25	114	Ecuador	57.97 1		Congo, Rep.	40.58
1	Montenegro	72.08	115	Uganda	57.77 1	178	Equatorial Guinea	39.83
2	Israel	71.65	116	Argentina	57.45 1	179	Yemen, Rep.	39.57
3	Colombia	70.92	117	Barbados	57.42 1		Chad	39.07
4	Peru	70.25	118	Jordan	57.30 1		Haiti	38.66
5	Puerto Rico (U.S.)	69.82	119	Papua New Guinea	57.29 1	_	Angola	38.41
							3	
6	Rwanda	69.81	120	Iran, Islamic Rep.	57.26		Afghanistan	38.10
57	Chile	69.56	121	Bahamas, The	56.65	184	Congo, Dem. Rep.	37.57
8	Albania	68.90	122	Egypt, Arab Rep.	56.64 1		Central African Republic	36.25
9	Luxembourg	68.81 🛧	123	Brazil	56.53	186	South Sudan	33.48
0	Kosovo	68.79 ↑	124	Guyana	56.26 1	187	Venezuela, RB	33.37
51	Greece	68.67	125			188	Libya	33.19
2	Costa Rica	68.50	126	Lebanon	55.90	189	Eritrea	28.05
i3	Bahrain		127					
)	Dallidili	68.44 🔨	127	Nicaragua	55.75 1	. 190	Somalia	20.29

Source: Doing Business database.

Note: The rankings are benchmarked to June 2016 and based on the average of each economy's distance to frontier (DTF) scores for the 10 topics included in this year's aggregate ranking. For the economies for which the data cover two cities, scores are a population-weighted average for the two cities. An arrow indicates an improvement in the score between 2015 and 2016 (and therefore an improvement in the overall business environment as measured by *Doing Business*), while the absence of one indicates either no improvement or a deterioration in the score. The score for both years is based on the new methodology.

lead to safe buildings. Efficient business regulatory systems allow entrepreneurs to achieve business-related tasks simply, quickly and inexpensively. Therefore, an economy scores better on the metric for regulatory efficiency if it has a system in place that allows entrepreneurs to start a business through a small number of steps, in short time and at lower cost.

Regulatory efficiency and regulatory quality go hand in hand. Economies that have efficient regulatory processes as measured by Doing Business also tend to have good regulatory quality. However, the gap between the two measures varies significantly by region. In OECD high-income economies, the average distance to the frontier score for regulatory efficiency is 79.4 while regulatory quality lags at 73.4. In the Middle East and North Africa and Sub-Saharan Africa the gap between efficiency and quality is larger: on efficiency these regions score 65.4 and 56.5 while on quality they score 45.2 and 36.7, respectively.

ECONOMIES WITH THE LARGEST IMPROVEMENTS IN BUSINESS REGULATION IN 2015/16

In 2015/16, 137 economies worldwide implemented 283 business regulatory reforms. This represents an increase of more than 20% compared to last year. In fact, the number of economies that implemented at least one reform increased from 122 to 137, indicating that there are more economies trying to improve in the areas measured in Doing Business. And 139 economies made an improvement in the distance to frontier score; doing business is now easier and less costly in those economies compared to last year. With 49 reforms, starting a business continues to be the indicator set with the highest number of reforms followed by paying taxes with 46. Of the economies in Europe and Central Asia, 96% implemented at least one Doing Business reform. Sub-Saharan Africa is the region with the

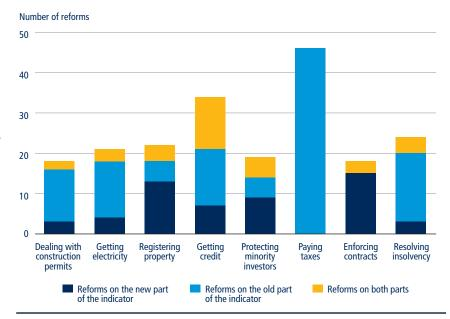
second-highest incidence of reforms, with 77% of economies implementing at least one reform captured by *Doing Business*.

Ten economies are highlighted this year for making the biggest improvements in their business regulations—Brunei Darussalam, Kazakhstan, Kenya, Belarus, Indonesia, Serbia, Georgia, Pakistan, the United Arab Emirates and Bahrain. The ease of doing business ranking for these economies ranges from 144 in Pakistan to 16 in Georgia; on average it is 62. Compared to previous years there is a lower number of top improvers from Sub-Saharan Africa even though this region accounts for over a quarter of all reforms globally.

There are several possible explanations for the increase in reform intensity. One is that economies are increasingly interested in improving business regulatory conditions and therefore are reforming more. Another is that there are more areas where reforms can be captured following the expansion of the *Doing*

Business methodology. The data indicate that both factors have contributed. A substantial number of the reforms implemented this year are in areas that were added since Doing Business 2015 (figure 1.4). Around 26% of the reforms implemented in the expanded indicator sets were only made in these new areas. And another 17% concern both the new and old indicators. Indeed, over 40% of all reforms affected at least one of the components added since Doing Business 2015. The frequency of reform in the new areas varies substantially by topic, with the most reforms occurring within the enforcing contracts and registering property indicators. In registering property, for example, this year the cadastral maps have been digitized and made available online in Jakarta and Surabaya, Indonesia. The online application provides customers with access to a spatial database that allows them to check property boundaries. And in enforcing contracts, the government of Rwanda introduced the Integrated Electronic Case Management

FIGURE 1.4 Doing Business reforms in 2015/16 in the areas added since Doing Business 2015



Source: Doing Business database.

Note: The new components added since Doing Business 2015 are: the building quality control index in dealing with construction permits, the reliability of supply and transparency of tariffs index in getting electricity, the quality of land administration index in registering property, 3 points in the strength of legal rights index and 2 points in the depth of credit information index in getting credit, extent of shareholder governance index in protecting minority investors, post-filing in paying taxes, quality of judicial processes index in enforcing contracts and strength of insolvency framework index in resolving insolvency.

System in Kigali city courts and all commercial courts.

For a full discussion of the 283 reforms implemented in 2015/16 and more information on the top improvers, see the chapter on reforming the business environment.

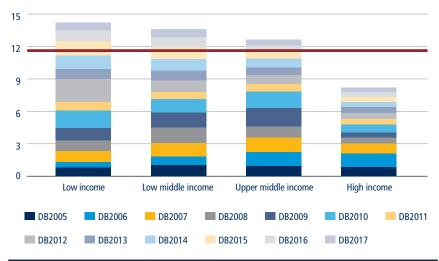
ECONOMIES WITH THE LARGEST IMPROVEMENTS IN BUSINESS REGULATION SINCE 2003

Each year Doing Business captures substantive reforms implemented by economies across all ten indicator sets included in the ease of doing business ranking. Since Doing Business 2005 over 2,900 business regulatory reforms have been implemented in 186 economies. Only Kiribati, Libya, Somalia and South Sudan have not implemented a reform captured by the Doing Business indicators. The majority of these reforms have been made in low-income and middle-income economies, leading to more significant improvements in business regulation compared to high-income economies. The gap between high-income economies and low-income economies is therefore narrowing when it comes to the quality and efficiency of business regulation (figure 1.5).

The reform intensity varies considerably across regions. With over 26 reforms per economy since 2004, Europe and Central Asia is the region that has reformed the most intensely since Doing Business began gathering data on business regulation. The global average is around 15 reforms per economy. These reforms have produced significant improvements in business regulation. Since 2004, economies in Europe and Central Asia have improved over 20 points on average in the distance to frontier score, moving into second position in the regional rankings behind the OECD high-income economies for the most business-friendly regulations (figure 1.6).

FIGURE 1.5 Low-income economies have made bigger improvements over time in the quality and efficiency of business regulation

Average year-on-year improvement in distance to frontier score



Source: Doing Business database.

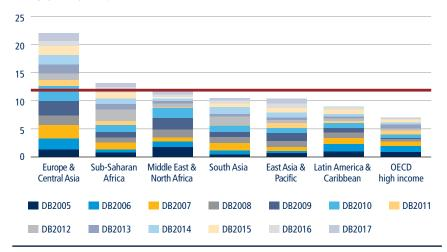
Note: The red line shows the average global improvement in the distance to frontier score since 2004. The measure is normalized to range from 0 to 100, with 100 representing the frontier. Because of changes over the years in methodology and in the economies and indicators included, the improvements are measured year on year using pairs of consecutive years with comparable data.

How did Europe and Central Asia accomplish this? The most reformed *Doing Business* areas in Europe and Central Asia are starting a business, paying taxes and getting credit. Georgia, FYR Macedonia, Kazakhstan, Belarus, Armenia, and the

Russian Federation have made the most reforms in Europe and Central Asia, implementing over 30 reforms each since 2004. Moreover, seven countries in the region—Armenia, Belarus, Georgia, Kazakhstan, Lithuania, FYR Macedonia

FIGURE 1.6 Europe and Central Asia has made a substantially bigger improvement in business regulation over time than any other region

Average year-on-year improvement in distance to frontier score



Source: Doing Business database.

Note: The red line shows the average global improvement in the distance to frontier score since 2004. The measure is normalized to range from 0 to 100, with 100 representing the frontier. Because of changes over the years in methodology and in the economies and indicators included, the improvements are measured year on year using pairs of consecutive years with comparable data.

and Ukraine—reformed across all *Doing Business* indicators. Another 13 economies implemented reforms in eight to 10 areas measured by *Doing Business*. This shows that economies tend to expand their reform efforts to encompass multiple business regulatory environments rather than choosing a narrow reform path.

The region with the lowest average number of reforms per economy is East Asia and the Pacific with 13 reforms per economy since 2004. This is partly due to the fact that the Pacific islands have been slow to reform. The OECD high-income economies have the lowest average improvement, mainly because of reduced room for progress. It is hard to advance by much when you are already close to the top.

Reforming the requirements for starting a business is by far the most common area for reform—586 reforms have been captured by the starting a business indicator set since 2004 (figure 1.7).

Only 14 economies have not improved their business registration processes. One of these economies is República Bolivariana de Venezuela, where it takes 230 days to start a new business, significantly higher than the global average of 21 days (down from 51 days in 2003). In the past year, República Bolivariana de Venezuela has actually made the process more time consuming—an increase of 44 days—by limiting the work schedule of the public sector amidst an energy crisis.

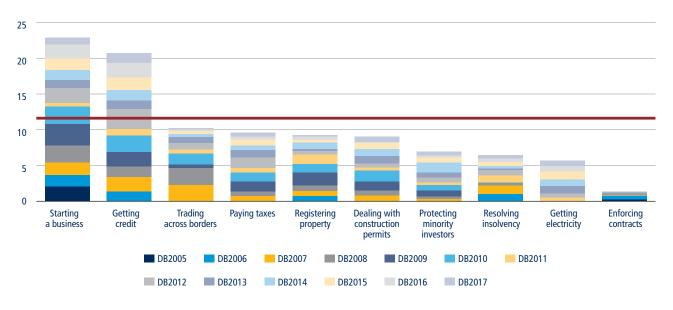
The indicator set with the second highest number of reforms is paying taxes, with 443 reforms implemented since 2004. But reforms captured within the getting credit indicators—although there were only 400 recorded—have resulted in a bigger improvement in the distance to frontier score. The data also show that court systems, as captured in both the enforcing contracts and resolving insolvency indicator sets, are the institutions reformed least frequently.

THE RELATIONSHIP BETWEEN BUSINESS REGULATION AND INCOME INEQUALITY

A recent World Bank report focusing on poverty and shared prosperity provides new evidence on the status of income inequality worldwide. Domestic income inequality has fallen in more economies than it has risen since 2008 (across a sample of 81 economies). However, the global average for domestic income inequality is larger today than 25 years ago. 16 Indeed, income inequality is an important concern. Excessive income inequality can have many negative effects, including political instability and civil unrest. The determinants of income inequality have been widely studied in the economic literature—what increases it, what can reduce it and its negative consequences. For example, policies such as early childhood development, universal education and health care

FIGURE 1.7 Economies have improved regulatory processes the most in the area of starting a business

Average year-on-year improvement in distance to frontier score



Source: Doing Business database.

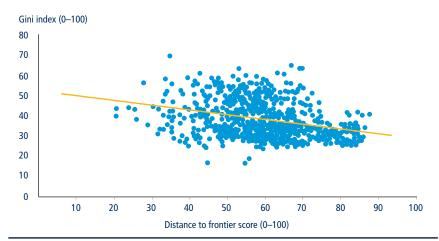
Note: The red line shows the average global improvement in the distance to frontier score since 2004. The measure is normalized to range from 0 to 100, with 100 representing the frontier. Because of changes over the years in methodology and in the economies and indicators included, the improvements are measured year on year using pairs of consecutive years with comparable data.

and infrastructure investments in roads and electrification have been shown to have positive effects in reducing income inequality.¹⁷

Several recent studies link weaker economic growth to higher income inequality, although there is a debate on the validity of these results.¹⁸ Growth analysis is typically based on cross-country data across multiple years. These data tend to have statistical characteristics that make it harder to identify causality and understand the links between variables. Furthermore, the data on inequality in a large cross-country setting and over time is very limited and often may be imputed between years. With that caveat in mind, studies linking economic growth and inequality find that, for example, higher income inequality is associated with a smaller tax base and therefore lower tax collection and more indebtedness by governments.¹⁹ There is also a gender component to income disparity; the data show that where there are higher levels of gender inequality, there are also higher levels of income inequality.20 Gender inequality exists at various levels: educational, access to assets and overall low investment in girls and women.²¹

A considerable body of evidence confirms that cross-country differences in the quality of business regulation are strongly correlated with differences in income per capita across economies.²² But can business regulation also be a factor in understanding income differences across individuals within an economy? Business regulation that is transparent and accessible makes it easier for people of all income levels to access markets, develop their businesses and navigate the bureaucratic world. People of low income are more likely to benefit from transparent regulation because, unlike wealthy individuals, they cannot afford experts to help them navigate the system and are more likely to be excluded from economic opportunities when business regulation is cumbersome. In fact, research shows that where business regulation is simpler and

FIGURE 1.8 Economies with more business-friendly regulation tend to have lower levels of income inequality on average



Sources: Doing Business database; PovcalNet (http://iresearch.worldbank.org/PovcalNet/index.htm), World Bank. Note: The figure compares distance to frontier score to the Gini index as calculated in PovcalNet. The data ranges from 2003 to 2013 and includes 713 observations. The correlation between the Gini index and the distance to frontier score is -0.33. The relationship is significant at the 1% level after controlling for income per capita and government expenditure.

more accessible, firms start smaller and firm size can be a proxy for the income of the entrepreneur.²³ *Doing Business* data confirms this notion. There is a negative association between the Gini index, which measures income inequality within an economy, and the distance to frontier score, which measures the quality and efficiency of business regulation when the data are compared over time (figure 1.8).

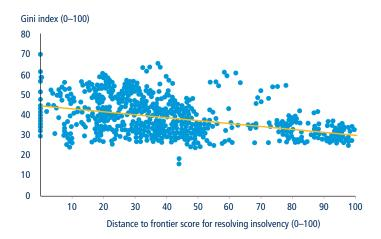
Data across multiple years and economies show that as economies improve business regulation, income inequality tends to decrease in parallel. Although these results are associations and do not imply causality, it is important to see such relation. The results differ by regulatory area. Facilitating entry and exit in and out of the market—as measured by the starting a business and resolving insolvency

FIGURE 1.9 Economies where it is easier to start a business tend to have lower levels of income inequality on average



Sources: Doing Business database; PovcalNet (http://iresearch.worldbank.org/PovcalNet/index.htm), World Bank. Note: The figure compares the starting a business indicator distance to frontier score to the Gini index as calculated in PovcalNet. The data ranges from 2003 to 2013 and includes 713 observations. The correlation between the Gini index and the distance to frontier score is -0.35. The relationship is significant at the 1% level after controlling for income per capita and government expenditure.

FIGURE 1.10 Economies where it is easier to close a business tend to have lower levels of income inequality on average



Sources: Doing Business database; PovcalNet (http://iresearch.worldbank.org/PovcalNet/index.htm), World Bank. Note: The figure compares the resolving insolvency indicator distance to frontier score to the Gini index as calculated in PovcalNet. The data ranges from 2003 to 2013 and includes 713 observations. The correlation between the Gini index and the distance to frontier score is -0.40. The relationship is significant at the 5% level after controlling for income per capita and government expenditure.

indicators—have the strongest link with income inequality reduction (figures 1.9 and 1.10). These two *Doing Business* indicators are focused on equalizing opportunities and access to markets.

CONTENTS OF THIS YEAR'S REPORT

This year's report presents six case studies and two annexes. The case studies focus on the areas that are included in the ease of doing business ranking while the annexes cover areas not included in the ranking. The case studies and annexes either present new indicators or provide further insights from the data collected through methodology changes implemented in the past two years.

The getting electricity case study highlights the importance of a reliable power supply for business and discusses the challenges and successes of four very different economies—Cameroon, Guatemala, Indonesia and Pakistan. This year, two case studies on getting credit are presented, one focusing on the strength of legal rights index and one focusing

on the depth of credit information. The case study on the strength of legal rights index discusses two approaches to the reform process, one where the economy completely discards the existing laws and regulation and creates a new overarching framework for secured transactions and another where the economy makes piecemeal reforms while preserving the existing overarching framework. The case study on the depth of credit information highlights the importance of a well-functioning credit bureau or registry for financial inclusion and discusses how they can increase their coverage by broadening the sources of information. The case study on protecting minority investors analyzes the reforms that focus on the newest parts of the indicator. Reforms implemented in India and Switzerland are discussed in detail. The case study on paying taxes presents and analyzes the new data on postfiling processes. Finally, the case study on trading across borders discusses the importance of single windows and electronic systems for simplifying trade logistics and reducing corruption.

The two annexes present the data analysis for two topics, labor market regulation

and selling to the government. Selling to the government is a pilot indicator this year, covering 78 economies.

NOTES

- For 11 economies the data are also collected for the second largest business city (see table 12A.1 in the data notes).
- The correlation between the old part and the new part of the paying taxes indicator set is 0.92.
- 3. Amin 2010; Bruhn 2009.
- 4. OECD 2014a
- 5. World Bank Group 2015a.
- Klasen 1999; Duflo 2012.
- 7. Gonzales and others 2015
- Elborgh-Woytek and others 2013; Duflo 2012; Revenga and Shetty 2012; World Bank 2011.
- 9. Esteve-Volart 2000 and 2004.
- 10. Iqbal and others 2016.
- 11. OECD 2012.
- 12. Hallward-Driemeier and Hasan 2012.
- 13. Deininger and others 2010.
- 14. Ali and others 2014.
- 15. The European Union estimates that public procurement amounts to between 10 and 25% of GDP globally (see http://ec.europa.eu/trade/policy/accessing-markets/public-procurement/). The WTO estimates that public procurement represents between 10 and 15% of GDP (https://www.wto.org/english/tratop_e/gproc_e/gproc_e.htm).
- 16. World Bank 2016a.
- 17. World Bank 2016a.
- 18. Kraay 2015.
- 19. Aizenman and Jinjarak 2012.
- 20. Gonzales and others 2015.
- 21. Dollar and Gatti 1999; World Bank 2011.
- 22. Marimon and Quadrini 2008; Barseghyan 2008; Freund and Bolaky 2008.
- 23. Klapper and others 2006.



About Doing Business

he foundation of Doing Business is the notion that economic activity, particularly private sector development, benefits from clear and coherent rules: Rules that set out and clarify property rights and facilitate the resolution of disputes. And rules that enhance the predictability of economic interactions and provide contractual partners with essential protections against arbitrariness and abuse. Such rules are much more effective in shaping the incentives of economic agents in ways that promote growth and development where they are reasonably efficient in design, are transparent and accessible to those for whom they are intended and can be implemented at a reasonable cost. The quality of the rules also has a crucial bearing on how societies distribute the benefits and finance the costs of development strategies and policies.

Good rules are a key to social inclusion. Enabling growth—and ensuring that all people, regardless of income level, can participate in its benefits-requires an environment where new entrants with drive and good ideas can get started in business and where good firms can invest and expand. The role of government policy in the daily operations of domestic small and medium-size firms is a central focus of the Doing Business data. The objective is to encourage regulation that is designed to be efficient, accessible to all and simple to implement. Onerous regulation diverts the energies of entrepreneurs away from developing their businesses. But regulation that is efficient, transparent and implemented in

a simple way facilitates business expansion and innovation, and makes it easier for aspiring entrepreneurs to compete on an equal footing.

Doing Business measures aspects of business regulation for domestic firms through an objective lens. The focus of the project is on small and medium-size companies in the largest business city of an economy. Based on standardized case studies, Doing Business presents quantitative indicators on the regulations that apply to firms at different stages of their life cycle. The results for each economy can be compared with those for 189 other economies and over time.

FACTORS DOING BUSINESS MEASURES

Doing Business captures several important dimensions of the regulatory environment as it applies to local firms. It provides quantitative indicators on regulation for starting a business, dealing with construction permits, getting electricity, registering property, getting credit, protecting minority investors, paying taxes, trading across borders, enforcing contracts and resolving insolvency (table 2.1). Doing Business also measures features of labor market regulation. Although Doing Business does not present rankings of economies on the labor market regulation indicators or include the topic in the aggregate distance to frontier score or ranking on the ease of doing business, it does present the data for these indicators.

- Doing Business measures aspects of business regulation affecting domestic small and medium-size firms defined based on standardized case scenarios and located in the largest business city of each economy. In addition, for 11 economies a second city is covered.
- Doing Business covers 11 areas of business regulation across 190 economies. Ten of these areas—starting a business, dealing with construction permits, getting electricity, registering property, getting credit, protecting minority investors, paying taxes, trading across borders, enforcing contracts and resolving insolvency—are included in the distance to frontier score and ease of doing business ranking. Doing Business also measures features of labor market regulation, which is not included in these two measures.
- Doing Business relies on four main sources of information: the relevant laws and regulations, Doing Business respondents, the governments of the economies covered and the World Bank Group regional staff.
- More than 39,000 professionals in 190 economies have assisted in providing the data that inform the *Doing Business* indicators over the past 14 years.
- This year's report expands the paying taxes indicator set to cover postfiling processes—what happens after a firm pays taxes—such as tax refunds, tax audits and administrative tax appeals.
- Doing Business includes a gender dimension in four of the 11 indicator sets. Starting a business, registering property and enforcing contracts present a gender dimension for the first time this year. Labor market regulation already captured gender disaggregated data in last year's report.

TABLE 2.1 What <i>Doing Business</i> measures—11 areas of business regulation						
Indicator set	What is measured					
Starting a business	Procedures, time, cost and paid-in minimum capital to start a limited liability company					
Dealing with construction permits	Procedures, time and cost to complete all formalities to build a warehouse and the quality control and safety mechanisms in the construction permitting system					
Getting electricity	Procedures, time and cost to get connected to the electrical grid, the reliability of the electricity supply and the transparency of tariffs					
Registering property	Procedures, time and cost to transfer a property and the quality of the land administration system					
Getting credit	Movable collateral laws and credit information systems					
Protecting minority investors	Minority shareholders' rights in related-party transactions and in corporate governance					
Paying taxes	Payments, time and total tax rate for a firm to comply with all tax regulations as well as post-filing processes					
Trading across borders	Time and cost to export the product of comparative advantage an import auto parts					
Enforcing contracts	Time and cost to resolve a commercial dispute and the quality of judicial processes					
Resolving insolvency	Time, cost, outcome and recovery rate for a commercial insolvency and the strength of the legal framework for insolvency					
Labor market regulation	Flexibility in employment regulation and aspects of job quality					

How the indicators are selected

The choice of the 11 sets of *Doing Business* indicators has been guided by economic research and firm-level data, specifically data from the World Bank Enterprise Surveys.¹ These surveys provide data highlighting the main obstacles to business activity as reported by entrepreneurs in more than 130,000 firms in 139 economies. Access to finance and access to electricity, for example, are among the factors identified by the surveys as important to businesses—inspiring the design of the *Doing Business* indicators on getting credit and getting electricity.

The design of the *Doing Business* indicators has also been informed by theoretical insights gleaned from extensive research and the literature on the role of institutions in enabling economic development. In addition, the background papers developing the methodology for each of the *Doing Business* indicator sets have established the importance of the rules and regulations that *Doing Business* focuses on for such economic outcomes as trade volumes, foreign

direct investment, market capitalization in stock exchanges and private credit as a percentage of GDP.²

Some Doing Business indicators give a higher score for more regulation and better-functioning institutions (such as courts or credit bureaus). Higher scores are given for stricter disclosure requirements for related-party transactions, for example, in the area of protecting minority investors. Higher scores are also given for a simplified way of applying regulation that keeps compliance costs for firms low-such as by easing the burden of business start-up formalities with a one-stop shop or through a single online portal. Finally, Doing Business scores reward economies that apply a risk-based approach to regulation as a way to address social and environmental concerns—such as by imposing a greater regulatory burden on activities that pose a high risk to the population and a lesser one on lower-risk activities. Thus the economies that rank highest on the ease of doing business are not those where there is no regulation—but those where governments have

managed to create rules that facilitate interactions in the marketplace without needlessly hindering the development of the private sector.

The distance to frontier and ease of doing business ranking

To provide different perspectives on the data, Doing Business presents data both for individual indicators and for two aggregate measures: the distance to frontier score and the ease of doing business ranking. The distance to frontier score aids in assessing the absolute level of regulatory performance and how it improves over time. This measure shows the distance of each economy to the "frontier," which represents the best performance observed on each of the indicators across all economies in the Doing Business sample since 2005 or the third year in which data were collected for the indicator. The frontier is set at the highest possible value for indicators calculated as scores, such as the strength of legal rights index or the quality of land administration index. This underscores the gap between a particular economy's performance and the best performance at any point in time and to assess the absolute change in the economy's regulatory environment over time as measured by Doing Business. The distance to frontier is first computed for each topic and then averaged across all topics to compute the aggregate distance to frontier score. The ranking on the ease of doing business complements the distance to frontier score by providing information about an economy's performance in business regulation relative to the performance of other economies as measured by Doing Business.

Doing Business uses a simple averaging approach for weighting component indicators, calculating rankings and determining the distance to frontier score.³ Each topic covered by *Doing Business* relates to a different aspect of the business regulatory environment. The distance to frontier scores and rankings of each economy vary, often

considerably, across topics, indicating that a strong performance by an economy in one area of regulation can coexist with weak performance in another (figure 2.1). One way to assess the variability of an economy's regulatory performance is to look at its distance to frontier scores across topics (see the country tables). Morocco, for example, has an overall distance to frontier score of 67.50, meaning that it is two-thirds of the way from the worst to the best performance. Its distance to frontier score is 92.34 for starting a business, 83.51 for paying taxes and 81.12 for trading across borders. At the same time, it has a distance to frontier score of 33.89 for resolving insolvency, 45 for getting credit and 53.33 for protecting minority investors.

FACTORS DOING BUSINESS DOES NOT MEASURE

Many important policy areas are not covered by *Doing Business*; even within the areas it covers its scope is narrow (table 2.2). *Doing Business* does not measure the full range of factors, policies and institutions that affect the quality of an economy's business environment or its national competitiveness. It does

TABLE 2.2 What *Doing Business* does not cover

Examples of areas not covered

Macroeconomic stability

Development of the financial system

Quality of the labor force

Incidence of bribery and corruption

Market size

Lack of security

Examples of aspects not included within the areas covered

In paying taxes, personal income tax rates

In getting credit, the monetary policy stance and the associated ease or tightness of credit conditions for firms

In trading across borders, export or import tariffs and subsidies

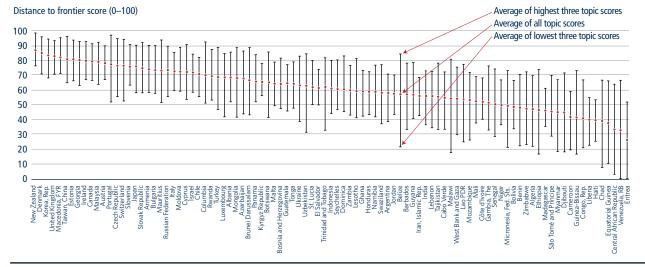
In resolving insolvency, personal bankruptcy rules

not, for example, capture aspects of macroeconomic stability, development of the financial system, market size, the incidence of bribery and corruption or the quality of the labor force.

The focus is deliberately narrow even within the relatively small set of indicators included in *Doing Business*. The time and cost required for the logistical process of exporting and importing goods is captured in the trading across borders indicators, for example, but they do

not measure the cost of tariffs or of international transport. *Doing Business* provides a narrow perspective on the infrastructure challenges that firms face, particularly in the developing world, through these indicators. It does not address the extent to which inadequate roads, rail, ports and communications may add to firms' costs and undermine competitiveness (except to the extent that the trading across borders indicators indirectly measure the quality of ports and border connections). Similar to the





Source: Doing Business database.

Note: The distance to frontier scores reflected are those for the 10 Doing Business topics included in this year's aggregate distance to frontier score. The figure is illustrative only; it does not include all 190 economies covered by this year's report. See the country tables for the distance to frontier scores for each Doing Business topic for all economies.

indicators on trading across borders, all aspects of commercial legislation are not covered by those on starting a business or protecting minority investors. And while *Doing Business* measures only a few aspects within each area that it covers, business regulation reforms should not focus only on these aspects, because those that it does not measure are also important.

Doing Business does not attempt to quantify all costs and benefits of a particular law or regulation to society as a whole. The paying taxes indicators measure the total tax rate, which, in isolation, is a cost to businesses. However, the indicators do not measure—nor are they intended to measure—the benefits of the social and economic programs funded with tax revenues. Measuring the quality and efficiency of business regulation provides only one input into the debate on the regulatory burden associated with achieving regulatory objectives, which can differ across economies. Doing Business provides a starting point for this discussion and should be used in conjunction with other data sources.

ADVANTAGES AND LIMITATIONS OF THE METHODOLOGY

The *Doing Business* methodology is designed to be an easily replicable way to benchmark specific aspects of business regulation. Its advantages and limitations should be understood when using the data (table 2.3).

Ensuring comparability of the data across a global set of economies is a central consideration for the *Doing Business* indicators, which are developed around standardized case scenarios with specific assumptions. One such assumption is the location of a standardized business—the subject of the *Doing Business* case study—in the largest business city of the economy. The reality is that business regulations and their enforcement may differ

TABLE 2.3 Advantages and limitations of the <i>Doing Business</i> methodology								
Feature	Advantages	Limitations						
Use of standardized case scenarios	Makes data comparable across economies and methodology transparent, using case scenarios that are common globally	Reduces scope of data; only regulatory reforms in areas measured can be systematically tracked; the case scenarios may not be the most common in a particular economy						
Focus on largest business city ^a	Makes data collection manageable (cost-effective) and data comparable	Reduces representativeness of data for an economy if there are significant differences across locations						
Focus on domestic and formal sector	Keeps attention on formal sector— where regulations are relevant and firms are most productive	Unable to reflect reality for informal sector—important where that is large—or for foreign firms facing a different set of constraints						
Reliance on expert respondents	Ensures that data reflect knowledge of those with most experience in conducting types of transactions measured	Indicators less able to capture variation in experiences among entrepreneurs						
Focus on the law	Makes indicators "actionable"— because the law is what policy makers can change	Where systematic compliance with the law is lacking, regulatory changes will not achieve full results desired						

Source: Doing Business database.

a. In economies with a population of more than 100 million as of 2013, *Doing Business* covers business regulation in both the largest and second largest business city.

within a country, particularly in federal states and large economies. But gathering data for every relevant jurisdiction in each of the 190 economies covered by *Doing Business* is infeasible. Nevertheless, where policy makers are interested in generating data at the local level, beyond the largest business city, *Doing Business* has complemented its global indicators with subnational studies (box 2.1). Coverage was extended to the second largest business city in economies with a population of more than 100 million (as of 2013) in *Doing Business 2015*.

Doing Business recognizes the limitations of the standardized case scenarios and assumptions. But while such assumptions come at the expense of generality, they also help to ensure the comparability of data. Some Doing Business topics are complex, and so it is important that the standardized cases are defined carefully. For example, the standardized case scenario usually involves a limited liability company or its legal equivalent. There are two reasons for this assumption. First, private, limited liability companies are the most prevalent business form (for firms with more than one owner) in many economies around the world. Second, this choice reflects the focus of *Doing Business* on expanding opportunities for entrepreneurship: investors are encouraged to venture into business when potential losses are limited to their capital participation.

Another assumption underlying the Doing Business indicators is that entrepreneurs have knowledge of and comply with applicable regulations. In practice, entrepreneurs may not be aware of what needs to be done or how to comply with regulations and may lose considerable time trying to find out. Alternatively, they may intentionally avoid compliance—by not registering for social security, for example. Firms may opt for bribery and other informal arrangements intended to bypass the rules where regulation is particularly onerous—an aspect that helps explain differences between the de jure data provided by Doing Business and the de facto insights offered by the World Bank Enterprise Surveys.⁴ Levels of informality tend to be higher in economies with particularly burdensome regulation. Compared with their formal sector counterparts, firms in the informal sector typically grow more slowly, have poorer access to credit and employ fewer

BOX 2.1 Comparing regulation at the local level: subnational Doing Business studies

Subnational *Doing Business* studies, which are undertaken at the request of governments, expand the *Doing Business* analysis beyond an economy's largest business city. They measure variation in regulations or in the implementation of national laws across locations within an economy (as in Poland) or a region (as in South East Europe).

Data collected by subnational studies over the past three years show that there can be substantial variation within an economy (see figure). In Mexico, for example, in 2016 registering a property transfer took as few as 9 days in Puebla and as many as 78 in Oaxaca. Indeed, within the same economy one can find locations that perform as well as economies ranking in the top 20 on the ease of registering property and locations that perform as poorly as economies ranking in the bottom 40 on that indicator.

Different locations, different regulatory processes, same economy



Source: Subnational Doing Business database.

Note: The average time shown for each economy is based on all locations covered by the data: 11 cities in Kenya in 2016, 32 states in Mexico in 2016, 18 cities in Poland in 2015, 9 cities in South Africa in 2015 and 19 cities in Spain in 2015.

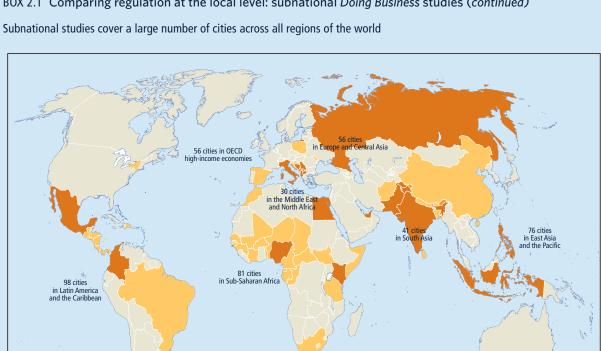
While subnational *Doing Business* studies generate disaggregated data on business regulation, they go beyond a data collection exercise. They have been shown to be strong motivators for regulatory reform at the local level:

- Results can be benchmarked both locally and globally because the data produced are comparable across locations within the economy and internationally. Comparing locations within the same economy—which share the same legal and regulatory framework—can be revealing: local officials struggle to explain why doing business is more challenging in their jurisdiction than in a neighboring one.
- Highlighting good practices that exist in some locations but not others within an economy helps policy makers recognize
 the potential for replicating these good practices. This can yield discussions about regulatory reform across different levels
 of government, providing opportunities for local governments and agencies to learn from one another and resulting in local
 ownership and capacity building.

Since 2005 subnational reports have covered 438 locations in 65 economies (see map). Seventeen economies—including the Arab Republic of Egypt, Mexico, Nigeria, the Philippines, and the Russian Federation—have undertaken two or more rounds of subnational data collection to measure progress over time. This year subnational studies were completed in Kenya, Mexico and the United Arab Emirates. Ongoing studies include those in Afghanistan (5 cities), Colombia (32 cities), three EU member states (22 cities in Bulgaria, Hungary and Romania) and Kazakhstan (8 cities).

Subnational reports are available on the Doing Business website at http://www.doingbusiness.org/subnational.

(continued)



ECONOMIES WITH ONE SUBNATIONAL OR REGIONAL STUDY ECONOMIES WITH MORE THAN ONE SUBNATIONAL OR REGIONAL STUDY

BOX 2.1 Comparing regulation at the local level: subnational Doing Business studies (continued)

Source: Subnational Doing Business database.

workers—and these workers remain outside the protections of labor law and, more generally, other legal protections embedded in the law.5 Firms in the informal sector are also less likely to pay taxes. Doing Business measures one set of factors that help explain the occurrence of informality and give policy makers insights into potential areas of regulatory reform.

DATA COLLECTION IN PRACTICE

The Doing Business data are based on a detailed reading of domestic laws and regulations as well as administrative requirements. The report covers 190 economies—including some of the smallest and poorest economies, for

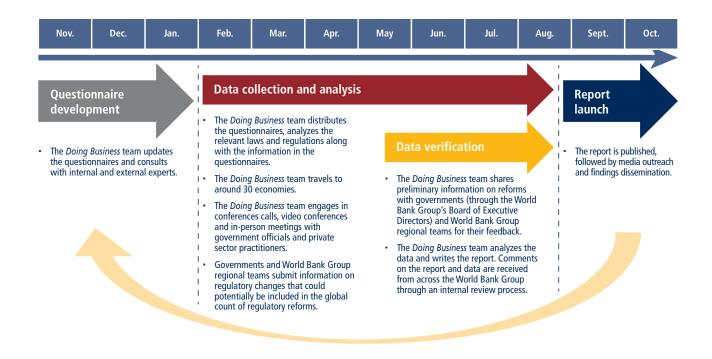
which little or no data are available from other sources. The data are collected through several rounds of communication with expert respondents (both private sector practitioners and government officials), through responses to questionnaires, conference calls, written correspondence and visits by the team. Doing Business relies on four main sources of information: the relevant laws and regulations, Doing Business respondents, the governments of the economies covered and the World Bank Group regional staff (figure 2.2). For a detailed explanation of the Doing Business methodology, see the data notes.

Relevant laws and regulations

The Doing Business indicators are based mostly on laws and regulations: around 60% of the data embedded in the Doing

Business indicators are based on a reading of the law. In addition to filling out questionnaires, Doing Business respondents submit references to the relevant laws, regulations and fee schedules. The Doing Business team collects the texts of the relevant laws and regulations and checks the questionnaire responses for accuracy. The team will examine the civil procedure code, for example, to check the maximum number of adjournments in a commercial court dispute, and read the insolvency code to identify if the debtor can initiate liquidation or reorganization proceeding. These and other types of laws are available on the Doing Business law library website.⁶ Since the data collection process involves an annual update of an established database, having a very large sample of respondents is not strictly necessary. In principle, the role of the contributors

FIGURE 2.2 How *Doing Business* collects and verifies the data



is largely advisory—helping the *Doing Business* team to locate and understand the laws and regulations. There are quickly diminishing returns to an expanded pool of contributors. This notwithstanding, the number of contributors rose by 58% between 2010 and 2016.

Extensive consultations with multiple contributors are conducted by the team to minimize measurement error for the rest of the data. For some indicators—for example, those on dealing with construction permits, enforcing contracts and resolving insolvency—the time component and part of the cost component (where fee schedules are lacking) are based on actual practice rather than the law on the books. This introduces a degree of judgment by respondents on what actual practice looks like. When respondents disagree, the time indicators reported by Doing Business represent the median values of several responses given under the assumptions of the standardized case.

Doing Business respondents

More than 39,000 professionals in 190 economies have assisted in providing the data that inform the *Doing Business* indicators over the past 14 years. This year's report draws on the inputs of more than 12,500 professionals. Table 12.2 in the data notes lists the number of respondents for each indicator set. The *Doing Business* website shows the number of respondents for each economy and each indicator set.

Selected on the basis of their expertise in these areas, respondents are professionals who routinely administer or advise on the legal and regulatory requirements in the specific areas covered by *Doing Business*. Because of the focus on legal and regulatory arrangements, most of the respondents are legal professionals such as lawyers, judges or notaries. In addition, officials of the credit bureau or registry complete the credit information questionnaire. Accountants, architects, engineers, freight forwarders and other

professionals answer the questionnaires related to paying taxes, dealing with construction permits, trading across borders and getting electricity. Information that is incorporated into the indicators is also provided by certain public officials (such as registrars from the company or property registry).

The *Doing Business* approach is to work with legal practitioners or other professionals who regularly undertake the transactions involved. Following the standard methodological approach for time-and-motion studies, *Doing Business* breaks down each process or transaction, such as starting a business or registering a building, into separate steps to ensure a better estimate of time. The time estimate for each step is given by practitioners with significant and routine experience in the transaction.

There are two main reasons that Doing Business does not survey firms. The first relates to the frequency with which firms engage in the transactions captured by the indicators, which is generally low. For example, a firm goes through the start-up process once in its existence, while an incorporation lawyer may carry out 10 such transactions each month. The incorporation lawyers and other experts providing information to Doing Business are therefore better able to assess the process of starting a business than are individual firms. They also have access to current regulations and practices, while a firm may have faced a different set of rules when incorporating years before. The second reason is that the Doing Business questionnaires mostly gather legal information, which firms are unlikely to be fully familiar with. For example, few firms will know about all the many legal procedures involved in resolving a commercial dispute through the courts, even if they have gone through the process themselves. But a litigation lawyer should have little difficulty in providing the requested information on all the processes.

Governments and World Bank Group regional staff

After receiving the completed questionnaires from the Doing Business respondents, verifying the information against the law and conducting followup inquiries to ensure that all relevant information is captured, the *Doing Business* team shares the preliminary descriptions of regulatory reforms with governments (through the World Bank Group's Board of Executive Directors) and with regional staff of the World Bank Group. Through this process government authorities and World Bank Group staff working on most of the economies covered can alert the team about, for example, regulatory reforms not included by the respondents or additional achievements of regulatory reforms already captured in the database. The Doing Business team can then turn to the local private sector experts for further consultation and, as needed, corroboration. In addition, the team responds formally to the comments of governments or regional staff and provides explana ions of the scoring decisions.

Data adjustments

Information on data corrections is provided in the data notes and on the *Doing Business* website. A transparent complaint procedure allows anyone to challenge the data. From November 2015 to October 2016 the team received and responded to more than 240 queries on the data. If changes in data are confirmed, they are immediately reflected on the website.

USES OF THE DOING BUSINESS DATA

Doing Business was designed with two main types of users in mind: policy makers and researchers.9 It is a tool that governments can use to design sound business regulatory policies. Nevertheless, the Doing Business data are limited in scope and should be complemented with other sources of information. Doing Business focuses on a few specific rules relevant to the specific case studies analyzed. These rules and case studies are chosen to be illustrative of the business regulatory environment, but they are not a comprehensive description of that environment. By providing a unique data set that enables analysis aimed at better understanding the role of business regulation in economic development, Doing Business is also an important source of information for researchers.

Governments and policy makers

Doing Business offers policy makers a benchmarking tool useful in stimulating policy debate, both by exposing potential challenges and by identifying good practices and lessons learned. Despite the narrow focus of the indicators, the initial debate in an economy on the results they highlight typically turns into a deeper discussion on areas where business regulatory reform is needed, including areas well beyond those measured by Doing Business.

Many *Doing Business* indicators can be considered actionable. For example, governments can set the minimum

capital requirement for new firms, invest in company and property registries to increase their efficiency, or improve the efficiency of tax administration by adopting the latest technology to facilitate the preparation, filing and payment of taxes by the business community. And they can undertake court reforms to shorten delays in the enforcement of contracts. But some *Doing Business* indicators capture procedures, time and costs that involve private sector participants, such as lawyers, notaries, architects, electricians or freight forwarders. Governments may have little influence in the short run over the fees these professions charge, though much can be achieved by strengthening professional licensing regimes and preventing anticompetitive behavior. And governments have no control over the geographic location of their economy, a factor that can adversely affect businesses.

While many Doing Business indicators are actionable, this does not necessarily mean that they are all "action-worthy" in a particular context. Business regulatory reforms are only one element of a strategy aimed at improving competitiveness and establishing a solid foundation for sustainable economic growth. There are many other important goals to pursue-such as effective management of public finances, adequate attention to education and training, adoption of the latest technologies to boost economic productivity and the quality of public services, and appropriate regard for air and water quality to safeguard public health. Governments must decide what set of priorities best suits their needs. To say that governments should work toward a sensible set of rules for private sector activity (as embodied, for example, in the Doing Business indicators) does not suggest that doing so should come at the expense of other worthy policy goals.

Over the past decade governments have increasingly turned to *Doing Business* as a repository of actionable, objective data providing unique insights into

good practices worldwide as they have come to understand the importance of business regulation as a driving force of competitiveness. To ensure the coordination of efforts across agencies, economies such as Colombia, Malaysia and Russia have formed regulatory reform committees. These committees use the Doing Business indicators as one input to inform their programs for improving the business environment. More than 40 other economies have also formed such committees. In East Asia and the Pacific they include: Brunei Darussalam; Indonesia; the Republic of Korea; the Philippines; Taiwan, China; and Thailand. In the Middle East and North Africa: the Arab Republic of Egypt, Kuwait, Morocco, Saudi Arabia and the United Arab Emirates. In South Asia: India and Pakistan. In Europe and Central Asia: Albania, Croatia, Georgia, Kazakhstan, Kosovo, the Kyrgyz Republic, the former Yugoslav Republic of Macedonia, Moldova, Montenegro, Poland, Tajikistan, Ukraine and Uzbekistan. In Sub-Saharan Africa: the Democratic Republic of Congo, the Republic of Congo, Côte d'Ivoire, Burundi, Guinea, Kenya, Liberia, Malawi, Mali, Mauritius, Nigeria, Rwanda, Sierra Leone, Togo, Zambia and Zimbabwe. And in Latin America: Chile, Costa Rica, the Dominican Republic, Guatemala, Mexico, Panama and Peru. Governments have reported more than 2,900 regulatory reforms, 777 of which have been informed by *Doing Business* since 2003.¹⁰

Many economies share knowledge on the regulatory reform process related to the areas measured by *Doing Business*. Among the most common venues for this knowledge sharing are peer-to-peer learning events—workshops where officials from different governments across a region or even across the globe meet to discuss the challenges of regulatory reform and to share their experiences.

Think tanks and other research organizations

Doing Business data are widely used by think tanks and other research

organizations, both for the development of new indexes and to produce research papers.

Many research papers have shown the importance of business regulation and how it relates to different economic outcomes.11 One of the most cited theoretical mechanisms on how excessive business regulation affects economic performance and development is that it makes it too costly for firms to engage in the formal economy, causing them not to invest or to move to the informal economy. Recent studies have conducted extensive empirical testing of this proposition using Doing Business and other related indicators. According to one study, for example, a reform that simplified business registration in Mexican municipalities increased registration by 5% and wage employment by 2.2%—and, as a result of increased competition, reduced the income of incumbent businesses by 3%.¹² Business registration reforms in Mexico also resulted in 14.9% of informal business owners shifting to the formal economy.¹³

Considerable effort has been devoted to studying the link between government regulation of firm entry and employment growth. In Portugal business reforms resulted in a reduction of the time and cost needed for company formalization, increasing the number of business start-ups by 17% and creating 7 new jobs per 100,000 inhabitants per month. But although these start-ups were smaller and more likely to be female-owned than before the reform, they were also headed by less experienced and poorlyeducated entrepreneurs with lower sales per worker.14

In many economies companies engaged in international trade struggle with high trade costs arising from transport, logistics and regulations, impeding their competitiveness and preventing them from taking full advantage of their productive

capacity. With the availability of *Doing Business* indicators on trading across borders—which measure the time, procedural and monetary costs of exporting and importing—several empirical studies have assessed how trade costs affect the export and import performance of economies. A rich body of empirical research shows that efficient infrastructure and a healthy business environment are positively linked to export performance.¹⁵

Improving infrastructure efficiency and trade logistics bring documented benefits to an economy's balance of trade and individual traders but delays in transit time can reduce exports: a study analyzing the importance of trade logistics found that a 1-day increase in transit time reduces exports by an average of 7% in Sub-Saharan Africa.¹⁶ Another study found that a 1-day delay in transport time for landlocked economies and for timesensitive agricultural and manufacturing products has a particularly large negative impact, reducing trade by more than 1% for each day of delay. 17 Delays while clearing customs procedures also negatively impact a firm's ability to export, particularly when goods are destined for new clients.¹⁸ And in economies with flexible entry regulations, a 1% increase in trade is associated with an increase of more than 0.5% in income per capita, but has no positive income effects in economies with more rigid regulation.¹⁹ Research has also found that—although domestic buyers benefit from having goods of varying quality and price to choose from-import competition only results in minimal quality upgrading in OECD highincome economies with cumbersome regulation while it has no effect on quality upgrading in non-OECD economies with cumbersome regulation.²⁰ Therefore, the potential gains for consumers from import competition are reduced where regulations are cumbersome.

Doing Business measures aspects of business regulation affecting domestic firms. However, research shows that better business regulation—as measured by

Doing Business—is associated with higher levels of foreign direct investment.²¹ Furthermore, foreign direct investment can either impede or promote domestic investment depending on how business friendly entry regulations are in the host economy. In fact, foreign direct investment has been shown to crowd out domestic investment in economies with costly processes for starting a business.²² Another study showed that economies with higher international market integration have, on average, easier and simpler processes for starting a business.²³

Recent empirical work shows the importance of well-designed credit market regulations and well-functioning court systems for debt recovery. For example, a reform making bankruptcy laws more efficient significantly improved the recovery rate of viable firms in Colombia.²⁴ In a multi-economy study, the introduction of collateral registries for movable assets was shown to increase firms' access to finance by approximately 8%.25 In India the establishment of debt recovery tribunals reduced non-performing loans by 28% and lowered interest rates on larger loans, suggesting that faster processing of debt recovery cases cut the cost of credit.²⁶ An in-depth review of global bank flows revealed that firms in economies with better credit information sharing systems and higher branch penetration evade taxes to a lesser degree.²⁷ Strong shareholder rights have been found to lower financial frictions, especially for firms with large external finance relative to their capital stock (such as small firms or firms in distress).²⁸

There is also a large body of theoretical and empirical work investigating the distortionary effects of high tax rates and cumbersome tax codes and procedures. According to one study, business licensing among retail firms rose 13% after a tax reform in Brazil.²⁹ Another showed that a 10% reduction in tax complexity is comparable to a 1% reduction in effective corporate tax rates.³⁰

Labor market regulation—as measured by Doing Business—has been shown to have important implications for the labor market. According to one study, graduating from school during a time of adverse economic conditions has a persistent, harmful effect on workers' subsequent employment opportunities. The persistence of this negative effect is stronger in countries with stricter employment protection legislation.31 Rigid employment protection legislation can also have negative distributional consequences. A study on Chile, for example, found that the tightening of job security rules was associated with lower employment rates for youth, unskilled workers and women.32

Indexes

Doing Business identified 17 different data projects or indexes that use Doing Business as one of its sources of data.33 Most of these projects or institutions use indicator level data and not the aggregate ease of doing business ranking. Starting a business is the indicator set most widely used, followed by labor market regulation and paying taxes. These indexes typically combine Doing Business data with data from other sources to assess an economy along a particular aggregate dimension such as competitiveness or innovation. The Heritage Foundation's Index of Economic Freedom, for example, has used six Doing Business indicators to measure the degree of economic freedom in the world.34 Economies that score better in these six areas also tend to have a high degree of economic freedom.

Similarly, the World Economic Forum uses *Doing Business* data in its Global Competitiveness Index to demonstrate how competitiveness is a global driver of economic growth. The organization also uses *Doing Business* indicators in four other indexes that measure technological readiness, human capital development, travel and tourism sector competitiveness and trade facilitation. These publicly accessible sources expand the general business

environment data generated by *Doing Business* by incorporating it into the study of other important social and economic issues across economies and regions. They prove that, taken individually, *Doing Business* indicators remain a useful starting point for a rich body of analysis across different areas and dimensions in the research world.

Doing Business has contributed substantially to the debate on the importance of business regulation for economic development. By expanding the time series and the scope of the data with the recent methodology expansion, Doing Business hopes to continue being a key reference going forward.

NEW AREAS INCLUDED IN THIS YEAR'S REPORT

This year's *Doing Business* report includes data for one new economy, Somalia, expands the paying taxes indicators, includes gender dimensions in four indicator sets and adds a new annex on selling to the government.

For any new indicators or economies added to the distance to frontier score and the ease of doing business ranking, the data are presented for the last two consecutive years to ensure that there are at least two years of comparable data.

Paying taxes

The paying taxes indicator set is the last to be expanded as part of the methodology improvement process started three years ago that affects 9 of the 10 areas covered in the ease of doing business ranking. Only the starting a business indicators remain under the original methodology.

The paying taxes indicator set assesses the number of payments, time and total tax rate for a firm to comply with all tax regulations. This year's report adds a new indicator to include postfiling processes. Under postfiling processes,

Doing Business measures value added tax refund, corporate income tax audits and administrative tax appeals. Under value added tax refunds, Doing Business measures how long it takes to comply and to obtain back the value added tax paid on a capital purchase (including any value added tax audits associated with it). Under the corporate income tax audits, Doing Business focuses on the time it takes and the process to complete a tax audit when a firm mistakenly declares a lower tax liability than it should have. Doing Business also measures good practices in the tax appeals process, such as independence from the tax collecting agency, but those are not scored. In this year's report there is a case study dedicated to analyzing the results of this methodology expansion.

Adding gender components

This year's *Doing Business* report presents a gender dimension in four of the indicator sets: starting a business, registering property, enforcing contracts and labor market regulation. Three of these areas are included in the distance to frontier score and in the ease of doing business ranking, while the fourth—labor market regulation—is not.

Doing Business has traditionally assumed that the entrepreneurs or workers discussed in the case studies were men. This was incomplete by not reflecting correctly the Doing Business processes as applied to women—which in some economies may be different from the processes applied to men. Starting this year, Doing Business measures the starting a business process for two case scenarios: one where all entrepreneurs are men and one where all entrepreneurs are women. In economies where the processes are more onerous if the entrepreneur is a woman, Doing Business now counts the extra procedures applied to roughly half of the population that is female (for example, obtaining a husband's consent or gender-specific requirements for opening a personal bank account when starting a business). Within the registering property indicators, a gender component has been added to the quality of land administration index. This component measures women's ability to use, own, and transfer property according to the law. Finally, within the enforcing contracts indicator set, economies will be scored on having equal evidentiary weight of women's and men's testimony in court.

The labor market regulation indicators have included data on gender components for the past two years. These data include: whether nonpregnant and non-nursing women can work the same night hours as men; whether the law mandates equal remuneration for work of equal value; whether the law mandates non-discrimination based on gender in hiring; whether the law mandates paid or unpaid maternity leave; the minimum length of paid maternity leave; and whether employees on maternity leave receive 100% of wages.

Selling to the government

The analysis uses a new pilot indicator set, selling to the government, which measures public procurement regulation and is presented as an annex to this year's report. The procurement process is analyzed across five main areas: accessibility and transparency, bid security, payment delays, incentives for small and medium-size enterprises and complaints mechanisms. Accessibility and transparency covers whether information is accessible to prospective bidders and how that information can be accessed. The analysis on bid security discusses the amount that prospective bidders need to pay upfront in order to be considered in the bidding process and the form of the security deposit. For payment delays, the annex presents the time it takes for the firm to receive payment from the government after the contract is completed and the service has been delivered. The incentives for small and medium-size enterprises component measures whether economies have set up specific legal provisions or policies to promote fair access for small and medium-size firms to government contracts. And for the complaints mechanism component, the annex discusses the process to file a grievance regarding a public procurement project, including who can file a complaint, where to file a complaint and the independence of the review body and what remedies are granted.

NOTES

- Data from the World Bank Enterprise Surveys and Doing Business complement each other as two sides of the same coin. They both provide useful information on the business environment of an economy, but in significantly different ways. The scope of Doing Business is narrower than the Enterprise Surveys. However, by focusing on actionable indicators related to business regulation, Doing Business provides a clear roadmap for governments to improve. Doing Business uses standardized case scenarios while the Enterprise Surveys use representative samples. For more on the Enterprise Surveys and the differences between the Enterprise Surveys and Doing Business, see the website at http://www.enterprisesurveys.org.
- These papers are available on the *Doing* Business website at http://www.doingbusiness.org/methodology.
- 3. For getting credit, indicators are weighted proportionally, according to their contribution to the total score, with a weight of 60% assigned to the strength of legal rights index and 40% to the depth of credit information index. In this way each point included in these indexes has the same value independent of the component it belongs to. Indicators for all other topics are assigned equal weights. For more details, see the chapter on the distance to frontier and ease of doing business ranking.
- 4. Hallward-Driemeier and Pritchett 2015.
- 5. Schneider 2005; La Porta and Shleifer 2008.
- For the law library, see the website at http://www.doingbusiness.org/law-library.
- 7. The annual data collection exercise is an update of the database. The *Doing Business* team and the contributors examine the extent to which the regulatory framework has changed in ways relevant for the features captured by the indicators. The data collection process should therefore be seen as adding each year to an existing stock of knowledge reflected in the previous year's report, not as creating an entirely new data set.
- 8. While about 12,500 contributors provided data for this year's report, many of them completed a questionnaire for more than one *Doing Business* indicator set. Indeed, the total number of contributions received for this year's report is more than 15,700, which represents a true measure of the inputs

- received. The average number of contributions per indicator set and economy is more than seven. For more details, see http://www.doingbusiness.org/contributors/doing-business.
- 9. The focus of the *Doing Business* indicators remains the regulatory regime faced by domestic firms engaging in economic activity in the largest business city of an economy. *Doing Business* was not initially designed to inform decisions by foreign investors, though investors may in practice find the data useful as a proxy for the quality of the national investment climate. Analysis done in the World Bank Group's Global Indicators Group has shown that countries that have sensible rules for domestic economic activity also tend to have good rules for the activities of foreign subsidiaries engaged in the local economy.
- These are reforms for which Doing Business is aware that information provided by Doing Business was used in shaping the reform agenda.
- 11. The papers cited here are just a few examples of research done in the areas measured by *Doing Business*. Since 2003, when the *Doing Business* report was first published, 2,182 research articles discussing how regulation in the areas measured by *Doing Business* influences economic outcomes have been published in peer-reviewed academic journals. Another 6,296 working papers have been posted online.
- 12. Bruhn 2011.
- 13. Bruhn 2013.
- 14. Branstetter and others 2013.
- 15. Portugal-Perez and Wilson 2011.
- 16. Freund and Rocha 2011.
- 17. Djankov, Freund and Pham 2010.
- 18. Martincus, Carballo and Graziano 2015.
- 19. Freund and Bolaky 2008.
- 20. Amiti and Khandelwal 2011.
- 21. Corcoran and Gillanders 2015.
- 22. Munemo 2014.
- 23. Norbäck, Persson and Douhan 2014.
- 24. Giné and Love 2010.
- 25. Love, Martinez-Peria and Singh 2013.
- 26. Visaria 2009.
- 27. Beck, Lin and Ma 2014.
- 28. Claessens, Ueda and Yafeh 2014.
- 29. Monteiro and Assunção 2012.
- 30. Lawless 2013.
- 31. Kawaguchi and Murao 2014.
- 32. Montenegro and Pagés 2003.
- 33. The 17 indexes are: the Millennium Challenge Corporation's Open Data Catalog; the Heritage Foundation's Index of Economic Freedom (IEF); the World Economic Forum's Global Competitiveness Index (GCI), Networked Readiness Index (NRI, jointly with INSEAD), Human Capital Index (HCI), Enabling Trade Index (ETI) and Travel and Tourism Competitiveness Index (TTCI); INSEAD's Global Talent Competitiveness Index (GTCI) and Global Innovation Index (GII, jointly with Cornell University and the World Intellectual Property Organization); Fraser Institute's Economic Freedom of the World (EFW); KPMG's Change Readiness

- Index (CRI); Citi and Imperial College London's Digital Money Index; International Institute for Management Development's World Competitiveness Yearbook; DHL's Global Connectedness Index (GCI); PricewaterhouseCoopers' Paying Taxes 2016: The Global Picture; and Legatum Institute's Legatum Prosperity Index.
- 34. For more on the Heritage Foundation's Index of Economic Freedom, see the website at http://heritage.org/index.



Reforming the Business Environment in 2015/16

fficient business regulation leads to greater market entry, job creation, ■higher productivity and improved levels of overall economic development.¹ Even though the scope of the Doing Business indicators is limited by necessity, there is well-established evidence that moving from the lowest quartile of improvement in business regulation to the highest quartile is associated with significant increases in annual economic growth per capita.² A large body of literature indicates that the simplification of business entry regulation results in higher numbers of new businesses and an increased rate of employment.³ Research covering 172 economies in the period from 2006 to 2010 shows that each additional business regulatory reform is associated with an average increase of 0.15% in economic growth. Indeed, business regulatory reforms might have helped to mitigate the effects of the 2008 global financial crisis since economies that undertook more reforms experienced higher economic growth rates.4

Regulation is necessary to maintain efficient, safe and orderly societies. *Doing Business* focuses on the development of streamlined, necessary and competent regulatory practices that facilitate private sector development rather than create unnecessary bureaucratic obstacles and opportunities for rent seeking. *Doing Business* advocates adherence to established good practices like free access to information, transparency of fees and the use of online services. Since the publication of the first *Doing Business* report,

governments around the world have implemented over 2,900 reforms striving to align domestic business regulation with the good practices advocated by *Doing Business*. Many governments use *Doing Business* indicator sets to formulate and monitor their reform efforts. The Indian government, for example, has committed to improving its *Doing Business* ranking by steadily implementing reforms across all indicators (box 3.1).5

In Japan the government aims to improve the economy's Doing Business ranking from 19 (among 31 OECD high-income economies) to the top three. To achieve this goal, Haidar and Hoshi (2015) outlined 31 reform recommendations classified into six different categories depending on whether the reform was administrative or legal and on the level of potential political resistance.⁶ Proposed administrative changes with low political resistance include the electronic submission and processing of export and import documents, fast-track procedures for property transfers and the consolidation of bureaucratic processes at the Legal Affairs Office. Administrative changes with medium political resistance focus on the reduction of the number of procedures to obtain a construction permit, development of specialized commercial courts and expansion of case management systems. An administrative change that will most likely face high political resistance is the introduction of performance measures for judges due to the division of power between the legal system, the government and the business environment.7

- In the year ending June 1, 2016, 137
 economies implemented 283 total
 reforms across the different areas
 measured by *Doing Business*, an
 increase of over 20% from last year.
- Doing Business has recorded more than 2,900 regulatory reforms making it easier to do business since 2004.
- The economies showing the most notable improvement in performance on the *Doing Business* indicators in 2015/16 were Brunei Darussalam, Kazakhstan, Kenya, Belarus and Indonesia.
- Reforms inspired by Doing Business have been implemented by economies in all regions. But Europe and Central Asia continues to be the region with the highest share of economies implementing at least one reform—96% of economies in the region have implemented at least one business regulatory reform.
- Starting a business continues to be the most common reform area with 49 reforms, followed by paying taxes with 46.
- Increasingly, the competitiveness of cities is seen as an important driver of job creation and economic growth. By focusing on cities, subnational *Doing Business* studies contribute to the improvement of their competitiveness, providing information to policy makers on how to reform the business regulatory environment.

BOX 3.1 India has embarked on an ambitious reform path

The current government of India was elected in 2014 on a platform of increasing job creation, mostly through encouraging investment in the manufacturing sector. Soon after the elections policy makers realized that for this to occur substantial improvements would need to be made to the country's overall business regulatory environment. The *Doing Business* indicators have been employed as one of the main measures to monitor improvements in India's business climate. As a result of the election platform-driven reform agenda, over the past two years the *Doing Business* report has served as an effective tool to design and implement business regulatory reforms.

The data presented by the *Doing Business* indicators have led to a clear realization that India is in need of transformative reforms. The country has embarked on a fast-paced reform path, and the *Doing Business 2017* report acknowledges a number of substantial improvements. For example, India has achieved significant reductions in the time and cost to provide electricity connections to businesses. In 2015/16 the utility in Delhi streamlined the connection process for new commercial electricity connections by allowing consumers to obtain connections for up to 200 kilowatt capacity to low-tension networks. This reform led to the simplification of the commercial electricity connection process in two ways. First, it eliminated the need to purchase and install a distribution transformer and related connection materials, as the connection is now done directly to the distribution network, leading to a reduction in cost. Second, the time required to conduct external connection works by the utility has been greatly reduced due to the low-tension connection and there is no longer a need to install a distribution transformer. As a result, the time needed to connect to electricity was reduced from 138 days in 2013/14 to 45 days in 2015/16. And in the same period, the cost was reduced from 846% of income per capita to 187%.

Over the past three years, the utility in Delhi has substantially reduced the time and cost of obtaining an electricity connection



Source: Doing Business database.

Furthermore, India has made paying taxes easier by introducing an electronic system for paying employee state insurance contributions. In the area of trade, as of April 2016 the Customs Electronic Commerce Interchange Gateway portal allowed for the electronic filing (e-filing) of integrated customs declarations, bills of entry and shipping bills, reducing the time and cost for export and import documentary compliance. The portal also facilitates data and communication exchanges between applicants and customs, reducing the time for export and import border compliance. Additionally, an Integrated Risk Management System has become fully operational and ensured that all the consignments are selected based on the principles of risk management. Furthermore, the government of India adopted the Companies (Amendment) Act (No. 21) in May 2015. The amendments were published in the official gazette and immediately entered into force upon notification by the Ministry of Corporate Affairs. As a result, the minimum capital requirement for company incorporation was abolished and the requirement to obtain a certificate to commence business operations was eliminated. To improve court efficiency, the passage of the Commercial Courts, Commercial Divisions and Commercial Appellate Divisions Act of 2015 established effective mechanisms for addressing commercial cases. And in May 2016 the government of India enacted the Insolvency and Bankruptcy Code (IBC), which—when it comes into effect—will overhaul the 60-year-old framework for company liquidation and introduce new insolvency practices.

The experience of implementing reforms based on *Doing Business* data has demonstrated to the government the significance of establishing clear stakeholder feedback mechanisms to close the gaps between policy formulation and implementation. Finally, the government has also acknowledged the need to implement reforms across the country—not just in Mumbai and Delhi, which are the cities covered by *Doing Business*. Lawmakers have recommended the implementation of a large number of reforms across all states, going beyond the scope of *Doing Business*.

Regulatory reforms inspired by Doing Business have been implemented by economies in all regions. Rwanda, which ranks second in Africa in Doing Business 2017, is an example of an economy that used Doing Business as a guide to improve its business environment. From Doing Business 2005 to Doing Business 2017 Rwanda implemented a total of 47 reforms across all indicators. Rwanda is one of only 10 economies that have implemented reforms in all of the Doing Business indicators and every year since Doing Business 2006.8 These reforms are in line with Rwanda's Vision 2020 development strategy, which aims to transform Rwanda from a low-income economy to a lower-middle-income economy by raising income per capita from \$290 to \$1,240 by 2020.9

Doing Business is widely used by policy makers in Sub-Saharan Africa to advance their reform agendas. Some of these economies have established units dedicated to specific reform action plans targeting the Doing Business indicators. In Kenya, for example, the Ease of Doing Business Delivery Unit operates under the leadership of the Ministry of Industrialization and the Deputy President, meeting on average every two weeks to discuss progress on an established action plan. The meeting is chaired by either the Deputy President or the Minister of Industrialization, while several stakeholder agencies are responsible for implementing measures stated in the action plan.

In Burundi, the investment climate reform agenda is overseen by the Office of the Second Vice President. The dedicated Doing Business Intelligence Committee comprises several ministers and is supported by an executive secretariat, which assumes the day-to-day work and reform coordination as well as public-private dialogue and communication on current reforms. Nigeria's government, which came to power in 2015, has placed a strong emphasis on increasing the country's competitiveness. In early 2016

Nigeria established the Presidential Enabling Business Environment Council, which is chaired by the Vice President; the Federal Minister of Industry, Trade and Investment is the vice-chairman. The Council's main mandate is the supervision of the competitiveness and investment climate agenda at the federal and state levels, while the Enabling Business Environment Secretariat is charged with day-to-day reform implementation.

Similarly, the Prime Minister of Côte d'Ivoire is the champion of the investment climate reform agenda and chairs the National Interdepartmental Doing Business Committee. The prerogative of this committee, which includes public and private sector stakeholders, is to formulate the reform agenda and to ensure the high-level monitoring of its implementation. Its permanent secretariat assumes coordination and implementation of the established reform agenda. In Zimbabwe, the Office of the President and Cabinet oversees the Doing Business reform initiative using a Rapid Results Initiative approach. The Chief Secretary to the President and Cabinet is the strategic sponsor of the Initiative. Permanent Secretaries from more than 10 ministries are responsible for implementing measures outlined in the action plan for each of the Doing Business indicators.

Recently some reform efforts have advanced beyond the geographic boundaries of individual states. In 2015, 10 economies came together to form the Association of Southeast Asian Nations (ASEAN) Economic Community, a single market economy for goods, services, capital and labor, which—once it is realized—could result in a market larger than the European Union or North America. This year the 10 ASEAN economies implemented a total of 31 reforms across the Doing Business indicators—including six reforms in the area of paying taxes and six reforms in the area of getting credit. Malaysia, for example, introduced an online system for filing and paying goods and services tax and

strengthened credit reporting by beginning to provide consumer credit scores.

ASEAN can also learn from other Asia-Pacific Economic Cooperation (APEC) economies how to reform and create a uniform business environment. The APEC Ease of Doing Business (EoDB) initiative set a goal of an APEC-wide improvement of 25% by 2015 in five Doing Business indicators: starting a business, dealing with construction permits, getting credit, trading across borders and enforcing contracts. This goal—of making doing business faster, cheaper and easier—was endorsed by APEC leaders in 2009. By 2015 APEC economies reached an improvement of 12.7% and launched the EoDB Action Plan (2016-2018) to further this effort. The new target was an improvement of 10% by 2018 in the existing five priority areas using the baseline data of 2015.10 The main overarching objectives across the recommendations are simplifying and streamlining business processes, creating electronic platforms and establishing a single-interface service.

HIGHLIGHTS OF REFORMS MEASURED IN DOING BUSINESS IN 2015/16

The private sector is universally recognized as being a key driver of economic growth and development. Nearly 90% of employment, including formal and informal jobs, occurs within the private sector, which has an abundant potential that should be harnessed. 11 Governments in many economies work together with the private sector to create a thriving business environment. One way of doing this is through implementing effective business regulation that ensures that all actors have fair and equal opportunities to participate in a competitive market. More specifically, effective business regulation can encourage firm creation and growth and minimize market distortions or failures. Doing Business continues to capture dozens of reforms implemented through its 11 indicator sets.

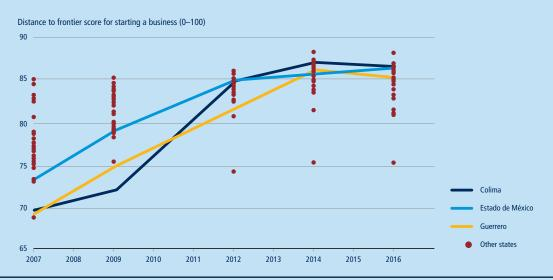
BOX 3.2 Subnational Doing Business studies in Mexico and Colombia: reforming through competition and collaboration

In 2005 Mexico requested that the World Bank expand the *Doing Business* benchmarks beyond Mexico City to assess the business regulatory environment across states, arguing that the capital city was not representative of Mexico as a whole. A decade later subnational *Doing Business* studies have been replicated across the globe, measuring 438 locations in 65 economies and recording 583 regulatory reforms. The strong demand for subnational *Doing Business* studies proves that comparisons among locations within the same economy and the sharing of good practices are strong drivers of reform.

By leveraging the methodology of *Doing Business* and combining it with a strong engagement strategy with local authorities, subnational *Doing Business* studies increase ownership of the reform agenda at all levels of government. The results from repeated benchmarking exercises in Colombia and Mexico—three and six rounds, respectively—and the growing commitment from government partners in these countries provide examples of how subnational *Doing Business* studies can be used as a public policy tool to identify local differences, guide reform efforts and track progress over time.

Over the course of the subnational series in Mexico, the number of states reforming has increased considerably. Greater buy-in from different government institutions has also expanded the range of reforms. The first two rounds recorded reforms in the majority of the states, but not all. However, soon after the first study, competition and collaboration spurred the reform momentum and, since 2012, all the 32 states have embarked on an active path to reform. States and municipalities began to expand their reform efforts to a larger number of areas. They did this by strengthening intragovernmental collaboration—between state, municipal and national authorities—and reaching out to the judiciary. With the support of the judiciary, Mexico introduced legal reforms to facilitate contract enforcement. Between 2012 and 2016 the Mexican states of Colima, Estado de México, Puebla, San Luis Potosí and Sinaloa reformed in all four areas measured by the project. Subnational *Doing Business* has recorded a total of 252 regulatory improvements across all states in Mexico to date.

In Mexico the top improvers started out as the worst performers



Source: Doing Business database.

Note: Among Mexican states Colima, Estado de México and Guerrero have made the most improvement on the starting a business indicator set since 2007.

In Colombia 100% of locations reformed after the first benchmark in 2008. The third round in 2012 covered 23 locations and recorded a total of 62 reforms across all indicators. Those locations that had initially ranked poorly—the large business centers such as Medellín, Bucaramanga and Cartagena—improved the most that year. The findings of the subnational studies spurred technical assistance programs implemented by the national government to support local reforms. The fourth round, in 2017, will expand the geographic coverage to measure all departments (states) in Colombia for the first time.

The findings of subnational *Doing Business* studies not only encourage competition but also inspire peer-to-peer learning initiatives by highlighting good practices in an economy. Peer-to-peer learning can be one of the most powerful drivers of reforms, particularly when good practices are replicated within the cities of the same economy. Cities with inefficient business regulation benefit the most from such practice, learning from a wealth of information available on national good practices. It is therefore not uncommon to see cities that performed poorly in a business regulatory area to show a steep improvement in the next round of measurement. (*continued*)

BOX 3.2 Subnational *Doing Business* studies in Mexico and Colombia: reforming through competition and collaboration *(continued)*

In Colombia the cities of Neiva and Cartagena stand out. Neiva, which ranked last in Colombia's subnational *Doing Business* study in 2008, established an "anti-red tape" committee, bringing together the municipality, chamber of commerce, business associations and representatives of national agencies, such as the police and the tax authority. This committee met every month to propose changes to the regulatory environment and monitor progress. As a result, Neiva launched a one-stop shop for business registration which connected the municipal and state governments, eliminating 11 procedures required to start a business and speeding up the process by five weeks.

After finishing near the bottom of the ranking on the ease of starting a business twice in a row, the Mayor of Cartagena put forward an ambitious plan to eliminate the bottlenecks identified by subnational *Doing Business*. In a joint effort between the city and the private sector, Cartagena was able to implement reforms that reduced the time to register a company by half and costs by over 60%. As a result, Cartagena rose from a ranking of 21 on the ease of starting a business in 2008 to a ranking of 6 in 2012.

Mexican states have also made marked improvements in their performance in the subnational *Doing Business* studies. In 2007 Colima, Estado de México and Guerrero were several of the states where it was most challenging to start a business. It took on average two months and 18% of income per capita for entrepreneurs to formally start their business. In 2016 it takes entrepreneurs in Colima, Estado de Mexico and Guerrero no more than two weeks to start a business and on average their costs have been reduced by half.

Competitive cities can be drivers of job creation and economic growth. By focusing on cities, the subnational *Doing Business* studies contribute to the improvement of their competitiveness, providing information to policy makers on how to reform the business regulatory environment. Ultimately, competitive cities can help eliminate extreme poverty and promote prosperity for all citizens.^a

a. Kilroy, Mukhim and Negri 2015.

In 2015/16, 137 economies implemented 283 reforms across different areas measured by Doing Business. The most reformed indicators this cycle are starting a business, paying taxes and getting credit. The region with the highest share of reforms across all topics is Europe and Central Asia, continuing a trend begun well over a decade ago (table 3.1). Indeed, 96% of economies in the region have implemented at least one business regulatory reform recorded by Doing Business 2017. Kazakhstan, Georgia and Belarus are regional leaders on the total count of reforms, implementing seven, five and four reforms, respectively.

In 2015/16, 29 economies implemented a net of at least three reforms improving their business regulatory systems or related institutions as measured by *Doing Business*. These 29 include economies from all income groups: low-income (seven economies), lower-middle-income (nine), upper-middle-income (eight) and high-income (five). Ten economies in

Sub-Saharan Africa made a net of at least three reforms making it easier to do business in 2015/16.

The 10 economies showing the most notable improvement in performance on

the *Doing Business* indicators in 2015/16 were Brunei Darussalam, Kazakhstan, Kenya, Belarus, Indonesia, Serbia, Georgia, Pakistan, the United Arab Emirates and Bahrain (table 3.2). These economies together implemented 48 business

TABLE 3.1 Economies in Europe and Central Asia have the highest share of reformers in 2015/16

Area of reform	Number of reforms in 2015/16	Region with the highest share of reformers in 2015/16
Starting a business	49	Middle East & North Africa
Dealing with construction permits	18	Europe & Central Asia
Getting electricity	21	Europe & Central Asia
Registering property	22	Europe & Central Asia
Getting credit	34	East Asia & Pacific
Protecting minority investors	19	Europe & Central Asia
Paying taxes	46	Europe & Central Asia
Trading across borders	32	South Asia
Enforcing contracts	18	Europe & Central Asia
Resolving insolvency	24	Sub-Saharan Africa

Source: Doing Business database.

Note: The labor market regulation indicators also recorded 21 regulatory changes in the Doing Business 2017 report. These changes are not included in the total reform count.

TABLE 3.2 The 10 economies improving the most across three or more areas measured by <i>Doing Business</i> in 2015/16												
				Reforms making it easier to do business								
Economy	Ease of doing business rank	Change in DTF score	Starting a business	Dealing with construction permits	Getting electricity	Registering property	Getting credit	Protecting minority investors	Paying taxes	Trading across borders	Enforcing contracts	Resolving insolvency
Brunei Darussalam	72	5.28			~		~	~	~		~	~
Kazakhstan	35	4.71	~	~	~			~		~	~	~
Kenya	92	3.52	~		~	~		~				~
Belarus	37	3.22			~	~	~	~				
Indonesia	91	2.95	~		~	~	~		~	~	~	
Serbia	47	2.59	~	~		~						
Georgia	16	2.45			~	~		~	~	~		
Pakistan	144	2.08				~	~			~		
United Arab Emirates	26	2.07	~	~	~	~		~				
Bahrain	63	2.05	~				~			~		

Note: Economies are selected on the basis of the number of reforms and ranked on how much their distance to frontier score improved. First, Doing Business selects the economies that implemented reforms making it easier to do business in 3 or more of the 10 areas included in this year's aggregate distance to frontier score. Regulatory changes making it more difficult to do business are subtracted from the number of those making it easier. Second, Doing Business ranks these economies on the increase in their distance to frontier score from the previous year. The improvement in their score is calculated not by using the data published in 2015 but by using comparable data that capture data revisions and methodology changes. The choice of the most improved economies is determined by the largest improvements in the distance to frontier score among those with at least three reforms.

regulatory reforms across all of the areas measured by *Doing Business*. Overall, the 10 top improvers implemented the most regulatory reforms in the areas of getting electricity and registering property—with seven reforms for each indicator set. These economies also actively reformed in the areas of starting a business and protecting minority investors, with six reforms in each area. Kazakhstan and Georgia joined the list of top improvers for the fourth time in the past 12 years.

Two economies from East Asia and the Pacific made it to the list of 10 top improvers. Brunei Darussalam made the biggest advance toward the regulatory frontier in 2015/16, thanks to six business regulatory reforms. Brunei Darussalam, for instance, increased the reliability of power supply by implementing an automatic energy management system to monitor outages and service restoration. To improve access to credit, it began distributing consumer data from utility companies. Brunei Darussalam also passed a new insolvency law, offering protections for secured creditors during an automatic

stay in reorganization proceedings. In addition, Brunei Darussalam strengthened minority investor protections by making it easier to sue directors in case of prejudicial related-party transactions and by allowing the rescission of related-party transactions that harm companies.

Indonesia made starting a business easier by abolishing the paid-in minimum capital requirement for small and medium-size enterprises and encouraging the use of an online system for name reservation. In Jakarta, a single form to obtain company registration certificates and trading licenses was also created. Getting electricity was made easier in Indonesia by reducing the time for contractors to perform external work thanks to an increase in the stock of electrical material supplied by the utility. In Surabaya, getting electricity was also made easier after the utility streamlined the process for new connection requests. In addition, Indonesia digitalized its cadastral records and launched a fully automated geographic information system, making it easier to register a property. Moreover, Indonesia established a modern collateral registry and introduced a dedicated procedure for small claims for commercial litigation. In the area of trading across borders, it improved the customs services and document submission functions of the Indonesia National Single Window. Finally, Indonesia made paying taxes easier by introducing an online system for filing tax returns and paying health contributions.

Economies in Europe and Central Asia continued to reform actively in 2015/16. Kazakhstan and Georgia increased the reliability of the electricity supply by starting to penalize utilities for having poor power outage indicators. Both economies also strengthened minority investor protections by increasing shareholder rights in major decisions, clarifying ownership and control structures and requiring greater corporate transparency. In the area of trading across borders, Kazakhstan made exporting less costly by eliminating two documents previously required for customs clearance; Georgia made import and export documentary compliance faster by improving its electronic document processing system. Belarus improved its business climate by establishing a one-stop shop at the electricity utility, launching an electronic geographic information system for property registration, providing consumer credit scores to banks and regulated financial institutions and by introducing remedies in cases where related-party transactions are harmful to the company. Owing to streamlined processes and time limits, Serbia reduced the time needed to start a business, obtain a building permit and transfer property.

Pakistan and Bahrain improved access to credit information by adopting new regulations that guarantee by law borrowers' rights to inspect their credit data. Trading across borders also became easier by improving infrastructure and streamlining procedures in Bahrain and introducing a new electronic platform for customs clearance in Pakistan. Among other reforms, the United Arab Emirates made dealing with construction permits easier by implementing risk-based inspections and streamlining the final joint inspection with the process of obtaining a completion certificate. The United Arab Emirates also reduced the time required to obtain a new electricity connection by implementing a new program with strict deadlines for reviewing applications, carrying out inspections and installing meters. Additionally, the United Arab Emirates introduced compensation for power outages.

Removing obstacles to start up a business

Studies have shown that removing excessive bureaucratic formalities in the start-up process has numerous benefits for both economies and entrepreneurs. Some of these gains include higher levels of firm formalization, economic growth and greater profits. ¹² Governments embark on various reform paths to improve business incorporation processes and encourage entrepreneurship. In 2015/16, 49 reforms were captured by the starting a business

indicator set, ranging from removing redundant processes required to operate formally to expanding the use of modern technology and creating or improving one-stop shops.

Onerous incorporation processes cost entrepreneurs time and money. During 2015/16 one-third of the reforms captured by the starting a business indicators involved streamlining the formalities for registering a business. The government of Sri Lanka, for example, waived the stamp duty on issued shares. Similarly, by repealing a requirement to have registration documents signed before a commission of oaths Ireland, Kenya and Uganda significantly reduced the time needed by entrepreneurs to start a business. All of these actions have significantly reduced the number of interactions between entrepreneurs and government officials, thereby lowering opportunities for rent-seeking.

Governments continue to improve their efficiency through the use of technology. In the past year, *Doing Business* data show that economies that implement online procedures see a reduction in the time taken to start a business (figure 3.1). In 2015/16, 20% of economies reforming company startup processes either introduced or improved online portals. The

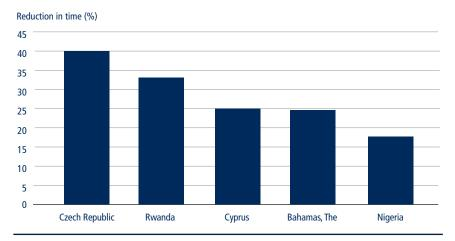
Nigerian Corporate Affairs Commission, for example, launched an online registration portal allowing companies to reserve their names electronically. Rwanda now has a fully functioning electronic portal that combines company registration, information on tax obligations and duties and value added tax registration—saving entrepreneurs an average of two days and eliminating two interactions with government officials.

Several economies also reformed their one-stop shops for business registration in 2015/16. Cyprus merged the process of registration for value added tax and corporate income tax. Likewise, Malta's companies register and inland revenue department merged their operations to allow the automatic generation of tax identification numbers. The Arab Republic of Egypt created a unit inside its one-stop shop to facilitate and streamline interactions between entrepreneurs and various governmental agencies. Egyptian entrepreneurs now have fewer direct interactions with regulatory agencies when completing both registration and postregistration procedures.

Streamlining the process of obtaining a building permit

The construction industry is a vital sector of an economy. It stimulates growth by

FIGURE 3.1 Economies implementing online procedures in 2015/16 have reduced the time needed to start a business



Source: Doing Business database.

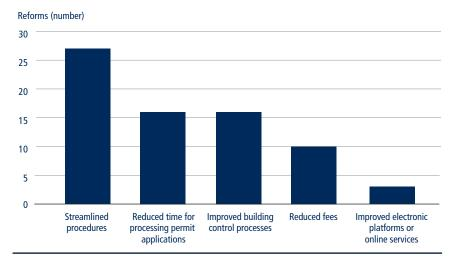
attracting sizeable investments and supporting supply chains, thereby generating employment and contributing to the process of capital formation.¹³ Research suggests that the construction industry is responsible for 6% of global GDP—or a 5% share of GDP in developed economies and an 8% share in developing economies.¹⁴ Over the past three years economies have mostly focused their construction-permitting reforms on streamlining procedures and improving coordination among the various agencies involved in the process. Other common areas of improvement included reducing the time and cost incurred by builders, followed by improving electronic platforms and building quality control processes (figure 3.2).

In the area of construction, five of 18 economies reduced the time it takes to obtain a building permit in 2015/16. Algeria and Cameroon, for example, enforced the processing time limits prescribed by law. Similarly, the Democratic Republic of Congo improved building quality controls and compliance with legal time limits to obtain a building permit. Zimbabwe streamlined the approval process for construction permits by improving interagency coordination between the Harare City Council and architectural agencies.

Five economies—Cameroon, Côte d'Ivoire, Madagascar, the Philippines and the United Arab Emirates—improved their performance on the building quality control index by increasing the transparency of building regulations. In the Philippines, for example, the Department of Building Official Services of Quezon City updated its website to list the required preapprovals needed to obtain a construction permit. With respect to cost reduction, both France and San Marino reduced the fees for obtaining a building permit.

Botswana's Gaborone City Council abolished a requirement to present a rates clearance certificate when applying for a building permit, thereby easing bureaucratic requirements. Poland eliminated a

FIGURE 3.2 Construction reforms have mostly focused on streamlining procedures over the past three years



Source: Doing Business database.

requirement to obtain technical conditions for utilities and clearance from the public roads administrator. Kazakhstan introduced a single window portal to streamline the approvals process to obtain a building permit. The Russian Federation abolished the requirement to obtain an approval to fence construction sites in St. Petersburg. Capitalizing on advancements in modern technology, Serbia made it mandatory to request a building permit online through the e-permit system. Likewise, Singapore enhanced its electronic one-stop shop, making the process of obtaining approvals from different authorities easier. Finally, Albania's Constitutional Court lifted a moratorium on issuing construction permits. As a result, the issuance of building permits has been resumed.

Making access to electricity more efficient and reliable

A reliable electricity supply—as well as an efficient connection process—is linked to better firm performance, especially in industries that require a steady supply of electricity.¹⁵ In fact, a reliable electricity supply is associated with higher firm production efficiency and higher levels of foreign direct investment.¹⁶ A more efficient connection process is associated with positive electricity sector outcomes, such as higher rates of electrification

and lower numbers of bribe payments.¹⁷ Economies can substantially improve their business environment by investing in the electricity sector.

One index included in the getting electricity indicator set is the quality of supply and transparency of tariffs index. In 2015/16, seven economies— Algeria, Brunei Darussalam, Bulgaria, Georgia, Kazakhstan, the Lao People's Democratic Republic and the United Arab Emirates—implemented reforms in this capacity. To improve the reliability of the power supply the utility in Bulgaria is now using an automatic energy management system, SCADA (Supervisory Control and Data Acquisition), to monitor power outages and to restore the service. And the utility in Algeria improved the level of transparency in the electricity sector by publishing electricity tariffs online.

Of the 21 reforms captured by the getting electricity indicators, 17 economies implemented reforms improving the efficiency of the electricity connection process. Such reforms included the streamlining of connection procedures, the reduction of connection fees and the creation of one-stop shops. Belarus, for example, established a one-stop shop at the utility that fulfills

Time to get electricity (days) 80 70 60 50 40 30 20 10 0 Receive site visit from Submit application to Kenya Customer pays estimate KPLC conducts external Power and Lighting Company (KPLC) and signs supply contract KPLC and await estimate connection works, meter and await site inspection (for DB2016)/ installation and electricity await quotation (for DB2017) starts flowing DB2016 DB2017

FIGURE 3.3 Kenya's reform led to a reduction in time and streamlined connection procedures

all utility connection-related services, including the design and construction of the distribution line. Kenya streamlined the process of getting electricity by introducing the use of a geographic information system that allows the utility to provide price quotes to customers without conducting a site visit. Moreover, all substations, transformers and meters are now mapped on the system which is also linked to well-documented cadastral maps. Customers simply submit all required documentation and wait for quotes to be directly prepared by the utility office (figure 3.3).

Recent amendments to the Construction Law of Poland eliminated the need for an excavation permit, which previously was required for the utility to extend low voltage grids and build medium voltage transformer stations. The utility is now able to carry out external connection works without having to wait for an excavation permit to be issued. As a result of this reform Poland decreased the total time needed to obtain an electricity connection by 11 days.

Improving the quality of land administration

Registered property rights are necessary to support investment, productivity

and growth.¹⁸ Evidence from economies around the world suggests that property owners with registered titles are more likely to invest¹⁹—and they have a higher likelihood of getting credit when using property as collateral. It is essential that governments have reliable, up-to-date information in cadasters and land registries to correctly assess and collect taxes. In 2015/16, 22 economies made it easier for businesses to register property by increasing the efficiency of property transfers and improving the quality of land administration. In 17 of these economies, reforms improved the reliability of infrastructure and the transparency of information of land administration systems (figure 3.4).

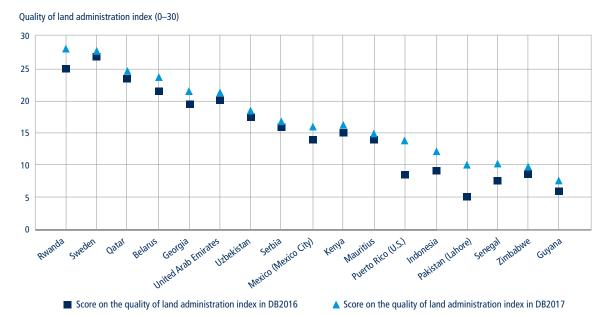
Among the 190 economies included in *Doing Business*, Rwanda made the largest improvement on the registering property indicators in 2015/16. The Rwanda Natural Resources Authority introduced a fast track procedure for commercial property transfers, and improved the transparency of the land registry by establishing a land administration services complaints mechanism and by publishing statistics on property transfers. Mexico—another significant improver—modernized its land management infrastructure. Over the past two years, the Mexico City government

acquired new information technology infrastructure which enabled it to digitize all recorded land titles and create an electronic database of land ownership.

Among all regions, Sub-Saharan Africa accounts for the largest number of reforms in 2015/16, a total of seven out of 22. Zambia, for example, decreased the property transfer tax. Senegal improved the transparency of information by publishing a list of all required documents, service standards and official fees needed to complete any type of property transaction. In Europe and Central Asia, four economies implemented changes pertinent to the registering property indicators. In 2015, Belarus introduced the new geographic information system which provides free access to information on land plot boundaries and technical information on geospatial location. Additionally, Serbia reduced the time required to transfer a property while Georgia increased coverage of all maps for privately held land plots in Tbilisi.

Indonesia implemented measures to digitize land plans and maps in both Jakarta and Surabaya. As a result of these efforts, the cadastral maps were made publicly available through an online portal. The new online platform provides open

FIGURE 3.4 Seventeen economies improved their score on the quality of land administration index in 2015/16



access to the geospatial information system, allowing clients to review and verify boundaries of land plots in Indonesia. Pakistan was the sole economy in South Asia to reform property transfers. Starting in 2007, the Punjab province of Pakistan launched the Land Records Management and Information Program to strengthen the capacity of land administration institutions in Lahore. During a five-year period, the project deployed an automated land records system and improved the quality of services provided by the land agency.

Strengthening access to credit

Nine economies—Armenia, Brunei Darussalam, The Gambia, Indonesia, the former Yugoslav Republic of Macedonia, Malawi, Nigeria, Papua New Guinea and Vanuatu—implemented reforms to strengthen access to credit by transforming and adopting new laws regarding secured transactions, including in some cases by creating an operational unified collateral registry. The parliament enacted a new law in Armenia which establishes a modern and unified collateral registry. Indonesia made registrations, amendments and cancellations at the collateral

registry available to the general public through an online portal, Fidusia Online. The Gambia introduced a new law which established a centralized, notice-based collateral registry, a reform that increased The Gambia's legal rights index score by 4 points. Furthermore, Malawi and Papua New Guinea introduced new secured transactions legislation and established modern unified collateral registries. Both registries are now fully operational, resulting in an improvement in the ability of small businesses to obtain credit as they can now use firm assets as collateral.

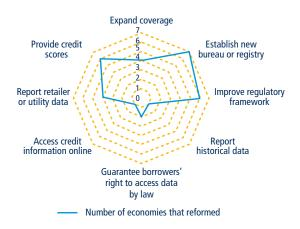
Twenty-seven economies implemented reforms improving their credit information systems in 2015/16 (figure 3.5). Guyana and Tanzania made the largest improvements by expanding borrower coverage. Tanzania's credit bureau, Creditinfo, expanded its borrower coverage from 4.97% to 6.48% of the adult population, aided in part by signing agreements with retailers and merchants to share credit data on their customers. Similarly, Creditinfo Guyana, which became operational in May 2015, expanded its borrower coverage from 2.40% to 16.40% of the adult population through obtaining

data from one microfinance institution, one trade creditor and one water utility company as well as from six private commercial banks.

Over the past *Doing Business* cycle, six economies established legal frameworks to improve the functioning of credit reporting markets, most of them in Sub-Saharan Africa. Mozambique, for example, enacted a new law that allows the establishment of a credit bureau. The national assemblies of Burkina Faso and Togo passed the Uniform Law,²⁰ providing the legal framework for the establishment, licensing, organization of activities and supervision of credit bureaus. This same law was previously adopted in Côte d'Ivoire, Mali, Niger and Senegal, where new credit bureaus became operational in February 2016.

Several other economies improved features of existing credit reporting systems. In six economies, credit bureaus and registries began offering credit scores to banks and other financial institutions to help them assess the creditworthiness of borrowers. In Thailand, for example, the National Credit Bureau started offering consumer and commercial credit scoring.

FIGURE 3.5 Main reform features in the area of getting credit—credit information



Note: The scale represents the number of economies with the particular reform feature.

Credit scores pool information across many creditors as well as some public information sources. Such scores offer lenders information that is otherwise unavailable to any individual creditor, including total exposure, number of outstanding loans and previous defaults. This, in turn, aids the decision making of lenders when assessing loan applications.

Brunei Darussalam, China, Tanzania and Tunisia expanded the scope of information collected and reported by credit reporting service providers by distributing data from retailers or utility companies. Economies also enacted reforms guaranteeing borrowers' rights to access and inspect their data. In Bahrain, for example, clients of a credit bureau have the right to obtain a free credit report once every 12 months, to add information to their credit report and to file a complaint or objection related to the accuracy or limitation of the information contained in their credit report. In Pakistan there is a legal obligation for a credit bureau to provide a borrower with a copy of a credit report.

Strengthening the rights of minority shareholders

Firm-level research on a sample of nearly 1,000 firms in the United States shows a robust negative association between restrictions on shareholder rights and the

market value of firms relative to the total value of their assets. The more shareholder rights are limited the more undervalued firms tend to be.²¹ Moreover, an analysis of controlled companies—where ownership is concentrated typically in the hands of the founding family—highlights that sound corporate governance should be comprised of two strategies: enhancing the rights of minority shareholders and moderating the powers of the controlling shareholder.²²

To comply with internationally-accepted good practices, in 2015/16 19 economies strengthened the rights of minority shareholders. Georgia enacted amendments to the Law on Securities Market and the Law on Entrepreneurs. These amendments directly address shareholders' rights with respect to preemptive rights, voting rights, ownership and control. As a result, Georgia's score increased from 6 to 7 on the extent of shareholder rights index and from 4 to 8 on the extent of ownership and control index.

Fiji, Morocco, Saudi Arabia and Vietnam introduced greater requirements for corporate transparency into their laws and regulations. Such laws promote detailed disclosure of primary employment, appointments and remuneration of directors, ensure detailed and advance

notice of general meetings of shareholders, oblige members of limited liability companies to meet at least once per year and allow shareholders to add items to the meeting agenda. These reforms resulted in an improvement in the scores of these four economies on the corporate transparency index.

Croatia, Kenya, Mauritania, Niger, Sri Lanka and Ukraine introduced legal changes focused on mitigating the potential prejudicial effect of conflicts of interest, particularly in the context of related-party transactions. Croatia, for example, now requires that directors disclose in detail to the management board and supervisory board of their company all relevant facts about the nature, relationship and existence of their conflicts of interest before considering any proposed resolution to enter into a major transaction. Likewise, in Ukraine, interested directors and interested shareholders are now excluded from the vote approving the transaction in which they have a conflict of interest. Lastly, Sri Lanka introduced a Code of Best Practices on Related Party Transactions in 2013, at first on a voluntary basis. Since January 2016 all companies listed on the Colombo Stock Exchange must comply with its requirements, which include board approval of such transactions and detailed disclosure by board members.

Enhancing electronic tax filing systems

Properly developed, effective taxation systems are crucial for a well-functioning society. In most economies taxes are the main source of federal, state and local government revenues that are needed to fund projects related to health care, education, public transport and unemployment benefits, among others. The corporate tax burden has a direct impact on investment and growth. And tax administration efficiency is as important to businesses as effective tax rates.²³ A low cost of tax compliance and efficient tax-related procedures are advantageous for firms. Overly complicated tax systems are

associated with high levels of tax evasion, large informal sectors, more corruption and less investment.²⁴ Tax compliance systems should be designed so as not to discourage businesses from participating in the formal economy. Modern tax administrations seek to optimize tax collections while minimizing administration costs and taxpayer compliance costs.

Of the 46 reforms captured by the paying taxes indicators, 26 economies either implemented new online systems for filing and paying taxes or improved the already existing online platforms in 2015 (figure 3.6). Italy, for example, introduced two improvements to its online system used by business taxpayers for filing labor taxes and mandatory contributions. Employers are now only required to enter personal information about employees once—at the beginning of employment and then it is carried forward automatically to future periods—and the payment process for labor taxes and mandatory contributions has been upgraded. The system now allows the previous period's payment request to be copied into the current one—it retains all relevant information such as taxpayer identification and the purpose and destination of the payment.

Singapore was one of the first economies to introduce an electronic system for public administration. In 1992 the Inland Revenue Authority of Singapore developed an integrated and computerized tax administration system, making internal processes more efficient by freeing staff from unproductive bureaucratic tasks. As a result, between 1992 and 2000 the time needed to issue tax assessments decreased from 12-18 months to 3-5 months.²⁵ Singapore continues to improve its tax compliance system even though it is among the best performers on the paying taxes indicators. In 2015 the online system underwent further upgrades, allowing for fewer delays in filing returns for corporate income tax and value added tax.

Other reforms were enacted to lower tax costs for businesses. Profit tax rates were reduced in nine economies while seven economies—Angola, Hungary, Italy, Jamaica, Jordan, Kosovo and Spain—either allowed more corporate expense deductions or higher fixed asset tax depreciation. The Dominican Republic decreased its corporate income tax rate while Jordan increased the depreciation rates for certain fixed assets. And eight economies abolished certain

taxes. Azerbaijan, for instance, abolished vehicle tax for residents.

Facilitating international trade through electronic solutions

Largely because of the progress made in tariff reduction over the last several decades, the focus of global trade policy and reforms has now shifted from trade tariffs to trade facilitation. A better logistics performance in the trade sector is strongly associated with trade growth, export diversification and economic growth.26 In 2013, World Trade Organization (WTO) member countries signed the Trade Facilitation Agreement (TFA) committing to implement border management policies that make it easier to export and import goods across borders. A recent study suggests that, if the TFA is fully implemented by all member countries, the time spent in customs would be reduced by an average of 1.6 days for imports and 2 days for exports. By the time of the TFA's full implementation the estimated global welfare gain is expected to be \$210 billion per year, with estimates ranging from \$16 to \$33 annually for each resident of WTO member countries.²⁷

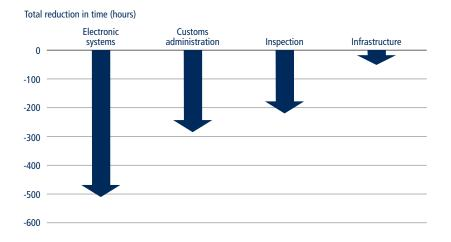
Among trade reformers, many economies made trading across borders easier by improving their existing electronic systems for both imports and exports, reducing the cost and time of documentary and border compliance (figure 3.7). Argentina, for example, introduced a new Import Monitoring System for products qualified for automatic licenses which is less restrictive and faster than the one previously used. Georgia reduced document processing times by enhancing its electronic document processing system as well as introducing an advanced electronic document submission option. The latter allows electronic registration of containers shipped by sea, eliminating the outdated process of manual registration of containers. Kosovo reduced the time and cost of documentary and border compliance for exporting by advancing its automated customs data management

FIGURE 3.6 Electronic systems for filing and paying taxes save compliance time worldwide



Source: Doing Business database.

FIGURE 3.7 Implementation of electronic systems had the most significant impact on time reduction among those economies reforming in trade in 2015/16



Note: The time reduction captures reforms that were implemented and had a positive impact on time for the trading across borders indicators from from June 2015 to June 2016. The reforms recorded during this period can be aggregated into four wide-ranging categories: electronic systems, customs administration, inspections and infrastructure.

system, streamlining customs clearance processes and implementing the Albania-Kosovo Transit Corridor.

Another common feature of trade reforms in 2015/16 is the introduction of—and for some economies, the advancement of—the ASYCUDA (Automated System for Customs Data) World system, an automated customs data management system that facilitates both export and import processes. In Afghanistan the customs department introduced a series of technical improvements to the online document processing system. Both Grenada and Jamaica made significant upgrades to their electronic platforms, resulting in a substantial decrease in the time required for international trade processes. Their systems allow for the electronic submission of customs declarations and supporting trade documents. As a result, customs brokers no longer need to go to several customs clearance officers or government agencies to validate documents. Kosovo, Nepal and St. Lucia also eliminated the use of paper documents by upgrading their ASYCUDA World systems, allowing for payments and submissions of export declarations to be done electronically.

Enhancing judicial efficiency

Efficient contract enforcement is essential to economic development and sustainable growth.28 Economies with an efficient judiciary in which courts can effectively enforce contractual obligations have more developed credit markets and a higher level of overall development.²⁹ A stronger judiciary is also associated with more rapid growth of small firms³⁰ and enhanced judicial system efficiency can improve the business climate, foster innovation, attract foreign direct investment and secure tax revenues.31 Conscious of the important role played by judicial efficiency, governments have been active in reforming different aspects measured by the Doing Business enforcing contracts indicators. Worldwide, revisions of alternative dispute resolution legislation and applicable civil procedure rules was the most common reform feature in 2015/16. However, none of the lowincome economies made reforms in this area (figure 3.8).

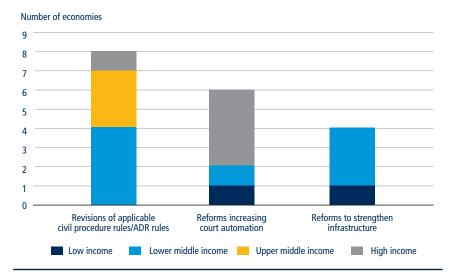
Low-income and middle-income economies, predominantly in Sub-Saharan Africa and East Asia, have focused their reform efforts on strengthening judicial infrastructure. Côte d'Ivoire and Indonesia, for

example, introduced dedicated simplified procedures for the resolution of small claims. Similarly, India and Niger strengthened their institutions by introducing dedicated venues to resolve commercial disputes. The presence of specialized commercial courts or divisions can make a significant difference in the effectiveness of a judiciary. Specialized courts can reduce the number of cases pending before main first-instance courts, leading to shorter resolution times within the main trial court. Commercial courts and divisions also tend to promote consistency in the application of the law, increasing predictability for court users.

Other economies, mainly high-income economies, have focused their reform efforts on attaining a higher level of court automation. Brunei Darussalam, Hungary, Norway and Spain have introduced an electronic system to file initial complaints with the competent court. Electronic filing streamlines and accelerates the process of commencing a lawsuit. Reducing in-person interactions with court officers also minimizes potential opportunities for corruption and results in speedier trials, better access to courts and more reliable service of process. These features also reduce the cost to enforce a contract—court users save in reproduction costs and courthouse visits while courts save in storage, archiving and court officers' costs.

Some economies have pushed their automation efforts even further by introducing sophisticated and comprehensive electronic case management systems. In January 2016, for example, Rwanda implemented the Integrated Electronic Case Management System, a web-based application that integrates five main institutions of the justice sector, throughout Kigali's courts.32 Among other features, the system allows for the automatic registration of lawsuits, electronic organization and scheduling of cases and automated claims processing. Rwandan authorities expect the system to result in considerable cost and time savings along with

FIGURE 3.8 Revisions of applicable civil procedure rules and ADR rules has been the most common reform feature in 2015/16



increased transparency and more reliable statistical data on court operations.

Many economies have concentrated their reform efforts on making complex revisions of their civil procedure laws. A third of reforms in 2015/16 entailed approvals of entirely new codes of civil procedure. Bolivia, Brazil, Ecuador, Kazakhstan, Niger and the Syrian Arab Republic are among the economies that implemented such reforms. Several economies, mainly in the Europe and Central Asia region, have approved changes to their mediation laws in an attempt to strengthen alternative dispute resolution mechanisms.

Promoting efficient bankruptcy regimes

Bankruptcy laws are strongly linked to collateral eligibility requirements, access of firms to loans and long-term debt and the level of firms' financing relative to their size.³³ When it comes to bankruptcy reforms, speeding up the resolution of debt disputes may improve the likelihood of timely repayment. Increasing the protection of creditors and their participation in bankruptcy proceedings may lower the cost of debt and lead to a higher aggregate credit level. Moreover, economies that introduce new reorganization mechanisms

may reduce failure rates among firms.³⁴ Efficient bankruptcy regimes with orderly procedures for the sale and distribution of assets can improve loan terms, leverage ratios and bank recovery rates.³⁵

Doing Business recorded 24 reforms in the area of resolving insolvency, mainly in Sub-Saharan African economies, in 2015/16. Substantial regulatory reform efforts have been undertaken by the 17 member states of the Organization for the Harmonization of Business Law in Africa, known by its French acronym OHADA. The organization adopted a revised Uniform Act Organizing Collective Proceedings for Wiping Off Debts in 2015, which introduced a simplified preventive settlement procedure for small companies and a new conciliation procedure for companies facing financial difficulties, encouraging an agreement between a debtor and main creditors. The OHADA Uniform Act also introduced provisions on cross-border insolvency that were implemented in all 17 OHADA member states. Similarly, Kenya adopted a new Insolvency Act which closely follows the insolvency framework of the United Kingdom. The new law introduced the mechanism of administration—a form of reorganization that allows insolvent companies to continue operating while negotiating a settlement with creditors.

Another region with active reformers in the area of insolvency is East Asia and the Pacific, where Brunei Darussalam. Thailand and Vanuatu made notable progress. Brunei Darussalam completely overhauled its insolvency framework. Prior to the reform, insolvency provisions for liquidation of corporate entities were included in the Companies Act and some rules were incorporated in the Bankruptcy Act, which applied to individuals. The latest reform created a designated legal act encompassing all provisions related to corporate insolvency and reflecting many modern good practices. Companies in Brunei Darussalam now have access to reorganization proceedings in the form of judicial management. Although the insolvency reform in Thailand was less comprehensive it represented a significant achievement in line with initiatives implemented in other economies in East Asia and the Pacific. Thailand expanded the application of its reorganization framework so that not only large companies—but also small and medium-size enterprises—can take advantage of this mechanism. This step is expected to provide relief to many viable companies which otherwise would be forced to cease operations.

Changing labor market regulation

Regulation is important to ensure efficient functioning of labor markets and adequate protection for workers. Studies have shown that labor market regulation can have an impact on aggregate job flows, productivity and informality.³⁶ The challenge for governments is to strike the right balance between flexibility of employment regulation and worker protection.³⁷ In 2015/16, 21 economies changed labor rules. Some made their labor regulation more flexible, others more stringent and in some economies the changes were in both directions. Most of the reforms were implemented in Sub-Saharan Africa and EU member states.

Nine economies changed regulation of fixed-term contracts. Norway amended the legislation to allow the use of fixedterm contracts for permanent tasks for a 12-month period. Angola permitted the use of fixed-term contracts for permanent tasks and extended their maximum duration to 120 months. Kazakhstan reformed the legislation to allow for two extensions of fixed-term contracts. By contrast, several economies made regulation of fixed-term contracts more rigid. In Zambia fixed-term contracts can no longer be used for permanent tasks. The Netherlands, Poland, Portugal and the United Arab Emirates reduced the maximum duration of fixed-term contracts and in Zimbabwe the maximum duration of fixed-term contracts was left to the discretion of the Employment Council.

Two economies introduced minimum wages in 2015/16. Myanmar established the first national minimum wage and São Tomé and Príncipe introduced the first minimum wage for the private sector. In addition, Mexico eliminated geographic differences related to minimum wages.

Several economies changed regulation of working hours. Cyprus and Hungary, for example, amended the legislation to allow stores to be open on Sundays. Kazakhstan reduced the premium for work on weekly holidays and Angola changed the premiums for overtime and night work as well as work on weekly holidays.

Moreover, seven economies changed the legislation governing redundancy rules and costs. In Kazakhstan, employers are no longer required to reassign an employee to a different position within the company before making the employee redundant. The Netherlands introduced severance pay for redundancy dismissals for employees with at least two years of continuous employment. Zimbabwe significantly reduced the severance package for redundancy dismissals, which was previously among the highest in the world. Angola and Myanmar increased severance pay requirements for

some workers and decreased for others, depending on the length of job tenure. The Comoros reduced the length of notice period and the amount of severance pay for redundancy dismissals and Saudi Arabia increased the notice period for redundancy dismissals.

Finally, in 2015/16 four economies reformed legislation in the area of job quality. The Democratic Republic of Congo enacted a law that prohibits gender discrimination in hiring and Liberia adopted a Decent Work Act that establishes equal remuneration for work of equal value. Cabo Verde introduced unemployment insurance while Brazil expanded eligibility for unemployment benefits.

- 23. For more on the World Bank Enterprise Surveys, see the website at http://www.enterprisesurveys.org.
- 24. Djankov and others 2010.
- 25. Bird and Oldman 2000.
- 26. Arvis and others 2010.
- 27. Hillberry and Zhang 2015.
- 28. Esposito, Lanau and Pompe 2014; Dakolias 1999; Ball and Kesan 2010; Klerman 2006; Dam 2006
- 29. Dam 2006.
- 30. Islam 2003.
- 31. Esposito, Lanau and Pompe 2014.
- 32. These include the Rwanda National Police, National Public Prosecution Authority, the judiciary, Civil Litigation, Rwanda Correctional Services, the bar association and all citizens who interface with justice institutions.
- 33. Araujo, Ferreira and Funchal 2012.
- 34. Klapper and Love 2011.
- 35. Cirmizi, Klapper and Uttamchandani 2010.
- 36. See World Bank 2012a; Martin and Scarpetta 2011; Loayza and others 2005.
- 37. World Bank 2012a.

NOTES

- Barseghyan 2008; Bruhn 2013; Dabla-Norris, Ho and Kyobe 2016; Deininger and others 2015; Haidar 2012; Kaplan, Piedra and Seira 2011; Monteiro and Assunção 2012.
- 2. Divanbeigi and Ramalho 2015.
- Bertrand and Kramarz 2002; Klapper and others 2006; Ciccone and Papaioannou 2007; Bjørnskov and Foss 2008; Dreher and Gassebner 2013.
- 4. Haidar 2012.
- 5. Mishra, Nair and Vishwanath 2016.
- 6. Haidar and Hoshi 2015.
- 7. Haidar and Hoshi 2015.
- 8. World Bank 2016b
- Rwanda, Ministry of Finance and Economic Planning 2000.
- 10. Asia-Pacific Economic Association 2015.
- 11. World Bank Group 2013.
- 12. Motta, Oviedo and Santini 2010; Klapper and Love 2011; Fritsch and Noseleit 2013.
- 13. Ozkan, Ozkan and Gunduz 2012.
- 14. World Economic Forum 2016; Lewis 2009.
- 15. Geginat and Ramalho 2015.
- 16. Abotsi (2016) finds that the number of power outages experienced in a typical month has a negative impact on the production efficiency of firms in Africa. He also finds that the number of power outages experienced in a typical month has a negative and significant impact on foreign ownership of firms in Africa.
- 17. Geginat and Ramalho 2015.
- 18. Deininger 2003.
- 19. Galiani and Schargrodsky 2009.
- The Uniform Law on the Regulation of Credit Information Bureaus (BICs) in the member states of the West African Economic and Monetary Union (UEMOA).
- 21. Cremers and Ferrell 2014.
- 22. Lan and Varottil 2015.

Feature	Economies	Some highlights	
Making it easier to start a business			
Simplified preregistration and registration formalities (publication, notarization, inspection, other requirements)	Barbados; Benin; Bolivia; Equatorial Guinea; Fiji; Hong Kong SAR, China; Ireland; Kenya; Myanmar; Niger; Papua New Guinea; Saudi Arabia; Sierra Leone; Sri Lanka; Thailand; Uganda; Vanuatu	Benin eliminated the need to notarize company bylaws. Equatorial Guinea made the process of starting a business easier by eliminating the need to obtain a copy of the business founders' criminal records. Ireland made starting a business easier by removing the requirement for a founder to swear before a commissioner of oaths when incorporating a company. Thailand made starting a business easier by creating a single window for registration payment.	
Abolished or reduced paid-in minimum capital requirement	Algeria; Angola; Bahrain; Bosnia and Herzegovina; Burkina Faso; Chad; Indonesia; Mali; Oman; Qatar	Mali reduced the cost of starting a business by reducing the paid-in minimum capital required to register a company. Oman made starting a business easier by removing the requirement to pay the minimum capital within three months of incorporation.	
Cut or simplified postregistration procedures (tax registration, social security registration, licensing)	Brazil; China; Colombia; Cyprus; Ecuador; Israel; Kazakhstan; Republic of Korea; Lao PDR; Madagascar; Malawi; Malta; Oman; Rwanda; Serbia; Turkey	Brazil made starting a business faster by implementing an online portal for business licenses in Rio de Janeiro. Lao People's Democratic Republic made starting a business faster by implementing simplified procedures for obtaining a license and registered company seal.	
Introduced or improved online procedures	The Bahamas; Cyprus; Czech Republic; Indonesia; Republic of Korea; Morocco; Nigeria; Rwanda; South Africa	The Bahamas made starting a business easier by allowing local limited liability companies to register online. Indonesia made starting a business easier by allowing the use of the online system for name reservation.	
Introduced or improved one-stop shop	Arab Republic of Egypt; Indonesia; Malta; Niger; Rwanda; United Arab Emirates	The Arab Republic of Egypt and Niger made starting a business easier by merging procedures at the one-stop shop.	
Making it easier to deal with constru	iction permits		
Reduced time for processing permit applications	Algeria; Cameroon; Democratic Republic of Congo; Iraq; Zimbabwe	Algeria enforced legal time limits to process building permit applications. Cameroon put in place a reception desk to check for the completeness of building permit applications upon submission to reduce processing times.	
Streamlined procedures	Albania; Botswana; Kazakhstan; Poland; Russian Federation; Serbia; Singapore; United Arab Emirates	Botswana abolished the requirement to submit a rates clearance certificate. Poland eliminated the requirements to obtain technical conditions for utilities, as well as the clearance from the administrator of the public road.	
Adopted new building regulations	Albania	Albania lifted the moratorium on issuing construction permits in June 2015.	
Improved building control process	Cameroon; Côte d'Ivoire; Madagascar; Philippines; United Arab Emirates	Côte d'Ivoire made procedural information concerning the process of obtaining a building permit openly accessible. The Philippines increased the transparency of building regulations by publishing the required pre-approvals to obtain a building permit.	
Reduced fees	France; San Marino	France adopted a fixed fee schedule for warehouses and slightly reduced the tariff per square meter for building fees. San Marino set a fixed fee for building permits.	
Introduced or improved one-stop shop	Serbia; Singapore	Serbia made it mandatory to request a building permit online through the e-permit system. Singapore improved its one-stop shop, CORENET (Construction and Real Estate Network) e-submission system.	
Making it easier to get electricity			
Improved regulation of connection processes and costs Belarus; Lithuania		Belarus made it cheaper to obtain a new electricity connection by setting fixed prices for connections to electric networks and revising the connection fee structure.	
Improved process efficiency	Albania; Azerbaijan; Belarus; Czech Republic; Dominican Republic; Hong Kong SAR, China; India; Indonesia; Iraq; Kazakhstan; Lithuania; Moldova; Poland; Portugal; United Arab Emirates	Lithuania introduced time limits for the utility to connect clients. The Dominican Republic made getting an electricity connection faster by enacting time limits for the utility to approve electrical connection plans. Portugal made getting an electricity connection faster by reducing the time required to approve electrical connection requests.	
Streamlined approval process	Brunei Darussalam; Hong Kong SAR, China; Kenya	Hong Kong SAR, China, streamlined the processes of reviewing applications as site inspections can now be conducted without involving the customer. Kenya introduced the use of a geographic information system which eliminated the need to conduct a site visit.	
Facilitated more reliable power supply and transparency of tariff information	Algeria; Brunei Darussalam; Bulgaria; Georgia; Kazakhstan; Lao PDR; United Arab Emirates	The utility in Lao PDR started fully recording the duration and frequency of outages to compute annual SAIDI and SAIFI. Algeria made getting electricity more transparent by publishing electricity tariffs on the websites of the utility and the energy regulator.	

Feature	Economies	Some highlights		
Making it easier to register property				
		Indonesia digitized its cadastral records and set up a geographic information system. In Pakistan the Punjab province launched the Land Records Management and Information Program in order to strengthen the capacity of land administration institutions in Lahore. In Puerto Rico (U.S.), the Registry of Immovable Property was digitized and the majority of land records became accessible in digital format.		
Increased transparency of information	Guyana; Kenya; Qatar; Senegal; Singapore; United Arab Emirates; Uzbekistan; Zimbabwe	Senegal made the list of documents, service standards and official fees to complete a property transaction available online and also updated the cadastral map. The United Arab Emirates published the list of service standards for any operation at the Dubai Land Department.		
Reduced taxes or fees	The Bahamas; Comoros; Zambia	The Bahamas decreased the property transfer tax from 10% to 2.5% of the property value. Zambia reduced the property transfer tax from 10% to 5% of the property value.		
Increased administrative efficiency	Morocco; Rwanda; Sweden	Sweden introduced a new administrative process for automatic registration of mortgages and renewal of ownership.		
Setting up effective time limits	Serbia	Serbia introduced effective time limits for the registration of property rights at the real estate cadaster.		
Increased geographic coverage	Georgia	Georgia reached full coverage of all maps for privately held land plots in the main business city.		
Strengthening legal rights of borrow	ers and lenders			
Created a unified and/or modern collateral registry for movable property Armenia; The Gambia; Indonesia; FYR Macedonia; Malawi; Nigeria; Papua New Guinea		Armenia strengthened access to credit by adopting a new law on secured transactions that establishes a modern and centralized collateral registry.		
Introduced a functional and secured transactions system	The Gambia; FYR Macedonia; Malawi; Papua New Guinea	The Gambia strengthened access to credit by adopting the Security Interests in Moveable Property Act. The new law on secured transactions implements a functional secured transactions system. The law regulates functional equivalents to loans secured with movable property, such as financial leases and sales with retention of title.		
Allowed for general description of assets that can be used as collateral	FYR Macedonia	The former Yugoslav Republic of Macedonia implemented new laws which allow for the general description of assets granted as collateral.		
Expanded range of movable assets that can be used as collateral	Papua New Guinea	Papua New Guinea introduced a new law that broadens the scope of assets which can be used as collateral to secure a loan.		
Granted absolute priority to secured creditors or allowed out-of-court enforcement	The Gambia; Papua New Guinea; Vanuatu	The Gambia introduced a new law that allows out-of-court enforcemen		
Granted exemptions to secured creditors from automatic stay in insolvency proceedings	Brunei Darussalam	Brunei Darussalam adopted a new insolvency law that contemplates protections for secured creditors during an automatic stay in reorganization proceedings.		
Improving the sharing of credit infor	mation			
Expanded scope of information collected and reported by credit bureau or registry	Brunei Darussalam; China; Tanzania; Tunisia	In Brunei Darussalam the credit registry began distributing data from two utility companies in its credit reports with information on their clients' payment histories.		
Improved regulatory framework for credit reporting	Armenia; Burkina Faso; Mozambique; Myanmar; Togo; Zimbabwe	Zimbabwe strengthened its credit reporting system by amending an act to allow for the establishment of a credit registry.		
Established a new credit bureau or registry	Côte d'Ivoire; Latvia; Mali; Malta; Niger; Senegal; Solomon Islands	Côte d'Ivoire, Mali, Niger and Senegal established a new credit bureau, Creditinfo VoLo, which banks can consult to assess the creditworthiness of consumer and commercial borrowers.		
Guaranteed by law borrowers' right to inspect data	Bahrain; Pakistan	Bahrain introduced amendments to the Central Bank of Bahrain a Financial Institutions Law guaranteeing borrowers' right to inspec their own data.		
Introduced bureau or registry credit scores as a value added service	Belarus; Cambodia; China; Malaysia; Morocco; Thailand	In Cambodia the credit bureau began offering credit scoring in June 2011 to facilitate the assessment of the repayment capacity of borrowers.		
Introduced online access to the credit information	Mauritania	Mauritania provided banks and financial institutions online acces the data of the credit registry.		
Expanded borrower coverage by credit bureau or registry	Guyana; Lesotho; Pakistan; Tanzania	Guyana expanded the number of borrowers listed by its credit bureau with information on their borrowing history from the past five years to more than 5% of the adult population.		

Feature	Economies	Some highlights	
Strengthening minority investor prot	rections		
Increased disclosure requirements for related-party transactions	Croatia; Kenya; Mauritania; Sri Lanka; Ukraine	Croatia amended its companies act to require that directors disclose detail all relevant facts about the nature, relationship and existence of their conflicts of interest in a proposed transaction.	
Enhanced access to information in shareholder actions	FYR Macedonia; Niger	Niger amended its civil procedure code and addressed the allocation of legal expenses at the conclusion of a civil action.	
Expanded shareholders' role in company management	Belarus; Arab Republic of Egypt; Fiji; Georgia; Kazakhstan; FYR Macedonia; Morocco; Saudi Arabia; Ukraine; United Arab Emirates; Uzbekistan; Vanuatu; Vietnam	Vanuatu's new companies act stipulates that the sale of 50% of the assets of a company must be approved by the shareholders and that changes to their rights must be approved by the affected shareholders.	
Increased director liability	Belarus; Brunei Darussalam; Kenya; Mauritania; Ukraine; Vietnam	Vietnam adopted a law that mandates that liable directors repay profits derived from a transaction in which they had a conflict of interest.	
Making it easier to pay taxes			
Introduced or enhanced electronic systems	Albania; Argentina; Brunei Darussalam; Cyprus; El Salvador; Georgia; India; Indonesia; Italy; Jamaica; Japan; Kosovo; Latvia; Malaysia; Moldova; Mongolia; Montenegro; Netherlands; Philippines; Portugal; Singapore; Spain; Tajikistan; Turkey; Uganda; Uruguay	Albania launched an upgraded online platform for filing corporate income tax, value added tax and labor contributions as of January 1, 2015. One consolidated online return for mandatory contributions and payroll taxes was integrated within the online system. The Philippines introduced online filing and payment of health contributions as of April 1, 2015.	
Reduced profit tax rate	Dominica; Dominican Republic; Guatemala; Peru; Portugal; San Marino; Senegal; Tajikistan; Uzbekistan	Portugal reduced the corporate income tax rate from 23% to 21% as of January 1, 2015. Senegal reduced the maximum corporate income tax collectable. San Marino allowed companies incorporated after January 1, 2014, to benefit from a 50% corporate income tax reduction for the first six years of activity.	
Reduced labor taxes and mandatory contributions	Japan (Osaka); Netherlands; New Zealand; Uzbekistan	The Netherlands reduced the rates for health insurance contribution, special unemployment contribution and unemployment insurance contribution as of January 1, 2015.	
Reduced taxes other than profit tax and labor taxes	Algeria; Angola; Argentina; Cyprus; Italy; Montenegro; Netherlands; Singapore; Slovak Republic; Spain; Tajikistan	Algeria reduced tax on professional activity from 2% to 1% of turnover as of July 1, 2015. Cyprus increased the discount rate immovable property tax from 15% to 20% in 2015.	
Merged or eliminated taxes other than profit tax	Azerbaijan; Bosnia and Herzegovina; Jamaica; Japan; New Zealand; Puerto Rico (U.S.); Singapore; Spain; Vietnam	Bosnia and Herzegovina abolished the tourist fee at the end of January 2015. Puerto Rico (U.S.) abolished the national gross receipt tax in 20	
Allowed for more deductible expenses or depreciation	Angola; Hungary; Italy; Jamaica; Jordan; Kosovo; Spain	Angola increased the tax deduction for bad debt provisions from 2% to 4%. Italy increased the rate of the notional interest deduction from 4% to 4.5% in 2015.	
Simplified tax compliance processes or decreased number of tax filings or payments	Algeria; Angola; Burundi; Georgia; Mauritania; Portugal; Senegal; Slovak Republic; Togo; Vietnam	Burundi introduced a new unique tax return and eliminated the personalized value added tax declaration form. Mauritania reduced the frequency of filing and payment of value added tax returns.	
Making it easier to trade across bord	ders		
Introduced or improved electronic submission and processing of documents for exports	Afghanistan; Azerbaijan; Georgia; Haiti; India; Indonesia; Islamic Republic of Iran; Jamaica; Jordan; Kosovo; Kuwait; Madagascar; Mauritania; Nepal; Oman; Pakistan; Paraguay; St. Lucia; Togo; Uganda; Vietnam	Georgia reduced export document processing time from 48 hours to 2 hours by improving its document processing system. Jamaica and Nepal reduced export documentary compliance time. Kosovo introduced electronic payments electronic submission of export declarations and reduced export documentary compliance time. Oman and Paraguay introduced a new online single window that decreased export border compliance time.	
Introduced or improved electronic submission and processing of documents for imports	Afghanistan; Argentina; Azerbaijan; Brazil; Georgia; Ghana; Grenada; Haiti; India; Indonesia; Islamic Republic of Iran; Jordan; Kosovo; Kuwait; Madagascar; Mauritania; Morocco; Nepal; Niger; Oman; Pakistan; Rwanda; St. Lucia; Togo; Vietnam	Argentina introduced a new Import Monitoring System, which reduced the time for import documentary compliance from 336 hours to 192 hours Ghana, Niger and Rwanda removed the pre-arrival assessment inspection for imports which reduced import documentary compliance time.	
Entered a customs union or signed a trade agreement with major trade partner for exports and imports	Kosovo; Kyrgyz Republic	The Kyrgyz Republic reduced time for exporting by 10 hours and the cost of exporting by \$85 by becoming a member of the Eurasian Economic Union. Albania and Kosovo launched an Albania-Kosovo Transit Corridor that decreased the export compliance time by 15 hours.	
Strengthened transport or port infrastructure for exports	Jordan	Infrastructure improvements in Jordan decreased border compliance time by 2.1 hours for exports.	
Strengthened transport or port infrastructure for imports	Bahrain; Haiti; Jordan	Bahrain, Jordan and Haiti improved infrastructure and streamlined procedures which decreased export border compliance.	
Reduced documentary burden for exports and imports	Antigua and Barbuda; Kazakhstan	Antigua and Barbuda removed the tax compliance certificate for import customs clearance, which decreased the time and costs for import documentation. Kazakhstan removed two documents required for customs clearance, which reduced the export documentary compliance time.	

Feature	Economies	Some highlights		
Making it easier to enforce contracts				
Expanded the alternative dispute		Armenia, Brazil and Moldova introduced laws regulating voluntary mediation and setting incentives for the parties to attempt mediation.		
or a dedicated procedure for		Côte d'Ivoire and Indonesia each introduced a fast-track procedure to be used for the resolution of small claims. Both allow litigants to represent themselves during this procedure.		
ntroduced or expanded specialized commercial court	India; Niger	India and Niger each introduced dedicated venues to resolve commercial disputes.		
ntroduced significant changes to he applicable civil procedure rules	Bolivia; Brazil; Ecuador; Greece; Kazakhstan; Niger; Syrian Arab Republic	Bolivia and Ecuador each introduced a new Code of Civil Procedure regulating pre-trial conference. Kazakhstan and Niger each added measures of case management to their new rules on civil procedure.		
ntroduced electronic filing	Brunei Darussalam; Hungary; Norway; Spain	Brunei Darussalam, Hungary, Norway and Spain introduced an electronic filing system for commercial cases, allowing attorneys to submit the initial summons online.		
Expanded court automation	Brunei Darussalam; Rwanda; Ukraine	Brunei Darussalam and Ukraine introduced a system allowing court users to pay court fees electronically. Rwanda introduced an electronic case management system for the use of judges and lawyers.		
Making it easier to resolve insolvenc	y			
ntroduced a new restructuring procedure	Benin; Brunei Darussalam; Burkina Faso; Cameroon; Central African Republic; Chad; Comoros; Democratic Republic of Congo; Republic of Congo; Côte d'Ivoire; Equatorial Guinea; Gabon; Guinea; Guinea-Bissau; Kenya; Mali; Niger; Poland; Senegal; Togo	Poland introduced new restructuring mechanisms and established a centralized restructuring and bankruptcy register.		
mproved the likelihood of successful reorganization	Brunei Darussalam; Kenya; Thailand	Brunei Darussalam made changes to its insolvency framework, including provisions authorizing post-commencement credit during insolvency proceedings and establishing rules for priority repayment o post-commencement creditors.		
Improved provisions on treatment of contracts during insolvency	Brunei Darussalam; Kenya; Vanuatu	Vanuatu allowed avoidance of undervalued transactions concluded prior to commencement of insolvency proceedings.		
Regulated the profession of nsolvency administrators	Brunei Darussalam; Kenya	Kenya updated its insolvency framework, including stricter requirements for qualifications of insolvency administrators.		
Strengthened creditors' rights	Kazakhstan; FYR Macedonia	Kazakhstan provided additional protections to creditors in the process of voting on the reorganization plan.		
Changing labor legislation				
Angola; Kazakhstan; Mexico; Myanmar; Netherlands; Norway; Poland; Portugal; São Tomé and Príncipe; United Arab Emirates; Zambia; Zimbabwe		Norway amended the legislation to allow the use of fixed-term contracts for permanent tasks. Myanmar introduced a national minimum wage and São Tomé and Príncipe introduced a minimum wage for the private sector.		
Amended regulation of working hours	Angola; Cyprus; France; Hungary; Kazakhstan; Liberia	Cyprus and Hungary changed the legislation to allow stores to be open on Sundays. Kazakhstan reduced the premium for work on weekly holidays.		
Changed redundancy rules and cost	Angola; Comoros; Kazakhstan; Myanmar; Netherlands; Saudi Arabia; Zimbabwe	Kazakhstan eliminated the requirement to reassign an employee to a different position before making the employee redundant. The Netherlands introduced severance pay for redundancy dismissals for employees with at least two years of continuous employment. Zimbabwe significantly reduced the severance package for redundancy dismissals.		
Reformed legislation regulating worker protection and social benefits Brazil; Cabo Verde; Democratic Republic of Congo; Liberia		The Democratic Republic of Congo enacted a law that prohibits gende discrimination in hiring. Liberia established equal remuneration for work of equal value. Cabo Verde introduced an unemployment insurance scheme.		

Note: Reforms affecting the labor market regulation indicators are included here but do not affect the ranking on the ease of doing business.

Doing Business 2017



Getting ElectricityFactors affecting the reliability of electricity supply

- The getting electricity indicators measure the reliability of electricity supply using data on the duration and frequency of power outages, among other metrics.
- A broad range of variables impact the reliability of electricity supply. These include the electricity generation adequacy, the condition of power system infrastructure, utility financial and operational performance and energy sector regulation.
- Evidence from four lower-middleincome economies with varying levels of reliability suggests that continuous investment in infrastructure is essential to ensure a reliable electricity supply.
- Indonesia implemented structural changes to its energy sector, increased investment in infrastructure and introduced regulatory initiatives to improve overall power reliability.
- Guatemala liberalized its energy sector and adopted different tariff strategies while maintaining incentives to enable cost recovery. These measures, coupled with the presence of an overarching regulatory body, fostered a high level of power reliability in Guatemala City.
- In the cases of Cameroon and Pakistan, inadequate end-user tariff levels and high transmission and distribution losses had an impact on the overall financial standing of utilities—and, in turn, on the reliability of supply.
- The experience of these economies suggests that utilities must ensure a healthy financial position so they can invest the necessary resources to increase the reliability of electricity supply.

ince 2011 Doing Business, through its getting electricity indicator set, has recorded the time, cost and number of procedures required for a small to medium-size business to legally connect a commercial warehouse to the electrical grid. Starting in 2015, the reliability of supply and the price of electricity have also been measured. Reliability is measured through quantitative data on the duration and frequency of power outages as well as through qualitative information, which includes—among other things—the mechanisms put in place by the utility for monitoring power outages. These measures are important because a reliable electricity supply is critical for enterprises to operate and grow. According to 2016 World Bank Enterprise Survey data, business owners in around 30% of developing economies perceive unreliable electricity services as a major obstacle to their activities. In Sub-Saharan Africa, where economies suffered an average of 690 hours of outages in 2015,1 the annual economic growth drag of a weak power infrastructure is estimated to be about two percentage points.2 In addition to negatively affecting business operations, an unreliable supply can compromise an economy's overall well-being. For example, Beirut residents cope with an average of three hours with no electricity every day. Residents in other areas of the country must endure 12 hours of daily power outages. The average Lebanese household must then resort to generator usage, spending \$1,300 on electricity each year-equivalent to almost 15% of income per capita.3

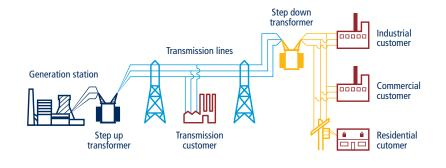
Minimizing the number and the duration of power outages is critical for societies at large. Although electricity is ultimately provided by a distribution utility (the "last step" in the supply chain), it is not the only entity responsible for providing a stable supply, as many other actors play an important role throughout the process of generation, transmission and distribution of electricity. This case study focuses lower-middle-income economies with varying levels of electricity supply reliability. By comparing different aspects of their energy sectors, this chapter highlights some key elements and actors that can drive, or prevent, a reliable electricity supply.4

FACTORS AFFECTING THE PROVISION OF ELECTRICITY

A power system consists of three main components: generation power plants, which use resources like hydropower, coal or renewables to produce electricity; the transmission network, consisting of a high voltage network (usually above 35 kilo-volts) used to transmit electricity from the generation station to the distribution network; and the distribution network, a low-to-medium-voltage network that is used to deliver electricity to customers (figure 4.1).

The reliability of electricity supply is determined by multiple interdependent factors. This case study focuses on four main areas which directly impact the power sector: electricity generation adequacy, power system infrastructure,

FIGURE 4.1 Doing Business measures the connection process at the level of distribution utilities



Source: U.S.-Canada Power System Outage Task Force 2004.

utility financial and operational performance, and energy sector regulation (figure 4.2).

Electricity generation is the basis of any power system, and generation adequacy is determined by the availability of resources as well as by their cost. If an economy has sufficient domestic energy resources and the necessary technological conditions, generation may be assured at a lower cost compared to economies that rely on imported fossil fuels. Additionally, energy self-reliance may ensure a higher reliability of supply as it reduces an economy's

vulnerability to supply shortages in the global commodity markets.

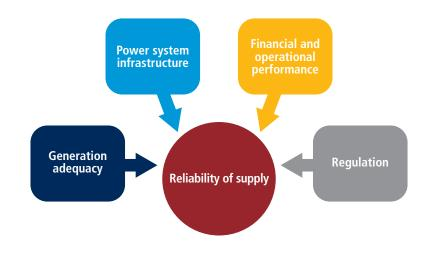
The upkeep and the technical condition of a power system's infrastructure directly affect its operation and, therefore, the duration and frequency of power cuts. Poor upkeep is further exacerbated when an economy faces exogenous shocks or inclement weather. In Zambia, for example, poorly maintained distribution lines coupled with insufficient rainfall due to the El Niño weather phenomenon resulted in electricity shortages in 2015—with Lusaka experiencing 137 hours of outages per customer. Such

power cuts undermine the economy; each minute of outage costs \$9,000 to the Zambian mining sector.⁵

The financial performance of a utility depends on its ability to generate sufficient revenue to cover the costs of providing electricity and to ensure the profitability of its operations. End-user tariffs are a central aspect of the sector's financial performance because the revenues of all market players in an energy system including the generation, transmission and distribution companies—come from electricity bills. In principle, tariffs take into account the costs involved in the operation of the power system. However, when tariffs do not allow for full cost recovery, insufficient revenues accrued by distribution utilities can create financial constraints across the power system. This may force cutbacks on maintenance spending and capital investments, resulting in increased production costs and a deterioration of power system reliability. In addition to tariff pricing, a utility's operational performance is crucial for the electricity sector as without proper attention to market factors, its ability to ensure electricity provision can be compromised. Ownership structure in the power sector varies greatly across economies, including purely public, private, or mixed partnership. Regardless of a utility's ownership type, having an efficient management structure is essential.

Finally, it is the role of the energy regulator to set the "rules of the game" for all players. Since the electricity market is often monopolistic, only an independent regulator is in a position to supervise the price of electricity and ensure consumer protection. In terms of electricity reliability, the regulator may set objectives regarding utilities' performance as well as deterrents to reduce the duration and frequency of outages. An example of a financial deterrent can be setting a threshold for the number and/or duration of power outages. In that case, when outages surpass a certain threshold, the regulator can impose penalties or allow for customers to

FIGURE 4.2 Various factors affect the reliability of electricity supply



receive compensation. *Doing Business* data reveal that low- and lower-middle-income economies using such financial deterrents had 53 power cuts on average in 2015, while economies in the same income group without financial deterrents to limit outages had three times more outages.

RELIABILITY ACROSS FOUR ECONOMIES

To assess the power reliability in different economies across the dimensions highlighted, this study looks at four lowermiddle-income economies. Guatemala and Indonesia are examples of economies that provide a reliable electricity supply in the main business cities, having registered low levels of outages in 2015, according to Doing Business data (table 4.1.). Cameroon and Pakistan, however, have outages on a regular basis and are examples of economies providing an unreliable supply for customers (table 4.2.).6 For the other aspects analyzed, the majority of the data are from 2014. In some cases, newer data were available but the same base year was chosen for cross-comparability purposes.

Reliable electricity supply Indonesia

From an energy perspective, Indonesia faces considerable challenges: it has the fourth largest population globally, a complex geography and falling oil reserves. Nevertheless, Indonesia has achieved a high level of electrification with 96% of the total population having access to electricity in 2012, up from 67% in 1990.7 Furthermore, the frequency and duration of power outages in Jakarta and Surabaya today are low compared to other economies in East Asia and the Pacific. System average interruption duration index (SAIFI) data suggest that a business in Jakarta only suffered two outages in 2015, almost nine times less than the regional average. As electricity outages and tariff levels are relatively low in Java,8 where over half of Indonesians live, it is then not surprising to observe that the World Bank Enterprise Surveys report that less than 1% of firms in Indonesia see electricity as their "biggest obstacle"—compared to almost 10% of firms worldwide. This reflects a well-performing power sector in Indonesia's largest municipalities, yet major investments had to be made to overcome several challenges.

In the 1990s, power outages were a common occurrence in Jakarta. Rising electricity demand coupled with the 1997 Asian financial crisis placed a heavy strain on the system. Generation activities—as well as transmission and distribution—were conducted exclusively by Perusahaan Listrik Negara (PLN), the state-owned, vertically-integrated utility. However, the 1999 electricity law opened up the electricity generation market to the private sector. With the entrance of new actors, installed generation capacity was able to expand substantially. At the end of 2014, independent power producers and private utilities accounted for approximately 30% of Indonesia's installed generation capacity.9

In parallel to the partial liberalization of the sector, the government of Indonesia also devised ambitious infrastructure investment plans to meet rising electricity demand.¹⁰ Between 2004 and 2014, generation capacity doubled from 26.4 gigawatts to 53.0 gigawatts¹¹ through a mix of private and public investments. These investments allowed the country to diversify electricity production and reduce reliance on oil, of which Indonesia is a net importer, increasing the share of natural gas (21%), hydropower (7%) and geothermal power (5%) in its generation mix.¹²

While Indonesia's success vis-à-vis power reliability is largely attributed to infrastructure development, regulatory deterrents to prevent utility underperformance may also have contributed to minimizing power cuts. Per government regulation, customers experiencing outages beyond certain levels are eligible for compensation from PLN. And *Doing Business* data now suggest that PLN

in Jakarta is a good performer if the time needed to get a new permanent electricity connection is used as a proxy to gauge utility efficiency.¹³ It took 59 days to get a new electrical connection in Jakarta in 2016 compared to 101 days in 2009. This improvement is the result of better customer engagement and the streamlining of administrative processes as highlighted by several reforms recorded by *Doing Business*.

A stable electricity supply in Indonesia has been achieved over the past decades mostly by supply-side initiatives. On the demand side, the country has not sought to limit consumption through tariffs. In fact, the pricing policy pursued by the government aims to balance the financial standing of the utility with the affordability of electricity tariffs. Tariffs are, therefore, set below market levels, but PLN is compensated through subsidies that allow for a profit margin of 7%.14 Tariffs are also routinely reviewed by the regulator. End-user tariffs were raised by 15% in 2013, for example, to help improve PLN's financial performance in the wake of rising energy prices.

Even though access to reliable electricity has improved in Java, Indonesia still faces considerable challenges going forward. According to the Indonesian Ministry of Energy and Mineral Resources, over 12,000 villages in the country are still without electricity and approximately 65% of them are in six provinces in eastern Indonesia. In the coming years, it will be crucial for the country to pursue its *Indonesia Terang* (Bright Indonesia) plan by building island-based generation capacity infrastructure and expanding access to electricity across the archipelago.

Guatemala

Substantial improvements to the reliability of electricity supply have been achieved in Guatemala, particularly in the capital. Although some regions still struggle to provide a reliable electricity supply, residents of Guatemala City had, on average, less than three outages in

2015 compared to an average 13 power cuts in the other main business cities of Latin America and the Caribbean. This is quite a feat considering concerns two decades ago about potential shortfalls in generation capacity due to rising demand—which increased by 7% annually on average between 1986 and 2012. As in Indonesia, Guatemala's first push to boost capacity involved opening the energy sector to private participation.

Unlike its Southeast Asian counterpart, however, Guatemala unbundled the entire energy sector in 1996 through a general electricity law. Competition was introduced, with private and public players entering the generation, transmission, electricity trading and distribution segments. As a result, the Instituto Nacional de Electrificación (INDE), which previously controlled all assets from generation to distribution, now operates 15% of Guatemala's installed generation capacity. The remaining 85% is operated by a variety of private companies.¹⁷ The private sector is also present in the

electricity transmission sector and in the distribution sector, where the privatelyowned Energuate controls 60% of the market share.¹⁸

Within two decades of its adoption, the electricity law spurred a series of investments which have more than tripled Guatemala's installed capacity from 1.0 gigawatts to 3.7 gigawatts.19 This increase in capacity was accompanied by a diversification of the energy mix, notably through tariff and tax incentives, thereby encouraging the use of renewable resources. In 1996, 31% of Guatemalan electricity was generated from oil, and biofuel accounted for 13%.20 Twenty years later, biofuel's share has grown to 38% and the share of oil-based generation has fallen to 12%.²¹ Furthermore, the Central American regional electricity market has provided some flexibility to Guatemala, allowing it to export its excess supply of electricity (or to import it when needed).²²

Following the liberalization program, the government recognized the need to create

a regulatory framework to oversee the new competitive market. The national electricity commission, an independent regulatory body, was established in 1996. The commission sets the market rules, monitors power outages and imposes financial penalties on utilities when excessive service interruptions occur. End-user tariffs are also regulated by the commission and are classified into two categories: a "regular rate"—which is determined based on the blended costs of supply from generation companies, as well as transmission and distribution costs-and a subsidized "social rate" for consumers with monthly demand of up to 300 kilowatt-hours.²³ Utilities can thus recuperate their capital investments while, at the same time, consumers are protected from price gouging.24

Doing Business data also suggest that the improved reliability in Guatemala City may be partly attributed to effective utility management. Doing Business ranks Guatemala among the highest in Latin America and the Caribbean for utility performance; it takes just 39 days to get a new connection to the electrical grid in Guatemala compared to the regional average of 66 days.

TABLE 4.1 Reliability of supply and transparency of tariff index for Guatemala and Indonesia

	Guatemala	Indonesia
Reliability of supply and transparency of tariff index (0–8)	7	6
Total duration and frequency of outages per customer a year (0–3)	2	2
System average interruption duration index (SAIDI) in 2015	3.7	2.6
System average interruption frequency index (SAIFI) in 2015	2.6	1.7
Mechanisms for monitoring outages (0–1)	1	1
Does the distribution utility use automated tools to monitor outages?	Yes	Yes
Mechanisms for restoring service (0–1)	1	1
Does the distribution utility use automated tools to restore service?	Yes	Yes
Regulatory monitoring (0–1)	1	1
Does a regulator monitor the utility's performance on reliability of supply?	Yes	Yes
Financial deterrents aimed at limiting outages (0–1)	1	1
Does the utility either pay compensation to customers or face fines by the regulator (or both) if outages exceed a certain cap?	Yes	Yes
Communication of tariffs and tariff changes (0–1)	1	0
Are effective tariffs available online?	Yes	Yes
Are customers notified of tariff changes at least 1 month ahead of time?	Yes	No

Source: Doing Business database.

Note: SAIDI is the average total duration of outages over the course of a year for each customer served, while SAIFI is the average number of service interruptions experienced by a customer in a year. For Indonesia, SAIDI/SAIFI data are for Jakarta only.

Unreliable electricity supply Cameroon

Cameroon was one of the first Sub-Saharan African economies to liberalize its energy sector. The adoption of the 1998 Electricity Sector Law led to the privatization of the vertically-integrated and state-owned utility, the Société Nationale d'Electricité (SONEL).25 Nonetheless, the total installed generation capacity remained largely stagnant between 2000 (0.8 gigawatts) and 2012 (1.0 gigawatts)²⁶ in view of Cameroon's rising energy needs and population growth. As a result, Cameroon faces a severe electricity supply deficit—even though about half of the population is not connected to the grid.²⁷ Douala residents experienced on average almost two hours of outages each week in 2015. This has likely impacted business behavior; approximately 35% of firms in Cameroon own a generator.²⁸

Cameroon's privatization program has not resulted in a sharp rise in installed capacity nor has it established a fully competitive market. Power generation is open to independent private sector participation, yet the sector remains largely dominated by one company, ENEO Cameroon (formerly SONEL). Because the power sector is not fully unbundled, the transmission and distribution sectors are also operated by ENEO Cameroon, which struggles with transmission losses. For example, 35% of the electricity generated from hydro-powered and gas plants is lost through electricity transmission.²⁹ In this context, the government recently announced the establishment of a new state-owned entity, the Société Nationale de Transport de l'Electricité (Sonatrel), which will take over the transmission sector with the goal of upgrading the power infrastructure.

Cameroon relies entirely on domestically-sourced resources, with hydropower accounting for 71% of generated electricity, and oil and gas making up the balance.30 While it could export electricity to neighboring economies thanks to an abundance of natural resources, that potential is under-exploited.31 Cameroon's heavy reliance on hydroelectricity has also meant that droughts often result in prolonged outages. This was the case in 2015 as power outages brought activities at the Douala port to a standstill for several days.³² To prevent such scenarios in the future, Cameroon is aiming to diversify its energy mix and boost generation capacity through a series of tax-based incentives for renewable electricity generation projects.

The electricity sector law of 1998 created the Agence de Régulation du Secteur de l'Electricité (ARSEL), a regulatory agency responsible for setting end-user tariffs. The agency's duties also include the monitoring of power outages and the levying of penalties on utilities for non-compliance

with outage limits. Nevertheless, such penalties were not imposed between 2012 and 2015 as ARSEL opted instead to hold tariffs steady, thereby providing customers with lower tariffs in real terms in "compensation" for excessive outages.³³

Cameroon's energy sector faces considerable challenges. However, *Doing Business* data suggest that reliability issues in Douala stem more from the generation mix and infrastructure than from utility management. Obtaining a new electricity connection, for example, takes on average 64 days in Cameroon, about half the average time in the Sub-Saharan Africa region.

Pakistan

Pakistan is in the midst of an energy crisis. The rapid expansion of the economy in recent decades has led to increased energy demand. In 2011, electricity shortages exceeded 7.0 gigawatts, equal to about one-third of peak demand.³⁴ And while Pakistan was able to increase its level of electrification from 60% in

1990 to 94% in 2012,³⁵ the frequency and duration of outages remain high in its two largest cities. *Doing Business* data show that Karachi and Lahore were among the cities that experienced the most outages globally in 2015. Indeed, World Bank Enterprise Survey data report that for 45% of enterprises in Pakistan, a lack of reliable electricity supply is the largest obstacle to the operation of their business.

After three decades of energy sector expansion, privatization in Pakistan began in 1994 with the unbundling of the Water and Power Development Authority and the opening of power generation to independent producers. Subsequent reforms, such as the provision of incentives for private investments, were pursued in the late 1990s leading to an inflow of private capital and an increase in generation capacity.³⁶ However, declining investment following the 1997 Asian financial crisis coupled with surging local demand resulted in a severe electricity deficit. Between

|--|

	Cameroon	Pakistan
Reliability of supply and transparency of tariff index (0–8)	3	0
Total duration and frequency of outages per customer a year (0–3)	0	0
System average interruption duration index (SAIDI) in 2015	89	861.7
System average interruption frequency index (SAIFI) in 2015	23.3	387.2
Mechanisms for monitoring outages (0–1)	0	1
Does the distribution utility use automated tools to monitor outages?	No	Yes
Mechanisms for restoring service (0–1)	0	1
Does the distribution utility use automated tools to restore service?	No	Yes
Regulatory monitoring (0–1)	1	1
Does a regulator monitor the utility's performance on reliability of supply?	Yes	Yes
Financial deterrents aimed at limiting outages (0–1)	1	1
Does the utility either pay compensation to customers or face fines by the regulator (or both) if outages exceed a certain cap?	Yes	Yes
Communication of tariffs and tariff changes (0–1)	1	0
Are effective tariffs available online?	Yes	Yes
Are customers notified of tariff changes at least 1 month ahead of time?	Yes	No

Source: Doing Business database.

Note: Under the getting electricity methodology if SAIDI/SAIFI is 100 or more then the economy is not eligible to score on the reliability of supply and transparency of tariff index. For Pakistan, SAIDI/SAIFI data are for Karachi only.

2004 and 2008, commercial electricity consumption increased by approximately 8% per year. In addition, the electricity sector's share of total public investment fell from 51% in the mid-1990s to 26% by 2010.³⁷ As a result, generation capacity was not able to keep up with demand.

Pakistan's generation sector is comprised of different players with private power producers providing about 30% of the total generation capacity. On the distribution end, the sector is operated by 10 state-owned regional utilities and a private company, K-Electric, which serves Karachi. Almost all of the utilities, however, experience the same sets of challenges: shortfalls in electricity supply, chronic transmission and distribution losses³⁸ and insufficient exploitation of existing capacity.

Pakistan's electricity generation mix consists mainly of thermal power (69%) and hydropower (28%).39 Gas is sourced domestically but the economy is a net importer of oil, which makes the electricity sector reliant on imports and exposed to market fluctuations. Repeated hikes in global oil prices have at times strained the public—and utility—finances, but the oil share of electricity generation has grown since the 1990s.40 Considering this situation, Pakistan has undertaken a power sector reform agenda to address its generation shortfall by further developing its hydropower potential. In this context, hydropower investment projects supported by multilateral institutions such as the World Bank Group have recently been announced.41

The regulator, the National Electric Power Regulatory Authority (NEPRA), was established in 1998 as an autonomous body without any government administrative control. However, while NEPRA has jurisdiction on tariffs, all decisions need to be approved by the state, which has led successive governments to set tariff levels in a discretionary manner. Consequently, end-user prices have been set below the cost of supply

with the difference being paid to the utility through extensive government subsidies⁴²—which are sizeable both in relation to GDP and total general government expenditures.⁴³ Delays in disbursing these subsidies have at times contributed to debts that have strained the finances of generation companies, undermining investments and the upkeep of the distribution network.

The unreliability of the electricity sector in Pakistan may also be attributed to the state of utility financial and operational performance. According to *Doing Business* data, it takes well over 100 days for a business to connect to electricity in Lahore and Karachi and a new connection costs about 1,770% of the national income per capita, a cost that is among the highest in South Asia.

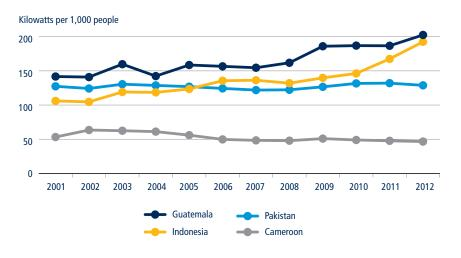
DRIVERS OF SUPPLY RELIABILITY

Evidence suggests that adequate investment in electricity generation is essential to ensure a reliable electricity supply. Without investment, generation capacity can quickly be overtaken by rising demand, as occurred in Cameroon and Pakistan. The experiences of Guatemala and Indonesia show that investment can be implemented through a strategy pursuing sectoral liberalization or with a vertically-integrated public utility continuing to play a major role in the energy sector, so long as there are incentives to ensure generation adequacy (figure 4.3).

good performers The highlighted underscore the importance of not only investing in productive capacity but also of maintaining the power system infrastructure. Aging infrastructure results in increased losses and a deterioration in the reliability of supply. It is also useful to diversify the energy mix to decrease the dependence on a given resource. A country that is over-reliant on hydropower, for example, might be particularly exposed to droughts, while a country that strongly relies on imported oil may be vulnerable to fluctuations in global crude prices.

Other factors impacting the reliability of supply are tariff levels, bill collection rates and transmission and distribution losses. In many economies, tariffs are calculated taking into account all costs associated with the generation, transmission and distribution of electricity, as well as profit margins and infrastructure maintenance costs. Subsidies, if needed, typically target certain groups of customers for

FIGURE 4.3 Generation capacity from 2000 to 2012



Sources: International Energy Agency database (http://www.iea.org/statistics/); World Bank country data (http://data.worldbank.org/country).

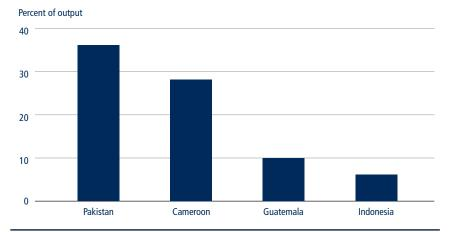
whom affordability is an issue, but utilities in general should not carry the financial burden of tariffs set below market levels. Bill collection rates are also relevant because under-collection results in revenue losses, which exacerbate the financial shortfalls that plague the sector. In turn, this poses challenges to the ability of utilities to pay their suppliers.

Pakistan's power sector also grapples with financial challenges. In 2014 electricity tariffs were charged at 20.8 cents per kilowatt-hour,⁴⁴ but the bill collection rate was below 80%.⁴⁵ Because tariffs were set at below cost-recovery level, generation costs were not entirely recuperated through end-user tariffs. This resulted in chronic debt for the power system.⁴⁶

Transmission and distribution losses, which serve as a metric of operational efficiency for a utility, also affect the financial performance and the reliability of electricity supply. In Cameroon and Pakistan, transmission and distribution losses stand at approximately 30%, compared to 10% or less in Guatemala and Indonesia (figure 4.4). These losses can be divided into technical and commercial losses. Technical losses are due to the natural resistance of the electric cables to the flow of the electric current. They depend on the distance from generators to customers, on the voltage level and the quality of infrastructure, among other factors. Commercial losses are caused by non-payment due to theft, non-registered consumption or improper metering. In OECD high-income economies, commercial losses are minimal and stood at 6.5% in 2012.⁴⁷ By contrast, the majority of losses in Cameroon and Pakistan are commercial, considering that—based on World Bank Group energy sector experience—technical losses usually do not exceed 12%. Such high numbers can compromise utilities' financial standing.

Another key driver of supply reliability is a proper, overarching regulatory framework, as it can ensure adequate tariffs for each customer group and hold utilities

FIGURE 4.4 Electric power transmission and distribution losses in 2012



Source: International Energy Agency database (http://www.iea.org/statistics/).

accountable for the frequency and duration of power outages. All four economies analyzed have regulatory bodies in place and impose financial deterrents aimed at limiting outages. However, energy regulation cannot by itself ensure a high level of reliability of supply—the frequency and duration of power outages recorded in Guatemala and Indonesia are significantly lower than in Cameroon and Pakistan.

CONCLUSION

The reliability of electricity supply is critical for the development of the private sector—as well as for societies at large. There are multiple interdependent factors that directly affect reliability. Some are beyond the control of policy makers (such as inclement weather or commodity prices) yet many factors are, in fact, actionable if a long-term and comprehensive approach is adopted. Therefore, adequate generation capacity, financial performance, the operational efficiency of the utilities and the overarching regulatory framework need not be treated separately. All of these levers are integral to ensuring that electricity supply meets demand in a sustainable fashion.

With adequate planning and foresight, different strategies can be used to ensure a constant flow of electricity, as policy makers must cope with local market factors and other development objectives such as "greening" the energy mix and making electricity affordable for subsets of the population. The cases of Indonesia and Guatemala are interesting for this reason: growing demand was met through different investment strategies and varying degrees of sectoral liberalization. And while liberalization helped spur investment in these two economies, it has been less of a success in Pakistan and Cameroon where some factors—such as sustainable tariff pricing, sound financial management, high operational performance and balanced energy mix—were partly neglected in the past. As these cases suggest, having a multipronged approach is necessary to ensure the reliability of electricity supply.

NOTES

This case study was written by Jean Arlet, Diane Davoine, Tigran Parvanyan, Jayashree Srinivasan, and Erick Tjong.

I. Average excludes Sub-Saharan African economies for which SAIDI/SAIFI data was unavailable. These economies are: Angola, Benin, Botswana, Burundi, the Central African Republic, Chad, the Republic of Congo, Equatorial Guinea, Ethiopia, The Gambia, Ghana, Guinea-Bissau, Lesotho, Madagascar, Malawi, Mauritius, Mozambique, Namibia, Rwanda, São Tomé and Príncipe, Senegal, Sierra Leone, Somalia, South Africa, South Sudan and Togo. Averages are for the primary

- business city of each economy and exclude data from Kano, Nigeria.
- 2. Andersen and Dalgaard 2012.
- Westall, Sylvia. 2015. "No light at end of tunnel for Lebanon's power crisis." Reuters, October 26. http://www.reuters .com/article/us-lebanon-electricityidUSKCNOSK1LH20151026/.
- Exogenous factors, such as natural cataclysms, are not considered in the case study.
- Mutale, Alexander. 2015. "Zambia: Hello darkness." Financial Mail. May 21. http://www .financialmail.co.za/features/2015/05/21 /zambia-hello-darkness; Botah, Tozya. 2016. "How El Nino is affecting Zambia." Zambia Daily Mail. January 14. https://www.daily-mail.co.zm/?p=56004.
- Doing Business collects data on the average frequency and duration of power outages per customer in the main business city of each economy over the course of one year.
- Data in this section are from the Sustainable Energy for All (SE4ALL) database, World Bank, Washington, DC, http://data.worldbank .org/data-catalog/sustainable-energy-for-all.
- According to *Doing Business* data commercial tariffs stand at 11 cents per kilowatt-hour in Indonesia in 2016 compared to an average of 23 cents per kilowatt-hour globally.
- 9. PwC 2015.
- Electricity demand is rising rapidly in Indonesia (up by 6% in 2014 and forecast by PwC to rise by 9% annually between 2015 and 2019). https://www.pwc.com/id/en/publications/assets/eumpublications/ /utilities/power-guide-2015.pdf.
- 11. Indonesia, Ministry of Energy and Mineral Resources 2015.
- 12. Tharakan 2015.
- 13. Geginat and Ramalho 2015.
- 14. Tharakan 2015.
- The six regions are Maluku, North Maluku, East Nusa Tenggara (NTT), West Nusa Tenggara (NTB), Papua and West Papua.
- 16. Guatemala, Ministry of Energy and Mines 2013.
- 17. Guatemala, Ministry of Energy and Mines 2016.
- Bolaños, Rosa María. 2016. "IC Power compra a Deocsa y Deorsa." Prensa Libre, January 1. http://www.prensalibre.com/economia /energuate-cambiaria-de-dueo-firmaestadounidense-acuerda-compra/.
- Data in this section are from the international energy statistics database of the U.S. Energy Information Administration, Washington, DC, http://www.eia.gov/cfapps/ipdbproject /IEDIndex3.cfm.
- 20. According to IEA data, in 2013 the generation mix was: 15.8% coal, 17% oil, 18.1% biomass, 46.9% hydro and 2.1% geothermal.
- 21. Guatemala, Ministry of Energy and Mines 2016.
- Although electricity imports and exports have both increased since 2010, Guatemala remains a net energy exporter. Guatemala, Ministry of Energy and Mines 2013.
- 23. IDB 2013.
- 24. Guatemala, National Electric Energy Commission 2015.
- In 2001 SONEL was acquired by the US-based AES Corporation, thereby becoming AES SONEL, and granted a 20-year monopoly over generation, transmission and distribution. In

- 2014 AES SONEL was acquired by a British group, ACTIS, and renamed ENEO Cameroon.
- These data are from the Electricity Installed Capacity 1980-2012 section of the Cameroon Data Portal (database), Yaoundé, Cameroon, http://cameroon.opendataforafrica.org /sdjsclb/cameroon-electricity-installedcapacity-1980-2012.
- 27. Data on access to electricity are for 2012 and are from the World Development Indicators database (http://data.worldbank.org /indicator), World Bank.
- 28. Enterprise Surveys database (http://www.enterprisesurveys.org/), World Bank.
- 29. World Bank 2014a.
- 30. These data are for 2013 and are from the statistical database of the International Energy Agency, Paris, France, http://www.iea.org/statistics/.
- 31. According to the World Bank, Cameroon has the third largest hydropower potential in Sub-Saharan Africa with an estimated capacity of 12,000 megawatts.
- Kindzeka, Moki Edwin. 2015. "Cameroon economy suffers through power failures." VOA News. June 19. http://www.voanews.com /content/cameroon-economy-suffersthrough-power-failures/2829060.html.
- Investingincameroon.com. 2015. "The electricity regulator in Cameroon announced a heavy penalty against Eneo." July 9. http:// www.investiraucameroun.com/energie/0907-6527-pour-2015-le-regulateur-de-lelectricite-au-cameroun-annonce-une-lourdepenalite-contre-eneo.
- 34. Aziz and Ahmad 2015.
- Data in this section are from the Sustainable Energy for All (SE4ALL) database, World Bank, Washington, DC, http://data.worldbank .org/data-catalog/sustainable-energy-for-all.
- 36. Installed capacity rose from 7,700 megawatts to 19,300 megawatts and production from 37.7 terawatt hours to 93.8 terawatt hours.
- 37. Aziz and Ahmad 2015.
- 38. These are estimated at 23% to 25% in 2016 according to data from the United States Institute of Peace.
- 39. Kessides 2012.
- 40. Aziz and Ahmad 2015.
- 41. World Bank Group 2016.
- 42. Mills 2012.
- 43. Kugelman 2013.
- 44. These data are from the *Doing Business* database and are for 2014.
- Jamal, Nasir. 2014. "Amount of Unpaid Power Bills Increases to Rs286bn." April 16. http:// www.dawn.com/news/1100237.
- 46. USAID 2016.
- 47. These data are from the statistical database of the International Energy Agency, Paris, France, http://www.iea.org/statistics/.

Doing Business 2017



Getting Credit: Legal RightsTwo approaches to developing an integrated secured transactions regime

- Modern secured transactions regimes can be regulated either by a piecemeal approach, where various existing laws are amended, or by the passage of a new comprehensive law that encompasses all types of security interests.
- An integrated approach to secured transactions enlarges the scope of assets that small and medium-size enterprises can use as collateral, thus expanding their access to finance. This approach allows the borrower to maintain possession of the collateralized asset for use in its business operations.
- A modern collateral registry—centralized, notice-based and with online public access—is a key ingredient of a well-functioning modern economy. The registry should be unified for all types of movable assets, searchable and accessible online for verifications, registrations, amendments and renewals. By mid-2016, 26 economies had operational, notice-based and modern collateral registries, including Australia, Colombia, the Lao People's Democratic Republic and most recently Costa Rica, El Salvador, Liberia and Malawi.

ecured transactions regimes are designed to make it easier for small and medium-size enterprises to obtain credit and other types of funding from both traditional and nontraditional financial institutions. However, these systems should be supported by effective enforcement mechanisms. The most traditional component of an effective secured transactions system is a guarantee over assets (nonpossessory security interests) where a debtor is authorized to continue operating by using the secured asset for the benefit of their business. In addition to the traditional nonpossessory pledge, other guarantee equivalents have emerged in an effort to increase business capital. For example, with a financial lease, a business can use a leased machine in exchange for monthly payments. However, had this debt not been recorded, future lenders would not have a clear view of the business standing and who has priority over its assets, especially if the business becomes insolvent. The registration of assets in a well-running collateral registry is crucial for the efficient operation of financial institutions.

Reforms to legal frameworks governing secured transactions have increased worldwide in the past decade, benefitting creditors and businesses alike. The enactment of laws that cover all types of lending contracts using movable assets as collateral can expand the scope of assets available to secure repayment of a loan. The capital stock of businesses in most developing economies is

typically in movable assets. The ability to use movable assets as collateral is therefore central to improving access to credit and, in a broad sense, to funding. Such collateral can be created on a range of assets. Further, there are many equivalents to traditional collateral where the borrower keeps use of the collateral—often referred to as functional equivalents—including fiduciary transfer of title, financial lease, assignment of receivables and retention-of-title sales (table 5.1). Funding can be achieved not only through traditional bank financing and credit but also through financial lease agreements, for example, that can benefit small and medium-size enterprises unable to raise money directly in the capital markets. Such agreements allow these firms to access funding, thereby preserving their cash flow and increasing their potential for growth.2

Creditors are more willing to provide funding when it can be guaranteed with a security interest, meaning property interests created by agreement or by law over the debtor's assets. A good practice associated with collaterals that remain in the possession of the debtor so that the company can continue to use them (that is, the company that received the loan keeps using machines that serve as collateral in order to generate profit for its business and pay back the loan) is for the law to allow for a general description of the collateral. Rather than being specific—300 XYZ laptops, serial number 1234, metal colored, 14-inch screen, for example—a general description of

TABLE 5.1 Examples of functional equivalents						
Functional equivalents	Possession (usage of assets)	Ownership title (to asset)	Example			
Fiduciary transfer of title (of a movable asset)	Borrower	Lender (Borrower after full loan is paid)	Borrower transfers title of movable asset (for example, a sewing machine) to lender (creditor), but keeps and uses machine. Title of machine is returned to debtor when loan is fully repaid.			
Financial lease agreement	Lessee	Lessor (Lessee after full lease is repaid)	Lessor (creditor) owns leased asset which he leases to lessee. Lessee makes payments that amortize full or substantial part of cost of leased asset.			
Assignment of receivables	Creditor	Debtor	Debtor assigns right to receive payments from specific account receivables to creditor (lender) but remains owner of accounts.			
Sale with retention of title	Debtor	Seller (Debtor upon full repayment of price)	Debtor buys movable asset from seller (creditor), but seller keeps ownership title until debtor repays full price.			

"all laptop inventories" would be acceptable. Credit markets also tend to operate better when the law stipulates that all such interests be registered in a collateral registry so as to be enforceable against third parties.

It is essential that national legislation allows for a nonpossessory security interest. A financial lease on a company's machine does not, for example, imply that the machine will be handed over to the lessor but rather that the firm may use the machine to carry on business and generate profits to pay off the debt. A modern collateral registry should protect the nonpossessory security rights of creditors against third parties by ensuring transparency. Legislation should also allow for collateral to cover any assets obtained in the future or acquired after the collateral was created as well as products, proceeds and replacements of the original assets (for example, wood in stock is guaranteed for a loan used to produce furniture that is automatically collateralized).3 The law should allow for a general description of the assets subject to security, without requiring detailed descriptions or serial numbers, within the scope of the value of the loan. The description should provide enough detail to simply allow the identification of the collateral. Permitting a wide range of assets to be used as collateral provides security for all types of obligations, present and future, including one-time loans and revolving credit lines.

COLLATERAL REGISTRIES

A centralized collateral registry—which encompasses all types of collateral, security interests and their functional equivalents—should support the secured transactions legal and institutional regime at the national level. This registry is distinct from a serial number collateral registry which serves for registration of assets such as motor vehicles, sea-going vessels and aircraft, for example. A modern secured transactions system allows secured creditors to establish their priority to the collateral, in case of business liquidation or default, in an efficient and transparent manner. The collateral registry needs to be centralized nationally, unified for all types of movable assets, accessible online for verifications, registrations, amendments and renewals, searchable by debtor's identifiers and accessible to the general public. The registration process needs to be simple, requiring only the basic information related to the collateral, such as identifiers of the parties, description of the collateral and the secured amount without need for specification. The law should not have as a registration requirement that the underlying security documentation—such as loan agreements, security agreements, and the terms and conditions of the loan—be reported to the collateral registry for the simple reason that the purpose of the registry is only to "give notice" of a security interest and to establish a priority scheme. Also, a notice-based system

eliminates the risk of human error by registry employees and reduces the cost of operating the collateral registry. Policy makers should encourage a modest registration fee be charged to offset the operational costs of running the registry.

The introduction of a collateral registry increases the share of firms with access to a line of credit, loan or overdraft (figure 5.1). One study showed that the number of firms with access to finance increased by approximately 8% on average in the period following the introduction of the registry for movable collateral; interest rates also fell and loan maturities were extended. Introducing a new registry for movable collateral has stronger benefits for small firms, which are often more constrained in their access to finance and do not have many fixed assets that can serve as collateral but which, on the other hand, are often the primary generators of new jobs and make a substantial contribution to economic growth, particularly in the developing world.4

A ground-breaking property law was approved in China in 2007 and a modern collateral registry was set up in the same year. More than a dozen government policies and regulations concerning movable asset finance have been issued since. As a result, a majority of lending institutions have rolled out various credit products based on movable assets benefiting mostly small and mediumsize enterprises but also agribusiness

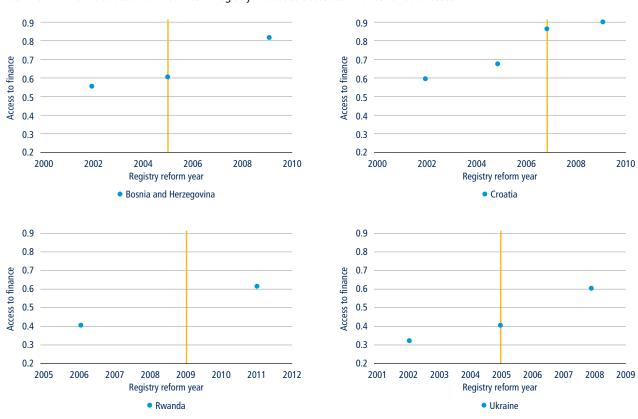


FIGURE 5.1 The introduction of a collateral registry increases access to finance for businesses

Source: Adapted from Love, Martínez Pería and Singh (2013, figure 1).

Note: The vertical line indicates the year of introduction of a collateral registry for movable assets.

operators and domestic and international traders. A digital accounts receivable finance platform under the central bank has been running since the end of 2013 with a cumulative financing volume of about \$400 billion. The share of commercial credit involving movable assets has been raised from 12% in 2004 to around 40% currently. Cumulatively since the end of 2007—and for accounts receivable and lease finance only—over 2.2 million transactions have been registered at the collateral registry with a financing volume of at least \$10 trillion. Annual disbursements of debt finance involving movable assets is around \$3 trillion, including large but important infrastructure deals and the issuance of bonds backed by receivables.

Besides achieving impressive results, Ghana's collateral registry reform project from 2008 to 2014 enabled the design and implementation of the first modern collateral registry in Africa, opening the market for secured transactions and collateral registry reforms in the region. Between its establishment in 2010 and the end of 2015, the registry facilitated \$1.3 billion in financing for small-scale businesses and \$12 billion in total financing for the business sector overall using only movable assets as collateral for loans. Women entrepreneurs have played an important role in this scheme-women borrowers account for 40% of total registrations and more than \$100 million in financing for this sector.

As in most fragile and conflict-affected economies, the lack of access to credit remains a key challenge to enterprise development in Liberia. A collateral registry was officially launched in Liberia on June 18, 2014. It was widely expected

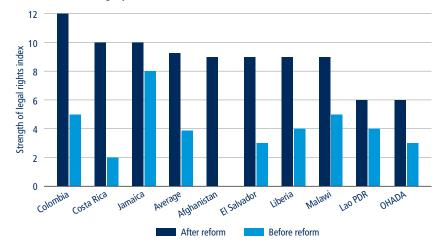
that the Ebola crisis, which had a negative impact on commercial bank financing, would have reduced the use of the collateral registry as well. By June 2016, however—only two years after its launch—the registry had recorded 527 security interest registrations, over 94% of which went to individuals (51% of which were women), facilitating financing of more than \$237 million.⁵

TWO WAYS TO REFORM

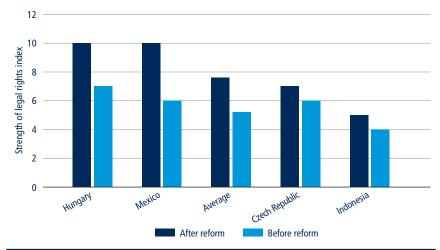
Eighty two economies have reformed their legislation governing secured transactions over the past decade.⁶ During that period two approaches have emerged in the way these economies have made the adjustments to their national laws to expand coverage to all traditional security interests on movable assets and their functional equivalents. The *Doing*

FIGURE 5.2 Legal rights of secured creditors in several economies that reformed in 2014-2016

New law and collateral registry reforms



Piecemeal reforms



Sources: Doing Business database; Enterprise Surveys database (http://www.enterprisesurveys.org), World Bank. Note: This figure captures economies with reforms between Doing Business 2014 and Doing Business 2017. Reforms that took place earlier or prior to the inception of Doing Business 2003 are not reflected in this figure. The score for Indonesia and Mexico is the average for both cities measured in each case.

Business getting credit indicators capture some of these reforms (figure 5.2).

The first approach is to introduce one comprehensive law covering secured transactions that regulates all types of security interests available to both incorporated and non-incorporated entities. An example of this approach is the new secured transactions law in Colombia, which entered into force in August 2014. A follow-up regulation established the terms for the implementation of a centralized collateral registry. Together these

established a modern legal regime for secured transactions wherein all types of movable assets, present or future, may be used as collateral to secure a loan. Functional equivalents of loans secured with movable property, such as assignment of receivables or sales with retention of title, were brought under regulation. The law also provides for priority rules outside bankruptcy and establishes the rights of secured creditors during a reorganization procedure, thereby assuring lenders that they can recover payments due ahead of any other

claims. Finally, the law permits out-ofcourt enforcement of collateral allowing for both public tender and private sale.

The new legal framework in Colombia allows borrowers to obtain loans by using collateral resources such as inventory, machinery and crops. Since the registry went live in March 2015, there have been over one million registrations valued at more than \$93 billion. Over 10% of these loans represent new credits. More than 100 financial institutions are participating in the registry of lenders. Some of Colombia's largest banks have provided loans secured by movable collateral including embroidery machines, milking equipment and rice crops.7 According to data from the World Bank Enterprise Surveys, almost one third of Colombian entrepreneurs cited access to credit as the most pressing constraint to the growth of their enterprise before the law was enacted.8 This is nearly double the average for the rest of Latin America and the Caribbean.9

Costa Rica is one of the most recent examples of introducing a secured transactions system which allows entrepreneurs to leverage movable assets for a loan. More than 40% of small and medium-size enterprises consider the lack of funding a barrier to their economic activity. 10 Proper implementation was the main challenge in introducing a new secured transactions system in Costa Rica, as is commonly the case when such a reform is introduced. The reformed system requires a paradigm shift in various perceptions and lending practices, such as raising the awareness of all users and providing training so that they can use the system more efficiently. Costa Rica's system was launched in May 2015 and by December 2015 registrations totaled 5,334, including over 2,900 small and medium-size firms receiving loans secured with movable property.

In Jamaica, a law which came into force in January 2014 established a modern legal framework for secured transactions

wherein all types of movable assets, present or future, can be used as collateral to secure a loan. The law also regulates functional equivalents of loans secured with movable property such as financial leases or sales with retention of title and also allows out-of-court enforcement of the collateral through public auction or private sale. The same law also established the regulation for the implementation of a centralized collateral registry.

Afghanistan introduced a law in 2009 establishing a comprehensive secured transactions regime with a functional approach. The law regulates both present and future collateral and its proceeds and contains clear rules of enforcement through public auction or private sale. With the support of the Afghanistan secured lending project, which aimed to increase private sector credit access by strengthening lenders' rights in movable assets, a fully-operational, modern, centralized collateral registry was created in March 2013. The registry, which is hosted by the central bank, allows for online registrations, searches, modifications and cancellations. Establishing the secured transactions system in Afghanistan was accomplished in three stages. First, careful planning of legislative reform led to the enactment of the law in 2009 as well as amendments to existing laws and regulations aimed at enhancing the rights of creditors in movable assets. Second, the movable assets registry was established to enable lenders to effectively file a notice related to their proprietary rights. Third, a public awareness and capacity building program was launched in March 2013 to educate government and private sector participants about the benefits of a well-functioning secured transactions system. Following the training of officers at the central bank, the institution has taken the lead in raising public awareness in Afghanistan on the use of the collateral registry. This new legal and institutional framework has resulted in more than 4,500 loans registered by all 16 commercial banks and 2 microfinance institutions since the registry's launch.

The majority of clients (85%) are micro, small and medium-size enterprises. The value of financing using movable assets was estimated at \$910 million as of August 2015, including various lending products where accounts receivable and tangible assets are used as securities. Furthermore, over 10,000 online searches have been conducted, highlighting the widespread use of the system.

In all of the above cases the law foresees the extension of the original collateral to future assets. Many jurisdictions only permit grantors to create security rights in assets that are in existence and that they own when the security right is created (that is, they are not able to grant security in assets not yet in existence or that they have not yet acquired). This restriction is to protect debtors from over-committing their assets—in particular, their future assets—to one secured creditor. Nevertheless, because businesses may not always have available existing assets to secure credit, this limitation prevents them from obtaining various types of credit that are predicated upon a stream of future assets, such as inventory and receivables. Thus it is a good practice that, except to the extent that consumer protection legislation provides otherwise, a security right should be created in future assets. Also, the cost of secured credit depends in part on the cost associated with obtaining security rights. An efficient secured transactions regime will establish streamlined procedures for obtaining security rights. Transaction costs will be reduced notably by: minimizing formalities, providing for a single method for creating security rights rather than a multiplicity of security devices for different types of encumbered asset, and providing a mechanism that permits the creation of security rights in future assets and securing future advances of credit without the need for any additional documentation or action by the parties.¹¹

The application of new legislation often reveals areas for improvement of the law or the supporting institutions. A

law in Bosnia and Herzegovina, which adopted the functional approach, established the same regime for possessory pledges (when the debtor must transfer the collateral to the creditor or a third party), nonpossessory pledges, leases and other security rights. A pledge can include tangible property, like machinery or inventory, bank accounts, account receivables, or shares in a company with limited liability. The law permits great freedom to define both the object of the security (specifically or generally, including as a pool of fluctuating assets) and also the secured debt (including revolving loans, credit lines), thereby providing companies with significant flexibility with respect to their collateralized assets.

The 17 member states of the Organization for the Harmonization of Business Law in Africa, known by its French acronym OHADA, 12 have also reformed existing legislation in recent years. These changes have broadened the range of assets that can be used as collateral (to include future assets), extended security interests to the proceeds of the original asset and introduced the possibility of out-of-court enforcement. However, the establishment of a centralized, modern, noticebased collateral registry—available online for the registration of lending contracts, searches by debtor's name, modification and cancellations—remains a challenge in these economies.

The second approach for creating a modern secured transactions legal system is by introducing specific provisions to existing legislation. Hungary, for example, amended its civil code in 2014 to include new rules and principles for the creation, publicity and enforcement of pledges over movable assets by specifically extending the pledge to include its products and proceeds. Such pledges can now be registered online directly by the contracting parties. Similarly, Poland has amended numerous laws to allow for rights in movable assets to be created for security purposes by agreement. A bill, once approved by the Parliament, will

allow for electronic auctions of debtors' movable assets through an electronic system provided by the district courts and the exchange of legal correspondence through electronic means. Electronic auctions are expected to reduce the need to hold multiple physical auctions by reaching out to a wider market of potential buyers.¹³ Amendments to existing laws have also been implemented in the Czech Republic. The definition of receivables, which are now considered movable assets, was modified in 2014 following a change to the civil code. As a result, legal provisions related to security interests and the pledge registry are now applicable to receivables. In addition, the law allows secured creditors to enforce their security interests out of court, through a public auction, and to execute a security as stipulated in the security agreement.

In jurisdictions where multiple laws regulate various types of security interests and their functional equivalents, the requirement to register all types of collateral in a unified collateral registry can act as a catalyst. In 2013, Indonesia operationalized a national movable collateral registry, through which registration of all types of security rights over movable assets are processed and managed. However, fiduciary transfer registrations were only allowed to be completed by notaries and other functional equivalents were not recorded in the registry database. In 2015 the online registry for fiduciary transfer in Indonesia—which centralized all fiduciary transfer registrations since 2013—expanded its database to be searchable online by debtor's name, among other unique search elements. The search function is accessible to the public through the online portal.14

CONCLUSION

Policy makers in some economies choose to enact a comprehensive and completely new law while others amend existing legislation to govern secured transactions. Some of the economies that chose to replace various incomplete laws governing the security interest with a single piece of updated legislation also followed up with the creation of a modern collateral registry, resulting in a higher average score on the strength of legal rights index. However, those economies that chose to amend their existing laws to create a unified secured transactions regime scored significantly lower on average. This suggests that multiple good practices were already included in the existing provisions. Complementing existing legislation with new legal and regulatory reform works well in economies where legislation is relatively solid and functional. Many economies in Europe and Central Asia, Sub-Saharan Africa and Latin America and the Caribbean have followed this approach by introducing laws unifying the regulation and registration of security interests including functional equivalents.

NOTES

This case study was written by Maria Magdalena Chiquier, Selima Daadouche Crum and Magdalini Konidari.

- Typical examples of movable assets are machines, inventory and furniture, among others.
- 2. Kraemer-Eis and Lang 2012.
- Pursuant to good practices promoted by the United Nations Commission on International Trade Law (UNCITRAL) Legislative Guide on Secured Transactions.
- 4. Love, Martínez Pería and Singh 2013.
- The data cited for registries in China, Ghana and Liberia were provided by World Bank Group staff that obtained them for the respective registries.
- Doing Business data.
- For more on loans secured by movable collateral, see the IFC's website at http://www.ifc.org/wps/wcm/connect /news_ext_content/ifc_external_ corporate_site/news+and+events/news /breaking+down+barriers+to+finance.
- For more on the World Bank Enterprise Surveys, see the website at http://www .enterprisesurveys.org.
- 9. Barsky 2014.
- 10. Costa Rica, Ministry of Economy, Industry and Commerce 2015.
- United Nations Commission on International Trade Law (UNCITRAL) Legislative Guide on Secured Transactions. Available online from https://www.uncitral.org/pdf/english/texts

- /security-lg/e/09-82670_Ebook-Guide_09-04-10English.pdf.
- The 17 members of OHADA are Benin, Burkina Faso, Cameroon, Central African Republic, Chad, the Comoros, the Democratic Republic of Congo, the Republic of Congo, Côte d'Ivoire, Equatorial Guinea, Gabon, Guinea, Guinea-Bissau, Mali, Niger, Senegal and Togo; OHADA 2012.
- 13. World Bank 2015b.
- See Indonesia's online fiduciary registry website at http://ahu.go.id/pencarian/fidusia/.

Doing Business 2017



Getting Credit: Credit Information

Casting a wide net to expand financial inclusion

- A comprehensive credit reporting system that includes credit history data from alternative sources—in addition to banks—is critical to the establishment of a well-developed and inclusive financial infrastructure.
- In economies where credit bureaus or registries include data from retailers, utility companies and trade creditors, the average coverage of the credit reporting system tends to be higher than in those where such information is not available.
- OECD high-income economies and Latin America and the Caribbean have the largest proportion of economies where the main credit reporting service provider distributes data from non-regulated entities.
- In 50 out of 190 economies measured by *Doing Business* the main credit reporting service provider distributes data from utility companies in its reports. At least one credit reporting service provider reports repayment history from financing corporations or leasing companies in 110 economies worldwide.
- Reporting microfinance data benefits borrowers (by establishing repayment histories that help them obtain loans) and microloan lenders (by helping them assess the repayment capacity of their clients).

he ability to access affordable credit is a critical element of private sector-led growth. While factors such as interest rates and collateral requirements play an important role in access to finance for firms and individuals, underdeveloped financial infrastructure increases the cost and risk of lending to both borrowers and financial services providers. A comprehensive credit reporting system that includes credit history data not only from banks but from other institutions—such as trade creditors, leasing and factoring companies, retailers and utilities and microfinance institutions—is critical in the establishment of a well-developed and inclusive financial infrastructure.1 This can be of special importance for developing economies where lower levels of institutional development-reflected in weak judicial systems and creditor rights—are associated with greater financing constraints and less developed credit markets.2

Around 2.5 billion people currently lack access to formal financial services.3 Globally, 42% of adults reported having borrowed money in the previous 12 months in the 2014 Global Findex survey.4 Although the overall share of adults with a new loan-formal or informal-was fairly consistent across regions and economies, the source of new loans varied widely. In OECD high-income economies financial institutions were the main source of financing, with 18% of adults reporting borrowing from one in the past year. By contrast, in developing economies nearly a third (29%) of adults reported borrowing from family or friends, while only 9% reported borrowing from a financial institution. In the Middle East, South Asia and Sub-Saharan Africa more people reported borrowing from a store (using installment credit or buying on credit) than from a financial institution. The gap in the Middle East was the largest, with close to 20% of borrowers having a retail store credit and less than 10% having a loan from a financial institution.⁵

Access to finance is a fundamental factor affecting the growth opportunities of small businesses. Globally, 27% of firms identify access to finance as a major constraint.6 While a quarter of firms use banks to finance investments, only 15% of these firms' total investments are financed by banks, with 71% of investments being financed internally, 5% by supplier credit and 5% by equity or stock sales.⁷ Compared to large firms, smaller firms finance a lesser share of their investment from formal sources, relying instead on informal sources such as borrowing from family and friends or from unregulated moneylenders.8 Around 70% of formal small and medium-size enterprises in developing economies are estimated to be either unserved or underserved by the formal financial sector.9 The total credit gap that they face amounts to \$1.3 to \$1.6 trillion, or \$700 to \$850 billion if firms in OECD highincome economies are excluded.¹⁰ A credit reporting system that accounts for the diverse sources of finance for small and medium-size firms can contribute to a reduction of the credit gap and the promotion of private sector growth.

FIGURE 6.1 In economies where borrower coverage is higher, the share of adults with credit cards and borrowing from financial institutions is larger



Sources: Doing Business database; Global Findex database (http://www.worldbank.org/en/programs/globalfindex), World Bank.

Note: The samples include 106 and 130 economies covered by both Doing Business database and Global Findex database. Both relationships are significant at the 1% level after controlling for income per capita.

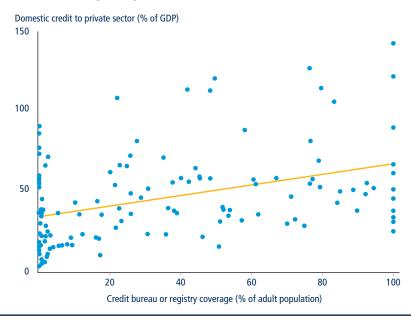
EXPANDING CREDIT ACCESS THROUGH COMPREHENSIVE CREDIT REPORTING

Lenders and borrowers—both individuals and firms—benefit from sharing credit information with credit reporting service providers (CRSPs). In economies where a larger share of the adult population is covered by CRSPs, more adults have a credit card, borrow from a bank or other financial institution (figure 6.1) and formal private sector lending is higher (figure 6.2). This is consistent with earlier studies indicating that credit reporting institutions are associated with higher ratios of private credit to GDP across economies and that an improvement in information sharing increases credit levels over time. 11 Higher economic growth rates and a lower likelihood of financial crisis are additional benefits associated with greater credit reporting. 12 It is important to note that the figures presented here describe an association between variables measuring credit reporting systems and credit market outcomes. No causality is implied given the crosseconomy nature of the data.

More firms tend to have bank loans or lines of credit (figure 6.3) and fewer rejections of loan applications (figure 6.4) in economies where credit bureaus and credit registries have higher commercial

borrower coverage. This finding is consistent with recent analysis using firm-level surveys of 63 economies covering more than 75,000 firms over the period from 2002 to 2013. Its results reveal that the

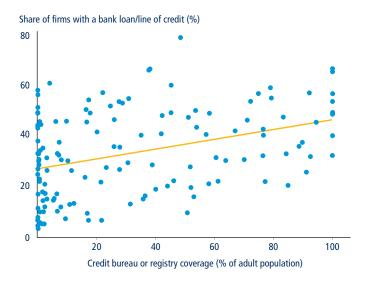
FIGURE 6.2 In economies where borrower coverage is higher, the levels of formal private sector lending are higher



Sources: Doing Business database; World Development Indicators database (http://data.worldbank.org/data-catalog/world-development-indicators), World Bank.

Note: The sample includes 129 economies covered by both the *Doing Business* database and World Development Indicators database. The relationship is significant at the 10% level after controlling for income per capita.

FIGURE 6.3 Higher borrower coverage is associated with higher percentage of firms with a bank loan/line of credit

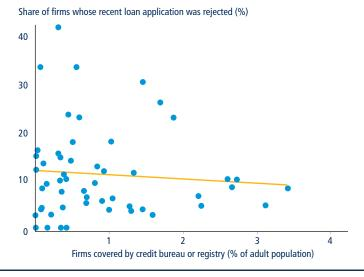


Sources: Doing Business database; Enterprise Surveys database (http://www.enterprisesurveys.org), World Bank. Note: The sample includes 138 economies covered by both Doing Business database and World Bank Enterprise Surveys database. The relationship is significant at the 5% level after controlling for income per capita.

introduction of a credit bureau improves the firms' likelihood of access to finance, with longer-term loans, lower interest rates and higher share of working capital financed by banks. The study also finds that the greater the coverage of the credit bureau and the scope and accessibility of the credit information, the more profound its impact is on firm financing.¹³

By sharing credit information credit reporting helps to reduce information

FIGURE 6.4 Fewer loan applications are rejected when commercial borrower coverage is higher



Sources: Doing Business database; Enterprise Surveys database (http://www.enterprisesurveys.org), World Bank. Note: The sample includes 53 economies covered by both Doing Business database and World Bank Enterprise Surveys database. The relationship is significant at the 10% level after controlling for income per capita.

asymmetries between creditors and borrowers. Borrowers typically know their financial abilities and investment opportunities much better than lenders do. The inability of lenders to accurately assess the creditworthiness of borrowers contributes to higher default rates and smaller loan portfolios. Lenders are also more likely to lend to larger firms, which may be more transparent as a result of more elaborate legal and accounting rules and the regular publication of certified financial reports.

Credit reporting has been shown to decrease contract delinquencies and defaults, especially when firms are informationally opaque, without loosening lending standards.14 Studies suggest that, following the introduction of credit reporting systems, repayment rates have risen when lending is for a single transaction and repayment is not enforceable by a third party, mainly because borrowers believe that a good credit record improves their access to credit. Credit reporting also affects market outcomes by weakening lenders' ability to extract rents¹⁵ while leading to higher profits and lowering the risks to banks. 16 In addition, more advanced credit reporting systems and greater financial sector outreach are associated with a lower degree of tax evasion by firms.¹⁷

For an individual without an established credit history, securing a loan from a formal financial institution can become a vicious circle. Lenders are typically reluctant to provide financing with limited client credit information. This credit information asymmetry could be mitigated by casting a wide net across various credit sources—beyond just banks—to collect valuable information about the repayment history of borrowers and potential borrowers. Even if individuals and firms do not have a traditional banking relationship, they are likely to have a credit history with other types of credit providers. For individuals, these could include utility companies that have records of clients' payment histories. Trade creditors—that effectively extend unsecured, short-term lines of credit—could attest to how well a firm fulfills its commitments.

In contrast to segmented credit reporting, which is based on the collection and distribution of information from/to a limited number of sources, 18 comprehensive credit reporting is based on the collection and distribution of information from a wide array of sources and sectors, including retail, small business, microfinance, corporate credit cards, insurance, telecoms and utility companies, among others. Those credit bureaus and credit registries that collect and distribute data from a larger number of sources also have higher coverage rate (figure 6.5). These "non-traditional" sources of data—such as data on payments associated with utilities or telecom services-bolster information on "thin file" clients who are not typically covered by traditional sources. As a result, comprehensive credit reporting increases the ability of creditors to assess and monitor credit risk, creditworthiness and credit capacity.

CASTING A WIDE NET

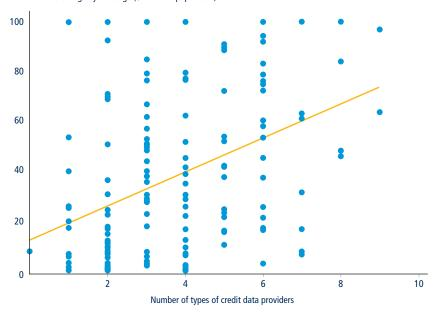
Economies that adopt a more comprehensive approach and report repayment histories from non-regulated entities tend to include higher numbers of individuals and firms with different income levels and backgrounds in their credit reporting system (figure 6.6). The following sections describe how the use of data from these entities enhances the coverage of consumers and firms with a limited borrowing history.

Trade creditors

Trade credit, where goods or services are provided before payment, typically consists of an open, unsecured line of credit. Through their provision of trade credit, business suppliers are among the most important non-financial institutions for businesses, particularly small and medium-size firms. The use of trade credit data in credit reporting can help firms without a loan or other credit facility with a regulated financial institution to develop a credit history. However, this information is rarely reported. The main credit bureau

FIGURE 6.5 More varieties of data providers are associated with a higher level of borrower coverage

Credit bureau or registry coverage (% of adult population)



Source: Doing Business database.

Note: The sample includes 177 credit bureaus and credit registries. The relationship is significant at the 1% level after controlling for income per capita.

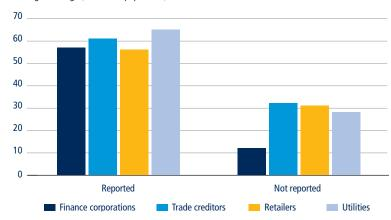
or credit registry collects data from trade creditors in only 36 economies measured by *Doing Business* (figure 6.7). These are mainly concentrated in Latin America and the Caribbean (10) and OECD high-income economies (9). On average, the coverage of the credit reporting systems

that collect and report data from trade creditors is 29% higher than those systems that do not report such data.

Trade credit data can play a positive role in increasing access to traditional sources of finance, such as banks, as they are a

FIGURE 6.6 Economies reporting non-financial credit data tend to have higher coverage of the adult population

Average coverage (% of adult population)



Source: Doing Business database.

Note: Data include 190 economies. For the definition of coverage, see the data notes.

Share of economies (%) 100 80 60 40 20 n OECD Europe & Latin America East Asia & Middle East & South Asia Sub-Saharan Africa high income Central Asia & Caribbean North Africa Pacific Finance corporations Retailers Utilities Microfinance institutions Trade creditors

FIGURE 6.7 Share of economies with an operating credit bureau or credit registry that report various types of data, by region

reliable source of information on a firm's financial health. Ratings based on trade credit payment information can more reliably predict firm failure compared to other types of information that are available to lenders, such as firm financial statements.¹⁹ Trade credit is also associated with higher access to bank financing for firms, with trade credit information acting as a signal of the quality of the firm. The impact of such data is even stronger in the case of younger firms in the early stages of the banking relationship when banks have not accumulated enough soft information on them to support their reputation.²⁰

A stronger participation of trade creditors in the credit reporting system through increased information sharing can also expand access to trade credit for small and medium-size firms. A recent study in the United Kingdom found that if trade creditors had access to credit reports and credit scores based not only on data from public sources but also data from banks and other financial intermediaries, the credit scores of 50% of firms in the sample would improve and 21% of these would see their credit limits increase.²¹ In the United States, Dun and Bradstreet used trade payment data to develop the

Paydex score for millions of firms in its database. The score provides information on the likelihood that a business will meet its payment obligations to suppliers and vendors.

Finance corporations and leasing companies

Leasing and factoring companies are also important sources of finance for firms and can be valuable data providers to credit bureaus and registries. When leasing, a firm makes a small down payment and subsequent monthly payments on the equipment—usually for a period of five vears or less. At the end of the lease term the firm can purchase the equipment by making a minimal buyout payment. Factoring is a transaction where a business sells its account receivables to a third-party financial company in order to raise funds. Through factoring businesses can boost their cash receipts while also outsourcing credit and collections, thereby freeing up owners to spend more time concentrating on core competencies. In practice, however, the majority of factoring companies do not share their data with credit bureaus.

Leasing presents an important financing opportunity for young firms and enables

them to preserve cash for profit-generating activities. In economies where weak collateral laws hinder bank lending, leasing typically offers the advantage of not requiring collateral beyond the security of the leased asset itself.²² Because the leasing company purchases the equipment directly from the supplier, little opportunity exists for the firm to use the funds for other purposes.²³ The separation of ownership and control of leased assets also facilitates a simpler recovery procedure, even in weak legal and institutional environments.²⁴ In many economies firms can offset their lease payments against income before taxes, compared to just the interest on bank loans in buying equipment. The leasing companies may also pass on tax benefits associated with their depreciation to the firms through lower financing cost.²⁵

Leasing activities are not equally developed across all emerging market economies. There are nascent leasing industries in low-income economies in Africa and Asia and maturing leasing markets in the more advanced economies of Latin America and Eastern Europe. ²⁶ In the euro area, ²⁷ leasing, hirepurchase and factoring are the third most important financing source for small and

medium-size enterprises, preceded by bank overdrafts, credit lines, credit card overdrafts and bank loans.²⁸ Between October 2014 and March 2015, 44% of small and medium-size firms in the euro area reported using leasing in the previous six months or considering it as a relevant source of finance.²⁹

There are 110 economies worldwide that have at least one CRSP that reports repayment history from financing corporations and leasing companies. OECD high-income economies have the highest proportion of such economies (84%), followed by Europe and Central Asia (76%), Latin America and the Caribbean (63%), East Asia and the Pacific (60%), Middle East and North Africa (60%), South Asia (50%) and Sub-Saharan Africa (27%). The Czech Republic's credit bureau, CRIF, set up a non-banking bureau in 2005, covering leasing and sales data that were not available in the banking registers. The price for using these data varies according to the type of company—for example, different prices apply to providers of small consumer credits and car leasing companies. In Taiwan, China, a new product, "RO4 Finance Leasing Information," was released by the Joint Credit Information Center (JCIC) in February 2014, after an agreement with the finance leasing association. This provides JCIC's member institutions access to borrowers' leasing transaction information from finance leasing companies. The JCIC also benefits finance leasing companies by offering them an electronic credit report on borrowers.

Utility companies

More than half of adults in the poorest 40% of households worldwide do not have a bank account at a financial institution.³⁰ This represents an obstacle for borrowers who are unable to build credit histories that would increase their chances of obtaining loans. Collecting credit data from utility companies, such as electricity providers and mobile phone companies, is particularly important for the poor. A recent study by the

DataCrédito credit bureau in Colombia—which distributes information from utilities in its credit reports—showed that the telecommunications sector is the channel through which the majority of new borrowers, without previous credit relationships, enter the credit market.³¹ In the United States research has found that the acceptance rate for new loans can increase by up to 10% for those borrowers with "thin files" once data from non-traditional sources such as utilities and telecoms are included in the credit reports.³²

In economies where credit bureaus or registries include data from utility companies, the average coverage of the credit reporting system tends to be higher (65%) than in those where such information is not available (28%). The main CRSP in 50 economies distributes these data in its reports. The majority of these are in Latin America and the Caribbean (15) and in OECD high-income economies (12). In the United States, DTE Energy—an electricity and natural gas company—began fully reporting customer payment data to credit bureaus in August 2006. DTE customers with no prior credit history (8.1% of the total) gained either a credit file or a credit score and began to prioritize making payments to DTE.33 Within six months DTE had 80,000 fewer accounts in arrears. This good practice is also being implemented in developing economies. In Rwanda, for example, shortly after the launch in 2010 of the country's first credit bureau, two telecommunications companies and one utility began providing credit information to the bureau. This has contributed to increasing the coverage of the credit reporting system from less than 1% of the adult population in 2010 to 16.6% in 2016. In Mongolia, MobiCom Corporation—a telecommunications company—began providing credit data to the credit registry in March 2015. As a result, credit reports in Mongolia now include negative payment information for telecommunication services and full payment history for mobile phone leasing.

Microfinance institutions

Microfinance institutions that offer financial services to low-income populations help bridge the gap in access to credit from traditional lenders by providing small loans—usually with collateral substitutes such as group guarantees—that can gradually increase based on good repayment patterns. Microcredit benefits low-income populations and enterprises that are typically small, labor intensive and growing. The Grameen Bank in Bangladesh, for example, provided credit for the purchase of capital inputs and promoted productive self-employment among the poor and women, while participation in the program had a significant impact on female empowerment.34 Microcredit clients' enterprises have been found to perform better than non-client enterprises in terms of profits, fixed assets and employment.35

Over the past 30 years, the microfinance industry has grown to reach an estimated 200 million clients.³⁶ While having positive impacts on assets and income levels, microfinance institution services may increase vulnerability if borrowers overleverage and pose risks to the financial systems.³⁷ A 2011 survey found that credit risk is the top concern for microfinance professionals in 86 economies.³⁸ The inability of lenders to accurately assess the risk of default contributes to relationshipbased lending. By submitting microcredit data to credit reporting service providers microfinance institutions can minimize problems of asymmetric information. Reporting microfinance data benefits borrowers (by establishing repayment histories that help them obtain loans), microloan lenders (by helping them assess the repayment capacity of their clients) and regulators (by monitoring credit markets and trends).

Microcredit reporting is expanding. In 2015/16 68% of economies in Europe and Central Asia have an operational credit bureau or credit registry that reports microcredit information; 45% in the Middle East and North Africa; 38% in Latin America and

the Caribbean; 31% in Sub-Saharan Africa; 28% in East Asia and the Pacific and 25% in South Asia. In India the growing microfinance market is concentrated in just a few states, leading to multiple cases of lending and over-indebtedness within the same borrower base. Since 2010 IFC has helped India's fastest growing credit bureau, CRIF High Mark, to expand its services to microfinance lenders, ensuring informed lending and promoting financial inclusion.³⁹ In Bolivia, in the three years following the establishment of a microfinance credit reporting system, microcredit lending more than doubled (outpacing a 23% rise in traditional bank lending), and the percentage of nonperforming loans decreased.⁴⁰ Similarly in Bosnia and Herzegovina, the inclusion of microfinance institutions in the credit reporting system contributed to a higher level of financial discipline and a significantly lower level of nonperforming loans.41

CONCLUSION

The lack of access to formal banking continues to represent a hurdle for millions of individuals and firms as the problem of asymmetric information excludes them from traditional credit markets. Casting a wide net of sources of data in the credit reporting system can help to address this problem by making it easier for borrowers to develop a credit history.

Alternative sources of data include leasing and financial corporations, trade creditors, utility companies and microfinance institutions. The credit information that these institutions have on their customers can be used to expand the coverage of the credit reporting systems by providing information on individuals and firms with limited recorded borrowing history. Coverage is higher in those economies where data from these entities are actively collected and distributed by the credit reporting service providers. Additional sources of data can improve the accuracy and scope of the credit reports produced by credit bureaus and credit registries and generate incentives to improve borrower discipline, particularly in economies with weak legal enforcement mechanisms. When more information is available to lenders they can evaluate more clearly the creditworthiness of their potential clients, which ultimately translates into increased access to finance and cheaper loans.

Comprehensive credit reporting is expanding as economies adopt strategies and solutions according to their particular needs. 42 Although CRSPs have made stronger progress in this area in OECD high-income economies and, to a lesser extent, in Latin America and the Caribbean, several emerging economies are adopting innovative approaches to improve the quality and scope of their credit reporting systems. By including data from trade creditors, finance corporations, utility companies and microfinance institutions, these types of initiatives have the potential to improve the chances of getting credit for millions of low-income individuals and firms.

NOTES

This case study was written by Edgar Chavez, Charlotte Nan Jiang and Khrystyna Kushnir.

- 1. World Bank Group 2012.
- 2. Beck and others 2006; Djankov and others 2007
- 3. World Bank Group 2015a.
- 4. Demirgüç-Kunt and others 2015.
- 5. Demirgüç-Kunt and others 2015.
- 6. Enterprise Surveys database (http://www.enterprisesurveys.org/), World Bank.
- 7. Enterprise Surveys database (http://www.enterprisesurveys.org/), World Bank.
- 8. Beck and Demirgüç-Kunt 2006.
- Stein and others 2013.
- 10. Stein and others 2010.
- 11. Diankov and others 2007.
- 12. Houston and others 2010.
- 13. Martinez Peria and Singh 2014.
- 14. Doblas-Madrid and Minetti 2013.
- 15. Brown and Zehnder 2007.
- 16. Houston and others 2010.
- 17. Beck and others 2010.
- A typical example of segmented credit reporting would be information that is collected from banks and is distributed only to such banks.
- 19. Kallberg and Udell 2003. The authors analyze the capacity to correctly predict firm failure of Dun and Bradstreet's Paydex score—which is based on the number of days past due for a firm's last year of trade experiences—in contrast

- with financial statement information of the firm including leverage, quick and net liquid balance ratios
- 20. Agostino and Trivieri 2014.
- 21. Bank of England 2015.
- 22. World Bank Group 1996; World Bank Group 2009.
- 23. World Bank Group 1996.
- 24. Eisfeldt and Rampini 2009; Beck and Demirgüç-Kunt 2006; Berger and Udell 2006.
- 25. World Bank Group 1996.
- 26. World Bank Group 2009.
- 27. Austria, Belgium, Finland, France, Greece, Germany, the Netherlands, Ireland, Italy, Portugal, Slovakia and Spain.
- 28. Kraemer-Eis and Lang 2012.
- 29. European Central Bank 2015
- 30. World Bank, Global Findex Database, 2014.
- El Tiempo. 2015. "Gracias a la compra de celulares, jóvenes entran al mundo del crédito." March 26. http://app.eltiempo.com/economia /sectores/gracias-a-la-compra-de-celulares-jvenes-entran-al-mundo-del-cr-dito/15470719.
- 32. Turner and others 2006.
- World Bank Conference. Financial Infrastructure Week. Brazil, March 15-17, 2010.
- 34. McKernan 2002; Schuler and Hashemi 1994; Steele, Amin and Naved 2001.
- 35. Dunn and Arbuckle 2001.
- 36. World Bank Group 2015a.
- 37. Mosley 2001.
- 38. Lascelles and Mendelson 2009.
- While comprehensive credit reporting helps to promote financial inclusion, the main motivation was to address the problem of multiple lending and over-indebtedness among microfinance clients in India.
- 40. Bustelo 2009.
- 41. Lyman and others 2011.
- 42. Economies must address many challenges to enable comprehensive reporting, including integrating unregulated sectors in the regulatory regime and identifying microfinance borrowers.

Protecting Minority Investors

Achieving sound corporate governance



nvestment is key to private sector development. Yet business risk, political risk and other exogenous factors can turn a seemingly well-calculated investment decision into a loss. The one factor, however, that can be mitigated through adequate regulation is legal risk. Doing Business, through the protecting minority investors indicator set, measures aspects such as the protection of shareholders against directors' misuse of corporate assets for personal gain and the rights and role of shareholders in corporate governance.

When it comes to private sector and capital market development, share-holder protection and empowerment are increasingly elevated to policy goals—even more so following the 2008 global financial crisis.² Policy makers around the world are implementing reforms aimed

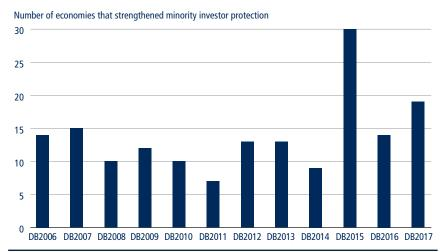
at increasing the involvement of minority shareholders in corporate decisions. In fact, *Doing Business* has recorded and documented 166 reforms to aspects of corporate governance in 100 economies since 2005 (figure 7.1).³

The legal implications of shareholder empowerment have been studied extensively.⁴ The literature has been scarcer, however, on the effect of shareholder empowerment on economic indicators, such as firm value, profitability, cost of capital, or capital market size.⁵ One of the objectives of *Doing Business* is to provide standardized, comparable measurements on the adoption of corporate governance practices across 190 economics that can be tested against economic indicators. Using *Doing Business* data and existing literature, this case study presents empirical evidence on the economic benefits

 Doing Business has recorded and documented 166 reforms to aspects of corporate governance in 100 economies since 2005.

- Since 2013, 54 economies introduced 63 legislative changes strengthening minority shareholder protections: 38 on the extent of conflict of interest regulation index, 17 on the extent of shareholder governance index and eight on both.
- Doing Business data confirm the positive relationship between greater protection of minority shareholders on the one hand and capital market development and access to equity finance on the other.
- India carried out an ambitious, multi-year overhaul of its Companies Act, bringing Indian companies in line with global standards—particularly regarding accountability and corporate governance practices—while ensuring that businesses contribute more to shared prosperity through a quantified and legislated corporate social responsibility requirement.
- When tackling what they referred to as "excessive remuneration in publicly listed companies" Swiss lawmakers opted for a comprehensive reform that also regulated the election and term of board members, their organization in subcommittees and their reporting obligations.

FIGURE 7.1 Protecting minority investors reforms over time



Source: Doing Business database.

Note: The number for Doing Business 2015 includes an amendment to the OHADA (Organization for the Harmonization of Business Law in Africa) Uniform Act on companies, which is applicable in its 17 member states.

of corporate governance practices that promote shareholder protection and empowerment. The study also contributes to defining the concept of sound corporate governance.

WHAT ARE SOUND CORPORATE GOVERNANCE PRACTICES?

Sound corporate governance is the optimal balance between controlling shareholders, minority shareholders, company managers and market regulators. Many studies provide evidence that achieving sound corporate governance promotes economic development through higher returns on equity, efficiency of investment allocation, firm performance and valuation, lower cost of capital and easier access to external financing.⁶

That growing attention is being devoted to corporate governance is neither new nor surprising. Today the Organisation for Economic Co-operation and Development (OECD) principles of corporate governance,⁷ originally developed in 1999 and last updated in 2015, constitute a cornerstone. The American Law Institute, whose corporate governance project was formally initiated in 1978⁸ and materialized into principles in 1992,⁹ is another foundational reference.

Corporate governance and development

Introducing corporate governance principles —as opposed to giving each company complete discretion in determining its internal rules—guarantees a minimum standard through which companies must be directed and controlled.¹⁰ When these rules are violated these principles also provide shareholders with judicial recourse.¹¹ Investors become more willing to finance the business ventures of others without exerting direct control over the affairs of the company.¹² As a result, entrepreneurs can tap into broader sources of financing. With easier access to capital, companies are more

likely to grow, generate tax revenues and create jobs.¹³

The benefits extend beyond greater access to finance. Corporate governance also contributes to value maximization throughout the life of a company. Properly executed, it ensures that companies are run in the best interest of their owners. Executives and managers are given authority to do so efficiently, with sufficient discretion to apply their skills and business acumen. Internal structures and processes are clearly laid out. The risk of mismanagement and abuse is mitigated thanks to increased accountability, predictability and transparency.

The aggregate effect of all companies following sound corporate governance promises significant positive outcomes for the economy overall. Research shows how sound corporate governance can lead to higher returns on equity and greater efficiency.¹⁸ In deciding the rules and practices that individual companies must follow, legal scholars and legislators have traditionally relied on concepts such as legal certainty,19 predictability, equity and enforceability. To empirically assess the relevance of these concepts to the overall performance of an economy, scholars increasingly started to use quantitative analysis tools. The so-called law and economics approach, and its subsequent branching into law and finance, have become an integral part of modern policymaking.²⁰

What does the protecting minority investors indicator set measure?

The protecting minority investors dataset provides data for 38 aspects of

corporate governance in 190 economies, grouped into two sets of three indices each (table 7.1).

The first set of indices focuses on the regulation of conflicts of interest, specifically self-dealing in the context of related-party transactions. A related-party transaction refers to a case where a person has an economic or personal interest in both parties to the transaction. A company executive entering into a supply contract with another company that is wholly owned by his or her spouse is an example of a related-party transaction. Although related-party transactions are not inherently harmful, they are more likely to result in self-dealing—a type of abuse—and therefore require specific regulation. Selfdealing consists of benefiting oneself while under the duty to serve the interests of someone else. In this example, self-dealing would occur if the supply contract were priced above market so as to benefit the spouse at the expense of the company's owners. Unsurprisingly, research shows that protecting against self-dealing is positively associated with capital market development.²¹

The second set of indices provide a more general view of corporate governance practices, ranging from shareholder rights, protection from share dilution, ownership structure and control of the company to managerial compensation and audit transparency. They are derived from recent comparative law and economics research that has analyzed these practices separately in detail, some of which are described hereafter.²²

Overall, these two sets of indices present a positive correlation with stock

TABLE 7.1 Indicators of minority investor protection				
Extent of conflict of interest regulation index	Extent of disclosure index Extent of director liability index Ease of shareholder suits index	Measured since 2004		
Extent of shareholder governance index	Extent of shareholder rights index Extent of ownership and control index Extent of corporate transparency index	Measured since 2014		

market development as measured by market capitalization as a percentage of GDP (figure 7.2).²³ *Doing Business* data confirm the existing research on the positive relationship between greater protection of minority shareholders, capital market development and access to equity finance.²⁴ Subsequent sections provide more evidence from recent research regarding the effects of various corporate governance practices on economic indicators.

How have economies enhanced corporate governance?

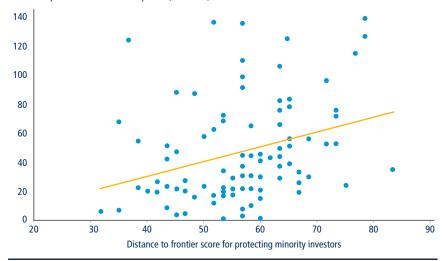
Since 2013, 54 economies introduced 63 legislative changes strengthening minority shareholder protections. Twenty-two of these economies did so by introducing practices and requirements measured by the extent of shareholder governance index introduced in Doing Business 2015 (table 7.2). These economies have used a variety of different legislative approaches to strengthen their minority shareholder protections. As part of an ambitious multi-year overhaul of its Companies Act, for example, India enhanced corporate governance by affirming the right of shareholders of privately held companies to approve the issuance of new shares and their priority thereon. The new version of the Companies Act was enacted in 2013 and its provisions progressively entered into force over the following two years.

While India chose to reform the legal foundation applicable to all companies (its Companies Act), the Dominican Republic chose a different approach, focusing instead on companies that offer securities to the public. Among the changes introduced in 2013 to its Regulations of the Securities Market Law, it granted minority shareholders the right to request an extraordinary meeting and required an external audit of the financial statements of listed companies.

Ecuador and Kazakhstan elected to introduce one piece of legislation containing

FIGURE 7.2 Stronger minority investor protection is associated with greater market capitalization

Market capitalization of listed companies (% of GDP)



Sources: Doing Business database; Bloomberg; World Federation of Exchanges database.

Note: The correlation between market capitalization as a percentage of GDP and the distance to frontier score for protecting minority investors is 0.23. The relationship is significant at the 5% level after controlling for income per capita. The sample includes 91 economies for which data on market capitalization are available for the past 5 years.

amendments to several other legislative instruments. Ecuador's 2014 Law to Strengthen and Optimize the Corporate Sector and the Stock Market, for example, introduced changes to the Securities Market Law, the Commercial Code, the Company Law, the General Law of Financial Institutions and the Code of Civil Procedure, among others. The new law also guarantees a way out for minority shareholders when their company changes hands: if a new investor acquires a majority, he or she must make an offer to purchase the shares of all remaining shareholders. Although Swiss lawmakers had one specific area in mind-excessive remuneration in publicly listed companies—when they issued a federal ordinance in 2013, to tackle the problem effectively they chose a comprehensive response. The result was an ordinance that also regulated the election and term of board members, their organization in subcommittees and their reporting obligations. Similar objectives led the Republic of Korea to enact the Financial Investment Business and Capital Markets Act in 2013. One of its features is the requirement that listed corporations disclose the remuneration of chief officers on an individual basis.

Different rulemaking approaches whether a series of targeted amendments or a one-time complete revision of a code—aimed at different aspects of corporate governance—such as increasing minority shareholder rights or regulating directors and majority shareholders—contribute to better corporate governance practices. Because Doing Business captures outcomes on legal equivalents, these different approaches have a similar impact on its indicators. In other words, to ensure a positive impact on their economy, rather than on benchmarking exercises, policy makers should introduce sounder corporate governance practices in a manner that is consistent with their legal system and tradition. In doing so, policy makers should ensure that different company forms exist, each with different levels of regulatory requirements. Sound corporate governance adapts the compliance burden to company size and revenue. It contributes to creating a "regulatory pyramid," in which companies at the top in terms of market size, turnover, cash flow and systemic importance are also at the top of the regulatory requirements.

TABLE 7.2 Twenty-two economies introduced regulatory changes impacting the extent of shareholder governance index since its inception

		Extent of shareholder governance index		
Year	Economy	Extent of shareholder rights index	Extent of ownership and control index	Extent of corporate transparency index
2015/16	Belarus			✓
	Brunei Darussalam		✓	
	Egypt, Arab Rep.	✓	✓	
	Fiji			✓
	Georgia	✓	✓	
	Kazakhstan	✓	✓	✓
	Macedonia, FYR	✓	✓	
	Mauritania	✓		
	Morocco		✓	✓
	Saudi Arabia		✓	✓
	United Arab Emirates	✓	✓	✓
	Uzbekistan		✓	
	Vanuatu	✓	✓	
	Vietnam		✓	✓
	Egypt, Arab Rep.		✓	
2014/15	Kazakhstan		✓	
	Lithuania	✓	✓	✓
	Rwanda	✓		✓
	Spain	✓		
	United Arab Emirates		✓	
2013/14	Dominican Republic	✓		
	Ecuador		✓	
	India	✓		
	Korea, Rep.			✓
	Switzerland		✓	✓

THE CASE OF SWITZERLAND

How would a typical business owner react if employees could set their own salaries and not necessarily inform the owner what amount they have decided to pay themselves? This is essentially how

companies in many economies determine the remuneration of board members and senior executives vis-à-vis shareholders. In 2014 Switzerland decided that a different model was necessary and enacted an ordinance introducing checks and balances on senior executive compensation.²⁵ Its purpose was to address concerns both

from the public at large and for firm performance.²⁶ The Swiss experience is an example of public opinion-induced corporate governance reform following the 2008 global financial crisis.²⁷ The first step occurred on March 3, 2013, when the Swiss voted in favor of a public consultation initiative best translated as "against remuneration rip-off." It passed with 68% of the votes.²⁸ The Federal Council—the seven-member head of the Swiss government—then drafted a regulation reflecting the consultation's outcome. The Federal Council's ordinance was published on November 20, 2013, and the new requirements entered into force on January 1, 2014.29

A closer look at the legal instruments used by Swiss policy makers illustrates how sound corporate governance improves outcomes. There are two primary mechanisms—disclosure and shareholder vote-through which the ordinance affects corporate governance and therefore firm behavior.30 The disclosure component requires the board of directors to issue a compensation report annually that shows all compensation awarded by the company, directly or indirectly, to members of the board of directors, the executive management and the advisory board.31 It also stipulates an annual disclosure to the public by annexing the compensation report to the financial statements.32 Items to be disclosed include fees, salaries, bonuses, profit sharing, services and benefits in kind. It must also be reviewed by an auditor.33

The policy objective of disclosure is to provide information that would not otherwise be obtainable and on which informed decisions can be made. In practice, however, shareholders rarely read all the information presented to them, be it before deciding to invest in a company or when participating in a general meeting. Thus the primary effect of disclosure is to guide the decisions made by insiders, knowing in advance that they will have to reveal the information later.

The beneficiary of the disclosure also matters. When the intended beneficiary is broad—that is, the public—the primary concern is the reputation and the image of the company. By contrast, where the disclosure is targeted—to the regulator or stock exchange authority—the concern is compliance. In this case, the goal is to be accurate and avoid sanctions by the authorities. These two options have practical policy implications: in particular cases, disclosure to the regulator is preferable. Complex financial and legal submissions, for example, are effective only if reviewed by experts. In other cases, companies should disclose to the public or shareholders at large rather than to the regulator. For regulatory agencies, the only concern would be that the figures are accurate and provide a complete picture of all benefits and incentives in accordance with applicable accounting standards. Shareholders, on the other hand, would decide on the somewhat subjective concept of excessive compensation. Switzerland, therefore, opted for public disclosure. The reform was captured in the 2015 edition of the Doing Business report (figure 7.3).

In addition to disclosure, Switzerland also mandated shareholder vote. The so-called "say on pay" mechanism of the ordinance

applies to proposed compensation, which must be put to a vote and approved by the majority of shareholders to be valid. Unequivocally this results in increased shareholder control. But once again, and similar to disclosure, giving shareholders more say is a means rather than an end. The primary goal is to affect firm behavior. When company insiders know in advance that a decision will be subject to shareholder approval, this changes the nature and content of the decision itself.

Two years after the ordinance entered into force practitioners reported that all listed corporations had implemented the new rules without serious issues. So far, shareholders have approved all compensation proposals, which is unsurprising: firms have adjusted their behavior in anticipation to avoid disapproval.³⁴

Asking shareholders more interesting questions—such as whether or not they agree with the remuneration of their directors and executives—reaps other benefits. For one, it increases the likelihood that shareholders will actively exercise their voting rights at general meetings. According to a survey of 107 investors, the exercise of voting rights in Switzerland increased from 62.9% to 86.1% after the ordinance passed. And

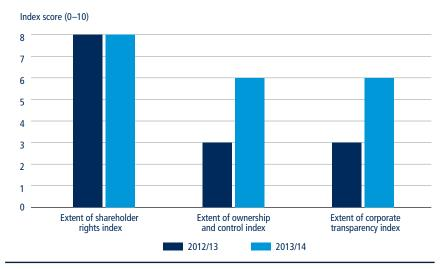
13.9% of investors who actively used their voting rights did so only on compensation.35 At the same time, vote outcomes have been mostly positive. Swiss companies continue to operate normally, managers have not found themselves hindered (contrary to initial concerns) and shareholders have been broadly supportive of the proposals put before them. What has changed following the empowerment of shareholders is the increase in accountability and the sense of having a say in major decisions. This has in turn generated trust and confidence, a crucial commodity for the Swiss Exchange or any other capital market.36

THE CASE OF INDIA

India's experience was unique to that of Switzerland. But the goals—trust and economic growth—were similar. Rather than a popular initiative focused on managerial compensation—albeit a central issue with multiple ramifications—the government of India took on the task of completely overhauling its Companies Act, its primary set of rules governing how businesses are incorporated, owned, managed, rehabilitated or closed when insolvent, and challenged in court. The previous version dated from 1956.

Ambitious and comprehensive legislation takes time. India's lawmaking process started in 2004³⁷ and was followed by years of drafting, redrafting and consultations on the bill. It was finally submitted to parliament in 2012 and passed by the upper house on August 8, 2013. It received the assent of the president shortly after, on August 29. The date of entry into force is less straightforward. India follows an unusual system whereby provisions are not applicable until the Ministry of Corporate Affairs notifies each section; notification typically happens in waves. The first took place in September 2013 with the notification of 98 sections followed by another series of notifications in April 2014. As of June 2016, 282 of the 470 total sections

FIGURE 7.3 Switzerland strengthened shareholder governance as measured by *Doing Business*



were notified and eight provisions of the 1956 Act remain applicable. Despite this piecemeal introduction, it has paid off both in economic terms and in India's performance in *Doing Business*: India's score increased in three of the six indices of the protecting minority investors indicator set (figure 7.4).³⁸

Four objectives guided the drafting of the reformed Companies Act. First, administrative requirements weighing on companies had to be simplified. Second, more transparency had to be instilled in their operations and decision-making structures. Third, the competitiveness of Indian firms had to be increased by bringing them in line with global standards, particularly regarding accountability and corporate governance practices. Lastly, it had to advance all of the above while ensuring that businesses contribute more to shared prosperity in an economy where demographics and income inequality pose stark challenges.

To simplify administrative requirements the minimum paid-in capital was abolished. To instill greater transparency the Act increased disclosure requirements, particularly regarding related-party transactions.³⁹ To bring Indian firms in line with global standards the Act added requirements to disclose

managerial compensation and to have one-third independent directors and at least one woman on the board.40 The fourth objective, however-contributing to greater shared prosperity—garnered the most attention by aspiring that all companies allocate 2% of their net profits to socially responsible projects. In effect, India became the first economy in the world with a quantified and legislated corporate social responsibility (CSR) requirement. However, it is enforceable on a "comply or explain" basis and goes beyond the scope of areas measured by Doing Business.41 In practice, this means that companies who fail to meet the target must simply state so in their annual report and provide a justification. The Act provides a statutory definition of CSR as activities relating to hunger and poverty eradication, education, women empowerment, and health and environmental sustainability, among others.42

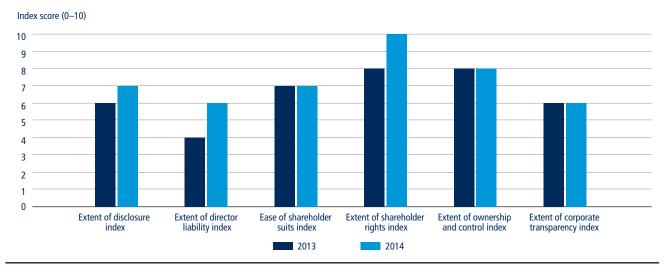
Company regulation is an ongoing process. Since the enactment of the Companies Act, 2013, the Ministry of Corporate Affairs has issued clarifications, notifications and circulars on a regular basis to address ambiguities in the law. Most notably, two sets of amendments were released in August 2014 and in May 2015, highlighting the Indian government's ongoing commitment to reform. On June

4, 2015, it set up a committee tasked with identifying and recommending further amendments to the Act and with centralizing recommendations and concerns from private sector stakeholders and regulatory agencies. 43 The case of India serves as a reminder of the time it takes and the challenges inherent to a holistic legislative overhaul. Piecemeal fixes can be a time- and cost-effective approach, but only a full-fledged legislative reform gives policy makers the opportunity to innovate and sends a strong signal to the business community.

CONCLUSION

Achieving sound corporate governance is not a simple task. It is a specialized and technical area of regulation. Its impact is not as immediate as, for example, facilitating business incorporation or streamlining tax compliance. But thanks to the analytical tools provided by the law and economics approach, research shows that gains for the economy are tangible. At the outset, it increases investor confidence. With easier access to finance, companies can grow and, in so doing, pay more taxes and employ more workers. It is also shown to increase the returns on equity, efficiency of investment allocation and to decrease the cost of capital.

FIGURE 7.4 India's Companies Act 2013 made strides in three indices



The growing body of research on achieving sound corporate governance is also having an impact. Lessons learned from other economies adopting these practices and constant new research—including those using *Doing Business* data—confirm their economic benefit. Although performance on this indicator set is very highly correlated with the stage of economic development, policy makers in developing economies now have a clearer path to introduce effective corporate governance and maximize the potential of their firms.

The majority of the 54 economies that made strides in minority investor protection in the past three years are the ones that have the furthest to go: 44 of them are low- or middle-income economies. To contribute to this effort, Doing Business has doubled the areas of corporate governance included in the protecting minority investors indicator set and expanded it to include regulatory frameworks that are relevant for small and medium-size enterprises. The immediate result is that more strengths, weaknesses and therefore potential improvements can be identified from its annual findings. In addition, researchers, lawyers and policy makers now have a more comprehensive baseline when working toward introducing sounder corporate governance practices.

NOTES

This case study was written by Nadine Abi Chakra, Varun Eknath, Albina Gasanbekova and Hervé Kaddoura.

- Legal risk refers to the risk of loss arising from insufficient, improperly applied or unfavorable legislation and the resulting lawsuits.
- 2. Mukwiri and Siems 2014; Dignam 2013; Reisberg 2013; Cheffins 2009.
- A corporate governance reform is a legislative or regulatory change that increases the level of protection of minority investors as measured by the *Doing Business* protecting minority investors indicators. See the data notes for more details.
- 4. Katelouzou and Siems 2015.
- Bebchuk 2005.
- Asker and others 2015; Claessens 2006; Klapper and Love 2004; Kutan 2015.
- OECD 2015.
- Eisenberg 1993.

- American Law Institute 1992.
- 10. The OECD summarizes corporate governance as a set of relationships between a company's management, its board, its shareholders and other stakeholders. Corporate governance also provides the structure through which the objectives of the company are set, and the means of attaining those objectives and monitoring performance are determined.
- For a discussion on the importance of effective enforcement see Okpara 2011.
- Dyck and Zingales 2004; Holderness 2003; La Porta and others 2000; Shleifer and Vishny 1986.
- 13. Arora 2014; Rupeika-Apoga 2014.
- 14. Ammann and others 2011; Brown and Caylor 2009; Gompers and others 2003.
- 15. Bebchuk and others 1999.
- 16. Aggarwal and others 2009; Denis and Serrano 1996; Grossman and Hart 1982.
- 17. Bebchuk 2013.
- 18. Ates and others 2014; Lan and others 2015; Liljeblom and others 2015.
- Legal certainty may be defined as the consistent application of a rule—the same facts invariably resulting in the same clear, definite and binding decisions.
- 20. Posner 1983; La Porta and others 1996.
- 21. Djankov and others 2008.
- See "Going beyond related-party transactions" in *Doing Business 2015*. See also Black and others 2010; Cremers and Ferrell 2014; Dharmapala and Khanna 2013; McLean and others 2012; Lima and Zoratto 2013; Chen and others 2011; Malhotra and others 2013; Guo and Masulis 2013; Lang and others 2012; Martynova and Renneboog 2011.
- 23. The data for market capitalization as a percentage of GDP are from Bloomberg. The market capitalization figures are calculated from "all shares outstanding." The data do not include exchange traded funds (ETFs) and American depository receipts (ADRs) as they do not directly represent companies. They include only actively traded, primary securities on national exchanges to avoid double counting. Therefore the values will be significantly lower than market capitalization values of an economy's exchanges from other sources. Bloomberg standardizes the figures by dividing market capitalization by GDP to be able to make comparisons among economies. See also Pagano and Volpin 2006; Ali and Aamir 2014.
- 24. Dahya and others 2008.
- 25. Swiss Federal Justice and Police Department. 2013. "Initiative populaire 'contre les rémunérations abusives'." Press release, March 3. Available at http://www.ejpd.admin.ch/ejpd/fr/home/aktuell/abstimmungen/2013-03-03.html/.
- 26. Core and others 1999, for example, find that firms with weaker governance structures have greater agency problems, that CEOs at firms with greater agency problems receive greater compensation and that firms with greater agency problems perform worse.
- 27. Barthold and others 2014.
- 28. Swiss Federal Justice and Police
 Department 2013
- 29. Roberts 2014.

- 30. The ordinance also contains other important features. Only the general meeting of shareholders can now elect the chairman of the board of directors and the members of the compensation committee. The establishment of a compensation committee became mandatory, and provisions on proxies and pension fund schemes were also introduced.
- Disclosure of managerial compensation is one of the practices that are measured by the protecting minority investors indicator set. It was added when the methodology was expanded in 2014.
- Article 13 of the ordinance against excessive compensation in listed companies and Articles 696 and 958e of the Swiss Federal Code of Obligations.
- 33. Articles 13-16 of the ordinance against excessive compensation in listed companies.
- 34. Daeniker and others 2014.
- 35. Swiss Proxy Advisor 2014.
- Over the two-year period after the ordinance against excessive compensation in listed companies became effective, the Swiss Market Index rose by 6.6%.
- 37. Venkateshwaran 2013.
- 38. World Development Indicators database (http://data.worldbank.org/indicator), World Bank; *Doing Business* database.
- 39. Section 188, Indian Companies Act, 2013.
- 40. Section 149, Indian Companies Act, 2013.
- 41. Section 135, Indian Companies Act, 2013.
- 42. Schedule VII, Indian Companies Act, 2013.
- India, Ministry of Corporate Affairs. 2016. Report of the Companies Law Committee. February. http://www.mca.gov.in /Ministry/pdf/Report_Companies_Law _Committee_01022016.pdf/.

Doing Business 2017



Paying TaxesAssessing postfiling processes

- Up until *Doing Business 2016*, the paying taxes indicator set measured the cost of complying with tax obligations up to the filing of tax returns and the payment of taxes due. Filing the return with the tax authority, however, does not imply agreement with the final tax liability. Postfiling processes—such as claiming a value added tax (VAT) refund, undergoing a tax audit or appealing a tax assessment—can be the most challenging interactions that a business has with a tax authority. *Doing Business 2017* expands the paying taxes indicators to include a new measure on postfiling.
- Doing Business data shows that OECD high-income economies process VAT refunds the most efficiently with an average of 14.4 weeks to reimburse the VAT refund. Economies in Europe and Central Asia also perform well with an average refund time of 16 weeks.
- On average, businesses spend six hours correcting an error in an income tax return and preparing any additional documents, submitting the files and making additional payment. Even following immediate voluntary notification by the taxpayer, in 74 economies an error in the income tax return is likely to trigger an audit. In 38 economies this error will lead to a comprehensive audit of the tax return.
- OECD high-income economies as well as Europe and Central Asia economies have the easiest and simplest processes in place to correct a minor mistake in the corporate income tax return.
- An internal administrative review process should be based on a transparent legal framework. This process should be independent and resolve disputes in a timely manner.

axes are important to the proper functioning of an economy. They are the main source of federal, state and local government revenues used to fund health care, education, public transport, unemployment benefits and pensions, among others. While the size of the tax cost imposed on businesses has implications for their ability to invest and grow, the efficiency of the tax administration system is also critical for businesses.1 A low cost of tax compliance and efficient tax-related procedures are advantageous for firms. Overly complicated tax systems are associated with high levels of tax evasion, large informal sectors, more corruption and less investment.² Tax compliance systems should be designed so as not to discourage businesses from participating in the formal economy.

Modern tax systems seek to optimize tax collections while minimizing administrative and taxpayer compliance costs. The most cost-effective tax collection systems are those that encourage the vast majority of taxpayers to meet their tax obligations voluntarily, thereby allowing tax officials to concentrate their efforts on non-compliant taxpayers and other services provided by tax administrations.³ Taxpayers are more likely to comply voluntarily when a tax administration has established a transparent system that is regarded by taxpayers as being honest and fair.

Total tax compliance costs include all major transactions that generate external costs to the taxpayer. Up until *Doing Business 2016*, the paying taxes indicator

set measured only the cost of complying with tax obligations up until the filing of tax returns and the payment of taxes due. However, filing the tax return with the tax authority does not imply agreement with the final tax liability. Postfiling processes—such as claiming a value added tax (VAT) refund, undergoing a tax audit or appealing a tax assessment—can be the most challenging interactions that a business has with a tax authority.

Doing Business 2017 expands the paying taxes indicators to include a new measure of the time businesses spend complying with two postfiling processes: claiming a VAT refund and correcting a mistake in the corporate income tax return. This case study examines these two postfiling procedures across 190 economies and shows where postfiling processes and practices work efficiently and what drives the differences in the overall tax compliance cost across economies. This case study also includes a section on the structure of a first level administrative appeal process. The data on first level administrative appeal process is not included in the distance to frontier score for paying taxes.

VAT REFUNDS

The VAT refund is an integral component of a modern VAT system. In principle, the statutory incidence of VAT is on the final consumer, not on businesses. According to tax policy guidelines set out by the Organisation for Economic Co-operation and Development (OECD) a value

added tax system should be neutral and efficient.4 Some businesses will incur more VAT on their purchases than they collect on their taxable sales in a given tax period and therefore should be entitled to claim the difference from the tax authorities. When businesses incur VAT which is not refunded at all—or reclaimed with delays and large compliance costs—then the principles of neutrality and efficiency are undermined. This alters the nature of VAT by effectively making it a tax on production. Any tax that cannot be recovered by the business could have a distortionary effect on market prices and competition and consequently constrain economic growth.5

Refund processes can be a major weakness of VAT systems. This was the finding of a study that examined the VAT administration refund mechanism in 36 economies around the world.⁶ Even in economies where refund procedures are in place, businesses often find the complexity of the process challenging. The study examined the tax authorities' treatment of excess VAT credits, the size of refund claims, the procedures followed by refund claimants and the time needed for the tax authorities to process refunds. The results showed that statutory time limits for making refunds are crucial but often not applied in practice.

Most VAT systems allow credit to be carried-forward for a specific period of time and offset against future net liabilities to reduce the number of refunds processed. The rationale is that excess VAT credits in one tax period would be followed by periods when net liabilities would absorb the credit brought forward, especially for businesses producing and selling in the domestic market. A refund is paid only if an amount of excess credit remains to be recovered by the taxpayer at the end of the carry-forward period. Some systems also allow a VAT credit in a given tax period to be offset against other current tax liabilities such as income tax. While the option of carryforward is allowed in most VAT systems, it is good practice for economies to put in place an adequate VAT refund system. Because considerable differences in the efficiency of processing VAT cash refunds exist between economies, the paying taxes indicators focus on assessing VAT refund systems.

The IMF's Tax Administration Diagnostic Assessment Tool (TADAT) provides an integrated monitoring framework to measure the performance of an economy's tax administration system across different functions, including the adequacy of its VAT refund system. It does this by measuring the time taken to pay (or offset) refunds.⁷

Like any tax, VAT is prone to fraud and its refund mechanism may be open to abuse by taxpayers.⁸ Delays in processing refunds, therefore, may be the result of concerns over potential fraud. Even when claims reach the finance division responsible for approving them and making payment, there can be delays in transmission. Additional procedural checks at this stage—prompted by a fear of the system being abused—are common.

In some economies a claim for a VAT refund can automatically trigger a costly audit, undermining the overall effectiveness of the system. Effective audit programs and VAT refund payment systems are inextricably linked. Tax audits (direct and indirect) vary in their scope and complexity, ranging from a full audit—which typically entails a comprehensive examination of all information relevant to the calculation of a taxpayer's tax liability in a given period—to a limited scope audit that is restricted to specific issues on the tax return or a single issue audit that is limited to one item. 10

The transactions that lead to substantial VAT refund claims typically include exports, capital expenses, extraordinary losses and startup operations.¹¹ Through its paying taxes indicators, *Doing Business* measures the efficiency of VAT refunds by analyzing the case of capital expenses.

The Doing Business case study company, TaxpayerCo., is a domestic business that does not participate in foreign trade. It performs a general industrial and commercial activity in the domestic market and is in its second year of operation. TaxpayerCo. meets the VAT threshold for registration and its monthly sales and monthly operating expenses are fixed throughout the year resulting in a positive output VAT payable to the tax authorities within each accounting period. The case study scenario has been expanded to include a capital purchase of a machine in the month of June; this substantial capital expenditure results in input VAT exceeding output VAT in the month of June.

Compliance with VAT refunds

In principle, when input VAT exceeds output VAT the amount should be paid as a refund to a registered business within the time period stipulated in the legislation. In practice, however, only 93 of the economies covered by Doing Business allow for a VAT cash refund in this scenario. Some economies restrict the right to receive an immediate cash refund to specific types of taxpayers such as exporters, embassies and nonprofit organizations. This is the case in 43 economies including Belarus, Bolivia, Colombia, the Dominican Republic, Ecuador, Kazakhstan, Kenya, Mali and the Philippines. In Ecuador VAT refunds are limited to exporters, embassies, diplomatic missions, some specific nongovernment entities and international cargo companies. In Armenia cash refunds are only allowed when zero-rated VAT transactions (primarily exports) exceed 20% of all transactions.

In some economies businesses are only allowed to claim a cash refund after rolling over the excess credit for a specified period of time (for example, four months). The net VAT balance is refunded to the business only when this period ends. This is the case in 21 economies included in *Doing Business*. ¹² In Albania, Azerbaijan, Cambodia, The Gambia, Lesotho, Malawi and St. Lucia, businesses must carry

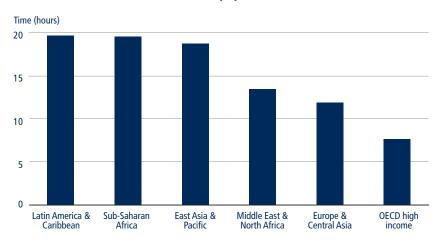
forward the excess input VAT for three months before a cash refund can be given. In other economies—typically those with a weaker administrative or financial capacity to handle cash refunds—the legislation may not permit refunds outright. Instead, tax authorities require businesses to carry forward the claim and offset the excess amount against future output VAT. This is the case in Grenada, Guinea-Bissau, Sudan and República Bolivariana de Venezuela. In these two groups of economies it is common to make exceptions for exporters in relation to domestic supply. Twenty-eight economies do not levy VAT.

In 68 of the 93 economies that allow for VAT cash refunds (as in the *Doing Business* case scenario) the legal framework includes a time limit to repay the VAT refund starting from the moment the refund was requested. These time limits are always applied in practice in only 29 economies (21 of these economies are high-income economies). In only 28 of the 93 economies, a claim for a VAT refund does not ordinarily lead to an audit being conducted.¹³

In 46 economies the VAT refund due is calculated and requested within the standard VAT return, which is submitted for each accounting period and without additional work. The main purpose of filing a VAT return is to provide a summary of the output and input VAT activities that result in the net VAT payable or due (as credit or refund). For these economies the compliance time to prepare and request a VAT refund is minimal because it simply requires ticking a box. Twenty-one of these economies are OECD high-income economies. Furthermore eight of the 14 economies where taxpayers will not face an audit-and therefore will not spend additional time complying with the requirements of the auditor—are OECD high-income economies. This partly explains the average low compliance time in the region (figure 8.1).

In Germany, the Republic of Korea and the Netherlands, taxpayers request a

FIGURE 8.1 Complying with VAT refund processes is most challenging in Latin America and the Caribbean, followed closely by Sub-Saharan Africa



Source: Doing Business database.

Note: South Asia is not included in the figure because VAT refunds are available in only one economy (Bangladesh).

VAT refund by simply checking a box on the standard VAT return. Taxpayers do not need to submit any additional documents to substantiate the claim and it is unlikely that this specific case study scenario of a domestic capital purchase would trigger an audit. In all three economies, the standard VAT return is submitted electronically.

However, some economies require businesses to file a separate application, letter or form for a VAT refund or to complete a specific section in the VAT return as well as to prepare some additional documentation to substantiate the claim (for example, the contract with the supplier of the machine). This is the case in Azerbaijan, Bangladesh, Costa Rica, Cyprus, Mexico, Senegal, St. Lucia and Sweden, among others. In these economies businesses spend on average 5.2 hours gathering the required information, calculating the claim and preparing the refund application and other documentation before submitting them to the relevant authority.

The requirements in these cases vary from simply completing a specific section of the standard VAT return to submitting a specific refund application. In Switzerland, for example, taxpayers would need to

complete a section of the VAT return. It takes taxpayers in Switzerland 1.5 hours to gather the necessary information from internal sources and to complete the relevant section. The VAT return is submitted electronically. In Moldova, however, taxpayers must submit a specific VAT refund form and it is highly likely that a field audit would be triggered by the refund request.

Completing a VAT refund process

A request for a VAT cash refund is likely to trigger an audit in 65 economies covered by Doing Business. As a general rule the refunds are paid upon completion of the audit and not at the end of the statutory period. This adds time and costs for businesses to comply with auditor requests and the payment of the cash refund is further delayed. Businesses in these economies spend on average 14.7 hours complying with the requirements of the auditor in terms of document preparation, engage in several rounds of interactions with the auditor that last on average 7.9 weeks and wait an additional 5.6 weeks until the final audit decision is made. Of the 65 economies, businesses are likely to undergo a field audit in 34, a correspondence audit in 22 and an office audit in nine. Businesses subjected to a field audit would spend on average an additional 7.7 hours complying with the auditor's requirements compared to businesses subjected to a correspondence audit.

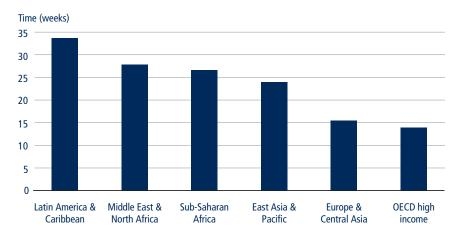
In Canada, Denmark, Estonia and Norway the request for a VAT refund is likely to trigger a correspondence audit, which requires less interaction with the auditor and less paperwork. By contrast, in most of the economies in Sub-Saharan Africa where an audit is likely to take place, taxpayers are exposed to a field audit in which the auditor visits the premises of the taxpayer. This is the case in Botswana, The Gambia, Malawi, Niger, Zambia and Zimbabwe.

The OECD high-income economies process VAT refunds most efficiently with an average of 14.4 weeks to reimburse a VAT refund (including some economies where an audit is likely to be conducted). Economies in Europe and Central Asia also perform well with an average refund processing time of 16 weeks (figure 8.2). This implies that those economies provide refunds in a manner that is less likely to expose businesses to unnecessary administrative costs and detrimental cash flow impacts.

From the moment a taxpayer submits a VAT refund request in Austria, it takes only one week for the tax authority to issue a refund. And it is unlikely that the request would trigger an audit. The refund is processed electronically through online banking. In Estonia, despite the fact that the claim for a VAT refund per the case scenario is highly likely to trigger a correspondence audit, the process is efficient. The VAT refund is reimbursed in 1.7 weeks on average assuming the refund is approved. This includes the time spent by the taxpayer engaging with the auditor and the time waiting until the final tax assessment is issued.

The experience in economies in other regions is less favorable. Obtaining a VAT refund in Latin America and the Caribbean takes on average 35 weeks. In the Middle East and North Africa and

FIGURE 8.2 The process of obtaining a VAT refund is most efficient in OECD high-income economies



Source: Doing Business database.

Note: South Asia is not included in the figure because VAT refunds are available in only one economy (Bangladesh).

Sub-Saharan Africa it takes on average 28.8 and 27.5 weeks, respectively, to obtain a VAT refund. The sample for Latin America and the Caribbean includes only nine economies (the other economies do not allow for VAT cash refund per the case study scenario). The Middle East and North Africa sample consists of only six economies as most economies in the region do not levy any type of consumption tax. However, in Sub-Saharan Africa the story is different: the refund waiting time is longer because in most of the economies in the region where cash refund is allowed, taxpayers are likely to be audited before the refund is approved.

The efficiency of the VAT refund process in OECD high-income economies is partly attributable to the commitment of all OECD members to apply the OECD International VAT Guidelines. ¹⁴ Furthermore, the binding nature of the 2010 European Union (EU) Directives on VAT implementation ensures that refunds are processed fully and efficiently.

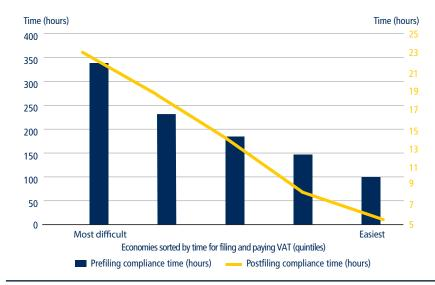
A major determinant of the ability of revenue authorities to provide good standards of service for the repayment of VAT refund claims is the availability and use of modern electronic services (such as electronic filing, pre-population

and direct crediting of VAT refunds). VAT refunds are paid electronically in only 30 economies covered by *Doing Business*. Delays in VAT refund payments may arise if, for example, the finance division that is tasked with checking and approving the claim is forced to make additional procedural checks to guard against fraud before payment is made.¹⁵

Laws provide for interest to be paid on late VAT refunds by the tax authorities in 70 economies covered by *Doing Business*. However, the payment of interest is always applied in practice in only 32 economies. The prescribed interest period typically begins when the tax authority fails to refund VAT within the prescribed statutory deadlines.

There is a positive correlation between the time to comply with a VAT refund process and the time to comply with filing the standard VAT return and payment of VAT liabilities (figure 8.3). This suggests that spending time up front to comply with the requirements of the tax system does not necessarily translate into an easier time postfiling. Indeed, in economies with tax systems that are more difficult to comply with when filing taxes, the entire process is more likely to be challenging.

FIGURE 8.3 Economies with complex VAT postfiling processes also tend to have high compliance times for VAT prefiling



TAX AUDITS

A tax audit is one of the most sensitive interactions between a taxpayer and a tax authority. Although tax audits have a role in ensuring tax compliance, they impose a burden on the taxpayer to a greater or lesser extent depending on the number and type of interactions (field visit by the auditor or office visit by the taxpayer) and the level of documentation requested by the auditor. It is therefore essential that the right legal framework is in place to ensure integrity in the way tax authorities carry out audits.¹⁶ Additionally, an audit must have defined start and end points and the taxpayer must be notified once the audit process is completed.

A risk-based approach takes into consideration different aspects of a business such as historical compliance, industry characteristics, debt-credit ratios for VAT-registered businesses and firm size. Characteristics of firms are also used to better assess which businesses are most prone to tax evasion. One study showed that data-mining techniques for auditing, regardless of the technique, captured more noncompliant taxpayers

than random audits.¹⁷ In a risk-based approach the exact criteria used to capture noncompliant firms, however, should be concealed to prevent taxpayers from purposefully planning how to avoid detection and to allow for a degree of uncertainty to drive voluntary compliance.¹⁸ Most economies have risk assessment systems in place to select companies for tax audits and the basis on which these companies are selected is not disclosed. Despite being a postfiling procedure, audit strategies set by tax authorities can have a fundamental impact on the way businesses file and pay taxes.

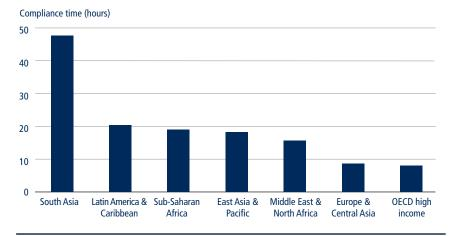
To analyze audits of direct taxes the Doing Business case study scenario was expanded to assume that TaxpayerCo. made a simple error in the calculation of its income tax liability, leading to an incorrect corporate income tax return and consequently an underpayment of income tax liability due. TaxpayerCo. discovered the error and voluntarily notified the tax authority. In all economies that levy corporate income tax—only 10 out of 190 do not—taxpayers can notify the authorities of the error, submit an amended return and any additional documentation

(typically a letter explaining the error and, in some cases, amended financial statements) and pay the difference immediately. On average, businesses spend six hours preparing the amended return and any additional documents, submitting the files and making payment. In 74 economies—even following immediate notification by the taxpayer—the error in the income tax return is likely to trigger an audit. On average taxpayers will spend 24.7 hours complying with the requirements of the auditor, spend 10.6 weeks going through several rounds of interactions with the auditor and wait 6.7 weeks for the auditor to issue the final decision on the tax assessment.

In 38 economies this error will lead to a comprehensive audit of the income tax return, requiring that additional time be spent by businesses. And in the majority of cases the auditor will visit the taxpayer's premises. OECD high-income economies as well as Europe and Central Asia economies have the easiest and simplest processes in place to correct a minor mistake in the income tax return (figure 8.4). A mistake in the income tax return does not automatically trigger an audit by the tax authorities in 25 OECD highincome economies. Taxpayers need only to submit an amended return and, in some cases, additional documentation and pay the difference in balance of tax due. In Latin America and the Caribbean taxpayers suffer the most from a lengthy process to correct a minor mistake in an income tax return. In most cases this process will involve an audit imposing a waiting time on taxpayers until the final assessment is issued (figure 8.5).

In Portugal and Estonia, taxpayers must only submit an amended tax return and make the necessary payment at the moment of submission. It takes taxpayers half an hour to prepare the amended return and another half an hour to submit it electronically. The payment is also made online. In these economies, the case study scenario of a minor mistake in the income tax return is not likely to

FIGURE 8.4 Correcting an income tax return is easiest in OECD high-income economies, followed closely by Europe and Central Asia economies



trigger an audit. In New Zealand, taxpayers must submit a specific voluntary disclosure form—which takes on average three hours to prepare—with the submission and payment being made electronically. Similarly, taxpayers are unlikely to be exposed to an audit in the case measured in *Doing Business*.

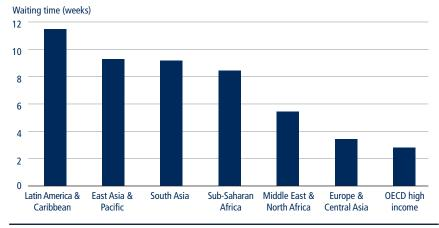
In Brazil, Honduras, Nicaragua and Peru the fact that taxpayers erroneously declared and underpaid their income tax liability would likely trigger a field audit by the tax authorities. In Peru taxpayers will undergo a comprehensive audit of all items on the income tax return, requiring

interaction with the auditor for around six weeks and waiting an additional seven weeks for the auditor to issue the final assessment.

ADMINISTRATIVE TAX APPEALS

Tax disputes are common in any tax system. Disputes between a tax authority and taxpayers must be resolved in a fair, timely and efficient manner.¹⁹ In the first instance, taxpayers should attempt to settle their final tax assessment with the tax authority. If a dispute continues, however, taxpayers

FIGURE 8.5 The audit time resulting from a simple mistake in an income tax return is the longest in Latin America and the Caribbean



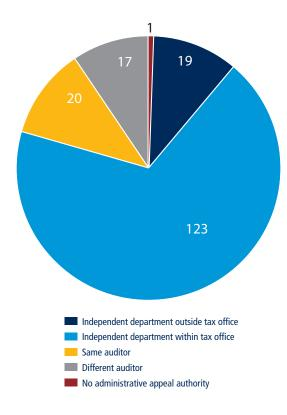
Source: Doing Business database.

should have the opportunity—within a prescribed period of time—to seek resolution from a special administrative appeal board or department. The creation of boards of appeal within tax administrations is considered by the OECD as an effective tool for addressing and resolving complaints and avoiding the overburdening of the courts.²⁰ A serious backlog of tax cases threatens revenue collection.²¹

Resolving tax disputes in a way that is independent, fast and fair is important. The IMF's TADAT tool also assesses the adequacy of tax dispute resolution by looking at whether an appropriately graduated mechanism of administrative and judicial review is available, whether the administrative review mechanism is independent of the audit process and whether information on the appeal process is published. An internal administrative review process must safeguard a taxpayer's right to challenge an assessment resulting from a tax audit. The process should be based on a legal framework that is known by taxpayers, is easily accessible and independent and resolves disputed matters in a timely manner. Internal reviews can be achieved through a separate appeals division, a senior official that does not directly supervise the original case auditor or a new auditor with no previous knowledge of the case. Operational manuals should be developed, decisions should be published and annual appeal statistics should be reported—helping to create a positive public perception of the tax administration's integrity.

Through the paying taxes indicators, *Doing Business* conducts research on what kind of first level administrative appeal process exists in an economy following a corporate income tax audit where a taxpayer disagrees with the tax authority's final decision. The data on first level administrative appeal process are not included in the distance to frontier score for paying taxes. In 123 economies the first level administrative appeal authority is an independent department within the tax office (figure 8.6).

FIGURE 8.6 Most economies have an independent department within the tax office for taxpayer appeals



Appeal guidelines are available to tax-payers either through a printed publication, online or in person at the tax office in the 171 of the 180 economies covered by *Doing Business* that levy corporate income tax. In 102 economies the legal framework imposes timeframes on the taxpayer and the appeal authority for each stage of the appeal process. In only 47 economies, however, respondents reported that the time limits are consistently applied in practice.

In Chile a taxpayer can appeal to the regional director of the Chilean Internal Revenue Service (SII) following a corporate income tax audit where the taxpayer disagrees with the tax authority's final decision. Guidelines on how to appeal the decision and the timeframe to conclude the process are easily accessible to the public through the SII's website. By law, the Chilean Tax Code sets a time limit of 50 days for the

SII's regional director to issue a decision on the appeal. This time limit is applied in practice.

CONCLUSION

Little is known about the tax compliance cost of postfiling procedures. This analysis is therefore intended to generate new research to better understand firms' decisions and the dynamics in developing economies, to highlight which processes and practices work—and which do not—and, eventually, to induce governments to reform and enhance their postfiling processes.

The new indicator on the adequacy of postfiling processes provides policy makers who are dealing with the challenge of designing an optimal tax system with a broader dataset that allows them to

benchmark their economy against others on the administrative burden of complying with postfiling procedures.

NOTES

This case study was written by Emily Jane Bourke, Joanna Nasr, Nadia Novik and Rodrigo A. Sarmento de Beires

- For more on the World Bank Enterprise Surveys, see the website at http://www.enterprisesurveys.org.
- 2. Diankov and others 2010.
- 3. IMF 2015a.
- 4. OECD 2014c.
- 5. OECD 2014c.
- 6. Harrison and Krelove 2005.
- For more information on the Tax Administration
 Diagnostic Assessment
 Tool (TADAT), see the website at
 http://www.tadat.org/.
- 8. Keen and Smith 2007.
- 9. Harrison and Krelove 2005.
- 10. OECD 2006a.
- 11. The key point for exports is that the supplies are taxable but zero-rated as they are taxed at the destination economy leading to input VAT being offset against zero output VAT. The notion of claiming a VAT refund immediately for substantial capital expenditure in an accounting period is that the recoverable amount of input VAT in that period could be large and result in excess input tax credit or a refund claim for the period. Extraordinary events—such as fire, flood or seasonal trends—may lower sales activities over periods of time or even halt sales while the business continues filing regular VAT returns. Lastly, new businesses would register for VAT based on the sales that they expect to make even before they start making actual sales. This means that new businesses could offset input VAT on start-up expenses against a minimal output VAT, resulting in a VAT refund claim.
- These economies are Albania; Antigua and Barbuda; Azerbaijan; Bulgaria; Cambodia; Dominica; The Gambia; Guyana; Jordan; Kiribati; Lesotho; Malawi; Nepal; Pakistan; Seychelles; St. Kitts and Nevis; St. Lucia; Tanzania; Tonga; Tunisia; and Vietnam.
- 13. These economies are Austria; Barbados; Belize; Costa Rica; Croatia; Cyprus; Ethiopia; Finland; France; Germany; the Islamic Republic of Iran; Ireland; the Republic of Korea; Latvia; Lithuania; Malta; Netherlands; New Zealand; Papua New Guinea; Portugal; Samoa; Seychelles; Slovenia; Spain; Sweden; Switzerland; Taiwan, China; and the Republic of Yemen.
- 14. OECD 2014c.
- 15. Child 2008.
- 16. OECD 2006a.
- 17. Gupta and Nagadevara 2007.
- 18. Alm and McKee 2006; Khwaja, Awasthi and Loeprick 2011.
- 19. Thuronyi 2003.
- 20. OECD 2010.
- 21. Gordon 1996.

Trading Across Borders *Technology gains in trade facilitation*

Doing Business 2017



n the era of digital advancement and constant innovation, international trade has greatly benefitted from the development and integration of various electronic interfaces. Aspiring to advance cross-border trade through the use of digital technologies and electronic services, the World Customs Organization (WCO) declared 2016 the Year of Digital Customs. The WCO placed a special emphasis on the coordination of customs activities such as automated customs clearance systems, the implementation of single windows as well as improvement of electronic information exchanges. The goal of these activities is to promote the free flow of information and increase transparency while improving the efficiency of day-to-day trade processes.1 Adding to this effort, the Doing Business trading across borders indicator set measures technological advancement in the area of trade facilitation by collecting data on the time and cost of customs clearance and inspections procedures.² For the first time this year, the indicators collect data on the use and advancement of single windows around the world. For this purpose, Doing Business defines a single window as a system that receives trade-related information and disseminates it to all the relevant governmental authorities, thus systematically coordinating controls throughout trade processes. The new data on single windows capture the different levels of their integration and digitalization.3

THE ADVANCEMENT OF SINGLE WINDOWS

International trade has evolved into a complex network of actors, both within and outside sovereign borders. Trade processes involve not only government authorities and private firms but also customs brokers, commercial banks, vendors, insurance companies and freight forwarders.4 For example, at least nine institutions play a role in the process of exporting coffee from Colombia to the United States. First, the National Institute of Food and Drug Monitoring issues a phytosanitary certificate, which ensures that the coffee meets current sanitary standards. The Colombia Coffee Growers Federation then issues a certificate that attests to the quality of the shipment.5 The Colombian Agricultural Institute then conducts a phytosanitary inspection while the antinarcotics police perform security inspections and customs clears the freight. The exporter must obtain a certificate of origin from the Colombian Chamber of Commerce to comply with the U.S.-Colombia Trade Promotion Agreement. And these are only the steps that must be completed in Colombia. Once the shipment of coffee reaches the United States, it has to go through clearance with the U.S. Customs and Border Protection, Food and Drug Administration and the U.S. Department of Agriculture. Remarkably, the Colombian example is a relatively simple one compared to most

- Increased national trade digitalization leads to efficiency gains for exporters and importers.
- Many single windows have a high level of sophistication and consist of complex networks of regulatory agencies and private actors. This is the case of the Ventanilla Única de Comercio Exterior (VUCE) in Colombia, which connects multiple public agencies and several private companies with exporters, importers, customs agents and brokers.
- Sweden was one of the first economies to introduce a national single window in 1989. Since then, the system has evolved from an export statistics platform to a comprehensive trade facilitation tool.
- Seaports maintain their competitive edge through the automation and modernization of port infrastructure.
- Economies that perform well on the trading across borders indicators also tend to have lower levels of corruption.

other trade-related interactions worldwide. To ensure effective coordination, Colombia developed a single window system for foreign trade—the Ventanilla Única de Comercio Exterior (VUCE)—in the early 2000s. The single window connects 21 public agencies and three private companies (that provide e-signature certificates and legal information) with importers, exporters, customs agents and brokers through an online platform that allows users to request approvals, authorizations and other certifications needed to import and export goods. In addition, tax identification and business registration records are available to the agencies integrated into the system.

In the early 1980s governments and international organizations recognized the need to facilitate the coordination of multiple trade actors to make crossborder trade more cost effective and time efficient. Trade processes gradually began to shift from physical to electronic platforms. One of the first attempts to create a trade electronic platform took place when the United Nations Conference on Trade and Development (UNCTAD) launched an automated customs data management system, the Automated System for Customs Data (ASYCUDA).6 Following a request from the Economic Community of West African States (ECOWAS) in 1981 for technical assistance to collect foreign trade statistics from its member states. UNCTAD developed customs software covering most foreign trade procedures. The focus of the ASYCUDA software is trade facilitation, customs clearance, fiscal control and operational capacity, allowing for the replicability and adaptability of its software in a cost-effective manner. The program, which is implemented free of charge by UNCTAD, currently is installed or being installed in over 90 economies worldwide.

In most cases, ASYCUDA yields positive results for all parties involved. Traders benefit from faster customs formalities and governments report an increase

in customs revenue.7 As a result of the introduction of ASYCUDA in the Philippines in 1996 and Sri Lanka in 1994, in the first year of implementation customs revenues increased by more than \$215 million and \$100 million, respectively.8 Similarly, St. Lucia has benefited from the implementation of ASYCUDA. Customs brokers no longer need to visit multiple customs clearance officers or government agencies to verify and obtain documents as most of the paperwork is verified automatically. By enabling the rapid electronic submission of documents, the overall customs clearance process in St. Lucia has been reduced by 24 hours since implementation. However, not all of the economies that adopted the ASYCUDA program managed to achieve the desired results. The Comoros, for example, introduced the ASYCUDA software in 2010 but it was not used widely by local traders. Electricity cuts and shortages made the system unreliable during regular business hours; the private sector did not experience the expected positive impact from the implementation of the program.

As trade chains have become increasingly globalized, the demand for the coordination of diverse trade actors has continued to rise. Many economies have needed to move beyond relatively simple customs electronic data interchange systems, such as ASYCUDA, and toward a more inclusive and sophisticated platform: the single window. The importance of the adoption and integration of single windows in trade has been highlighted by the Bali Agreement of the World Trade Organization (WTO), particularly in the context of developing economies.

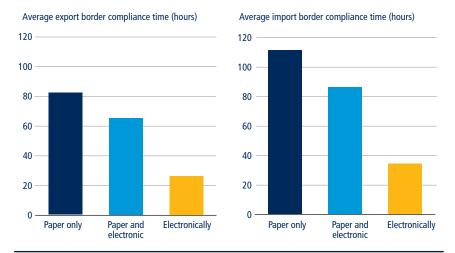
The level of national digitalization, specifically regarding cross-border trade, has been shown to have a significant impact on economic growth.¹¹ Specifically, studies have found that an increase of an economy's digitalization score by just 10% leads to a 0.75% growth in GDP.¹² Research also demonstrates the positive impact of single window systems on

increasing the number of exporting firms and on improving international trade flows.¹³ In Costa Rica, for example, the implementation of streamlined procedures to process export permits through a single window resulted in an increase in the number of exporters by 22.4%.14 Moreover, Doing Business data show that traders in economies with fully operational electronic systems (that allow for export and import customs declarations to be submitted and processed online) spend considerably less time on customs clearance (figure 9.1). Recognizing the positive impact of digitalization, governments and international institutions worldwide have dedicated significant resources to modernizing border compliance processes.

Challenges of establishing single windows

In 2005, the United Nations Centre for Trade Facilitation and Electronic Business defined a single window as a platform that enables trade stakeholders to submit documentation and other relevant information through a single point of entry in a standardized way in order to complete export, import and transit procedures.¹⁵ However, over the past decade, the concept of a single window has expanded to include the entire evolution of electronic systems, including customs automation, trade point portals, electronic data interchange techniques, agency-specific single windows, national single windows, and even regional and global single windows (figure 9.2).16 Due to the multifaceted nature of electronic interchange systems, national governments and international development organizations face numerous obstacles in coordinating the implementation of comprehensive single window platforms. Furthermore, cross-country comparability is complicated by the fact that different economies choose to introduce single windows of varying complexity. Mauritius' single window, TradeNet, is mostly focused on customs procedures and currently the system only includes the Mauritius Revenue Authority,

FIGURE 9.1 Trade digitalization leads to efficiency gains for both exporters and importers



Note: The relationship is significant at the 1% level after controlling for income per capita. The three categories are: only paper submission of customs declaration is possible; both paper and electronic submissions are in use; and only electronic submission is possible. The sample includes 165 economies.

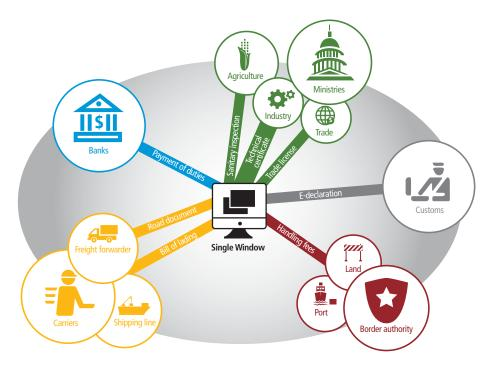
the Mauritius Port Authority and the Mauritius Chamber of Commerce and Industry.¹⁷ In Australia, by contrast, the Customs and Border Protection Service Integrated Cargo System incorporates

a broad range of government agencies. The Australian single window connects customs authorities, quarantine authorities and meat producers. These actors work closely throughout the

production and trade processes, conducting sanitary inspections and issuing sanitary certificates. ¹⁸

Single windows may suffer from various institutional and regulatory limitations that stem from conflicting interests related to technical standards, data harmonization and information sharing.¹⁹ Border operations, especially those managed by customs authorities, are legislated at the national level. As such, governments and development organizations must first convince different political actors of the need to integrate and modernize trade operations.²⁰ Moreover, because the information technology suppliers of the electronic systems are third parties with complex contractual relationships with governments, change can be slow. Beyond agreeing on the scope of work and bringing together different stakeholders, implementation of a single window can entail a number of organizational complexities. The cost may also vary depending on the parties involved and the level of integration. The

FIGURE 9.2 Some single windows have a high level of sophistication, encompassing complex networks of regulatory agencies and private actors



single window for exports in Guatemala, for example, was developed by the private sector for less than \$1 million, with ongoing operational costs of \$1.2 million per year. Users of the Guatemalan single window pay a fee for each transaction in addition to a flat monthly fee. Conversely, the single window in Malaysia, which covers both exports and imports, was established through a public-private partnership and cost about \$3.5 million.²¹

One study shows that among 12 selected trade facilitation mechanisms, single windows generate one of the largest longterm cost savings despite having some of the highest setup and operating costs and an average implementation time of about four years.²² Despite the different uses and applications of single windows, the benefits outweigh the costs of developing a comprehensive framework integrating multiple trade actors. These benefits include improved revenue yields and the adoption of control risk management techniques for governments, as well as enhanced predictability, reduced costs and fewer delays for traders.²³ As a result of implementing an electronic data interchange system in the Philippines, customs custody time was reduced to 4-6 hours for "green channel" shipments (from 6-8 days previously).²⁴ Albania also significantly reduced the time spent in customs by adopting a digital risk-based border inspection process. Between 2007 and 2012, this process reduced the days goods spent in Albanian customs by 7% and boosted the value of imports also by 7%.²⁵ The implementation of this electronic facility, based on ASYCUDA modules for risk management, was recognized as a positive reform in the Doing Business 2016 report.

The implementation of a single window in Singapore yielded positive results. Following a recession in the 1980s, Singapore's government set up a high-level committee to improve economic competitiveness. One of the committee's recommendations was to increase the use of information technology in trade.

Singapore's single window for trade, TradeNet, one of the first such systems put in place in the world, began operating in 1989 as an electronic data interchange system that allowed the computer-to-computer exchange of structured messages between the government and members of Singapore's trading community.²⁶ TradeNet now handles more than 30,000 declarations a day, processes 99% of permits in just 10 minutes and receives all monetary collections through interbank transactions.²⁷ Regarding cost, trading firms report savings of between 25% and 30% in document processing.²⁸

Sweden was also one of the first countries to introduce a national single window. The first steps toward the implementation of the Swedish single window were taken in 1989 with the development of the Customs Information System (CIS) by the Swedish customs authorities. During this initial stage, the CIS was an online platform that recorded export statistics electronically to the statistics bureau. The system gradually evolved from an export data exchange to a comprehensive single window that encompasses exports, imports and transit goods' procedures. Currently, the Swedish single window connects customs not only to the statistics bureau but also to other important international trade actors.²⁹ Clearing goods in Sweden is easy and straightforward. The trader or representative submits the customs declaration online; even though paper copies are still allowed, they are rarely used. Customs processes the relevant information and if a license or a permit from other agencies is required it is requested automatically through the single window.30 Even though the use of the online system is not compulsory, 94% of customs declarations are submitted electronically, and approximately 12,000 companies and 7,000 citizens use it.31 The platform operates 24 hours a day, seven days a week and is free of charge.

Over time single windows have moved beyond national boundaries, encompassing entire geographic regions. In synchronization with national single window efforts, electronically integrated regional systems are on the rise. The Association of South East Asian Nations (ASEAN)³² Single Window (ASW) initiative, which was adopted and endorsed during the Ninth ASEAN Summit in 2003, aims to integrate the national single windows of ASEAN countries by allowing the electronic exchange of customs information and expediting cargo clearance. The regional single window is expected to reduce the overall cost of trading by 8%, with the largest savings arising from a reduction in documentation dispatch costs.33 The implementation of the ASW is being carried out gradually; member states are currently in the process of implementing their respective domestic ratifications. A significant challenge has been the fact that most ASEAN member states have their own customs regimes and relevant legislation in place, which can be difficult to reconcile with new regional legislation.

Efforts toward electronic regional integration are also underway in Latin America and the Caribbean. The Inter-American Network of International Trade Single Windows (Red VUCE) initiative was launched in 2011 as a forum to promote cooperation and peer-to-peer learning among national single windows in Latin America and the Caribbean, with the goal of reducing the time and cost of trading in the region.³⁴ During its fifth meeting in 2014, Red VUCE representatives agreed to launch a pilot project that will allow interoperability of single windows in the region with the primary objective of eliminating paper copies of documents and interconnecting the single windows of Chile, Colombia, Mexico and Peru, the four founding members of the Pacific Alliance, by 2016.35

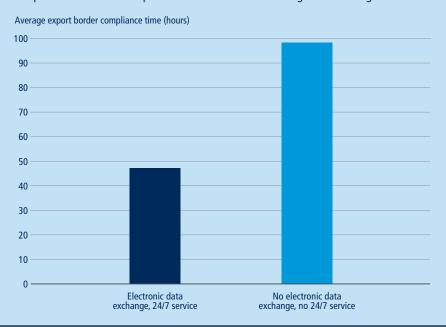
Economies that trade through seaports maintain their competitive edge not only through the use of electronic services and single windows but also through the automation and modernization of port infrastructure (box 9.1).

BOX 9.1 Improving trade efficiency through port and customs automation

The ability of ports to ensure timely cargo transfers is a vital dimension of their competitiveness. Efficient ports are not only technologically advanced—using robots and automated container handling—but also employ digital platforms, such as port community systems, to ensure the smooth and reliable transfer of information between all members of the seaport network. Efficient ports generate many economic benefits, including increased trade volume, lower trade costs, and higher employment and foreign investment. Port quality impacts entire supply chains and even the economies of nearby cities.

Studies show the importance of port efficiency for trade facilitation and regional development. According to one study, port efficiency is a crucial determinant of shipping costs: improving port efficiency from the 25th to the 75th percentile reduces shipping costs by around 12%. Furthermore, reductions in inefficiencies associated with transport costs from the 25th to 75th percentile imply an increase in bilateral trade of around 25%.^a Another study, on the economic impact of the port cluster in Rotterdam, suggests that the value added of the port accounts for approximately 10% of regional GDP.^b The Le Havre/Rouen port cluster had an even higher share of regional GDP (21%).^c Going beyond port automation, data show that, on average, economies with full-time automated processing systems for customs agencies—as well as electronic data exchange platforms—take significantly less time to move exported goods compared to ones where full-time automation is not implemented (see figure). Port and customs automation make the exporting process more efficient. Moreover, data suggest that around-the-clock automated processing systems are a key factor for making border compliance more efficient.

Customs automation at ports/borders allows exporters to save time when dealing with trade logistics



Sources: Doing Business database; OECD 2015 database.

Note: The sample consists of 75 economies. The relationship is significant at the 1% level after controlling for income per capita.

Automation improves reliability, predictability, safety and competitiveness of operations. Ports are land-intensive; automated cranes and vehicles in ports improve the productivity of stacking crane interchange zones, which allows for more efficient land allocation and use. Furthermore, modern automated machinery is fast, economical and low-maintenance and it helps to avoid collisions and other physical damage. Better technology and automation also improves worker safety.^c In April 2015 the Patrick terminal at Sydney's Port Botany optimized the use of AutoStrad, a single piece of equipment that combines stacking and transportation capabilities without any human engagement. This technology has made the port safer, more predictable and efficient, ultimately benefiting both users and customers.^d

In the global trade logistics environment, where the number of containers is rapidly increasing due to higher international trade volumes, competition among ports to dominate the container market continues to intensify. Ports are complex constructions and changes are not easy to implement. Ports are communities composed of numerous players, both public and private. Usually port authorities and customs constitute the core of these communities. Other entities include shipping lines, freight forwarders, customs brokers, importers and exporters, all involved in conducting trade.

(continued)

BOX 9.1 Improving trade efficiency through port and customs automation (continued)

Location is no longer an important differentiator among ports. Now the services ports offer and the added economic value ports provide determine their competitive advantage. Port efficiency is an integral prerequisite for surviving in the competitive world of trade. Container automation and port community systems can be leveraged to improve efficiency. Given that information sharing is a key element within the port community, information technology capabilities—and port community systems in particular—serve as important differentiators among ports. But container automation can be costly and cause workforce optimization and therefore its implementation should be carefully weighed. Yet port community systems generate multiple first-hand benefits, including reduced paperwork, better information quality and reliability and safeguarded access to information by all members of the port community.

- a. Clark, Dollar and Micco 2004.
- b. Port cluster means port with multiple functions.
- c. OECD 2011a.
- d. Sydney Morning Herald 2015.
- e. Wrigley, Wagenaar and Clarke 1994.
- f. van Baalen, Zuidwijk and van Nunen 2008.

INFORMATION TECHNOLOGY TO FIGHT CORRUPTION

Research shows a negative relationship between corruption and investment, which constrains economic growth.³⁶ Corruption is particularly damaging for international trade.37 Through advocating for adherence to international trade laws, international organizations have been actively combating corruption in the area of trade.³⁸ Intra-regional trade, especially in developing economies, remains highly vulnerable to fraudulent and corrupt practices. In economies with weak institutions and inefficient governments, the negative effects of corruption on growth are even more pronounced.39 Recent studies on intra-regional trade in Africa demonstrate that corruption coupled with weak institutional frameworks poses major obstacles to the development of trade flows within the Economic and Monetary Community of Central Africa.40 Corruption can alter natural trade flows and cause various market distortions by, for example, causing substantial delays in the delivery of goods. To extract bribes, corrupt civil servants create additional interruptions and constraints in an otherwise wellfunctioning system. 41 The literature suggests that even when businesses pay bribes, they still face high time delays and experience greater capital costs.⁴²

In the realm of international trade, and particularly in customs clearance procedures, corruption can flourish because customs officials control something that firms greatly value—access to international markets.⁴³ Research shows that customs officials are particularly prone to accepting bribes and are more likely to engage in corruption compared to other sectors of the economy.44 Import and export processes are equally affected by corruption. Customs officials can fraudulently overlook import regulations and exonerate goods from inspections while importing, or abuse their roles of gatekeepers during export procedures.45

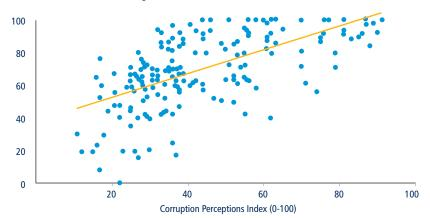
Doing Business data show that economies that perform well on the trading across borders indicators tend to have lower levels of corruption (figure 9.3). For example, there is a strong positive association between the economies' distance to frontier score in the trading across borders indicators and their score in Transparency International's Corruption Perceptions Index.46 Similarly, the distance to frontier score on the trading across borders indicators is strongly and negatively correlated with the percentage of firms that are expected to give gifts to obtain an import license. The distance to frontier score tends to be higher in economies where fewer firms need to offer a bribe to get things done. Performance on the trading across borders indicators is also strongly and significantly correlated with the Worldwide Governance Indicators' rule of law and control of corruption variables.⁴⁷

Economies worldwide have spent decades trying to eradicate corruption in international trade, with varying levels of success. Many East African economies are signatories of the World Customs Organization (WCO) Arusha Declaration, which is a recognized focal tool of an effective approach to tackling corruption and increasing integrity in customs for WCO members. Nevertheless, corruption and dominance of non-official fees and charges remain an important challenge in the region. To enhance integrity in East African economies, Kenya, for example, created an anti-corruption commission tasked with implementing good practices proposed by the Revised Arusha Declaration and the WCO Integrity Development Guide and Compendium of Integrity Best Practices. The Arusha Declaration explicitly recognizes the automation of trade processes, including electronic data interchange, as powerful anti-corruption tools.48

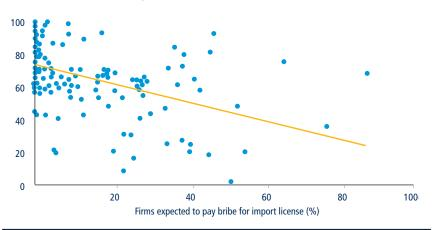
Increased trade digitalization, which minimizes human interactions, creates fewer opportunities for bribery and fraud. The Philippines successfully fought corruption in its customs services by adopting systems that limit in-person interactions and by imposing heavy penalties on corrupt officials. Its approach relied on the use of modern technology to reengineer the customs services operating environment.⁴⁹

FIGURE 9.3 A good performance on the trading across borders indicators is associated with lower levels of corruption

Distance to frontier score for trading across borders (0-100)



Distance to frontier score for trading across borders (0-100)



Sources: Doing Business database; Enterprise Surveys database (http://www.enterprisesurveys.org), World Bank; Transparency International data (https://www.transparency.org/cpi2015/results).

Note: The results are significant at the 1% level after controlling for income per capita. A higher score on Transparency International's Corruption Perceptions Index indicates a lower level of perceived corruption. Data for the Corruption Perceptions Index are for 2015. The samples include 146 economies covered by both Transparency International and Doing Business and 121 economies covered by the Enterprise Surveys and Doing Business.

As a result of the anti-corruption reforms, about 70% of imports to the Philippines are now processed through the "green channel" within just two hours. 50 Similarly, single window systems—which limit the monopoly power of customs agents—can be implemented to deter corruption in customs services. 51 The automation and digitalization of administrative systems largely eliminates the monopolistic power of customs officials. 52 Similarly to the case of the Philippines, prior to 2003 the customs department as well as other administrations and agencies in Georgia faced a

rampant corruption problem. A key step to tackling corruption in the Georgian customs was the introduction of a one-stop shop system that reduced face-to-face interactions between entrepreneurs and customs officials.⁵³

The introduction of computerized solutions for processing customs documents—and the general automation of customs clearance—leaves little to the discretion of customs officials, thereby reducing opportunities for corruption.⁵⁴ However, despite myriad efforts to

implement good practices, corruption is still prevalent in many customs departments in Sub-Saharan Africa. In economies where anti-corruption reforms have failed, customs officials are often torn between bureaucratic norms and the expectations of their networks and surroundings. In some African economies, a kinship-based social organization that combines moral obligation and attachment is strong, making corruption more present and acceptable.⁵⁵

Mozambique launched an extensive customs reform program in 1995 to modernize the customs department and tackle corruption. Customs operations did not have any substantial information technology support before the reform was implemented. Despite considerable progress, Mozambique still needs to develop further its existing information technology infrastructure to deal effectively with corruption and smuggling. Corruption is also a challenge in the customs administration in Uganda. The Uganda Revenue Authority has been implementing various solutions to fight corruption, such as requiring officials to declare their assets, increasing salaries and providing training on integrity.⁵⁶ Uganda recently introduced a modernized version of the ASYCUDA World system, but its impact on fighting corruption remains to be seen.

CONCLUSION

Implementing a single window is not an easy undertaking. The complex process requires extensive cooperation and coordination among multiple players, and it can take several years for new electronic platforms to become fully operational and used by the majority of traders. However, the long-term benefits substantially outweigh the costs and the actual integration of single windows or similar systems can be done in phases. Most economies start with relatively simple electronic exchange solutions and progressively make systemic upgrades and expansions. Port automation and

modernization is an important milestone that economies can work toward to improve their competitiveness.

The integration of single windows into international trade processes and improved port automation can aid economies in combating corruption. Corruption remains a major problem in international trade. It perpetuates delays and inefficiencies, increases costs and ultimately has a negative impact on economic growth and development. Customs departments are especially prone to corruption, as customs officials often hold important decisionmaking powers in the international trade process. The digitalization of customs procedures is an efficient tool for tackling corruption; it is most effective when integrated into larger anti-corruption campaigns. Modern information technology infrastructure not only reduces opportunities for corruption but also has a generally positive impact on the entire trade process, thereby benefitting economic development overall.

NOTES

This case study was written by Cécile Ferro, Marilyne Florence Mafoboue Youbi, Dorina Peteva Georgieva, Valentina Saltane and Inés Zabalbeitia Múgica.

- 1. World Customs Organization 2015.
- WTO 1998a. Trade facilitation is defined by the WTO as "The simplification and harmonization of international trade procedures, where trade procedures are the activities, practices, and formalities involved in collecting, presenting, communicating, and processing data and other information required for the movement of goods in international trade."
- 3. In Doing Business 2017 the trading across borders indicators collect data on the status of implementation of the following components of single window systems in 190 economies: physical one-stop shop; customs electronic data interchange system; port or border integration; other governmental agencies integration; national single window; regional single window.
- UNCTAD, "Saving one hundred billion dollars annually by the year 2000." United Nations International Symposium on Trade Efficiency, Columbus, Ohio, Fact Sheet # 5. 1994.
- See the website of Colombia's Superintendencia de Industria y Comercio available at http://www.sic.gov.co/drupal/.
- 6. UNCTAD, "The ASYCUDA Programme."

- For more information on the Automated System for Customs Data (ASYCUDA), see its website at http://www.asycuda.org/.
- 8. WTO 1998b.
- 9. Elms and Low 2013.
- 10. WTO 2013a.
- 11. Wilson, Mann and Otsuki 2003. Engman 2005.
- 12. Sabbagh and others 2013. Booz & Company's Digitization Index is a composite score that calculates the level of an economy's digitization using 23 indicators to measure six attributes: ubiquity, affordability, reliability, speed, usability and speed. The Digitization Index measures an economy's level of digitization on a scale of 0 to 100, with 100 signifying the most advanced, to identify its distinct stage of digital development: constrained, emerging, transitional or advanced.
- 13. Sá Porto, Morini and Canuto 2015.
- 14. Carballo, Schaur and Volpe Martincus 2015.
- 15. UN/CEFACT 2005.
- 16. Tsen 2011.
- 17. Tsen 2011.
- 18. World Bank 2015c.
- 19. Macedo and Scorza 2013.
- 20. Grainger 2008
- UNECE 2005. The costs of establishing a single window can vary greatly depending on the information technology interface, the level of sophistication, the number of adopted modules and overall trade volumes.
- 22. Duval 2006; Moise, Orliac and Minor 2011. The Duval 2006 study lists the following 12 common trade facilitation measures: alignment of trade documents according to the UN Lavout Key for trade documents: online publication of relevant trade data; establishment of enquiry points and single national focal points for trade regulations and other trade facilitation issues: establishment of a national trade facilitation committee; provision of advance rulings; establishment of an effective appeal procedure for customs; establishment of a single window system; establishment and systematic use of prearrival clearance mechanism; implementation of modern risk management systems; establishment and wider use of audit-based customs; expedited clearance of goods and expedited procedures for express shipments and qualified traders/companies.
- 23. UNECE 2005.
- 24. Maniego 1999. "Green channel" clearance of goods refers to the process of customs clearance without routine examination of the goods. "Green channel" status is provided only to certain traders and products that meet the eligibility requirements set by customs authorities. Eligibility requirements may include, but are not limited to: governmentapproved list of companies and products, top importers in terms of duty payment and traders who have an impeccable record. Moving goods through the "green channel" that are not part of an economy's list of "green channel" products constitutes a customs offense that carries administrative and in some cases criminal liability.
- 25. Fernandes, Hillberry and Mendoza Alcantara 2015.
- 26. World Bank 2013a.

- 27. Neo and Leong 1994.
- 28. OECD 2009.
- 29. The Swedish single window also connects customs to the National Board of Trade, the Swedish Board of Agriculture, the National Inspectorate of Strategic Products, the National Board of Taxation, the National Debt Office, the Swedish police, Norwegian customs, Russian customs and the European Commission.
- 30. See the website of the Swedish customs service at http://www.tullverket.se/.
- 31. UNFCF 2005.
- 32. The members of the Association of Southeast Asian Nations are: Brunei Darussalam, Cambodia, Indonesia, the Lao People's Democratic Republic, Malaysia, Myanmar, the Philippines, Singapore, Thailand, and Vietnam.
- 33. USAID 2012.
- 34. The members of Red VUCE (Inter-American Network of International Trade Single Windows) are: Argentina, The Bahamas, Barbados, Belize, Bolivia, Brazil, Chile, Colombia, Costa Rica, Dominican Republic, Ecuador, El Salvador, Guatemala, Guyana, Haiti, Honduras, Jamaica, Mexico, Nicaragua, Panama, Paraguay, Peru, Suriname, Trinidad and Tobago, Uruguay and República Bolivariana de Venezuela.
- Red VUCE 2014. Inter-American Network of International Trade Single Windows meeting in Cusco. Peru.
- 36. Mauro 1995.
- 37. Dreher and Herzfeld 2005.
- 38. Parisi and Rinoldi 2004.
- 39. Meon and Sekkat 2003 and Lopez-Claros 2015.
- 40. Avom and Fankem 2014. The members of the Central African Economic and Monetary Community (CEMAC) are Cameroon, the Central African Republic, Chad, Equatorial Guinea, Gabon and the Republic of Congo.
- 41. Myrdal 1968.
- 42. Kaufmann and Wei 2000 and Freund, Hallward-Driemeier and Rijkers 2014.
- 43. Dutt and Traca 2010.
- 44. Rose-Ackerman 1997.
- 45. Dutt and Traca 2010.
- A higher score on the Corruption Perceptions Index indicates a lower level of perceived corruption.
- 47. World Bank 2015c. The rule of law variable "reflects perceptions of the extent to which agents have confidence in and abide by the rules of society, and in particular the quality of contract enforcement, property rights, the police, and the courts, as well as the likelihood of crime and violence." The control of corruption variable "reflects perceptions of the extent to which public power is exercised for private gain, including both petty and grand forms of corruption, as well as "capture" of the state by elites and private interests."
- 48. World Customs Organization 1998.
- 49. Parayno 2013.
- 50. Parayno 2004.
- 51. Ndonga 2013.
- 52. McLinden 2005
- 53. World Bank 2012b.
- 54. Crotty 2010.
- 55. Fjeldstad 2009.
- 56. de Wulf and Sokol 2004.

Annex: Labor Market Regulation

What can we learn from Doing Business data?



abor market regulation can protect workers' rights, reduce the risk of job loss and support equity and social cohesion. However, overregulation of the labor market can discourage job creation and constrain the movement of workers from low to high productivity jobs. Stringent labor regulation has also been associated with labor market segmentation and reduced employment of women and youth. Laws that restrict women's access to certain jobs, for example in mining or manufacturing, often with the goal of protecting women's interests, may contribute to occupational segregation and a larger gender wage gap. 1 By contrast, weak labor market rules can exacerbate problems of unequal power and inadequate risk management.² The challenge in developing labor policies is to avoid the extremes of over and underregulation by reaching a balance between worker protection and flexibility.3

Doing Business measures several aspects of labor market regulation—hiring, working hours, redundancy rules and cost—as well as a number of job quality aspects (such as the availability of unemployment protection, maternity leave and gender nondiscrimination at the workplace) for 190 economies worldwide. This helps benchmark an economy's labor rules and examine the relationship between labor market regulation and economic outcomes. For example, economies with more flexible labor regulation tend to have a higher share of formally registered firms. Furthermore, flexible employment regulation is associated with a larger

share of active contributors to a pension scheme in the labor force—a measure that can be used as a proxy for formal employment (figure 10.1).

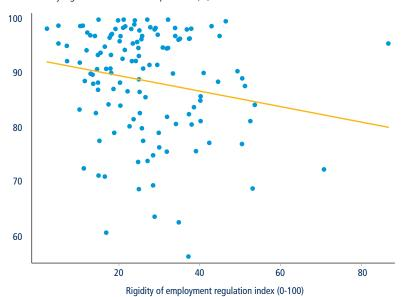
Employment protection legislation (EPL)—the rules governing hiring and dismissal of workers—is designed to enhance worker welfare and prevent discrimination. However, its impact on labor market outcomes is a contentious subject. Proponents of strict EPL argue that it provides stability by moderating employment fluctuations over the business cycle and increases worker effort and firm investments in human capital. Critics have linked stringent employment protection legislation to the proliferation of dual labor markets, whereby a labor force becomes segmented into formal versus informal sector workers (in developing economies) and permanent versus contingent workers (in high-income economies). Several studies point to the association between strict labor market regulation and higher levels of informality,4 which negatively impacts productivity and welfare. On average, firms in the informal sector have less value added per worker and pay lower salaries than formal sector enterprises. Informal firms also offer little job security and few fringe benefits to their employees. Rigid labor rules have also been linked to the decreased ability of vulnerable groups-women, youth and the low skilled—to find jobs.⁵ Some studies have found that strict employment regulation reduces aggregate job flows and hinders productivity.6 The overall

- Regulation is essential for the efficient functioning of labor markets and worker protection. Labor market rules can also potentially have an impact on economic outcomes. Doing Business data show that rigid employment regulation is associated with higher levels of informality. By contrast, weak labor market rules can result in discrimination and poor treatment of workers.
- The challenge for governments in developing labor policies is to strike the right balance between worker protection and flexibility.
- Regulation of labor markets differs significantly by income group. Lowand lower-middle-income economies tend to have stricter employment protection regulation than more developed economies.
- One reason for more rigid employment protection legislation in low- and lower-middle-income economies is the lack of unemployment insurance. None of the low-income economies and only 23% of lower-middle-income economies have unemployment protection stipulated in the law.
- Most economies do not have laws mandating gender nondiscrimination in hiring and equal remuneration for work of equal value. Such laws are most common in OECD high-income economies.
- There is no blueprint for the optimal mix of employment protection rules.
 Regulation should be tailored to national circumstances and designed in collaboration with social partners.

FIGURE 10.1 Stringent labor regulation is associated with higher informality

Rigid employment regulation is associated with a larger share of unregistered firms

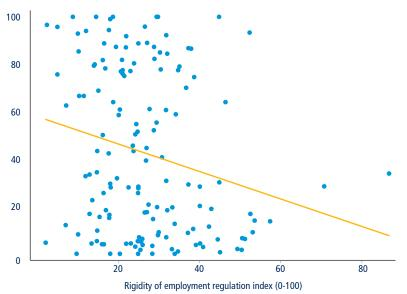
Firms formally registered at the start of operations (%)



Sources: Doing Business database; World Bank Enterprise Surveys database (http://www.enterprisesurveys.org). Note: The rigidity of employment regulation index is the average of four sub-indices: hiring, working hours, redundancy rules and cost. The relationship is significant at the 5% level after controlling for GDP per capita.

Rigid employment regulation is associated with higher informal employment

Active contributors to a pension scheme in the labor force (%)



Sources: Doing Business database; ILO 2014.

Note: The rigidity of employment regulation index is the average of four sub-indices: hiring, working hours, redundancy rules and cost. The relationship is significant at the 10% level after controlling for GDP per capita.

impact of strict EPL on productivity is unclear, however, as firms may choose to invest in capital and skills deepening in response to stricter legislation.⁷

Balancing employment protection legislation to ensure adequate worker protection as well as efficient labor allocation is an important priority for governments as they strive to create more and better jobs. Measuring labor market regulation is a key step in formulating informed public policy. This year *Doing Business*, which has measured aspects of labor market regulation since 2003, includes information on about 40 aspects of labor laws in 190 economies.

WHO REGULATES HIRING AND REDUNDANCY RULES THE MOST?

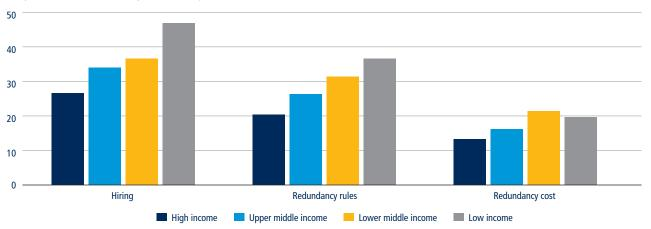
Doing Business data show that low- and lower-middle-income economies tend to have more rigid employment protection legislation compared to more developed economies (figure 10.2). The narrative below discusses differences in selected labor market regulations, such as availability of fixed-term contracts, redundancy rules, severance pay and unemployment insurance across different groups of economies.⁸

Hiring

As economies develop, several types of contracts may be required to satisfy business needs. Doing Business measures the availability of fixed-term contracts9 for a task relating to a permanent activity of the firm. Fixed-term contracts allow firms to better respond to seasonal fluctuations in demand, temporarily replace workers on maternity leave and reduce the risks associated with starting an innovative activity with uncertain returns on investment. Fixed-term contracts also have the potential to increase the employability of first time labor market entrants, particularly the youth, by providing them with experience and access to professional networks, which may eventually enable

FIGURE 10.2 Low-income economies tend to have more rigid employment protection legislation

Doing Business sub-indices on hiring and redundancy



Source: Doing Business database.

Note: Higher scores indicate more rigid regulation.

them to find permanent jobs.¹⁰ Evidence from the Organisation for Economic Co-operation and Development (OECD) shows that fixed-term contracts are more common among the youth than older workers, suggesting that many young people manage to transition to permanent jobs after an initial fixed-term contract.¹¹ For example, in the EU-10¹² only 50% of young workers hold a permanent contract one year after leaving school but 73% are in permanent employment

five years after completing their education.¹³ These numbers are higher in the Republic of Korea and the United Kingdom where 86% and 81% of young workers, respectively, are in permanent employment one year after leaving school and more than 90% five years after graduation.¹⁴

Fixed-term contracts are currently available in 64% of economies but there is a significant regional variation: 84%

of economies in East Asia and the Pacific compared to 44% in Europe and Central Asia allow the use of fixed-term contracts for permanent tasks (figure 10.3). Low-income economies are less likely to allow fixed-term contracts than middle-income and high-income economies (figure 10.4).

The impact of the use of fixed-term contracts on labor market outcomes depends on the rigidity of employment protection

FIGURE 10.3 The use of fixed-term contracts varies widely by region

Share of economies with fixed-term contracts allowed for permanent tasks (%)

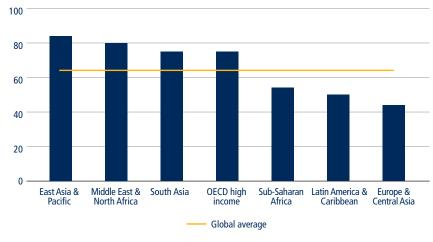
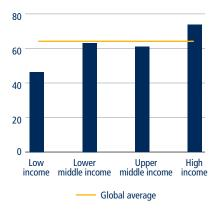


FIGURE 10.4 Low-income economies are most likely to limit the use of fixed-term contracts

Share of economies with fixed-term contracts allowed for permanent tasks (%)



Source: Doing Business database.

BOX 10.1 Flexibility at the margin: The perils of the dual labor market in Spain

Spain has the highest level of labor market segmentation in the EU-15,^a with around a quarter of its population and almost 90% of new hires employed on fixed-term contracts.^b The conversion rate from fixed-term to permanent employment hovers around 6%.^c Nearly all fixed-term employees in Spain (96%) accepted contracts of limited duration because they could not find a permanent job.^d

The origin of Spain's labor market duality dates back to a 1984 reform. The Spanish economy was hit hard by the second oil crisis and the unemployment rate surged. To boost employment, the government removed most restrictions on the use of fixed-term contracts while the dismissal rules for regular contracts remained unchanged. After the reform, fixed-term contracts could be used for any economic activity for up to three years. These contracts entailed a relatively low dismissal cost (with severance pay of up to 12 days per year of service) and their termination could not be appealed in labor courts. For permanent contracts, dismissal costs depended on the reason for the layoff and the seniority of the employee: fair dismissals required mandatory severance pay of 20 days of salary per year of service with a maximum of 12 monthly wages; unfair dismissals mandated payment of 45 days of salary per year of service with a maximum of 42 monthly wages. Economic reasons for fair dismissals included in the law were limited and the courts had a very narrow reading of those reasons. Given the large difference in dismissal costs, it is not surprising that soon after the reform almost all new hires were made on fixed-term contracts.

Although reforms have been introduced since 1994 to encourage permanent employment, these have had little impact on the prevalence of fixed-term contracts. Around 35% of employees in Spain were on a fixed-term contract in 2006. This figure declined to 24.5% in 2011/12 following the global economic crisis as temporary workers were the first to be dismissed.⁸

The dual labor market has resulted in a number of negative equity and efficiency outcomes. Fixed-term workers in Spain experience frequent job turnover and face a higher risk of unemployment. The probability of being unemployed one year after being in fixed-term employment in Spain is 6.2 percentage points higher for men and 7.3 percentage points for women compared to permanent employees.^h Furthermore, firms are much less likely to invest in training for temporary workers in economies with dual labor markets compared to those where transitions from fixed-term to permanent employment are easier.^l In Spain, the probability of receiving employer sponsored on-the-job training is 18% lower for fixed-term workers relative to permanent employees.^j This contributes to skill gaps between employees on different types of contracts and makes the transition to regular employment more difficult for fixed-term workers. Furthermore, a wide gap in the dismissal costs for fixed-term and permanent contracts—and consequently, low conversion rates—have been linked to poor total factor productivity growth in Spain.^k

The government of Spain introduced several reforms between 2012 and 2015 to increase flexibility, reduce labor market duality and improve employment outcomes of young people. Measures included: (i) increasing flexibility in wage bargaining and work scheduling by prioritizing firm level agreements over those at the sectoral or regional level (to allow for labor market adjustments through wages and hours worked rather than dismissals); (ii) eliminating administrative authorization for collective dismissals while maintaining the requirement of negotiation with the unions before giving the worker notice of dismissal; (iii) reducing severance payments for unfair dismissals (compensation for fair and unfair dismissals in Spain remains larger than the average in OECD countries even after the reform); (iv) creating tax incentives for new permanent hires; and (v) establishing active labor market programs for the youth and the long-term unemployed. The preliminary assessments showed that these reforms were associated with increased hiring on permanent contracts and reduced separations of workers on temporary contracts. The impacts were small, however, and it will take time and a sustained reform effort to reduce labor market duality.

- a. EU-15 consists of 15 economies that were members of the EU before the May 1, 2004, enlargement (Austria, Belgium, Denmark, Finland, France, Germany, Greece, Ireland, Italy, Luxembourg, the Netherlands, Portugal, Spain, Sweden, and the United Kingdom).
- b. OECD 2014b.
- c. Cabrales, Dolado and Mora 2014.
- d. OECD 2014b.
- e. Bentolila, Dolado and Jimeno 2011.
- f. Bentolila, Dolado and Jimeno 2011.
- g. OECD 2014b.
- h. OFCD 2014b.
- i. Cabrales, Dolado and Mora 2014.
- j. OECD 2014b.
- k. Dolado, Ortigueira and Stucchi 2012.
- I. IMF 2015b; OECD 2014c.
- m. IMF 2015b; OECD 2014c.
- n. IMF 2015b; OECD 2014c

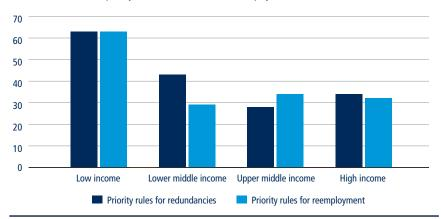
legislation for regular workers. Evidence from the OECD shows that in economies with significant differences in regulation governing permanent and fixed-term contracts, firms tend to exploit the latter arrangement.15 Substantial variations in employment protection legislation for different types of contracts incentivizes companies to substitute fixed-term for permanent workers with no overall increase in employment.¹⁶ It also reduces the conversion rate of temporary to permanent employment, turning fixedterm contracts into a trap rather than a stepping stone toward an open-ended job.¹⁷ Indeed, in almost all EU economies on which data are available, less than 50% of the workers that were hired on a temporary contract in a given year are employed on a permanent contract three years later.¹⁸ Furthermore, if dismissing permanent employees is costly, workers on fixed-term contracts will bear a disproportionate burden of labor market adjustments.¹⁹ Evidence from the OECD also shows that firms are less likely to invest in training for temporary workers compared to permanent workers (by 14%, on average, for economies on which data are available) with negative implications for professional development and earnings as well as overall firm productivity.²⁰ The resulting duality of labor markets can have a number of negative outcomes (box 10.1).

Redundancy rules

Modification of the size and composition of the workforce is essential to ensure that firms can respond to changing economic conditions and technological developments. However, job destruction negatively impacts dismissed workers through income loss and skill deterioration if the search for a new job is protracted. Largescale dismissals can also have high social costs. The challenge for governments is to avoid overregulation of redundancy rules, which constrains labor reallocation to more productive activities and, at the same time, to protect workers against discrimination and minimize the costs of job loss through effective unemployment

FIGURE 10.5 Priority rules for redundancies and reemployment are more common in low-income economies

Share of economies with priority rules for redundancies and reemployment (%)



Source: Doing Business database.

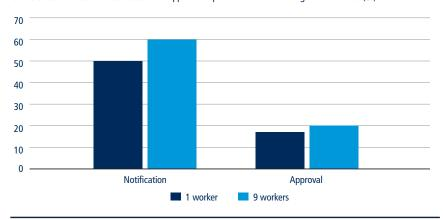
insurance, and active labor market and social assistance programs.

Doing Business data on redundancy rules show that while the majority of economies have relatively flexible legislation, pockets of rigidity remain for certain types of regulation. Redundancy is allowed as a ground for dismissal in all but three economies, namely Bolivia, República Bolivariana de Venezuela and Oman. However, a number of economies limit the firms' freedom to decide which workers they want to employ and which to dismiss. In particular, 40% of economies have priority rules for

redundancies (such as the requirement that the person hired most recently be dismissed first) and 37% for reemployment (the provision that new jobs first be offered to the previously dismissed workers). Low-income economies are more likely to have such rules than middle-income and high-income economies (figure 10.5). Priority rules for dismissals and reemployment benefit the incumbents disproportionately at the expense of young and potentially more productive workers. Given the rising share of youth in the working population and the high rates of youth unemployment in low-income

FIGURE 10.6 Notification and approval requirements are more common for collective dismissals

Share of economies with notification and approval requirements for dismissing 1 or 9 workers (%)



BOX 10.2 India's labor regulation has been associated with a number of economic distortions*

Labor market issues in India are regulated by 45 central government laws and more than 100 state statutes. One of the most controversial laws, the Industrial Dispute Resolution Act (IDA) of 1947, requires factories with more than 100 employees to receive government approval to dismiss workers and close down. Obtaining such approvals entails a lengthy and difficult process and illegal worker dismissals can result in significant fines and a prison sentence. Industrial establishments also have to observe many other laws that regulate every aspect of their operations from the frequency of wall painting to working hours and employee benefits. Compliance with labor regulation also entails a considerable amount of paperwork and filing requirements.

Indian states have the freedom to amend labor laws. Besley and Burgess^a found that states with rigid employment regulation had lower output, employment and productivity in formal manufacturing than they would have had if their regulations were more flexible. Sharma^b applied Besley and Burgess' methodology to assess the impact of delicensing reform on informality. The paper finds that following this reform, the informal sector contracted to a greater extent in states with more flexible labor laws; these states also experienced a larger increase in value added per worker compared to states with more rigid regulation. The author concludes that entry deregulation can lead to productivity-enhancing labor reallocation from the informal to the formal sector, if labor laws are flexible. Ahsan and Pages^c modified the Besley and Burgess methodology and evaluated the effects of employment protection legislation and the cost of labor disputes on economic outcomes. They found that in states that raised the rigidity of labor regulations above the IDA requirements, employment, output and value added per worker in registered manufacturing decreased compared to states that did not introduce such amendments. Hasan and Jandoc^d studied the impact of labor regulation on firm size and found that there is a much greater prevalence of larger firms in labor-intensive industries in states with more flexible labor regulation.

Although Indian labor laws aim to increase employment security and worker welfare, they often have negative impacts by creating incentives to use less labor and encouraging informality and small firm size. Indeed, Indian firms are more capital-intensive relative to the economy's factor endowments. High labor costs in formal manufacturing have also contributed to India's specialization in the production and export of capital-intensive and knowledge-intensive goods despite the country's comparative advantage in low-skilled, labor-intensive manufacturing. To circumvent labor laws and other regulations, most Indian firms do not register and about 85% of non-agricultural employment is in the informal sector.^e Informality is associated with low productivity: value added per worker in India's manufacturing sector averages about one-eighth of the formal sector. Furthermore, only 9.8 million workers out of a total estimated workforce of 470 million were employed in private sector firms with 10 or more workers in 2007-2008. This pattern of employment distribution has important welfare implications as small enterprises in India and globally are on average less productive and pay lower wages.

The Indian government recently announced plans for major reforms to labor regulation aimed at increasing job creation and encouraging compliance. The planned legislative amendments include the consolidation of central labor laws, facilitating the retrenchment and closing down of factories by allowing firms employing less than 300 workers to dismiss them without seeking government approval, and increasing compensation to retrenched workers. Broad consultation with a wide range of stakeholders is essential to inform the design and ensure support for reform implementation. Evaluating the impact of the reform will be important.

- a. Besley and Burgess 2004.
- b. Sharma 2009.
- c. Ahsan and Pagés 2009.
- d. Hasan and Jandoc 2012.
- $e. \ \ World \ Development \ Indicators \ database \ (http://worldbank.org/indicator), \ World \ Bank.$
- f. World Bank 2010.
- g. Bhagwati and Panagariya 2013.
- h. Hasan and Jandoc 2012.
- * Many of the findings presented in this box were also discussed in the World Bank's "World Development Report 2014: Risk and Opportunity."

economies, measures that limit the ability of new labor market entrants to find jobs can be particularly damaging.

Many economies require notification of a third-party (for example, the government

employment office) for redundancy dismissals. These requirements are more common for collective dismissals involving a group of at least nine redundant workers. By contrast, third-party approval requirements for redundancy

dismissals are less common (figure 10.6). The legislation tends to be more rigid in low-income economies—30% of low-income economies require third-party approval for collective dismissals while only 7% of high-income economies do

so. In economies with well-functioning employment services, notification requirements for collective dismissals can help government officials prepare for an increase in the number of unemployed, including through the design of targeted job search assistance and training programs. By contrast, there is little justification for mandating third-party approval for redundancy dismissals. In some economies, obtaining such approval entails a lengthy process or the approval is hardly ever granted, making dismissals de facto impossible. This is the case in India, where cumbersome redundancy rules—combined with rigidities in other labor regulations—have been linked to a number of economic distortions (box 10.2).

Severance pay, unemployment insurance and social assistance

Most economies (79%) mandate severance payments for redundancy dismissals. This requirement can be justified by the need to provide some income protection for redundant workers. However, severance payments are a weak mechanism for income loss mitigation and are no substitute for unemployment insurance.²¹ On the income protection front, there is no connection between the benefits and workers' financial situation—the same amount is paid regardless of the duration

TABLE 10.1 Top 10 economies with the highest severance pay

the mightest severance pay				
Economy	Severance pay (in weeks of salary) for a worker with 10 years of tenure			
Sierra Leone	132.0			
Sri Lanka	97.5			
Indonesia	95.3			
Ghana	86.7			
Zambia	86.7			
Mozambique	65.0			
Equatorial Guinea	64.3			
Ecuador	54.2			
Egypt, Arab Rep.	54.2			
Lao PDR	52.0			

Source: Doing Business database.

of unemployment. Despite legal entitlement, many workers fail to obtain their benefits as liabilities often arise when the firm is least capable of paying them.²² Severance pay may also contribute to labor market duality as the increase in dismissal costs can reduce access to jobs for vulnerable groups.²³ Furthermore, given that severance payments tend to increase with tenure, redundancy decisions may be biased against young workers.²⁴

Severance payments may be damaging for domestic small and medium-size enterprises struggling with economic difficulties or going out of business. In some economies, severance payments approximate or exceed one year of salary. Table 10.1 provides a snapshot of the economies with the highest legally-mandated severance pay for workers with 10 years of tenure. Overall, the magnitude of severance payments tends to decrease as the income levels of economies increase. Doing Business data show that severance payments for workers with 10 years of tenure are significantly higher in lowand lower-middle-income economies compared to high-income economies (table 10.2). However, in developing economies the capacity to enforce the law is poor,²⁵ leaving the majority of workers outside the public sector unprotected against job loss risks.

Lack of unemployment insurance (and social assistance programs more generally) is one reason behind the sizeable severance pay in low- and lower-middle-income economies (table 10.2). Globally, 60% of economies do not have any unemployment benefit schemes stipulated by law; the situation is particularly dire in low-income economies. Unemployment insurance is a more effective mechanism for income protection than severance pay because it pools risk, allowing resources to be accumulated in good times and released in times of hardship. However, the introduction of unemployment insurance in economies with large informal sectors is challenging as many workers have both formal and informal jobs, which makes it difficult to establish their eligibility for unemployment insurance.²⁶ Furthermore, open unemployment is not common in lowincome economies, where the majority of the population is engaged in agriculture or self-employment. In this context, income loss is more common than job loss, making social assistance programs critically important.27 However, only one quarter of the poorest quintile are covered by some type of social assistance programs in low- and lower-middleincome economies compared to 64% in upper-middle-income economies.²⁸

In developing economies that have introduced unemployment insurance, such programs are often characterized by low coverage (due to large informal sectors and strict eligibility criteria) as well as low benefits.²⁹ Similarly, the outreach and quality of active labor market programs like job search assistance, training, and public work programs in the developing economies is inadequate.³⁰

TABLE 10.2 Availability of unemployment protection and magnitude of severance pay

of Severalitee pay					
Income group	Availability of unemployment protection (% of economies)	Severance pay for a worker with 10 years of tenure (in weeks of salary)			
Low income	0	24			
Lower middle income	23	28			
Upper middle income	44	20			
High income	81	13			
Global average	40	21			

Evidence from evaluations shows that, when well designed, active labor market programs in developing economies can be cost effective and have a positive impact on employment outcomes.31 Job search assistance and training programs can help workers find jobs and improve earnings provided that job openings exist. Such programs can also be effective in reaching vulnerable groups. For example, in Latin American economies and economies in transition, youth and women record significantly better outcomes from training than do middleaged men.³² There is also evidence from a number of developing economies that public employment programs can be used effectively to provide workers with temporary jobs and a source of income.³³

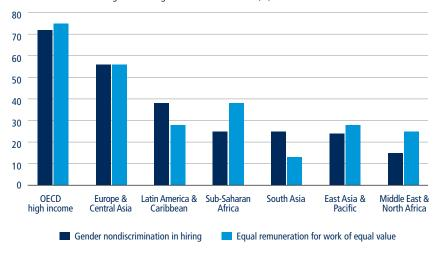
HOW ARE GENDER RELATIONS REGULATED IN THE WORKPLACE?

Gender equality can make institutions more representative, improve social cohesion and increase productivity. Women constitute approximately 40% of the global labor force and over 50% of university students.³⁴ Removing regulatory barriers to women's access to the labor market can generate broad productivity gains and improve socioeconomic outcomes.

Doing Business data show that approximately 60% of economies do not have laws mandating gender nondiscrimination in hiring and equal remuneration for work of equal value (figure 10.7). Such laws are more common in OECD high-income economies, followed by economies in Europe and Central Asia. Women's earnings globally are estimated to be on average 77% of men's earnings³⁵ and the magnitude of the wage gap varies significantly by economy, sector and occupation. The establishment of nondiscrimination laws can provide a legal framework for action on women's rights and is an important step toward reducing gender inequality in the labor market.

FIGURE 10.7 Laws on gender nondiscrimination in hiring and equal remuneration for work of equal value are most common in OECD high-income economies

Share of economies with regulations on gender nondiscrimination (%)



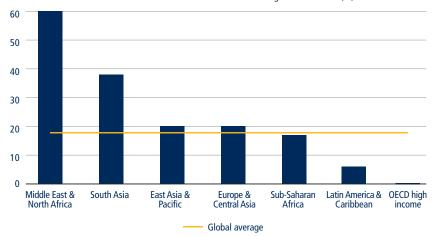
Source: Doing Business database.

Some economies regulate the types of jobs women can take through restrictions on working at night or in certain industries and occupations. Restrictions on working hours for nonpregnant and nonnursing women are present in 18% of economies and are most common in the Middle East and North Africa (figure 10.8). Legal barriers to women's work in certain industries and occupations are much more common—100 out of 173

economies for which data are available prohibit women's participation in certain economic activities.³⁶ For example, in the Kyrgyz Republic women cannot enter approximately 400 professions³⁷ and in the Russian Federation women are barred from 456 specified jobs.³⁸ Such legislation is often meant to protect women's interests but has been associated with occupational segregation and larger wage gaps as many of these jobs

FIGURE 10.8 Restrictions on women's night work are most common in the Middle East and North Africa

Share of economies where women are not allowed to work the same night hours as men (%)



are in well-paid sectors such as mining and manufacturing.³⁹ Furthermore, economies with work hour or industry restrictions also have, on average, lower female labor force participation—45%, compared with 60% in economies with no restrictions.⁴⁰

Women, Business and the Law provides quantitative measures of regulations that affect women's economic opportunities and offers useful insights on the impact of legal gender disparities on women's economic outcomes. The analysis shows that lower legal gender equality is associated with a larger gender gap in secondary school attendance as families may decide that it is not worthwhile to invest in girls' education in economies where women face legal barriers to labor market access. Furthermore, in economies with larger legal gender disparities, a woman is less likely than a man to be employed, run a business or advance to management positions. Economies with lower legal gender equality also tend to have a larger wage gap compared to economies where laws are more gender equal.

CONCLUSION

Low- and middle-income economies tend to have stricter hiring and redundancy rules. This tendency may be partially explained by the lack of effective mechanisms to protect the income of workers in case of job loss. However, strict EPL may not be an optimal mechanism to support workers and improve the functioning of labor markets. Rules on severance pay, for example, may be difficult to enforce when firms are struggling with economic difficulties or going out of business. Despite stringent employment protection legislation, workers in low-income economies are vulnerable to arbitrary treatment by employers and job loss risks due to weak law enforcement and large informal sectors.

Labor policies aimed at protecting workers rather than jobs may carry bigger promise. Strengthening social protection

systems-through the development of unemployment insurance, active labor market programs and social safety nets—is instrumental to support workers that have lost their jobs or experienced a decline in earnings.⁴¹ Expanding coverage of social assistance programs to the informal sector is important for economies where the informal sector is large. One way to do it is through the establishment of integrated cash transfer programs, which could be linked to requirements to participate in training or public work programs, and provide income support while improving worker employability. It is also important to strengthen labor inspectorates, both to enforce worker rights and to provide advisory services to enterprises to improve their compliance with core labor standards.

Preserving jobs that are no longer economically viable—whether due to technological change or domestic or international competitive pressures—may result in an inefficient allocation of resources and hinder productivity. There is no blueprint for the optimal mix of employment protection rules and such regulation should be tailored to national circumstances and designed or reformed in collaboration with social partners. Care should be taken to avoid policies that discourage job creation and increase the level of informality in the economy.

Governments around the world can do more to improve access to economic opportunities for women. Establishment and enforcement of legislation that levels the playing field in access to jobs and remuneration for men and women can strengthen women's economic status and reduce gender inequality in the labor market. Instead of creating impediments for women's access to certain jobs, governments can work with employers' organizations and social partners to promote health and safety standards for men and women. This approach can help reduce occupational injuries and support women in realization of their professional aspirations.

NOTES

This case study was written by Anna Reva and Margarida Rodrigues.

- l. World Bank 2015a.
- World Bank 2012a.
- World Bank 2012a.
- 4. Djankov and Ramalho 2009; Sharma 2009; Loayza, Oviedo and Serven 2005.
- 5. Montenegro and Pages 2003; Kahn 2010; Kugler, Jimeno and Hernanz 2005.
- Martin and Scarpetta, 2011; Bassanini, Nunizata and Venn 2008.
- 7. Betcherman 2012
- More detailed and economy disaggregated data on these and other aspects of labor regulation are available in the annex to the report and on the *Doing Business* website.
- A fixed-term contract refers to a contract with a specified end date. Fixed-term contracts can be used for permanent as well as for temporary and seasonal activities.
- 10. OECD 2014b.
- 11. OECD 2014b.
- The EU-10 consists of Austria, Belgium, Denmark, Finland, Germany, Greece, Ireland, Italy, Portugal, and Spain.
- 13. OECD 2008.
- 14. OECD 2008.
- 15. OECD 2014b.
- 16. OECD 2013a.
- 17. OECD 2014b.
- 18. OECD 2014b.19. OECD 2014b.
- 20 OFCD 2014h
- 20. OECD 2014b.21. Holzmann and Vodopivec 2012.
- 22. A study on Peru found that only half of all workers legally entitled to severance payments are likely to receive them. In 2000 one-third of the total severance pay obligations in Slovenia were not honored; Holzmann and Vodopivec 2012.
- 23. Holzmann and Vodopivec 2012.
- 24. Holzmann and Vodopivec 2012.
- 25. Holzmann and Vodopivec 2012.
- 26. See the discussion of possible models to adjust the classic unemployment insurance schemes to developing economy contexts in Vodopivec 2013 and Robalino, Vodopivec and Bodor 2009.
- 27. World Bank 2012a.
- 28. World Bank 2015a.
- 29. Kuddo, Robalino and Weber 2015.
- 30. Banerji and others 2014.
- 31. World Bank 2012a.
- 32. World Bank 2012a.
- 33. Subbarao and others 2013.
- 34. World Bank 2011.
- 35. ILO 2016.
- 36. World Bank 2015a.
- 37. Sakhonchik 2016.
- 38. World Bank 2015a.
- 39. World Bank 2015a.
- 40. World Bank 2011.
- 41. World Bank 2012a; Kuddo, Robalino and Weber 2015; Vodopivec 2013; Grosh and others 2008.

Doing Business 2017



Annex: Selling to the Government

Why public procurement matters

- The selling to the government indicators aim to assess the ease of accessing and navigating public procurement markets across 78 economies, based on consistent and objective data that can inform policy makers in their procurement reform agenda.
- The selling to the government indicators measure aspects that are relevant to improving the ease with which companies can do business with governments across economies: access to electronic procurement, bid security, payment delays, incentives for small and medium-size enterprises and complaint mechanisms.
- There is a clear move toward the use of electronic public procurement systems. Indeed, 97% of the economies analyzed have one or more online portals dedicated to public procurement.
- Of the economies included in the selling to the government indicators close to 90% impose a bid security deposit requirement that suppliers must fulfill for their bid to be accepted.
- In 37% of the economies included in the selling to the government indicators payment occurs within 30 days on average while in 47% of the economies suppliers can expect to receive payments between 31 and 90 days following completion of the contract.

ublic procurement is the process of purchasing goods, services or works by the public sector from the private sector. The range of industries involved in public procurement is therefore as wide as what a government needs to function properly and to deliver public services to its citizens. Whether for the construction of a school or to purchase hospital supplies, to secure information technology services in public buildings or renew a fleet of city buses, governments must constantly turn to the private sector to supply goods and services. Overall, public procurement represents on average 10 to 25% of GDP, making procurement markets a unique pool of business opportunities for the private sector.1

Given its significant size, public procurement can impact the structure and functioning of the market beyond the mere quantities of goods and services purchased.² For instance, through its procurement policies, the public sector can affect the incentives of firms to compete in a number of ways.3 In the short-term, public procurement can impact competition among potential suppliers; in the long-term, public procurement can affect investment, innovation and the competitiveness of the market.4 Indeed, research has shown that where entry barriers to procurement markets are kept to a minimum and the competitive process can play its role, the private sector thrives and tends to compete and innovate more.5 In fact, where businesses—particularly small and medium-size enterprises—have a fair chance to compete for government contracts,

it can give them the necessary boost to further develop their activity, and even propose innovative goods and services that will meet demand in other markets.⁶ Competition in procurement markets is therefore critical on many levels and procurement policy may be used to shape the longer term effects on competition in an industry or sector.⁷

BUILDING NEW INDICATORS: SELLING TO THE GOVERNMENT

Public procurement laws and regulations —and their implementation in practice -can encourage competition by increasing suppliers' confidence in the integrity and efficiency of the procurement process.8 That will, in turn, allow government agencies to deliver better services and give the public more confidence in the way public funds are spent.9 To build and maintain a reputation as a trustworthy and efficient business partner, which can increase competition in later procurements, the purchasing entity has to pay promptly when payment is due in return for adequate performance. The legal framework should specify a timeframe for making payments and provide additional compensation when the procuring entity fails to pay on time. Indeed, delays in payment can have severe consequences for private sector suppliers, particularly small and mediumsize enterprises which typically do not have large cash flows.¹⁰ Companies may also be deterred from responding to public calls for tender if it is difficult

to access the relevant information in a timely fashion, if delays and extraordinary costs are expected to be incurred throughout the procurement process and if unpredictable regulations create additional burdensome hurdles.

The selling to the government indicators aim to assess the ease of accessing and navigating public procurement markets across 78 economies, based on consistent and objective data that can inform policy makers in their procurement reform agenda. The indicators have been developed by the Benchmarking Public Procurement project, an initiative developed at the request of the G20 Anti-Corruption Working Group, in order to measure transaction costs of public procurement contracts.¹¹ The Benchmarking Public Procurement data for indicators selected for the analysis presented here are available on the Doing Business website.

There is a recognized need for more research on good practices and challenges in the public procurement sector.¹² Due to the lack of comparable global statistics there has been limited research analyzing how legal frameworks and government policies in public procurement enhance competition and private sector development.¹³

The most comprehensive tool that exists in the field of public procurement is the Use of Country Procurement Systems—an initiative led by the Organisation for Economic Co-operation and Development (OECD) with the cooperation of other international financial institutions including the World Bank Group—which aims to increase reliance on domestic procurement systems through donor-funded projects. In 2008 the World Bank launched a program for the use of country systems in bank-supported operations. Through this program a number of economies have been selected to be assessed in a comprehensive manner. Tools like the Country Procurement Assessment Reports (CPAR)—which review the legal and institutional framework for procurement and recommend reforms—and the Methodology for Assessing Procurement Systems (MAPS) were used to assess the systems for public procurement, public financial management and governance in these economies. Other integrated diagnostic tools such as the Public Expenditure and Financial Accountability (PEFA) instrument were also created.

The selling to the government indicator set will generate data that will directly support national priorities and help economies to strengthen their procurement systems and ultimately achieve sustainable development outcomes. The data will also help economies to promote private sector competition by addressing the constraints to competition in public procurement. The selling to the government indicators measure aspects that are relevant to improving the ease with which companies can do business with governments across economies: access to electronic procurement, bid security, payment delays, incentives for small and medium-size enterprises and complaint mechanisms (figure 11.1).

To ensure that the data are comparable across the 78 economies covered, several assumptions about the bidding company, the procuring entity and the type of services being procured were used during

FIGURE 11.1 What is measured



the data collection process and analysis. In particular, a procuring entity which is a local authority in the main business city is planning to resurface a road for a value equivalent to 91 times the economy's income per capita or \$2 million, whichever value is higher. It initiates a public call for tender following an open and competitive procedure. BidCo, a private, domestically-owned limited liability company, is a bidder.

WHERE SELLING TO THE GOVERNMENT IS EASIER AND WHY

Accessing information and services online: accessibility and transparency

By streamlining the procurement process and supporting virtual access to information, the digitalization of public procurement—or e-procurement—lowers costs, reduces delays, maximizes efficiency and increases transparency. Research has shown that increased publicity requirements reduce government spending and maximize the effectiveness of their public procurement systems. 16 As a result, the procurement process becomes much simpler and cost-efficient, especially for companies with limited resources. In the past 10 years e-procurement has developed rapidly as more and more economies have recognized its added value and engaged in a transition toward digitalization.¹⁷ The selling to the government indicators examine which materials can be accessed online and whether a supplier can submit a bid, sign the procurement contract and request payments through an online platform.

A well-functioning e-procurement portal which serves as a one-stop shop to access all public procurement opportunities and associated information increases the participation of small and medium-size enterprises in public calls for tender. In Chile, for example, 10 years after the ChileCompra portal was implemented the share of contracts

awarded to small and medium-size enterprises had risen from 24% to 44%.19 The Korean e-procurement system, KONEPS, is another example of how a well-functioning portal can enhance efficiency, effectiveness and integrity of public procurement and act as a driver for investment and economic growth.²⁰ E-procurement also lowers the risk of fraud and corruption by limiting oneon-one interactions between buyers and sellers²¹ and as such is recognized as an effective tool in combating corruption.²² An e-procurement system increases transparency by collecting and publishing public procurement information and enhancing access for suppliers and other stakeholders through standardized and simplified processes. Research has shown that e-procurement improves service quality by facilitating entry for higher quality suppliers and reducing delays to public works projects.²³

Procurement portals should support interactions between bidders and public buyers. Accessing information and interacting with public buyers—whether to ask questions or submit a bid—can be a costly and lengthy process for bidders. Having the option to do this online will save significant time and money.

There is a clear move toward the use of electronic public procurement systems. Indeed, 97% of the economies analyzed have one or more online portals dedicated to public procurement. Where economies have made measurable progress in implementing online procurement platforms, some are more advanced than others when it comes to the services offered to the users. Across economies the electronic platforms range from simple websites—that do not support interactions but allow users to merely access tendering information—to sophisticated platforms offering a range of services for conducting the procurement process online. In countries like Australia, Italy, the Republic of Korea, New Zealand and Singapore bidders can access notices of calls for tender and tender documents online as well as submit their bids through an electronic platform. Because of these options bidders in such economies spend less time performing necessary procedures than a prospective bidder in an economy where tender documents have to be obtained in hard copies and bids have to be submitted in person or via regular mail, as is the case in Angola and The Gambia.

Award notices should also be available online. In economies like Sweden the online publication of awards is mandated by law but in other economies such as Burundi, Jamaica and Myanmar bidders are still unable to access the outcome of the tendering process online (figure 11.2).

Guaranteeing the seriousness of bids through bid security instruments

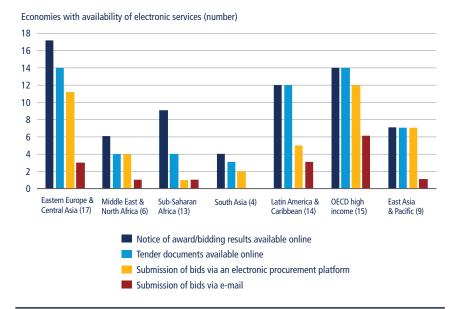
When a company submits a bid in response to a call for tender it is often required to post bid security, either in the form of monies or a bank or insurance guarantee. The procuring entity typically holds the security deposit until the procurement contract is signed, after which all deposits are returned to the bidders. Bid security is a valuable instrument for

procuring entities because it helps avoid the unnecessary use of resources. The selling to the government indicators measure the legal framework for bid security, the amount and the time for the procuring entity to return the deposit.

Requiring bidders to secure a guarantee or put together a substantial amount of money discourages those firms that may be tempted to approach the bidding process in a manner that is not serious. However, for bid security to fulfill its purpose and not act as a deterrent to companies it should be regulated and of a reasonable amount. A bid security that is too high can prohibit companies with limited resources from participating in the public market. To prevent this from occurring the maximum amount that procuring entities can request as bid security should not be left to their discretion—it should be regulated by law to prevent excessive amounts and guarantee equal treatment. The timeframe for purchasing entities to return a deposit—as well as the decision to cash it—should also be regulated.

Of the economies included in the selling to the government indicators close

FIGURE 11.2 E-mail submission of bids is an area where many economies can improve

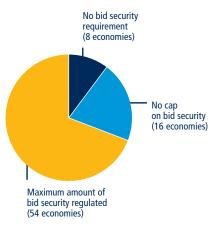


to 90% impose a bid security deposit requirement that suppliers must fulfill for their bid to be accepted (figure 11.3). However in 16 of these economies the legal framework does not stipulate a maximum amount that the procuring entity can request bidders to deposit,²⁴ leaving it to the discretion of the procuring entity. This is the case in Morocco, among others.

Obtaining payment following the performance of contractual obligations

Obtaining payment in due time is of critical importance for businesses, especially small and medium-size ones. Research has shown that delays in government payments directly impact small enterprises as they often need to increase borrowing to offset the shortage of cash.²⁵ Increased delays in public payments have a direct impact on private sector liquidity and profits, thereby reducing economic growth.²⁶ When a supplier is not paid for its good, work or service, it can run into a cash flow

FIGURE 11.3 The bid security is regulated in the majority of economies



- No bid security requirement (8 economies)
- No cap on bid security (16 economies)
- Maximum amount of bid security regulated (54 economies)

Source: Doing Business database.

Note: In Chile the procuring entity will include the amount of the bid security in the tender documents. In the case that the procuring entity fails to include the amount of the bid security in the tender documents, and a bid security is required as part of the offer, the bid security amount will automatically be 2% of the estimated contract price.

problem that will significantly impact its business. Therefore, where public buyers are known to pay their suppliers late and provide no financial compensation for the delay, companies might refrain from doing business with them.

The selling to the government indicators focus on the legal and actual timeframe to process payments. The recognized good practice is that suppliers should be paid within 30 days following the performance of the contract.27 In practice, however, payment delays are frequent in public procurement markets. In 37% of the economies included in the selling to the government indicators payment occurs within 30 days on average (figure 11.4) while in 48% of the economies suppliers can expect to receive payments between 31 and 90 days following completion of the contract. It takes between 91 and 180 days for the supplier to obtain payment in only 14% of economies.28

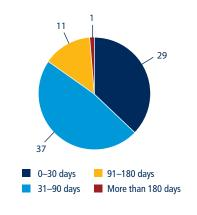
Payment delays are positively correlated with Transparency International's Corruption Perceptions Index (CPI) in the sample of 76 economies. Indeed, the average CPI is higher (less corruption) in economies with shorter payment time periods (figure 11.5).

Increasing the participation of small and medium-size enterprises in the public procurement market

With small and medium-size enterprises constituting a large proportion of businesses, governments around the world are seeking ways to encourage these firms to participate in the public procurement market. Findings from the selling to the government indicators show that 62% of economies measured have set up specific legal provisions or policies to promote fair access for small and medium-size enterprises to government contracts.

The new European Union directives on public procurement seek to expand access for small and medium-size enterprises to

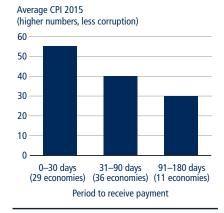
FIGURE 11.4 Payments are received within 30 days in around a third of economies



Source: Doing Business database.

public procurement markets. Large public contracts are divided into smaller batches, thereby allowing small and medium-size enterprises to participate in large tenders. Furthermore, preferential treatment is given to small and medium-size enterprises by limiting their turnover requirement to twice the contract value. Other regions are also establishing incentives aimed at facilitating access by small and medium-size firms to public tenders. In Angola, Côte d'Ivoire, the Dominican Republic, India and Morocco, for example, procuring entities

FIGURE 11.5 Shorter payment delays are associated with less corruption



Sources: Doing Business database; Transparency International (https://www.transparency.org/cpi2015/results).

Note: Two economies were excluded from the sample: the Marshall Islands, for which CPI data was not available, and the Dominican Republic, the only economy in which payment delays exceed 181 days.

are required to allocate around 20% of the total value of government contracts to small and medium-size enterprises. That "set aside" ratio increases to 25% in Angola and Kenya and 40% in Taiwan, China. In some economies, the incentive takes a different form: projects below a certain threshold value are earmarked to small and medium-size enterprises. That threshold is equivalent to \$190,000 in Indonesia, \$125,000 in Colombia and \$24,650 in Brazil (applicable only to micro and small enterprises). In economies such as Bolivia and the Arab Republic of Egypt, incentives for small and mediumsize enterprises include an exemption from a portion or the full amount of a bid security. Additionally, in the Russian Federation the maximum amount of bid security cannot exceed 2% of the maximum price of the contract when the bid is submitted by a small or medium-size enterprise. Incentives pertaining to expedited payments are also in place in some economies. Public entities in Angola, for example, are required to pay small and medium-size enterprises within 45 days following the receipt of an invoice.

Having access to a fair and efficient complaint system

A well-functioning complaint system in the context of public procurement serves many purposes. For bidders a fair and impartial complaint mechanism is critical as it guarantees that they can file a complaint and that their complaint will be examined in a timely fashion. A robust complaint mechanism also serves as a deterrent to improper conduct by procuring officials,²⁹ making it paramount to the very integrity of a procurement system. The selling to the government indicators examine elements such as who has standing to file, time limits for review bodies to render decisions, remedies available to suppliers and standstill periods.30

Standing to file a complaint differs depending on the stage of the procurement process. During the pre-award stage (that is, when the government purchase

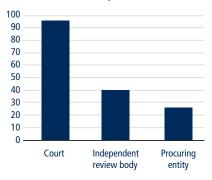
is being prepared) standing should not be limited to suppliers who actually submitted a bid. Standing should also be accessible to potential bidders provided they can show an interest in the tender. Once the award decision is taken, then only actual bidders should be allowed to contest the decision in order to deter potentially frivolous complaints. Data show that during the pre-award stage 66 of the economies included in the selling to government indicators allow both actual bidders and potential bidders to file a complaint. In economies where the post-award stage is different, only Burkina Faso grants the right to file a complaint to potential bidders.

Delays in the resolution of complaints can deter potential bidders as they increase the costs for both governments and suppliers—particularly for companies which cannot afford the cost of contesting a flaw in the tendering process or the award itself. A time limit should be set in the law so that when a complaint is submitted the complaining party knows when it will receive a response. This time limit should be long enough to allow for an indepth review of the complaint but not too long to disrupt the procurement process, especially in economies where a complaint leads to a suspension of the process. But having a regulatory time limit does not guarantee prompt review of complaints. The data show that the time to render a decision by the first-tier review body during the pre-award phase varies greatly across economies depending on whether the first-tier review body is the procuring entity or not. In economies where the firsttier review body is the procuring entity, the complaining party is likely to obtain a timely resolution.

When it comes to second-tier review, the time taken to render a decision also varies considerably depending on the economy. Companies may be reluctant to resort to the complaint mechanism in economies like Bolivia, where it can take up to four years to receive a decision, or India, where a decision can take up

FIGURE 11.6 Complaints lodged with the procuring entity are decided faster

Time to render decision (days)



Source: Doing Business database.

to three years. In Colombia, Uruguay and República Bolivariana de Venezuela, decisions on appeals are rendered within two years. However, in economies where the second-tier review body is not a court but an independent review body (such as, for example, an administrative review committee within the national procurement agency), the decision on the appeal is rendered more quickly. This is the case in Albania, Burkina Faso and Senegal, where firms receive a decision from the second-tier review body in less than 10 days.

Effective remedies should be available in the law to suppliers that can demonstrate that the violation of a particular procurement rule has harmed them. During the pre-award stage, such remedies should include the modification of tender documents, the payment of damages and the overturn in whole or in part of an act or a decision of the procuring entity. The legal framework allows first-tier and second-tier review bodies to overturn in whole or in part an act or a decision of the procuring entity in about half of the economies. Furthermore, damages are more frequently awarded by second-tier review bodies (26 economies) than firsttier review bodies (6 economies).

Once the procuring entity announces its award decision it is important that it allows for a standstill period. A minimum

of 10 days is recognized as a good practice by judgments of the European Court of Justice and the World Trade Organization's Government Procurement Agreement.³¹ Twenty-nine economies do not provide for a standstill period and 12 economies allow for a period shorter than 16 days. In Bolivia and Georgia, for example, the standstill period is three calendar days, which does not leave sufficient time for suppliers to file a complaint.

CONCLUSION

The selling to the government indicators expose significant disparities among the 78 economies measured. Although there is a clear move toward enhancing the transparency and efficiency of public procurement systems, impediments such as a lack of access to information, payment delays, unforeseen bid security requirements and inefficient complaint mechanisms remain prevalent across economies of various income groups.

The benefits of well-functioning electronic procurement portals have been widely recognized. In addition to enhancing transparency, they provide equal access to markets and reduce in-person interactions that offer opportunities for corruption. Similarly, predictable and regulated bid security requirements deter suppliers from submitting frivolous offers, while allowing serious bidders to anticipate the amount needed for deposit. Timely payments encourage suppliers, particularly small and medium-size enterprises which typically do not have large cash flows, to participate in the procurement market. Finally, efficient complaint mechanisms increase the confidence of private suppliers in the fairness of the procurement process and their willingness to file a complaint.

By exposing prevailing practices and highlighting obstacles that hinder private suppliers' access to the public market, the indicators have the potential to influence governments to undertake reforms that are necessary to promote more transparent, competitive and efficient public procurement systems. Ultimately, the objective is to create a more favorable environment for private suppliers, notably small and medium-size enterprises, by granting them a fair opportunity to access the public marketplace.

NOTES

This case study was written by Elisabeth Danon, Tania Ghossein, Maria Paula Gutierrez Casadiego and Sophie Pouget.

- EU 2014. The European Union estimates that public procurement amounts to between 10% and 25% of GDP globally (see http:// ec.europa.eu/trade/policy/accessing-markets /public-procurement/). The WTO estimates that public procurement represents between 10% and 15% of GDP. (see https://www.wto .org/english/tratop_e/gproc_e/gproc_e.htm).
- OECD 2013b.
- OECD 2016a; Cernat and Zornitsa 2015; World Bank Group 2014.
- 4. OECD 2011b.
- 5. Uyarra and others 2014.
- 6. Caldwell and others 2005.
- 7. OECD 2011b.
- 8. OECD 2016a.
- 9. Mahacek and Turkalj 2015; Tabarcea 2014.
- 10. Connell 2014.
- For more information on the Benchmarking Public Procurement project, see the website at http://bpp.worldbank.org/.
- 12. Sánchez-Rodríguez and others 2003.
- 13. Arrowsmith and Hartley 2002.
- 14. World Bank Group 2014.
- 15. For more information on the PEFA methodology see the website at https://pefa.org/.
- 16. Coviello and Mariniello 2014.
- 17. World Bank Group 2015b.
- 18. Beauvallet and Boughzala 2011.
- 19. Chile 2013.
- 20. OECD 2016a.
- 21. Clare and others 2016.
- 22. Kashta 2014.
- 23. Lewis-Faupel and others 2014; Shingal 2015.
- 24. The bid security deposit is either a flat amount or a percentage of the value of the procurement contract or the bidder's proposal.
- 25. Navak 2014.
- 26. Checherita-Westphal and others 2015.
- 27. OECD 2006b.
- 28. The data for payment delays was collected in four categories: payment delays of 0 to 30 calendar days, 31 to 90 calendar days, 91 to 180 calendar days and above 181 calendar days. This captured economies where payment delays are non-existent or reasonable (0 to 30 or 31 to 90 calendar days) or long (91 to 180 or more than 181 calendar days).
- 29. Gordon 2006.

- 30. The standstill period is the period of time between the announcement of the award and the signing of the contract during which bidders have the time to review the award decision and file a complaint if needed.
- 31. WTO 1994.

Doing Business 2017



References

- Adams, Renée, and Daniel Ferreira. 2009.

 "Women in the Boardroom and Their
 Impact on Governance and Performance."

 Journal of Financial Economics 94 (2):
 291-309.
- Aggarwal, Reena, Isil Erel, Rene Stulz and Rohan Williamson. 2009. "Differences in Governance Practice between U.S. and Foreign Firms: Measurement, Causes, and Consequences." Review of Financial Studies 22: 3131-69.
- Agostino, Mariarosaria, and Francesco Trivieri. 2014. "Does Trade Credit Play a Signaling Role? Some Evidence from SMEs Microdata." *Small Business Economics* 42 (1): 131-51.
- Ahern, Kenneth, and Amy Dittmar, 2012. "The Changing of the Boards: The Impact on Firm Valuation of Mandated Female Board Representation." *Quarterly Journal* of Economics 127 (1): 137-97.
- Ahsan, Ahmad and Carmen Pagés. 2009. "Are All Labor Regulations Equal? Evidence from Indian Manufacturing." *Journal of Comparative Economics* 37 (1): 62-75.
- Aizenman, Joshua and Yothin Jinjarak.
 2012. "Income Inequality, Tax Base and
 Sovereign Spreads." NBER Working Paper
 18176. National Bureau of Economic
 Research, Cambridge, MA. Available at
 Social Science Research Network (SSRN).
 http://ssrn.com/abstract=2089248.
- Ali, Daniel Ayalew, Klaus Deininger and Marcus Goldstein. 2014. "Environmental and Gender Impacts of Land Tenure Regularization in Africa: Pilot Evidence from Rwanda," Journal of Development Economics 110: 262-75.
- Ali, Muhammad Aamir and Nazish Aamir. 2014. "Stock Market Development and Economic Growth: Evidence from India,

- Pakistan, China, Malaysia and Singapore." International Journal of Economics, Finance and Management Sciences 2 (3): 220-26.
- Alm, James and Michael McKee. 2006.

 "Audit Certainty, Audit Productivity, and Taxpayer Compliance." Andrew Young School of Policy Studies Research Paper 2006-43. Available at Social Science Research Network (SSRN). http://ssrn.com/abstract=897341.
- American Law Institute. 1992. *Principles*of Corporate Governance: Analysis and
 Recommendations. Philadelphia: American
 Law Institute.
- Amin, Mohammad. 2010. "Gender and Firm-size: Evidence from Africa." World Bank Economics Bulletin 30 (1): 663-668.
- Amiti, Mary, and Amit K. Khandelwal. 2011. "Import Competition and Quality Upgrading." *Review of Statistics and Economics* 95 (2): 476-90.
- Ammann, Manuel, David Oesch and Markus Schmid. 2011. "Corporate Governance and Firm Value: International Evidence." Journal of Empirical Finance 18 (1): 36-55.
- Andersen, Thomas Barnebeck and Carl-Johan Dalgaard. 2013. "Power Outages and Economic Growth in Africa." *Energy Economics*, Elsevier, 38 (C): 19-23.
- Angel-Urdinola, Diego and Arvo Kuddo. 2010. "Key Characteristics of Employment Regulation in the Middle East and North Africa." Social Protection Discussion Paper 1006. World Bank, Washington, DC.
- Araujo, Aloisio P., Rafael V. X. Ferreira and Bruno Funchal. 2012. "The Brazilian Bankruptcy Law Experience." *Journal of Corporate Finance* 18 (4): 994-1004.

- Arora, Rashmi U. 2014. "Access to Finance: An Empirical Analysis." European Journal of Development Research 26: 798-814.
- Arrowsmith, Sue, ed. 2011. *EU Public Procurement Regulations: An Introduction*.

 England: Nottingham University.
- Arrowsmith, Sue and Keith Hartley, eds. 2002. *Public Procurement*. Northampton, Massachusetts: Edward Edgar Publishing Limited.
- Arvis, Jean-Francois, Monica Alina Mustra, Mona Haddad, Bernard Hoekman, Lauri Ojala, Daniel Saslavsky and Ben Shepherd. 2010. "Connecting to Compete 2010: Trade Logistics in the Global Economy." Working Paper 55852. World Bank, Washington, DC.
- Asia-Pacific Economic Association. 2015. "2015 Leaders Declaration." Manila, Philippines. November 19. Available at http://www.apec.org/Meeting-Papers/ Leaders Declarations/2015/2015_aelm. aspx.
- Asker, John, Joan Farre-Mensa and Alexander Ljungqvist. 2015. "Corporate Investment and Stock Market Listing: A Puzzle?" *Review of Financial Studies* 28 (2): 342-90.
- Ates, Abidin, Sevin Gurarda and Emre Ozsoz. 2014. "Ownership Structure and Corporate Governance in the Case of Turkey." MPRA Paper 58293. Available at http://mpra.ub.uni-muenchen. de/58293/.
- Avom, Désiré, and Gislain Stephane Gandjon Fankem. 2014. "Qualité du cadre juridique, corruption et commerce international: le cas de la CEMAC." Revue d'economie politique 124: 101-28.
- Aziz, Rashid and Munawar Baseer Ahmad. 2015. "Pakistan's Power Crisis, The Way Forward." United States Institute of Peace, Special Report 375, June. Available at https://www.usip.org/sites/default/files/ SR375-Pakistans-Power-Crisis-The-Way-Forward.pdf.
- Ball, Gwendolyn G., and Jay P. Kesan.
 2010. "Judges, Courts and Economic
 Development: The Impact of Judicial
 Human Capital on the Efficiency and
 Accuracy of the Court System." Paper
 presented at the 15th Annual Conference
 of the International Society for New

- Institutional Economics, Stanford University, Stanford, CA, June 16-18. Available at http://papers.isnie.org/paper/716.html.
- Banerji, Arup, David Newhouse, Pierella Paci, and David Robalino, eds. 2014. Working through the Crisis: Jobs and Policies in Developing Countries During the Great Recession. Directions in Development. Washington, DC: World Bank.
- Barseghyan, Levon. 2008. "Entry Costs and Cross-Country Differences in Productivity and Output." *Journal of Economic Growth* 13(2): 145-67.
- Barsky, Jennifer. 2014. International Finance Corporation Press Release, May 19, Bogota, Colombia.
- Barthold, Beat, Marco Rizzi and Mark Montanari. 2014. "Swiss Ordinance Against Excessive Compensation in Listed Stock Companies—First Experiences After the Shareholder's Meeting Season 2014." Available at http://www.lexology.com/219/author / Dr_Beat_M_Barthold/.
- Bassanini, Andrea, Luca Nunizata, and Danielle Venn. 2008. "Job Protection Legislation and Productivity Growth in OECD Countries." IZA Discussion Paper 3555. Institute for the Study of Labor (IZA), Germany.
- Beauvallet, Godefroy, Younès Boughzala and Said Assar. 2011. "E-Procurement, from Project to Practice: Empirical Evidence from the French Public Sector." In Practical Studies in E-Government: Best Practices from Around the World. 2011:13-27.
- Bebchuk, Lucian. 2013. "The Myth that Insulating Boards Serves Long-Term Value." Columbia Law Review 113 (6): 1637-94.
- Bebchuk, Lucian. 2005. "The Case for Increasing Shareholder Power." *Harvard Law Review* 118 (3): 833-914.
- Bebchuk, Lucian, Reinier Kraakman and George Triantis. 1999. "Stock Pyramids, Cross-Ownership and Dual Class Equity: The Creation and Agency Costs of Separating Control from Cash Flow Rights." Discussion Paper 249, Harvard Law School, Cambridge, MA.
- Beck, Thorsten, and Asli Demirgüç-Kunt. 2006. "Small and Medium-Size

- Enterprises: Access to Finance as a Growth Constraint." *Journal of Banking and Finance* 30 (11): 2931-43.
- Beck, Thorsten, Asli Demirgüc-Kunt, Luc Laeven and Vojislav Maksimovic. 2006. "The determinants of financing obstacles." Journal of International Money and Finance 25 (6), 932-95.
- Beck, Thorsten, Asli Demirgüç-Kunt and María Soledad Martínez Peria. 2008. "Bank Financing for SMEs around the World: Drivers, Obstacles, Business Models, and Lending Practices." Policy Research Working Paper 4785. World Bank, Washington, DC.
- Beck, Thorsten, Chen Lin and Yue Ma. 2014. "Why Do Firms Evade Taxes? The Role of Information Sharing and Financial Sector Outreach." *Journal of Finance* 69: 763-817.
- Bentolila, Samuel, Juan Dolado and Juan Jimeno. 2011. "Reforming an Insider-Outsider Labor Market: The Spanish Experience." IZA Discussion Paper 6186. Institute for the Study of Labor (IZA), Germany.
- Berger, Allen N., and Gregory F. Udell. 2006. "A More Complete Conceptual Framework for SME Finance." *Journal of Banking and Finance* 30 (11): 2945-66.
- Bertrand, Marianne and Francis Kramarz. 2002. "Does Entry Regulation Hinder Job Creation? Evidence from the French Retail Industry." *Quarterly Journal of Economics* 117 (4): 1369-1413.
- Bertrand, Marianne, Sandra E. Black, Sissel Jensen and Adriana Lleras-Muney. 2014. "Breaking the Glass Ceiling? The Effect of Board Quotas on Female Labor Market Outcomes in Norway." National Bureau of Economic Research Working Paper Series, NBER, Cambridge, MA.
- Besley, Timothy, and Robin Burgess. 2004. "Can Labor Regulation Hinder Economic Performance? Evidence from India." Quarterly Journal of Economics 119 (1): 91-134.
- Betcherman, Gordon. 2012. "Labor Market Institutions: A Review of the Literature." Policy Research Working Paper 6272. World Bank, Washington, DC.
- Bhagwati, Jagdish, and Arvind Panagariya. 2013. Why Growth Matters: How Economic Growth in India Reduced Poverty and the

- Lessons for Other Developing Countries. New York, NY: Public Affairs.
- Bird, R., and O. Oldman. 2000. "Improving Taxpayer Service and Facilitating Compliance in Singapore." The World Bank PREM Notes, Public Sector. December. 48: 1-4.
- Bjørnskov, C., and N.J. Foss. 2008. "Economic Freedom and Entrepreneurial Activity: Some Cross-Country Evidence." Public Choice 134 (3): 307-28.
- Black, Bernard, Woochan Kim, Hasung
 Jang and Kyung Suh Park. 2010. "How
 Corporate Governance Affects
 References Firm Value: Evidence on
 Channels from Korea." Finance Working
 Paper 103/2005, European Corporate
 Governance Institute, Brussels.
- Botero, Juan Carlos, Simeon Djankov, Rafael La Porta, Florencio López-de-Silanes and Andrei Shleifer. 2004. "The Regulation of Labor." *Quarterly Journal of Economics* 119 (4): 1339-82.
- Branstetter, Lee G., Francisco Lima, Lowell J. Taylor and Ana Venâncio. 2013. "Do Entry Regulations Deter Entrepreneurship and Job Creation? Evidence from Recent Reforms in Portugal." *Economic Journal*. Published electronically July 16, 2013. doi:10.1111//ecoj.12044.
- Brown, Lawrence and Marcus Caylor. 2009. "Corporate Governance and Firm Operating Performance." *Review of Quantitative Finance and Accounting* 32 (2): 129-44.
- Brown, Martin, and Christian Zehnder. 2007. "Credit Registries, Relationship Banking, and Loan Repayment." *Journal of Money, Credit and Banking* 39 (8): 1883-918.
- Bruhn, Miriam. 2009. "Female-Owned Firms in Latin America: Characteristics, Performance, and Obstacles to Growth." Policy Research Working Paper 5122, World Bank, Washington, DC.
- . 2011. "License to Sell:

 The Effect of Business Registration
 Reform on Entrepreneurial Activity
 in Mexico." Review of Economics and
 Statistics 93 (1): 382-86.
- . 2013. "A Tale of Two Species: Revisiting the Effect of Registration Reform on Informal Business Owners in Mexico." *Journal of Development Economics* 103: 275-83.

- Bufford, Samuel. 2006. "International Rule of Law and the Market Economy—An Outline." Southwestern Journal of Law and Trade in the Americas 303 (12).
- Business World. 2013. "Ghana Unveils
 Ultra-Modern Collateral Registry."
 May 10. Available at http://www.
 businessworldghana.com/ghanaunveils-ultra-modern-collateral-registry/
- Bustelo, Frederic. 2009. "Finance for All: Integrating Microfinance to Credit Information Sharing in Bolivia." *Celebrating Reforms 2009*. Washington, DC: International Finance Corporation.
- Cabrales, Antonio, Juan Dolado and Ricardo Mora. 2014. "Dual Labour Markets and (Lack of) On-the-Job Training: PIAAC Evidence from Spain and Other EU Countries." IZA Discussion Paper 8649. Institute for the Study of Labor (IZA), Germany.
- Caldwell, N., H. Walker, C. Harland, L. Knight, J. Zheng and T. Wakeley. 2005. "Promoting Competitive Markets: The Role of Public Procurement." *Journal of Purchasing and Supply Management*, 11 (5-6): 242-51.
- Carballo, Jerónimo, Georg Schaur, and Christian Volpe Martincus. 2015. "The Border Labyrinth: Information Technologies and Trade in the Presence of Multiple Agencies." University of Maryland, University of Tennessee, and Inter-American Development Bank.
- Cernat, Lucien and Zornitsa Kutlina-Dimitrova. 2015. "International Public Procurement: From Scant Facts to Hard Data" European Union TRADE Chief Economist Note. April. European Commission, Brussels. Available at http:// trade.ec.europa.eu/doclib/docs/2015/ april/tradoc_153347.pdf.
- Checherita-Westphal, Cristina, Alexander Klemm and Paul Viefers. 2015. "Governments' Payment Discipline: The Macroeconomic Impact of Public Payment Delays and Arrears." IMF Working Papers 1771, International Monetary Fund, Washington, DC.
- Cheffins, Brian. 2009. "Did Corporate Governance 'Fail' During the 2008 Stock Market Meltdown? The Case of the S&P 500." Business Lawyer 65 (1).

- Chen, Kevin, Zhihong Chen and John Wei. 2011. "Agency Costs of Free Cash Flows and the Effect of Shareholder Rights on the Implied Cost of Capital." *Journal* of Financial and Quantitative Analysis 46: 171-207.
- Child, David. 2008. "VAT Administration: Addressing Private Sector Concerns." In VAT in Africa, edited by Richard Krever. Pretoria: Pretoria University Law Press.
- Chile, Ministry of the Treasury,
 ChileCompra. 2013. "MIPE informe
 proveedores micro y pequeños
 empresarios." September. http://www.
 chilecompra.cl/index.php?option=
 com_content&view=article&id=
 1579&Itemid=1090.
- Ciccone, Antonio, and Elias Papaioannou. 2007. "Red Tape and Delayed Entry." Journal of the European Economic Association 5 (2–3): 444-58.
- Cirmizi, Elena, Leora Klapper and Mahesh Uttamchandani. 2010. "The Challenges of Bankruptcy Reform." Policy Research Working Paper 5448, World Bank, Washington, DC.
- Claessens, Stijn, Kenichi Ueda and Yishay Yafeh. 2014. "Institutions and Financial Frictions: Estimating with Structural Restrictions on Firm Value and Investment." Journal of Development Economics 110: 107-22.
- Claessens, Stijn. 2006. "Corporate Governance and Development." The World Bank Research Observer 21 (1): 91-122.
- Clare, Ali, David Sangokoya, Stefaan Verhulst and Andrew Young. 2016. "Open Contracting and Procurement in Slovakia." Open Data's Impact. New York, NY. Available at http://odimpact.org/static/files/case-study-slovakia.pdf.
- Clark, Ximena, David Dollar, and Alejandro Micco. 2004. "Port Efficiency, Maritime Transport Costs, and Bilateral Trade."

 Journal of Development Economics 75: 417-50.
- Connell, William. 2014. "The Economic Impact of Late Payments." European Commission, Economic Papers 531, September, European Commission, Brussels. Available at http://ec.europa.eu/economy_finance/publications/

- economic_paper/2014/pdf/ ecp531 en.pdf
- Corcoran, Adrian, and Robert Gillanders. 2015. "Foreign Direct Investment and the Ease of Doing Business." *Review of World Economics* 151 (1): 103-26.
- Core, John, Robert Holthausen and David Larcker. 1999, "Corporate Governance, Chief Executive Officer Compensation, and Firm Performance." *Journal of Financial Economics* 51(3): 371-406.
- Costa Rica, Ministry of Economy, Industry and Commerce. 2015. "Ley de garantias mobiliarias es una realidad para MIPYMES." Press Release, May 11.
- Coviello, Decio, and Mario Mariniello. 2014. "Publicity Requirements in Public Procurement: Evidence from a Regression Discontinuity Design." *Journal of Public Economics* 109: 76-100.
- Cremers, Martijn, and Allen Ferrell. 2014. "Thirty Years of Shareholder Rights and Firm Value." *The Journal of Finance* 69: 1167-96.
- Crotty, John. 2010. "Practical Measures to Promote Integrity in Customs Administrations." Paper presented at the Eight International Anti-Corruption Conference, Prague, Czech Republic, September 7-11.
- Cuberes, David, and Marc Teignier. 2014.

 "Aggregate Costs of Gender Gaps in the
 Labor Market: A Quantitative Estimate."

 UB Economics Working Papers E14/308.
- Dabla-Norris, Era, Giang Ho, and Anette Kyobe. 2016. "Structural Reforms and Productivity Growth in Emerging Market and Developing Economies." IMF Working Paper WP/16/15, International Monetary Fund, Washington, DC.
- Dabla-Norris, Era, Kalpana Kochhar, Nujin Suphaphiphat, Frantisek Ricka and Evridiki Tsounta. 2015. "Causes and Consequences of Income Inequality: A Global Perspective." IMF Staff Discussion Notes 15/33, International Monetary Fund, Washington, DC.
- Dam, Kenneth. 2006. "The Judiciary and Economic Development." University of Chicago Law & Economics, Olin Working Paper 287. Available at Social Science Research Network (SSRN). http://ssrn.com/abstract=892030.

- Daeniker, Daniel, Claude Lambert, David Oser and Andreas Muller. 2014. "Say on Pay in Switzerland." Homburger, July 7. Available at http://www.homburger.ch/.
- Dahya, Jay, Orlin Dimitrov and John McConnell. 2008. "Dominant Shareholders, Corporate Boards, and Corporate Value: A Cross-Country Analysis." *Journal of Financial Economics* 87 (1): 73-100.
- Dakolias, Maria. 1999. "Court Performance around the World: A Comparative Perspective." World Bank Technical Paper 430, World Bank, Washington, DC.
- De Mel, Suresh, David McKenzie and Christopher Woodruff. 2013. "The Demand for, and Consequences of, Formalization Among Informal Firms in Sri Lanka." *American Economic Journal:* Applied Economics 5 (2): 122-50.
- De Soto, Hernando. 1989. *The Other Path.*New York, New York: Harper & Row
 Publishers. Inc.
- De Wulf, Luc, and José Sokol. 2004. "Customs Modernization Initiatives: Case Studies." Washington, DC: World Bank and Oxford University Press.
- Deininger, Klaus. 2003. "Land Policies for Growth and Poverty Reduction." World Bank Policy Research Report. New York: Oxford University Press.
- Deininger, Klaus, Aparajita Goyal and Hari Nagarajan. 2010. "Inheritance Law Reform and Women's Access to Capital: Evidence from India's Hindu Succession Act." Policy Research Working Paper 5338, World Bank, Washington, DC.
- Deininger, Klaus W., Songqing Jin, Shouying Liu and Fang Xia. 2015. "Impact of Property Rights Reform to Support China's Rural-Urban Integration: Household-Level Evidence from the Chengdu National Experiment." Policy Research Working Paper 7388, World Bank, Washington, DC.
- Demirgüç-Kunt, Asli, Leora Klapper, Dorothe Singer and Peter Van Oudheusden. 2015. "The Global Findex Database 2014: Measuring Financial Inclusion Around the World." World Bank Policy Research Working Paper 7255. World Bank, Washington, DC.

- Denis, David, and Jan Serrano. 1996. "Active Investors and Management Turnover Following Unsuccessful Control Contests." Journal of Financial Economics 40 (2): 239.
- Dharmapala, Dhammika, and Vikramaditya Khanna. 2013. "Corporate Governance, Enforcement, and Firm Value." *Journal of Law, Economics and Organization* 29 (5): 1056-84.
- Dignam, Alan. 2013. "The Future of Shareholder Democracy in the Shadow of the Financial Crisis." *Seattle University Law Review* 36: 639-94.
- Divanbeigi, Raian, and Rita Ramalho. 2015. "Business Regulations and Growth." Policy Research Working Paper 7299, World Bank, Washington, DC.
- Djankov, Simeon, Caralee McLiesh and Andrei Shleifer. 2007. "Private Credit in 129 Countries." *Journal of Financial Economics* 84 (2): 299-329.
- Djankov, Simeon, Caroline Freund and Cong S. Pham. 2010. "Trading on Time." *Review* of *Economics and Statistics* 92 (1): 166-73.
- Djankov, Simeon, Oliver Hart, Caralee McLiesh and Andrei Shleifer. 2008. "Debt Enforcement Around the World." *Journal of Political Economy* 116 (6): 1105-49.
- Djankov, Simeon, Rafael La Porta, Florencio López-de-Silanes and Andrei Shleifer. 2002. "The Regulation of Entry." *Quarterly Journal of Economics* 117 (1): 1-37.
- Djankov, Simeon, Rafael La Porta, Florencio López-de-Silanes and Andrei Shleifer. 2003. "Courts." *Quarterly Journal of Economics* 118 (2): 453-517.
- Djankov, Simeon, Rafael La Porta, Florencio López-de-Silanes and Andrei Shleifer. 2008. "The Law and Economics of Self-Dealing." *Journal of Financial Economics* 88 (3): 430-65.
- Djankov, Simeon, and Rita Ramalho. 2009. "Employment Laws in Developing Countries." *Journal of Comparative Economics* 37 (2009) 3-13.
- Djankov, Simeon, Tim Ganser, Caralee McLiesh, Rita Ramalho and Andrei Shleifer. 2010. "The Effect of Corporate Taxes on Investment and Entrepreneurship." American Economic Journal: Macroeconomics 2 (3): 31-64.

- Djankov, Simeon. 2016. "The *Doing Business* Project: How It Started: Correspondence." Journal of Economic Perspectives 30 (1): 247-48.
- Doblas-Madrid, Antonio, and Raoul Minetti. 2013. "Sharing Information in the Credit Market: Contract-Level evidence from U.S. firms." *Journal of Financial Economics* 109 (1): 198.
- Dolado, Juan, Salvador Ortigueira and Rodolfo Stucchi. 2012. "Does Dual Employment Protection Affect TFP? Evidence from Spanish Manufacturing Firms." CEPR Discussion Paper 8763. Centre for Economic Policy Research, London.
- Dollar, David, and Roberta Gatti. 1999.

 "Gender Inequality, Income and Growth:
 Are Good Times Good for Women?"

 World Bank Policy Research Report on
 Gender and Development Working Paper
 Series No 1, World Bank, Washington, DC.
- Dreher, A., and M. Gassebner. 2013.

 "Greasing the Wheels? The Impact of Regulations and Corruption on Firm Entry." *Public Choice* 155(3–4): 413–32.
- Dreher, Axel, and Thomas Herzfeld. 2005. "The Economic Costs of Corruption: A Survey and New Evidence." Available at Social Science Research Network (SSRN). http://ssrn.com/abstract=734184.
- Duflo, Esther. 2012. "Women Empowerment and Economic Development." *Journal of Economic Literature* 50 (4) 1051-79.
- Dunn, Elizabeth, and J. Gordon Arbuckle. 2001. "Microcredit and Microenterprise Performance: Impact Evidence from Peru." Small Enterprise Development 12 (4): 22-33.
- Dutt, Pushan, and Daniel Traca. 2010.

 "Corruption and Bilateral Trade Flows:

 Extortion or Evasion?" The Review of

 Economics and Statistics 92 (4): 843-60.
- Duval, Yann. 2006. "Cost and Benefits of Implementing Trade Facilitation Measures under Negotiations at the WTO: An Exploratory Survey." Working Paper 3, Asia-Pacific Research and Training Network on Trade, January.
- Dyck, Alexander, and Luigi Zingales. 2004. "Private Benefits of Control: An International Comparison." *Journal of Finance* 59 (2): 537-600.
- ECB (European Central Bank). 2015. "Survey on the Access to Finance of Enterprises

- in the Euro Area: October 2014 to March 2015." Frankfurt.: European Central Bank.
- Eisenberg, Melvin. 1993. "An Overview of the Principles of Corporate Governance." *Business Lawyer* 48 (1993): 1271.
- Eisfeldt, Andrea L., and Adriano A. Rampini. 2009. "Leasing, Ability to Repossess, and Debt Capacity." *Review of Financial Studies* 22 (4): 1621-57.
- Elborgh-Woytek, Katrin, Monique Newiak, Kalpana Kochhar, Stefania Fabrizio, Kangni Kpodar, Philippe Wingender, Benedict J. Clements and Gerd Schwartz. 2013. "Women, Work, and the Economy: Macroeconomic Gains from Gender Equity." IMF Staff Discussion Notes 13/10, International Monetary Fund, Washington, DC.
- Elms, Deborah, and Patric Low. 2013. *Global Value Chains in a Changing World*. Geneva, Switzerland: World Trade Organization.
- Engman, Michael. 2005. "The Economic Impact of Trade Facilitation." OECD Trade Policy Working Paper 21. Paris, France: OECD
- Esposito, Gianluca, Sergi Lanau and Sebastiaan Pompe. 2014. "Judicial System Reform in Italy: A Key to Growth." IMF Working Paper 14/32, International Monetary Fund, Washington, DC.
- Esteve-Volart, Berta. 2000. "Sex
 Discrimination and Growth." IMF
 Working Paper 00/84, International
 Monetary Fund, Washington, DC.
 Available at Social Science Research
 Network (SSRN). http://ssrn.com
 /abstract=1127011.
- European Commission, DG Enterprise and Industry. 2014. "Evaluation of SMEs' Access to Public Procurement Markets in the EU: Final Report." European Commission, Brussels. Available at http://www.vergabebrief.de/wp-content/uploads/2014/07/EU_sme_public_procurement_annex.pdf.
- Fernandes, Ana Margarida, Russell Henry Hillberry, and Alejandra Mendoza

- Alcantara. 2015. "Trade Effects of Customs Reform: Evidence from Albania." Policy Research Working Paper 7210, World Bank, Washington, DC.
- Fjeldstad, Odd-Helge. 2009. "The Pursuit of Integrity in Customs: Experiences from Sub-Saharan Africa." Working Paper WP 2009: 8, Chr. Michelsen Institute, Bergen, Norway.
- Freund, Caroline, and Bineswaree Bolaky. 2008. "Trade, Regulations, and Income." Journal of Development Economics 87: 309-21.
- Freund, Caroline, and Nadia Rocha. 2011. "What Constrains Africa's Exports?" *The*World Bank Economic Review 25 (3): 361-86.
- Freund, Caroline, Mary Hallward-Driemeier and Bob Rijkers. 2014. "Deal and Delays: Firm-level Evidence on Corruption and Policy Implementation Times." Policy Research Working Paper 6949, World Bank, Washington, DC.
- Fritsch, Michael, and Florian Noseleit. 2013. "Investigating the Anatomy of the Employment Effect of New Business Formation." *Cambridge Journal of Economics* 37(2): 349-77.
- Galiani, Sebastian, and Ernesto Schargrodsky. 2009. "Property Rights for the Poor: Effects of Land Titling." Working Paper 7 (revised), Ronald Coase Institute, St. Louis, MO.
- Geginat, Carolin, and Rita Ramalho. 2015.

 "Electricity Connections and Firm
 Performance in 183 Countries." Policy
 Research Working Paper 7460, World
 Bank, Washington, DC.
- Giné, Xavier, and Inessa Love. 2010. "Do Reorganization Costs Matter for Efficiency? Evidence from a Bankruptcy Reform in Colombia." *Journal of Law and Economics* 53 (4): 833-64.
- Gompers, Paul, Joy Ishii and Andrew Metrick. 2003. "Corporate Governance and Equity Prices." *The Quarterly Journal* of Economics 118 (1): 107-55.
- Gonzales, Christian, Sonali Jain-Chandra, Kalpana Kochhar, Monique Newiak. 2015. "Fair Play: More Equal Laws Boost Female Labor Force Participation." IMF Staff Discussion Notes 15/2, International Monetary Fund, Washington, DC.
- Gonzales, Christian, Sonali Jain-Chandra, Kalpana Kochhar, Monique Newiak, and Tlek Zeinullayev. 2015. "Catalyst

- for Change; Empowering Women and Tackling Income Inequality." IMF Staff Discussion Notes 15/20, International Monetary Fund, Washington, DC.
- Gordon, Daniel. 2006. "Constructing a Bid Protest Process: Choices Every Procurement Challenge System Must Make." Public Contract Law Journal 35(3). 427-55.
- Gordon, Richard. 1996. "Chapter 4: Law of Tax Administration and Procedure." In *Tax Law Design and Drafting*, edited by Victor Thuronyi. Washington, DC: International Monetary Fund.
- Grainger, Andrew. 2008. "Customs and Trade Facilitation: From Concepts to Implementation." World Customs Journal 2 (1): 17-30.
- Grosh, Margaret, Carlo del Ninno, Emil Tesliuc and Azedine Ouerghi. 2008. For Protection and Promotion: The Design and Implementation of Effective Safety Nets. Washington, DC: World Bank.
- Grossman, Sanford and Oliver Hart. 1982. "Corporate Financial Structure and Managerial Incentive." In *The Economics* of Information and Uncertainty, 107-140. Chicago: University of Chicago Press.
- Guatemala, Ministry of Energy and Mines. 2013. "Energy Policy 2013-2027: Energy for Development." Available at http://www.mem.gob.gt/wp-content/uploads/2015/07/Energy-Policy-2013-2027.pdf.
- Guatemala, Ministry of Energy and Mines. 2016. "Statistics on Electric Subsector." Available at http://www.mem.gob.gt /wp-content/uploads/2015/06/Subsector-El%C3%A9ctrico-en-Guatemala.pdf.
- Guatemala, National Electric Energy
 Commission. 2015. "Metodología para
 la Elaboración del Estudio del Valor
 Agregado—EVAD." June. Available at
 http://www.cnee.gob.gt/xhtml/estadisti
 /tarifas/VAD/MetodologiaEVAD.pdf.
- Guo, Lixiong, and Ronald W. Masulis. 2013.

 "Board Structure and Monitoring: New
 Evidence from CEO Turnovers." Finance
 Working Paper 351/2013, European
 Corporate Governance Institute, Brussels.
- Gupta, Sanjeev, Hamid Davoodi and Rosa Alonso-Terme. 2002. "Does Corruption

- Affect Income Inequality and Poverty?" *Economics of Governance* (3): 23-45.
- Gupta, M., and V. Nagadevara. 2007.

 "Audit Selection Strategy for Improving
 Tax Compliance-Application of Data
 Mining Techniques." In Foundations of
 E-government, edited by A. Agarwal and
 V. Venkata Ramana. Hyderabad, India:
 Computer Society of India.
- Gutierrez Ossio, José E. 2001. "Customs Reform and Modernisation Program." Statement draft contributed to the WTO Workshop on Technical Assistance and Capacity Building in Trade Facilitation. Geneva, Switzerland, May 10-11.
- Haidar, Jamal Ibrahim. 2012. "The Impact of Business Regulatory Reforms on Economic Growth." *Journal of the Japanese and International Economies* 26(3): 285-307.
- Haider, Jamal Ibrahim and Takeo Hoshi. 2015. "Implementing Structural Reforms in Abenomics: How to Reduce the Cost of Doing Business in Japan." NBER Working Paper 21507. National Bureau of Economic Research, Cambridge, MA.
- Hall, Robert, and Charles Jones. 1999. "Why Do Some Countries Produce So Much More Output Per Worker Than Others?" The Quarterly Journal of Economics 114 (1): 83-116.
- Hallward-Driemeier, Mary, and Ousman Gajigo. 2010. "Strengthening Economic Rights and Women's Occupational Choice: The Impact of Reforming Ethiopia's Family Law." Development Economics, World Bank, Washington, DC.
- Hallward-Driemeier, Mary, and Tazeen Hasan. 2012. Empowering Women: Legal Rights and Economic Opportunities in Africa. World Bank, Washington, DC.
- Hallward-Driemeier, Mary, and Lant Pritchett. 2015. "How Business Is Done in the Developing World: Deals versus Rules." *Journal of Economic Perspectives* 29 (3): 121-40.
- Harrison, Graham and Russell Krelove. 2005. "VAT Refunds: A Review of Country Experience," IMF Working Paper 05/218, International Monetary Fund, Washington, DC.

- Hasan, Rana, and Karl Jandoc. 2012.

 "Labor Regulations and the Firm Size
 Distribution in Indian Manufacturing."

 Working Paper 1118, School of
 International and Public Affairs, Columbia
 University, New York.
- Hillberry, Russell, and Xiaohui Zhang. 2015.

 "Policy and Performance in Customs.

 Evaluating the Trade Facilitation

 Agreement." World Bank Policy Research

 Working Paper 7211. World Bank,

 Washington, DC.
- Holderness, Clifford. 2003. "A Survey of Blockholders and Corporate Control." *Economic Policy Review* 9 (1): 51-63.
- Holzmann, Robert, and Milan Vodopivec, eds. 2012. *Reforming Severance Pay*. Washington, DC: World Bank.
- Houston, Joel F., Ping Lin, Chen Lin and Yue Ma. 2010. "Creditor Rights, Information Sharing, and Bank Risk Taking." *Journal of Financial Economics* 96 (3): 485-512.
- IDB (Inter-American Development Bank). 2013. "Energy Dossier, Guatemala." Washington, DC: IDB.
- ILO (International Labor Organization). 2014.
 "World Social Protection Report 2014-15:
 Building Economic Recovery, Inclusive
 Development and Social Justice."
 Geneva: ILO.
- _____. 2016. "Women at Work: Trends 2016." Geneva: ILO.
- IMF (International Monetary Fund). 2015a. "Current Challenges in Revenue Mobilization: Improving Tax Compliance." IMF Staff Report. IMF: Washington DC.
- Indonesia, Ministry of Energy and Mineral Resources. 2015. "Handbook of Energy and Economic Statistics of Indonesia." Available at http://prokum.esdm. go.id/Publikasi/Handbook%20of%20 Energy%20&%20Economic%20 Statistics%20of%20Indonesia%20/ Buku%20Handbook%202015.pdf.
- Islam, Roumeen. 2003. "Do More Transparent Governments Govern Better?" Policy Research Working Paper 3077, World Bank, Washington, DC.
- Iqbal, Sarah, Asif Islam, Rita Ramalho, Alena Sakhonchik. 2016. "Unequal

- before the Law: Measuring Legal Gender Disparities across the World." Policy Research Working Paper, World Bank, Washington, DC.
- Jalilian, Hossein, Colin Kirkpatrick and David Parker. 2006. "The Impact of Regulation on Economic Growth in Developing Countries: A Cross-Country Analysis." World Development 35 (1): 87-103.
- Joy, Lois, Nancy Carter, Harvey Wagner, and Sriram Narayanan. 2007. "The Bottom Line: Corporate Performance and Women's Representation on Boards." Catalyst, Inc. Available at http://www.catalyst.org/knowledge/bottom-line-corporate-performance-and-womens-representation-boards.
- Kahn, Lawrence. 2010. "Labor Market Policy: A Comparative View on the Costs and Benefits of Labor Market Flexibility." IZA Discussion Paper 5100. Institute for the Study of Labor (IZA), Germany.
- Kallberg, Jarl G., and Gregory F. Udell. 2003. "The Value of Private Sector Business Credit Information Sharing: The U.S. Case." Journal of Banking and Finance 27 (3): 449-69.
- Kaplan, David. 2008. "Job Creation and Labor Reform in Latin America." Policy Research Working Paper 4708, World Bank, Washington, DC.
- Kaplan, David, Eduardo Piedra and Enrique Seira. 2011. "Entry Regulation and Business Start-ups: Evidence from Mexico." *Journal of Development Economics* 95: 1501-15.
- Kashta, Reida. 2014. "Corruption and Innovation in the Albanian Public Procurement System." Academicus International Scientific Journal 10: 212-25.
- Katelouzou, Dionysia and Mathias Siems. 2015. "Disappearing Paradigms in Shareholder Protection: Leximetric Evidence for 30 Countries, 1990-2013." Journal of Corporate Law Studies 15: 127-60.
- Kaufmann, Daniel, and Shang-Jin Wei. 2000. "Does 'Grease Money' Speed Up the Wheels of Commerce?" IMF Working Paper 00/64, International Monetary Fund, Washington, DC.
- Kawaguchi, Daiji, and Tetsushi Murao. 2014. "Labor-Market Institutions and Long-Term Effects of Youth Unemployment."

- Journal of Money Credit and Banking 46 (S2): 95-116.
- Keen, Michael, and Stephen Smith. 2007. "VAT Fraud and Evasion: What Do We Know, and What Can Be Done?" IMF Working Paper 07/31, International Monetary Fund, Washington, DC.
- Kessides, Ioannis N. 2012. "Chaos in Power: Pakistan's Electricity Crisis." *Energy Policy* 55: 271-85.
- Khwaja, Munawer Sultan, Rajul Awasthi and Jan Loeprick. 2011. *Risk-Based Tax Audits: Approaches and Country Experiences*. Washington DC: World Bank.
- Kilroy, Austin Francis Louis, Megha Mukim and Stefano Negri. "Competitive Cities for Jobs and Growth: What, Who and How." Working Paper 101546, World Bank, Washington, DC.
- Klapper, Leora. 2011. "Saving Viable Businesses." Public Policy Journal Note 328, World Bank Group, Washington, DC.
- Klapper, Leora, and Inessa Love. 2004. "Corporate Governance, Investor Protection, and Performance in Emerging Markets." *Journal of Corporate Finance* 10 (5): 703-28.
- Klapper, Leora, Luc Laeven and Raghuram Rajan. 2006. "Entry Regulation as a Barrier to Entrepreneurship." *Journal of Financial Economics* 82 (3): 591-629.
- Klapper, Leora, and Inessa Love. 2011. "The Impact of Business Environment Reforms on New Firm Registration." World Bank Policy Research Working Paper 5493, World Bank, Washington, DC.
- Klasen, Stephan. 1999. "Does Gender Inequality Reduce Growth and Development? Evidence from Cross-Country Regressions." Working Paper 7, Policy Research Report on Gender and Development, World Bank, Washington, DC.
- Klerman, Daniel. 2006. "Legal Infrastructure, Judicial Independence, and Economic Development." Law and Economics Working Paper Series, University of Southern California Law School, Los Angeles.
- Kraemer-Eis, Helmut, and Frank Lang. 2012.

 "The Importance of Leasing for SME
 Finance." Research and Market Analysis
 Working Paper 2012/15, European
 Investment Fund, Luxembourg.

- Kraay, Aart. 2015. "Weak Instruments in Growth Regressions: Implications for Recent Cross-Country Evidence on Inequality and Growth." Policy Research Working Paper 7494. World Bank, Washington, DC.
- Kuddo, Arvo, David Robalino and Michael Weber. 2015. *Balancing Regulations to Promote Jobs*. Washington, DC: World Bank.
- Kugelman, Michael. 2013. "Pakistan's Energy Crisis: From Conundrum to Crisis." The National Bureau of Asian Research, NBR Commentary, April 13. Available at http:// www.nbr.org/downloads/pdfs/eta/ Kugelman_commentary_03132013.pdf.
- Kugler, Adriana, Juan F. Jimeno and Virginia Hernanz. 2005. "Employment Consequences of Restrictive Permanent Contracts: Evidence from Spanish Labor Market Reforms." University of Houston.
- Kutan, Ali M. 2015. "Finance, Development, and Corporate Governance." Emerging Economies, Emerging Markets Finance and Trade 51 (S1).
- Lan, Luh Luh, and Umakanth Varottil. 2015.

 "Shareholder Empowerment in Controlled
 Companies: The Case of Singapore." In
 The Research Handbook of Shareholder
 Power, edited by Randall Thomas and
 Jennifer Hill. Cheltenham: Edward Elgar.
 Available at Social Science Research
 Network (SSRN). http://ssrn.com/
 abstract=2695702.
- Lang, Mark, Karl Lins and Mark Maffett. 2012. "Transparency, Liquidity, and Valuation: International Evidence on When Transparency Matters Most." *Journal of Accounting Research* 50 (3): 729-74.
- La Porta, Rafael, and Andrei Shleifer. 2008.

 "The Unofficial Economy and Economic
 Development." Tuck School of Business
 Working Paper 2009-57, Dartmouth
 College, Hanover, NH. Available at Social
 Science Research Network (SSRN).
 http://ssrn.com/abstract=1304760.
- La Porta, Rafael, Florencio Lopez-de-Silanes, Andrei Shleifer and Robert Vishny. 1996. "Law and Finance." Harvard Institute of Economic Research Working Paper 1768, Harvard University Institute of Economic Research, Cambridge, MA.

- . 2000. "Investor Protection and Corporate Governance." *Journal of Financial Economics* 58, 3-27.
- Lascelles, David, and Sam Mendelson. 2009. "Microfinance Banana Skins 2009: Confronting Crisis and Change." New York: Center of the Study of Financial Innovation.
- Lawless, Martina. 2013. "Do Complicated Tax Systems Prevent Foreign Direct Investment?" *Economica* 80 (317): 1-22.
- Lee, Linda-Eling, Ric Marshall, Damion Rallis and Matt Moscardi. 2015. "Women on Boards: Global Trends in Gender Diversity on Corporate Boards." MSCI ESG Research, Inc. November.
- Léon de Mariz, Christine, Claude Ménard and Bernard Abeillé. 2014. Public Procurement Reforms in Africa: Challenges in Institutions and Governance. Oxford: Oxford University Press.
- Lewis, Timothy Michael. 2009. "Quantifying the GDP-Construction Relationship." In Economics for the Modern Built Environment, edited by Les Ruddock. New York, New York: Taylor and Francis: 34-59.
- Lewis-Faupel, Sean, Yusuf Neggers,
 Benjamin A. Olken and Rohini Pande.
 2014. "Can Electronic Procurement
 Improve Infrastructure Provision?
 Evidence from Public Works in India and
 Indonesia." NBER Working Paper 20344.
 National Bureau of Economic Research,
 Cambridge, MA.
- Lilienfeld-Toal, Ulf von, Dilip Mookherjee, and SujataVisaria. 2012. "The Distributive Impact of Reforms in Credit enforcement: Evidence from Indian Debt Recovery Tribunals." *Econometrica* 80 (2): 497-558.
- Liljeblom, Eva, and Benjamin Maury. 2015. "Shareholder Protection, Ownership, and Dividends: Russian Evidence." *Emerging Markets Finance and Trade*.
- Lima, Bruno Faustino, and Antonio Zoratto Sanvicente. 2013. "Quality of Corporate Governance and Cost of Equity in Brazil." Journal of Applied Corporate Finance 25 (1): 72-80.
- Lindstädt, Hagen, Michael Wolff, and Kerstin Fehre. 2011. Frauen in Führungspositionen Auswirkungen auf den Unternehmenserfolg. Bundesministerium für Familie, Senioren, Frauen und Jugend, Berlin, Germany.

- Loayza, Norman, Ana Maria Oviedo and Luis Serven. 2005. "The Impact of Regulation on Growth and Informality: Cross-Country Evidence." Policy Research Working Paper 3623. World Bank, Washington, DC.
- Lopez-Claros, Augusto. 2015. "Removing Impediments to Sustainable Economic Development: The Case of Corruption." *Journal of International Commerce, Economics and Policy* 6 (1): 1-35.
- Love, Inessa, María Soledad Martínez Pería and Sandeep Singh. 2013. "Collateral Registries for Movable Assets: Does Their Introduction Spur Firms' Access to Bank Finance?" Policy Research Working Paper 6477, World Bank, Washington, DC.
- Luoto, Jill, Craig McIntosh and Bruce Wydick. 2007. "Credit Information Systems in Less Developed Countries: A Test with Microfinance in Guatemala." *Economic Development and Cultural Change* 55 (2): 313-34.
- Lyman, Timothy, Tony Lythgoe, Margaret Miller, Xavier Reille and Shalini Sankaranarayan, 2011. "Credit Reporting at the Base of the Pyramid: Key Issues and Success Factors." CGAP Access to Finance Forum No. 1 (September). Washington, DC: World Bank Group.
- Macedo, Leonardo C. L., and Flavio Augusto Trevisan Scorza. 2013. "Guichê Único (Single Window) e as negociações da OMC sobre Facilitação do Comércio." In Organização Mundial do Comércio – Temas Contemporâneos. Santos, Brazil: Leopoldianum.
- Mahacek, Dubravka, and Zeljko Turkalj. 2015. "Procurement Procedures in the Function of Improving Company Business Conduct." Business Logistics in Modern Management 15: 67-78.
- Malhotra, D. K., Raymond Poteau and Joseph Fritz. 2013. "Does Corporate Governance Impact Performance? An Analysis of Dow Thirty Stocks." International Journal of Business & Economics Perspectives 8 (1): 62-75.
- Maniego, Buenaventura. 1999. "The Role of Information Technology in Customs Modernisation." In Simplification of Customs Procedures—Reducing Transaction Costs for Efficiency, Integrity and Trade

- Facilitation, edited by Salvatore Schiavo-Campo, 65-72. Asian Development Bank.
- Marimon, Ramon, and Vincenzo Quadrini. 2008. "Competition, Human Capital and Income Inequality with Limited Commitment." *Journal of Economic Theory* 146 (3): 976-1008.
- Martin, John, and Stefano Scarpetta. 2011.

 "Setting It Right: Employment Protection,
 Labour Reallocation and Productivity."

 IZA Policy Paper 27. Institute for the
 Study of Labor (IZA), Germany.
- Martincus, Christian Volpe, Jeronimo Carballo and Alejandro Graziano 2015. "Customs." *Journal of International Economics* 96 (2015): 119-37.
- Martínez Peria, María Soledad and Sandeep Singh. 2014. "The Impact of Credit Information Sharing Reforms on Firm Financing?" World Bank Policy Research Working Paper 7013. World Bank: Washington, DC.
- Martynova, Marina, and Luc Renneboog. 2011. "Evidence on the International Evolution and Convergence of Corporate Governance Regulations." *Journal of Corporate Finance* 17: 1531-57.
- Matsa, David A., and Amalia R. Miller, 2013.

 "A Female Style in Corporate Leadership?

 Evidence from Quotas." American

 Economic Journal: Applied Economics

 5(3): 136-69.
- Mauro, Paolo. 1995. "Corruption and Growth." *The Quarterly Journal of Economics* (110)3: 681-712.
- McKernan, Signe-Mary. 2002. "The Impact of Microcredit Programs on Self-Employment Profits: Do Noncredit Program Aspects Matter?" Review of Economics and Statistics 84 (1): 93-115.
- McLaughlin, Patrick, and Laura Stanley.
 2016. "Regulation and Income
 Inequality: The Regressive Effects of
 Entry Regulation." Mercatus Working
 Paper, George Mason University,
 Arlington, VA.
- McLean, David, Tianyu Zhang and Mengxin Zhao. 2012. "Why Does the Law Matter? Investor Protection and Its Effects on Investment, Finance, and Growth." *Journal of Finance* 67 (1): 313-50.

- McLinden, Gerard. 2005. "Integrity in Customs." In *Customs Modernization Handbook*, edited by Luc De Wulf and José Sokol. Washington, DC: World Bank.
- Meon, Pierre-Guillaume, and Khalid Sekkat. 2003. "Does Corruption Grease or Sand the Wheels of Growth?" *Public Choice* 122 (2005): 69-97.
- Merk, Olaf, Cesar Ducruet, Patrick Dubarle, Elvira Haezendonck, and Michael Dooms. 2011. "The Competitiveness of Global Port-Cities: The Case of the Seine Axis (Le Havre, Rouen, Paris, Caen)- France." OECD Regional Development Working Papers, 2011/07. Paris, France: OECD Publishing.
- Mills, Elizabeth. 2012. "Pakistan's Energy Crisis." Washington, DC: United States Institute of Peace.
- Mishra, Asit, Remya Nair and Apurva
 Vishwanath. 2016. "Two Years of NDA:
 Reforms, Transparency Aid Ease of Doing
 Business." LiveMint, May 23. Available
 at http://www.livemint.com/Politics/
 XIkeuleENLr9gLJGphosJO/Two-years-ofNDA-Reforms-transparency-aid-ease-ofdoing-bu.html.
- Moïsé, Evdokia, Thomas Orliac and Peter Minor. 2011. "Trade Facilitation Indicators: The Impact on Trade Costs." OECD Trade Policy Working Paper 118. Paris, France: OECD.
- Monteiro, Joana, and Juliano J. Assunção. 2012. "Coming Out of the Shadows? Estimating the Impact of Bureaucracy Simplification and Tax Cut on Formality in Brazilian Microenterprises." Journal of Development Economics 99: 105-15.
- Montenegro, Claudio, and Carmen Pagés. 2003. "Who Benefits from Labor Market Regulations?" Policy Research Working Paper 3143. World Bank, Washington DC.
- Mosley, Paul. 2001. "Microfinance and Poverty in Bolivia." *Journal of Development Studies* 37 (4): 101-32.
- Motta, Marialisa, Ana Maria Oviedo and Massimiliano Santini. 2010. "An Open Door for Firms: The Impact of Business Entry Reforms." Viewpoint Series Note 323, World Bank, Washington, DC.
- Mukwiri, Jonathan, and Mathias Siems. 2014. "The Financial Crisis: A Reason to Improve Shareholder Protection in the

- EU?" Journal of Law and Society 41 (51): 51-72.
- Munemo, Jonathan. 2014. "Business Start-Up Regulations and The Complementarity Between Foreign and Domestic Investment" *Review of World Economics* 150 (4): 745-61.
- Myrdal, Gunnar. 1968. "Asian Drama: An Enquiry into the Poverty of Nations," vol 2. New York: The Twentieth Century Fund. Reprint in *Political corruption:* A handbook, edited by Arnold J. Heidenheimer, Michael Johnston and Victor T. LeVine. 1989. Oxford, United Kingdom: Transaction Books: 953-61.
- Nayak, Gayatri. 2014. "Government Delays Payments, Forces Small Businesses to Take Additional Loans!" The Economic Times, January 3. http:// articles.economictimes.indiatimes. com/2014-01-03/news/45836993_1_ fiscal-deficit-target-rating-downgradedelayed-payments
- Ndonga, Dennis. 2013. "Managing the Risk of Corruption in Customs Through Single Window Systems." World Customs Journal 7(2): 23-38.
- Neo, Boon Siong, and Kwong Sin Leong. 1994. "Managing Risks in Information Technology Projects: A Case Study of TradeNet." *Journal of Information Technology Management* 5 (3): 29-45.
- Norbäck, Pehr-Johan, Lars Persson, and Robin Douhan. 2014. "Entrepreneurship Policy and Globalization." *Journal of Development Economics* 110: 22-38.
- OECD (Organisation for Economic Co-operation and Development).2006a. "Strengthening Tax Audit Capabilities: General Principles and Approaches." OECD, Center for Tax Policy and Administration, Paris, France: OECD.
- _____. 2006b. Methodology for Assessment of National Procurement Systems. Paris, France: OECD.
- _____. 2008. "OECD Employment Outlook 2008." Paris, France: OECD.
- Bottlenecks: The Costs and Benefits of Trade Facilitation." OECD Trade Policy Studies. Paris, France: OECD.

- . 2012. "Women in Business: Policies to Support Women's Entrepreneurship Development in the MENA Region." Paris, France: OECD.
- _____. 2013a. "OECD Employment Outlook 2013." Paris, France: OECD.
- ______. 2013b. "Implementing the
 OECD Principles for Integrity in Public
 Procurement: Progress since 2008."
 OECD Public Governance Reviews. Paris,
 France: OECD.
- ______. 2014a. "International VAT/GST Guidelines." Global Forum on VAT. 17-18 April. OECD, Paris. Available at: http://drtp.ca/wp-content/uploads/2015/09/oecd-international-vat-gst-guidelines.pdf.
- Outlook 2014." Paris, France: OECD.
 _____. 2014c. "The 2012 Labor Market
 Reform in Spain: A Preliminary
 Assessment." Paris, France: OECD.

Procurement-Brochure.pdf.

- ______. 2016b. "The Korean Public Service.
 Innovating for effectiveness." OECD
 Public Governance Reviews. Paris,
 France: OECD.
- OECD and the European Commission. 2010.

 Better Regulation in Europe: Finland. Paris,
 France: OECD.
- OHADA (Organization for the Harmonization of Business Law in Africa). 2012. *Uniform Act on Secured Transactions* (adopted on April 17, 1997).
- Okpara, John. 2011. "Corporate Governance in a Developing Economy: Barriers, Issues, and Implications for Firms." *Corporate*

- Governance: The International Journal of Business in Society 11 (2): 184-99.
- Ostry, Jonathan David, and Andrew Berg. 2013. "Inequality and Unsustainable Growth: Two Sides of the Same Coin?" International Research Journal 8 (4): 77-99.
- Ouedraogo, Alice, Isabel Caruana, Elsa Rodriguez and Susann Tischendorf, Susann. 2012. "It Started in Ghana: Implementing Africa's First Collateral Registry." IFC Smart Lessons Brief. The World Bank, Washington DC.
- Ozkan, Filiz, Omer Ozkan and Murat Gunduz. 2012. "Causal Relationship between Construction Investment Policy and Economic Growth in Turkey. Technological Forecasting and Social Change 79(2): 362-370.
- Pagano, Marco, and Paolo Volpin. 2006. "Shareholder Protection, Stock Market Development, and Politics." *Journal of the European Economic Association* 4: 315-41.
- Pakistan, Ministry of Finance. 2014. "Economic Survey 2013-14." Available at http://finance.gov.pk/survey_1314.html/.
- Parayno, Guillermo. 2004. "The Philippines." In Customs Modernization Initiatives: Case Studies, edited by Luc De Wulf and José Sokol. Washington, DC: World Bank.
- Parayno, Guillermo. 2013. "Combatting Corruption in the Philippine Customs Service." In *Corruption and Anti-Corruption*, edited by Peter Larmour and Nick Wolanin. Canberra, Australia: ANU Press.
- Parisi, Nicoletta, and Dino Rinoldi. 2004. "Recent Evolutions in the Fight against Corruption in International Trade Law." International Business Law (2004): 345.
- Parker, David, and Colin Kirkpatrick. 2012.

 "Measuring Regulatory Performance—The Economic Impact of Regulatory Policy:

 A Literature Review of Quantitative Evidence." OECD Expert Paper 3. Paris, France: OECD Publishing.
- Portugal-Perez, Alberto, and John S. Wilson. 2011. "Export Performance and Trade Facilitation Reform: Hard and Soft Infrastructure." World Development 40 (7): 1295-1307.
- Posner, Richard. 1983. *The Economics of Justice*. Cambridge: Harvard University Press.

- PwC. 2015. "Power in Indonesia, Investment and Taxation Guide." August, Third Edition. Available at https://www.pwc. com/id/en/energy-utilities-mining/ assets/Power%20Guide%202015%20 (final-octL).pdf
- Reisberg, Arad. 2013. "Shareholder Value after the Financial Crisis: A Dawn of a New Era?" International Corporate Rescue 10 (143).
- Revenga, A., and S. Shetty. 2012. "Empowering Women is Smart Economics," *Finance and Development* 49 (1): 40-43.
- Robalino, David, Milan Vodopivec, and András Bodor. 2009. "Savings for Unemployment in Good or Bad Times: Options for Developing Countries." Social Protection Discussion Paper 417. World Bank, Washington, DC.
- Roberts, Matthew. 2014. "FAQ: Switzerland Excessive Remuneration Ordinance." Institutional Shareholder Services. Available at http://www.issgovernance.com/.
- Rodrick, Dani. 1998. "Where Did All the Growth Go? External Shocks, Social Conflict, and Growth Collapses." *Journal* of Economic Growth 4: 358-412.
- Rose-Ackerman, Susan. 1997. "The Political Economy of Corruption." In *Corruption* and the Global Economy, edited by K.A. Elliot. Washington DC.: Institute for International Economics.
- Rupeika-Apoga, Ramona. 2014. "Access to Finance: Baltic Financial Markets." Procedia Economics and Finance 9: 181-92.
- Russian Federation. 2012. Executive
 Order on Long-Term State Economic
 Policy. Office of the President, Moscow.
 Available at http://en.kremlin.ru/acts/
 news/15232.
- Rwanda, Ministry of Finance and Economic Planning. 2000. Rwanda Vision 2020. Available at http://www.gesci.org/.
- Sabbagh, Karim, Roman Friedrich, Bahjat El-Darwiche, Miling Singh, and Alex Koster. 2013. "Digitalization for Economic Growth and Job Creation: Regional and Industry Perspectives." The Global Technology Report: 36.
- Sakhonchik, Alena. 2016. "Remnants of the Soviet Past: Restrictions on Women's Employment in the Commonwealth of Independent States." *Voices: Perspectives*

- on Development (blog), April 28. World Bank, Washington, DC. Available at http://blogs.worldbank.org/voices/remnants-soviet-past-restrictions-womens-employment-commonwealth-independent-states.
- Sánchez-Rodríguez, C., A.R. Martínez-Lorente and J.J. García-Clavel. 2003. "Benchmarking in the Purchasing Function and its Impact on Purchasing and Business Performance." *Benchmarking: An International Journal* 10(5): 457-71.
- Sá Porto, Paulo C., Cristiano Morini and Otaviano Canuto. 2015. "The Impacts of Trade Facilitation Measures on International Trade Flows." Policy Research Working Paper 7367, World Bank, Washington, DC.
- Shleifer, Andrei, and Robert Vishny. 1986. "Large Shareholders and Corporate Control." *Journal of Political Economy* 94: 461-88.
- Schneider, Friedrich. 2005. "The Informal Sector in 145 Countries." Department of Economics, University Linz.
- Schuler, Sidney Ruth, and Syed M. Hashemi. 1994. "Credit Programs, Women's Empowerment, and Contraceptive Use in Rural Bangladesh." *Studies in Family Planning* 25 (2): 65-76.
- Sharma, Siddharth. 2009. "Entry Regulation, Labor Laws and Informality." Working Paper 48927. World Bank, Washington, DC.
- Shingal, Anirudh. 2015. "Internationalization of Government Procurement Regulation:
 The Case of India." European University
 Institute, Robert Schuman Centre for
 Advanced Studies Research Paper 86,
 San Domenico di Fiesole, Italy.
- Steele, Fiona, Sajeda Amin and Ruchira T. Naved. 2001. "Savings/Credit Group Formation and Change in Contraception." Demography 38 (2): 267-82.
- Stein, Peer, Oya Pinar Ardic and Martin Hommes. 2013. *Closing the Credit Gap for Formal and Informal Micro, Small and Medium Enterprises*. Washington, DC: International Finance Corporation.
- Stein, Peer, Tony Goland and Robert Schiff. 2010.

 "Two Trillion and Counting: Assessing the
 Credit Gap for Micro, Small, and MediumSize Enterprises in the Developing World."

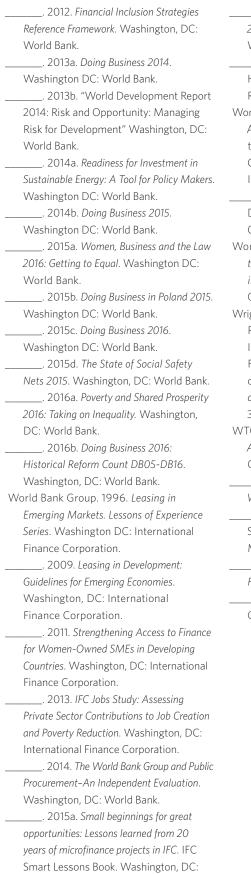
- McKinsey & Company and International Finance Corporation, World Bank, Washington, DC.
- Subbarao, Kalanidhi, Carlo del Ninno, Colin Andrews, and Claudia Rodríguez-Alas. 2013. "Public Works as a Safety Net: Design, Evidence, and Implementation." Working Paper 73824. World Bank, Washington, DC.
- Swiss Proxy Advisor. 2014. "Year one after the Ordinance against Excessive Compensation, Insights and Challenges, A Survey by SWIPRA." Zurich: Swiss Proxy Advisor.
- Sydney Morning Herald. 2015. "Sydney's Patrick Terminal Goes Automated, with Fewer Staff but Dancing Robots." June 18. Available at http://www.smh.com. au/nsw/sydneys-patrick-terminalgoes-automated-with-fewer-staff-but-dancing-robots-20150617-ghqc24.html.
- Tabarcea, Andrei. 2014. "Quantifying the Moral Development of Public Procurement Experts." The Yearbook of the "Gh. Zhane" Institute of Economic and Social Researches 23 (1): 19-26.
- Tajti, Tibor. 2013. "Post-1990 Secured Transactions Law Reforms in Central and Eastern Europe." *Szegedi Közjegyzői* Közlöny 2 (3): 14-21; 2 (4): 18-26.
- Tharakan, Pradeep. 2015. "Summary of Indonesia's Energy Sector Assessment." Papers On Indonesia, Asian Development Bank, Jakarta.
- Thuronyi, Victor. 2003. "How Can an Excessive Volume of Tax Disputes Be Dealt With?" Legal Department, International Monetary Fund, Washington, DC.
- Transparency International. 2014. "Curbing Corruption in Public Procurement." Berlin, Germany. Available at http://www.acec.ca/source/2014/november/pdf/2014_AntiCorruption_PublicProcurement_Guide_EN.pdf
- Tsen, Jonathan Koh Tat. 2011. "Ten Years of Single Window Implementation:
 Lessons Learned for the Future." Global Trade Facilitation Conference on Single Window and Supply Chains in the Next Decade. Geneva, Switzerland, December 12-13.

- Turner, Michael A., Alyssa S. Lee, Ann Schnare, Robin Varghese and Patrick D. Walker. 2006. *Give Credit Where Credit Is Due*. Washington, DC: Political and Economics Research Council and The Brookings Institution Urban Markets Initiative.
- UN/CEFACT (United Nations Centre for Trade Facilitation and Electronic Business). 2005. Recommendations and Guidelines on Establishing a Single Window. New York: United Nations.
- UNCITRAL (United Nations Commission on International Trade Law). 1994.

 Model Law on the Procurement of Goods,
 Construction and Services. New York:
 United Nations.
- ASYCUDA Programme." Available at http://www.asycuda.org/PDF%20 DOCS%5Cprogramme.pdf.
 UNECE (United Nations Economic Commission for Europe). 2005. "Case Studies on Implementing a Single
- Window." Geneva, Switzerland.
 Available at http://www.unece.org/
 fileadmin/DAM/cefact/single_window/
 draft_160905.pdf.
- United Kingdom, Bank of England. 2015. "Report on Enhancing the Use of Commercial Credit Data by Trade Creditors." December. London, England.
- USAID (United States Agency for International Development). 2016. "Pakistan Energy Factsheet 2016". Available at https://www.usaid.gov/ sites/default/files/Factsheet-Energy-June-2016.pdf
- _____. 2012. "Asean Single Window-Potential Impact Survey." Washington, DC: United States Agency for International Development.
- U.S.-Canada Power System Outage Task Force. 2004. Final Report on the August 14, 2003 Blackout in the United States and Canada: Causes and Recommendations. Available online from http://www.ferc.

- gov/industries/electric/indus-act/reliability/blackout/ch1-3.pdf.
- Uyarra, Elvira, Jakob Edler, Javier Garcia-Estevez, Luke Georghioua and Jillian Yeow. 2014. "Barriers to Innovation through Public Procurement: A Supplier Perspective." *Technovation* 34 (10): 631-45.
- Van Baalen, Peter, Rob Zuidwijk, and Jo van Nunen. 2008. "Port Inter-Organizational Information Systems: Capabilities to Service Global Supply Chains."

 Foundations and Trends in Technology, Information and Operations Management, 2 (2-3): 81-241.
- Van Dijk, H., M.L. van Engen, and D. van Knippenberg. 2012. "Defying Conventional Wisdom: A Meta-Analytical Examination of the Differences between Demographic and Job-related Diversity Relationships with Performance." Organizational Behavior and Human Decision Processes (119) 38-53. doi:10.1016/j.obhdp.2012.06.003.
- Venkateshwaran, Sai. 2013. *Companies Act 2013 New Rules of the Game*. Mumbai: KPMG.
- Visaria, Sujata. 2009. "Legal Reform and Loan Repayment: The Microeconomic Impact of Debt Recovery Tribunals in India." *American Economic Journal: Applied Economics* 1 (3): 59-81.
- Vodopivec, Milan. 2013. "Introducing Unemployment Insurance to Developing Countries." *IZA Journal of Labor Policy* 2:1.
- Wilson, John, Catherine Mann and Tsunehiro Otsuki. 2003. "Trade Facilitation and Economic Development: A New Approach to Quantifying the Impact." World Bank Economic Review 17 (3): 367-89.
- World Bank. 2010. India's Employment
 Challenge: Creating Jobs, Helping Workers.
 Oxford University Press for the World
 Bank.
- _____. 2011. "World Development Report 2012: Gender Equality and Development." Washington, DC: World Bank.
- . 2012a. "World Development Report 2013: Jobs." Washington DC: World Bank.
- _____. 2012b. "Fighting Corruption in Public Services: Chronicling Georgia's Reforms." Washington DC: World Bank.



World Bank.

_. 2015b. World Development Indicators 2016, Digital Dividends. Washington, DC: World Bank. . 2016. "IFC Works to Improve Hydropower Sector in Pakistan." Press Release, April 18. World Customs Organization. 1998. "The Arusha Declaration. Declaration of the Customs Co-operation Council Concerning Good Governance and Integrity in Customs." . 2015. "World Customs Organization Declares 2016 to be the Year of Digital Customs." Press release, November. World Economic Forum. 2016. Shaping the Future of Construction-A Landscape in Transformation: An Introduction. Geneva, Switzerland. Wrigley, Clive, Rene Wagenaar, and Roger Clarke. 1994. "Electronic Data Interchange in International Trade: Frameworks for the Strategic Analysis of Ocean Port Communities." Journal of Strategic Information Systems 3(3): 211-234. WTO (World Trade Organization). 1994. Agreement on Government Procurement. Geneva: WTO. . 1998a. WTO: A Training Package: What Is Trade Facilitation. Geneva: WTO. . 1998. "WTO Trade Facilitation Symposium." Report by the Secretariat. March 9-10. Geneva: WTO. _. 2013. Bali Agreement on Trade Facilitation. Geneva: WTO. . 2013. "Global Value Chains in a Changing World." Geneva: WTO.

Doing Business 2017



Data Notes

he indicators presented and analyzed in Doing Business measure business regulation and the protection of property rights—and their effect on businesses, especially small and medium-size domestic firms. First, the indicators document the complexity of regulation, such as the number of procedures to start a business or to register a transfer of commercial property. Second, they gauge the time and cost to achieve a regulatory goal or comply with regulation, such as the time and cost to enforce a contract, go through bankruptcy or trade across borders. Third, they measure the extent of legal protections of property, for example, the protections of minority investors against looting by company directors or the range of assets that can be used as collateral according to secured transactions laws. Fourth, a set of indicators documents the tax burden on businesses. Finally, a set of data covers different aspects of employment regulation. The 11 sets of indicators measured in Doing Business were added over time, and the sample of economies and cities expanded (table 12.1).

METHODOLOGY

The *Doing Business* data are collected in a standardized way. To start, the *Doing Business* team, with academic advisers, designs a questionnaire. The questionnaire uses a simple business case to ensure comparability across economies and over time—with assumptions about the legal form of the business, its size, its location and the nature of its operations.

Questionnaires are administered to more than 12,500 local experts, including lawyers, business consultants, accountants, freight forwarders, government officials and other professionals routinely administering or advising on legal and regulatory requirements (table 12.2). These experts have several rounds of interaction with the Doing Business team, involving conference calls, written correspondence and visits by the team. For Doing Business 2017 team members visited 34 economies to verify data and recruit respondents. The data from questionnaires are subjected to numerous rounds of verification, leading to revisions or expansions of the information collected.

The Doing Business methodology offers several advantages. It is transparent, using factual information about what laws and regulations say and allowing multiple interactions with local respondents to clarify potential misinterpretations of questions. Having representative samples of respondents is not an issue; Doing Business is not a statistical survey, and the texts of the relevant laws and regulations are collected and answers checked for accuracy. The methodology is inexpensive and easily replicable, so data can be collected in a large sample of economies. Because standard assumptions are used in the data collection, comparisons and benchmarks are valid across economies. Finally, the data not only highlight the extent of specific regulatory obstacles to business but also identify their source and point to what might be reformed.

TABLE 12.1 Topics and economies covered by each <i>Doing Business</i> report														
Торіс	DB 2004	DB 2005	DB 2006	DB 2007	DB 2008	DB 2009	DB 2010	DB 2011	DB 2012	DB 2013	DB 2014	DB 2015	DB 2016	DB 2017
Getting electricity														
Dealing with construction permits														
Trading across borders														
Paying taxes														
Protecting minority investors														
Registering property														
Getting credit														
Resolving insolvency														
Enforcing contracts														
Labor market regulation														
Starting a business														
Number of economies	133	145	155	175	178	181	183	183	183	185	189	189	189	190

Note: Data for the economies added to the sample each year are back-calculated to the previous year. The exceptions are Kosovo and Montenegro, which were added to the sample after they became members of the World Bank Group. Eleven cities (though no additional economies) were added to the sample starting in *Doing Business 2015*. The data for all sets of indicators in *Doing Business 2017* are for June 2016.¹

LIMITS TO WHAT IS MEASURED

The *Doing Business* methodology has five limitations that should be considered when interpreting the data. First, for most economies the collected data refer to businesses in the largest business city (which in some economies differs from the capital) and may not

be representative of regulation in other parts of the economy. (The exceptions are 11 economies with a population of more than 100 million as of 2013, where Doing Business now also collects data for the second largest business city.)² To address this limitation, subnational Doing Business indicators were created (box 12.1). Second, the data often focus on a specific business form—generally a limited liability company (or its legal

equivalent) of a specified size—and may not be representative of the regulation on other businesses (for example, sole proprietorships). Third, transactions described in a standardized case scenario refer to a specific set of issues and may not represent the full set of issues that a business encounters. Fourth, the measures of time involve an element of judgment by the expert respondents. When sources indicate different estimates, the time indicators reported in *Doing Business* represent the median values of several responses given under the assumptions of the standardized case.

TABLE 12.2 How many experts does <i>Doing Business</i> consult?									
		Economies with given number of respondents (%)							
Indicator set	Respondents	1–2	3–5	5+					
Starting a business	2,120	7	23	70					
Dealing with construction permits	1,368	15	38	47					
Getting electricity	1,154	18	39	43					
Registering property	1,363	18	32	50					
Getting credit	1,815	4	25	71					
Protecting minority investors	1,305	14	41	45					
Paying taxes	1,467	11	34	55					
Enforcing contracts	1,600	17	36	47					
Trading across borders	1,063	22	45	33					
Resolving insolvency	1,196	23	39	38					
Labor market regulation	1,293	17	40	43					
Total	15,744	15	36	49					

Finally, the methodology assumes that a business has full information on what is required and does not waste time when completing procedures. In practice, completing a procedure may take longer if the business lacks information or is unable to follow up promptly. Alternatively, the business may choose to disregard some burdensome procedures. For both reasons the time delays reported in *Doing Business 2017* would differ from the recollection of entrepreneurs reported in the World Bank Enterprise Surveys or other firmlevel surveys.

Economy characteristics

Gross national income per capita

Doing Business 2017 reports 2015 income per capita as published in the World Bank's World Development Indicators 2016. Income is calculated using the Atlas method (in current U.S. dollars). For cost indicators expressed as a percentage of income per capita, 2015 gross national income (GNI) per capita in current U.S. dollars is used as the denominator. GNI data based on the Atlas method were not available for Argentina; Brunei Darussalam; the Comoros; Djibouti; Eritrea; The Gambia; the Islamic Republic of Iran; Lesotho; Malta; the Marshall Islands; Mauritania; the Federated States of Micronesia; Myanmar; Papua New Guinea; Puerto Rico (territory of the United States); San Marino; São Tomé and Príncipe; Somalia; the Syrian Arab Republic; Taiwan, China; Tonga; Vanuatu; República Bolivariana de Venezuela; West Bank and Gaza; the Republic of Yemen. In these cases GDP or GNP per capita data and growth rates from other sources, such as the International Monetary Fund's World Economic Outlook database and the Economist Intelligence Unit, were used.

Region and income group

Doing Business uses the World Bank regional and income group classifications, available at https://datahelpdesk.worldbank.org/knowledgebase/articles/906519. Regional averages presented in figures and tables in the *Doing Business* report include economies from all income groups (low, lower middle, upper middle and high income), though high-income OECD economies are assigned the "regional" classification OECD high income.

Population

Doing Business 2017 reports midyear 2015 population statistics as published in the World Bank's World Development Indicators 2016.

BOX 12.1 Subnational Doing Business indicators

Subnational *Doing Business* studies point to differences in business regulations and their implementation—as well as in the pace of regulatory reform—across cities in the same economy or region. For several economies subnational studies are now periodically updated to measure change over time or expand geographic coverage to additional cities.

This year subnational studies were completed in Kenya, Mexico, and the United Arab Emirates. In addition, ongoing studies are updating the data for locations in Colombia and expanding the geographic coverage to cities in Afghanistan, Kazakhstan as well as three European Union member states—Bulgaria, Hungary and Romania. And for the first time, the Mexico subnational study—now in its sixth round of benchmarking—expanded on the *Doing Business* methodology to examine in greater depth the process of connecting a small business to the water and sewerage networks.

CHANGES IN WHAT IS MEASURED

Doing Business 2017 has three major innovations. First it expands the paying taxes indicator set to also cover postfiling processes. Paying taxes is the final indicator set to be changed as part of the methodology update initiated in Doing Business 2015. Second, three indicator sets (starting a business, registering property and enforcing contracts) were expanded to cover a gender dimension, in addition to labor markets regulation which was expanded last year. Starting a business was expanded to also measure the process of starting a business when all shareholders are women. Registering property now

also measures equality in ownership rights to property. And enforcing contracts was expanded to measure equality in evidentiary weight for men and women.

Despite the changes in methodology introduced this year, the data under the old and new methodologies are highly correlated. Comparing the ease of doing business rankings as calculated using the *Doing Business 2016* data and methodology with the rankings as calculated using the *Doing Business 2016* data but the *Doing Business 2017* methodology shows a correlation very close to 1 (table 12.3). In previous years the correlations between same-year data under the methodology for that year and the methodology for the subsequent year were even stronger.

DATA CHALLENGES AND REVISIONS

Most laws and regulations underlying the *Doing Business* data are available on the *Doing Business* website at http://www.doingbusiness.org. All the sample questionnaires and the details underlying the indicators are also published on the website. Questions on the methodology and challenges to data can be submitted through email at rru@worldbank.org.

Doing Business publishes 24,120 indicators (120 indicators per economy) each year. To create these indicators, the team measures more than 115,000 data points, each of which is made available

TABLE 12.3 Correlation between rankings under old and new methodologies after each set of changes in methodology

	DB2017	DB2016	DB2015	DB2014	DB2013	DB2012	DB2011	DB2010
DB2016	0.999							
DB2015		0.974						
DB2014			0.980					
DB2013				0.996				
DB2012					0.995			
DB2011						0.987		
DB2010							0.989	
DB2009								0.998

Source: Doing Business database.

Note: The correlation in each case is based on data for the same year but methodologies for consecutive years (for the same year as for the data and for the subsequent year). 0.999 refers to the correlation coefficient between the methodology of *Doing Business* 2016 and the methodology of *Doing Business* 2017.

on the *Doing Business* website. Historical data for each indicator and economy are available on the website, beginning with the first year the indicator or economy was included in the report. To provide a comparable time series for research, the data set is back-calculated to adjust for changes in methodology and any revisions in data due to corrections. The website also makes available all original data sets used for background papers. The correction rate between *Doing Business 2016* and *Doing Business 2017* is 7.1%.³

Governments submit queries on the data and provide new information to *Doing Business*. During the *Doing Business* 2017 production cycle the team received 110 such queries from governments. In addition, the team held multiple video conferences with government representatives in 46 economies and in-person meetings with government representatives in 34 economies.

STARTING A BUSINESS

Doing Business records all procedures officially required, or commonly done in practice, for an entrepreneur to start up and formally operate an industrial or commercial business, as well as the time and cost to complete these procedures and the paid-in minimum capital requirement

(figure 12.1). These procedures include the processes entrepreneurs undergo when obtaining all necessary approvals, licenses, permits and completing any required notifications, verifications or inscriptions for the company and employees with relevant authorities. The ranking of economies on the ease of starting a business is determined by sorting their distance to frontier scores for starting a business. These scores are the simple average of the distance to frontier scores for each of the component indicators (figure 12.2). The distance to frontier score shows the distance of an economy to the "frontier," which is derived from the most efficient practice or highest score achieved on each indicator.

Two types of local liability companies are considered under the starting a business methodology. They are identical in all aspects, except that one company is owned by five married women and other by five married men. The distance to frontier score for each indicator is the average of the scores obtained for each of the component indicators for both of these standardized companies.

After a study of laws, regulations and publicly available information on business entry, a detailed list of procedures is developed, along with the time and cost to comply with each procedure under normal circumstances and the paid-in minimum capital requirement. Subsequently, local incorporation lawyers, notaries and government officials complete and verify the data.

Information is also collected on the sequence in which procedures are to be completed and whether procedures may be carried out simultaneously. It is assumed that any required information is readily available and that the entrepreneur will pay no bribes. If answers by local experts differ, inquiries continue until the data are reconciled.

To make the data comparable across economies, several assumptions about the businesses and the procedures are used.

FIGURE 12.1 What are the time, cost, paid-in minimum capital and number of procedures to get a local limited liability company up and running?

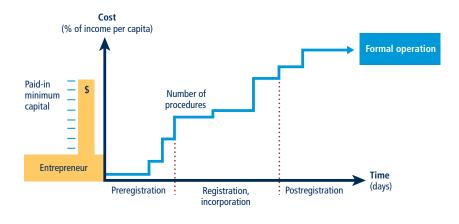
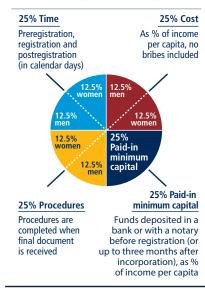


FIGURE 12.2 Starting a business: getting a local limited liability company up and running

Rankings are based on distance to frontier scores for four indicators



Assumptions about the business

The business:

- Is a limited liability company (or its legal equivalent). If there is more than one type of limited liability company in the economy, the limited liability form most common among domestic firms is chosen. Information on the most common form is obtained from incorporation lawyers or the statistical office.
- Operates in the economy's largest business city. For 11 economies the data are also collected for the second largest business city (table 12A.1 at the end of the data notes).
- Is 100% domestically owned and has five owners, none of whom is a legal entity.
- Has start-up capital of 10 times income per capita.
- Performs general industrial or commercial activities, such as the production or sale to the public of products or services. The business does not perform foreign trade activities and does not handle products subject to a special tax regime, for example, liquor or tobacco. It is not using heavily polluting production processes.

- Leases the commercial plant or offices and is not a proprietor of real estate.
- The amount of the annual lease for the office space is equivalent to 1 times income per capita.
- The size of the entire office space is approximately 929 square meters (10,000 square feet).
- Does not qualify for investment incentives or any special benefits.
- Has at least 10 and up to 50 employees one month after the commencement of operations, all of them domestic nationals.
- Has a turnover of at least 100 times income per capita.
- Has a company deed 10 pages long. The owners:
- Have reached the legal age of majority and are capable of making decisions as an adult. If there is no legal age of majority, they are assumed to be 30 years old.
- Are sane, competent, in good health and have no criminal record.
- Are married, the marriage is monogamous and registered with the authorities.
- Where the answer differs according to the legal system applicable to the woman or man in question (as may be the case in economies where there is legal plurality), the answer used will be the one that applies to the majority of the population.

Procedures

A procedure is defined as any interaction of the company founders with external parties (for example, government agencies, lawyers, auditors or notaries) or spouses (if legally required). Interactions between company founders or company officers and employees are not counted as procedures. Procedures that must be completed in the same building but in different offices or at different counters are counted as separate procedures. If founders have to visit the same office several times for different sequential procedures, each is counted separately. The founders are assumed to complete all procedures themselves, without middlemen, facilitators, accountants or lawyers, unless the use of such a third party is mandated by law or solicited by the majority of entrepreneurs. If the services of professionals are required, procedures conducted by such professionals on behalf of the company are counted as separate procedures. Each electronic procedure is counted as a separate procedure. Approval from spouses to own a business or leave the home are considered procedures if required by law or if by failing to do he or she will suffer consequences under the law, such as the loss of right to financial maintenance. Documents or permission required by only one gender for company registration and operation, opening a bank account or obtaining a national identification card are considered additional procedures. Only procedures that are required for one spouse but not the other are counted.

Both pre- and post-incorporation procedures that are officially required or commonly done in practice for an entrepreneur to formally operate a business are recorded (table 12.4). Any interaction with an external party within three months of registration will be considered a procedure, except value added tax or goods and services tax registration which will be counted whenever the assumed turnover exceeds the determined threshold.

Procedures required for official correspondence or transactions with public agencies are also included. For example, if a company seal or stamp is required on official documents, such as tax declarations, obtaining the seal or stamp is counted. Similarly, if a company must open a bank account in order to complete any subsequent procedure—such as registering for value added tax or showing proof of minimum capital deposit—this transaction is included as a procedure. Shortcuts are counted only if they fulfill four criteria: they are legal, they are available to the general public, they are used by the majority of companies, and avoiding them causes delays.

Only procedures required of all businesses are covered. Industry-specific procedures are excluded. For example, procedures to comply with environmental regulations are included only when they apply to all businesses conducting general commercial or industrial activities. Procedures that the company undergoes to connect to electricity, water, gas and waste disposal services are not included in the starting a business indicators.

Time

Time is recorded in calendar days. The measure captures the median duration that incorporation lawyers or notaries

TABLE 12.4 What do the starting a business indicators measure?

Procedures to legally start and formally operate a company (number)

Preregistration (for example, name verification or reservation, notarization)

Registration in the economy's largest business city^a

Postregistration (for example, social security registration, company seal)

Obtaining approval from spouse to start a business, to leave the home to register the company or open a bank account.

Obtaining any gender specific document for company registration and operation, national identification card or opening a bank account.

Time required to complete each procedure (calendar days)

Does not include time spent gathering information

Each procedure starts on a separate day (two procedures cannot start on the same day) though procedures that can be fully completed online are an exception to this rule

Registration process considered completed once final incorporation document is received or company can officially start operating

No prior contact with officials takes place

Cost required to complete each procedure (% of income per capita)

Official costs only, no bribes

No professional fees unless services required by law or commonly used in practice

Paid-in minimum capital (% of income per capita)

Funds deposited in a bank or with a notary before registration (or up to three months after incorporation)

a. For 11 economies the data are also collected for the second largest business city.

indicate is necessary in practice to complete a procedure with minimum followup with government agencies and no unofficial payments. It is assumed that the minimum time required for each procedure is one day, except for procedures that can be fully completed online, for which the time required is recorded as half a day. Although procedures may take place simultaneously, they cannot start on the same day (that is, simultaneous procedures start on consecutive days), again with the exception of procedures that can be fully completed online. A registration process is considered completed once the company has received the final incorporation document or can officially commence business operations. If a procedure can be accelerated legally for an additional cost, the fastest procedure is chosen if that option is more beneficial to the economy's ranking. When obtaining spouse's approval, it is assumed that permission is granted at no additional cost unless the permission needs to be notarized. It is assumed that the entrepreneur does not waste time and commits to completing each remaining procedure without delay. The time that the entrepreneur spends on gathering information is ignored. It is assumed that the entrepreneur is aware of all entry requirements and their sequence from the beginning but has had no prior contact with any of the officials involved.

Cost

Cost is recorded as a percentage of the economy's income per capita. It includes all official fees and fees for legal or professional services if such services are required by law or commonly used in practice. Fees for purchasing and legalizing company books are included if these transactions are required by law. Although value added tax registration can be counted as a separate procedure, value added tax is not part of the incorporation cost. The company law, the commercial code and specific regulations and fee schedules are used as sources for calculating costs. In the absence of fee schedules, a government officer's estimate is taken as an official source. In the absence of a government officer's estimate, estimates by incorporation lawyers are used. If several incorporation lawyers provide different estimates, the median reported value is applied. In all cases the cost excludes bribes.

Paid-in minimum capital

The paid-in minimum capital requirement reflects the amount that the entrepreneur needs to deposit in a bank or with a notary before registration or up to three months after incorporation and is recorded as a percentage of the economy's income per capita. The amount is typically specified in the commercial code or the company law. Many economies require minimum capital but allow businesses to pay only a part of it before registration, with the rest to be paid after the first year of operation. In Turkey in June 2015, for example, the minimum capital requirement was 10,000 Turkish liras, of which one-fourth needed to be paid before registration. The paid-in minimum capital recorded for Turkey is therefore 2,500 Turkish liras, or 10.2% of income per capita.

REFORMS

The starting a business indicator set tracks changes related to the ease of incorporating and formally operating a limited liability company every year. Depending on the impact on the data, certain changes are classified as reforms and listed in the summaries of Doing Business reforms in the 2015/2016 section of the report in order to acknowledge the implementation of significant changes. Reforms are divided into two types: those that make it easier to do business and those changes that make it more difficult to do business. The starting a business indicator set uses one criterion to recognize a reform.

The aggregate gap on the overall distance to frontier of the indicator set is used to assess the impact of data changes. Any data update that leads to a change of two or more percentage points on the relative distance to frontier gap is classified as a reform (for more details on the relative

gap see the chapter on the distance to frontier and ease of doing business ranking). For example if the implementation of a new one-stop shop for company registration reduces time and procedures in a way that the overall relative gap decreases by two percentage points or more, the change is classified as a reform. On the contrary, minor fee updates or other small changes in the indicators that have an aggregate impact of less than two percentage points on the relative gap are not classified as a reform, but their impact is still reflected in the most updated indicators for this indicator set.

The data details on starting a business can be found for each economy at http://www. doingbusiness.org. This methodology was developed by Djankov and others (2002) and is adopted here with minor changes.

DEALING WITH CONSTRUCTION PERMITS

Doing Business records all procedures required for a business in the construction industry to build a warehouse, along with the time and cost to complete each procedure. In addition, Doing Business measures the building quality control index, evaluating the quality of building regulations, the strength of quality control and safety mechanisms, liability and insurance regimes, and professional certification requirements. Information is collected through a questionnaire administered to experts in construction licensing, including architects, civil engineers, construction lawyers, construction firms, utility service providers, and public officials who deal with building regulations, including approvals, permit issuance, and inspections.

The ranking of economies on the ease of dealing with construction permits is determined by sorting their distance to frontier scores for dealing with construction permits. These scores are the simple average of the distance to frontier scores for each of the component indicators (figure 12.3).

EFFICIENCY OF CONSTRUCTION PERMITTING

Doing Business divides the process of building a warehouse into distinct procedures in the questionnaire and solicits data for calculating the time and cost to complete each procedure (figure 12.4). These procedures include, but are not limited to:

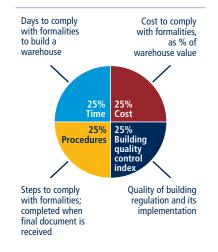
- Obtaining and submitting all relevant project-specific documents (for example, building plans, site maps and certificates of urbanism) to the authorities.
- Hiring external third-party supervisors, consultants, engineers or inspectors (if necessary).
- Obtaining all necessary clearances, licenses, permits and certificates.
- Submitting all required notifications.
- Requesting and receiving all necessary inspections (unless completed by a hired private, third-party inspector).

Doing Business also records procedures for obtaining connections for water and sewerage. Procedures necessary to register the warehouse so that it can be used as collateral or transferred to another entity are also counted.

To make the data comparable across economies, several assumptions about the construction company, the warehouse project and the utility connections are used.

FIGURE 12.3 Dealing with construction permits: efficiency and quality of building regulation

Rankings are based on distance to frontier scores for four indicators

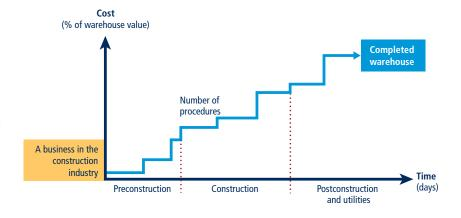


Assumptions about the construction company

The construction company (BuildCo):

- Is a limited liability company (or its legal equivalent);
- Operates in the economy's largest business city. For 11 economies the data are also collected for the second largest business city (table 12A.1);
- Is 100% domestically and privately owned:
- Has five owners, none of whom is a legal entity;

FIGURE 12.4 What are the time, cost and number of procedures to comply with formalities to build a warehouse?



- Is fully licensed and insured to carry out construction projects, such as building warehouses;
- Has 60 builders and other employees, all of them nationals with the technical expertise and professional experience necessary to obtain construction permits and approvals;
- Has a licensed architect and a licensed engineer, both registered with the local association of architects or engineers. BuildCo is not assumed to have any other employees who are technical or licensed specialists, such as geological or topographical experts;
- Has paid all taxes and taken out all necessary insurance applicable to its general business activity (for example, accidental insurance for construction workers and third-person liability);
- Owns the land on which the warehouse will be built and will sell the warehouse upon its completion.

Assumptions about the warehouse

The warehouse:

- Will be used for general storage activities, such as storage of books or stationery. The warehouse will not be used for any goods requiring special conditions, such as food, chemicals, or pharmaceuticals;
- Will have two stories, both above ground, with a total constructed area of approximately 1,300.6 square meters (14,000 square feet). Each floor will be 3 meters (9 feet, 10 inches) high;
- Will have road access and be located in the periurban area of the economy's largest business city (that is, on the fringes of the city but still within its official limits). For 11 economies the data are also collected for the second largest business city;
- Will not be located in a special economic or industrial zone;
- Will be located on a land plot of approximately 929 square meters (10,000 square feet) that is 100% owned by BuildCo and is accurately

- registered in the cadastre and land registry;
- Is valued at 50 times income per capita;
- Will be a new construction (with no previous construction on the land), with no trees, natural water sources, natural reserves, or historical monuments of any kind on the plot;
- Will have complete architectural and technical plans prepared by a licensed architect. If preparation of the plans requires such steps as obtaining further documentation or getting prior approvals from external agencies, these are counted as procedures;
- Will include all technical equipment required to be fully operational;
- Will take 30 weeks to construct (excluding all delays due to administrative and regulatory requirements);

Assumptions about the utility connections

The water and sewerage connections:

- Will be 150 meters (492 feet) from the existing water source and sewer tap. If there is no water delivery infrastructure in the economy, a borehole will be dug. If there is no sewerage infrastructure, a septic tank in the smallest size available will be installed or built;
- Will not require water for fire protection reasons; a fire extinguishing system (dry system) will be used instead. If a wet fire protection system is required by law, it is assumed that the water demand specified below also covers the water needed for fire protection;
- Will have an average water use of 662 liters (175 gallons) a day and an average wastewater flow of 568 liters (150 gallons) a day. Will have a peak water use of 1,325 liters (350 gallons) a day and a peak wastewater flow of 1,136 liters (300 gallons) a day;
- Will have a constant level of water demand and wastewater flow throughout the year;
- Will be 1 inch in diameter for the water connection and 4 inches in diameter for the sewerage connection.

Procedures

A procedure is any interaction of the building company's employees, managers, or any party acting on behalf of the company with external parties, including government agencies, notaries, the land registry, the cadastre, utility companies, and public inspectors—and the hiring of external private inspectors and technical experts where needed. Interactions between company employees, such as development of the warehouse plans and internal inspections, are not counted as procedures. However, interactions with external parties that are required for the architect to prepare the plans and drawings (such as obtaining topographic or geological surveys), or to have such documents approved or stamped by external parties, are counted as procedures. Procedures that the company undergoes to connect the warehouse to water and sewerage are included. All procedures that are legally required and that are done in practice by the majority of companies to build a warehouse are counted, even if they may be avoided in exceptional cases. This includes obtaining technical conditions for electricity or clearance of the electrical plans only if they are required to obtain a building permit (table 12.5).

Time

Time is recorded in calendar days. The measure captures the median duration that local experts indicate is necessary to complete a procedure in practice. It is assumed that the minimum time required for each procedure is one day, except for procedures that can be fully completed online, for which the time required is recorded as half a day. Although procedures may take place simultaneously, they cannot start on the same day (that is, simultaneous procedures start on consecutive days), again with the exception of procedures that can be fully completed online. If a procedure can be accelerated legally for an additional cost and the accelerated procedure is used by the majority of companies, the fastest time to complete a procedure is chosen. It is

TABLE 12.5 What do the indicators on the efficiency of construction permitting measure?

Procedures to legally build a warehouse (number)

Submitting all relevant documents and obtaining all necessary clearances, licenses, permits and certificates

Submitting all required notifications and receiving all necessary inspections

Obtaining utility connections for water and sewerage

Registering the warehouse after its completion (if required for use as collateral or for transfer of the warehouse)

Time required to complete each procedure (calendar days)

Does not include time spent gathering information

Each procedure starts on a separate day though procedures that can be fully completed online are an exception to this rule

Procedure considered completed once final document is received

No prior contact with officials

Cost required to complete each procedure (% of warehouse value)

Official costs only, no bribes

assumed that BuildCo does not waste time and commits to completing each remaining procedure without delay. The time that BuildCo spends on gathering information is not taken into account. It is assumed that BuildCo is aware of all building requirements and their sequence from the beginning.

Cost

Cost is recorded as a percentage of the warehouse value (assumed to be 50 times income per capita). Only official costs are recorded. All fees associated with completing the procedures to legally build a warehouse are recorded, including those associated with obtaining land use approvals and preconstruction design clearances; receiving inspections before, during and after construction; obtaining utility connections; and registering the warehouse at the property registry. Nonrecurring taxes required for the completion of the warehouse project are also recorded. Sales taxes (such as value added tax) or capital gains taxes are not recorded.

Nor are deposits that must be paid up front and are later refunded. The building code, information from local experts, and specific regulations and fee schedules are used as sources for costs. If several local partners provide different estimates, the median reported value is used.

BUILDING QUALITY CONTROL

The building quality control index is based on six other indices—the quality of building regulations, quality control before, during and after construction, liability and insurance regimes, and professional certifications indices (table 12.6). The indicator is based on the same case study assumptions as the measures of efficiency.

Quality of building regulations index

The quality of building regulations index has two components:

- Whether building regulations are easily accessible. A score of 1 is assigned if building regulations (including the building code) or regulations dealing with construction permits are available on a website that is updated as new regulations are passed; 0.5 if the building regulations are available free of charge (or for a nominal fee) at the relevant permit-issuing authority; 0 if the building regulations must be purchased or if they are not made easily accessible anywhere.
- Whether the requirements for obtaining a building permit are clearly specified. A score of 1 is assigned if the building regulations (including the building code) or any accessible website, brochure, or pamphlet clearly specifies the list of required documents to submit, the fees to be paid, and all required preapprovals of the drawings or plans by the relevant agencies; O if none of these sources specify any of these requirements or if these sources specify fewer than the three requirements mentioned above.

The index ranges from 0 to 2, with higher values indicating clearer and more transparent building regulations. In the United Kingdom, for example, all relevant

legislation can be found on an official government website (a score of 1). The legislation specifies the list of required documents to submit, the fees to be paid, and all required preapprovals of the drawings or plans by the relevant agencies (a score of 1). Adding these numbers gives the United Kingdom a score of 2 on the quality of building regulations index.

Quality control before construction index

The quality control before construction index has one component:

 Whether by law, a licensed architect or licensed engineer is part of the

TABLE 12.6 What do the indicators on building quality control measure?

Quality of building regulations index (0-2)

Accessibility of building regulations

Clarity of requirements for obtaining a building permit

Quality control before construction index (0-1)

Whether licensed or technical experts approve building plans

Quality control during construction index (0-3)

Types of inspections legally mandated during construction

Implementation of legally mandated inspections in practice

Quality control after construction index (0–3)

Final inspection legally mandated after construction

Implementation of legally mandated final inspection in practice

Liability and insurance regimes index (0-2)

Parties held legally liable for structural flaws after building occupancy

Parties legally mandated to obtain insurance to cover structural flaws after building occupancy or insurance is commonly obtained in practice

Professional certifications index (0-4)

Qualification requirements for individual who approves building plans

Qualification requirements for individual who supervises construction or conducts inspections

Building quality control index (0–15)

Sum of the quality of building regulations, quality control before construction, quality control during construction, quality control after construction, liability and insurance regimes, and professional certifications indices

committee or team that reviews and approves building permit applications and whether that person has the authority to refuse an application if the plans are not in conformity with regulations. A score of 1 is assigned if the national association of architects or engineers (or its equivalent) must review the building plans, if an independent firm or expert who is a licensed architect or engineer must review the plans, if the architect or engineer who prepared the plans must submit an attestation to the permit-issuing authority stating that the plans are in compliance with the building regulations or if a licensed architect or engineer is part of the committee or team that approves the plans at the relevant permit-issuing authority; O if no licensed architect or engineer is involved in the review of the plans to ensure their compliance with building regulations.

The index ranges from 0 to 1, with higher values indicating better quality control in the review of the building plans. In Rwanda, for example, the city hall in Kigali must review the building permit application, including the plans and drawings, and both a licensed architect and a licensed engineer are part of the team that reviews the plans and drawings. Rwanda therefore receives a score of 1 on the quality control before construction index.

Quality control during construction index

The quality control during construction index has two components:

■ Whether inspections are mandated by law during the construction process. A score of 2 is assigned if an in-house supervising engineer (for example, an employee of the building company), an external supervising engineer or a government agency is legally mandated to conduct risk-based inspections during construction. A score of 1 is assigned if an in-house engineer (that is, an employee of

the building company), an external supervising engineer or an external inspections firm is legally mandated to conduct technical inspections at different stages during the construction of the building or if a government agency is legally mandated to conduct only technical inspections at different stages during the construction. A score of 0 is assigned if a government agency is legally mandated to conduct unscheduled inspections, or if no technical inspections are mandated by law.

Whether inspections during construction are implemented in practice. A score of 1 is assigned if the legally mandated inspections during construction always occur in practice; 0 if the legally mandated inspections do not occur in practice, if the inspections occur most of the time but not always, if inspections are not mandated by law regardless of whether or not they commonly occur in practice.

The index ranges from 0 to 3, with higher values indicating better quality control after the construction process. In Antigua and Barbuda, for example, the Development Control Authority is legally mandated to conduct phased inspections under the Physical Planning Act of 2003 (a score of 1). However, the Development Control Authority rarely conducts these inspections in practice (a score of 0). Adding these numbers gives Antigua and Barbuda a score of 1 on the quality control during construction index.

Quality control after construction index

The quality control after construction index has two components:

Whether a final inspection is mandated by law in order to verify that the building was built in compliance with the approved plans and existing building regulations. A score of 2 is assigned if an in-house supervising engineer (that is, an employee of the building company), an external supervising engineer or an external inspections firm is legally mandated to verify that the building has been built in accordance with the approved plans and existing building regulations, or if a government agency is legally mandated to conduct a final inspection upon completion of the building; O if no final inspection is mandated by law after construction and no third party is required to verify that the building has been built in accordance with the approved plans and existing building regulations.

Whether the final inspection is implemented in practice. A score of 1 is assigned if the legally mandated final inspection after construction always occurs in practice or if a supervising engineer or firm attests that the building has been built in accordance with the approved plans and existing building regulations; 0 if the legally mandated final inspection does not occur in practice, if the legally mandated final inspection occurs most of the time but not always, or if a final inspection is not mandated by law regardless of whether or not it commonly occurs in practice.

The index ranges from 0 to 3, with higher values indicating better quality control after the construction process. In Haiti, for example, the Municipality of Port-au-Prince is legally mandated to conduct a final inspection under the National Building Code of 2012 (a score of 2). However, the final inspection does not occur in practice (a score of 0). Adding these numbers gives Haiti a score of 2 on the quality control after construction index.

Liability and insurance regimes index

The liability and insurance regimes index has two components:

■ Whether any parties involved in the construction process are held legally liable for latent defects such as structural flaws or problems in the building once it is in use. A score of 1 is assigned if at least two of the following parties are held legally liable for structural flaws or problems in the building once it is in use: the architect or engineer who designed the plans for the

building, the professional or agency that conducted technical inspections, or the construction company; 0.5 if only one of the parties is held legally liable for structural flaws or problems in the building once it is in use; 0 if no party is held legally liable for structural flaws or problems in the building once it is in use, if the project owner or investor is the only party held liable, if liability is determined in court, or if liability is stipulated in a contract.

Whether any parties involved in the construction process is legally required to obtain a latent defect liability—or decennial (10 years) liability—insurance policy to cover possible structural flaws or problems in the building once it is in use. A score of 1 is assigned if the architect or engineer who designed the plans for the building, the professional or agency that conducted the technical inspections, the construction company, or the project owner or investor is required by law to obtain either a decennial liability insurance policy or a latent defect liability insurance to cover possible structural flaws or problems in the building once it is in use or if a decennial liability insurance policy or a latent defect liability insurance is commonly obtained in practice by the majority of any of these parties even if not required by law; a score of O is assigned if no party is required by law to obtain either a decennial liability insurance or a latent defect liability insurance and such insurance is not commonly obtained in practice by any party, if the requirement to obtain an insurance policy is stipulated in a contract, if any party must obtain a professional insurance or an all risk insurance to cover the safety of workers or any other defects during construction but not a decennial liability insurance or a latent defect liability insurance that would cover defects after the building is in use, or if any party is required to pay for any damages caused on their own without having to obtain an insurance policy.

The index ranges from 0 to 2, with higher values indicating more stringent latent defect liability and insurance regimes. In Madagascar, for example, under article 1792 of the Civil Code both the architect who designed the plans and the construction company are legally held liable for latent defects for a period of 10 years after the completion of the building (a score of 1). However, there is no legal requirement for any party to obtain a decennial liability insurance policy to cover structural defects, nor do most parties obtain such insurance in practice (a score of 0). Adding these numbers gives Madagascar a score of 1 on the liability and insurance regimes index.

Professional certifications index

The professional certifications index has two components:

- The qualification requirements of the professional responsible for verifying that the architectural plans or drawings are in compliance with the building regulations. A score of 2 is assigned if this professional must have a minimum number of years of practical experience, must have a university degree (a minimum of a bachelor's) in architecture or engineering, and must also either be a registered member of the national order (association) of architects or engineers or pass a qualification exam. A score of 1 is assigned if the professional must have a university degree (a minimum of a bachelor's) in architecture or engineering and must also either have a minimum number of years of practical experience or be a registered member of the national order (association) of architects or engineers or pass a qualification exam. A score of O is assigned if the professional must meet only one of the above requirements, if the professional must meet two of the requirements but neither of the two is to have a university degree, or if the professional is subject to no qualification requirements.
- The qualification requirements of the professional who conducts the tech-

nical inspections during construction. A score of 2 is assigned if this professional must have a minimum number of years of practical experience, must have a university degree (a minimum of a bachelor's) in engineering, and must also either be a registered member of the national order of engineers or pass a qualification exam. A score of 1 is assigned if the professional must have a university degree (a minimum of a bachelor's) in engineering and must also either have a minimum number of years of practical experience or be a registered member of the national order (association) of engineers or pass a qualification exam. A score of O is assigned if the professional must meet only one of the requirements, if the professional must meet two of the requirements but neither of the two is to have a university degree, or if the professional is subject to no qualification requirements.

The index ranges from 0 to 4, with higher values indicating greater professional certification requirements. In Cambodia, for example, the professional responsible for verifying that the architectural plans or drawings are in compliance with the building regulations must have a relevant university degree and must pass a qualification exam (a score of 1). However, the professional conducting technical inspections during construction must only have a university degree (a score of 0). Adding these numbers gives Cambodia a score of 1 on the professional certifications index.

Building quality control index

The building quality control index is the sum of the scores on the quality of building regulations, quality control before construction, quality control during construction, quality control after construction, liability and insurance regimes, and professional certifications indices. The index ranges from 0 to 15, with higher values indicating better quality control and safety mechanisms in the construction regulatory system.

If an economy issued no building permits between June 2015 and June 2016 or if the applicable building legislation in the economy is not being implemented, the economy receives a "no practice" mark on the procedures, time and cost indicators. In addition, a "no practice" economy receives a score of 0 on the building quality control index even if its legal framework includes provisions related to building quality control and safety mechanisms.

REFORMS

The dealing with construction permits indicator set tracks changes related to the efficiency and quality of construction permitting systems every year. Depending on the impact on the data certain changes are classified as reforms and listed in the summaries of Doing Business reforms in 2015/2016 section of the report in order to acknowledge the implementation of significant changes. Reforms are divided into two types: those that make it easier to do business and those changes that make it more difficult to do business. The dealing with construction permits indicator set uses only one criterion to recognize a reform.

The aggregate gap on the overall distance to frontier of the indicator set is used to assess the impact of data changes. Any data update that leads to a change of 2 or more percentage points on the relative distance to frontier gap is classified as a reform (for more details on the relative gap, see the chapter on the distance to frontier and ease of doing business ranking). For example if the implementation of a new electronic permitting system reduces time in a way that the overall relative gap decreases by 2 percentage points or more, such a change is classified as a reform. On the contrary, minor fee updates or other smaller changes in the indicators that have an aggregate impact of less than 2 percentage points on the relative gap are not classified as a reform, but their impact is still reflected on the most updated indicators for this indicator set.

The data details on dealing with construction permits can be found for each economy at http://www.doingbusiness.org.

GETTING ELECTRICITY

Doing Business records all procedures required for a business to obtain a permanent electricity connection and supply for a standardized warehouse (figure 12.5). These procedures include applications and contracts with electricity utilities, all necessary inspections and clearances from the distribution utility and other agencies, and the external and final connection works. The questionnaire divides the process of getting an electricity connection into distinct procedures and solicits data for calculating the time and cost to complete each procedure.

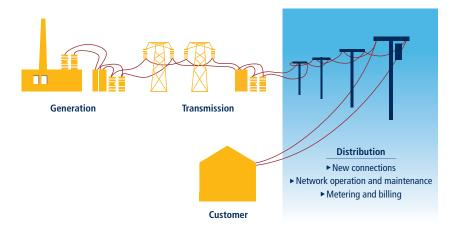
In addition, *Doing Business* also measures the reliability of supply and transparency of tariffs index (included in the aggregate distance to frontier score and ranking on the ease of doing business) and the price of electricity (omitted from these aggregate measures). The reliability of supply and transparency of tariffs index encompasses quantitative data on the duration and frequency of power outages as well as qualitative information on the mechanisms put in place by the utility for monitoring power outages

and restoring power supply, the reporting relationship between the utility and the regulator for power outages, the transparency and accessibility of tariffs and whether the utility faces a financial deterrent aimed at limiting outages (such as a requirement to compensate customers or pay fines when outages exceed a certain cap).

The ranking of economies on the ease of getting electricity is determined by sorting their distance to frontier scores for getting electricity. These scores are the simple average of the distance to frontier scores for all the component indicators except the price of electricity (figure 12.6).

Data on reliability of supply are collected from the electricity distribution utilities or regulators, depending upon the specific technical nature of the data. The rest of the data, including data on transparency of tariffs and procedures for obtaining electricity connection, are collected from all market players—the electricity distribution utility, electricity regulatory agencies and independent professionals such as electrical engineers, electrical contractors and construction companies. The electricity distribution utility consulted is the one serving the area (or areas) where warehouses are located. If there is a choice of distribution utilities, the one serving the largest number of customers is selected.

FIGURE 12.5 *Doing Business* measures the connection process at the level of distribution utilities



To make the data comparable across economies, several assumptions about the warehouse, the electricity connection and the monthly consumption are used.

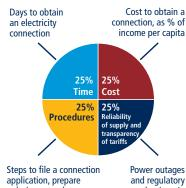
Assumptions about the warehouse

The warehouse:

- Is owned by a local entrepreneur.
- Is located in the economy's largest business city. For 11 economies the data are also collected for the second largest business city (table 12A.1).
- Is located in an area where similar warehouses are typically located. In this area a new electricity connection is not eligible for a special investment promotion regime (offering special subsidization or faster service, for example).
- Is located in an area with no physical constraints. For example, the property is not near a railway.
- Is a new construction and is being connected to electricity for the first time.
- Has two stories, both above ground, with a total surface area of approximately 1,300.6 square meters (14,000 square feet). The plot of land on which

FIGURE 12.6 Getting electricity: efficiency, reliability and transparency

Rankings are based on distance to frontier scores for four indicators



Steps to file a connection application, prepare a design, complete works, obtain approvals, go through inspections, install a meter and sign a supply contract

Power outages and regulatory mechanisms in place to monitor and reduce them; transparency of tariffs

Note: The price of electricity is measured but does not count for the rankings.

- it is built is 929 square meters (10,000 square feet).
- Is used for storage of goods.

Assumptions about the electricity connection

The electricity connection:

- Is a permanent one.
- Is a three-phase, four-wire Y connection with a subscribed capacity of 140-kilovolt-ampere (kVA) with a power factor of 1, when 1 kVA = 1 kilowatt (kW).
- Has a length of 150 meters. The connection is to either the low- or medium-voltage distribution network and is either overhead or underground, whichever is more common in the area where the warehouse is located.
- Requires works that involve the crossing of a 10-meter wide road (by excavation, overhead lines) but are all carried out on public land. There is no crossing of other owners' private property because the warehouse has access to a road.
- Includes only negligible length in the customer's private domain.
- Does not require work to install the internal wiring of the warehouse. This has already been completed up to and including the customer's service panel or switchboard and the meter base.

Assumptions about the monthly consumption for March

- It is assumed that the warehouse operates 30 days a month from 9:00 a.m. to 5:00 p.m. (8 hours a day), with equipment utilized at 80% of capacity on average and that there are no electricity cuts (assumed for simplicity reasons).
- The monthly energy consumption is 26,880 kilowatt-hours (kWh); hourly consumption is 112 kWh.
- If multiple electricity suppliers exist, the warehouse is served by the cheapest supplier.
- Tariffs effective in March of the current year are used for calculation of the price of electricity for the warehouse. Although March has 31 days, for calculation purposes only 30 days are used.

Procedures

A procedure is defined as any interaction of the company's employees or its main electrician or electrical engineer (that is, the one who may have done the internal wiring) with external parties, such as the electricity distribution utility, electricity supply utilities, government agencies, electrical contractors and electrical firms. Interactions between company employees and steps related to the internal electrical wiring, such as the design and execution of the internal electrical installation plans, are not counted as procedures. Procedures that must be completed with the same utility but with different departments are counted as separate procedures (table 12.7).

The company's employees are assumed to complete all procedures themselves unless the use of a third party is mandated (for example, if only an electrician registered with the utility is allowed to submit an application). If the company can, but is not required to, request the services of professionals (such as a private firm rather than the utility for the external works), these procedures are recorded if they are commonly done. For all procedures only the most likely cases (for example, more than 50% of the time the utility has the material) and those followed in practice for connecting a warehouse to electricity are counted.

Time

Time is recorded in calendar days. The measure captures the median duration that the electricity utility and experts indicate is necessary in practice, rather than required by law, to complete a procedure with minimum follow-up and no extra payments. It is assumed that the minimum time required for each procedure is one day. Although procedures may take place simultaneously, they cannot start on the same day (that is, simultaneous procedures start on consecutive days). It is assumed that the company does not waste time and commits to completing each remaining procedure without delay. The time that the company spends on

TABLE 12.7 What do the getting electricity indicators measure?

Procedures to obtain an electricity connection (number)

Submitting all relevant documents and obtaining all necessary clearances and permits

Completing all required notifications and receiving all necessary inspections

Obtaining external installation works and possibly purchasing material for these works

Concluding any necessary supply contract and obtaining final supply

Time required to complete each procedure (calendar days)

Is at least one calendar day

Each procedure starts on a separate day

Does not include time spent gathering information

Reflects the time spent in practice, with little follow-up and no prior contact with officials

Cost required to complete each procedure (% of income per capita)

Official costs only, no bribes

Value added tax excluded

Reliability of supply and transparency of tariffs index (0–8)

Duration and frequency of power outages

Tools to monitor power outages

Tools to restore power supply

Regulatory monitoring of utilities' performance

Financial deterrents aimed at limiting outages

Transparency and accessibility of tariffs

Price of electricity (cents per kilowatt-hour)

Price based on monthly bill for commercial warehouse in case study

Note: While Doing Business measures the price of electricity, it does not include these data when calculating the distance to frontier score for getting electricity or the ranking on the ease of getting electricity.

gathering information is not taken into account. It is assumed that the company is aware of all electricity connection requirements and their sequence from the beginning.

Cost

Cost is recorded as a percentage of the economy's income per capita. Costs are recorded exclusive of value added tax. All the fees and costs associated with completing the procedures to connect a warehouse to electricity are recorded,

including those related to obtaining clearances from government agencies, applying for the connection, receiving inspections of both the site and the internal wiring, purchasing material, getting the actual connection works and paying a security deposit. Information from local experts and specific regulations and fee schedules are used as sources for costs. If several local partners provide different estimates, the median reported value is used. In all cases the cost excludes bribes.

Security deposit

Utilities may require security deposits as a guarantee against the possible failure of customers to pay their consumption bills. For this reason the security deposit for a new customer is most often calculated as a function of the customer's estimated consumption.

Doing Business does not record the full amount of the security deposit. If the deposit is based on the customer's actual consumption, this basis is the one assumed in the case study. Rather than the full amount of the security deposit, Doing Business records the present value of the losses in interest earnings experienced by the customer because the utility holds the security deposit over a prolonged period, in most cases until the end of the contract (assumed to be after five years). In cases where the security deposit is used to cover the first monthly consumption bills, it is not recorded. To calculate the present value of the lost interest earnings, the end-2015 lending rates from the International Monetary Fund's International Financial Statistics are used. In cases where the security deposit is returned with interest, the difference between the lending rate and the interest paid by the utility is used to calculate the present value.

In some economies the security deposit can be put up in the form of a bond: the company can obtain from a bank or an insurance company a guarantee issued on the assets it holds with that financial institution. In contrast to the scenario in which the customer pays the deposit in cash to the utility, in this scenario the company does not lose ownership control over the full amount and can continue using it. In return the company will pay the bank a commission for obtaining the bond. The commission charged may vary depending on the credit standing of the company. The best possible credit standing and thus the lowest possible commission are assumed. Where a bond can be put up, the value recorded for the deposit is the annual commission times the five years assumed to be the length of the contract. If both options exist, the cheaper alternative is recorded.

In Honduras in June 2016 a customer requesting a 140-kVA electricity connection would have had to put up a security deposit of 126,894 Honduran lempiras (\$5,616) in cash or check, and the deposit would have been returned only at the end of the contract. The customer could instead have invested this money at the prevailing lending rate of 20.66%. Over the five years of the contract this would imply a present value of lost interest earnings of 77,273 lempiras (\$3,420). In contrast, if the customer chose to settle the deposit with a bank guarantee at an annual rate of 2.5%, the amount lost over the five years would be just 15,862 lempiras (\$702).

Reliability of supply and transparency of tariffs index

Doing Business uses the system average interruption duration index (SAIDI) and the system average interruption frequency index (SAIFI) to measure the duration and frequency of power outages in the largest business city of each economy (for 11 economies the data are also collected for the second largest business city; table 12A.1). SAIDI is the average total duration of outages over the course of a year for each customer served, while SAIFI is the average number of service interruptions experienced by a customer in a year. Annual data (covering the calendar year) are collected from distribution utility companies and national regulators on SAIDI and SAIFI. Both SAIDI and SAIFI estimates include load shedding.

An economy is eligible to obtain a score on the reliability of supply and transparency of tariffs index if the utility collects data on electricity outages (measuring the average total duration of outages per customer and the average number of outages per customer) and the SAIDI value is below a threshold of 100 hours and the SAIFI value below a threshold of 100 outages.

Because the focus is on measuring the reliability of the electricity supply in each economy's largest business city (and, in 11 economies, also in the second largest business city), an economy is not eligible to obtain a score if outages are too frequent or long-lasting for the electricity supply to be considered reliable—that is, if the SAIDI value exceeds the threshold of 100 hours or the SAIFI value exceeds the threshold of 100 outages.⁴ An economy is also not eligible to obtain a score on the index if data on power outages are not collected.

For all economies that meet the criteria as determined by *Doing Business*, a score on the reliability of supply and transparency of tariffs index is calculated on the basis of the following six components:

- What the SAIDI and SAIFI values are. If SAIDI and SAIFI are 12 (equivalent to an outage of one hour each month) or below, a score of 1 is assigned. If SAIDI and SAIFI are 4 (equivalent to an outage of one hour each quarter) or below, 1 additional point is assigned. Finally, if SAIDI and SAIFI are 1 (equivalent to an outage of one hour per year) or below, 1 more point is assigned.
- What tools are used by the distribution utility to monitor power outages. A score of 1 is assigned if the utility uses automated tools, such as the Supervisory Control and Data Acquisition (SCADA) system; 0 if it relies solely on calls from customers and records and monitors outages manually.

- What tools are used by the distribution utility to restore power supply. A score of 1 is assigned if the utility uses automated tools, such as the SCADA system; 0 if it relies solely on manual resources for service restoration, such as field crews or maintenance personnel.
- Whether a regulator—that is, an entity separate from the utility monitors the utility's performance on reliability of supply. A score of 1 is assigned if the regulator performs periodic or real-time reviews; 0 if it does not monitor power outages and does not require the utility to report on reliability of supply.
- Whether financial deterrents exist to limit outages. A score of 1 is assigned if the utility compensates customers when outages exceed a certain cap, if the utility is fined by the regulator when outages exceed a certain cap or if both these conditions are met; 0 if no compensation mechanism of any kind is available.
- Whether electricity tariffs are transparent and easily available. A score of 1 is assigned if effective tariffs are available online and customers are notified of a change in tariff a full billing cycle (that is, one month) ahead of time; O if not.

The index ranges from 0 to 8, with higher values indicating greater reliability of electricity supply and greater transparency of tariffs. In the Czech Republic, for example, the distribution utility company PREdistribuce uses SAIDI and SAIFI metrics to monitor and collect data on power outages. In 2015 the average total duration of power outages in Prague was 0.49 hours per customer and the average number of outages experienced by a customer was 0.33. Both SAIDI and SAIFI are below the threshold and indicate that there was less than one outage a year per customer, for a total duration of less than one hour. So the economy not only meets the eligibility criteria for obtaining a score on the index, it also receives a score of 3 on the first component of the index. The utility uses an automated system (SCADA) to identify faults in the network (a score of 1) and restore electricity service (a score of 1). The national regulator actively reviews the utility's performance in providing reliable electricity service (a score of 1) and requires the utility to compensate customers if outages last longer than a maximum period defined by the regulator (a score of 1). Customers are notified of a change in tariffs ahead of the next billing cycle and can easily check effective tariffs online (a score of 1). Adding these numbers gives the Czech Republic a score of 8 on the reliability of supply and transparency of tariffs index.

On the other hand, several economies receive a score of O on the reliability of supply and transparency of tariffs index. The reason may be that outages occur more than once a month and none of the mechanisms and tools measured by the index are in place. An economy may also receive a score of O if either the SAIDI or SAIFI value (or both) exceeds the threshold of 100. For Papua New Guinea, for example, the SAIDI value (211) exceeds the threshold. Based on the criteria established, Papua New Guinea cannot receive a score on the index even though the country has regulatory monitoring of outages and there is a compensation mechanism for customers.

If an economy issued no new electricity connections to an electrical grid between June 2015 and June 2016, or if electricity is not provided during that period, the economy receives a "no practice" mark on the procedures, time and cost indicators. In addition, a "no practice" economy receives a score of 0 on the reliability of supply and transparency of tariff index even if the utility has in place automated systems for monitoring and restoring outages; there is regulatory oversight of utilities on power interruptions, and public availability of tariffs.

Price of electricity

Doing Business measures the price of electricity but does not include these data

when calculating the distance to frontier score for getting electricity or the ranking on the ease of getting electricity. (The data are available on the *Doing Business* website, at http://www.doingbusiness. org.) The data on electricity prices are based on standardized assumptions to ensure comparability across economies.

The price of electricity is measured in U.S. cents per kilowatt-hour. On the basis of the assumptions about monthly consumption, a monthly bill for a commercial warehouse in the largest business city of the economy is computed for the month of March (for 11 economies the data are also collected for the second largest business city; table 12A.1). As noted, the warehouse uses electricity 30 days a month, from 9:00 a.m. to 5:00 p.m., so different tariff schedules may apply if a time-of-use tariff is available.

REFORMS

The getting electricity indicator set tracks changes related to the efficiency of the connection process, as well as the reliability of power supply and transparency of tariffs. Depending on the impact on the data, certain changes are classified as reforms and listed in the summaries of Doing Business reforms in 2015/2016 section of the report in order to acknowledge the implementation of significant changes. Reforms are divided in two types: those that make it easier to do business and those changes that make it more difficult to do business. The getting electricity indicator set uses two criteria to recognize a reform.

First, the aggregate gap on the overall distance to frontier of the indicator set is used to assess the impact of data changes. Any data update that leads to a change of 2 or more percentage points on the relative distance to frontier gap is classified as a reform (for more details on the relative gap, see the chapter on the distance to frontier and ease of doing business ranking). For example if the implementation of a new single window at the utility reduces the time

to process new connection requests in a way that the overall relative gap decreases by 2 percentage points or more, such a change is classified as a reform. On the other hand, minor fee updates from the utility or other small changes that have an aggregate impact of less than 2 percentage points on the relative gap are not classified as a reform, but their impact is still reflected on the most updated indicators for this topic.

Second, to be considered a reform, changes in the data must be tied to an initiative led by the utility or by the government—and not an exogenous event. For example if outages increase considerably from one year to the next due to inclement weather, this cannot be considered a reform that makes doing business harder. Similarly, if the cost of electricity-related materials (such as cabling or transformers) decreases due to a currency appreciation, this cannot be considered a reform that makes doing business easier. However, if a utility establishes a one-stop shop to streamline the connection process or if it installs an automated system to improve monitoring of power outages and restoration of electricity services, these actions would be considered reforms that made doing business easier.

The data details on getting electricity can be found for each economy at http://www.doingbusiness.org. The initial methodology was developed by Geginat and Ramalho (2015) and is adopted here with minor changes.

REGISTERING PROPERTY

Doing Business records the full sequence of procedures necessary for a business (the buyer) to purchase a property from another business (the seller) and to transfer the property title to the buyer's name so that the buyer can use the property for expanding its business, use the property as collateral in taking new

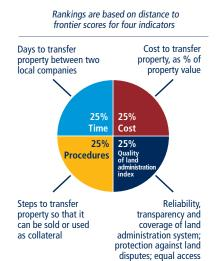
loans or, if necessary, sell the property to another business. It also measures the time and cost to complete each of these procedures. *Doing Business* also measures the quality of the land administration system in each economy. The quality of land administration index has five dimensions: reliability of infrastructure, transparency of information, geographic coverage, land dispute resolution and equal access to property rights.

The ranking of economies on the ease of registering property is determined by sorting their distance to frontier scores for registering property. These scores are the simple average of the distance to frontier scores for each of the component indicators (figure 12.7).

EFFICIENCY OF TRANSFERRING PROPERTY

As recorded by *Doing Business*, the process of transferring property starts with obtaining the necessary documents, such as a copy of the seller's title if necessary, and conducting due diligence if required. The transaction is considered complete when it is opposable to third parties and when the buyer

FIGURE 12.7 Registering property: efficiency and quality of land administration system



to property rights

can use the property, use it as collateral for a bank loan or resell it (figure 12.8). Every procedure required by law or necessary in practice is included, whether it is the responsibility of the seller or the buyer or must be completed by a third party on their behalf. Local property lawyers, notaries and property registries provide information on procedures as well as the time and cost to complete each of them.

To make the data comparable across economies, several assumptions about the parties to the transaction, the property and the procedures are used.

Assumptions about the parties

The parties (buyer and seller):

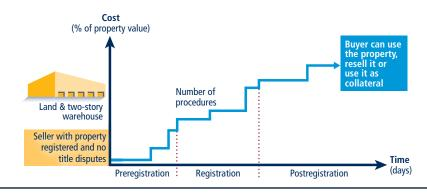
- Are limited liability companies (or the legal equivalent).
- Are located in the periurban area of the economy's largest business city.
 For 11 economies the data are also collected for the second largest business city (table 12A.1).
- Are 100% domestically and privately owned
- Have 50 employees each, all of whom are nationals.
- Perform general commercial activities.

Assumptions about the property

The property:

- Has a value of 50 times income per capita. The sale price equals the value.
- Is fully owned by the seller.
- Has no mortgages attached and has been under the same ownership for the past 10 years.
- Is registered in the land registry or cadastre, or both, and is free of title disputes.
- Is located in a periurban commercial zone, and no rezoning is required.
- Consists of land and a building. The land area is 557.4 square meters (6,000 square feet). A two-story warehouse of 929 square meters (10,000 square feet) is located on the land. The warehouse is 10 years old, is in good condition and complies with all safety standards, building codes and other legal requirements. It has

FIGURE 12.8 What are the time, cost and number of procedures required to transfer property between two local companies?



no heating system. The property of land and building will be transferred in its entirety.

- Will not be subject to renovations or additional building following the purchase.
- Has no trees, natural water sources, natural reserves or historical monuments of any kind.
- Will not be used for special purposes, and no special permits, such as for residential use, industrial plants, waste storage or certain types of agricultural activities, are required.
- Has no occupants, and no other party holds a legal interest in it.

Procedures

A procedure is defined as any interaction of the buyer or the seller, their agents (if an agent is legally or in practice required) with external parties, including government agencies, inspectors, notaries and lawyers. Interactions between company officers and employees are not considered. All procedures that are legally or in practice required for registering property are recorded, even if they may be avoided in exceptional cases (table 12.8). It is assumed that the buyer follows the fastest legal option available and used by the majority of property owners. Although the buyer may use lawyers or other professionals where necessary in the registration process, it is assumed that the buyer does not employ an outside facilitator in the registration process unless legally or in practice required to do so.

Time

Time is recorded in calendar days. The measure captures the median duration that property lawyers, notaries or registry officials indicate is necessary to complete a procedure. It is assumed that the minimum time required for each procedure is one day, except for procedures that can be fully completed online, for which the time required is recorded as half a day. Although procedures may

TABLE 12.8 What do the indicators on the efficiency of transferring property measure?

Procedures to legally transfer title on immovable property (number)

Preregistration procedures (for example, checking for liens, notarizing sales agreement, paying property transfer taxes)

Registration procedures in the economy's largest business city^a

Postregistration procedures (for example, filing title with municipality)

Time required to complete each procedure (calendar days)

Does not include time spent gathering information

Each procedure starts on a separate day though procedures that can be fully completed online are an exception to this rule

Procedure considered completed once final document is received

No prior contact with officials

Cost required to complete each procedure (% of property value)

Official costs only, no bribes

No value added or capital gains taxes included

a. For 11 economies the data are also collected for the second largest business city.

take place simultaneously, they cannot start on the same day, again with the exception of procedures that can be fully completed online. It is assumed that the buyer does not waste time and commits to completing each remaining procedure without delay. If a procedure can be accelerated for an additional cost, the fastest legal procedure available and used by the majority of property owners is chosen. If procedures can be undertaken simultaneously, it is assumed that they are. It is assumed that the parties involved are aware of all requirements and their sequence from the beginning. Time spent on gathering information is not considered.

Cost

Cost is recorded as a percentage of the property value, assumed to be equivalent to 50 times income per capita. Only official costs required by law are recorded, including fees, transfer taxes, stamp duties and any other payment to the property registry, notaries, public agencies or lawyers. Other taxes, such as capital gains tax or value added tax, are excluded from the cost measure. Both costs borne by the buyer and those borne by the seller are included. If cost estimates differ among sources, the median reported value is used.

QUALITY OF LAND ADMINISTRATION

The quality of land administration index is composed of five other indices: the reliability of infrastructure, transparency of information, geographic coverage, land dispute resolution and equal access to property rights indices (table 12.9). Data are collected for each economy's largest business city. For 11 economies the data are also collected for the second largest business city.

Reliability of infrastructure index

The reliability of infrastructure index has six components:

 How land titles are kept at the registry of the largest business city of the economy. A score of 2 is assigned if the

TABLE 12.9 What do the indicators on the quality of land administration measure?

Reliability of infrastructure index (0-8)

Type of system for archiving information on land ownership

Availability of electronic database to check for encumbrances

Type of system for archiving maps

Availability of geographic information system

Link between property ownership registry and mapping system

Transparency of information index (0-6)

Accessibility of information on land ownership

Accessibility of maps of land plots

Publication of fee schedules, lists of registration documents, service standards

Availability of a specific and separate mechanism for complaints

Publication of statistics about the number of property transactions

Geographic coverage index (0-8)

Coverage of land registry at the level of the largest business city and the economy^a

Coverage of mapping agency at the level of the largest business city and the economy^a

Land dispute resolution index (0-8)

Legal framework for immovable property registration

Mechanisms to prevent and resolve land disputes

Equal access to property rights (-2-0)

Unequal ownership rights to property between unmarried men and women

Unequal ownership rights to property between married men and women

Quality of land administration index (0-30)

Sum of the reliability of infrastructure, transparency of information, geographic coverage, land dispute resolution indices and equal access to property rights

a. For 11 economies the data are also collected for the second largest business city.

- majority of land titles are fully digital; 1 if the majority are scanned; 0 if the majority are kept in paper format.
- Whether there is an electronic database for checking for encumbrances.
 A score of 1 is assigned if yes; 0 if no.
- How maps of land plots are kept at the mapping agency of the largest business city of the economy. A score of 2 is assigned if the majority of maps are fully digital; 1 if the majority are scanned; 0 if the majority are kept in paper format.
- Whether there is a geographic information system—an electronic database for recording boundaries, checking plans and providing cadastral information. A score of 1 is assigned if yes; 0 if no.
- How the land ownership registry and mapping agency are linked. A score of 1 is assigned if information about land ownership and maps are kept in a

- single database or in linked databases; O if there is no connection between the different databases.
- How immovable property is identified. A score of 1 is assigned if there is a unique number to identify properties for the majority of land plots; 0 if there are multiple identifiers.

The index ranges from 0 to 8, with higher values indicating a higher quality of infrastructure for ensuring the reliability of information on property titles and boundaries. In Turkey, for example, the land registry offices in Istanbul maintain titles in a fully digital format (a score of 2) and have a fully electronic database to check for encumbrances (a score of 1). The Cadastral Directorate offices in Istanbul have digital maps (a score of 2), and the Geographical Information Directorate has a public portal allowing users to check the

plans and cadastral information on parcels along with satellite images (a score of 1). Databases about land ownership and maps are linked to each other through the TAKBIS system, an integrated information system for the land registry offices and cadastral offices (a score of 1). Finally, there is a unique identifying number for properties (a score of 1). Adding these numbers gives Turkey a score of 8 on the reliability of infrastructure index.

Transparency of information index

The transparency of information index has 10 components:

- Whether information on land ownership is made publicly available.
 A score of 1 is assigned if information on land ownership is accessible by anyone; 0 if access is restricted.
- Whether the list of documents required for completing any type of property transaction is made publicly available. A score of 0.5 is assigned if the list of documents is accessible online or on a public board; 0 if it is not made available to the public or if it can be obtained only in person.
- Whether the fee schedule for completing any type of property transaction is made publicly available. A score of 0.5 is assigned if the fee schedule is accessible online or on a public board or is free of charge; 0 if it is not made available to the public or if it can be obtained only in person.
- Whether the agency in charge of immovable property registration commits to delivering a legally binding document that proves property ownership within a specific time frame. A score of 0.5 is assigned if the service standard is accessible online or on a public board; 0 if it is not made available to the public or if it can be obtained only in person.
- Whether there is a specific and separate mechanism for filing complaints about a problem that occurred at the agency in charge of immovable property registration. A score of 1 is assigned if there is a specific and separate mechanism for filing a

- complaint; 0 if there is only a general mechanism or no mechanism.
- Whether there are publicly available official statistics tracking the number of transactions at the immovable property registration agency. A score of 0.5 is assigned if statistics are published about property transfers in the largest business city in the past calendar year at the latest on June 1st of the following year; 0 if no such statistics are made publicly available.
- Whether maps of land plots are made publicly available. A score of 0.5 is assigned if maps are accessible by anyone; 0 if access is restricted.
- Whether the fee schedule for accessing maps is made publicly available. A score of 0.5 is assigned if the fee schedule is accessible online or on a public board or free of charge; 0 if it is not made available to the public or if it can be obtained only in person.
- Whether the mapping agency commits to delivering an updated map within a specific time frame. A score of 0.5 is assigned if the service standard is accessible online or on a public board; 0 if it is not made available to the public or if it can be obtained only in person.
- Whether there is a specific and separate mechanism for filing complaints about a problem that occurred at the mapping agency. A score of 0.5 is assigned if there is a specific and separate mechanism for filing a complaint; 0 if there is only a general mechanism or no mechanism.

The index ranges from 0 to 6, with higher values indicating greater transparency in the land administration system. In the Netherlands, for example, anyone who pays a fee can consult the land ownership database (a score of 1). Information can be obtained at the office, by mail or online using the Kadaster website (http://www.kadaster.nl). Anyone can also get information online about the list of documents to submit for property registration (a score of 0.5), the fee schedule for registration (a score of 0.5) and the

service standards (a score of 0.5). And anyone facing a problem at the land registry can file a complaint or report an error by filling in a specific form online (a score of 1). In addition, the Kadaster makes statistics about land transactions available to the public, reporting a total of 178,293 property transfers in Amsterdam in 2015 (a score of 0.5). Moreover, anyone who pays a fee can consult online cadastral maps (a score of 0.5). It is also possible to get public access to the fee schedule for map consultation (a score of 0.5), the service standards for delivery of an updated plan (a score of 0.5) and a specific mechanism for filing a complaint about a map (a score of 0.5). Adding these numbers gives the Netherlands a score of 6 on the transparency of information index.

Geographic coverage index

The geographic coverage index has four components:

- How complete the coverage of the land registry is at the level of the largest business city. A score of 2 is assigned if all privately held land plots in the city are formally registered at the land registry; 0 if not.
- How complete the coverage of the land registry is at the level of the economy. A score of 2 is assigned if all privately held land plots in the economy are formally registered at the land registry; 0 if not.
- How complete the coverage of the mapping agency is at the level of the largest business city. A score of 2 is assigned if all privately held land plots in the city are mapped; 0 if not.
- How complete the coverage of the mapping agency is at the level of the economy. A score of 2 is assigned if all privately held land plots in the economy are mapped; 0 if not.

The index ranges from 0 to 8, with higher values indicating greater geographic coverage in land ownership registration and cadastral mapping. In the Republic of Korea, for example, all privately held land plots are formally registered at the land registry in Seoul (a score of 2) and

in the economy as a whole (a score of 2). In addition, all privately held land plots are mapped in Seoul (a score of 2) and in the economy as a whole (a score of 2). Adding these numbers gives Korea a score of 8 on the geographic coverage index.

Land dispute resolution index

The land dispute resolution index assesses the legal framework for immovable property registration and the accessibility of dispute resolution mechanisms. The index has eight components:

- Whether the law requires that all property sale transactions be registered at the immovable property registry to make them opposable to third parties. A score of 1.5 is assigned if yes; 0 if no.
- Whether the formal system of immovable property registration is subject to a guarantee. A score of 0.5 is assigned if either a state or private guarantee over immovable property registration is required by law; 0 if no such guarantee is required.
- Whether there is a specific compensation mechanism to cover for losses incurred by parties who engaged in good faith in a property transaction based on erroneous information certified by the immovable property registry. A score of 0.5 is assigned if yes; 0 if no.
- Whether the legal system requires verification of the legal validity of the documents necessary for a property transaction. A score of 0.5 is assigned if there is a review of legal validity, either by the registrar or by a professional (such as a notary or lawyer); 0 if there is no review.
- Whether the legal system requires verification of the identity of the parties to a property transaction. A score of 0.5 is assigned if there is verification of identity, either by the registrar or by a professional (such as a notary or lawyer); 0 if there is no verification.
- Whether there is a national database to verify the accuracy of identity documents. A score of 1 is assigned if such a national database is available; 0 if not.

- How much time it takes to obtain a decision from a court of first instance (without appeal) in a standard land dispute between two local businesses over tenure rights worth 50 times income per capita and located in the largest business city. A score of 3 is assigned if it takes less than one year; 2 if it takes between one and two years; 1 if it takes between two and three years; 0 if it takes more than three years.
- Whether there are publicly available statistics on the number of land disputes in the first instance. A score of 0.5 is assigned if statistics are published about land disputes in the economy in the past calendar year; 0 if no such statistics are made publicly available.

The index ranges from 0 to 8, with higher values indicating greater protection against land disputes. In Lithuania, for example, according to the Civil Code and the Law on the Real Property Register, property transactions must be registered at the land registry to make them opposable to third parties (a score of 1.5). The property transfer system is guaranteed by the state (a score of 0.5) and has a compensation mechanism to cover for losses incurred by parties who engaged in good faith in a property transaction based on an error by the registry (a score of 0.5). A notary verifies the legal validity of the documents in a property transaction (a score of 0.5) and the identity of the parties (a score of 0.5), in accordance with the Law on the Notary Office (Law I-2882). Lithuania has a national database to verify the accuracy of identity documents (a score of 1). In a land dispute between two Lithuanian companies over the tenure rights of a property worth \$750,000, the Vilnius District Court gives a decision in less than one year (a score of 3). Finally, statistics about land disputes are collected and published; there were a total of 7 land disputes in the country in 2015 (a score of 0.5). Adding these numbers gives Lithuania a score of 8 on the land dispute resolution index.

Equal access to property rights index

The equal access to property rights index has two components:

- Whether unmarried men and unmarried women have equal ownership rights to property. A score of -1 is assigned if there are unequal ownership rights to property; 0 if there is equality.
- Whether married men and married women have equal ownership rights to property. A score of -1 is assigned if there are unequal ownership rights to property; 0 if there is equality.

Ownership rights cover the ability to manage, control, administer, access, encumber, receive, dispose of and transfer property. Each restriction is considered if there is a differential treatment for men and women in the law considering the default marital property regime. For customary land systems, equality is assumed unless there is a general legal provision stating a differential treatment.

The index ranges from -2 to 0, with higher values indicating greater inclusiveness of property rights. In Mali, for example, unmarried men and unmarried women have equal ownership rights to property (a score of 0). The same applies to married men and women who can use their property in the same way (a score of 0). Adding these numbers gives Mali a score of 0 on the equal access to property rights index—which indicates equal property rights between men and women. On the contrary in Swaziland, unmarried men and unmarried women do not have equal ownership rights to property according to the Deeds Registry Act of 1968, Article 16 (a score of -1). The same applies to married men and women who are not permitted to use their property in the same way according to the Deeds Registry Act of 1968, Articles 16 and 45 (a score of -1). Adding these numbers gives Swaziland a score of -2 on the equal access to property rights index—which indicates unequal property rights between men and women.

Quality of land administration index

The quality of land administration index is the sum of the scores on the reliability of infrastructure, transparency of information, geographic coverage, land dispute resolution and equal access to property indices. The index ranges from 0 to 30 with higher values indicating better quality of the land administration system.

If private sector entities were unable to register property transfers in an economy between June 2015 and June 2016, the economy receives a "no practice" mark on the procedures, time and cost indicators. A "no practice" economy receives a score of 0 on the quality of land administration index even if its legal framework includes provisions related to land administration.

REFORMS

The registering property indicator set tracks changes related to the efficiency and quality of land administration systems every year. Depending on the impact on the data, certain changes are classified as reforms and listed in the summaries of *Doing Business* reforms in 2015/2016 section of the report in order to acknowledge the implementation of significant changes. Reforms are divided into two types: those that make it easier to do business and those changes that make it more difficult to do business. The registering property indicator set uses two criteria to recognize a reform.

First, the aggregate gap on the overall distance to frontier of the indicator set is used to assess the impact of data changes. Any data update that leads to a change of 2 or more percentage points on the relative distance to frontier gap is classified as a reform (for more details on the relative gap, see the chapter on the distance to frontier and ease of doing business ranking). For example if the implementation of a new electronic property registration system reduces time in a way that the overall relative gap decreases by 2 percentage points

or more, such change is classified as a reform. On the contrary, minor fee updates or other smaller changes in the indicators that have an aggregate impact of less than 2 percentage points on the relative gap are not classified as a reform, but their impact is still reflected on the most updated indicators for this indicator set.

Second, the overall score on the quality of land administration is also considered as a criterion. Any change of 1 point or more on the overall quality score is acknowledged as a reform. For instance, the completion of the geographic coverage of the land registry of the business city (2 points) is considered as a reform. However, the publication of statistics about property transfers (0.5 point) is not significant enough to be classified as a reform.

The data details on registering property can be found for each economy at http://www.doingbusiness.org.

GETTING CREDIT

Doing Business measures the legal rights of borrowers and lenders with respect to secured transactions through one set of indicators and the reporting of credit information through another. The first set of indicators measures whether certain features that facilitate lending exist within the applicable collateral and bankruptcy laws. The second set measures

the coverage, scope and accessibility of credit information available through credit reporting service providers such as credit bureaus or credit registries (figure 12.9). The ranking of economies on the ease of getting credit is determined by sorting their distance to frontier scores for getting credit. These scores are the distance to frontier score for the sum of the strength of legal rights index and the depth of credit information index (figure 12.10).

LEGAL RIGHTS OF BORROWERS AND LENDERS

The data on the legal rights of borrowers and lenders are gathered through a questionnaire administered to financial lawyers and verified through analysis of laws and regulations as well as public sources of information on collateral and bankruptcy laws. Questionnaire responses are verified through several rounds of follow-up communication with respondents as well as by contacting third parties and consulting public sources. The questionnaire data are confirmed through teleconference calls or on-site visits in all economies.

Strength of legal rights index

The strength of legal rights index measures the degree to which collateral and bankruptcy laws protect the rights of borrowers and lenders and thus facilitate lending (table 12.10). For each economy it is first determined whether a unitary secured transactions system exists. Then two case scenarios, case A and case B, are used to determine how a

FIGURE 12.9 Do lenders have credit information on entrepreneurs seeking credit? Is the law favorable to borrowers and lenders using movable assets as collateral?

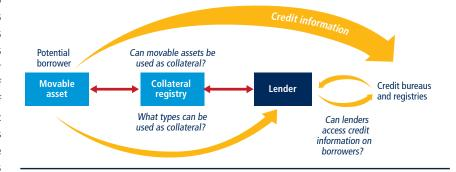


FIGURE 12.10 Getting credit: collateral rules and credit information

Rankings are based on distance to frontier scores for the sum of two indicators





Scope, quality and accessibility of credit information through credit bureaus and registries

Note: Credit bureau coverage and credit registry coverage are measured but do not count for the rankings.

nonpossessory security interest is created, publicized and enforced according to the law. Special emphasis is given to how the collateral registry operates (if registration of security interests is possible). The case scenarios involve a secured borrower, company ABC, and a secured lender, BizBank.

In some economies the legal framework for secured transactions will allow only case A or case B (not both) to apply. Both cases examine the same set of legal provisions relating to the use of movable collateral.

TABLE 12.10 What do the getting credit indicators measure?

Strength of legal rights index (0-12)

Protection of rights of borrowers and lenders through collateral laws

Protection of secured creditors' rights through bankruptcy laws

Depth of credit information index (0-8)

Scope and accessibility of credit information distributed by credit bureaus and credit registries

Credit bureau coverage (% of adults)

Number of individuals and firms listed in the largest credit bureau as percentage of adult population

Credit registry coverage (% of adults)

Number of individuals and firms listed in a credit registry as percentage of adult population

Several assumptions about the secured borrower (ABC) and lender (BizBank) are used:

- ABC is a domestic limited liability company (or its legal equivalent).
- ABC has up to 50 employees.
- ABC has its headquarters and only base of operations in the economy's largest business city. For 11 economies the data are also collected for the second largest business city (table 12A.1).
- Both ABC and BizBank are 100% domestically owned.

The case scenarios also involve assumptions. In case A, as collateral for the loan, ABC grants BizBank a nonpossessory security interest in one category of movable assets, for example, its machinery or its inventory. ABC wants to keep both possession and ownership of the collateral. In economies where the law does not allow nonpossessory security interests in movable property, ABC and BizBank use a fiduciary transfer-of-title arrangement (or a similar substitute for nonpossessory security interests).

In case B, ABC grants BizBank a business charge, enterprise charge, floating charge or any charge that gives BizBank a security interest over ABC's combined movable assets (or as much of ABC's movable assets as possible). ABC keeps ownership and possession of the assets.

The strength of legal rights index covers functional equivalents to security interests in movable assets (such as financial leases and sales with retention of title) only in its first component, to assess how integrated or unified the economy's legal framework for secured transactions is.

The strength of legal rights index includes 10 aspects related to legal rights in collateral law and 2 aspects in bankruptcy law. A score of 1 is assigned for each of the following features of the laws:

 The economy has an integrated or unified legal framework for secured transactions that extends to the creation, publicity and enforcement of four functional equivalents to security interests in movable assets: fiduciary transfers of title; financial leases; assignments or transfers of receivables; and sales with retention of title.

- The law allows a business to grant a nonpossessory security right in a single category of movable assets (such as machinery or inventory), without requiring a specific description of the collateral.
- The law allows a business to grant a nonpossessory security right in substantially all its movable assets, without requiring a specific description of the collateral.
- A security right can be given over future or after-acquired assets and extends automatically to the products, proceeds or replacements of the original assets.
- A general description of debts and obligations is permitted in the collateral agreement and in registration documents, all types of debts and obligations can be secured between the parties, and the collateral agreement can include a maximum amount for which the assets are encumbered.
- A collateral registry or registration institution for security interests granted over movable property by incorporated and nonincorporated entities is in operation, unified geographically and with an electronic database indexed by debtors' names.
- The collateral registry is a noticebased registry—a registry that files only a notice of the existence of a security interest (not the underlying documents) and does not perform a legal review of the transaction. The registry also publicizes functional equivalents to security interests.
- The collateral registry has modern features such as those that allow secured creditors (or their representatives) to register, search, amend or cancel security interests online.
- Secured creditors are paid first (for example, before tax claims

and employee claims) when a debtor defaults outside an insolvency procedure.

- Secured creditors are paid first (for example, before tax claims and employee claims) when a business is liquidated.
- Secured creditors are subject to an automatic stay on enforcement procedures when a debtor enters a courtsupervised reorganization procedure, but the law protects secured creditors' rights by providing clear grounds for relief from the automatic stay (for example, if the movable property is in danger) or setting a time limit for it.
- The law allows parties to agree in the collateral agreement that the lender may enforce its security right out of court; the law allows public and private auctions and also permits the secured creditor to take the asset in satisfaction of the debt.

The index ranges from 0 to 12, with higher scores indicating that collateral and bankruptcy laws are better designed to expand access to credit.

REFORMS

The strength of legal rights index tracks changes related to secured transactions and insolvency every year. Depending on the impact on the data, certain changes are classified as reforms and listed in the summaries of *Doing Business* reforms in 2015/2016 section of the report in order to acknowledge the implementation of significant changes. Reforms are divided in two types: those that make it easier to do business and those changes that make it more difficult to do business. The strength of legal rights index uses the following criteria to recognize a reform.

All changes in laws and regulations that have any impact on the economy's score on the existence of a secured transaction legal framework which regulates the creation, publicity and enforcement of nonpossessory security interests and their functional equivalents. Each year, new laws and amendments are evaluated

to see if they facilitate obtaining credit by small and medium enterprises, allowing for maximum flexibility in the choice of assets which can be used as collateral. Guidelines, model rules, principles, recommendations and case law are excluded.

Reforms impacting the strength of legal rights index include amendments to or the introduction of a secured transactions act, insolvency code, or civil code as well as the establishment or modernization of any of the features of a collateral registry as measured by the indicators. For example, introducing a law which provides for a collateral registry and actually establishing that collateral registry—which is geographically centralized, unified for all types of movable assets and for both incorporated and non-incorporated entities searchable by debtor's name—would represent a reform with a 1-point increase and would therefore be acknowledged in the report.

CREDIT INFORMATION

The data on the reporting of credit information are built in two stages. First, banking supervision authorities and public information sources are surveyed to confirm the presence of a credit reporting service provider, such as a credit bureau or credit registry. Second, when applicable, a detailed questionnaire on the credit bureau's or credit registry's structure, laws and associated rules is administered to the entity itself. Questionnaire responses are verified through several rounds of follow-up communication with respondents as well as by contacting third parties and consulting public sources. The questionnaire data are confirmed through teleconference calls or on-site visits in all economies.

Depth of credit information index

The depth of credit information index measures rules and practices affecting the coverage, scope and accessibility of credit information available through either a credit bureau or a credit registry.

A score of 1 is assigned for each of the following eight features of the credit bureau or credit registry (or both):

- Data on firms and individuals are distributed.
- Both positive credit information (for example, original loan amounts, outstanding loan amounts and a pattern of on-time repayments) and negative information (for example, late payments and the number and amount of defaults) are distributed.
- Data from retailers or utility companies are distributed in addition to data from financial institutions.
- At least two years of historical data are distributed. Credit bureaus and registries that erase data on defaults as soon as they are repaid or distribute negative information more than 10 years after defaults are repaid receive a score of 0 for this component.
- Data on loan amounts below 1% of income per capita are distributed.
- By law, borrowers have the right to access their data in the largest credit bureau or registry in the economy. Credit bureaus and registries that charge more than 1% of income per capita for borrowers to inspect their data receive a score of 0 for this component.
- Banks and other financial institutions have online access to the credit information (for example, through a web interface, a system-to-system connection or both).
- Bureau or registry credit scores are offered as a value added service to help banks and other financial institutions assess the creditworthiness of borrowers.

The index ranges from 0 to 8, with higher values indicating the availability of more credit information, from either a credit bureau or a credit registry, to facilitate lending decisions. If the credit bureau or registry is not operational or covers less than 5% of the adult population, the score on the depth of credit information index is 0.

In Lithuania, for example, both a credit bureau and a credit registry operate. Both

distribute data on firms and individuals (a score of 1). Both distribute positive and negative information (a score of 1). Although the credit registry does not distribute data from retailers or utilities, the credit bureau does (a score of 1). Both distribute at least two years of historical data (a score of 1). Although the credit registry has a threshold of €290, the credit bureau distributes data on loans of any value (a score of 1). Borrowers have the right to access their data in both the credit bureau and the credit registry free of charge once a year (a score of 1). Both entities provide data users access to databases through a web interface (a score of 1). Although the credit registry does not provide credit scores, the credit bureau does (a score of 1). Adding these numbers gives Lithuania a score of 8 on the depth of credit information index.

Credit bureau coverage

Credit bureau coverage reports the number of individuals and firms listed in a credit bureau's database as of January 1, 2016, with information on their borrowing history within the past five years, plus the number of individuals and firms that have had no borrowing history in the past five years but for which a lender requested a credit report from the bureau in the period between January 2, 2015, and January 1, 2016. The number is expressed as a percentage of the adult population (the population age 15 and above in 2015 according to the World Bank's World Development Indicators). A credit bureau is defined as a private firm or nonprofit organization that maintains a database on the creditworthiness of borrowers (individuals or firms) in the financial system and facilitates the exchange of credit information among creditors. (Many credit bureaus support banking and overall financial supervision activities in practice, though this is not their primary objective.) Credit investigative bureaus that do not directly facilitate information exchange among banks and other financial institutions are not considered. If no credit bureau operates, the coverage value is 0.0%.

Credit registry coverage

Credit registry coverage reports the number of individuals and firms listed in a credit registry's database as of January 1, 2016, with information on their borrowing history within the past five years, plus the number of individuals and firms that have had no borrowing history in the past five years but for which a lender requested a credit report from the registry in the period between January 2, 2015, and January 1, 2016. The number is expressed as a percentage of the adult population (the population age 15 and above in 2015 according to the World Bank's World Development Indicators). A credit registry is defined as a database managed by the public sector, usually by the central bank or the superintendent of banks, that collects information on the creditworthiness of borrowers (individuals or firms) in the financial system and facilitates the exchange of credit information among banks and other regulated financial institutions (while their primary objective is to assist banking supervision). If no credit registry operates, the coverage value is 0.0%.

REFORMS

The depth of credit information index tracks changes related to the coverage, scope and accessibility of credit information available through either a credit bureau or a credit registry every year. Depending on the impact on the data, certain changes are classified as reforms and listed in the summaries of Doing Business reforms in 2015/2016 section of the report in order to acknowledge the implementation of significant changes. Reforms are divided into two types: those that make it easier to do business and those changes that make it more difficult to do business. The credit information index uses three criteria to recognize a reform.

First, all changes in laws, regulations and practices that have any impact on the economy's score on the credit information index are classified as reforms. Examples of reforms impacting the index include measures to distribute positive credit data in addition to negative data, the

distribution of credit data from utilities or retailers or the introduction of credit scores as a value-added service. Any change that improves the score of a given economy in any of the eight features of the index is considered a reform. Some reforms can have an impact in more than one feature. For example the introduction of a new credit bureau covering more than 5% of the adult population that distributes information on firms and individuals, as well as positive and negative data and provides online access to data users, represents a 3 point increase in the index. In contrast, the introduction of legislation that guarantees borrowers' rights to access their data in the largest credit bureau or registry in the economy represents a reform with a 1 point increase in the index.

Second, changes that increase the coverage of the largest credit bureau or registry in an economy above 5% of the adult population may also be classified as reforms. According to the getting credit methodology, if the credit bureau or registry is not operational or covers less than 5% of the adult population, the score on the depth of credit information index is 0. The impact of the reform will depend on the characteristics of the economy's credit reporting system as it relates to the eight features of the index. Expanded coverage that does not reach 5% of the adult population is not classified as a reform but the impact is still reflected on the most updated statistics.

Third, occasionally the credit information index will acknowledge legislative changes with no current impact on the data as reforms. This option is typically reserved to legislative changes of exceptional magnitude, such as the introduction of laws allowing the operation of credit bureaus or laws on personal data protection.

The data details on getting credit can be found for each economy at http://www.doingbusiness.org. The initial methodology was developed by Djankov, McLiesh and Shleifer (2007) and is adopted here with minor changes.

PROTECTING MINORITY INVESTORS

Doing Business measures the protection of minority investors from conflicts of interest through one set of indicators and shareholders' rights in corporate governance through another (table 12.11). The data come from a questionnaire administered to corporate and securities lawyers and are based on securities regulations, company laws, civil procedure codes and court rules of evidence. The ranking of economies on the strength of minority investor protections is determined by sorting their distance to frontier scores for protecting minority investors. These scores are the simple average of the distance to frontier scores for the extent of conflict of interest regulation index and the extent of shareholder governance index (figure 12.11).

PROTECTION OF SHAREHOLDERS FROM CONFLICTS OF INTEREST

The extent of conflict of interest regulation index measures the protection of shareholders against directors' misuse of corporate assets for personal gain by distinguishing three dimensions of regulation that address conflicts of interest: transparency of related-party transactions (extent of disclosure index), shareholders' ability to sue and hold directors liable for self-dealing (extent

FIGURE 12.11 Protecting minority investors: shareholders' rights in conflicts of interest and corporate governance

Rankings are based on distance to frontier scores for two indicators



TABLE 12.11 What do the protecting minority investors indicators measure? Extent of disclosure index (0-10) Extent of shareholder rights index (0-10) Review and approval requirements for related-party Shareholders' rights and role in major corporate transactions Internal, immediate and periodic disclosure requirements for related-party transactions Extent of director liability index (0-10) Extent of ownership and control index (0-10) Governance safeguards protecting shareholders Minority shareholders' ability to sue and hold interested directors liable for prejudicial relatedfrom undue board control and entrenchment party transactions Available legal remedies (damages, disgorgement of profits, fines, imprisonment, rescission of transactions) Ease of shareholder suits index (0-10) Extent of corporate transparency index (0-10) Corporate transparency on significant owners, Access to internal corporate documents executive compensation, annual meetings and Evidence obtainable during trial audits Allocation of legal expenses Extent of conflict of interest regulation index Extent of shareholder governance index (0-10) Simple average of the extent of disclosure, extent Simple average of the extent of shareholder rights, of director liability and ease of shareholder suits extent of ownership and control and extent of corporate transparency indices Strength of minority investor protection index (0-10)

Simple average of the extent of conflict of interest regulation and extent of shareholder governance indices

of director liability index) and access to evidence and allocation of legal expenses in shareholder litigation (ease of shareholder suits index). To make the data comparable across economies, several assumptions about the business and the transaction are used (figure 12.12).

Assumptions about the business

The business (Buyer):

 Is a publicly traded corporation listed on the economy's most important stock exchange. If the number of publicly traded companies listed on that

- exchange is less than 10, or if there is no stock exchange in the economy, it is assumed that Buyer is a large private company with multiple shareholders.
- Has a board of directors and a chief executive officer (CEO) who may legally act on behalf of Buyer where permitted, even if this is not specifically required by law.
- Has a supervisory board (applicable to economies with a two-tier board system) on which 60% of the shareholder-elected members have been appointed by Mr. James, who is Buyer's

FIGURE 12.12 How well are minority shareholders protected from conflicts of interest?

Extent of disclosure Mr. James Lawsuit Disclosure and approval requirements 60% 90% ownership, sits on board ownership, Extent of director liability sits on board Ability to sue directors for damages of directors of directors Ease of shareholder suits **Company B Company A** Access by shareholders to documents (seller) (buyer) plus other evidence for trial Transaction involving Minority conflict of interest shareholders

- controlling shareholder and a member of Buyer's board of directors.
- Has not adopted any bylaws or articles of association that differ from default minimum standards and does not follow any nonmandatory codes, principles, recommendations or guidelines relating to corporate governance.
- Is a manufacturing company with its own distribution network.

Assumptions about the transaction

- Mr. James owns 60% of Buyer and elected two directors to Buyer's fivemember board.
- Mr. James also owns 90% of Seller, a company that operates a chain of retail hardware stores. Seller recently closed a large number of its stores.
- Mr. James proposes that Buyer purchase Seller's unused fleet of trucks to expand Buyer's distribution of its food products, a proposal to which Buyer agrees. The price is equal to 10% of Buyer's assets and is higher than the market value.
- The proposed transaction is part of the company's ordinary course of business and is not outside the authority of the company.
- Buyer enters into the transaction. All required approvals are obtained, and all required disclosures made (that is, the transaction is not fraudulent).
- The transaction causes damages to Buyer. Shareholders sue Mr. James and the other parties that approved the transaction.

Extent of disclosure index

The extent of disclosure index has five components:

Which corporate body can provide legally sufficient approval for the transaction. A score of 0 is assigned if it is the CEO or the managing director alone; 1 if the board of directors, the supervisory board or shareholders must vote and Mr. James is permitted to vote; 2 if the board of directors or the supervisory board must vote and Mr. James is not permitted to vote;

- 3 if shareholders must vote and Mr. James is not permitted to vote.
- Whether it is required that an external body, for example, an external auditor, review the transaction before it takes place. A score of 0 is assigned if no; 1 if yes.
- Whether disclosure by Mr. James to the board of directors or the supervisory board is required.⁵ A score of 0 is assigned if no disclosure is required; 1 if a general disclosure of the existence of a conflict of interest is required without any specifics; 2 if full disclosure of all material facts relating to Mr. James's interest in the Buyer-Seller transaction is required.
- Whether immediate disclosure of the transaction to the public, the regulator or the shareholders is required. A score of 0 is assigned if no disclosure is required; 1 if disclosure on the terms of the transaction is required but not on Mr. James's conflict of interest; 2 if disclosure on both the terms and Mr. James's conflict of interest is required.
- Whether disclosure in the annual report is required. A score of 0 is assigned if no disclosure on the transaction is required; 1 if disclosure on the terms of the transaction is required but not on Mr. James's conflict of interest; 2 if disclosure on both the terms and Mr. James's conflict of interest is required.

The index ranges from 0 to 10, with higher values indicating greater disclosure. In Poland, for example, the board of directors must approve the transaction and Mr. James is not allowed to vote (a score of 2). Poland does not require an external body to review the transaction (a score of O). Before the transaction Mr. James must disclose his conflict of interest to the other directors, but he is not required to provide specific information about it (a score of 1). Buyer is required to disclose immediately all information affecting the stock price, including the conflict of interest (a score of 2). In its annual report Buyer must also disclose the terms of the transaction and Mr. James's ownership in Buyer and Seller (a score of 2). Adding these numbers gives Poland a score of 7 on the extent of disclosure index.

Extent of director liability index

The extent of director liability index has seven components: ⁶

- Whether shareholder plaintiffs are able to sue directly or derivatively for the damage the transaction causes to the company. A score of 0 is assigned if suits are unavailable or are available only for shareholders holding more than 10% of the company's share capital; 1 if direct or derivative suits are available for shareholders holding 10% of share capital.
- Whether a shareholder plaintiff is able to hold Mr. James liable for the damage the Buyer-Seller transaction causes to the company. A score of 0 is assigned if Mr. James cannot be held liable or can be held liable only for fraud, bad faith or gross negligence; 1 if Mr. James can be held liable only if he influenced the approval of the transaction or was negligent; 2 if Mr. James can be held liable when the transaction is unfair or prejudicial to the other shareholders.
- Whether a shareholder plaintiff is able to hold the approving body (the CEO, members of the board of directors or members of the supervisory board) liable for the damage the transaction causes to the company. A score of O is assigned if the approving body cannot be held liable or can be held liable only for fraud, bad faith or gross negligence; 1 if the approving body can be held liable for negligence; 2 if the approving body can be held liable when the transaction is unfair or prejudicial to the other shareholders.
- Whether Mr. James pays damages for the harm caused to the company upon a successful claim by the shareholder plaintiff. A score of 0 is assigned if no; 1 if yes.
- Whether Mr. James repays profits made from the transaction upon a successful claim by the shareholder plaintiff. A score of 0 is assigned if no; 1 if yes.

- Whether Mr. James is fined and imprisoned or disqualified upon a successful claim by the shareholder plaintiff. A score of 0 is assigned if no; 1 if he is fined and imprisoned or if he is disqualified—that is, disallowed from representing or holding a managerial position in any company for a year or more.
- Whether a court can void the transaction upon a successful claim by a shareholder plaintiff. A score of 0 is assigned if rescission is unavailable or is available only in case of fraud, bad faith or gross negligence; 1 if rescission is available when the transaction is oppressive or prejudicial to the other shareholders; 2 if rescission is available when the transaction is unfair or entails a conflict of interest.

The index ranges from 0 to 10, with higher values indicating greater liability of directors. In Panama, for example, direct or derivative suits are available for shareholders holding 10% of share capital (a score of 1). Assuming that the prejudicial transaction was duly approved and disclosed, in order to hold Mr. James liable a plaintiff must prove that Mr. James influenced the approving body or acted negligently (a score of 1). To hold the other directors liable, a plaintiff must prove that they acted negligently (a score of 1). If Mr. James is found liable, he must pay damages (a score of 1) but he is not required to disgorge his profits (a score of 0). Mr. James can be neither fined and imprisoned nor disqualified (a score of 0). The prejudicial transaction cannot be voided (a score of 0). Adding these numbers gives Panama a score of 4 on the extent of director liability index.

Ease of shareholder suits index

The ease of shareholder suits index has six components:

 Whether shareholders owning 10% of the company's share capital have the right to inspect the transaction

- documents before filing suit or request that a government inspector investigate the Buyer-Seller transaction without filing suit. A score of 0 is assigned if no; 1 if yes.
- What range of documents is available to the shareholder plaintiff from the defendant and witnesses during trial. A score of 1 is assigned for each of the following types of documents available: information that the defendant has indicated he intends to rely on for his defense; information that directly proves specific facts in the plaintiff's claim; and any information relevant to the subject matter of the claim.
- Whether the plaintiff can obtain categories of relevant documents from the defendant without identifying each document specifically. A score of 0 is assigned if no; 1 if yes.
- Whether the plaintiff can directly examine the defendant and witnesses during trial. A score of 0 is assigned if no; 1 if yes, with prior approval of the questions by the judge; 2 if yes, without prior approval.
- Whether the standard of proof for civil suits is lower than that for a criminal case. A score of 0 is assigned if no; 1 if yes.
- Whether shareholder plaintiffs can recover their legal expenses from the company. A score of 0 is assigned if no; 1 if plaintiffs can recover their legal expenses from the company only upon a successful outcome of their legal action or if payment of their attorney fees is contingent on a successful outcome; 2 if plaintiffs can recover their legal expenses from the company regardless of the outcome of their legal action.

The index ranges from 0 to 10, with higher values indicating greater powers of shareholders to challenge the transaction. In Croatia, for example, a shareholder holding 10% of Buyer's shares can request that a government inspector review suspected mismanagement by Mr. James and the CEO without filing suit in court

(a score of 1). The plaintiff can access documents that the defendant intends to rely on for his defense (a score of 1). The plaintiff must specifically identify the documents being sought (for example, the Buyer-Seller purchase agreement of July 15, 2015) and cannot simply request categories (for example, all documents related to the transaction) (a score of 0). The plaintiff can examine the defendant and witnesses during trial, without prior approval of the questions by the court (a score of 2). The standard of proof for civil suits is preponderance of the evidence, while the standard for a criminal case is beyond a reasonable doubt (a score of 1). The plaintiff can recover legal expenses from the company only upon a successful outcome of the legal action (a score of 1). Adding these numbers gives Croatia a score of 6 on the ease of shareholder suits index.

Extent of conflict of interest regulation index

The extent of conflict of interest regulation index is the average of the extent of disclosure index, the extent of director liability index and the ease of shareholder suits index. The index ranges from 0 to 10, with higher values indicating stronger regulation of conflicts of interest.

SHAREHOLDERS' RIGHTS IN CORPORATE GOVERNANCE

The extent of shareholder governance index measures shareholders' rights in corporate governance by distinguishing three dimensions of good governance: shareholders' rights and role in major corporate decisions (extent of shareholder rights index), governance safeguards protecting shareholders from undue board control and entrenchment (extent of ownership and control index) and corporate transparency on ownership stakes, compensation, audits and financial prospects (extent of corporate transparency index). The index also measures whether a subset of relevant rights and safeguards are available in limited companies.

Extent of shareholder rights index

For each component of the extent of shareholder rights index, a score of 0 is assigned if the answer is no; 1 if yes. The index has 10 components:

- Whether the sale of 51% of Buyer's assets requires shareholder approval.
- Whether shareholders representing 10% of Buyer's share capital have the right to call for an extraordinary meeting of shareholders.
- Whether Buyer must obtain its shareholders' approval every time it issues new shares.
- Whether shareholders automatically receive preemption or subscription rights every time Buyer issues new shares.
- Whether the election and dismissal of the external auditor must be approved by the shareholders.
- Whether changes to rights associated with a class of shares are only possible if the holders of the affected shares approve those changes.
- Assuming that Buyer is a limited company, whether the sale of 51% of Buyer's assets requires member approval.
- Assuming that Buyer is a limited company, whether members representing 10% have the right to call for a meeting of members.
- Assuming that Buyer is a limited company, whether all members must consent to add a new member.⁷
- Assuming that Buyer is a limited company, whether a member must first offer to sell his or her interest to the existing members before selling to a non-member.

Extent of ownership and control index

For each component of the extent of ownership and control index, a score of 0 is assigned if the answer is no; 1 if yes. The index has 10 components:

- Whether the same individual cannot be appointed CEO and chair of the board of directors.
- Whether the board of directors must include independent and nonexecutive board members.

- Whether shareholder can remove members of the board of directors without cause before the end of their term.
- Whether the board of directors must include a separate audit committee.
- Whether a potential acquirer must make a tender offer to all shareholders upon acquiring 50% of Buyer.
- Whether Buyer must pay dividends within a maximum period set by law after the declaration date.
- Whether a subsidiary is prohibited from acquiring shares issued by its parent company.
- Assuming that Buyer is a limited company, whether there is a management deadlock breaking mechanism.⁸
- Assuming that Buyer is a limited company, whether a potential acquirer must make a tender offer to all members upon acquiring 50% of Buyer.
- Assuming that Buyer is a limited company, whether Buyer must distribute profits within a maximum period set by law after the declaration date.

Extent of corporate transparency index

For each component of the extent of corporate transparency index, a score of 0 is assigned if the answer is no; 1 if yes. The index has 10 components:

- Whether Buyer must disclose direct and indirect beneficial ownership stakes representing 5%.
- Whether Buyer must disclose information about board members' other directorships as well as basic information on their primary employment.
- Whether Buyer must disclose the compensation of individual managers.
- Whether a detailed notice of general meeting must be sent 21 calendar days before the meeting.⁹
- Whether shareholders representing 5% of Buyer's share capital can put items on the agenda for the general meeting.
- Whether Buyer's annual financial statements must be audited by an external auditor.
- Whether Buyer must disclose its audit reports to the public.

- Assuming that Buyer is a limited company, whether members must meet at least once a year.¹⁰
- Assuming that Buyer is a limited company, whether members representing 5% can put items on the meeting agenda.
- Assuming that Buyer is a limited company larger than a threshold set by law, whether its annual financial statements must be audited by an external auditor.

Extent of shareholder governance index

The extent of shareholder governance index is the average of the extent of shareholder rights index, the extent of ownership and control index and the extent of corporate transparency index. The index ranges from 0 to 10, with higher values indicating stronger rights of shareholders in corporate governance.

REFORMS

The protecting minority investors indicator set captures changes related to the regulation of related-party transactions as well as corporate governance every year. Depending on the impact on the data, certain changes are listed in the summaries of *Doing Business* reforms in 2015/2016 section of the report in order to acknowledge the implementation of significant changes. They are divided into two types: reforms that make it easier to do business and changes that make it more difficult to do business. The protecting minority investors indicator set uses the following criteria to recognize a reform:

All legislative and regulatory changes that impact the score assigned to a given economy on any of the 48 questions comprising the six indicators on minority investor protection are classified as a reform. The change must be mandatory, meaning that failure to comply allows shareholders to sue in court or for sanctions to be leveled by a regulatory body such as the company registrar, the capital

market authority or the securities and exchange commission. Guidelines, model rules, principles, recommendations and duties to explain in case of non-compliance are excluded. When a change exclusively affects companies that are listed on the stock exchange, it will be captured only if the stock exchange has 10 or more equity listings. If the economy has no stock exchange or a stock exchange with less than 10 equity listings, the change is taken into account only if it affects companies irrespective of whether their shares are listed or not.

Reforms impacting the protecting minority investors indicator set include amendments to or the introduction of a new companies act, commercial code, securities regulation, code of civil procedure, court rules, law, decree, order, supreme court decision, or stock exchange listing rule. The changes must affect the rights and duties of issuers, company managers, directors and shareholders in connection with related-party transactions or, more generally, the aspects of corporate governance measured by the indicators. For example in a given economy, relatedparty transactions have to be approved by the board of directors including board members who have a personal financial interest in seeing the transaction succeed. This economy introduces a law requiring that related-party transactions be approved instead by a general meeting of shareholders and that excludes shareholders with conflicting interests from participating in the vote. This law would result in a 2-point increase on the corresponding question in the extent of disclosure index and would therefore be acknowledged in the report.

The data details on protecting minority investors can be found for each economy at http://www.doingbusiness.org. The initial methodology was developed by Djankov, La Porta and others (2008).

PAYING TAXES

Doing Business records the taxes and mandatory contributions that a mediumsize company must pay in a given year as well as measures of the administrative burden of paying taxes and contributions and complying with postfiling procedures (figure 12.13). The project was developed and implemented in cooperation with PwC.11 Taxes and contributions measured include the profit or corporate income tax, social contributions and labor taxes paid by the employer, property taxes, property transfer taxes, dividend tax, capital gains tax, financial transactions tax, waste collection taxes, vehicle and road taxes, and any other small taxes or fees.

The ranking of economies on the ease of paying taxes is determined by sorting

their distance to frontier scores for paying taxes. These scores are the simple average of the distance to frontier scores for each of the component indicators (figure 12.14), with a threshold and a nonlinear transformation applied to one of the component indicators, the total tax rate. The threshold is defined as the total tax rate at the 15th percentile of the overall distribution for all years included in the analysis up to and including *Doing Business 2015*, which is 26.1%. All economies with a total tax rate below this threshold receive the same score as the economy at the threshold.

The threshold is not based on any economic theory of an "optimal tax rate" that minimizes distortions or maximizes efficiency in an economy's overall tax system. Instead, it is mainly empirical in nature, set at the lower end of the distribution of tax rates levied on medium-size enterprises in the manufacturing sector as observed through the paying taxes indicators. This reduces the bias in the total tax rate indicator toward economies that do not need to levy significant taxes on companies like the Doing Business standardized case study company because they raise public revenue in other ways—for example, through taxes on foreign companies, through taxes on sectors other than manufacturing or from natural resources (all of which are outside the scope of the methodology).

FIGURE 12.13 What are the time, total tax rate and number of payments necessary for a local medium-size company to pay all taxes and how efficient is it for a local medium-size company to comply with postfiling processes?

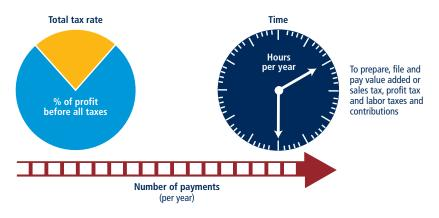
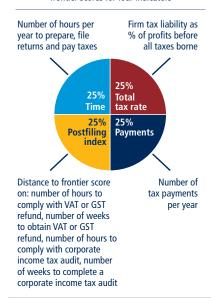




FIGURE 12.14 Paying taxes: tax compliance for a local manufacturing company

Rankings are based on distance to frontier scores for four indicators



Note: All economies below the threshold receive the same score in the total tax rate component as the economies at the threshold. If both VAT (or GST) and corporate income tax apply, the postfiling index is the simple average of the distance to frontier scores for each of the four components: time to comply with VAT or GST refund, time to obtain VAT or GST refund, time to complete a corporate income tax audit and time to complete a corporate income tax audit. If only VAT (or GST) or corporate income tax applies, the postfiling index is the simple average of the scores for only the two components pertaining to the applicable tax. If neither VAT (or GST) nor corporate income tax applies, the postfiling index is not included in the ranking of the ease of paying taxes.

Doing Business measures all taxes and contributions that are government mandated (at any level—federal, state or local) and that apply to the standardized business and have an impact in its financial statements. In doing so, Doing Business goes beyond the traditional definition of a tax. As defined for the purposes of government national accounts, taxes include only compulsory, unrequited payments to general government. Doing Business departs from this definition because it measures imposed charges that affect business accounts, not government accounts. One main difference relates to labor contributions. The Doing Business measure includes government-mandated contributions paid by the employer to a requited private pension fund or workers'

insurance fund. It includes, for example, Australia's compulsory superannuation guarantee and workers' compensation insurance. For the purpose of calculating the total tax rate (defined below), only taxes borne are included. For example, value added taxes (VAT) are generally excluded (provided that they are not irrecoverable) because they do not affect the accounting profits of the business-that is, they are not reflected in the income statement. They are, however, included for the purpose of the compliance measures (time and payments), as they add to the burden of complying with the tax system.

Doing Business uses a case scenario to measure the taxes and contributions paid by a standardized business and the complexity of an economy's tax compliance system. This case scenario uses a set of financial statements and assumptions about transactions made over the course of the year. In each economy tax experts from a number of different firms (in many economies these include PwC) compute the taxes and mandatory contributions due in their jurisdiction based on the standardized case study facts. Information is also compiled on the frequency of filing and payments, the time taken to comply with tax laws in an economy, the time taken to request and process a VAT refund claim and the time taken to comply with and complete a corporate income tax audit. To make the data comparable across economies, several assumptions about the business and the taxes and contributions are used.

Assumptions about the business

The business:

- Is a limited liability, taxable company. If there is more than one type of limited liability company in the economy, the limited liability form most common among domestic firms is chosen. The most common form is reported by incorporation lawyers or the statistical office.
- Started operations on January 1, 2014.
 At that time the company purchased

- all the assets shown in its balance sheet and hired all its workers.
- Operates in the economy's largest business city. For 11 economies the data are also collected for the second largest business city (table 12A.1).
- Is 100% domestically owned and has five owners, all of whom are natural persons.
- At the end of 2014, has a start-up capital of 102 times income per capita.
- Performs general industrial or commercial activities. Specifically, it produces ceramic flowerpots and sells them at retail. It does not participate in foreign trade (no import or export) and does not handle products subject to a special tax regime, for example, liquor or tobacco.
- At the beginning of 2015, owns two plots of land, one building, machinery, office equipment, computers and one truck and leases one truck.
- Does not qualify for investment incentives or any benefits apart from those related to the age or size of the company.
- Has 60 employees—4 managers, 8 assistants and 48 workers. All are nationals, and one manager is also an owner. The company pays for additional medical insurance for employees (not mandated by any law) as an additional benefit. In addition, in some economies reimbursable business travel and client entertainment expenses are considered fringe benefits. When applicable, it is assumed that the company pays the fringe benefit tax on this expense or that the benefit becomes taxable income for the employee. The case study assumes no additional salary additions for meals, transportation, education or others. Therefore, even when such benefits are frequent, they are not added to or removed from the taxable gross salaries to arrive at the labor tax or contribution calculation.
- Has a turnover of 1,050 times income per capita.
- Makes a loss in the first year of operation.

- Has a gross margin (pretax) of 20% (that is, sales are 120% of the cost of goods sold).
- Distributes 50% of its net profits as dividends to the owners at the end of the second year.
- Sells one of its plots of land at a profit at the beginning of the second year.
- Is subject to a series of detailed assumptions on expenses transactions to further standardize the case. For example, the owner who is also a manager spends 10% of income per capita on traveling for the company (20% of this owner's expenses are purely private, 20% are for entertaining customers, and 60% are for business travel). All financial statement variables are proportional to 2012 income per capita (this is an update from Doing Business 2013 and previous years' reports, where the variables were proportional to 2005 income per capita). For some economies a multiple of two or three times income per capita has been used to estimate the financial statement variables.¹³ The 2012 income per capita was not sufficient to bring the salaries of all the case study employees up to the minimum wage thresholds that exist in these economies.

Assumptions about the taxes and contributions

- All the taxes and contributions recorded are those paid in the second year of operation (calendar year 2015). A tax or contribution is considered distinct if it has a different name or is collected by a different agency. Taxes and contributions with the same name and agency, but charged at different rates depending on the business, are counted as the same tax or contribution.
- The number of times the company pays taxes and contributions in a year is the number of different taxes or contributions multiplied by the frequency of payment (or withholding) for each tax. The frequency of payment includes advance payments

(or withholding) as well as regular payments (or withholding).

Tax payments

The tax payments indicator reflects the total number of taxes and contributions paid, the method of payment, the frequency of payment, the frequency of filing and the number of agencies involved for the standardized case study company during the second year of operation (table 12.12). It includes taxes withheld by the company, such as sales tax, VAT and employee-borne labor taxes. These taxes are traditionally collected by the company from the consumer or employee on behalf of the tax agencies. Although they do not affect the income statements of the company, they add to the administrative burden of complying with the tax system and so are included in the tax payments measure.

The number of payments takes into account electronic filing. Where full electronic filing and payment is allowed and it is used by the majority of medium-size businesses, the tax is counted as paid once a year even if filings and payments are more frequent. For payments made through third parties, such as tax on interest paid by a financial institution or fuel tax paid by a fuel distributor, only one payment is included even if payments are more frequent.

Where two or more taxes or contributions are filed for and paid jointly using the same form, each of these joint payments is counted once. For example, if mandatory health insurance contributions and mandatory pension contributions are filed for and paid together, only one of these contributions would be included in the number of payments.

Time

Time is recorded in hours per year. The indicator measures the time taken to prepare, file and pay three major types of taxes and contributions: the corporate income tax, value added or sales tax, and

TABLE 12.12 What do the paying taxes indicators measure?

Tax payments for a manufacturing company in 2015 (number per year adjusted for electronic and joint filing and payment)

Total number of taxes and contributions paid, including consumption taxes (value added tax, sales tax or goods and service tax)

Method and frequency of filing and payment

Time required to comply with three major taxes (hours per year)

Collecting information and computing the tax payable

Completing tax return forms, filing with proper agencies

Arranging payment or withholding

Preparing separate mandatory tax accounting books, if required

Total tax rate (% of profit before all taxes)

Profit or corporate income tax

Social contributions and labor taxes paid by the employer

Property and property transfer taxes

Dividend, capital gains and financial transactions taxes

Waste collection, vehicle, road and other taxes

Postfiling index

Compliance time of a VAT or GST refund process

Time to receive a VAT or GST refund

Compliance time of correcting an error in the corporate income tax return including compliance with an audit process if applicable

Time to complete a corporate income tax audit

labor taxes, including payroll taxes and social contributions. Preparation time includes the time to collect all information necessary to compute the tax payable and to calculate the amount payable. If separate accounting books must be kept for tax purposes—or separate calculations made—the time associated with these processes is included. This extra time is included only if the regular accounting work is not enough to fulfill the tax accounting requirements. Filing time includes the time to complete all necessary tax return forms and file the relevant returns at the tax authority. Payment time considers the hours needed to make the payment online or in person. Where taxes and contributions are paid in person, the time includes delays while waiting.

Total tax rate

The total tax rate measures the amount of taxes and mandatory contributions borne by the business in the second year of operation, expressed as a share of commercial profit. Doing Business 2017 reports the total tax rate for calendar year 2015. The total amount of taxes borne is the sum of all the different taxes and contributions payable after accounting for allowable deductions and exemptions. The taxes withheld (such as personal income tax) or collected by the company and remitted to the tax authorities (such as VAT, sales tax or goods and service tax) but not borne by the company are excluded. The taxes included can be divided into five categories: profit or corporate income tax, social contributions and labor taxes paid by the employer (for which all mandatory contributions are included, even if paid to a private entity such as a requited pension fund), property taxes, turnover taxes and other taxes (such as municipal fees and vehicle taxes). Fuel taxes are no longer included in the total tax rate because of the difficulty of computing these taxes in a consistent way for all economies covered. The fuel tax amounts are in most cases very small, and measuring these amounts is often complicated because they depend on fuel consumption. Fuel taxes continue to be counted in the number of payments.

The total tax rate is designed to provide a comprehensive measure of the cost of all the taxes a business bears. It differs from the statutory tax rate, which merely provides the factor to be applied to the tax base. In computing the total tax rate, the actual tax payable is divided by commercial profit. Data for Iraq are provided as an example (table 12.13).

Commercial profit is essentially net profit before all taxes borne. It differs from the conventional profit before tax, reported in financial statements. In computing profit before tax, many of the taxes borne by a firm are deductible. In computing commercial profit, these taxes are not deductible. Commercial profit therefore presents

TABLE 12.13 Computing the total tax rate for Iraq								
Type of tax (tax base)	Commercial profit* c (ID)	Total tax rate t = a/c (%)						
Corporate income tax (taxable income)	15	432,461,855	64,869,278	453,188,210	14.3			
Employer-paid social security contributions (taxable wages)	12	511,191,307	61,342,957	453,188,210	13.5			
Total			126,212,235		27.8			

Source: Doing Business database.

Note: Commercial profit is assumed to be 59.4 times income per capita. ID is Iraqi dinar.

a clear picture of the actual profit of a business before any of the taxes it bears in the course of the fiscal year.

Commercial profit is computed as sales minus cost of goods sold, minus gross salaries, minus administrative expenses, minus other expenses, minus provisions, plus capital gains (from the property sale) minus interest expense, plus interest income and minus commercial depreciation. To compute the commercial depreciation, a straight-line depreciation method is applied, with the following rates: 0% for the land, 5% for the building, 10% for the machinery, 33% for the computers, 20% for the office equipment, 20% for the truck and 10% for business development expenses. Commercial profit amounts to 59.4 times income per capita.

The methodology for calculating the total tax rate is broadly consistent with the Total Tax Contribution framework developed by PwC and the calculation within this framework for taxes borne. But while the work undertaken by PwC is usually based on data received from the largest companies in the economy, *Doing Business* focuses on a case study for a standardized medium-size company.

Postfiling index

The postfiling index is based on four components—time to comply with VAT or GST refund, time to obtain VAT or GST refund, time to comply with corporate income tax audit and time to complete

a corporate income tax audit. If both VAT (or GST) and corporate income tax apply, the postfiling index is the simple average of the distance to frontier scores for each of the four components. If only VAT (or GST) or corporate income tax applies, the postfiling index is the simple average of the scores for only the two components pertaining to the applicable tax. If neither VAT (or GST) nor corporate income tax applies, the postfiling index is not included in the ranking of the ease of paying taxes.

The indicators are based on expanded case study assumptions.

Assumptions about the VAT refund process

- In June 2015, TaxpayerCo. makes a large capital purchase: one additional machine for manufacturing pots.
- The value of the machine is 65 times income per capita of the economy.
- Sales are equally spread per month (that is, 1,050 times income per capita divided by 12).
- Cost of goods sold are equally expensed per month (that is, 875 times income per capita divided by 12).
- The seller of the machinery is registered for VAT or general sales tax (GST).
- Excess input VAT incurred in June will be fully recovered after four consecutive months if the VAT or GST rate is the same for inputs, sales and the machine and the tax reporting period is every month.

^{*} Profit before all taxes borne.

Assumptions about the corporate income tax audit process

- An error in the calculation of the income tax liability (for example, use of incorrect tax depreciation rates, or incorrectly treating an expense as tax deductible) leads to an incorrect income tax return and consequently an underpayment of corporate income tax.
- TaxpayerCo. discovered the error and voluntarily notified the tax authority of the error in the corporate income tax return.
- The value of the underpaid income tax liability is 5% of the corporate income tax liability due.
- TaxpayerCo. submits the corrected information after the deadline for submitting the annual tax return, but within the tax assessment period.

Time to comply with VAT refund

Time is recorded in hours. The indicator has two parts:

- The process of claiming a VAT or GST refund. Time includes: time spent by TaxpayerCo. on gathering VAT information from internal sources, including time spent on any additional analysis of accounting information and calculating the VAT refund amount; time spent by TaxpayerCo. on preparing the VAT refund claim; time spent by TaxpayerCo. preparing any additional documents that are needed to substantiate the claim for the VAT refund; time spent making representation at the tax office if required and time spent by TaxpayerCo. completing any other mandatory activities or tasks associated with the VAT or GST refund. Input VAT will exceed Output VAT in June 2015 (table 12.14).
- The process of an audit if the case scenario is likely to trigger an audit. Time includes: time spent by TaxpayerCo. on gathering information and preparing any documentation (information such as receipts, financial statements, pay stubs) as required by the tax auditor; time spent by TaxpayerCo. in submitting the documents requested by the auditor.

A total estimate of zero hours is recorded if the process of claiming a VAT or GST refund is done automatically within the standard VAT or GST return without the need to complete any additional section or part of the return, no additional documents or tasks are required as a result of the input tax credit and the case scenario is unlikely to trigger an audit. It is assumed that in cases where taxpayers are required to submit a specific form for a VAT refund request and additional documents these are submitted at the same time as the VAT return.

An estimate of half an hour is recorded for submission of documents requested during an audit in the case of an audit taking place if the submission is done electronically and takes a matter of minutes. An estimate of zero hours is recorded in the case of a field audit if documents are submitted in person and at the taxpayer's premises.

In Kosovo, for example, taxpayers spend 30 hours complying with the process of claiming a VAT refund. Taxpayers must submit a special form for a VAT refund request in addition to the standard VAT return. Taxpayers spend two hours gathering information from internal sources and accounting records and 1 hour to prepare the form. Taxpayers must also prepare and have available for review all purchase and sales invoices for the past three months, a business explanation of VAT overpayment for large purchases

or investments, bank statements, any missing tax declaration and a copy of fiscal and VAT certificates. Taxpayers spend four hours preparing these additional documents. Taxpayers must also appear in person at the tax office to explain the VAT refund claim and the reasons for the excess input VAT in the month of June. This takes three hours. Additionally, the claim for a VAT refund would trigger a full audit at the taxpayer's premises. Taxpayers spend 20 hours preparing the documents requested by the auditor including purchase and sales invoices, bills, bank transactions, records on accounting software, tax returns and contracts. Taxpayers submit the documents to the auditor in person at their premises (zero hours for submission).

Time to obtain VAT refund

Time is recorded in weeks. Time measures the total waiting time to receive a VAT or GST refund from the moment the request has been submitted. If the case scenario is likely to trigger an audit, time includes time spent by TaxpayerCo. interacting with the auditor from the moment an audit begins until there are no further interactions between TaxpayerCo. and the auditor (including the various rounds of interactions between TaxpayerCo. and the auditor) and the time spent waiting for the tax auditor to issue the final tax assessment from the moment TaxpayerCo. has submitted all relevant information and documents and there are no further interactions between TaxpayerCo. and the auditor.

TABLE 12.14 Computing the value of the VAT/GST input tax credit for Albania							
	VAT rate <i>R</i>	Output VAT R x Sales	Input VAT (R x A + R x B)				
Sales = ALL 37,398,864.84	20%	ALL 7,479,772.97					
Capital purchase (A) = ALL 27,782,013.88	20%		ALL 5,556,402.78				
Raw material expenses (B) = ALL 31,165,720.70	20%		ALL 6,233,144.14				
VAT refund $(R \times A + R \times B) - (R \times Sales)$			ALL 4,309,773.95				

Source: Doing Business database.

Time includes an average waiting time to submit the refund claim. The average waiting time to submit the refund claim is half a month if the VAT or GST refund claim is filed monthly. The average waiting time to submit the refund claim is one month if the VAT or GST refund claim is filed bimonthly. The average waiting time to submit the refund claim is one and a half months if the VAT or GST refund claim is filed quarterly. The average waiting time to submit the refund claim is three months if the VAT or GST refund claim is filed semi-annually. The average waiting time to submit the refund claim is six months if the VAT or GST refund claim is filed annually.

Time includes the mandatory carry forward time before a VAT refund in cash can be paid. The carry forward time is zero if there is no mandatory carry forward period.

In Albania, for example, it takes 27.7 weeks to receive a VAT refund. The request for a VAT refund triggers an audit by the tax authorities. Taxpayers spend 8.6 weeks interacting with the auditor and wait four weeks until the final assessment is issued. Taxpayers only receive the VAT refund after the audit is completed. In Albania the taxpayers must carry forward the VAT refund for three consecutive VAT accounting periods (three months in the case of Albania) before a refund in cash is requested. The three months (13 weeks) carry forward period is included in the total time to receive a VAT refund. The VAT return is filed monthly and thus 0.5 month (2.1 weeks) is included in the total time to receive a VAT refund.

If an economy does not have a VAT or GST, the economy will not be scored on the two indicators for a VAT or GST refund process—time to comply with VAT refund and time to obtain VAT refund. This is the case in Bahrain. If an economy has a VAT or GST and the purchase of a machine is not subject to VAT, the economy will not be scored on time to comply with VAT refund and time

to obtain VAT refund. This is the case in Sierra Leone. If an economy has a VAT or GST that was introduced in calendar year 2015 and there is not sufficient data to assess the refund process, the economy will not be scored on time to comply with VAT refund and time to obtain VAT refund. This is the case in Malaysia, which replaced sales tax with GST on April 1, 2015.

If an economy has a VAT or GST but the ability to claim a refund is restricted to specific categories of taxpayers that do not include the case study company, the economy is assigned a score of 0 on the distance to frontier score for time to comply with VAT refund and time to obtain VAT refund. In Bolivia, for example, only exporters are eligible to request a VAT refund. As a result, Bolivia receives a score of 0 on the distance to frontier score for time to comply with VAT refund and time to obtain VAT refund. If an economy has a VAT or GST and the case study company is eligible to claim a refund but cash refunds do not occur in practice, the economy is assigned a score of 0 on the distance to frontier score for time to comply with VAT refund and time to obtain VAT refund. This is the case in Central African Republic. If an economy has a VAT or GST but there is no refund mechanism in place, the economy is assigned a score of 0 on the distance to frontier score for time to comply with VAT refund and time to obtain VAT refund. This is the case in Grenada. If an economy has a VAT or GST but input tax on a capital purchase is a cost on the business, the economy is scored 0 on the distance to frontier score for time to comply with VAT refund and time to obtain VAT refund. This is the case in Myanmar. If an economy has a VAT or GST and legislation mandates that taxpayers carry forward the excess input tax for four months or more before a cash refund can be requested, the economy is scored 0 on the distance to frontier score for time to comply with VAT refund and time to obtain VAT refund. This is the case in Antigua and Barbuda.

Time to comply with corporate income tax audit

Time is recorded in hours. The indicator has two parts:

- The process of notifying the tax authorities of the error, amending the return and making additional payment. Time includes: time spent by TaxpayerCo. gathering information and preparing the documents required to notify the tax authorities; time spent by TaxpayerCo. in submitting the documents; and time spent by TaxpayerCo. in making the additional tax payment.
- The process of an audit if the case scenario is likely to trigger an audit. Time includes: time spent by TaxpayerCo. on gathering information and preparing any documentation (information such as receipts, financial statements, pay stubs) as required by the tax auditor; and time spent by TaxpayerCo. in submitting the documents requested by the auditor.

An estimate of half an hour is recorded for submission of documents or payment of the income tax liability due if the submission or payment is done electronically and takes several minutes. An estimate of zero hours is recorded in the case of a field audit if documents are submitted in person and at the taxpayer's premises.

In the Slovak Republic, for example, taxpayers would submit an amended corporate income tax return electronically. It takes taxpayers one hour to correct the error in the return, half an hour to submit the amended return online and half an hour to make the additional payment online. Amending a corporate income tax return per the case study scenario in the Slovak Republic would not trigger an audit. This brings the total compliance time to two hours.

Time to complete a corporate income tax audit

Time is recorded in weeks. Time includes the time spent by TaxpayerCo. interacting with the auditor from the moment an audit begins until there are no further interactions between TaxpayerCo. and the auditor (including the various rounds of interactions between TaxpayerCo. and the auditor). Time also includes the time spent waiting for the tax auditor to issue the final tax assessment—from the moment TaxpayerCo. has submitted all relevant information and documents and there are no further interactions between TaxpayerCo. and the auditor.

Time to complete a corporate income tax audit is recorded as zero if the case study scenario is unlikely to trigger an audit.

In Switzerland, for example, taxpayers are subject to a single issue audit conducted at the taxpayer's premises as a result of amending a corporate income tax return per the case study scenario. Taxpayers interact for a total of four days (0.6 weeks) with the auditor and wait for four weeks until the final assessment is issued by the auditor, resulting in a total of 4.6 weeks to complete a corporate income tax audit.

If an economy does not levy corporate income tax, the economy will not be scored on the two indicators: time to comply with corporate income tax audit and time to complete a corporate income tax audit. This is the case in Vanuatu.

REFORMS

The paying taxes indicator set tracks changes related to the different taxes and mandatory contributions that a mediumsize company must pay in a given year, the administrative burden of paying taxes and contributions and the administrative burden of complying with two postfiling processes (VAT refund, and tax audit) per calendar year. Depending on the impact on the data, certain changes are classified as reforms and listed in the summaries of Doing Business reforms in 2015/2016 section of the report in order to acknowledge the implementation of significant changes. Reforms are divided into two types: those that make it easier to do business and those changes that

make it more difficult to do business. The paying taxes indicator set uses one criterion to recognize a reform.

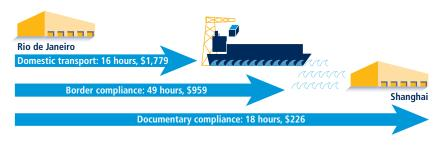
The aggregate gap on the overall distance to frontier of the indicator set is used to assess the impact of data changes. Any data update that leads to a change of 2 or more percentage points on the relative distance to frontier gap is classified as a reform (for more details on the relative gap, see the chapter on the distance to frontier and ease of doing business ranking). For example if the implementation of a new electronic system for filing or paying one of the three major taxes (corporate income tax, VAT or GST, labor taxes and mandatory contributions) reduces time and/or the number of payments in a way that the overall relative gap decreases by 2 percentage points or more, such change is classified as a reform. Alternatively, minor updates to tax rates or fixed charges or other smaller changes in the indicators that have an aggregate impact less than 2 percentage points on the relative gap are not classified as a reform, but their impact is still reflected on the most updated indicators for this indicator set.

The data details on paying taxes can be found for each economy at http://www.doingbusiness.org. This methodology was developed by Djankov and others (2010).

TRADING ACROSS BORDERS

Doing Business records the time and cost associated with the logistical process of exporting and importing goods. Doing Business measures the time and cost (excluding tariffs) associated with three sets of procedures—documentary compliance, border compliance and domestic transport—within the overall process of exporting or importing a shipment of goods. Figure 12.15, using the example of Brazil (as exporter) and China (as importer), shows the process of exporting a shipment from a warehouse in the origin economy to a warehouse in an overseas trading partner through a port. Figure 12.16, using the example of Kenya

FIGURE 12.15 What makes up the time and cost to export to an overseas trading partner?



Source: Doing Business database.

FIGURE 12.16 What makes up the time and cost to export to a regional trading partner?



Source: Doing Business database.

(as exporter) and Uganda (as importer), shows the process of exporting a shipment from a warehouse in the origin economy to a warehouse in a regional trading partner through a land border. The ranking of economies on the ease of trading across borders is determined by sorting their distance to frontier scores for trading across borders. These scores are the simple average of the distance to frontier scores for the time and cost for documentary compliance and border compliance to export and import (figure 12.17).

Although *Doing Business* collects and publishes data on the time and cost for domestic transport, it does not use these data in calculating the distance to frontier score for trading across borders or the ranking on the ease of trading across borders. The main reason for this is that the time and cost for domestic transport are affected by many external factors—such as the geography and topography of the transit territory, road capacity and general infrastructure, proximity to the nearest port or border, and the location of warehouses where the traded goods are stored—and so are

FIGURE 12.17 Trading across borders: time and cost to export and import

Rankings are based on distance to frontier scores for eight indicators

Time for documentary compliance and border compliance when exporting the product of comparative advantage Cost for documentary compliance and border compliance when exporting the product of comparative advantage



compliance and border compliance when importing auto parts Cost for documentary compliance and border compliance when importing auto parts

Note: The time and cost for domestic transport and the number of documents to export and import are measured but do not count for the rankings.

not directly influenced by an economy's trade policies and reforms.

The data on trading across borders are gathered through a questionnaire administered to local freight forwarders, customs brokers, port authorities and traders. Questionnaire responses are verified through several rounds of follow-up communication with respondents as well as by contacting third parties and consulting public sources. The questionnaire data are confirmed through teleconference calls or on-site visits in most economies.

If an economy has no formal, large-scale, private sector cross-border trade taking place as a result of government restrictions, armed conflict or a natural disaster, it is considered a "no practice" economy. A "no practice" economy receives a distance to frontier score of 0 for all the trading across borders indicators.

Assumptions of the case study

To make the data comparable across economies, several assumptions are made about the traded goods and the transactions:

- For each of the 190 economies covered by *Doing Business*, it is assumed that a shipment travels from a warehouse in the largest business city of the exporting economy to a warehouse in the largest business city of the importing economy. For 11 economies the data are also collected, under the same case study assumptions, for the second largest business city (table 12A.1).
- The import and export case studies assume different traded products. It is assumed that each economy imports a standardized shipment of 15 metric tons of containerized auto parts (HS 8708) from its natural import partner—the economy from which it imports the largest value (price times quantity) of auto parts. It is assumed that each economy exports the product of its comparative advantage (defined by the largest export value) to its natural export partner—the economy that is the largest purchaser of this product. Precious metal and

- gems, mineral fuels, oil products, live animals, residues and waste of foods and products as well as pharmaceuticals are excluded from the list of possible export products, however, and in these cases the second largest product category is considered as needed.¹⁴
- A shipment is a unit of trade. Export shipments do not necessarily need to be containerized, while import shipments of auto parts are assumed to be containerized.
- If government fees are determined by the value of the shipment, the value is assumed to be \$50,000.
- The product is new, not secondhand or used merchandise.
- The exporting/importing firm hires and pays for a freight forwarder or customs broker (or both) and pays for all costs related to international shipping, domestic transport, clearance and mandatory inspections by customs and other government agencies, port or border handling, documentary compliance fees and the like.
- The mode of transport is the one most widely used for the chosen export or import product and the trading partner, as is the seaport or land border crossing.
- All electronic submissions of information requested by any government agency in connection with the shipment are considered to be documents obtained, prepared and submitted during the export or import process.
- A port or border is defined as a place (seaport or land border crossing) where merchandise can enter or leave an economy.
- Government agencies considered relevant are agencies such as customs, port authorities, road police, border guards, standardization agencies, ministries or departments of agriculture or industry, national security agencies, central banks and any other government authorities.

Time

Time is measured in hours, and 1 day is 24 hours (for example, 22 days are recorded

as 22 × 24 = 528 hours). If customs clearance takes 7.5 hours, the data are recorded as is. Alternatively, suppose that documents are submitted to a customs agency at 8:00 a.m., are processed overnight and can be picked up at 8:00 a.m. the next day. In this case the time for customs clearance would be recorded as 24 hours because the actual procedure took 24 hours.

Cost

Insurance cost and informal payments for which no receipt is issued are excluded from the costs recorded. Costs are reported in U.S. dollars. Contributors are asked to convert local currency into U.S. dollars based on the exchange rate prevailing on the day they answer the questionnaire. Contributors are private sector experts in international trade logistics and are informed about exchange rates and their movements.

Documentary compliance

Documentary compliance captures the time and cost associated with compliance with the documentary requirements of all government agencies of the origin economy, the destination economy and any transit economies (table 12.15). The aim is to measure the total burden of preparing the bundle of documents that will enable completion of the international trade for the product and partner pair assumed in the case study. As a shipment moves from Mumbai to New York City, for example, the freight forwarder must prepare and submit documents to the customs agency in India, to the port authorities in Mumbai and to the customs agency in New York City.

The time and cost for documentary compliance include the time and cost for obtaining documents (such as time spent to get the document issued and stamped); preparing documents (such as time spent gathering information to complete the customs declaration or certificate of origin); processing documents (such as time spent waiting for the

TABLE 12.15 What do the indicators on the time and cost to export and import cover?

Documentary compliance

Obtaining, preparing and submitting documents during transport, clearance, inspections and port or border handling in origin economy

Obtaining, preparing and submitting documents required by destination economy and any transit economies

Covers all documents required by law and in practice, including electronic submissions of information as well as non-shipment-specific documents necessary to complete the trade

Border compliance

Customs clearance and inspections by customs

Inspections by other agencies (if applied to more than 10% of shipments)

Port or border handling at most widely used port or border of economy

Domestic transport

Loading and unloading of shipment at warehouse, dry port or border

Transport by most widely used mode between warehouse and terminal or dry port

Transport by most widely used mode between terminal or dry port and most widely used border or port

Traffic delays and road police checks while shipment is en route

relevant authority to issue a phytosanitary certificate); presenting documents (such as time spent showing a port terminal receipt to port authorities); and submitting documents (such as time spent submitting a customs declaration to the customs agency in person or electronically).

All electronic or paper submissions of information requested by any government agency in connection with the shipment are considered to be documents obtained, prepared and submitted during the export or import process. All documents prepared by the freight forwarder or customs broker for the product and partner pair assumed in the case study are included regardless of whether they are required by law or in practice. Any documents prepared and submitted so as to get access to preferential treatment—for example, a certificate of origin—are included in the calculation of the time and cost for documentary compliance. Any documents prepared and submitted because of a perception that they ease the passage of the shipment are also included (for example, freight forwarders may prepare a packing list because in their experience this reduces the probability of physical or other intrusive inspections).

In addition, any documents that are mandatory for exporting or importing are included in the calculation of time and cost. Documents that need to be obtained only once are not counted, however. And *Doing Business* does not include documents needed to produce and sell in the domestic market—such as certificates of third-party safety standards testing that may be required to sell toys domestically—unless a government agency needs to see these documents during the export process.

Border compliance

Border compliance captures the time and cost associated with compliance with the economy's customs regulations and with regulations relating to other inspections that are mandatory in order for the shipment to cross the economy's border, as well as the time and cost for handling that takes place at its port or border. The time and cost for this segment include time and cost for customs clearance and inspection procedures conducted by other government agencies. For example, the time and cost for conducting a phytosanitary inspection would be included here.

The computation of border compliance time and cost depends on where the

border compliance procedures take place, who requires and conducts the procedures and what is the probability that inspections will be conducted. If all customs clearance and other inspections take place at the port or border, the time estimate for border compliance takes this simultaneity into account. It is entirely possible that the border compliance time and cost could be negligible or zero, as in the case of trade between members of the European Union or other customs unions.

If some or all customs or other inspections take place at other locations, the time and cost for these procedures are added to the time and cost for those that take place at the port or border. In Kazakhstan, for example, all customs clearance and inspections take place at a customs post in Almaty that is not at the land border between Kazakhstan and China. In this case border compliance time is the sum of the time spent at the terminal in Almaty and the handling time at the border.

Doing Business asks contributors to estimate the time and cost for clearance and inspections by customs agencies defined as documentary and physical inspections for the purpose of calculating duties by verifying product classification, confirming quantity, determining origin and checking the veracity of other information on the customs declaration. (This category includes all inspections aimed at preventing smuggling.) These are clearance and inspection procedures that take place in the majority of cases and thus are considered the "standard" case. The time and cost estimates capture the efficiency of the customs agency of the economy.

Doing Business also asks contributors to estimate the total time and cost for clearance and inspections by customs and all other government agencies for the specified product. These estimates account for inspections related to health, safety, phytosanitary standards, conformity and

the like, and thus capture the efficiency of agencies that require and conduct these additional inspections.

If inspections by agencies other than customs are conducted in 20% or fewer cases, the border compliance time and cost measures take into account only clearance and inspections by customs (the standard case). If inspections by other agencies take place in more than 20% of cases, the time and cost measures account for clearance and inspections by all agencies. Different types of inspections may take place with different probabilities—for example, scanning may take place in 100% of cases while physical inspection occurs in 5% of cases. In situations like this, Doing Business would count the time only for scanning because it happens in more than 20% of cases while physical inspection does not. The border compliance time and cost for an economy do not include the time and cost for compliance with the regulations of any other economy.

Domestic transport

Domestic transport captures the time and cost associated with transporting the shipment from a warehouse in the largest business city of the economy to the most widely used seaport, airport or land border of the economy. For 11 economies the data are also collected for the second largest business city (table 12A.1). This set of procedures captures the time for (and cost of) the actual transport; any traffic delays and road police checks; as well as time spent on loading or unloading at the warehouse or border. For a coastal economy with an overseas trading partner, domestic transport captures the time and cost from the loading of the shipment at the warehouse until the shipment reaches the economy's port (figure 12.15). For an economy trading through a land border, domestic transport captures the time and cost from the loading of the shipment at the warehouse until the shipment reaches the economy's land border (figure 12.16).

The time and cost estimates are based on the most widely used mode of transport (truck, train, riverboat) and the most widely used route (road, border posts) as reported by contributors. In the overwhelming majority of cases all contributors in an economy agree on the mode and route. In the few remaining cases Doing Business consulted additional contributors to get a sense of why there was disagreement. In these cases time and cost estimates are based on the mode and route chosen by the majority of contributors. For the 11 economies for which data are collected for both the largest and the second largest business city, Doing Business allows the most widely used route and the most widely used mode of transport to be different for the two cities. For example, shipments from Delhi are transported by train to Mundra port for export, while shipments from Mumbai travel by truck to Nhava Sheva port to be exported.

In the export case study, as noted, Doing Business does not assume a containerized shipment, and time and cost estimates may be based on the transport of 15 tons of noncontainerized products. In the import case study auto parts are assumed to be containerized. In the cases where cargo is containerized, the time and cost for transport and other procedures are based on a shipment consisting of homogeneous cargo belonging to a single Harmonized System (HS) classification code. This assumption is particularly important for inspections, because shipments of homogeneous products are often subject to fewer and shorter inspections than shipments of products belonging to various HS codes.

In some cases the shipment travels from the warehouse to a customs post or terminal for clearance or inspections and then travels onward to the port or border. In these cases the domestic transport time is the sum of the time for both transport segments. The time and cost for clearance or inspections

are included in the measures for border compliance, however, not in those for domestic transport.

REFORMS

The trading across borders indicator set records the time and cost associated with the logistical process of exporting and importing goods every year. Depending on the impact on the data, certain changes are classified as reforms and listed in the summaries of *Doing Business* reforms in 2015/16 section of the report in order to acknowledge the implementation of significant changes. Reforms are divided into two types: those that make it easier to do business and those that make it more difficult to do business. The trading across borders indicator uses a standard criterion to recognize a reform.

The aggregate gap on the overall distance to frontier of the indicator set is used to assess the impact of data changes. Any data update that leads to a change of 2 or more percentage points on the relative distance to frontier gap is classified as a reform (for more details on the relative gap, see the chapter on the distance to frontier and ease of doing business ranking). For example if the implementation of a single window system reduces time or cost in a way that the overall relative gap decreases by 2 percentage points or more, such change is classified as a reform. Minor shipping fee updates or other small changes on the indicators that have an aggregate impact of less than 2 percentage points on the relative gap are not classified as a reform, yet, but their impact is still reflected on the most updated indicators for this indicator set.

The data details on trading across borders can be found for each economy at http://www.doingbusiness.org.

ENFORCING CONTRACTS

Doing Business measures the time and cost for resolving a commercial dispute through a local first-instance court (table

12.16) and the quality of judicial processes index, evaluating whether each economy has adopted a series of good practices that promote quality and efficiency in the court system. The data are collected through study of the codes of civil procedure and other court regulations as well as questionnaires completed by local litigation lawyers and judges. The ranking of economies on the ease of enforcing contracts is determined by sorting their distance to frontier scores for enforcing contracts. These scores are the simple average of the distance to frontier scores for each of the component indicators (figure 12.18).

EFFICIENCY OF RESOLVING A COMMERCIAL DISPUTE

The data on time and cost are built by following the step-by-step evolution of a commercial sale dispute (figure 12.19). The data are collected for a specific court for each city covered, under the assumptions about the case described below. The court is the one with jurisdiction over disputes worth 200% of income per capita or \$5,000, whichever is greater. The name of the relevant court in each economy is published on the Doing Business website at http://www. doingbusiness.org/data/exploretopics/ enforcing-contracts. For the 11 economies for which the data are also collected for the second largest business city, the name of the relevant court in that city is given as well.

Assumptions about the case

- The value of the claim is equal to 200% of the economy's income per capita or \$5,000, whichever is greater.
- The dispute concerns a lawful transaction between two businesses (Seller and Buyer), both located in the economy's largest business city. For 11 economies the data are also collected for the second largest business city (table 12A.1). Pursuant to a contract between the businesses, Seller sells some custom-made furniture to Buyer worth 200% of the economy's income per capita or \$5,000, whichever is greater. After Seller delivers the goods

TABLE 12.16 What do the indicators on the efficiency of resolving a commercial dispute measure?

Time required to enforce a contract through the courts (calendar days)

Time to file and serve the case

Time for trial and to obtain the judgment

Time to enforce the judgment

Cost required to enforce a contract through the courts (% of claim)

Average attorney fees

Court costs

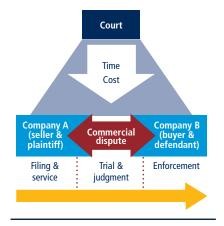
Enforcement costs

FIGURE 12.18 Enforcing contracts: efficiency and quality of commercial dispute resolution

Rankings are based on distance to frontier scores for three indicators



FIGURE 12.19 What are the time and cost to resolve a commercial dispute through a local first-instance court?



to Buyer, Buyer refuses to pay the contract price, alleging that the goods are not of adequate quality. Because they were custom-made, Seller is unable to sell them to anyone else.

- Seller (the plaintiff) sues Buyer (the defendant) to recover the amount under the sales agreement. The dispute is brought before the court located in the economy's largest business city with jurisdiction over commercial cases worth 200% of income per capita or \$5,000, whichever is greater. As noted, for 11 economies the data are also collected for the second largest business city.
- At the outset of the dispute, Seller decides to attach Buyer's movable assets (for example, office equipment and vehicles) because Seller fears that Buyer may hide its assets or otherwise become insolvent.
- The claim is disputed on the merits because of Buyer's allegation that the quality of the goods was not adequate. Because the court cannot decide the case on the basis of documentary evidence or legal title alone, an expert opinion is given on the quality of the goods. If it is standard practice in the economy for each party to call its own expert witness, the parties each call one expert witness. If it is standard practice for the judge to appoint an independent expert, the judge does so. In this case the judge does not allow opposing expert testimony.
- Following the expert opinion, the judge decides that the goods delivered by Seller were of adequate quality and that Buyer must pay the contract price. The judge thus renders a final judgment that is 100% in favor of Seller.
- Buyer does not appeal the judgment.
 Seller decides to start enforcing the judgment as soon as the time allocated by law for appeal lapses.
- Seller takes all required steps for prompt enforcement of the judgment. The money is successfully collected through a public sale of Buyer's

movable assets (for example, office equipment and vehicles).

Time

Time is recorded in calendar days, counted from the moment the plaintiff decides to file the lawsuit in court until payment. This includes both the days when actions take place and the waiting periods in between. The average duration of three different stages of dispute resolution is recorded: the completion of service of process (time to file and serve the case), the issuance of judgment (time for trial and to obtain the judgment) and the recovery of the claim value through a public sale (time for enforcement of the judgment).

Cost

Cost is recorded as a percentage of the claim value, assumed to be equivalent to 200% of income per capita or \$5,000, whichever is greater. Three types of costs are recorded: court costs, enforcement costs and average attorney fees.

Court costs include all costs that Seller (plaintiff) must advance to the court, regardless of the final cost borne by Seller. Court costs include the fees that must be paid to obtain an expert opinion. Enforcement costs are all costs that Seller (plaintiff) must advance to enforce the judgment through a public sale of Buyer's movable assets, regardless of the final cost borne by Seller. Average attorney fees are the fees that Seller (plaintiff) must advance to a local attorney to represent Seller in the standardized case, regardless of final reimbursement. Bribes are not taken into account.

QUALITY OF JUDICIAL PROCESSES

The quality of judicial processes index measures whether each economy has adopted a series of good practices in its court system in four areas: court structure and proceedings, case management, court automation and alternative dispute resolution (table 12.17).

Court structure and proceedings index

The court structure and proceedings index has five components:

- Whether a specialized commercial court or a section dedicated solely to hearing commercial cases is in place.
 A score of 1.5 is assigned if yes; 0 if no.
- Whether a small claims court or a fasttrack procedure for small claims is in place. A score of 1 is assigned if such a court or procedure is in place, it is applicable to all civil cases and the law sets a cap on the value of cases that can be handled through this court or procedure. If small claims are handled by a stand-alone court, the point is assigned only if this court applies a simplified procedure. An additional score of 0.5 is assigned if parties can represent themselves before this court or during this procedure. If no small claims court or simplified procedure is in place, a score of 0 is assigned.
- Whether plaintiffs can obtain pretrial attachment of the defendant's movable assets if they fear the assets may be moved out of the jurisdiction or otherwise dissipated. A score of 1 is assigned if yes; 0 if no.
- Whether cases are assigned randomly and automatically to judges throughout the competent court. A score of 1 is assigned if the assignment of cases is random and automated; 0.5 if it is random but not automated; 0 if it is neither random nor automated.
- Whether a woman's testimony carries the same evidentiary weight in court as a man's. A score of -1 is assigned if the law differentiates between the evidentiary value of a woman's testimony and that of a man; 0 if it does not.

The index ranges from 0 to 5, with higher values indicating a more sophisticated and streamlined court structure. In Bosnia and Herzegovina, for example, a specialized commercial court is in place (a score of 1.5), and small claims can be resolved through a dedicated court in which self-representation is allowed (a score of 1.5). Plaintiffs can obtain pretrial attachment

of the defendant's movable assets if they fear dissipation during trial (a score of 1). Cases are assigned randomly through an electronic case management system (a score of 1). A woman's testimony carries the same evidentiary weight in court as a man's (a score of 0). Adding these numbers gives Bosnia and Herzegovina a score of 5 on the court structure and proceedings index.

Case management index

The case management index has six components:

- Whether any of the applicable laws or regulations on civil procedure contain time standards for at least three of the following key court events: (i) service of process; (ii) first hearing; (iii) filing of the statement of defense; (iv) completion of the evidence period; (v) filing of testimony by expert; and (vi) submission of the final judgment. A score of 1 is assigned if such time standards are available and respected in more than 50% of cases; 0.5 if they are available but not respected in more than 50% of cases; 0 if there are time standards for less than three of these key court events or for none.
- Whether there are any laws regulating the maximum number of adjournments or continuances that can be granted, whether adjournments are limited by law to unforeseen and exceptional circumstances and whether these rules are respected in more than 50% of cases. A score of 1 is assigned if all three conditions are met; 0.5 if only two of the three conditions are met; 0 if only one of the conditions is met or if none are.
- Whether there are any performance measurement reports that can be generated about the competent court to monitor the court's performance, to track the progress of cases through the court and to ensure compliance with established time standards. A score of 1 is assigned if at least two of the following four reports are made publicly available: (i) time to

TABLE 12.17 What do the indicators on the quality of judicial processes measure?

Court structure and proceedings index (0-5)

Availability of specialized commercial court, division or section

Availability of small claims court and/or simplified procedure for small claims

Availability of pretrial attachment

Criteria used to assign cases to judges

Evidentiary weight of woman's testimony

Case management index (0-6)

Regulations setting time standards for key court events

Regulations on adjournments and continuances

Availability of performance measurement mechanisms

Availability of pretrial conference

Availability of electronic case management system for judges

Availability of electronic case management system for lawyers

Court automation index (0-4)

Ability to file initial complaint electronically

Ability to serve initial complaint electronically

Ability to pay court fees electronically

Publication of judgments

Alternative dispute resolution index (0-3)

Arbitration

Voluntary mediation and/or conciliation

Quality of judicial processes index (0-18)

Sum of the court structure and proceedings, case management, court automation and alternative dispute resolution indices

- disposition report; (ii) clearance rate report; (iii) age of pending cases report; and (iv) single case progress report. A score of 0 is assigned if only one of these reports is available or if none are.
- Whether a pretrial conference is among the case management techniques used before the competent court and at least three of the following issues are discussed during the pretrial conference: (i) scheduling (including the time frame for filing motions and other documents with the court); (ii) case complexity and projected length of trial; (iii) possibility of settlement or alternative dispute resolution; (iv) exchange of witness lists; (v) evidence; (vi) jurisdiction and other procedural issues; and (vii) narrowing down of contentious issues. A score of 1 is assigned if a pretrial conference in which at least
- three of these events are discussed is held within the competent court; 0 if not.
- Whether judges within the competent court can use an electronic case management system for at least four of the following purposes: (i) to access laws, regulations and case law; (ii) to automatically generate a hearing schedule for all cases on their docket; (iii) to send notifications (for example, e-mails) to lawyers; (iv) to track the status of a case on their docket; (v) to view and manage case documents (briefs, motions); (vi) to assist in writing judgments; (vii) to semiautomatically generate court orders; and (viii) to view court orders and judgments in a particular case. A score of 1 is assigned if an electronic case management system is available that judges can use for at least four of these purposes; O if not.

■ Whether lawyers can use an electronic case management system for at least four of the following purposes: (i) to access laws, regulations and case law; (ii) to access forms to be submitted to the court; (iii) to receive notifications (for example, e-mails); (iv) to track the status of a case; (v) to view and manage case documents (briefs, motions); (vi) to file briefs and documents with the court; and (vii) to view court orders and decisions in a particular case. A score of 1 is assigned if an electronic case management system is available that lawyers can use for at least four of these purposes; 0 if not.

The index ranges from 0 to 6, with higher values indicating a more qualitative and efficient case management system. In Croatia, for example, time standards for at least three key court events are established in applicable civil procedure instruments and are respected in more than 50% of cases (a score of 1). The law stipulates that adjournments can be granted only for unforeseen and exceptional circumstances and this rule is respected in more than 50% of cases (a score of 0.5). A time to disposition report and a clearance rate report can be generated about the competent court (a score of 1). A pretrial conference is among the case management techniques used before the Zagreb Commercial Court (a score of 1). An electronic case management system satisfying the criteria outlined above is available to judges (a score of 1) and to lawyers (a score of 1). Adding these numbers gives Croatia a score of 5.5 on the case management index, the highest score attained by any economy on this index.

Court automation index

The court automation index has four components:

 Whether the initial complaint can be filed electronically through a dedicated platform (not e-mail or fax) within the relevant court. A score of 1 is assigned if yes; 0 if no.

- Whether the initial complaint can be served on the defendant electronically, through a dedicated system or by e-mail, fax or SMS (short message service). A score of 1 is assigned if yes; 0 if no.
- Whether court fees can be paid electronically, either through a dedicated platform or through online banking. A score of 1 is assigned if yes; 0 if no.
- Whether judgments rendered by local courts are made available to the general public through publication in official gazettes, in newspapers or on the internet. A score of 1 is assigned if judgments rendered in commercial cases at all levels are made available to the general public; 0.5 if only judgments rendered at the appeal and supreme court level are made available to the general public; 0 in all other instances.

The index ranges from 0 to 4, with higher values indicating a more automated, efficient and transparent court system. In Korea, for example, the initial summons can be filed online (a score of 1), it can be served on the defendant electronically (a score of 1), and court fees can be paid electronically as well (a score of 1). In addition, judgments in commercial cases at all levels are made publicly available through the internet (a score of 1). Adding these numbers gives Korea a score of 4 on the court automation index.

Alternative dispute resolution index

The alternative dispute resolution index has six components:

- Whether domestic commercial arbitration is governed by a consolidated law or consolidated chapter or section of the applicable code of civil procedure encompassing substantially all its aspects. A score of 0.5 is assigned if yes; 0 if no.
- Whether commercial disputes of all kinds—aside from those dealing with public order, public policy, bankruptcy, consumer rights, employment issues

- or intellectual property—can be submitted to arbitration. A score of 0.5 is assigned if yes; 0 if no.
- Whether valid arbitration clauses or agreements are enforced by local courts in more than 50% of cases. A score of 0.5 is assigned if yes; 0 if no.
- Whether voluntary mediation, conciliation or both are a recognized way
 of resolving commercial disputes.
 A score of 0.5 is assigned if yes;
 0 if no
- Whether voluntary mediation, conciliation or both are governed by a consolidated law or consolidated chapter or section of the applicable code of civil procedure encompassing substantially all their aspects. A score of 0.5 is assigned if yes; 0 if no.
- Whether there are any financial incentives for parties to attempt mediation or conciliation (for example, if mediation or conciliation is successful, a refund of court filing fees, an income tax credit or the like). A score of 0.5 is assigned if yes; 0 if no.

The index ranges from 0 to 3, with higher values associated with greater availability of alternative dispute resolution mechanisms. In Israel, for example, arbitration is regulated through a dedicated statute (a score of 0.5), all relevant commercial disputes can be submitted to arbitration (a score of 0.5), and valid arbitration clauses are usually enforced by the courts (a score of 0.5). Voluntary mediation is a recognized way of resolving commercial disputes (a score of 0.5), it is regulated through a dedicated statute (a score of 0.5), and part of the filing fees is reimbursed if the process is successful (a score of 0.5). Adding these numbers gives Israel a score of 3 on the alternative dispute resolution index.

Quality of judicial processes index

The quality of judicial processes index is the sum of the scores on the court structure and proceedings, case management, court automation and alternative dispute resolution indices. The index ranges from 0 to 18, with higher values

indicating better and more efficient judicial processes.

REFORMS

The enforcing contracts indicator set tracks changes related to the efficiency and quality of commercial dispute resolution systems every year. Depending on the impact on the data, certain changes are classified as reforms and listed in the summaries of *Doing Business* reforms in 2015/2016 section of the report in order to acknowledge the implementation of significant changes. Reforms are divided into two types: those that make it easier to do business and those changes that make it more difficult to do business. The enforcing contracts indicator set uses three criteria to recognize a reform.

First, all changes in laws and regulations that have any impact on the economy's score on the quality of judicial processes index are classified as reforms. Examples of reforms impacting the quality of judicial processes index include measures to introduce electronic filing of the initial complaint, the creation of a commercial court or division, or the introduction of dedicated systems to resolve small claims. Changes affecting the quality of judicial processes index can be different in magnitude and scope and still be considered a reform. For example, implementing a new electronic case management system for the use of judges and lawyers represents a reform with a 2-point increase in the index, while introducing incentives for the parties to use mediation represents a reform with a 0.5-point increase in the index.

Second, changes that have an impact on the time and cost to resolve a dispute may also be classified as reforms depending on the magnitude of the changes. According to the enforcing contracts methodology, any updates in legislation leading to a change of 2 or more percentage points on the relative distance to frontier gap (for more details, see the chapter on the distance to frontier and ease of doing business ranking) of the

time and cost indicators is classified as a reform. Changes with lower impact are not classified as reforms but they are still reflected on the most updated indicators.

Third, occasionally the enforcing contracts indicator set will acknowledge legislative changes with no current impact on the data as reforms. This option is typically reserved to legislative changes of exceptional magnitude such as sizeable revisions of the applicable civil procedure laws.

The data details on enforcing contracts can be found for each economy at http://www.doingbusiness.org. This methodology was initially developed by Djankov and others (2003) and is adopted here with several changes. The quality of judicial processes index was introduced in Doing Business 2016. The good practices tested in this index were developed on the basis of internationally recognized good practices promoting judicial efficiency.

RESOLVING INSOLVENCY

Doing Business studies the time, cost and outcome of insolvency proceedings involving domestic entities as well as the strength of the legal framework applicable to judicial liquidation and reorganization proceedings. The data for the resolving insolvency indicators are derived from questionnaire responses by local insolvency practitioners and verified through a study of laws and regulations as well as public information on insolvency systems. The ranking of economies on the ease of resolving insolvency is determined by sorting their distance to frontier scores for resolving insolvency. These scores are the simple average of the distance to frontier scores for the recovery rate and the strength of insolvency framework index (figure 12.20).

RECOVERY OF DEBT IN INSOLVENCY

The recovery rate is calculated based on the time, cost and outcome of insolvency

proceedings in each economy. To make the data on the time, cost and outcome of insolvency proceedings comparable across economies, several assumptions about the business and the case are used.

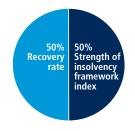
Assumptions about the business

The business:

- Is a limited liability company.
- Operates in the economy's largest business city. For 11 economies the data are also collected for the second largest business city (table 12A.1).
- Is 100% domestically owned, with the founder, who is also chairman of the supervisory board, owning 51% (no other shareholder holds more than 5% of shares).
- Has downtown real estate, where it runs a hotel, as its major asset.
- Has a professional general manager.
- Has 201 employees and 50 suppliers, each of which is owed money for the last delivery.
- Has a 10-year loan agreement with a domestic bank secured by a mortgage over the hotel's real estate property. A universal business charge (an enterprise charge) is also assumed in economies where such collateral is recognized. If the laws of the economy do not specifically provide for an enterprise charge but contracts commonly use some other provision to that effect, this provision is specified in the loan agreement.

FIGURE 12.20 Resolving insolvency: recovery rate and strength of insolvency framework

Rankings are based on distance to frontier scores for two indicators



- Has observed the payment schedule and all other conditions of the loan up to now.
- Has a market value, operating as a going concern, of 100 times income per capita or \$200,000, whichever is greater. The market value of the company's assets, if sold piecemeal, is 70% of the market value of the business.

Assumptions about the case

The business is experiencing liquidity problems. The company's loss in 2015 reduced its net worth to a negative figure. It is January 1, 2016. There is no cash to pay the bank interest or principal in full, due the next day, January 2. The business will therefore default on its loan. Management believes that losses will be incurred in 2016 and 2017 as well. But it expects 2016 cash flow to cover all operating expenses, including supplier payments, salaries, maintenance costs and taxes, though not principal or interest payments to the bank.

The amount outstanding under the loan agreement is exactly equal to the market value of the hotel business and represents 74% of the company's total debt. The other 26% of its debt is held by unsecured creditors (suppliers, employees, tax authorities).

The company has too many creditors to negotiate an informal out-of-court work-out. The following options are available: a judicial procedure aimed at the rehabilitation or reorganization of the company to permit its continued operation; a judicial procedure aimed at the liquidation or winding-up of the company; or a judicial debt enforcement procedure (foreclosure or receivership) against the company.

Assumptions about the parties

The bank wants to recover as much as possible of its loan, as quickly and cheaply as possible. The unsecured creditors will do everything permitted under the applicable laws to avoid a piecemeal sale of the assets. The majority shareholder wants to keep the company operating and under his control. Management wants to keep

the company operating and preserve its employees' jobs. All the parties are local entities or citizens; no foreign parties are involved.

Time

Time for creditors to recover their credit is recorded in calendar years (table 12.18). The period of time measured by *Doing Business* is from the company's default until the payment of some or all of the money owed to the bank. Potential delay tactics by the parties, such as the filing of dilatory appeals or requests for extension, are taken into consideration.

Cost

The cost of the proceedings is recorded as a percentage of the value of the debtor's estate. The cost is calculated on the basis of questionnaire responses and includes court fees and government levies; fees of insolvency administrators, auctioneers, assessors and lawyers; and all other fees and costs.

Outcome

Recovery by creditors depends on whether the hotel business emerges from the proceedings as a going concern or the company's assets are sold piecemeal. If the business continues operating, 100% of the hotel value is preserved. If the assets are sold piecemeal, the maximum amount that can be recovered is 70% of the value of the hotel.

Recovery rate

The recovery rate is recorded as cents on the dollar recovered by secured creditors through judicial reorganization, liquidation or debt enforcement (foreclosure or

TABLE 12.18 What do the indicators on debt recovery in insolvency measure?

Time required to recover debt (years)

Measured in calendar years

Appeals and requests for extension are included

Cost required to recover debt (% of debtor's estate)

Measured as percentage of estate value

Court fees

Fees of insolvency administrators

Lawyers' fees

Assessors' and auctioneers' fees

Other related fees

Outcome

Whether the business continues operating as a going concern or whether its assets are sold piecemeal

Recovery rate for secured creditors (cents on the dollar)

Measures the cents on the dollar recovered by secured creditors

Present value of debt recovered

Official costs of the insolvency proceedings are deducted

Depreciation of furniture is taken into account

Outcome for the business (survival or not) affects the maximum value that can be recovered

receivership) proceedings (figure 12.21). The calculation takes into account the outcome: whether the business emerges from the proceedings as a going concern or the assets are sold piecemeal. Then the costs of the proceedings are deducted (1 cent for each percentage point of the value of the debtor's estate). Finally, the value lost as a result of the time the money remains tied up in insolvency proceedings is taken into account, including the loss of value due to depreciation

FIGURE 12.21 Recovery rate is a function of the time, cost and outcome of insolvency proceedings against a local company



of the hotel furniture. Consistent with international accounting practice, the annual depreciation rate for furniture is taken to be 20%. The furniture is assumed to account for a quarter of the total value of assets. The recovery rate is the present value of the remaining proceeds, based on end-2015 lending rates from the International Monetary Fund's *International Financial Statistics*, supplemented with data from central banks and the Economist Intelligence Unit.

If an economy had zero completed cases a year over the past five years involving a judicial reorganization, judicial liquidation or debt enforcement procedure (foreclosure or receivership), the economy receives a "no practice" mark on the time, cost and outcome indicators. This means that creditors are unlikely to recover their money through a formal legal process. The recovery rate for "no practice" economies is zero. In addition, a "no practice" economy receives a score of O on the strength of insolvency framework index even if its legal framework includes provisions related to insolvency proceedings (liquidation or reorganization).

STRENGTH OF INSOLVENCY FRAMEWORK

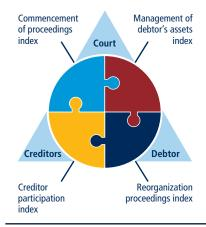
The strength of insolvency framework index is based on four other indices: commencement of proceedings index, management of debtor's assets index, reorganization proceedings index and creditor participation index (figure 12.22; table 12.19).

Commencement of proceedings index

The commencement of proceedings index has three components:

Whether debtors can initiate both liquidation and reorganization proceedings. A score of 1 is assigned if debtors can initiate both types of proceedings; 0.5 if they can initiate only one of these types (either liquidation or reorganization); 0 if they cannot initiate insolvency proceedings.

FIGURE 12.22 Strength of insolvency framework index measures the quality of insolvency laws that govern relations between debtors, creditors and the court



- Whether creditors can initiate both liquidation and reorganization proceedings. A score of 1 is assigned if creditors can initiate both types of proceedings; 0.5 if they can initiate only one of these types (either liquidation or reorganization); 0 if they cannot initiate insolvency proceedings.
- What standard is used for commencement of insolvency proceedings. A score of 1 is assigned if a liquidity test (the debtor is generally unable to pay its debts as they mature) is used; 0.5 if the balance sheet test (the liabilities of the debtor exceed its assets) is used; 1 if both the liquidity and balance sheet tests are available but only one is required to initiate insolvency proceedings; 0.5 if both tests are required; 0 if a different test is used.

The index ranges from 0 to 3, with higher values indicating greater access to insolvency proceedings. In Bulgaria, for example, debtors can initiate both liquidation and reorganization proceedings (a score of 1), but creditors can initiate only liquidation proceedings (a score of 0.5). Either the liquidity test or the balance sheet test can be used to commence insolvency proceedings (a score of 1). Adding these numbers gives Bulgaria a score of 2.5 on the commencement of proceedings index.

TABLE 12.19 What do the indicators on the strength of the insolvency framework measure?

Commencement of proceedings index (0-3)

Availability of liquidation and reorganization to debtors and creditors

Standards for commencement of insolvency proceedings

Management of debtor's assets index (0-6)

Continuation and rejection of contracts during insolvency

Avoidance of preferential and undervalued transactions

Post-commencement finance

Reorganization proceedings index (0-3)

Approval and content of reorganization plan

Creditor participation index (0-4)

Creditors' participation in and rights during liquidation and reorganization proceedings

Strength of insolvency framework index (0–16)

Sum of the commencement of proceedings, management of debtor's assets, reorganization proceedings and creditor participation indices

Management of debtor's assets index

The management of debtor's assets index has six components:

- Whether the debtor (or an insolvency representative on its behalf) can continue performing contracts essential to the debtor's survival. A score of 1 is assigned if yes; 0 if continuation of contracts is not possible or if the law contains no provisions on this subject.
- Whether the debtor (or an insolvency representative on its behalf) can reject overly burdensome contracts. A score of 1 is assigned if yes; 0 if rejection of contracts is not possible or if the law contains no provisions on this subject.
- Whether transactions entered into before commencement of insolvency proceedings that give preference to one or several creditors can be avoided after proceedings are initiated. A score of 1 is assigned if yes; 0 if avoidance of such transactions is not possible or if the law contains no provisions on this subject.
- Whether undervalued transactions entered into before commencement

- of insolvency proceedings can be avoided after proceedings are initiated. A score of 1 is assigned if yes; 0 if avoidance of such transactions is not possible or if the law contains no provisions on this subject.
- Whether the insolvency framework includes specific provisions that allow the debtor (or an insolvency representative on its behalf), after commencement of insolvency proceedings, to obtain financing necessary to function during the proceedings. A score of 1 is assigned if yes; 0 if obtaining post-commencement finance is not possible or if the law contains no provisions on this subject.
- Whether post-commencement finance receives priority over ordinary unsecured creditors during distribution of assets. A score of 1 is assigned if yes; 0.5 if post-commencement finance is granted superpriority over all creditors, secured and unsecured; 0 if no priority is granted to post-commencement finance or if the law contains no provisions on this subject.

The index ranges from 0 to 6, with higher values indicating more advantageous treatment of the debtor's assets from the perspective of the company's stakeholders. In Mozambique, for example, debtors can continue essential contracts (a score of 1) and reject burdensome ones (a score of 1) during insolvency proceedings. The insolvency framework allows avoidance of preferential transactions (a score of 1) and undervalued ones (a score of 1). But the insolvency framework contains no provisions allowing post-commencement finance (a score of 0) or granting priority to such finance (a score of 0). Adding these numbers gives Mozambique a score of 4 on the management of debtor's assets index.

Reorganization proceedings index

The reorganization proceedings index has three components:

 Whether the reorganization plan is voted on only by the creditors whose

- rights are modified or affected by the plan. A score of 1 is assigned if yes; 0.5 if all creditors vote on the plan, regardless of its impact on their interests; 0 if creditors do not vote on the plan or if reorganization is not available.
- Whether creditors entitled to vote on the plan are divided into classes, each class votes separately and the creditors within each class are treated equally. A score of 1 is assigned if the voting procedure has these three features; O if the voting procedure does not have these three features or if reorganization is not available.
- Whether the insolvency framework requires that dissenting creditors receive as much under the reorganization plan as they would have received in liquidation. A score of 1 is assigned if yes; 0 if no such provisions exist or if reorganization is not available.

The index ranges from 0 to 3, with higher values indicating greater compliance with internationally accepted practices. Nicaragua, for example, has no judicial reorganization proceedings and therefore receives a score of 0 on the reorganization proceedings index. In Estonia, another example, only creditors whose rights are affected by the reorganization plan are allowed to vote (a score of 1). The reorganization plan divides creditors into classes, each class votes separately and creditors within the same class are treated equally (a score of 1). But there are no provisions requiring that the return to dissenting creditors be equal to what they would have received in liquidation (a score of 0). Adding these numbers gives Estonia a score of 2 on the reorganization proceedings index.

Creditor participation index

The creditor participation index has four components:

- Whether creditors participate in the selection of an insolvency representative. A score of 1 is assigned if yes; 0 if no.
- Whether creditors are required to approve the sale of substantial assets

- of the debtor in the course of insolvency proceedings. A score of 1 is assigned if yes; 0 if no.
- Whether an individual creditor has the right to access financial information about the debtor during insolvency proceedings. A score of 1 is assigned if yes; 0 if no.
- Whether an individual creditor can object to a decision of the court or of the insolvency representative to approve or reject claims against the debtor brought by the creditor itself and by other creditors. A score of 1 is assigned if yes; 0 if no.

The index ranges from 0 to 4, with higher values indicating greater participation of creditors. In Iceland, for example, the court appoints the insolvency representative, without creditors' approval (a score of 0). The insolvency representative decides unilaterally on the sale of the debtor's assets (a score of 0). Any creditor can inspect the records kept by the insolvency representative (a score of 1). And any creditor is allowed to challenge a decision of the insolvency representative to approve all claims if this decision affects the creditor's rights (a score of 1). Adding these numbers gives Iceland a score of 2 on the creditor participation index.

Strength of insolvency framework index

The strength of insolvency framework index is the sum of the scores on the commencement of proceedings index, management of debtor's assets index, reorganization proceedings index and creditor participation index. The index ranges from 0 to 16, with higher values indicating insolvency legislation that is better designed for rehabilitating viable firms and liquidating nonviable ones.

REFORMS

The resolving insolvency indicator set tracks changes related to the efficiency and quality of insolvency framework every year. Depending on the impact on the data, certain changes are classified as reforms and listed in the summaries of *Doing Business* reforms in 2015/2016 section of the report in order to acknowledge the implementation of significant changes. Reforms are divided into two types: those that make it easier to do business and those changes that make it more difficult to do business. The resolving insolvency indicator set uses three criteria to recognize a reform.

First, all changes to laws and regulations that have any impact on the economy's score on the strength of insolvency framework index are classified as reforms. Examples of reforms impacting the strength of insolvency framework index include changes in the commencement standard for insolvency proceedings, the introduction of reorganization procedures for the first time and measures to regulate post-commencement credit and its priority. Changes affecting the strength of insolvency framework index can be different in magnitude and scope and still be considered a reform. For example implementing a post-commencement credit provision and designating it with certain priorities represents a reform with a potential 2 point increase in the index, while changing the commencement standard from the balance sheet test to the liquidity test represents a reform with a 0.5 points increase in the index.

Second, changes that have an impact on the time, cost or outcome of insolvency proceedings may also be classified as reforms depending on the magnitude of the changes. According to the resolving insolvency methodology any update in legislation leading to a change of 2 or more percentage points on the relative distance to frontier gap (for more details, see the chapter on the distance to frontier and ease of doing business ranking) of the time, cost and outcome indicators is classified as a reform. Changes with lower impact are not classified as reforms but their impact is still reflected on the most updated indicators.

Third, occasionally the resolving insolvency indicator set will acknowledge

legislative changes with no current impact on the data as reforms. This option is typically reserved to legislative changes of exceptional magnitude such as sizeable revisions of corporate insolvency laws.

This methodology was developed by Djankov, Hart and others (2008) and is adopted here with several changes. The strength of insolvency framework index was introduced in Doing Business 2015. The good practices tested in this index were developed on the basis of the World Bank's Principles for Effective Insolvency and Creditor/Debtor Regimes (World Bank 2011) and the United Nations Commission on International Trade Law's Legislative Guide on Insolvency Law (UNCITRAL 2004a)

LABOR MARKET REGULATION

Doing Business studies the flexibility of regulation of employment, specifically as it relates to the areas of hiring, working hours and redundancy. Doing Business also measures several aspects of job quality such as the availability of maternity leave, paid sick leave and the equal treatment of men and women at the workplace (figure 12.23).

Doing Business 2017 presents the data for the labor market regulation indicators in an annex. The report does not present rankings of economies on these indicators or include this indicator set in the aggregate distance to frontier score or ranking on the ease of doing business. Detailed data collected on labor market regulation are available on the Doing Business website (http://www.doingbusiness.org). The data on labor market regulation are based on a detailed questionnaire on employment regulations that is completed by local lawyers and public officials. Employment laws and regulations as well as secondary sources are reviewed to ensure accuracy.

To make the data comparable across economies, several assumptions about the worker and the business are used.

Assumptions about the worker

The worker:

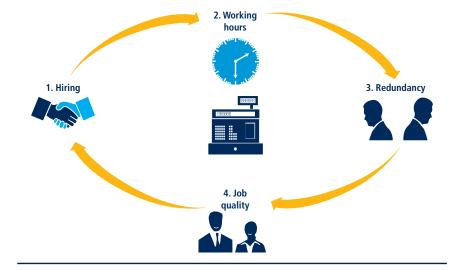
- Is a cashier in a supermarket or grocery store, age 19, with one year of work experience.¹⁵
- Is a full-time employee.
- Is not a member of the labor union, unless membership is mandatory

Assumptions about the business

The business:

 Is a limited liability company (or the equivalent in the economy).

FIGURE 12.23 What do the labor market regulation indicators cover?



- Operates a supermarket or grocery store in the economy's largest business city. For 11 economies the data are also collected for the second largest business city (table 12A.1).
- Has 60 employees.
- Is subject to collective bargaining agreements if such agreements cover more than 50% of the food retail sector and apply even to firms that are not party to them.
- Abides by every law and regulation but does not grant workers more benefits than those mandated by law, regulation or (if applicable) collective bargaining agreements.

Employment

Data on employment cover three areas: hiring, working hours and redundancy (table 12.20).

Data on hiring cover four questions: (i) whether fixed-term contracts are prohibited for permanent tasks; (ii) the maximum cumulative duration of fixed-term contracts; (iii) the minimum wage for a cashier, age 19, with one year of work experience and (iv) the ratio of the minimum wage to the average value added per worker.¹⁶

Data on working hours cover nine questions: (i) the maximum number of working days allowed per week; (ii) the premium for night work (as a percentage of hourly pay); (iii) the premium for work on a weekly rest day (as a percentage of hourly pay); (iv) the premium for overtime work (as a percentage of hourly pay); (v) whether there are restrictions on night work; (vi) whether nonpregnant and nonnursing women can work the same night hours as men; (vii) whether there are restrictions on weekly holiday work; (viii) whether there are restrictions on overtime work; and (ix) the average paid annual leave for workers with 1 year of tenure, 5 years of tenure and 10 years of tenure.

Data on redundancy cover nine questions: (i) the length of the maximum probationary period (in months) for permanent

TABLE 12.20 What do the labor market regulation indicators measure?

Employment

Hiring

Whether fixed-term contracts are prohibited for permanent tasks

Maximum duration of fixed-term contracts (in months), including renewals

Minimum wage for a cashier, age 19, with one year of work experience (US\$/month)

Ratio of minimum wage to value added per worker

Working hours

Maximum number of working days per week

Premium for night work, work on weekly rest day and overtime work (% of hourly pay)

Whether there are restrictions on night work, weekly holiday work and overtime work

Whether nonpregnant and nonnursing women can work the same night hours as men

Paid annual vacation days for workers with 1 year of tenure, 5 years of tenure and 10 years of tenure.

Redundancy

Length of maximum probationary period (in months) for permanent employees

Whether redundancy is allowed as grounds for termination

Whether third-party notification is required for termination of a redundant worker or group of workers

Whether third-party approval is required for termination of a redundant worker or group of workers

Whether employer is obligated to reassign or retrain workers prior to making them redundant and to follow priority rules for redundancy and reemployment

Redundancy cost (weeks of salary)

Notice requirements and severance payments due when terminating a redundant worker, expressed in weeks of salary

Job quality

Whether the law mandates equal remuneration for work of equal value

Whether the law mandates nondiscrimination based on gender in hiring

Whether the law mandates paid or unpaid maternity leave

Minimum length of paid maternity leave (calendar days)

Whether employees on maternity leave receive 100% of wages

Availability of five fully paid days of sick leave a year

Whether unemployment protection is available after one year of employment

Minimum duration of contribution period (in months) required for unemployment protection

employees; (ii) whether redundancy is allowed as a basis for terminating workers; (iii) whether the employer needs to notify a third party (such as a government agency) to terminate one redundant worker; (iv) whether the employer needs to notify a third party to terminate a group of nine redundant workers; (v) whether the employer needs approval from a third party to terminate one redundant worker; (vi) whether the employer needs approval from a third party to terminate a group of nine redundant workers; (vii) whether the law requires the employer to reassign or retrain a worker before making the worker

redundant; (viii) whether priority rules apply for redundancies; and (ix) whether priority rules apply for reemployment.

Redundancy cost

Redundancy cost measures the cost of advance notice requirements and severance payments due when terminating a redundant worker, expressed in weeks of salary. The average value of notice requirements and severance payments applicable to a worker with 1 year of tenure, a worker with 5 years and a worker with 10 years is considered. One month is recorded as 4 and 1/3 weeks.

Job quality

Doing Business introduced new data on job quality in 2015. Doing Business 2017 covers eight questions on job quality (i) whether the law mandates equal remuneration for work of equal value; (ii) whether the law mandates nondiscrimination based on gender in hiring; (iii) whether the law mandates paid or unpaid maternity leave;17 (iv) the minimum length of paid maternity leave (in calendar days);18 (v) whether employees on maternity leave receive 100% of wages;¹⁹ (vi) the availability of five fully paid days of sick leave a year; (vii) whether a worker is eligible for an unemployment protection scheme after one year of service; and (viii) the minimum duration of the contribution period (in months) required for unemployment protection.

REFORMS

The labor market regulation indicator set tracks changes in labor rules every year. Depending on the impact on the data, certain changes are classified as reforms and listed in the summaries of Doing Business reforms in 2015/2016 section of the report in order to acknowledge the implementation of significant changes. Examples include a change in the maximum duration of fixed-term contracts, regulation of weekly holiday work, redundancy rules, notice requirements and severance payments for redundant workers, introduction of unemployment insurance and laws that mandate gender nondiscrimination in hiring and equal remuneration for work of equal value in line with ILO standards. The introduction of a minimum wage in the private sector is recognized as a major reform and acknowledged in the reform summary. Changes in minimum wages are reflected in the Doing Business data but not acknowledged in the reform summary. Similarly, the introduction of maternity leave would be acknowledged in the reform summary but not an increase in the duration of maternity leave. Occasionally the labor market regulation indicator set will acknowledge legislative changes in areas not directly measured by the indicators. This option is reserved for legislative changes of exceptional magnitude, such as the introduction of a new labor code.

The data details on labor market regulation can be found for each economy at http://www.doingbusiness.org. The Doing Business website also provides historical data sets. The methodology was developed by Botero and others (2004). Doing Business 2017 does not present rankings of economies on the labor market regulation indicators.

NOTES

- 1. The data for paying taxes refer to January-December 2015.
- These are Bangladesh, Brazil, China, India, Indonesia, Japan, Mexico, Nigeria, Pakistan, the Russian Federation and the United States.
- 3. This correction rate reflects changes that exceed 5% up or down.
- According to a study by Chakravorty, Pelli and Marchand (2014) based on evidence from India between 1994 and 2005, a higher-quality electricity supply, with no more than two outages a week (or no more than about 100 a year), leads to higher nonagricultural incomes.
- This matter is usually regulated by stock exchange or securities laws. Points are awarded only to economies with more than 10 listed firms in their most important stock exchange.
- 6. When evaluating the regime of liability for company directors for a prejudicial relatedparty transaction, *Doing Business* assumes that the transaction was duly disclosed and approved. *Doing Business* does not measure director liability in the event of fraud.
- 7. This component is revised in *Doing Business 2017*.
- 8. This component is revised in *Doing Business 2017*.
- 9. This component is revised in *Doing Business 2017*.
- 10. This component is revised in *Doing Business 2017*.
- PwC refers to the network of member firms of PricewaterhouseCoopers International Limited (PwCIL) or, as the context requires, individual member firms of the PwC network. Each member firm is a separate legal entity and does not act as agent of PwCIL or any other member firm. PwCIL does not provide any services to clients. PwCIL is not responsible or liable for the acts or omissions of any of its member firms nor can it control the exercise of their professional judgment or bind them in any way. No member firm is responsible or liable for the acts or omissions of any other member firm nor can it control the exercise of another member firm's professional judgment or bind another member firm or PwCIL in any way.
- 12. The nonlinear distance to frontier score for the total tax rate is equal to the distance

- to frontier score for the total tax rate to the power of 0.8.
- 13. The economies for which a multiple of three times income per capita has been used are Honduras, Mozambique, West Bank and Gaza, and Zimbabwe. Those for which a multiple of two times income per capita has been used are Belize, Benin, Bosnia and Herzegovina, Burkina Faso, the Central African Republic, Chad, Fiji, Guatemala, Haiti, Kenya, Lesotho, Madagascar, the Federated States of Micronesia, Morocco, Nepal, Nicaragua, Niger, Nigeria, the Philippines, the Solomon Islands, South Africa, South Sudan, Tanzania, Togo, Vanuatu and Zambia.
- 14. To identify the trading partners and export product for each economy, *Doing Business* collected data on trade flows for the most recent four-year period from international databases such as the United Nations Commodity Trade Statistics Database (UN Comtrade). For economies for which trade flow data were not available, data from ancillary government sources (various ministries and departments) and World Bank Group country offices were used to identify the export product and natural trading partners.
- 15. The case study assumption that the worker is 19 years old with one year of work experience is considered only for the calculation of the minimum wage. For all other questions where the tenure of the worker is relevant, *Doing Business* collects data for workers with 1, 5 and 10 years of tenure.
- 16. The average value added per worker is the ratio of an economy's GNI per capita to the working-age population as a percentage of the total population.
- 17. If no maternity leave is mandated by law, parental leave is measured if applicable.
- 18. The minimum number of days that legally have to be paid by the government, the employer or both. If no maternity leave is mandated by law, parental leave is measured if applicable.
- 19. If no maternity leave is mandated by law, parental leave is measured if applicable.

TABLE 12A.1	Cities covered	l in each econo	my by the <i>Doin</i>	<i>ig Business</i> rep	ort				
Economy	City or cities	Economy	City or cities	Economy	City or cities	Economy	City or cities	Economy	City or cities
Afghanistan	Kabul	Congo, Rep.	Brazzaville	Iran, Islamic Rep.	Tehran	Morocco	Casablanca	Somalia	Mogadishu
Albania	Tirana	Costa Rica	San José	Iraq	Baghdad	Mozambique	Maputo	South Africa	Johannesburg
Algeria	Algiers	Côte d'Ivoire	Abidjan	Ireland	Dublin	Myanmar	Yangon	South Sudan	Juba
Angola	Luanda	Croatia	Zagreb	Israel	Tel Aviv	Namibia	Windhoek	Spain	Madrid
Antiqua and	St. John's	Cyprus	Nicosia	Italy	Rome	Nepal	Kathmandu	Sri Lanka	Colombo
Barbuda	50. 3011113	Сургиз	INICOSIA	italy	Nome	Мераі	Ratillialiau	Jii Lalika	Colollibo
Argentina	Buenos Aires	Czech Republic	Prague	Jamaica	Kingston	Netherlands	Amsterdam	St. Kitts and Nevis	Basseterre
Armenia	Yerevan	Denmark	Copenhagen	Japan	Tokyo, Osaka	New Zealand	Auckland	St. Lucia	Castries
Australia	Sydney	Djibouti	Djibouti Ville	Jordan	Amman	Nicaragua	Managua	St. Vincent and the Grenadines	Kingstown
Austria	Vienna	Dominica	Roseau	Kazakhstan	Almaty	Niger	Niamey	Sudan	Khartoum
Azerbaijan	Baku	Dominican Republic	Santo Domingo	Kenya	Nairobi	Nigeria	Lagos, Kano	Suriname	Paramaribo
Bahamas, The	Nassau	Ecuador	Quito	Kiribati	Tarawa	Norway	Oslo	Swaziland	Mbabane
Bahrain	Manama	Egypt, Arab Rep.	Cairo	Korea, Rep.	Seoul	Oman	Muscat	Sweden	Stockholm
Bangladesh	Dhaka, Chittagong	El Salvador	San Salvador	Kosovo	Pristina	Pakistan	Karachi, Lahore	Switzerland	Zurich
Barbados	Bridgetown	Equatorial Guinea	Malabo	Kuwait	Kuwait City	Palau	Koror	Syrian Arab Republic	Damascus
Belarus	Minsk	Eritrea	Asmara	Kyrgyz Republic	Bishkek	Panama	Panama City	Taiwan, China	Taipei
Belgium	Brussels	Estonia	Tallinn	Lao PDR	Vientiane	Papua New Guinea	Port Moresby	Tajikistan	Dushanbe
Belize	Belize City	Ethiopia	Addis Ababa	Latvia	Riga	Paraguay	Asunción	Tanzania	Dar es Salaam
Benin	Cotonou	Fiji	Suva	Lebanon	Beirut	Peru	Lima	Thailand	Bangkok
Bhutan	Thimphu	Finland	Helsinki	Lesotho	Maseru	Philippines	Quezon City	Timor-Leste	Dili
Bolivia	La Paz	France	Paris	Liberia	Monrovia	Poland	Warsaw	Togo	Lomé
Bosnia and Herzegovina	Sarajevo	Gabon	Libreville	Libya	Tripoli	Portugal	Lisbon	Tonga	Nuku'alofa
Botswana	Gaborone	Gambia, The	Banjul	Lithuania	Vilnius	Puerto Rico (U.S.)	San Juan	Trinidad and Tobago	Port of Spain
Brazil	São Paulo, Rio de Janeiro	Georgia	Tbilisi	Luxem- bourg	Luxembourg	Qatar	Doha	Tunisia	Tunis
Brunei Darussalam	Bandar Seri Begawan	Germany	Berlin	Macedonia, FYR	Skopje	Romania	Bucharest	Turkey	Istanbul
Bulgaria	Sofia	Ghana	Accra	Madagascar	Antananarivo	Russian Federation	Moscow, St. Petersburg	Uganda	Kampala
Burkina Faso	Ouagadougou	Greece	Athens	Malawi	Blantyre	Rwanda	Kigali	Ukraine	Kiev
Burundi	Bujumbura	Grenada	St. George's	Malaysia	Kuala Lumpur	Samoa	Apia	United Arab Emirates	Dubai
Cabo Verde	Praia	Guatemala	Guatemala City	Maldives	Malé	San Marino	San Marino	United Kingdom	London
Cambodia	Phnom Penh	Guinea	Conakry	Mali	Bamako	São Tomé and Prín- cipe	São Tomé	United States	New York City, Los Angeles
Cameroon	Douala	Guinea- Bissau	Bissau	Malta	Valletta	Saudi Arabia	Riyadh	Uruguay	Montevideo
Canada	Toronto	Guyana	Georgetown	Marshall Islands	Majuro	Senegal	Dakar	Uzbekistan	Tashkent
Central African Republic	Bangui	Haiti	Port-au-Prince	Mauritania	Nouakchott	Serbia	Belgrade	Vanuatu	Port-Vila
Chad	N'Djamena	Honduras	Tegucigalpa	Mauritius	Port Louis	Seychelles	Victoria	Venezuela, RB	Caracas
Chile	Santiago	Hong Kong SAR, China	Hong Kong SAR	Mexico	Mexico City, Monterrey	Sierra Leone	Freetown	Vietnam	Ho Chi Minh City
China	Shanghai, Beijing	Hungary	Budapest	Micronesia, Fed. Sts.	Island of Pohnpei	Singapore	Singapore	West Bank and Gaza	Ramallah
Colombia	Bogotá	Iceland	Reykjavik	Moldova	Chişinău	Slovak Republic	Bratislava	Yemen, Rep.	Sana'a
Comoros	Moroni	India	Mumbai, Delhi	Mongolia	Ulaanbaatar	Slovenia	Ljubljana	Zambia	Lusaka
Congo, Dem.	Kinshasa	Indonesia	Jakarta,	Montene-	Podgorica	Solomon	Honiara	Zimbabwe	Harare
			Surabaya			Islands			

Doing Business 2017



Distance to Frontier and Ease of Doing Business Ranking

he Doing Business report presents results for two aggregate measures: the distance to frontier score and the ease of doing business ranking, which is based on the distance to frontier score. The ease of doing business ranking compares economies with one another; the distance to frontier score benchmarks economies with respect to regulatory best practice, showing the absolute distance to the best performance on each Doing Business indicator. When compared across years, the distance to frontier score shows how much the regulatory environment for local entrepreneurs in an economy has changed over time in absolute terms, while the ease of doing business ranking can show only how much the regulatory environment has changed relative to that in other economies.

DISTANCE TO FRONTIER

The distance to frontier score captures the gap between an economy's performance and a measure of best practice across the entire sample of 41 indicators for 10 *Doing Business* topics (the labor market regulation indicators are excluded). For starting a business, for example, New Zealand has the smallest number of procedures required (1) and the shortest time to fulfill them (0.5 days). Slovenia has the lowest cost (0.0), and Australia, Colombia and 111 other economies have no paid-in minimum capital requirement (table 14.1).

Calculation of the distance to frontier score

Calculating the distance to frontier score for each economy involves two main steps. In the first step individual component indicators are normalized to a common unit where each of the 41 component indicators y (except for the total tax rate) is rescaled using the linear transformation (worst-y)/(worst-frontier). In this formulation the frontier represents the best performance on the indicator across all economies since 2005 or the third year in which data for the indicator were collected. Both the best performance and the worst performance are established every five years based on the Doing Business data for the year in which they are established, and remain at that level for the five years regardless of any changes in data in interim years. Thus an economy may set the frontier for an indicator even though it is no longer at the frontier in a subsequent year.

For scores such as those on the strength of legal rights index or the quality of land administration index, the frontier is set at the highest possible value. For the total tax rate, consistent with the use of a threshold in calculating the rankings on this indicator, the frontier is defined as the total tax rate at the 15th percentile of the overall distribution for all years included in the analysis up to and including *Doing Business 2015*. For the time to pay taxes the frontier is defined as the lowest time recorded among all economies that levy the three major taxes: profit tax, labor

Topic and indicator	Who set the frontier	Frontier	Worst performance
Starting a business			
Procedures (number)	New Zealand	1	18ª
Time (days)	New Zealand	0.5	100 ^b
Cost (% of income per capita)	Slovenia	0.0	200.0 ^b
Minimum capital (% of income per capita)	Australia; Colombia ^c	0.0	400.0 ^b
Dealing with construction permits			
Procedures (number)	No economy was at the frontier as of June 1, 2016.	5	30ª
Time (days)	Singapore	26	373 ^b
Cost (% of warehouse value)	No economy was at the frontier as of June 1, 2016.	0.0	20.0 ^b
Building quality control index (0–15)	Luxembourg; New Zealand	15	Oq
Getting electricity			
Procedures (number)	Germany; Republic of Korea ^e	3	9ª
Time (days)	Republic of Korea; St. Kitts and Nevis	18	248 ^b
Cost (% of income per capita)	Japan	0.0	8,100.0 ^b
Reliability of supply and transparency of tariffs index (0–8)	Belgium; Ireland; Malaysia ^f	8	O _d
Registering property			
Procedures (number)	Georgia; Norway; Portugal; Sweden	1	13ª
Time (days)	Georgia; New Zealand; Portugal	1	210 ^b
Cost (% of property value)	Saudi Arabia	0.0	15.0 ^b
Quality of land administration index (0–30)	No economy has attained the frontier yet.	30	Oq
Getting credit			
Strength of legal rights index (0–12)	Colombia; Montenegro; New Zealand	12	Oq
Depth of credit information index (0–8)	Ecuador; United Kingdom ⁹	8	Oq
Protecting minority investors			
Extent of disclosure index (0–10)	China; Malaysia ^h	10	Oq
Extent of director liability index (0–10)	Cambodia	10	Oq
Ease of shareholder suits index (0–10)	No economy has attained the frontier yet.	10	Oq
Extent of shareholder rights index (0–10)	Chile; India ⁱ	10	Oq
Extent of ownership and control index (0–10)	No economy has attained the frontier yet.	10	Oq
Extent of corporate transparency index (0–10)	No economy has attained the frontier yet.	10	Oq
Paying taxes			
Payments (number per year)	Hong Kong SAR, China; Saudi Arabia	3	63 ^b
Time (hours per year)	Singapore	49 ^j	696 ^b
Total tax rate (% of profit)	Singapore ^k	26.1	84.0 ^b
Postfiling index (0–100)	No economy has attained the frontier yet.	100	0
Time to comply with VAT refund (hours)	Croatia; Netherlands ^m	0	50 ^b
Time to obtain VAT refund (weeks)	Austria	3.2	55 ^b
Time to comply with corporate income tax audit (hours)	Lithuania; Portugal ⁿ	1.5	56 ^b
Time to complete a corporate income tax audit (weeks)	Sweden; United States ^o	0	32 ^b

(continued)

Topic and indicator	Who set the frontier	Frontier	Worst performance
Trading across borders			
Time to export			
Documentary compliance (hours)	Canada; Poland; Spain ^p	1 ^q	170 ^b
Border compliance (hours)	Austria; Belgium; Denmark ^r	1 ^q	160 ^b
Cost to export			
Documentary compliance (US\$)	Hungary; Luxembourg; Norway ^s	0	400 ^b
Border compliance (US\$)	France; Netherlands; Portugal ^t	0	1,060 ^b
Time to import			
Documentary compliance (hours)	Republic of Korea; Latvia; New Zealand ^u	1 ^q	240 ^b
Border compliance (hours)	Estonia; France; Germany ^v	1 ^q	280 ^b
Cost to import			
Documentary compliance (US\$)	Iceland; Latvia; United Kingdom ^w	0	700 ^b
Border compliance (US\$)	Belgium; Denmark; Estonia ^x	0	1,200 ^b
Enforcing contracts			
Time (days)	Singapore	120	1,340 ^b
Cost (% of claim)	Bhutan	0.1	89.0 ^b
Quality of judicial processes index (0–18)	No economy has attained the frontier yet.	18	Od
Resolving insolvency			
Recovery rate (cents on the dollar)	Norway	92.9	Oq
Strength of insolvency framework index (0–16)	No economy has attained the frontier yet.	16	Od

Source: Doing Business database.

- a. Worst performance is defined as the 99th percentile among all economies in the Doing Business sample.
- b. Worst performance is defined as the 95th percentile among all economies in the *Doing Business* sample.
- c. Another 111 economies also have a paid-in minimum capital requirement of 0.
- d. Worst performance is the worst value recorded.
- e. In 14 other economies it also takes only 3 procedures to get an electricity connection.
- f. Another 23 economies also have a score of 8 on the reliability of supply and transparency of tariffs index.
- g. Another 28 economies also have a score of 8 on the depth of credit information index.
- h. Another 10 economies also have a score of 10 on the extent of disclosure index.
- i. Another 4 economies also have a score of 10 on the extent of shareholder rights index.
- j. Defined as the lowest time recorded among all economies in the *Doing Business* sample that levy the three major taxes: profit tax, labor taxes and mandatory contributions, and VAT or sales tax.
- k. Another 31 economies also have a total tax rate equal to or lower than 26.1% of profit.
- 1. Defined as the highest total tax rate among the 15% of economies with the lowest total tax rate in the *Doing Business* sample for all years included in the analysis up to and including *Doing Business 2015*.
- m. Another 7 economies also have a compliance time for VAT refund of 0 hours.
- n. Another 3 economies also have a compliance time for corporate income tax audit of 1.5 hours.
- o. Another 104 economies also have a completion time for corporate income tax audit of 0 weeks.
- p. Another 22 economies also have a documentary compliance time to export of no more than 1 hour.
- q. Defined as 1 hour even though in many economies the time is less than that.
- r. Another 15 economies also have a border compliance time to export of no more than 1 hour.
- s. Another 16 economies also have a documentary compliance cost to export of 0.00.
- t. Another 15 economies also have a border compliance cost to export of 0.00.
- u. Another 26 economies also have a documentary compliance time to import of no more than 1 hour.
- v. Another 22 economies also have a border compliance time to import of no more than 1 hour.
- w. Another 27 economies also have a documentary compliance cost to import of 0.00.
- x. Another 25 economies also have a border compliance cost to import of 0.00.

taxes and mandatory contributions, and value added tax (VAT) or sales tax. For the different times to trade across borders, the frontier is defined as 1 hour even though in many economies the time is less than that.

In the same formulation, to mitigate the effects of extreme outliers in the distributions of the rescaled data for most component indicators (very few economies need 700 days to complete the procedures to

start a business, but many need 9 days), the worst performance is calculated after the removal of outliers. The definition of outliers is based on the distribution for each component indicator. To simplify the process two rules were defined: the 95th percentile is used for the indicators with the most dispersed distributions (including minimum capital, number of payments to pay taxes, and the time and cost indicators), and the 99th percentile is used for the number of procedures. No outlier is removed for component indicators bound by definition or construction, including

legal index scores (such as the depth of credit information index, extent of conflict of interest regulation index and strength of insolvency framework index) and the recovery rate (figure 14.1).

In the second step for calculating the distance to frontier score, the scores obtained for individual indicators for each economy

are aggregated through simple averaging into one distance to frontier score, first for each topic and then across all 10 topics: starting a business, dealing with construction permits, getting electricity, registering property, getting credit, protecting minority investors, paying taxes, trading across borders, enforcing contracts and resolving insolvency. More complex aggregation methods—such as principal components and unobserved components-yield a ranking nearly identical to the simple average used by Doing Business.1 Thus Doing Business uses the simplest method: weighting all topics equally and, within each topic, giving equal weight to each of the topic components.²

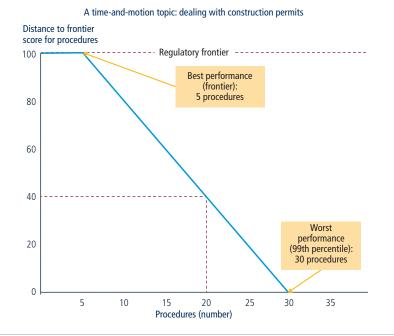
An economy's distance to frontier score is indicated on a scale from 0 to 100, where 0 represents the worst performance and 100 the frontier. All distance to frontier calculations are based on a maximum of five decimals. However, indicator ranking calculations and the ease of doing business ranking calculations are based on two decimals.

The difference between an economy's distance to frontier score in any previous year and its score in 2016 illustrates the extent to which the economy has closed the gap to the regulatory frontier over time. And in any given year the score measures how far an economy is from the best performance at that time.

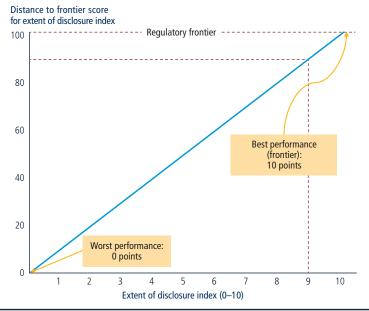
Treatment of the total tax rate

The total tax rate component of the paying taxes indicator set enters the distance to frontier calculation in a different way than any other indicator. The distance to frontier score obtained for the total tax rate is transformed in a nonlinear fashion before it enters the distance to frontier score for paying taxes. As a result of the nonlinear transformation, an increase in the total tax rate has a smaller impact on the distance to frontier score for the total tax rate—and therefore on the distance to frontier score for paying taxes—for economies with a below-average total tax rate than it would have had before

FIGURE 14.1 How are distance to frontier scores calculated for indicators? Two examples



A legal topic: protecting minority investors



Source: Doing Business database.

this approach was adopted in *Doing Business 2015* (line B is smaller than line A in figure 14.2). And for economies with an extreme total tax rate (a rate that is very high relative to the average), an increase has a greater impact on both these distance to frontier scores than it would have had before (line D is bigger than line C in figure 14.2).

The nonlinear transformation is not based on any economic theory of an "optimal tax rate" that minimizes distortions or maximizes efficiency in an economy's overall tax system. Instead, it is mainly empirical in nature. The nonlinear transformation along with the threshold reduces the bias in the indicator toward economies that do not need to levy significant taxes on companies like the Doing Business standardized case study company because they raise public revenue in other ways-for example, through taxes on foreign companies, through taxes on sectors other than manufacturing or from natural resources (all of which are outside the scope of the methodology). In addition, it acknowledges the need of economies to collect taxes from firms.

Calculation of scores for economies with two cities covered

For each of the 11 economies in which *Doing Business* collects data for the second largest business city as well as the largest one, the distance to frontier score is calculated as the population-weighted average of the distance to frontier scores for these two cities (table 14.2). This is done for the aggregate score, the scores for each topic and the scores for all the component indicators for each topic.

Variability of economies' scores across topics

Each indicator set measures a different aspect of the business regulatory environment. The distance to frontier scores and associated rankings of an economy can vary, sometimes significantly, across indicator sets. The average correlation coefficient between the 10 indicator sets included in the aggregate distance to frontier score is 0.48, and the coefficients between 2 sets of indicators range from 0.32 (between getting credit and paying taxes) to 0.61 (between registering property and enforcing contracts). These correlations suggest that economies

rarely score universally well or universally badly on the indicators (table 14.3).

Consider the example of Portugal. Its aggregate distance to frontier score is 77.40. Its score is 92.85 for starting a business and 100.00 for trading across borders. But its score is only 56.67 for protecting minority investors and 45.00 for getting credit.

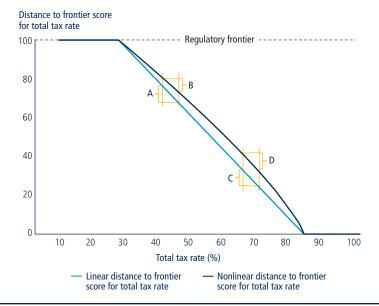
Figure 2.1 in the chapter "About *Doing Business*" illustrates the degree of variability for each economy's performance across the different areas of business regulation covered by *Doing Business*. The figure draws attention to economies

TABLE 14.2 Weights used in calculating the distance to frontier scores for economies with two cities covered

Economy	City	Weight (%)
Bangladesh	Dhaka	78
	Chittagong	22
Brazil	São Paulo	61
	Rio de Janeiro	39
China	Shanghai	55
	Beijing	45
India	Mumbai	47
	Delhi	53
Indonesia	Jakarta	78
	Surabaya	22
Japan	Tokyo	65
	Osaka	35
Mexico	Mexico City	83
	Monterrey	17
Nigeria	Lagos	77
	Kano	23
Pakistan	Karachi	65
	Lahore	35
Russian Federation	Moscow	70
Teueration	St. Petersburg	30
United States	New York City	60
	Los Angeles	40

Source: United Nations, Department of Economic and Social Affairs, Population Division, World Urbanization Prospects, 2014 Revision, "File 12: Population of Urban Agglomerations with 300,000 Inhabitants or More in 2014, by Country, 1950–2030 (thousands)," http://esa.un.org/unpd/wup/CD-ROM/Default.aspx.

FIGURE 14.2 How the nonlinear transformation affects the distance to frontier score for the total tax rate



Source: Doing Business database.

Note: The nonlinear distance to frontier score for the total tax rate is equal to the distance to frontier score for the total tax rate to the power of 0.8.

	Dealing with		Protecting				Trading		
	construction permits	Getting electricity	Registering property	Getting credit	minority investors	Paying taxes	across borders	Enforcing contracts	Resolving insolvency
Starting a business	0.47	0.48	0.45	0.41	0.52	0.53	0.45	0.40	0.47
Dealing with construction permits		0.48	0.50	0.37	0.46	0.48	0.44	0.37	0.40
Getting electricity			0.49	0.42	0.51	0.54	0.60	0.51	0.55
Registering property				0.50	0.53	0.50	0.49	0.61	0.51
Getting credit					0.57	0.32	0.43	0.39	0.54
Protecting minority investors						0.46	0.49	0.49	0.61
Paying taxes							0.52	0.44	0.45
Trading across borders								0.49	0.59
Enforcing contracts									0.46

Source: Doing Business database.

with a particularly uneven performance by showing, for each economy, the distance between the average of its highest three distance to frontier scores and the average of its lowest three across the 10 topics included in this year's aggregate distance to frontier score. While a relatively small distance between these two averages suggests a broadly consistent approach across the areas of business regulation measured by *Doing Business*, a relatively large distance suggests a more uneven approach, with greater room for improvements in some areas than in others.

Variation in performance across the indicator sets is not at all unusual. It reflects differences in the degree of priority that government authorities give to particular areas of business regulation reform and in the ability of different government agencies to deliver tangible results in their area of responsibility.

Economies improving the most across three or more *Doing Business* topics in 2015/16

Doing Business 2017 uses a simple method to calculate which economies improved the ease of doing business the most. First, it selects the economies

that in 2015/16 implemented regulatory reforms making it easier to do business in 3 or more of the 10 topics included in this year's aggregate distance to frontier score.3 Twenty-nine economies meet this criterion: Algeria; Azerbaijan; Bahrain; Belarus; Brazil; Brunei Darussalam; Burkina Faso; Côte d'Ivoire; Georgia; India; Indonesia; Kazakhstan; Kenya; Madagascar; Mali; Mauritania; Morocco; Niger; Pakistan; Poland; Senegal; Serbia; Singapore; Thailand; Togo; Uganda; the United Arab Emirates; Uzbekistan and Vanuatu. Second, Doing Business sorts these economies on the increase in their distance to frontier score from the previous year using comparable data.

Selecting the economies that implemented regulatory reforms in at least three topics and had the biggest improvements in their distance to frontier scores is intended to highlight economies with ongoing, broad-based reform programs. The improvement in the distance to frontier score is used to identify the top improvers because this allows a focus on the absolute improvement—in contrast with the relative improvement shown by a change in rankings—that economies have made in their regulatory environment for business.

EASE OF DOING BUSINESS RANKING

The ease of doing business ranking ranges from 1 to 190. The ranking of economies is determined by sorting the aggregate distance to frontier scores, rounded to two decimals.

NOTES

- See Djankov, Manraj and others (2005).
 Principal components and unobserved
 components methods yield a ranking nearly
 identical to that from the simple average
 method because both these methods assign
 roughly equal weights to the topics, since the
 pairwise correlations among indicators do
 not differ much. An alternative to the simple
 average method is to give different weights to
 the topics, depending on which are considered
 of more or less importance in the context of a
 specific economy.
- For getting credit, indicators are weighted proportionally, according to their contribution to the total score, with a weight of 60% assigned to the strength of legal rights index and 40% to the depth of credit information index. Indicators for all other topics are assigned equal weights.
- Changes making it more difficult to do business are subtracted from the total number of those making it easier to do business.

Doing Business 2017



Summaries of *Doing Business* **Reforms in 2015/16**

Doing Business reforms affecting all sets of indicators included in this year's report, implemented from June 2015 to June 2016.

- ✔ Reform making it easier to do business
- Change making it more difficult to do business

Afghanistan

✓ Trading across borders

Afghanistan made exporting and importing easier by introducing a number of technical, human resource and infrastructure improvements to ASYCUDA World, an electronic data interchange system.

x Paying taxes

Afghanistan made paying taxes more costly by increasing the business receipts tax rate.

Albania

✓ Dealing with construction permits

Albania made dealing with construction permits easier by reintroducing the issuance of building permits and streamlining the process of receiving the final inspection and compliance certificate.

✓ Getting electricity

Albania made getting electricity easier by speeding up the process for obtaining a new connection.

x Trading across borders

Albania made trading across borders more difficult by introducing mandatory

scanning inspections for exports and imports, which increased the time and cost for border compliance.

✓ Paying taxes

Albania made paying taxes easier by introducing an online system for filing and paying taxes.

Algeria

✓ Starting a business

Algeria made starting a business easier by eliminating the minimum capital requirement for business incorporation.

✓ Dealing with construction permits

Algeria made dealing with construction permits faster by reducing the time to obtain a construction permit.

✓ Getting electricity

Algeria made getting electricity more transparent by publishing electricity tariffs on the websites of the utility and the energy regulator.

✓ Paying taxes

Algeria made paying taxes less costly by decreasing the tax on professional activities rate. The introduction of advanced accounting systems also made paying taxes easier.

Angola

✓ Starting a business

Angola made starting a business easier by eliminating the paid-in minimum capital requirement.

Paying taxes

Angola made paying taxes easier and less costly by reducing the frequency of advance payments of corporate income tax and increasing the allowable deductions for bad debt provisions. At the same time, Angola made interest income tax a final tax that is not deductible for the calculation of corporate income tax.

Labor market regulation

Angola adopted a new labor law that decreased the wage premium for overtime and night work and increased the wage premium for work on weekly holidays. The law also extended the maximum duration of fixed-term contracts and made fixed-term contracts able to be used for permanent tasks, reduced severance pay for redundancy dismissals of employees with five and ten years of continuous employment and increased severance pay for employees with one continuous year of service.

Antigua and Barbuda

Trading across borders

Antigua and Barbuda made trading across borders easier by eliminating the tax compliance certificate required for import customs clearance.

Argentina

x Dealing with construction permits

Argentina made dealing with construction permits more difficult by increasing municipal fees.

✓ Trading across borders

Argentina made trading across borders easier by introducing a new licensing system for importing, which reduced the time required for documentary compliance.

Paying taxes

Argentina made paying taxes less costly by increasing the threshold for the 5% turnover tax. Argentina also made paying taxes easier by

introducing improvements to the online portal for filing taxes.

Armenia

✓ Getting credit

Armenia strengthened access to credit by adopting a new law on secured transactions that establishes a modern and centralized collateral registry. Armenia improved its credit information system by adopting a new law on personal data protection.

✓ Enforcing contracts

Armenia made enforcing contracts easier by introducing a consolidated chapter regulating voluntary mediation and by establishing financial incentives for the parties to attempt mediation.

Azerbaijan

✓ Getting electricity

Azerbaijan streamlined the process of obtaining a new electricity connection by introducing an electronic capacity/ availability of connection map, which reduced the time needed to determine new customer connection points.

✓ Trading across borders

Azerbaijan made trading across borders easier by introducing an electronic system for submitting export and import declarations.

✓ Paying taxes

Azerbaijan made paying taxes easier by abolishing vehicle tax for residents.

Bahamas, The

✓ Starting a business

The Bahamas made starting a business easier by allowing local limited liability companies to register online. On the other hand, The Bahamas made starting a business more costly by increasing the fees for registering a company name and incorporation.

✓ Registering property

The Bahamas made registering property easier by reducing the cost of transferring a property.

x Paying taxes

The Bahamas made paying taxes more complicated by introducing a value added tax (VAT).

Bahrain

✓ Starting a business

Bahrain made starting a business easier by reducing the minimum capital requirement.

✓ Getting credit

Bahrain improved access to credit information by guaranteeing by law borrowers' right to inspect their own data.

✓ Trading across borders

Bahrain made exporting easier by improving infrastructure and streamlining procedures at the King Fahad Causeway.

Bangladesh

x Paying taxes

Bangladesh made paying taxes more complicated for companies by increasing the time it takes to prepare VAT and corporate income tax returns. This reform applies to both Chittagong and Dhaka.

Barbados

✓ Starting a business

Barbados made starting a business easier by reducing the time needed to register a company.

Belarus

✓ Getting electricity

Belarus streamlined the process of obtaining an electricity connection by establishing a one-stop shop at the utility that fulfills all connection-related services, including the design and construction of the distribution line.

✓ Registering property

Belarus made it easier to transfer a property by improving the transparency and reliability of the land administration system.

✓ Getting credit

In Belarus the credit bureau started to provide credit scores, strengthening the credit reporting system.

✓ Protecting minority investors

Belarus strengthened minority investor protections by introducing remedies in cases where related-party transactions are harmful to the company and requiring greater corporate transparency.

Benin

✓ Starting a business

Benin made starting a business easier by eliminating the need to notarize company bylaws to activate a bank account after incorporation.

Resolving insolvency

Benin made resolving insolvency easier by introducing a new conciliation procedure for companies in financial difficulties and a simplified preventive settlement procedure for small companies.

Bolivia

✓ Starting a business

Bolivia made starting a business easier by decreasing the time needed to register a company.

x Dealing with construction permits

Bolivia made dealing with construction permits more difficult by implementing a new requirement to pay for land registry certificates at the Judicial Council.

✓ Enforcing contracts

Bolivia made enforcing contracts easier by adopting a new code of civil procedure that introduces pre-trial conferences.

Bosnia and Herzegovina

Starting a business

Bosnia and Herzegovina made starting a business easier by reducing the paid-in minimum capital requirement for limited liability companies and increasing the efficiency of the notary system.

✓ Paying taxes

Bosnia and Herzegovina made paying taxes easier by abolishing the tourist community fee.

Botswana

✓ Dealing with construction permits

Botswana made dealing with construction permits easier by eliminating the requirement to submit a rates clearance certificate to obtain a building permit.

Brazil

✓ Starting a business

Brazil reduced the time needed to start a business by implementing an online portal for business licenses in Rio de Janeiro. However, Brazil also made starting a business more difficult by shortening the opening hours of the business registry in Rio de Janeiro.

✓ Trading across borders

Brazil made trading across borders easier by implementing an electronic system for importing, which reduced the time required for documentary compliance. This reform applies to both Rio de Janeiro and São Paulo.

✓ Enforcing contracts

Brazil made enforcing contracts easier through a new mediation law—that includes financial incentives for parties to attempt mediation—and a new code of civil procedure. These reforms apply to both Rio de Janeiro and São Paulo.

Labor market regulation

Brazil expanded eligibility for unemployment benefits to employees with one year of continuous work experience. This reform applies to both Rio de Janeiro and São Paulo.

Brunei Darussalam

✓ Getting electricity

The utility in Brunei Darussalam streamlined the processes of reviewing applications, and the time to issue an excavation permit was reduced. In addition, Brunei Darussalam increased the reliability of power supply by rolling out a Supervisory Control and

Data Acquisition (SCADA) automatic energy management system for the monitoring of outages and the restoration of service.

✓ Getting credit

Brunei Darussalam improved access to credit information by beginning to distribute data from two utility companies. In addition, Brunei Darussalam strengthened access to credit by adopting a new insolvency law that contemplates protections for secured creditors during an automatic stay in reorganization proceedings.

✓ Protecting minority investors

Brunei Darussalam strengthened minority investor protections by clarifying ownership and control structures, making it easier to sue directors in case of prejudicial related-party transactions and allowing the rescission of related-party transactions that harm the company.

✓ Paying taxes

Brunei Darussalam made paying taxes easier by fully implementing an electronic system for filing and paying corporate income tax.

✓ Enforcing contracts

Brunei Darussalam made enforcing contracts easier by introducing an electronic filing system as well as a platform that allows users to pay court fees electronically.

✓ Resolving insolvency

Brunei Darussalam made resolving insolvency easier by adopting a new insolvency law that introduced a reorganization procedure and facilitated continuation of the debtor's business during insolvency proceedings. Brunei Darussalam also introduced regulations for insolvency practitioners.

Bulgaria

✓ Getting electricity

Bulgaria increased the reliability of power supply by implementing an automatic energy management system, the Supervisory Control and Data Acquisition (SCADA), to monitor outages and service restoration.

Burkina Faso

✓ Starting a business

Burkina Faso made starting a business easier by reducing the paid-in minimum capital required to register a company.

✓ Getting credit

Burkina Faso improved access to credit information by introducing regulations that govern the licensing and functioning of credit bureaus in West African Economic and Monetary Union (UEMOA) member states.

✓ Resolving insolvency

Burkina Faso made resolving insolvency easier by introducing a new conciliation procedure for companies in financial difficulties and a simplified preventive settlement procedure for small companies.

Burundi

Paying taxes

Burundi made paying taxes easier by introducing a new tax return and eliminating the personalized VAT declaration form.

Cabo Verde

Labor market regulation

Cabo Verde introduced unemployment insurance for workers with a contribution period of at least six months.

Cambodia

x Starting a business

Cambodia made starting a business more difficult by increasing the time required to register and by requiring companies to submit evidence of capital deposit after registration.

✓ Getting credit

In Cambodia the credit bureau started to provide credit scores to banks and financial institutions, improving access to credit information.

Cameroon

✓ Dealing with construction permits

Cameroon made dealing with construction permits easier by reducing the time it takes to obtain the building permit and strengthen the Building Quality Control Index by increasing transparency.

x Paying taxes

Cameroon made paying taxes more costly by increasing the minimum tax rate for companies.

✓ Resolving insolvency

Cameroon made resolving insolvency easier by introducing a new conciliation procedure for companies in financial difficulties and a simplified preventive settlement procedure for small companies.

Central African Republic

✓ Resolving insolvency

The Central African Republic made resolving insolvency easier by introducing a new conciliation procedure for companies in financial difficulties and a simplified preventive settlement procedure for small companies.

Chad

✓ Starting a business

Chad made starting a business easier by reducing the paid-in minimum capital required to register a company.

✓ Resolving insolvency

Chad made resolving insolvency easier by introducing a new conciliation procedure for companies in financial difficulties and a simplified preventive settlement procedure for small companies.

China

✓ Starting a business

China made starting a business easier by introducing a single form to obtain a business license, organization code and tax registration. This reform applies to both Shanghai and Beijing.

✓ Getting credit

China improved access to credit information by starting to report payment histories from utility companies and providing credit scores to banks and financial institutions. This reform applies to both Shanghai and Beijing.

Colombia

✓ Starting a business

Colombia made starting a business easier by streamlining registration procedures.

Comoros

✓ Registering property

The Comoros made transferring a property less expensive by reducing transfer costs.

✓ Resolving insolvency

The Comoros made resolving insolvency easier by introducing a new conciliation procedure for companies in financial difficulties and a simplified preventive settlement procedure for small companies.

Labor market regulation

The Comoros reduced the length of notice period and amount of severance payment for redundancy dismissals.

Congo, Dem. Rep.

✓ Dealing with construction permits

The Democratic Republic of Congo made dealing with construction permits easier by improving building quality control and reducing the time it takes to obtain the building permit.

x Registering property

The Democratic Republic of Congo made it more expensive to transfer property by increasing the property transfer tax.

✓ Resolving insolvency

The Democratic Republic of Congo made resolving insolvency easier by introducing a new conciliation procedure for companies in financial difficulties and a simplified preventive settlement procedure for small companies.

Labor market regulations

The Democratic Republic of Congo adopted legislation that prohibits discrimination in hiring on the basis of gender.

Congo, Rep.

Resolving insolvency

The Republic of Congo made resolving insolvency easier by introducing a new conciliation procedure for companies in financial difficulties and a simplified preventive settlement procedure for small companies.

Côte d'Ivoire

✓ Dealing with construction permits

Côte d'Ivoire made dealing with construction permits more transparent by making building regulations accessible online.

✓ Getting credit

Côte d'Ivoire improved access to credit information by establishing a new credit bureau.

✓ Enforcing contracts

Côte d'Ivoire made enforcing contracts easier by introducing a simplified fasttrack procedure for small claims that allows for parties' self-representation.

✓ Resolving insolvency

Côte d'Ivoire made resolving insolvency easier by introducing a new conciliation procedure for companies in financial difficulties and a simplified preventive settlement procedure for small companies.

Croatia

x Starting a business

Croatia made starting a business more difficult by increasing notary fees.

✓ Protecting minority investors

Croatia strengthened minority investor protections by requiring detailed internal disclosure of conflicts of interest by directors.

x Paying taxes

Croatia made paying taxes more complicated by introducing a radio and television fee, and eliminating the

reduction of the Chamber of Economy fee for new companies.

Cyprus

✓ Starting a business

Cyprus made starting a business easier by merging the procedures to register for taxes and VAT, and making company name search and reservation faster.

x Getting credit

Cyprus made access to credit information more difficult by stopping the distribution of historical credit data.

Paying taxes

Cyprus made paying taxes easier by introducing improvements to its internal processes and to the electronic tax filing system. Cyprus also made paying taxes less costly by increasing the discount rate applied on immovable property tax.

Labor market regulation

Cyprus amended its legislation to allow shops and supermarkets to operate seven days a week.

Czech Republic

✓ Starting a business

The Czech Republic made starting a business easier by reducing the cost and the time required to register a company in commercial courts by allowing notaries to directly register companies through an online system.

✓ Getting electricity

The Czech Republic made getting electricity faster by designating personnel to deal with all incoming connection applications.

Dominica

✓ Paying taxes

Dominica made paying taxes less costly by reducing the corporate income tax rate.

Dominican Republic

✓ Getting electricity

The Dominican Republic made getting an electricity connection faster by

reducing the time required to approve electrical connection plans.

✓ Paying taxes

The Dominican Republic made paying taxes less costly by decreasing the corporate income tax rate.

Ecuador

✓ Starting a business

Ecuador made starting a business easier by eliminating the publication of company charters in local newspapers.

✓ Enforcing contracts

Ecuador adopted a new code of civil procedure that made enforcing contracts easier by introducing a pre-trial conference. The new code also made enforcing contracts more difficult by eliminating a dedicated procedure for the resolution of small claims.

Egypt, Arab Rep.

✓ Starting a business

The Arab Republic of Egypt made starting a business easier by merging procedures at the one-stop shop by introducing a follow-up unit in charge of liaising with the tax and labor authority on behalf of the company.

✓ Protecting minority investors

The Arab Republic of Egypt strengthened minority investor protections by increasing shareholder rights and role in major corporate decisions and by clarifying ownership and control structures.

x Trading across borders

The Arab Republic of Egypt made trading across borders more difficult by making the process of obtaining and processing documents more complex and by imposing a cap on foreign exchange deposits and withdrawals for imports.

El Salvador

x Getting credit

El Salvador made access to credit information more difficult by reducing the coverage of the credit bureau.

✓ Paying taxes

El Salvador made paying taxes easier by encouraging the use of the electronic system for filing taxes.

Equatorial Guinea

✓ Starting a business

Equatorial Guinea made starting a business easier by eliminating the requirement to obtain company founders' criminal records.

x Paying taxes

Equatorial Guinea made paying taxes more costly by increasing the minimum tax.

✓ Resolving insolvency

Equatorial Guinea made resolving insolvency easier by introducing a new conciliation procedure for companies in financial difficulties and a simplified preventive settlement procedure for small companies.

Fiji

Starting a business

Fiji made starting a business easier by reducing the time required to start a business. Fiji also made starting a business less costly by reducing fees at the business registry.

x Getting credit

The credit bureau in Fiji suspended operations making it more difficult to gain access to credit information.

Protecting minority investors

Fiji strengthened minority investor protections by introducing greater disclosure requirements for related-party transactions.

France

✓ Dealing with construction permits

France made dealing with construction permits less expensive by reducing the cost of obtaining a building permit.

x Registering property

France made transferring property more expensive by increasing property transfer tax rate and introducing an additional tax for businesses in Paris.

Labor market regulation

France reformed its labor legislation by introducing changes to the administration of labor tribunals, extending Sunday and evening work in areas designated as international tourist zones and facilitating employeeemployer dialogue.

Gabon

✓ Resolving insolvency

Gabon made resolving insolvency easier by introducing a new conciliation procedure for companies in financial difficulties and a simplified preventive settlement procedure for small companies.

Gambia, The

✓ Getting credit

The Gambia strengthened access to credit by adopting a new law on secured transactions that implements a functional secured transactions system and establishes a centralized, notice-based collateral registry.

Georgia

✓ Getting electricity

Georgia improved the reliability of electricity supply by introducing penalties for the utility for having worse scores on the annual system average interruption duration index (SAIDI) and system average interruption frequency index (SAIFI) than the previous year. Georgia also mandated the notification of customers by the utility of planned electricity outages.

✓ Registering property

Georgia improved the quality of land administration by increasing coverage of all maps for privately held land plots in the main business city.

✓ Protecting minority investors

Georgia strengthened minority investor protections by increasing shareholder rights and role in major corporate decisions and by clarifying ownership and control structures.

✓ Trading across borders

Georgia made export and import documentary compliance faster by improving its electronic document processing system. It also introduced an advanced electronic document submission option.

✓ Paying taxes

Georgia made paying taxes easier by abolishing additional annex to corporate income tax returns and by improving the efficiency of the online system used for filing VAT returns.

Ghana

x Starting a business

Ghana made starting a business more costly by increasing registration and authentication fees.

x Dealing with construction permits

Ghana made dealing with construction permits more expensive by increasing the cost of obtaining a building permit.

✓ Trading across borders

Ghana made trading across borders easier by removing the mandatory prearrival assessment inspection at origin for imported goods.

Greece

x Paying taxes

Greece made paying taxes more costly by increasing the corporate income tax rate.

✓ Enforcing contracts

Greece made enforcing contracts easier by amending its rules of civil procedure to introduce tighter rules on adjournments, impose deadlines for key court events and limit the recourses that can be lodged during enforcement proceedings.

Grenada

✓ Trading across borders

Grenada made trading across borders easier by streamlining import document submission procedures, reducing the time required for documentary compliance.

Guatemala

✓ Paying taxes

Guatemala made paying taxes less costly by reducing the rate of corporate income tax.

Guinea

Resolving insolvency

Guinea made resolving insolvency easier by introducing a new conciliation procedure for companies in financial difficulties and a simplified preventive settlement procedure for small companies.

Guinea-Bissau

✓ Resolving insolvency

Guinea-Bissau made resolving insolvency easier by introducing a new conciliation procedure for companies in financial difficulties and a simplified preventive settlement procedure for small companies.

Guyana

✓ Registering property

Guyana made registering property easier by increasing the transparency of the Lands and Survey Commission.

✓ Getting credit

Guyana improved access to credit information by expanding the coverage of the credit bureau.

Haiti

✓ Trading across borders

Haiti made trading across borders easier by improving port infrastructure and further implementing the ASYCUDA World electronic data interchange system by allowing the online submission of supporting documents.

Honduras

x Trading across borders

Honduras made trading across borders more difficult by increasing the number of intrusive inspections for importing, which increased the border compliance time.

Hong Kong SAR, China

✓ Starting a business

Hong Kong SAR, China, made starting a business less costly by reducing the business registration fee.

✓ Getting electricity

Hong Kong SAR, China, streamlined the processes of reviewing applications for new electrical connections and also reduced the time needed to issue an excavation permit.

Hungary

✓ Paying taxes

Hungary made paying taxes less costly for small and medium-size businesses by allowing tax relief by means of an additional deduction for new acquisitions of land and buildings.

✓ Enforcing contracts

Hungary made enforcing contracts easier by introducing an electronic filing system.

Labor market regulation

Hungary amended legislation to remove restrictions limiting the operating hours for retail shops.

India

✓ Getting electricity

India made getting electricity faster and cheaper by streamlining the process of getting a new commercial electricity connection. This reform impacts Delhi.

✓ Paying taxes

India made paying taxes easier by introducing an electronic system for paying employee state insurance contributions. This reform applies to both Mumbai and Delhi.

✓ Trading across borders

India made exporting and importing easier by launching the ICEGATE portal and simplifying border and documentary procedures. This reform applies to both Mumbai and Delhi.

✓ Enforcing contracts

India made enforcing contracts easier by creating dedicated divisions to resolve commercial cases. This reform applies to both Mumbai and Delhi.

Indonesia

Starting a business

Indonesia made starting a business easier by creating a single form to apply for the company registration certificate and trading license. This reform applies to Jakarta. Indonesia also made starting a business easier by abolishing the minimum capital requirement for small and mediumsize enterprises and by encouraging the use of an online system to reserve company names. This reform applies to both Jakarta and Surabaya.

✓ Getting electricity

Indonesia made the process for getting an electricity connection faster by reducing the time for contractors to perform external work thanks to an increase in the stock of electrical material supplied by the utility. In Surabaya, getting electricity was also made easier after the utility streamlined the process for new connection requests.

✓ Registering property

Indonesia made it easier to register property by digitizing its cadastral records and setting up a geographic information system. This reform applies to both Jakarta and Surabaya.

✓ Getting credit

Indonesia strengthened access to credit by establishing a modern collateral registry. This reform applies to both Jakarta and Surabaya.

✓ Paying taxes

Indonesia made paying taxes easier by introducing an online system for filing and paying health contributions. Indonesia also made paying taxes more costly by levying a new pension contribution at a rate of 2% paid by employers. These reforms apply to both Jakarta and Surabaya.

✓ Trading across borders

Indonesia made exporting and importing easier by improving the customs services and document submission functions of the national single window. This reform applies to both Jakarta and Surabaya.

✓ Enforcing contracts

Indonesia made enforcing contracts easier by introducing a dedicated procedure for small claims that allows for parties' self-representation. This reform applies to both Jakarta and Surabaya.

Iran, Islamic Rep.

✓ Trading across borders

The Islamic Republic of Iran made exporting and importing easier by improving and expanding the services offered by the national single window.

Iraq

✓ Dealing with construction permits

Iraq made dealing with construction permits easier by allowing the simultaneous processing of utility clearances and building permit applications.

✓ Getting electricity

The Ministry of Electricity made getting electricity faster by enforcing tighter deadlines on electricity connections.

Ireland

Starting a business

Ireland made starting a business easier by removing the requirement that a founder seeking to incorporate a company swear before a commissioner of oaths.

Israel

Starting a business

Israel made starting a business easier by merging registration for tax and social security.

Italy

✓ Paying taxes

Italy made paying taxes easier by allowing full cost of labor to be deductible for regional tax on productive activities (IRAP) purposes, as well as updating coefficients used for calculation of tax on real estate (IMU) and municipal service tax (TASI). Furthermore the electronic system for preparing and paying labor taxes was improved.

Jamaica

x Starting a business

Jamaica made starting a business more difficult by removing the ability to complete next-day company incorporation.

✓ Paying taxes

Jamaica made paying taxes less costly by increasing tax depreciation rates and the initial capital allowance for assets acquired on or after January 1, 2014. Furthermore, companies incorporated for less than 24 months are exempted from paying the minimum business tax. Jamaica also made paying taxes easier by implementing an electronic system for filing of corporate income tax, VAT and social security contributions.

✓ Trading across borders

Jamaica reduced the time of documentary compliance for exporting by implementing ASYCUDA World, an automated customs data management system.

Japan

✓ Paying taxes

Japan made paying taxes easier by disclosing the technical specifications of the eTax platform and allowing the upload of additional information in comma separated value (CSV) format. The restoration surtax was also abolished. However, a local corporation tax was introduced and the rates of special local corporation tax, inhabitants tax and enterprise tax were raised.

Welfare pension premiums were also raised. These reforms apply to both Tokyo and Osaka. However, the rate for health insurance contributions paid by employers was reduced only in Osaka.

Jordan

✓ Paying taxes

Jordan made paying taxes less costly by increasing the depreciation rates for some fixed assets.

✓ Trading across borders

Jordan made exporting and importing easier by streamlining customs clearance processes, advancing the use of a single window and improving infrastructure at the Port of Aqaba.

Kazakhstan

✓ Starting a business

Kazakhstan simplified the process of starting a business by abolishing the requirement to notarize company documents and founders' signatures.

✓ Dealing with construction permits

Kazakhstan made dealing with construction permits easier by introducing a single window and streamlining procedures.

✓ Getting electricity

Kazakhstan streamlined the process of obtaining an electricity connection by eliminating the need for an official excavation permit and an inspection by the State Energy Supervision Committee. Kazakhstan also reduced the time needed to fulfill utility technical requirements and to sign supply contracts. The reliability of the power supply in Kazakhstan was also improved following the establishment of normative levels for the annual system average interruption duration index (SAIDI) and system average interruption frequency index (SAIFI).

✓ Protecting minority investors

Kazakhstan strengthened minority investor protections by introducing greater requirements for immediate disclosure of related-party transactions

to the public, increasing shareholder rights and role in major corporate decisions, clarifying ownership and control structures and requiring greater corporate transparency.

✓ Trading across borders

Kazakhstan made exporting less costly by removing two export documents required for customs clearance.

✓ Enforcing contracts

Kazakhstan made enforcing contracts easier by adopting a new code of civil procedure and by regulating the maximum number of adjournments that can be granted by a judge in a given case.

✓ Resolving insolvency

Kazakhstan made resolving insolvency easier by changing voting procedures for reorganization plans and providing protections to creditors who vote against such plans. Additionally, creditors were granted greater access to information about the debtor during insolvency proceedings and allowed to challenge decisions affecting their rights.

Labor market regulation

Kazakhstan adopted a new labor code that decreased the wage premium for work on weekly holidays, eliminated the requirement to reassign employees before making them redundant, extended the maximum duration of probationary periods and introduced mandatory out-of-court mediation procedures before parties can file claims in court.

Kenya

✓ Starting a business

Kenya made starting a business easier by removing the stamp duty fees required for the nominal capital, memorandum and articles of association. Kenya also eliminated requirements to sign the declaration of compliance before a commissioner of oaths. However, Kenya also made starting a business more expensive by introducing a flat fee for company incorporation.

✓ Getting electricity

Kenya streamlined the process of getting electricity by introducing the use of a geographic information system which eliminates the need to conduct a site visit, thereby reducing the time and interactions needed to obtain an electricity connection.

✓ Registering property

Kenya made registering property easier by increasing the transparency at its land registry and cadaster.

✓ Protecting minority investors

Kenya strengthened minority investor protections by introducing greater requirements for disclosure of related-party transactions to the board of directors, by making it easier to sue directors in cases of prejudicial related-party transactions and by allowing the rescission of related-party transactions that are shown to harm the company.

✓ Resolving insolvency

Kenya made resolving insolvency easier by introducing a reorganization procedure, facilitating continuation of the debtor's business during insolvency proceedings and by introducing regulations for insolvency practitioners.

Korea, Rep.

✓ Starting a business

Korea made starting a business faster by eliminating post-registration procedures.

Kosovo

✓ Paying taxes

Kosovo made paying taxes easier by introducing an online system for filing and paying VAT and social security contributions, and it made paying taxes less costly by allowing more types of expenses to be deducted for the calculation of corporate income tax.

✓ Trading across borders

Kosovo reduced the time and cost of documentary compliance and the time of border compliance for exporting by improving its automated customs data management system, streamlining customs clearance processes and

implementing the Albania-Kosovo Transit Corridor.

Kuwait

x Starting a business

Kuwait made starting a business more difficult by increasing the time needed to register by requiring companies to submit the original documents both online and in person.

✓ Trading across borders

Kuwait made exporting and importing easier by introducing customs electronic links and facilitating the electronic exchange of information among various agencies.

Kyrgyz Republic

✓ Trading across borders

The Kyrgyz Republic decreased the time and cost needed for exporting by becoming a member of the Eurasian Economic Union.

Lao PDR

✓ Starting a business

The Lao People's Democratic Republic made the process of starting a business faster by implementing simplified procedures for obtaining a license and a registered company seal.

✓ Getting electricity

Lao PDR improved the regulation of outages by beginning to record data for the annual system average interruption duration index (SAIDI) and system average interruption frequency index (SAIFI).

Latvia

✓ Getting credit

Latvia improved access to credit information by launching a private credit bureau.

✓ Paying taxes

Latvia made paying taxes less complicated by improving its online systems for filing corporate income tax returns and mandatory labor contributions.

Lesotho

✓ Getting credit

Lesotho improved access to credit information by expanding the coverage of its credit bureau.

Liberia

Labor market regulation

Liberia shortened the workweek by increasing the mandatory number of weekly rest hours to 36 consecutive hours with Sunday designated as the weekly holiday. It also mandated a maximum of five overtime hours per week. Liberia also introduced paid annual leave entitlements to employees after one year of employment, extended the duration of paid maternity leave and mandated equal remuneration for work of equal value.

Lithuania

Getting electricity

Lithuania made getting electricity faster by introducing time limits on the utility to conduct necessary connection procedures and lowering the connection tariff.

Macedonia, FYR

✓ Getting credit

The former Yugoslav Republic of Macedonia improved access to credit by amending its laws to implement a functional secured transactions system, provide modern features for the collateral registry and allow parties to grant nonpossessory security rights in a single category of assets with general descriptions.

Protecting minority investors

FYR Macedonia strengthened minority investor protections by increasing shareholder rights and role in major corporate decisions, allowing greater access to corporate information during trial and clarifying ownership and control structures.

x Enforcing contracts

FYR Macedonia made enforcing contracts more difficult by adopting amendments to the Law on Civil Procedure that mandate mediation before filing a claim, thus lengthening the initial phase of judicial proceedings.

✓ Resolving insolvency

FYR Macedonia made resolving insolvency easier by changing voting procedures for the reorganization plans and allowing creditors greater participation in insolvency proceedings.

Madagascar

✓ Starting a business

Madagascar made starting a business easier by reducing the number of procedures needed to register a company.

✓ Dealing with construction permits

Madagascar increased the transparency of dealing with construction permits by publishing construction-related regulations online and free of charge.

✓ Trading across borders

Madagascar made trading across borders easier by simplifying and streamlining customs procedures and implementing an electronic data interchange system, reducing the time for preparation and submission of trade documents for exporting and importing.

Malawi

✓ Starting a business

Malawi made starting a business easier by eliminating the legal requirement to use a company seal.

✓ Getting credit

Malawi strengthened access to credit by adopting a new law on secured transactions that implements a functional secured transactions system and establishes a centralized, noticebased, online collateral registry.

Malaysia

x Starting a business

Malaysia made starting a business more difficult by requiring that companies with an annual revenue of more than MYR 500,000 register as a GST payer.

✓ Getting credit

In Malaysia the credit bureau began to provide consumer credit scores.

✓ Paying taxes

Malaysia made paying taxes easier by introducing an online system for filing and paying goods and services tax (GST) while also making it more complex by replacing sales tax with GST.

Mali

✓ Starting a business

Mali made starting a business easier by reducing the paid-in minimum capital required to register a company.

✓ Getting credit

Mali improved access to credit information by establishing a new credit bureau.

Resolving insolvency

Mali made resolving insolvency easier by introducing a new conciliation procedure for companies in financial difficulties and a simplified preventive settlement procedure for small companies.

Malta

Starting a business

Malta made starting a business easier by offering automatic registration with the Inland Revenue Department following the receipt of the company registration number.

✓ Getting credit

Malta improved access to credit information by launching a new credit registry.

x Paying taxes

Malta made paying taxes more costly by replacing the capital gains tax with a property transfer tax, and increasing the maximum social security contribution paid by employers.

Mauritania

✓ Getting credit

Mauritania improved access to credit information by providing banks and financial institutions with online access to credit registry data.

✓ Protecting minority investors

Mauritania strengthened minority investor protections by requiring prior external review of related-party transactions, by increasing director liability and by expanding shareholders' role in major transactions.

✓ Paying taxes

Mauritania made paying taxes easier by reducing the frequency of both tax filing and payment of social security contributions.

✓ Trading across borders

Mauritania made trading across borders easier by upgrading to the ASYCUDA World electronic data interchange system, which reduced the time for preparation and submission of customs declarations for both exports and imports.

Mauritius

Registering property

Mauritius made registering property easier by digitizing its land records.

Mexico

x Starting a business

Mexico made starting a business more difficult by discontinuing the use of an online portal for tax and business registration. This reform applies to Mexico City.

Registering property

Mexico made registering property easier by digitizing its land records, improving the quality of the land registry infrastructure and making the registration process more efficient. This reform applies to Mexico City.

Labor market regulation

Mexico adopted a resolution that eliminated geographic differences in national minimum wages. Prior to the reform Mexico was divided into two zones—zone A and zone B—with different applicable minimum wages. This reform applies to both Mexico City and Monterrey.

Moldova

x Starting a business

Moldova made starting a business more costly by increasing the cost of company registration.

✓ Getting electricity

Moldova streamlined the process of obtaining a new electricity connection by eliminating the need for new customers with a capacity of less than 200 kilowatts to obtain an inspection from the State Energy Inspectorate.

✓ Paying taxes

Moldova made paying taxes easier by eliminating a requirement to submit social security documents in hard copy. However, Moldova also made paying taxes more costly by raising rates for road tax, environmental levy and health insurance contributions paid by employers.

✓ Enforcing contracts

Moldova made enforcing contracts easier by adopting a new mediation law establishing financial incentives for the parties to attempt mediation.

Mongolia

✓ Paying taxes

Mongolia made paying taxes easier by introducing an electronic system for filing and payment of taxes.

Montenegro

✓ Paying taxes

Montenegro made paying taxes less costly by reducing the personal income tax rate. Montenegro made paying taxes easier by providing an electronic system for filing and paying VAT.

At the same time, Montenegro made paying taxes more costly by increasing the health contribution rate paid by employers.

Morocco

Starting a business

Morocco made the process of starting a business easier by introducing an online platform to reserve a company name and reducing registration fees.

✓ Registering property

Morocco made registering property easier by streamlining the property registration process.

✓ Getting credit

In Morocco the credit bureau began to provide credit scores.

✓ Protecting minority investors

Morocco strengthened minority investor protections by clarifying ownership and control structures and by requiring greater corporate transparency.

✓ Trading across borders

Morocco reduced the time for border compliance for importing by further developing its single window system.

Mozambique

x Starting a business

Mozambique made starting a business more difficult by increasing registration and notary fees.

✓ Getting credit

Mozambique improved access to credit information by enacting a law that allows the establishment of a new credit bureau.

Myanmar

✓ Starting a business

Myanmar made starting a business easier by reducing the cost to register a company. It also simplified the process by removing the requirement to submit a reference letter and a criminal history certificate in order to incorporate a company.

✓ Getting credit

Myanmar improved its credit information system by enacting a law that allows the establishment of a new credit bureau.

x Trading across borders

Myanmar made trading across borders more difficult for traders as they experience higher cost and time delays due to congestion at the port of Yangon.

Labor market regulation

Myanmar introduced a minimum wage and changed the regulation of severance pay.

Nepal

x Dealing with construction permits

Nepal made dealing with construction permits more difficult by increasing the cost of obtaining a building permit.

✓ Trading across borders

Nepal made exporting and importing easier by implementing ASYCUDA World, an electronic data interchange system.

Netherlands

Paying taxes

The Netherlands made paying taxes less costly by lowering the rates paid by employers for health insurance contributions, special unemployment insurance, unemployment insurance and real estate taxes. The Netherlands also made paying taxes easier by improving the online system for paying corporate income tax. However, the Netherlands made paying taxes more costly by increasing the rates for disablement insurance contribution paid by employers, polder board tax and motor tax.

Labor market regulation

The Netherlands reduced the maximum duration of fixed-term contracts from 36 to 24 months. Severance pay was introduced for redundancy dismissals for employees with at least 2 years of continuous employment.

New Zealand

✓ Paying taxes

New Zealand made paying taxes easier by abolishing the cheque levy. New Zealand made paying less costly by decreasing the rate of accident compensation levy paid by employers. At the same time, New Zealand made paying taxes more costly by raising property tax and road user levy rates.

Nicaragua

x Trading across borders

Nicaragua made trading across borders more expensive by introducing a new security fee, increasing the cost of border compliance for exporting and importing.

Niger

✓ Starting a business

Niger made starting a business easier by reducing the time and cost needed to register a company. Niger also eliminated the requirement to notarize a company's bylaws.

✓ Getting credit

Niger improved access to credit information by establishing a new credit bureau.

✓ Protecting minority investors

Niger strengthened minority investor protections by introducing a provision that requires the winning party's legal expenses be reimbursed by the losing party.

✓ Trading across borders

Niger made trading across borders easier by removing the mandatory pre-shipment inspection for imported products.

✓ Enforcing contracts

Niger made enforcing contracts easier by creating a specialized commercial court in Niamey and by adopting a new code of civil procedure that establishes time standards for key court events.

✓ Resolving insolvency

Niger made resolving insolvency easier by introducing a new conciliation procedure for companies in financial difficulties and a simplified preventive settlement procedure for small companies.

Nigeria

✓ Starting a business

Nigeria made starting a business easier by improving online government portals. This reform applies to both Kano and Lagos.

✓ Getting credit

Nigeria strengthened access to credit by creating a centralized collateral registry. This reform applies to both Kano and Lagos.

Norway

✓ Enforcing contracts

Norway made enforcing contracts easier by introducing an electronic filing system for court users.

Labor market regulation

Norway allowed the use of fixed-term contracts for permanent tasks for 12 months.

Oman

✓ Starting a business

Oman made starting a business easier by removing the requirement to pay the minimum capital within three months of incorporation and streamlining the registration of employees.

✓ Trading across borders

Oman reduced the time for border and documentary compliance by introducing a new online single window that allows for rapid electronic clearance of goods.

Pakistan

✓ Registering property

Pakistan improved the quality of land administration by digitizing ownership and land records. This reform applies to Lahore.

✓ Getting credit

Pakistan improved access to credit information guaranteeing by law borrowers' rights to inspect their own data. The credit bureau also expanded its borrower coverage. This reform applies to both Lahore and Karachi.

Trading across borders

Pakistan made exporting and importing easier by enhancing its electronic customs platform. This reform applies to both Lahore and Karachi.

Papua New Guinea

✓ Starting a business

Papua New Guinea reduced the time required to start a business by streamlining business registration at the Investment Promotion Agency (IPA).

✓ Getting credit

Papua New Guinea strengthened access to credit by adopting a new law on secured transactions that implemented a functional secured transactions system and established a centralized, notice-based collateral registry. The new law broadens the scope of assets that can be used as collateral and allows out-of-court enforcement of collateral.

Paraguay

x Getting credit

Paraguay reduced access to credit information by limiting the distribution of historical data on borrowers.

✓ Trading across borders

Paraguay made trading across borders easier by introducing a single window for exporting, which reduced the time required of border and documentary compliance.

Peru

Paying taxes

Peru made paying taxes less costly by decreasing the corporate income tax rate.

Philippines

✓ Dealing with construction permits

The Philippines made dealing with construction permits easier by increasing the transparency of its building regulations.

✓ Paying taxes

The Philippines made paying taxes easier by introducing an online system for filing and paying health contributions and by allowing for the online corporate income tax and VAT returns to be completed offline.

Poland

✓ Dealing with construction permits

Poland made dealing with construction permits simpler by streamlining the process of obtaining a building permit.

✓ Getting electricity

Poland made getting an electricity connection faster by eliminating the need to secure an excavation permit for external connection works, which reduced the time of mentioned works.

✓ Resolving insolvency

Poland made resolving insolvency easier by introducing new restructuring mechanisms, changing voting procedures for restructuring plans and allowing creditors greater participation in insolvency proceedings. It also established a central restructuring and bankruptcy register and released guidelines for the remuneration of insolvency representatives.

Labor market regulation

Poland reduced the maximum duration of fixed term contracts to 33 months and limited the total number of fixed-term contracts between the same employer and employee to three.

Portugal

✓ Getting electricity

Portugal made getting an electricity connection faster by reducing the time required to approve electrical connection requests.

✓ Paying taxes

Portugal made paying taxes easier and less costly by using better accounting software and enhancing the online filing system of taxes and decreasing the corporate income tax rate.

Labor market regulation

Portugal reduced the maximum duration of fixed-term contracts.

Puerto Rico (U.S.)

✓ Registering property

Puerto Rico (U.S.) made registering property easier by digitizing its land records and improving the quality of infrastructure and transparency of its land administration system.

✓ Paying taxes

Puerto Rico (U.S.) made paying taxes less costly by abolishing gross receipts tax. However, the capital gains tax rate was increased.

Qatar

✓ Starting a business

Qatar made starting a business easier by abolishing the paid-in minimum capital requirement for limited liability companies.

✓ Registering property

Qatar made registering property easier by increasing the transparency at its land registry.

x Protecting minority investors

Qatar weakened minority investor protections by decreasing the rights of shareholders in major decisions, by diminishing ownership and control structures, by reducing requirements for approval of related-party transactions and their disclosure to the board of directors and by limiting the liability of interested directors and board of directors in the event of prejudicial related-party transactions.

Romania

x Starting a business

Romania made starting a business more difficult by increasing the time needed to register for VAT.

Russian Federation

✓ Dealing with construction permits

The Russian Federation made dealing with construction permits easier by removing the requirements to obtain permission to fence the construction site and to obtain approval of the architectural and urban planning design for non-residential buildings. This reform only applies to the city of St. Petersburg.

x Enforcing contracts

Russia made enforcing contracts more difficult by mandating pre-trial resolution before filing a claim, thereby lengthening the initial phase of judicial proceedings. This reform applies to both Moscow and St. Petersburg.

Rwanda

Starting a business

Rwanda made starting a business easier by improving the online registration one-stop shop and streamlining post-registration procedures.

x Dealing with construction permits

Rwanda made dealing with construction permits more cumbersome and expensive by introducing new requirements to obtain a building permit. At the same time, Rwanda also strengthened quality control by establishing required qualifications for architects and engineers.

✓ Registering property

Rwanda made it easier to register property by introducing effective time limits and increasing the transparency of the land administration system.

x Paying taxes

Rwanda made paying taxes more complicated by introducing a requirement that companies file and pay social security contributions monthly instead of quarterly.

✓ Trading across borders

Rwanda made trading across borders easier by removing the mandatory pre-shipment inspection for imported products.

✓ Enforcing contracts

Rwanda made enforcing contracts easier by introducing an electronic case management system for judges and lawyers.

San Marino

✓ Dealing with construction permits

San Marino made dealing with construction permits easier and cheaper by reducing the cost and streamlining the process of obtaining a building permit.

✓ Paying taxes

San Marino made paying taxes less costly by introducing a 50% reduction of corporate income tax for new companies.

São Tomé and Príncipe

Labor market regulation

São Tomé and Príncipe adopted a minimum wage for the private sector.

Saudi Arabia

✓ Starting a business

Saudi Arabia made starting a business easier by reducing the time to notarize a company's articles of association.

✓ Protecting minority investors

Saudi Arabia strengthened minority investor protections by strengthening ownership and control structures of companies and by increasing corporate transparency requirements.

x Paying taxes

Saudi Arabia made paying taxes more difficult by introducing a more complex income tax return.

Labor market regulation

Saudi Arabia increased the length of the notice period for redundancy dismissals.

Senegal

✓ Registering property

Senegal made registering property easier by increasing transparency at its land registry and cadaster.

✓ Getting credit

Senegal improved access to credit information by establishing a new credit bureau.

✓ Paying taxes

Senegal made paying taxes less costly by reducing the maximum cap for corporate income tax and implementing more efficient accounting systems and software.

✓ Resolving insolvency

Senegal made resolving insolvency easier by introducing a new conciliation procedure for companies in financial difficulties and a simplified preventive settlement procedure for small companies.

Serbia

✓ Starting a business

Serbia simplified the process of starting a business by reducing the time to register a company.

✓ Dealing with construction permits

Serbia made dealing with construction permits faster by implementing an online system and streamlining the process of obtaining building permits.

✓ Registering property

Serbia simplified property transfer process by introducing effective time limits.

Sierra Leone

✓ Starting a business

Sierra Leone made starting a business easier by reducing registration fees.

Singapore

✓ Dealing with construction permits

Singapore made dealing with construction permits easier by streamlining procedures and improving the online one-stop shop.

Registering property

Singapore made it easier to transfer a property by introducing an independent mechanism for reporting errors on titles and maps.

Paying taxes

Singapore made paying taxes easier by introducing improvements to the online system for filing corporate income tax returns and VAT returns. At the same, the social security contribution rate paid by employers increased and the rebate of 30% on vehicle tax expired.

Slovak Republic

✓ Paying taxes

The Slovak Republic made paying taxes less costly and easier by reducing the motor vehicle tax and the number of property tax payments.

Solomon Islands

✓ Getting credit

The Solomon Islands improved access to credit information by establishing a credit bureau.

South Africa

Starting a business

South Africa made starting a business easier by introducing an online portal to search for a company name.

x Registering property

South Africa made it more expensive to transfer property by increasing the property transfer tax.

x Paying taxes

South Africa made paying taxes more costly by increasing the rates of vehicle tax and property tax. At the same time the rate of social security contributions

paid by employers was reduced. South Africa made paying taxes more complicated by increasing the time it takes to prepare VAT returns.

Spain

✓ Paying taxes

Spain made paying taxes less costly by reducing the property tax rate, vehicle tax rate, tax on property transfer, and abolishing the environmental fee. Spain made paying taxes easier by introducing a new electronic system for filing social security contributions.

✓ Enforcing contracts

Spain made enforcing contracts easier by introducing a mandatory electronic filing system for court users.

Sri Lanka

✓ Starting a business

Sri Lanka made starting a business easier by removing the stamp duty on newly issued shares.

✓ Protecting minority investors

Sri Lanka strengthened minority investor protections by requiring board and in some cases shareholder approval of related-party transactions and by requiring that such transactions undergo external review.

St. Kitts and Nevis

x Registering property

Saint Kitts and Nevis made it more difficult to transfer property due to a backlog of registration of property transfers at the Supreme Court Registry. Hovever, the stamp duty was reduced for transferring property.

St. Lucia

x Getting electricity

The utility made getting electricity more difficult by introducing a requirement to obtain a current land registry extract to get a new connection.

✓ Trading across borders

St. Lucia made exporting and importing easier by upgrading its electronic data interchange system and linking the customs and port authorities through a common online platform.

Sudan

x Starting a business

Sudan made starting a business more difficult by increasing the cost of a company seal.

x Protecting minority investors

Sudan strengthened minority investor protections by introducing greater requirements for disclosure of related-party transactions to the board of directors and granting shareholders preemption rights in limited liability companies. However, Sudan weakened minority investor protections by making it more difficult to sue directors in case of prejudicial related-party transactions, decreasing shareholder rights and role in major corporate decisions and undermining ownership and control structures.

Sweden

✓ Registering property

Sweden made it easier to transfer a property by increasing administrative efficiency and introducing an independent and separate mechanism for reporting errors on maps.

Syrian Arab Republic

x Starting a business

The Syrian Arab Republic made starting a business more difficult by increasing the time for company registration and more costly by increasing fees for post-registration procedures.

x Registering property

Syria made registering property more complex by requiring a security clearance prior to transferring the property.

✓ Enforcing contracts

Syria made enforcing contracts easier by adopting a new code of civil procedure.

Tajikistan

x Starting a business

Tajikistan made starting a business more difficult by requiring that companies with annual revenue of more than SM 500,000 register as a VAT payer.

Paying taxes

Tajikistan made paying taxes easier by introducing electronic invoices and expanding the electronic system for filing and paying taxes to include road tax. It also made paying taxes less costly by reducing road tax rates. On the other hand, land tax rates were increased.

Tanzania

✓ Getting credit

The credit bureau in Tanzania expanded credit bureau borrower coverage and began to distribute credit data from retailers.

x Paying taxes

Tanzania made paying taxes more complicated by increasing the frequency of filing of the skills development levy and more costly by introducing a workers' compensation tariff paid by employers.

Thailand

Starting a business

Thailand made starting a business easier by creating a single window for registration payment and reducing the time needed to obtain a company seal.

✓ Getting credit

Thailand improved access to credit information by starting to provide credit scores to banks and financial institutions.

✓ Resolving insolvency

Thailand made resolving insolvency easier by introducing new restructuring for small and medium-size companies and by streamlining provisions related to company liquidation.

Togo

✓ Getting credit

Togo improved access to credit information by introducing regulations that govern the licensing and functioning of credit bureaus in UEMOA member states.

✓ Paying taxes

Togo made paying taxes easier by streamlining the administrative process of complying with tax obligations.

✓ Trading across borders

Togo made trading across borders easier by implementing an electronic single window system, which reduced the time for border and documentary compliance for both exporting and importing.

✓ Resolving insolvency

Togo made resolving insolvency easier by introducing a new conciliation procedure for companies in financial difficulties and a simplified preventive settlement procedure for small companies.

Tonga

x Dealing with construction permits

Tonga made dealing with construction permits more complex by introducing two new procedures.

Tunisia

✓ Getting credit

Tunisia strengthened credit reporting by starting to distribute historical credit information and credit information from a telecommunications company.

Turkey

✓ Starting a business

Turkey made starting a business easier by allowing new companies to automatically receive potential tax identification number online through the Central Registration Recording System.

✓ Paying taxes

Turkey made paying taxes easier by introducing electronic invoicing and electronic bookkeeping. At the same time, however, Turkey also increased the rate of transaction tax applicable on checks.

Uganda

✓ Starting a business

Uganda made starting a business easier by eliminating the requirement that a commissioner of oaths must sign compliance declarations.

Paying taxes

Uganda made paying taxes easier by eliminating a requirement for tax returns to be submitted in paper copy following online submission. At the same time, Uganda increased the stamp duty for insurance contracts.

✓ Trading across borders

Uganda made trading across borders easier by constructing the Malaba One-Stop Border Post, which reduced border compliance time for exports.

Ukraine

✓ Protecting minority investors

Ukraine strengthened minority investor protections by requiring interested director or shareholder to be excluded from the vote, by requiring that proposed related-party transactions undergo external review, by introducing remedies in cases where related-party transactions are harmful to the company and also clarifying ownership and control structures.

✓ Enforcing contracts

Ukraine made enforcing contracts easier by introducing a system that allows users to pay court fees electronically.

United Arab Emirates

✓ Starting a business

The United Arab Emirates made it easier to start a business by streamlining name reservation and articles of association notarization and

merging registration procedures with the Ministry of Human Resources and General Pensions and Social Security Authority.

Dealing with construction permits

The United Arab Emirates made dealing with construction permits easier by implementing risk-based inspections and merging the final inspection into the process of obtaining a completion certificate.

✓ Getting electricity

The United Arab Emirates reduced the time required to obtain a new electricity connection by implementing a new program with strict deadlines for reviewing applications, carrying out inspections and meter installations. The United Arab Emirates also introduced compensation for power outages.

✓ Registering property

The United Arab Emirates made registering property easier by increasing the transparency at its land registry.

✓ Protecting minority investors

The United Arab Emirates strengthened minority investor protections by increasing shareholder rights and role in major corporate decisions, clarifying ownership and control structures and requiring greater corporate transparency.

Labor market regulation

The United Arab Emirates reduced the duration of a single fixed-term contract from 48 to 24 month.

Uruguay

x Starting a business

Uruguay made starting a business more costly by increasing the value of the official fiscal unit used for the payment of government fees.

✓ Paying taxes

Uruguay made paying taxes easier by introducing an electronic system for paying social security contributions. Online filing was already in place.

Uzbekistan

✓ Registering property

Uzbekistan made transferring a property easier by increasing transparency of information.

✓ Protecting minority investors

Uzbekistan strengthened minority investor protections by clarifying ownership and control structures.

✓ Paying taxes

Uzbekistan made paying taxes less costly by reducing the unified social payment rate paid by employers and the corporate income tax rate. However, the land tax rates in city of Tashkent increased.

Vanuatu

✓ Starting a business

Vanuatu made starting a business easier by removing registration requirements and digitizing the company register.

✓ Getting credit

Vanuatu improved access to credit by passing a law that allows secured creditors to realize their assets without being subject to priorities of other creditors.

✓ Protecting minority investors

Vanuatu strengthened minority investor protections by increasing shareholder rights and role in major corporate decisions and clarifying ownership and control structures.

✓ Resolving insolvency

Vanuatu made resolving insolvency easier by strengthening and modernizing its legal framework in relation to liquidation and receivership proceedings.

Venezuela, RB

x Starting a business

República Bolivariana de Venezuela made starting a business more expensive by raising the value of the tributary unit and lawyers' fees. It also made the process more time consuming by limiting the work schedule of the public sector.

Vietnam

x Starting a business

Vietnam made starting a business more difficult by requiring entrepreneurs to receive approval of the seal sample before using it.

✓ Protecting minority investors

Vietnam strengthened minority investor protections by making it easier to sue directors in cases of prejudicial transactions between interested parties, by increasing shareholder rights and role in major corporate decisions, by strengthening the ownership and control structures of companies and by increasing corporate transparency requirements.

✓ Paying taxes

Vietnam made paying taxes easier and less costly by streamlining the administrative process of complying with tax obligations and abolishing environmental protection fees.

✓ Trading across borders

Vietnam made trading across borders easier by implementing an electronic customs clearance system.

Zambia

x Dealing with construction permits

Zambia made dealing with construction permits more costly by raising the costs associated with submitting a brief to the environmental agency.

✓ Registering property

Zambia made it more affordable to transfer property by decreasing the property transfer tax.

Labor market regulation

Zambia eliminated fixed-term contracts for permanent tasks.

Zimbabwe

✓ Dealing with construction permits

Zimbabwe made dealing with construction permits faster by streamlining the building plan approval process.

✓ Registering property

Zimbabwe made registering property easier by launching an official website containing information on the list of documents and fees for completing a property transaction, as well as, a specific time frame for delivering a legally binding document that proves property ownership.

✓ Getting credit

Zimbabwe improved access to credit information by allowing the establishment of a credit registry.

x Trading across borders

Zimbabwe made trading across borders more difficult by introducing a mandatory pre-shipment inspection for imported products.

Labor market regulation

Zimbabwe reduced severance payments and introduced stricter rules governing fixed-term contracts.

Country Tables

Reform making it easier to do business

✗ Change making it more difficult to do business

AFGHANISTAN		South Asia		CNI nov conito (LICE)	630
Ease of doing business rank (1–190)	183	Overall distance to frontier (DTF) score (0–100)	38.10	GNI per capita (US\$) Population	32,526,562
Lase of doing business falls (1-150)	103	Overall distance to frontier (D11) score (0-100)	30.10	ropulation	32,320,302
Starting a business (rank)	42	Getting credit (rank)	101	✓ Trading across borders (rank)	175
DTF score for starting a business (0–100)	92.08	DTF score for getting credit (0–100)	45.00	DTF score for trading across borders (0–100)	30.63
Procedures (number)	3.5	Strength of legal rights index (0–12)	9	Time to export	
Time (days)	7.5	Depth of credit information index (0–8)	0	Documentary compliance (hours)	228
Cost (% of income per capita)	19.9	Credit bureau coverage (% of adults)	0.0	Border compliance (hours)	48
Minimum capital (% of income per capita)	0.0	Credit registry coverage (% of adults)	0.8	Cost to export	244
B 11 141 4 41 14 (1)	400	D :	400	Documentary compliance (US\$)	344
Dealing with construction permits (rank) DTF score for dealing with construction permits (0–100)	186	Protecting minority investors (rank) DTF score for protecting minority investors (0–100)	189	Border compliance (US\$) Time to import	453
Procedures (number)	22.39	Extent of disclosure index (0–10)	11.67 1	Documentary compliance (hours)	324
Time (days)	356	Extent of disclosure index (0–10) Extent of director liability index (0–10)	1	Border compliance (hours)	96
Cost (% of warehouse value)	82.7	Ease of shareholder suits index (0–10)	3	Cost to import	90
Building quality control index (0–15)	2.5	Extent of shareholder rights index (0–10)	0	Documentary compliance (US\$)	900
building quality control index (0-15)	2.3	Extent of shareholder rights lindex (0–10)	0	Border compliance (US\$)	750
Getting electricity (rank)	159	Extent of ownership and control index (0—10) Extent of corporate transparency index (0—10)	2	border compliance (03\$)	730
DTF score for getting electricity (0–100)	45.04	Extent of corporate transparency mack (o 10)	2	Enforcing contracts (rank)	180
Procedures (number)	6	✗ Paying taxes (rank)	163	DTF score for enforcing contracts (0–100)	31.76
Time (days)	114	DTF score for paying taxes (0–100)	51.29	Time (days)	1,642
Cost (% of income per capita)	2,274.7	Payments (number per year)	20	Cost (% of claim)	29.0
Reliability of supply and transparency of tariffs index (0–8)	0	Time (hours per year)	275	Quality of judicial processes index (0–18)	5.0
	_	Total tax rate (% of profit)	48.3	() j= p ()	
Registering property (rank)	186	Postfiling index (0–100)	0.45	Resolving insolvency (rank)	159
DTF score for registering property (0–100)	27.50	J ,		DTF score for resolving insolvency (0–100)	23.62
Procedures (number)	9			Time (years)	2.0
Time (days)	250			Cost (% of estate)	25.0
Cost (% of property value)	5.0			Recovery rate (cents on the dollar)	26.5
Quality of land administration index (0–30)	3.0			Strength of insolvency framework index (0–16)	3.0
				Strength of hisolyency framework index (0–10)	
	5.0	Fringing & Combinel Asia			
ALBANIA		Europe & Central Asia Overall distance to frontier (DTF) score (0–100)	68 90	GNI per capita (US\$)	4,290
	58	Europe & Central Asia Overall distance to frontier (DTF) score (0–100)	68.90		
ALBANIA			68.90	GNI per capita (US\$)	4,290
ALBANIA Ease of doing business rank (1–190)	58 46 91.73	Overall distance to frontier (DTF) score (0–100) Getting credit (rank) DTF score for getting credit (0–100)		GNI per capita (USS) Population X Trading across borders (rank) DTF score for trading across borders (0–100)	4,290 2,889,167
ALBANIA Ease of doing business rank (1–190) Starting a business (rank) DTF score for starting a business (0–100) Procedures (number)	58 46 91.73 5	Overall distance to frontier (DTF) score (0–100) Getting credit (rank) DTF score for getting credit (0–100) Strength of legal rights index (0–12)	44 65.00 7	GNI per capita (USS) Population X Trading across borders (rank) DTF score for trading across borders (0–100) Time to export	4,290 2,889,167 24 96.29
ALBANIA Ease of doing business rank (1–190) Starting a business (rank) DTF score for starting a business (0–100) Procedures (number) Time (days)	58 46 91.73	Overall distance to frontier (DTF) score (0–100) Getting credit (rank) DTF score for getting credit (0–100) Strength of legal rights index (0–12) Depth of credit information index (0–8)	44 65.00 7 6	GNI per capita (US\$) Population X Trading across borders (rank) DTF score for trading across borders (0–100) Time to export Documentary compliance (hours)	4,290 2,889,167 24 96.29
ALBANIA Ease of doing business rank (1–190) Starting a business (rank) DTF score for starting a business (0–100) Procedures (number) Time (days) Cost (% of income per capita)	58 46 91.73 5 5 10.1	Overall distance to frontier (DTF) score (0–100) Getting credit (rank) DTF score for getting credit (0–100) Strength of legal rights index (0–12) Depth of credit information index (0–8) Credit bureau coverage (% of adults)	44 65.00 7 6 0.0	GNI per capita (USS) Population X Trading across borders (rank) DTF score for trading across borders (0–100) Time to export Documentary compliance (hours) Border compliance (hours)	4,290 2,889,167 24 96.29
ALBANIA Ease of doing business rank (1–190) Starting a business (rank) DTF score for starting a business (0–100) Procedures (number) Time (days)	58 46 91.73 5 5	Overall distance to frontier (DTF) score (0–100) Getting credit (rank) DTF score for getting credit (0–100) Strength of legal rights index (0–12) Depth of credit information index (0–8)	44 65.00 7 6	GNI per capita (USS) Population X Trading across borders (rank) DTF score for trading across borders (0–100) Time to export Documentary compliance (hours) Border compliance (hours) Cost to export	4,290 2,889,167 24 96.29 6 9
ALBANIA Ease of doing business rank (1–190) Starting a business (rank) DTF score for starting a business (0–100) Procedures (number) Time (days) Cost (% of income per capita) Minimum capital (% of income per capita)	58 46 91.73 5 5 10.1 0.0	Overall distance to frontier (DTF) score (0–100) Getting credit (rank) DTF score for getting credit (0–100) Strength of legal rights index (0–12) Depth of credit information index (0–8) Credit bureau coverage (% of adults) Credit registry coverage (% of adults)	44 65.00 7 6 0.0 38.9	GNI per capita (USS) Population X Trading across borders (rank) DTF score for trading across borders (0–100) Time to export Documentary compliance (hours) Border compliance (hours) Cost to export Documentary compliance (USS)	4,290 2,889,167 24 96.29 6 9
ALBANIA Ease of doing business rank (1–190) Starting a business (rank) DTF score for starting a business (0–100) Procedures (number) Time (days) Cost (% of income per capita) Minimum capital (% of income per capita) Dealing with construction permits (rank)	58 46 91.73 5 5 10.1 0.0	Overall distance to frontier (DTF) score (0–100) Getting credit (rank) DTF score for getting credit (0–100) Strength of legal rights index (0–12) Depth of credit information index (0–8) Credit bureau coverage (% of adults) Credit registry coverage (% of adults) Protecting minority investors (rank)	44 65.00 7 6 0.0 38.9	GNI per capita (US\$) Population X Trading across borders (rank) DTF score for trading across borders (0–100) Time to export Documentary compliance (hours) Border compliance (hours) Cost to export Documentary compliance (US\$) Border compliance (US\$)	4,290 2,889,167 24 96.29 6 9
ALBANIA Ease of doing business rank (1–190) Starting a business (rank) DTF score for starting a business (0–100) Procedures (number) Time (days) Cost (% of income per capita) Minimum capital (% of income per capita) Dealing with construction permits (rank) DTF score for dealing with construction permits (0–100)	58 46 91.73 5 5 10.1 0.0	Overall distance to frontier (DTF) score (0–100) Getting credit (rank) DTF score for getting credit (0–100) Strength of legal rights index (0–12) Depth of credit information index (0–8) Credit bureau coverage (% of adults) Credit registry coverage (% of adults) Protecting minority investors (rank) DTF score for protecting minority investors (0–100)	44 65.00 7 6 0.0 38.9	GNI per capita (US\$) Population X Trading across borders (rank) DTF score for trading across borders (0–100) Time to export Documentary compliance (hours) Border compliance (hours) Cost to export Documentary compliance (US\$) Border compliance (US\$) Time to import	4,290 2,889,167 24 96.29 6 9
ALBANIA Ease of doing business rank (1–190) Starting a business (rank) DTF score for starting a business (0–100) Procedures (number) Time (days) Cost (% of income per capita) Minimum capital (% of income per capita) Dealing with construction permits (rank) DTF score for dealing with construction permits (0–100) Procedures (number)	58 46 91.73 5 5 10.1 0.0 106 67.61 16	Overall distance to frontier (DTF) score (0–100) Getting credit (rank) DTF score for getting credit (0–100) Strength of legal rights index (0–12) Depth of credit information index (0–8) Credit bureau coverage (% of adults) Credit registry coverage (% of adults) Protecting minority investors (rank) DTF score for protecting minority investors (0–100) Extent of disclosure index (0–10)	44 65.00 7 6 0.0 38.9 19 71.67 9	GNI per capita (USS) Population X Trading across borders (rank) DTF score for trading across borders (0–100) Time to export Documentary compliance (hours) Border compliance (hours) Cost to export Documentary compliance (US\$) Border compliance (US\$) Time to import Documentary compliance (hours)	4,290 2,889,167 24 96.29 6 9 10 555
ALBANIA Ease of doing business rank (1–190) Starting a business (rank) DTF score for starting a business (0–100) Procedures (number) Time (days) Cost (% of income per capita) Minimum capital (% of income per capita) Dealing with construction permits (rank) DTF score for dealing with construction permits (0–100) Procedures (number) Time (days)	58 46 91.73 5 5 10.1 0.0 106 67.61 16 220	Overall distance to frontier (DTF) score (0–100) Getting credit (rank) DTF score for getting credit (0–100) Strength of legal rights index (0–12) Depth of credit information index (0–8) Credit bureau coverage (% of adults) Credit registry coverage (% of adults) Protecting minority investors (rank) DTF score for protecting minority investors (0–100) Extent of disclosure index (0–10) Extent of director liability index (0–10)	44 65.00 7 6 0.0 38.9 19 71.67 9	GNI per capita (USS) Population X Trading across borders (rank) DTF score for trading across borders (0–100) Time to export Documentary compliance (hours) Border compliance (hours) Cost to export Documentary compliance (US\$) Border compliance (US\$) Time to import Documentary compliance (hours) Border compliance (hours)	4,290 2,889,167 24 96.29 6 9
ALBANIA Ease of doing business rank (1–190) Starting a business (rank) DTF score for starting a business (0–100) Procedures (number) Time (days) Cost (% of income per capita) Minimum capital (% of income per capita) Pealing with construction permits (rank) DTF score for dealing with construction permits (0–100) Procedures (number) Time (days) Cost (% of warehouse value)	58 46 91.73 5 5 10.1 0.0 106 67.61 16 220 3.3	Overall distance to frontier (DTF) score (0–100) Getting credit (rank) DTF score for getting credit (0–100) Strength of legal rights index (0–12) Depth of credit information index (0–8) Credit bureau coverage (% of adults) Credit registry coverage (% of adults) Protecting minority investors (rank) DTF score for protecting minority investors (0–100) Extent of disclosure index (0–10) Extent of director liability index (0–10) Ease of shareholder suits index (0–10)	44 65.00 7 6 0.0 38.9 19 71.67 9 7	GNI per capita (US\$) Population X Trading across borders (rank) DTF score for trading across borders (0–100) Time to export Documentary compliance (hours) Border compliance (hours) Cost to export Documentary compliance (US\$) Border compliance (US\$) Time to import Documentary compliance (hours) Border compliance (hours) Cost to import	4,290 2,889,167 24 96.29 6 9 10 55 8
ALBANIA Ease of doing business rank (1–190) Starting a business (rank) DTF score for starting a business (0–100) Procedures (number) Time (days) Cost (% of income per capita) Minimum capital (% of income per capita) Dealing with construction permits (rank) DTF score for dealing with construction permits (0–100) Procedures (number) Time (days)	58 46 91.73 5 5 10.1 0.0 106 67.61 16 220	Overall distance to frontier (DTF) score (0–100) Getting credit (rank) DTF score for getting credit (0–100) Strength of legal rights index (0–12) Depth of credit information index (0–8) Credit bureau coverage (% of adults) Credit registry coverage (% of adults) Protecting minority investors (rank) DTF score for protecting minority investors (0–100) Extent of director liability index (0–10) Extent of director liability index (0–10) Extent of shareholder suits index (0–10) Extent of shareholder rights index (0–10)	44 65.00 7 6 0.0 38.9 19 71.67 9 7 7	GNI per capita (USS) Population X Trading across borders (rank) DTF score for trading across borders (0–100) Time to export Documentary compliance (hours) Border compliance (hours) Cost to export Documentary compliance (US\$) Border compliance (US\$) Time to import Documentary compliance (hours) Border compliance (hours) Cost to import Documentary compliance (US\$)	4,290 2,889,167 24 96.29 6 9 10 55 8 10
ALBANIA Ease of doing business rank (1–190) Starting a business (rank) DTF score for starting a business (0–100) Procedures (number) Time (days) Cost (% of income per capita) Minimum capital (% of income per capita) Dealing with construction permits (rank) DTF score for dealing with construction permits (0–100) Procedures (number) Time (days) Cost (% of warehouse value) Building quality control index (0–15)	58 46 91.73 5 5 10.1 0.0 106 67.61 16 220 3.3 13.0	Overall distance to frontier (DTF) score (0–100) Getting credit (rank) DTF score for getting credit (0–100) Strength of legal rights index (0–12) Depth of credit information index (0–8) Credit bureau coverage (% of adults) Credit registry coverage (% of adults) Protecting minority investors (rank) DTF score for protecting minority investors (0–100) Extent of disclosure index (0–10) Extent of director liability index (0–10) Extent of shareholder rights index (0–10) Extent of shareholder rights index (0–10) Extent of ownership and control index (0–10)	44 65.00 7 6 0.0 38.9 19 71.67 9 7 7 7	GNI per capita (US\$) Population X Trading across borders (rank) DTF score for trading across borders (0–100) Time to export Documentary compliance (hours) Border compliance (hours) Cost to export Documentary compliance (US\$) Border compliance (US\$) Time to import Documentary compliance (hours) Border compliance (hours) Cost to import	4,290 2,889,167 24 96.29 6 9 10 55 8
ALBANIA Ease of doing business rank (1–190) Starting a business (rank) DTF score for starting a business (0–100) Procedures (number) Time (days) Cost (% of income per capita) Minimum capital (% of income per capita) Dealing with construction permits (rank) DTF score for dealing with construction permits (0–100) Procedures (number) Time (days) Cost (% of warehouse value) Building quality control index (0–15) Getting electricity (rank)	58 46 91.73 5 5 10.1 0.0 1006 67.61 16 220 3.3 13.0	Overall distance to frontier (DTF) score (0–100) Getting credit (rank) DTF score for getting credit (0–100) Strength of legal rights index (0–12) Depth of credit information index (0–8) Credit bureau coverage (% of adults) Credit registry coverage (% of adults) Protecting minority investors (rank) DTF score for protecting minority investors (0–100) Extent of director liability index (0–10) Extent of director liability index (0–10) Extent of shareholder suits index (0–10) Extent of shareholder rights index (0–10)	44 65.00 7 6 0.0 38.9 19 71.67 9 7 7	GNI per capita (USS) Population X Trading across borders (rank) DTF score for trading across borders (0–100) Time to export Documentary compliance (hours) Border compliance (hours) Cost to export Documentary compliance (US\$) Border compliance (US\$) Time to import Documentary compliance (hours) Cost to import Documentary compliance (hours) Border compliance (hours) Cost to import Documentary compliance (US\$) Border compliance (US\$)	4,290 2,889,167 24 96.29 6 9 10 55 8 10
ALBANIA Ease of doing business rank (1–190) Starting a business (rank) DTF score for starting a business (0–100) Procedures (number) Time (days) Cost (% of income per capita) Minimum capital (% of income per capita) Dealing with construction permits (rank) DTF score for dealing with construction permits (0–100) Procedures (number) Time (days) Cost (% of warehouse value) Building quality control index (0–15) Getting electricity (rank) DTF score for getting electricity (0–100)	58 46 91.73 5 5 10.1 0.0 106 67.61 16 220 3.3 13.0	Overall distance to frontier (DTF) score (0–100) Getting credit (rank) DTF score for getting credit (0–100) Strength of legal rights index (0–12) Depth of credit information index (0–8) Credit bureau coverage (% of adults) Credit registry coverage (% of adults) Protecting minority investors (rank) DTF score for protecting minority investors (0–100) Extent of disclosure index (0–10) Extent of director liability index (0–10) Extent of shareholder suits index (0–10) Extent of ownership and control index (0–10) Extent of corporate transparency index (0–10)	44 65.00 7 6 0.0 38.9 19 71.67 9 7 7	GNI per capita (USS) Population X Trading across borders (rank) DTF score for trading across borders (0–100) Time to export Documentary compliance (hours) Border compliance (hours) Cost to export Documentary compliance (USS) Border compliance (USS) Time to import Documentary compliance (hours) Border compliance (hours) Cost to import Documentary compliance (USS) Border compliance (USS) Border compliance (USS)	4,290 2,889,167 24 96.29 6 9 10 55 8 10 10 77
ALBANIA Ease of doing business rank (1–190) Starting a business (rank) DTF score for starting a business (0–100) Procedures (number) Time (days) Cost (% of income per capita) Minimum capital (% of income per capita) Dealing with construction permits (rank) DTF score for dealing with construction permits (0–100) Procedures (number) Time (days) Cost (% of warehouse value) Building quality control index (0–15) Getting electricity (rank) DTF score for getting electricity (0–100) Procedures (number)	58 46 91.73 5 5 10.1 0.0 106 67.61 16 220 3.3 13.0 156 48.30 6	Overall distance to frontier (DTF) score (0–100) Getting credit (rank) DTF score for getting credit (0–100) Strength of legal rights index (0–12) Depth of credit information index (0–8) Credit bureau coverage (% of adults) Credit registry coverage (% of adults) Protecting minority investors (rank) DTF score for protecting minority investors (0–100) Extent of disclosure index (0–10) Extent of director liability index (0–10) Extent of shareholder suits index (0–10) Extent of ownership and control index (0–10) Extent of corporate transparency index (0–10)	44 65.00 7 6 0.0 38.9 19 71.67 7 7 7 6 7	GNI per capita (USS) Population X Trading across borders (rank) DTF score for trading across borders (0–100) Time to export Documentary compliance (hours) Border compliance (hours) Cost to export Documentary compliance (USS) Border compliance (USS) Time to import Documentary compliance (hours) Border compliance (hours) Cost to import Documentary compliance (USS) Border compliance (USS) Border compliance (USS) Border compliance (USS) Border compliance (USS)	4,290 2,889,167 24 96.29 6 9 10 55 8 10 10 77
ALBANIA Ease of doing business rank (1–190) Starting a business (rank) DTF score for starting a business (0–100) Procedures (number) Time (days) Cost (% of income per capita) Minimum capital (% of income per capita) Dealing with construction permits (rank) DTF score for dealing with construction permits (0–100) Procedures (number) Time (days) Cost (% of warehouse value) Building quality control index (0–15) Getting electricity (rank) DTF score for getting electricity (0–100) Procedures (number) Time (days)	58 46 91.73 5 5 10.1 0.0 106 67.61 16 220 3.3 13.0 156 48.30 6 134	Overall distance to frontier (DTF) score (0–100) Getting credit (rank) DTF score for getting credit (0–100) Strength of legal rights index (0–12) Depth of credit information index (0–8) Credit bureau coverage (% of adults) Credit registry coverage (% of adults) Protecting minority investors (rank) DTF score for protecting minority investors (0–100) Extent of disclosure index (0–10) Extent of director liability index (0–10) Extent of shareholder rights index (0–10) Extent of cownership and control index (0–10) Extent of corporate transparency index (0–10) V Paying taxes (rank) DTF score for paying taxes (0–100)	44 65.00 7 6 0.0 38.9 19 71.67 9 7 7 7 7 7 7 6 7	GNI per capita (USS) Population X Trading across borders (rank) DTF score for trading across borders (0–100) Time to export Documentary compliance (hours) Border compliance (hours) Cost to export Documentary compliance (US\$) Border compliance (US\$) Time to import Documentary compliance (hours) Cost to import Documentary compliance (US\$) Border compliance (US\$) Border compliance (US\$) Enforcing contracts (rank) DTF score for enforcing contracts (0–100) Time (days)	4,290 2,889,167 24 96.29 6 9 10 555 8 10 10 77 116 53.66 525
ALBANIA Ease of doing business rank (1–190) Starting a business (rank) DTF score for starting a business (0–100) Procedures (number) Time (days) Cost (% of income per capita) Minimum capital (% of income per capita) Pealing with construction permits (rank) DTF score for dealing with construction permits (0–100) Procedures (number) Time (days) Cost (% of warehouse value) Building quality control index (0–15) Getting electricity (rank) DTF score for getting electricity (0–100) Procedures (number) Time (days) Cost (% of income per capita)	58 46 91.73 5 5 10.1 0.0 106 67.61 16 220 3.3 13.0 156 48.30 6 134 515.5	Overall distance to frontier (DTF) score (0–100) Getting credit (rank) DTF score for getting credit (0–100) Strength of legal rights index (0–12) Depth of credit information index (0–8) Credit bureau coverage (% of adults) Credit registry coverage (% of adults) Protecting minority investors (rank) DTF score for protecting minority investors (0–100) Extent of disclosure index (0–10) Extent of director liability index (0–10) Extent of shareholder rights index (0–10) Extent of shareholder rights index (0–10) Extent of covenship and control index (0–10) Extent of corporate transparency index (0–10) Paying taxes (rank) DTF score for paying taxes (0–100) Payments (number per year)	44 65.00 7 6 0.0 38.9 19 71.67 9 7 7 7 6 6 7	GNI per capita (USS) Population X Trading across borders (rank) DTF score for trading across borders (0–100) Time to export Documentary compliance (hours) Border compliance (hours) Cost to export Documentary compliance (USS) Border compliance (USS) Time to import Documentary compliance (hours) Cost to import Documentary compliance (USS) Border compliance (USS) Border compliance (USS) Border compliance (USS) Border compliance (USS) Cost to import Documentary compliance (USS) Border compliance (USS) Cost (% of claim)	4,290 2,889,167 24 96.29 6 9 10 55 8 10 77 116 53.66 525 34.9
ALBANIA Ease of doing business rank (1–190) Starting a business (rank) DTF score for starting a business (0–100) Procedures (number) Time (days) Cost (% of income per capita) Minimum capital (% of income per capita) Dealing with construction permits (rank) DTF score for dealing with construction permits (0–100) Procedures (number) Time (days) Cost (% of warehouse value) Building quality control index (0–15) Getting electricity (rank) DTF score for getting electricity (0–100) Procedures (number) Time (days)	58 46 91.73 5 5 10.1 0.0 106 67.61 16 220 3.3 13.0 156 48.30 6 134	Overall distance to frontier (DTF) score (0–100) Getting credit (rank) DTF score for getting credit (0–100) Strength of legal rights index (0–12) Depth of credit information index (0–8) Credit bureau coverage (% of adults) Credit registry coverage (% of adults) Protecting minority investors (rank) DTF score for protecting minority investors (0–100) Extent of disclosure index (0–10) Extent of director liability index (0–10) Extent of shareholder suits index (0–10) Extent of ownership and control index (0–10) Extent of corporate transparency index (0–10) Extent of corporate transparency index (0–10) Payments (number per year) Time (hours per year)	44 65.00 7 6 0.0 38.9 19 71.67 7 7 7 7 7 6 7 7 7 7 7 7 7 7 8 9 7 7 7 7 7 8 9 7 9 9 7 9 9 9 7 9 9 7 9 9 9 9	GNI per capita (USS) Population X Trading across borders (rank) DTF score for trading across borders (0–100) Time to export Documentary compliance (hours) Border compliance (hours) Cost to export Documentary compliance (US\$) Border compliance (US\$) Time to import Documentary compliance (hours) Cost to import Documentary compliance (US\$) Border compliance (US\$) Border compliance (US\$) Enforcing contracts (rank) DTF score for enforcing contracts (0–100) Time (days)	4,290 2,889,167 24 96.29 6 9 10 555 8 10 10 77 116 53.66 525
ALBANIA Ease of doing business rank (1–190) Starting a business (rank) DTF score for starting a business (0–100) Procedures (number) Time (days) Cost (% of income per capita) Minimum capital (% of income per capita) Dealing with construction permits (rank) DTF score for dealing with construction permits (0–100) Procedures (number) Time (days) Cost (% of warehouse value) Building quality control index (0–15) Getting electricity (rank) DTF score for getting electricity (0–100) Procedures (number) Time (days) Cost (% of income per capita) Reliability of supply and transparency of tariffs index (0–8)	58 46 91.73 5 5 10.1 0.0 106 67.61 16 220 3.3 13.0 156 48.30 6 134 515.5 0	Overall distance to frontier (DTF) score (0–100) Getting credit (rank) DTF score for getting credit (0–100) Strength of legal rights index (0–12) Depth of credit information index (0–8) Credit bureau coverage (% of adults) Credit registry coverage (% of adults) Protecting minority investors (rank) DTF score for protecting minority investors (0–100) Extent of disclosure index (0–10) Extent of director liability index (0–10) Extent of shareholder suits index (0–10) Extent of ownership and control index (0–10) Extent of corporate transparency index (0–10) V Paying taxes (rank) DTF score for paying taxes (0–100) Payments (number per year) Time (hours per year) Total tax rate (% of profit)	44 65.00 7 6 0.0 38.9 19 71.67 7 7 7 6 7 7 7.9 97 70.96 34 261 36.5	GNI per capita (USS) Population X Trading across borders (rank) DTF score for trading across borders (0–100) Time to export Documentary compliance (hours) Border compliance (hours) Cost to export Documentary compliance (US\$) Border compliance (US\$) Time to import Documentary compliance (hours) Border compliance (hours) Cost to import Documentary compliance (US\$) Border compliance (US\$) Border compliance (US\$) Border compliance (US\$) Border compliance (US\$) Cost to import Documentary compliance (US\$) Border compliance (US\$) Cost (% of claim) Quality of judicial processes index (0–18)	4,290 2,889,167 24 96.29 6 9 10 555 8 10 10 77 116 53.66 525 34.9 6.0
ALBANIA Ease of doing business rank (1–190) Starting a business (rank) DTF score for starting a business (0–100) Procedures (number) Time (days) Cost (% of income per capita) Minimum capital (% of income per capita) Dealing with construction permits (rank) DTF score for dealing with construction permits (0–100) Procedures (number) Time (days) Cost (% of warehouse value) Building quality control index (0–15) Getting electricity (rank) DTF score for getting electricity (0–100) Procedures (number) Time (days) Cost (% of income per capita) Reliability of supply and transparency of tariffs index (0–8) Registering property (rank)	58 46 91.73 5 5 10.1 0.0 106 67.61 16 220 3.3 13.0 156 48.30 6 134 515.5 0	Overall distance to frontier (DTF) score (0–100) Getting credit (rank) DTF score for getting credit (0–100) Strength of legal rights index (0–12) Depth of credit information index (0–8) Credit bureau coverage (% of adults) Credit registry coverage (% of adults) Protecting minority investors (rank) DTF score for protecting minority investors (0–100) Extent of disclosure index (0–10) Extent of director liability index (0–10) Extent of shareholder suits index (0–10) Extent of ownership and control index (0–10) Extent of corporate transparency index (0–10) Extent of corporate transparency index (0–10) Payments (number per year) Time (hours per year)	44 65.00 7 6 0.0 38.9 19 71.67 7 7 7 7 7 6 7 7 7 7 7 7 7 7 8 9 7 7 7 7 7 8 9 7 9 9 7 9 9 9 7 9 9 7 9 9 9 9	GNI per capita (USS) Population X Trading across borders (rank) DTF score for trading across borders (0–100) Time to export Documentary compliance (hours) Border compliance (hours) Cost to export Documentary compliance (US\$) Border compliance (US\$) Time to import Documentary compliance (hours) Border compliance (hours) Cost to import Documentary compliance (US\$) Border compliance (US\$) Border compliance (US\$) Border compliance (US\$) Cost to import Documentary compliance (US\$) Border compliance (US\$) Cost (might be a contract (rank) DTF score for enforcing contracts (0–100) Time (days) Cost (% of claim) Quality of judicial processes index (0–18) Resolving insolvency (rank)	4,290 2,889,167 24 96.29 6 9 10 55 8 10 77 116 53.66 525 34.9 6.0
ALBANIA Ease of doing business rank (1–190) Starting a business (rank) DTF score for starting a business (0–100) Procedures (number) Time (days) Cost (% of income per capita) Minimum capital (% of income per capita) Dealing with construction permits (rank) DTF score for dealing with construction permits (0–100) Procedures (number) Time (days) Cost (% of warehouse value) Building quality control index (0–15) Getting electricity (rank) DTF score for getting electricity (0–100) Procedures (number) Time (days) Cost (% of income per capita) Reliability of supply and transparency of tariffs index (0–8) Registering property (rank) DTF score for registering property (0–100)	58 46 91.73 5 5 10.1 0.0 106 67.61 16 220 3.3 13.0 156 48.30 6 134 515.5 0 106 58.77	Overall distance to frontier (DTF) score (0–100) Getting credit (rank) DTF score for getting credit (0–100) Strength of legal rights index (0–12) Depth of credit information index (0–8) Credit bureau coverage (% of adults) Credit registry coverage (% of adults) Protecting minority investors (rank) DTF score for protecting minority investors (0–100) Extent of disclosure index (0–10) Extent of director liability index (0–10) Extent of shareholder suits index (0–10) Extent of ownership and control index (0–10) Extent of corporate transparency index (0–10) V Paying taxes (rank) DTF score for paying taxes (0–100) Payments (number per year) Time (hours per year) Total tax rate (% of profit)	44 65.00 7 6 0.0 38.9 19 71.67 7 7 7 6 7 7 7.9 97 70.96 34 261 36.5	GNI per capita (USS) Population X Trading across borders (rank) DTF score for trading across borders (0–100) Time to export Documentary compliance (hours) Border compliance (hours) Cost to export Documentary compliance (US\$) Border compliance (US\$) Time to import Documentary compliance (hours) Border compliance (hours) Cost to import Documentary compliance (US\$) Border compliance (US\$) Border compliance (US\$) Border compliance (US\$) Cost (of compliance (US\$) Enforcing contracts (rank) DTF score for enforcing contracts (0–100) Time (days) Cost (% of claim) Quality of judicial processes index (0–18) Resolving insolvency (rank) DTF score for resolving insolvency (0–100)	4,290 2,889,167 24 96.29 6 9 10 55 8 10 10 77 116 53.66 525 34.9 6.0
ALBANIA Ease of doing business rank (1–190) Starting a business (rank) DTF score for starting a business (0–100) Procedures (number) Time (days) Cost (% of income per capita) Minimum capital (% of income per capita) Dealing with construction permits (rank) DTF score for dealing with construction permits (0–100) Procedures (number) Time (days) Cost (% of warehouse value) Building quality control index (0–15) Getting electricity (rank) DTF score for getting electricity (0–100) Procedures (number) Time (days) Cost (% of income per capita) Reliability of supply and transparency of tariffs index (0–8) Registering property (rank) DTF score for registering property (0–100) Procedures (number)	58 46 91.73 5 5 10.1 0.0 106 67.61 16 220 3.3 13.0 156 48.30 6 134 515.5 0 106 58.77 6	Overall distance to frontier (DTF) score (0–100) Getting credit (rank) DTF score for getting credit (0–100) Strength of legal rights index (0–12) Depth of credit information index (0–8) Credit bureau coverage (% of adults) Credit registry coverage (% of adults) Protecting minority investors (rank) DTF score for protecting minority investors (0–100) Extent of disclosure index (0–10) Extent of director liability index (0–10) Extent of shareholder suits index (0–10) Extent of ownership and control index (0–10) Extent of corporate transparency index (0–10) V Paying taxes (rank) DTF score for paying taxes (0–100) Payments (number per year) Time (hours per year) Total tax rate (% of profit)	44 65.00 7 6 0.0 38.9 19 71.67 7 7 7 6 7 7 7.9 97 70.96 34 261 36.5	GNI per capita (USS) Population X Trading across borders (rank) DTF score for trading across borders (0–100) Time to export Documentary compliance (hours) Border compliance (hours) Cost to export Documentary compliance (US\$) Border compliance (US\$) Time to import Documentary compliance (hours) Border compliance (hours) Cost to import Documentary compliance (US\$) Border compliance (US\$) Enforcing contracts (rank) DTF score for enforcing contracts (0–100) Time (days) Cost (% of claim) Quality of judicial processes index (0–18) Resolving insolvency (rank) DTF score for resolving insolvency (0–100) Time (years)	4,290 2,889,167 24 96.29 6 9 10 55 8 10 77 116 53.66 525 34.9 6.0 43 64.96 2.0
ALBANIA Ease of doing business rank (1–190) Starting a business (rank) DTF score for starting a business (0–100) Procedures (number) Time (days) Cost (% of income per capita) Minimum capital (% of income per capita) Dealing with construction permits (rank) DTF score for dealing with construction permits (0–100) Procedures (number) Time (days) Cost (% of warehouse value) Building quality control index (0–15) Getting electricity (rank) DTF score for getting electricity (0–100) Procedures (number) Time (days) Cost (% of income per capita) Reliability of supply and transparency of tariffs index (0–8) Registering property (rank) DTF score for registering property (0–100) Procedures (number) Time (days) Time (days)	58 46 91.73 5 5 10.1 0.0 106 67.61 16 220 3.3 13.0 156 48.30 6 134 515.5 0	Overall distance to frontier (DTF) score (0–100) Getting credit (rank) DTF score for getting credit (0–100) Strength of legal rights index (0–12) Depth of credit information index (0–8) Credit bureau coverage (% of adults) Credit registry coverage (% of adults) Protecting minority investors (rank) DTF score for protecting minority investors (0–100) Extent of disclosure index (0–10) Extent of director liability index (0–10) Extent of shareholder suits index (0–10) Extent of ownership and control index (0–10) Extent of corporate transparency index (0–10) V Paying taxes (rank) DTF score for paying taxes (0–100) Payments (number per year) Time (hours per year) Total tax rate (% of profit)	44 65.00 7 6 0.0 38.9 19 71.67 7 7 7 6 7 7 7.9 97 70.96 34 261 36.5	GNI per capita (USS) Population X Trading across borders (rank) DTF score for trading across borders (0–100) Time to export Documentary compliance (hours) Border compliance (hours) Cost to export Documentary compliance (US\$) Border compliance (US\$) Time to import Documentary compliance (hours) Border compliance (hours) Cost to import Documentary compliance (US\$) Border compliance (US\$) Enforcing contracts (rank) DTF score for enforcing contracts (0–100) Time (days) Cost (% of claim) Quality of judicial processes index (0–18) Resolving insolvency (rank) DTF score for resolving insolvency (0–100) Time (years) Cost (% of estate)	4,290 2,889,167 24 96.29 6 9 10 555 8 10 10 77 116 53.66 525 34.9 6.0 43 64.96 2.0 10.0
ALBANIA Ease of doing business rank (1–190) Starting a business (rank) DTF score for starting a business (0–100) Procedures (number) Time (days) Cost (% of income per capita) Minimum capital (% of income per capita) Dealing with construction permits (rank) DTF score for dealing with construction permits (0–100) Procedures (number) Time (days) Cost (% of warehouse value) Building quality control index (0–15) Getting electricity (rank) DTF score for getting electricity (0–100) Procedures (number) Time (days) Cost (% of income per capita) Reliability of supply and transparency of tariffs index (0–8) Registering property (rank) DTF score for registering property (0–100) Procedures (number)	58 46 91.73 5 5 10.1 0.0 106 67.61 16 220 3.3 13.0 156 48.30 6 134 515.5 0 106 58.77 6	Overall distance to frontier (DTF) score (0–100) Getting credit (rank) DTF score for getting credit (0–100) Strength of legal rights index (0–12) Depth of credit information index (0–8) Credit bureau coverage (% of adults) Credit registry coverage (% of adults) Protecting minority investors (rank) DTF score for protecting minority investors (0–100) Extent of disclosure index (0–10) Extent of director liability index (0–10) Extent of shareholder suits index (0–10) Extent of ownership and control index (0–10) Extent of corporate transparency index (0–10) V Paying taxes (rank) DTF score for paying taxes (0–100) Payments (number per year) Time (hours per year) Total tax rate (% of profit)	44 65.00 7 6 0.0 38.9 19 71.67 7 7 7 6 7 7 7.9 97 70.96 34 261 36.5	GNI per capita (USS) Population X Trading across borders (rank) DTF score for trading across borders (0–100) Time to export Documentary compliance (hours) Border compliance (hours) Cost to export Documentary compliance (US\$) Border compliance (US\$) Time to import Documentary compliance (hours) Border compliance (hours) Cost to import Documentary compliance (US\$) Border compliance (US\$) Enforcing contracts (rank) DTF score for enforcing contracts (0–100) Time (days) Cost (% of claim) Quality of judicial processes index (0–18) Resolving insolvency (rank) DTF score for resolving insolvency (0–100) Time (years)	4,290 2,889,167 24 96.29 6 9 10 555 8 10 77 116 53.66 525 34.9 6.0 43 64.96 2.0

✗ Change making it more difficult to do business

	ALGERIA Ease of doing business rank (1–190)	156	Middle East & North Africa Overall distance to frontier (DTF) score (0–100)	47.76	GNI per capita (US\$) Population	4,870 39,666,519
~	Starting a business (rank)	142	Getting credit (rank)	175	Trading across borders (rank)	178
	DTF score for starting a business (0–100)	77.54	DTF score for getting credit (0–100)	10.00	DTF score for trading across borders (0–100)	24.15
	Procedures (number) Time (days)	12 20	Strength of legal rights index (0–12) Depth of credit information index (0–8)	2 0	Time to export Documentary compliance (hours)	149
	Cost (% of income per capita)	11.1	Credit bureau coverage (% of adults)	0.0	Border compliance (hours)	118
	Minimum capital (% of income per capita)	0.0	Credit registry coverage (% of adults)	3.0	Cost to export Documentary compliance (US\$)	374
	Dealing with construction permits (rank)	77	Protecting minority investors (rank)	173	Border compliance (US\$)	593
	DTF score for dealing with construction permits (0–100)	71.02	DTF score for protecting minority investors (0–100)	33.33	Time to import	240
	Procedures (number) Time (days)	17 130	Extent of disclosure index (0–10) Extent of director liability index (0–10)	4 1	Documentary compliance (hours) Border compliance (hours)	249 327
	Cost (% of warehouse value)	0.9	Ease of shareholder suits index (0–10)	5	Cost to import	
	Building quality control index (0—15)	10.0	Extent of shareholder rights index (0–10) Extent of ownership and control index (0–10)	3 5	Documentary compliance (US\$) Border compliance (US\$)	400 466
7	Getting electricity (rank)	118	Extent of ownership and control index (0–10)	2	Border compliance (03\$)	400
	DTF score for getting electricity (0–100)	60.58			Enforcing contracts (rank)	102
	Procedures (number) Time (days)	5 180	✓ Paying taxes (rank) DTF score for paying taxes (0–100)	155 53.99	DTF score for enforcing contracts (0–100) Time (days)	55.49 630
	Cost (% of income per capita)	1,330.4	Payments (number per year)	27	Cost (% of claim)	19.9
	Reliability of supply and transparency of tariffs index (0–8)	5	Time (hours per year)	265	Quality of judicial processes index (0–18)	5.5
	Registering property (rank)	162	Total tax rate (% of profit) Postfiling index (0–100)	65.6 49.31	Resolving insolvency (rank)	74
	DTF score for registering property (0–100)	43.83			DTF score for resolving insolvency (0–100)	47.67
	Procedures (number)	10			Time (years)	1.3
	Time (days) Cost (% of property value)	55 7.1			Cost (% of estate) Recovery rate (cents on the dollar)	7.0 50.8
	Quality of land administration index (0–30)	7.0			Strength of insolvency framework index (0–16)	6.5
	ANGOLA		Sub-Saharan Africa		GNI per capita (US\$)	4,180
	Ease of doing business rank (1–190)	182	Overall distance to frontier (DTF) score (0–100)	38.41	Population	25,021,974
V	Starting a business (rank)	144	Getting credit (rank)	181	Trading across borders (rank)	183
	DTF score for starting a business (0–100)	77.34	DTF score for getting credit (0–100)	5.00	DTF score for trading across borders (0–100)	19.27
	Procedures (number) Time (days)	8 36	Strength of legal rights index (0–12) Depth of credit information index (0–8)	1 0	Time to export Documentary compliance (hours)	169
	Cost (% of income per capita)	27.5	Credit bureau coverage (% of adults)	0.0	Border compliance (hours)	240
	Minimum capital (% of income per capita)	0.0	Credit registry coverage (% of adults)	1.9	Cost to export	240
	Dealing with construction permits (rank)	111	Protecting minority investors (rank)	81	Documentary compliance (US\$) Border compliance (US\$)	240 735
	DTF score for dealing with construction permits (0–100)	66.51	DTF score for protecting minority investors (0–100)	55.00	Time to import	
	Procedures (number)	10	Extent of disclosure index (0–10)	4	Documentary compliance (hours)	180
	Time (days) Cost (% of warehouse value)	203 0.6	Extent of director liability index (0–10) Ease of shareholder suits index (0–10)	6 6	Border compliance (hours) Cost to import	276
	Building quality control index (0–15)	6.0	Extent of shareholder rights index (0-10)	7	Documentary compliance (US\$)	460
	Cotting electricity (rank)	171	Extent of ownership and control index (0–10) Extent of corporate transparency index (0–10)	6 4	Border compliance (US\$)	935
	Getting electricity (rank) DTF score for getting electricity (0–100)	40.84	extent of corporate transparency index (0–10)	4	Enforcing contracts (rank)	186
	Procedures (number)	7	✓ Paying taxes (rank)	157	DTF score for enforcing contracts (0–100)	26.26
	Time (days) Cost (% of income per capita)	145 1,195.7	DTF score for paying taxes (0–100) Payments (number per year)	53.23 31	Time (days) Cost (% of claim)	1,296 44.4
	Reliability of supply and transparency of tariffs index (0–8)	0	Time (hours per year)	287	Quality of judicial processes index (0–18)	4.5
	Desistaving property (reals)	170	Total tax rate (% of profit)	48.0	Parabina incolvency (vank)	169
	Registering property (rank) DTF score for registering property (0–100)	170 40.64	Postfiling index (0–100)	27.96	Resolving insolvency (rank) DTF score for resolving insolvency (0–100)	0.00
	Procedures (number)	7			Time (years)	NO PRACTICE
	Time (days) Cost (% of property value)	190 3.0			Cost (% of estate) Recovery rate (cents on the dollar)	NO PRACTICE 0.0
	Quality of land administration index (0–30)	7.0			Strength of insolvency framework index (0–16)	0.0
	ANTIGUA AND BARBUDA		Latin America & Caribbean		GNI per capita (US\$)	13,390
	Ease of doing business rank (1–190)	113	Overall distance to frontier (DTF) score (0–100)	58.04	Population	91,818
	Starting a business (rank)	124	Getting credit (rank)	157	✓ Trading across borders (rank)	110
	DTF score for starting a business (0–100)	81.66	DTF score for getting credit (0–100)	25.00	DTF score for trading across borders (0–100)	65.76
	Procedures (number) Time (days)	9 22	Strength of legal rights index (0–12) Depth of credit information index (0–8)	5 0	Time to export Documentary compliance (hours)	51
	Cost (% of income per capita)	9.4	Credit bureau coverage (% of adults)	0.0	Border compliance (hours)	85
	Minimum capital (% of income per capita)	0.0	Credit registry coverage (% of adults)	0.0	Cost to export	404
	Dealing with construction permits (rank)	107	Protecting minority investors (rank)	87	Documentary compliance (US\$) Border compliance (US\$)	121 546
	DTF score for dealing with construction permits (0–100)	67.41	DTF score for protecting minority investors (0–100)	53.33	Time to import	3.0
	Procedures (number)	16	Extent of disclosure index (0–10) Extent of director liability index (0–10)	4 8	Documentary compliance (hours)	48
				Ä	Border compliance (hours)	85
	Time (days)	110				
			Ease of shareholder suits index (0–10) Extent of shareholder rights index (0–10)	8 4	Cost to import Documentary compliance (US\$)	100
	Time (days) Cost (% of warehouse value) Building quality control index (0—15)	110 0.4 6.0	Ease of shareholder suits index (0–10) Extent of shareholder rights index (0–10) Extent of ownership and control index (0–10)	8 4 5	Cost to import	
	Time (days) Cost (% of warehouse value)	110 0.4	Ease of shareholder suits index (0–10) Extent of shareholder rights index (0–10) Extent of ownership and control index (0–10) Extent of corporate transparency index (0–10)	8 4	Cost to import Documentary compliance (US\$) Border compliance (US\$) Enforcing contracts (rank)	100
	Time (days) Cost (% of warehouse value) Building quality control index (0–15) Getting electricity (rank) DTF score for getting electricity (0–100) Procedures (number)	110 0.4 6.0 35 83.49 4	Ease of shareholder suits index (0–10) Extent of shareholder rights index (0–10) Extent of ownership and control index (0–10) Extent of corporate transparency index (0–10) Paying taxes (rank)	8 4 5 3	Cost to import Documentary compliance (US\$) Border compliance (US\$) Enforcing contracts (rank) DTF score for enforcing contracts (0–100)	100 546 35 68.11
	Time (days) Cost (% of warehouse value) Building quality control index (0–15) Getting electricity (rank) DTF score for getting electricity (0–100) Procedures (number) Time (days)	110 0.4 6.0 35 83.49 4 42	Ease of shareholder suits index (0–10) Extent of shareholder rights index (0–10) Extent of ownership and control index (0–10) Extent of corporate transparency index (0–10) Paying taxes (rank) DTF score for paying taxes (0–100)	8 4 5 3 160 53.03	Cost to import Documentary compliance (US\$) Border compliance (US\$) Enforcing contracts (rank) DTF score for enforcing contracts (0–100) Time (days)	100 546 35 68.11 476
	Time (days) Cost (% of warehouse value) Building quality control index (0–15) Getting electricity (rank) DTF score for getting electricity (0–100) Procedures (number)	110 0.4 6.0 35 83.49 4	Ease of shareholder suits index (0–10) Extent of shareholder rights index (0–10) Extent of ownership and control index (0–10) Extent of corporate transparency index (0–10) Paying taxes (rank) DTF score for paying taxes (0–100) Payments (number per year) Time (hours per year)	8 4 5 3 160 53.03 57 207	Cost to import Documentary compliance (US\$) Border compliance (US\$) Enforcing contracts (rank) DTF score for enforcing contracts (0–100)	100 546 35 68.11
	Time (days) Cost (% of warehouse value) Building quality control index (0–15) Getting electricity (rank) DTF score for getting electricity (0–100) Procedures (number) Time (days) Cost (% of income per capita) Reliability of supply and transparency of tariffs index (0–8)	110 0.4 6.0 35 83.49 4 42 117.6 5	Ease of shareholder suits index (0–10) Extent of shareholder rights index (0–10) Extent of ownership and control index (0–10) Extent of corporate transparency index (0–10) Paying taxes (rank) DTF score for paying taxes (0–100) Payments (number per year) Time (hours per year) Total tax rate (% of profit)	8 4 5 3 160 53.03 57 207 41.9	Cost to import Documentary compliance (US\$) Border compliance (US\$) Enforcing contracts (rank) DTF score for enforcing contracts (0–100) Time (days) Cost (% of claim) Quality of judicial processes index (0–18)	100 546 35 68.11 476 27.1 11.5
	Time (days) Cost (% of warehouse value) Building quality control index (0–15) Getting electricity (rank) DTF score for getting electricity (0–100) Procedures (number) Time (days) Cost (% of income per capita) Reliability of supply and transparency of tariffs index (0–8) Registering property (rank)	110 0.4 6.0 35 83.49 4 42 117.6 5	Ease of shareholder suits index (0–10) Extent of shareholder rights index (0–10) Extent of ownership and control index (0–10) Extent of corporate transparency index (0–10) Paying taxes (rank) DTF score for paying taxes (0–100) Payments (number per year) Time (hours per year)	8 4 5 3 160 53.03 57 207	Cost to import Documentary compliance (US\$) Border compliance (US\$) Enforcing contracts (rank) DTF score for enforcing contracts (0–100) Time (days) Cost (% of claim) Quality of judicial processes index (0–18) Resolving insolvency (rank)	100 546 35 68.11 476 27.1 11.5
	Time (days) Cost (% of warehouse value) Building quality control index (0–15) Getting electricity (rank) DIF score for getting electricity (0–100) Procedures (number) Time (days) Cost (% of income per capita) Reliability of supply and transparency of tariffs index (0–8) Registering property (rank) DIF score for registering property (0–100) Procedures (number)	110 0.4 6.0 35 83.49 4 42 117.6 5	Ease of shareholder suits index (0–10) Extent of shareholder rights index (0–10) Extent of ownership and control index (0–10) Extent of corporate transparency index (0–10) Paying taxes (rank) DTF score for paying taxes (0–100) Payments (number per year) Time (hours per year) Total tax rate (% of profit)	8 4 5 3 160 53.03 57 207 41.9	Cost to import Documentary compliance (US\$) Border compliance (US\$) Enforcing contracts (rank) DTF score for enforcing contracts (0–100) Time (days) Cost (% of claim) Quality of judicial processes index (0–18) Resolving insolvency (rank) DTF score for resolving insolvency (0–100) Time (years)	100 546 35 68.11 476 27.1 11.5 124 35.12 3.0
	Time (days) Cost (% of warehouse value) Building quality control index (0–15) Getting electricity (rank) DTF score for getting electricity (0–100) Procedures (number) Time (days) Cost (% of income per capita) Reliability of supply and transparency of tariffs index (0–8) Registering property (rank) DTF score for registering property (0–100)	110 0.4 6.0 35 83.49 4 42 117.6 5	Ease of shareholder suits index (0–10) Extent of shareholder rights index (0–10) Extent of ownership and control index (0–10) Extent of corporate transparency index (0–10) Paying taxes (rank) DTF score for paying taxes (0–100) Payments (number per year) Time (hours per year) Total tax rate (% of profit)	8 4 5 3 160 53.03 57 207 41.9	Cost to import Documentary compliance (US\$) Border compliance (US\$) Border compliance (US\$) Enforcing contracts (rank) DIF score for enforcing contracts (0–100) Time (days) Cost (% of claim) Quality of judicial processes index (0–18) Resolving insolvency (rank) DIF score for resolving insolvency (0–100)	100 546 35 68.11 476 27.1 11.5

ARCENTINA			m making it e	asier to do business	
ARGENTINA Ease of doing business rank (1–190)	116	Latin America & Caribbean Overall distance to frontier (DTF) score (0–100)	57.45	GNI per capita (US\$) Population	14,510 43,416,755
Starting a business (rank)	157	Getting credit (rank)	82	✓ Trading across borders (rank)	111
DTF score for starting a business (0–100)	73.56	DTF score for getting credit (0–100)	50.00	DTF score for trading across borders (0–100)	65.36
Procedures (number) Time (days)	14 25	Strength of legal rights index (0–12) Depth of credit information index (0–8)	2 8	Time to export Documentary compliance (hours)	30
Cost (% of income per capita)	9.3	Credit bureau coverage (% of adults)	100.0	Border compliance (hours)	21
Minimum capital (% of income per capita)	0.0	Credit registry coverage (% of adults)	41.6	Cost to export Documentary compliance (US\$)	60
▼ Dealing with construction permits (rank)	173	Protecting minority investors (rank)	51	Border compliance (US\$)	150
DTF score for dealing with construction permits (0–100)	51.17	DTF score for protecting minority investors (0–100)	61.67	Time to import	
Procedures (number) Time (days)	21 341	Extent of disclosure index (0–10) Extent of director liability index (0–10)	7 2	Documentary compliance (hours) Border compliance (hours)	192 60
Cost (% of warehouse value)	2.8	Ease of shareholder suits index (0–10)	6	Cost to import	00
Building quality control index (0–15)	11.0	Extent of shareholder rights index (0–10)	9	Documentary compliance (US\$)	120
Getting electricity (rank)	91	Extent of ownership and control index (0–10) Extent of corporate transparency index (0–10)	6 7	Border compliance (US\$)	1,200
DTF score for getting electricity (0–100)	69.98	Extent or corporate dansparency mack (o 10)		Enforcing contracts (rank)	50
Procedures (number)	6 92	✓ Paying taxes (rank) DTF score for paying taxes (0–100)	178 39.76	DTF score for enforcing contracts (0–100)	64.81 660
Time (days) Cost (% of income per capita)	32.2	Payments (number per year)	39.76	Time (days) Cost (% of claim)	22.5
Reliability of supply and transparency of tariffs index (0–8)	5	Time (hours per year)	359	Quality of judicial processes index (0–18)	11.5
Domintoving ween outer (vonly)	114	Total tax rate (% of profit)	106.0	Parabine insulvanes (vanis)	00
Registering property (rank) DTF score for registering property (0–100)	114 56.32	Postfiling index (0–100)	16.97	Resolving insolvency (rank) DTF score for resolving insolvency (0–100)	98 41.87
Procedures (number)	7			Time (years)	2.8
Time (days)	51.5			Cost (% of estate)	14.5
Cost (% of property value) Quality of land administration index (0–30)	6.6 13.0			Recovery rate (cents on the dollar) Strength of insolvency framework index (0–16)	22.6 9.5
	13.0	5 05 / 14 :		, ,	
ARMENIA Ease of doing business rank (1–190)	38	Europe & Central Asia Overall distance to frontier (DTF) score (0–100)	73.63	GNI per capita (US\$) Population	3,880 3,017,712
The state of the s				•	
Starting a business (rank) DTF score for starting a business (0–100)	96.07	✓ Getting credit (rank) DTF score for getting credit (0–100)	75.00	Trading across borders (rank) DTF score for trading across borders (0–100)	48 86.45
Procedures (number)	3	Strength of legal rights index (0–12)	7 7	Time to export	00.43
Time (days)	4	Depth of credit information index (0–8)	8	Documentary compliance (hours)	2
Cost (% of income per capita) Minimum capital (% of income per capita)	0.9 0.0	Credit bureau coverage (% of adults) Credit registry coverage (% of adults)	71.1 0.0	Border compliance (hours) Cost to export	39
willing capital (70 of income per capita)	0.0	credit registry coverage (70 or addits)	0.0	Documentary compliance (US\$)	150
Dealing with construction permits (rank)	81	Protecting minority investors (rank)	53	Border compliance (US\$)	100
DTF score for dealing with construction permits (0–100) Procedures (number)	70.03 18	DTF score for protecting minority investors (0–100) Extent of disclosure index (0–10)	60.00	Time to import Documentary compliance (hours)	2
Time (days)	84	Extent of disclosure findex (0–10) Extent of director liability index (0–10)	6	Border compliance (hours)	41
Cost (% of warehouse value)	0.9	Ease of shareholder suits index (0–10)	8	Cost to import	
Building quality control index (0–15)	8.0	Extent of shareholder rights index (0–10) Extent of ownership and control index (0–10)	8 2	Documentary compliance (US\$) Border compliance (US\$)	100 100
Getting electricity (rank)	76	Extent of corporate transparency index (0–10)	7	Border compliance (03\$)	100
DTF score for getting electricity (0–100)	73.17			✓ Enforcing contracts (rank)	28
Procedures (number) Time (days)	4 138	Paying taxes (rank) DTF score for paying taxes (0–100)	72.49	DTF score for enforcing contracts (0–100) Time (days)	69.71 570
Cost (% of income per capita)	80.3	Payments (number per year)	14	Cost (% of claim)	16.0
Reliability of supply and transparency of tariffs index (0–8)	5	Time (hours per year)	313	Quality of judicial processes index (0–18)	11.5
Registering property (rank)	13	Total tax rate (% of profit) Postfiling index (0–100)	18.5 49.08	Resolving insolvency (rank)	78
DTF score for registering property (0–100)	87.36	Tostilling index (o Too)	45.00	DTF score for resolving insolvency (0–100)	46.06
Procedures (number)	3			Time (years)	1.9
Time (days) Cost (% of property value)	7 0.2			Cost (% of estate) Recovery rate (cents on the dollar)	11.0 36.2
Quality of land administration index (0–30)	21.0			Strength of insolvency framework index (0–16)	8.5
AUSTRALIA		OECD high income		GNI per capita (US\$)	60.070
Ease of doing business rank (1–190)	15	Overall distance to frontier (DTF) score (0–100)	80.26	Population	23,781,169
Starting a business (rank)	7	Getting credit (rank)	5	Trading across borders (rank)	91
DTF score for starting a business (0–100)	96.47	DTF score for getting credit (0–100)	90.00	DTF score for trading across borders (0–100)	70.65
Procedures (number)	3	Strength of legal rights index (0–12)	11	Time to export	7
Time (days) Cost (% of income per capita)	2.5 0.7	Depth of credit information index (0–8) Credit bureau coverage (% of adults)	7 100.0	Documentary compliance (hours) Border compliance (hours)	7 36
Minimum capital (% of income per capita)	0.0	Credit registry coverage (% of adults)	0.0	Cost to export	
Darling with a section of the form	2	Durate attention and the investment (mode)	62	Documentary compliance (US\$)	264
Dealing with construction permits (rank) DTF score for dealing with construction permits (0–100)	2 86.56	Protecting minority investors (rank) DTF score for protecting minority investors (0–100)	58.33	Border compliance (US\$) Time to import	749
Procedures (number)	10	Extent of disclosure index (0-10)	8	Documentary compliance (hours)	4
Time (days) Cost (% of warehouse value)	112 0.5	Extent of director liability index (0–10) Ease of shareholder suits index (0–10)	2 8	Border compliance (hours) Cost to import	39
Building quality control index (0–15)	14.0	Extent of shareholder rights index (0–10)	5	Documentary compliance (US\$)	100
		Extent of ownership and control index (0-10)	4	Border compliance (US\$)	525
Getting electricity (rank) DTF score for getting electricity (0–100)	41 82.31	Extent of corporate transparency index (0–10)	8	Enforcing contracts (rank)	3
Procedures (number)	5	Paying taxes (rank)	25	DTF score for enforcing contracts (0–100)	79.72
Time (days)	75	DTF score for paying taxes (0–100)	85.60	Time (days)	395
Cost (% of income per capita) Reliability of supply and transparency of tariffs index (0–8)	12.6 7	Payments (number per year) Time (hours per year)	11 105	Cost (% of claim) Quality of judicial processes index (0–18)	21.8 15.5
nenaviiry or suppry and transparency or tarins index (0–8)	/	Total tax rate (% of profit)	47.6	Quality of Judicial processes Iffdex (0–16)	13.5
Registering property (rank)	45	Postfiling index (0–100)	95.35	Resolving insolvency (rank)	21
DTF fi-ti	74.22			DTF score for resolving insolvency (0–100)	78.73
DTF score for registering property (0–100)				Time (vears)	
Procedures (number) Time (days)	5 4.5			Time (years) Cost (% of estate)	1.0 8.0
Procedures (number)	5				

✗ Change making it more difficult to do business

	AUSTRIA			OECD high income	Reform making it ea		47,120
	Ease of doing business rank (1–190)	19		Overall distance to frontier (DTF) score (0–100)	78.92	GNI per capita (US\$) Population	8,611,088
	Starting a business (rank)	111		Getting credit (rank)	62	Trading across borders (rank)	1
	DTF score for starting a business (0–100) Procedures (number)	83.72		DTF score for getting credit (0–100) Strength of legal rights index (0–12)	60.00	DTF score for trading across borders (0–100) Time to export	100.00
	Time (days)	21		Depth of credit information index (0-8)	7	Documentary compliance (hours)	1
	Cost (% of income per capita) Minimum capital (% of income per capita)	0.3 12.8		Credit bureau coverage (% of adults) Credit registry coverage (% of adults)	53.6 2.3	Border compliance (hours) Cost to export	0
	ivillimini capital (70 of income per capita)			Credit registry coverage (70 or addits)		Documentary compliance (US\$)	0
	Dealing with construction permits (rank) DTF score for dealing with construction permits (0–100)	74.06		Protecting minority investors (rank) DTF score for protecting minority investors (0–100)	65.00	Border compliance (US\$)	0
	Procedures (number)	74.96 11		Extent of disclosure index (0–10)	5	Time to import Documentary compliance (hours)	1
	Time (days)	222		Extent of director liability index (0–10)	5	Border compliance (hours)	0
	Cost (% of warehouse value) Building quality control index (0–15)	1.3 13.0		Ease of shareholder suits index (0–10) Extent of shareholder rights index (0–10)	6 8	Cost to import Documentary compliance (US\$)	0
				Extent of ownership and control index (0-10)	8	Border compliance (US\$)	0
	Getting electricity (rank) DTF score for getting electricity (0–100)	20 87.70		Extent of corporate transparency index (0–10)	7	Enforcing contracts (rank)	10
	Procedures (number)	5		Paying taxes (rank)	42	DTF score for enforcing contracts (0–100)	75.49
	Time (days) Cost (% of income per capita)	23 95.7		DTF score for paying taxes (0–100) Payments (number per year)	83.39 12	Time (days) Cost (% of claim)	397 20.6
	Reliability of supply and transparency of tariffs index (0–8)	7		Time (hours per year)	131	Quality of judicial processes index (0–18)	13.0
	Designation was substituted by	30		Total tax rate (% of profit) Postfiling index (0–100)	51.6 98.45	Parahing insolvency (sould)	20
	Registering property (rank) DTF score for registering property (0–100)	79.97		Postilling index (0–100)	96.45	Resolving insolvency (rank) DTF score for resolving insolvency (0–100)	78.93
	Procedures (number)	3				Time (years)	1.1
	Time (days)	20.5 4.6				Cost (% of estate) Recovery rate (cents on the dollar)	10.0 82.8
	Cost (% of property value) Quality of land administration index (0–30)	23.0				Strength of insolvency framework index (0–16)	11.0
	AZERBAIJAN			Europe & Central Asia		GNI per capita (US\$)	6,560
	Ease of doing business rank (1–190)	65		Overall distance to frontier (DTF) score (0–100)	67.99	Population	9,651,349
	Starting a business (rank)	5		Getting credit (rank)		✓ Trading across borders (rank)	83
	DTF score for starting a business (0–100) Procedures (number)	97.74 2		DTF score for getting credit (0–100) Strength of legal rights index (0–12)	40.00	DTF score for trading across borders (0–100) Time to export	72.28
	Time (days)	3		Depth of credit information index (0–12)	6	Documentary compliance (hours)	33
	Cost (% of income per capita)	1.3		Credit bureau coverage (% of adults)	0.0	Border compliance (hours)	29
	Minimum capital (% of income per capita)	0.0		Credit registry coverage (% of adults)	36.4	Cost to export Documentary compliance (US\$)	300
	Dealing with construction permits (rank)	127		Protecting minority investors (rank)	32	Border compliance (US\$)	214
	DTF score for dealing with construction permits (0–100) Procedures (number)	63.63 18		DTF score for protecting minority investors (0–100) Extent of disclosure index (0–10)	65.00 10	Time to import Documentary compliance (hours)	38
	Time (days)	203		Extent of director liability index (0–10)	5	Border compliance (hours)	30
	Cost (% of warehouse value)	4.5		Ease of shareholder suits index (0–10)	8	Cost to import	200
	Building quality control index (0–15)	12.0		Extent of shareholder rights index (0–10) Extent of ownership and control index (0–10)	7	Documentary compliance (US\$) Border compliance (US\$)	200 423
V	Getting electricity (rank)	105		Extent of corporate transparency index (0–10)	6		
	DTF score for getting electricity (0–100) Procedures (number)	64.83	-	Paying taxes (rank)	40	Enforcing contracts (rank) DTF score for enforcing contracts (0–100)	65.66
	Time (days)	69	Ť	DTF score for paying taxes (0–100)	83.52	Time (days)	277
	Cost (% of income per capita) Reliability of supply and transparency of tariffs index (0–8)	150.4 4		Payments (number per year) Time (hours per year)	6 195	Cost (% of claim) Quality of judicial processes index (0–18)	18.5 5.5
	incliability of supply and transparency of tarilis index (0-0)	4		Total tax rate (% of profit)	39.8	Quality of Judicial processes fildex (0-10)	5.5
	Registering property (rank)	22		Postfiling index (0–100)	81.00	Resolving insolvency (rank)	86
	DTF score for registering property (0–100) Procedures (number)	82.52				DTF score for resolving insolvency (0–100) Time (years)	44.77 1.5
	Time (days)	8.5				Cost (% of estate)	12.0
	Cost (% of property value) Quality of land administration index (0–30)	0.2 15.5				Recovery rate (cents on the dollar) Strength of insolvency framework index (0–16)	39.6 7.5
	BAHAMAS, THE	15.5		Latin America & Caribbean		GNI per capita (US\$)	21,310
	Ease of doing business rank (1–190)	121		Overall distance to frontier (DTF) score (0–100)) 56.65	Population	388,019
V	Starting a business (rank)	118		Getting credit (rank)	139	Trading across borders (rank)	152
	DTF score for starting a business (0–100)	82.71		DTF score for getting credit (0–100)	30.00	DTF score for trading across borders (0–100)	53.07
	Procedures (number) Time (days)	8 21.5		Strength of legal rights index (0–12) Depth of credit information index (0–8)	6 0	Time to export Documentary compliance (hours)	12
	Cost (% of income per capita)	13.8		Credit bureau coverage (% of adults)	0.0	Border compliance (hours)	36
	Minimum capital (% of income per capita)	0.0		Credit registry coverage (% of adults)	0.0	Cost to export	550
	Dealing with construction permits (rank)	110		Protecting minority investors (rank)	118	Documentary compliance (US\$) Border compliance (US\$)	512
	DTF score for dealing with construction permits (0–100)	66.64		DTF score for protecting minority investors (0–100)	46.67	Time to import	6
	Procedures (number) Time (days)	16 180		Extent of disclosure index (0–10) Extent of director liability index (0–10)	2 5	Documentary compliance (hours) Border compliance (hours)	6 51
	Cost (% of warehouse value)	1.0		Ease of shareholder suits index (0–10)	8	Cost to import	
	Building quality control index (0–15)	9.0		Extent of shareholder rights index (0–10) Extent of ownership and control index (0–10)	8	Documentary compliance (US\$) Border compliance (US\$)	550 1,385
	Getting electricity (rank)	116		Extent of corporate transparency index (0–10)	2		
	DTF score for getting electricity (0–100) Procedures (number)	60.89		Paying taxes (rank)	95	Enforcing contracts (rank) DTF score for enforcing contracts (0–100)	75 59.43
	Time (days)	67	~	DTF score for paying taxes (0–100)	71.39	Time (days)	59.43
	Cost (% of income per capita)	146.8		Payments (number per year)	31	Cost (% of claim)	28.9
	Reliability of supply and transparency of tariffs index (0–8)	0		Time (hours per year) Total tax rate (% of profit)	233 33.8	Quality of judicial processes index (0–18)	8.0
~	Registering property (rank)	166		Postfiling index (0–100)	NOT APPLICABLE	Resolving insolvency (rank)	59
	DTF score for registering property (0–100) Procedures (number)	42.74 7				DTF score for resolving insolvency (0–100) Time (years)	52.93 3.0
	Time (days)	122				Cost (% of estate)	12.0
	Cost (% of property value)	4.7 3.0				Recovery rate (cents on the dollar)	63.5 6.0
	Quality of land administration index (0–30)	5.0				Strength of insolvency framework index (0–16)	0.0

✗ Change making it more difficult to do business

BAHRAIN		Middle East & North Africa		GNI per capita (US\$)	20,350
Ease of doing business rank (1–190)	63	Overall distance to frontier (DTF) score (0–100)	68.44	Population	1,377,237
✓ Starting a business (rank)		✓ Getting credit (rank)	101	✓ Trading across borders (rank)	82
DTF score for starting a business (0–100) Procedures (number)	87.82 7.5	DTF score for getting credit (0–100) Strength of legal rights index (0–12)	45.00 1	DTF score for trading across borders (0–100) Time to export	72.50
Time (days)	9.5	Depth of credit information index (0–8)	8	Documentary compliance (hours)	24
Cost (% of income per capita)	1.2	Credit bureau coverage (% of adults)	25.7	Border compliance (hours)	71
Minimum capital (% of income per capita)	3.4	Credit registry coverage (% of adults)	0.0	Cost to export	211
Dealing with construction permits (rank)	19	Protecting minority investors (rank)	106	Documentary compliance (US\$) Border compliance (US\$)	47
DTF score for dealing with construction permits (0–100)	79.56	DTF score for protecting minority investors (0–100)	50.00	Time to import	
Procedures (number)	9	Extent of disclosure index (0–10)	8	Documentary compliance (hours)	84
Time (days) Cost (% of warehouse value)	146 2.2	Extent of director liability index (0–10) Ease of shareholder suits index (0–10)	4	Border compliance (hours) Cost to import	54
Building quality control index (0–15)	12.0	Extent of shareholder rights index (0–10)	6	Documentary compliance (US\$)	130
		Extent of ownership and control index (0–10)	4	Border compliance (US\$)	397
Getting electricity (rank)	72 74.80	Extent of corporate transparency index (0–10)	4	Enforcing contracts (rank)	110
DTF score for getting electricity (0–100) Procedures (number)	74.80	Paying taxes (rank)	4	DTF score for enforcing contracts (0–100)	54.53
Time (days)	85	DTF score for paying taxes (0–100)	94.44	Time (days)	635
Cost (% of income per capita)	66.8	Payments (number per year)	13	Cost (% of claim)	14.7
Reliability of supply and transparency of tariffs index (0–8)	5	Time (hours per year) Total tax rate (% of profit)	27 13.5	Quality of judicial processes index (0–18)	4.0
Registering property (rank)	25	Postfiling index (0–100)	NOT APPLICABLE	Resolving insolvency (rank)	88
DTF score for registering property (0–100)	81.07			DTF score for resolving insolvency (0–100)	44.66
Procedures (number)	2			Time (years)	2.5
Time (days)	31			Cost (% of estate)	9.5
Cost (% of property value) Quality of land administration index (0–30)	1.7 17.5			Recovery rate (cents on the dollar) Strength of insolvency framework index (0–16)	42.3 7.0
	17.5			, , , , , , , , , , , , , , , , , , , ,	
BANGLADESH Ease of doing business rank (1–190)	176	South Asia Overall distance to frontier (DTF) score (0–100)	40.84	GNI per capita (US\$) Population	1,190 160,995,642
				·	
Starting a business (rank)	122	Getting credit (rank)	157	Trading across borders (rank)	173
DTF score for starting a business (0–100) Procedures (number)	81.74 9	DTF score for getting credit (0–100) Strength of legal rights index (0–12)	25.00 5	DTF score for trading across borders (0–100) Time to export	34.86
Time (days)	19.5	Depth of credit information index (0–12)	0	Documentary compliance (hours)	147
Cost (% of income per capita)	13.8	Credit bureau coverage (% of adults)	0.0	Border compliance (hours)	99.7
Minimum capital (% of income per capita)	0.0	Credit registry coverage (% of adults)	0.9	Cost to export	
				Documentary compliance (US\$)	225
Dealing with construction permits (rank) DTF score for dealing with construction permits (0–100)	138 61.60	Protecting minority investors (rank) DTF score for protecting minority investors (0–100)	70 56.67	Border compliance (US\$) Time to import	408.2
Procedures (number)	14.2	Extent of disclosure index (0–100)	6	Documentary compliance (hours)	144
Time (days)	269	Extent of director liability index (0–10)	7	Border compliance (hours)	183
Cost (% of warehouse value)	2.7	Ease of shareholder suits index (0–10)	6	Cost to import	
Building quality control index (0–15)	10.0	Extent of shareholder rights index (0–10) Extent of ownership and control index (0–10)	4 5	Documentary compliance (US\$) Border compliance (US\$)	370 1,293.8
Getting electricity (rank)	187	Extent of ownership and control lindex (0—10) Extent of corporate transparency index (0—10)	6	Border compliance (03\$)	1,293.0
DTF score for getting electricity (0–100)	16.17			Enforcing contracts (rank)	189
Procedures (number)	9	X Paying taxes (rank)	151	DTF score for enforcing contracts (0–100)	22.21
Time (days) Cost (% of income per capita)	428.9 2,860.9	DTF score for paying taxes (0–100) Payments (number per year)	55.56 33	Time (days) Cost (% of claim)	1,442 66.8
Reliability of supply and transparency of tariffs index (0–8)	2,000.9	Time (hours per year)	435	Quality of judicial processes index (0–18)	7.5
		Total tax rate (% of profit)	34.4		
Registering property (rank)	185	Postfiling index (0–100)	43.57	Resolving insolvency (rank)	151
DTF score for registering property (0–100) Procedures (number)	27.58 8			DTF score for resolving insolvency (0–100) Time (years)	27.02 4.0
Time (days)	244			Cost (% of estate)	8.0
Cost (% of property value)	7.0			Recovery rate (cents on the dollar)	27.0
Quality of land administration index (0–30)	4.5			Strength of insolvency framework index (0–16)	4.0
BARBADOS		Latin America & Caribbean		GNI per capita (US\$)	14,800
Ease of doing business rank (1–190)	117	Overall distance to frontier (DTF) score (0-100)	57.42	Population	284,215
✓ Starting a business (rank)	101	Getting credit (rank)	133	Trading across borders (rank)	125
DTF score for starting a business (0–100)	85.10	DTF score for getting credit (0–100)	35.00	DTF score for trading across borders (0–100)	61.88
Procedures (number)	8	Strength of legal rights index (0–12)	7	Time to export	5.4
			^		54
Time (days)	15 7.7	Depth of credit information index (0–8)	0	Documentary compliance (hours) Border compliance (hours)	Δ1
Cost (% of income per capita)	7.7 0.0	Credit bureau coverage (% of adults)	0 0.0 0.0	Border compliance (hours)	41
Cost (% of income per capita) Minimum capital (% of income per capita)	7.7 0.0	Credit bureau coverage (% of adults) Credit registry coverage (% of adults)	0.0 0.0	Border compliance (hours) Cost to export Documentary compliance (US\$)	109
Cost (% of income per capita) Minimum capital (% of income per capita) Dealing with construction permits (rank)	7.7 0.0	Credit bureau coverage (% of adults) Credit registry coverage (% of adults) Protecting minority investors (rank)	0.0 0.0 165	Border compliance (hours) Cost to export Documentary compliance (US\$) Border compliance (US\$)	
Cost (% of income per capita) Minimum capital (% of income per capita) Dealing with construction permits (rank) DTF score for dealing with construction permits (0–100)	7.7 0.0 161 54.96	Credit bureau coverage (% of adults) Credit registry coverage (% of adults) Protecting minority investors (rank) DTF score for protecting minority investors (0–100)	0.0 0.0 165 35.00	Border compliance (hours) Cost to export Documentary compliance (US\$) Border compliance (US\$) Time to import	109 350
Cost (% of income per capita) Minimum capital (% of income per capita) Dealing with construction permits (rank) DTF score for dealing with construction permits (0–100) Procedures (number) Time (days)	7.7 0.0 161 54.96 9	Credit bureau coverage (% of adults) Credit registry coverage (% of adults) Protecting minority investors (rank)	0.0 0.0 165	Border compliance (hours) Cost to export Documentary compliance (US\$) Border compliance (US\$)	109
Cost (% of income per capita) Minimum capital (% of income per capita) Dealing with construction permits (rank) DTF score for dealing with construction permits (0–100) Procedures (number) Time (days) Cost (% of warehouse value)	7.7 0.0 161 54.96 9 442 0.2	Credit bureau coverage (% of adults) Credit registry coverage (% of adults) Protecting minority investors (rank) DTF score for protecting minority investors (0–100) Extent of disclosure index (0–10) Ease of shareholder suits index (0–10) Ease of shareholder suits index (0–10)	0.0 0.0 165 35.00 2 2 7	Border compliance (hours) Cost to export Documentary compliance (US\$) Border compliance (US\$) Time to import Documentary compliance (hours) Border compliance (hours) Cost to import	109 350 74 104
Cost (% of income per capita) Minimum capital (% of income per capita) Dealing with construction permits (rank) DTF score for dealing with construction permits (0–100) Procedures (number) Time (days)	7.7 0.0 161 54.96 9 442	Credit bureau coverage (% of adults) Credit registry coverage (% of adults) Protecting minority investors (rank) DTF score for protecting minority investors (0–100) Extent of disclosure index (0–10) Extent of director liability index (0–10) Ease of shareholder suits index (0–10) Extent of shareholder rights index (0–10)	0.0 0.0 165 35.00 2 2 7 4	Border compliance (hours) Cost to export Documentary compliance (US\$) Border compliance (US\$) Time to import Documentary compliance (hours) Border compliance (hours) Cost to import Documentary compliance (US\$)	109 350 74 104
Cost (% of income per capita) Minimum capital (% of income per capita) Dealing with construction permits (rank) DTF score for dealing with construction permits (0–100) Procedures (number) Time (days) Cost (% of warehouse value) Building quality control index (0–15)	7.7 0.0 161 54.96 9 442 0.2 5.5	Credit bureau coverage (% of adults) Credit registry coverage (% of adults) Protecting minority investors (rank) DTF score for protecting minority investors (0–100) Extent of disclosure index (0–10) Extent of director liability index (0–10) Ease of shareholder suits index (0–10) Extent of shareholder rights index (0–10) Extent of ownership and control index (0–10)	0.0 0.0 165 35.00 2 2 7 4 2	Border compliance (hours) Cost to export Documentary compliance (US\$) Border compliance (US\$) Time to import Documentary compliance (hours) Border compliance (hours) Cost to import	109 350 74 104
Cost (% of income per capita) Minimum capital (% of income per capita) Dealing with construction permits (rank) DTF score for dealing with construction permits (0–100) Procedures (number) Time (days) Cost (% of warehouse value) Building quality control index (0–15) Getting electricity (rank)	7.7 0.0 161 54.96 9 442 0.2 5.5	Credit bureau coverage (% of adults) Credit registry coverage (% of adults) Protecting minority investors (rank) DTF score for protecting minority investors (0–100) Extent of disclosure index (0–10) Extent of director liability index (0–10) Ease of shareholder suits index (0–10) Extent of shareholder rights index (0–10)	0.0 0.0 165 35.00 2 2 7 4	Border compliance (hours) Cost to export Documentary compliance (US\$) Border compliance (US\$) Time to import Documentary compliance (hours) Border compliance (hours) Cost to import Documentary compliance (US\$) Border compliance (US\$)	109 350 74 104 146 1,585
Cost (% of income per capita) Minimum capital (% of income per capita) Dealing with construction permits (rank) DTF score for dealing with construction permits (0–100) Procedures (number) Time (days) Cost (% of warehouse value) Building quality control index (0–15)	7.7 0.0 161 54.96 9 442 0.2 5.5	Credit bureau coverage (% of adults) Credit registry coverage (% of adults) Protecting minority investors (rank) DTF score for protecting minority investors (0–100) Extent of disclosure index (0–10) Extent of director liability index (0–10) Ease of shareholder suits index (0–10) Extent of shareholder rights index (0–10) Extent of ownership and control index (0–10)	0.0 0.0 165 35.00 2 2 7 4 2	Border compliance (hours) Cost to export Documentary compliance (US\$) Border compliance (US\$) Time to import Documentary compliance (hours) Border compliance (hours) Cost to import Documentary compliance (US\$)	109 350 74 104
Cost (% of income per capita) Minimum capital (% of income per capita) Dealing with construction permits (rank) DTF score for dealing with construction permits (0–100) Procedures (number) Time (days) Cost (% of warehouse value) Building quality control index (0–15) Getting electricity (rank) DTF score for getting electricity (0–100) Procedures (number) Time (days)	7.7 0.0 161 54.96 9 442 0.2 5.5 93 69.38 7	Credit bureau coverage (% of adults) Credit registry coverage (% of adults) Protecting minority investors (rank) DTF score for protecting minority investors (0–100) Extent of disclosure index (0–10) Extent of director liability index (0–10) Ease of shareholder suits index (0–10) Extent of shareholder rights index (0–10) Extent of comership and control index (0–10) Extent of corporate transparency index (0–10) Paying taxes (rank) DTF score for paying taxes (0–100)	0.0 0.0 165 35.00 2 2 7 4 2 4	Border compliance (hours) Cost to export Documentary compliance (US\$) Border compliance (US\$) Time to import Documentary compliance (hours) Border compliance (hours) Cost to import Documentary compliance (US\$) Border compliance (US\$) Border compliance (US\$) Tocumentary compliance (US\$) Border compliance (US\$) The score for enforcing contracts (0–100) Time (days)	109 350 74 104 146 1,585 167 38.02 1,340
Cost (% of income per capita) Minimum capital (% of income per capita) Dealing with construction permits (rank) DTF score for dealing with construction permits (0–100) Procedures (number) Time (days) Cost (% of warehouse value) Building quality control index (0–15) Getting electricity (rank) DTF score for getting electricity (0–100) Procedures (number) Time (days) Cost (% of income per capita)	7.7 0.0 161 54.96 9 442 0.2 5.5 93 69.38 7 87 64.7	Credit bureau coverage (% of adults) Credit registry coverage (% of adults) Protecting minority investors (rank) DTF score for protecting minority investors (0–100) Extent of disclosure index (0–10) Extent of director liability index (0–10) Extent of shareholder suits index (0–10) Extent of shareholder rights index (0–10) Extent of ownership and control index (0–10) Extent of corporate transparency index (0–10) Paying taxes (rank) DTF score for paying taxes (0–100) Payments (number per year)	0.0 0.0 165 35.00 2 2 7 4 2 4 85 72.70 28	Border compliance (hours) Cost to export Documentary compliance (US\$) Border compliance (US\$) Time to import Documentary compliance (hours) Border compliance (hours) Cost to import Documentary compliance (US\$) Border compliance (US\$) Border compliance (US\$) Border compliance (US\$) Cost (% Of claim)	109 350 74 104 146 1,585 167 38.02 1,340 19.7
Cost (% of income per capita) Minimum capital (% of income per capita) Dealing with construction permits (rank) DTF score for dealing with construction permits (0–100) Procedures (number) Time (days) Cost (% of warehouse value) Building quality control index (0–15) Getting electricity (rank) DTF score for getting electricity (0–100) Procedures (number) Time (days)	7.7 0.0 161 54.96 9 442 0.2 5.5 93 69.38 7	Credit bureau coverage (% of adults) Credit registry coverage (% of adults) Protecting minority investors (rank) DTF score for protecting minority investors (0–100) Extent of disclosure index (0–10) Ease of shareholder suits index (0–10) Extent of shareholder suits index (0–10) Extent of shareholder rights index (0–10) Extent of compership and control index (0–10) Extent of corporate transparency index (0–10) Paying taxes (rank) DTF score for paying taxes (0–100) Payments (number per year) Time (hours per year)	0.0 0.0 165 35.00 2 2 7 4 2 4 85 72.70 28 237	Border compliance (hours) Cost to export Documentary compliance (US\$) Border compliance (US\$) Time to import Documentary compliance (hours) Border compliance (hours) Cost to import Documentary compliance (US\$) Border compliance (US\$) Border compliance (US\$) Tocumentary compliance (US\$) Border compliance (US\$) The score for enforcing contracts (0–100) Time (days)	109 350 74 104 146 1,585 167 38.02 1,340
Cost (% of income per capita) Minimum capital (% of income per capita) Dealing with construction permits (rank) DTF score for dealing with construction permits (0–100) Procedures (number) Time (days) Cost (% of warehouse value) Building quality control index (0–15) Getting electricity (rank) DTF score for getting electricity (0–100) Procedures (number) Time (days) Cost (% of income per capita) Reliability of supply and transparency of tariffs index (0–8)	7.7 0.0 161 54.96 9 442 0.2 5.5 93 69.38 7 87 64.7 6	Credit bureau coverage (% of adults) Credit registry coverage (% of adults) Protecting minority investors (rank) DTF score for protecting minority investors (0–100) Extent of disclosure index (0–10) Extent of director liability index (0–10) Extent of shareholder suits index (0–10) Extent of shareholder rights index (0–10) Extent of comparate transparency index (0–10) Extent of corporate transparency index (0–10) Paying taxes (rank) DTF score for paying taxes (0–100) Payments (number per year) Time (hours per year) Total tax rate (% of profit)	0.0 0.0 165 35.00 2 2 7 4 2 4 85 72.70 28 237 34.7	Border compliance (hours) Cost to export Documentary compliance (US\$) Border compliance (US\$) Time to import Documentary compliance (hours) Border compliance (hours) Cost to import Documentary compliance (US\$) Border compliance (US\$) Border compliance (US\$) Border compliance (US\$) Enforcing contracts (rank) DTF score for enforcing contracts (0–100) Time (days) Cost (% of claim) Quality of judicial processes index (0–18)	109 350 74 104 146 1,585 167 38.02 1,340 19.7 6.5
Cost (% of income per capita) Minimum capital (% of income per capita) Dealing with construction permits (rank) DTF score for dealing with construction permits (0–100) Procedures (number) Time (days) Cost (% of warehouse value) Building quality control index (0–15) Getting electricity (rank) DTF score for getting electricity (0–100) Procedures (number) Time (days) Cost (% of income per capita) Reliability of supply and transparency of tariffs index (0–8) Registering property (rank) DTF score for registering property (0–100)	7.7 0.0 161 54.96 9 442 0.2 5.5 93 69.38 7 87 64.7	Credit bureau coverage (% of adults) Credit registry coverage (% of adults) Protecting minority investors (rank) DTF score for protecting minority investors (0–100) Extent of disclosure index (0–10) Ease of shareholder suits index (0–10) Extent of shareholder suits index (0–10) Extent of shareholder rights index (0–10) Extent of compership and control index (0–10) Extent of corporate transparency index (0–10) Paying taxes (rank) DTF score for paying taxes (0–100) Payments (number per year) Time (hours per year)	0.0 0.0 165 35.00 2 2 7 4 2 4 85 72.70 28 237	Border compliance (hours) Cost to export Documentary compliance (US\$) Border compliance (US\$) Time to import Documentary compliance (hours) Border compliance (hours) Cost to import Documentary compliance (US\$) Border compliance (US\$) Border compliance (US\$) Border compliance (US\$) Cost (% Of claim)	109 350 74 104 146 1,585 167 38.02 1,340 19.7
Cost (% of income per capita) Minimum capital (% of income per capita) Dealing with construction permits (rank) DTF score for dealing with construction permits (0–100) Procedures (number) Time (days) Cost (% of warehouse value) Building quality control index (0–15) Getting electricity (rank) DTF score for getting electricity (0–100) Procedures (number) Time (days) Cost (% of income per capita) Reliability of supply and transparency of tariffs index (0–8) Registering property (rank) DTF score for registering property (0–100) Procedures (number)	7.7 0.0 161 54.96 9 442 0.2 5.5 93 69.38 7 87, 64.7 6	Credit bureau coverage (% of adults) Credit registry coverage (% of adults) Protecting minority investors (rank) DTF score for protecting minority investors (0–100) Extent of disclosure index (0–10) Extent of director liability index (0–10) Extent of shareholder suits index (0–10) Extent of shareholder rights index (0–10) Extent of comparate transparency index (0–10) Extent of corporate transparency index (0–10) Paying taxes (rank) DTF score for paying taxes (0–100) Payments (number per year) Time (hours per year) Total tax rate (% of profit)	0.0 0.0 165 35.00 2 2 7 4 2 4 85 72.70 28 237 34.7	Border compliance (hours) Cost to export Documentary compliance (US\$) Border compliance (US\$) Time to import Documentary compliance (hours) Border compliance (hours) Cost to import Documentary compliance (US\$) Border compliance (US\$) Border compliance (US\$) Border compliance (US\$) Enforcing contracts (rank) DTF score for enforcing contracts (0–100) Time (days) Cost (% of claim) Quality of judicial processes index (0–18) Resolving insolvency (rank) DTF score for resolving insolvency (0–100) Time (years)	109 350 74 104 146 1,585 167 38.02 1,340 19.7 6.5
Cost (% of income per capita) Minimum capital (% of income per capita) Dealing with construction permits (rank) DTF score for dealing with construction permits (0–100) Procedures (number) Time (days) Cost (% of warehouse value) Bullding quality control index (0–15) Getting electricity (rank) DTF score for getting electricity (0–100) Procedures (number) Time (days) Cost (% of income per capita) Reliability of supply and transparency of tariffs index (0–8) Registering property (rank) DTF score for registering property (0–100) Procedures (number) Time (days)	7.7 0.0 161 54.96 9 442 0.2 5.5 93 69.38 7 87 64.7 6	Credit bureau coverage (% of adults) Credit registry coverage (% of adults) Protecting minority investors (rank) DTF score for protecting minority investors (0–100) Extent of disclosure index (0–10) Extent of director liability index (0–10) Extent of shareholder suits index (0–10) Extent of shareholder rights index (0–10) Extent of comparate transparency index (0–10) Extent of corporate transparency index (0–10) Paying taxes (rank) DTF score for paying taxes (0–100) Payments (number per year) Time (hours per year) Total tax rate (% of profit)	0.0 0.0 165 35.00 2 2 7 4 2 4 85 72.70 28 237 34.7	Border compliance (hours) Cost to export Documentary compliance (US\$) Border compliance (US\$) Time to import Documentary compliance (hours) Border compliance (hours) Cost to import Documentary compliance (US\$) Border compliance (US\$) Cost (% of claim) Quality of judicial processes index (0–18) Resolving insolvency (rank) DTF score for resolving insolvency (0–100) Time (years) Cost (% of estate)	109 350 74 104 146 1,585 167 38.02 1,340 19.7 6.5 36 69.78 1.8
Cost (% of income per capita) Minimum capital (% of income per capita) Dealing with construction permits (rank) DTF score for dealing with construction permits (0–100) Procedures (number) Time (days) Cost (% of warehouse value) Building quality control index (0–15) Getting electricity (rank) DTF score for getting electricity (0–100) Procedures (number) Time (days) Cost (% of income per capita) Reliability of supply and transparency of tariffs index (0–8) Registering property (rank) DTF score for registering property (0–100) Procedures (number)	7.7 0.0 161 54.96 9 442 0.2 5.5 93 69.38 7 87, 64.7 6	Credit bureau coverage (% of adults) Credit registry coverage (% of adults) Protecting minority investors (rank) DTF score for protecting minority investors (0–100) Extent of disclosure index (0–10) Extent of director liability index (0–10) Extent of shareholder suits index (0–10) Extent of shareholder rights index (0–10) Extent of comparate transparency index (0–10) Extent of corporate transparency index (0–10) Paying taxes (rank) DTF score for paying taxes (0–100) Payments (number per year) Time (hours per year) Total tax rate (% of profit)	0.0 0.0 165 35.00 2 2 7 4 2 4 85 72.70 28 237 34.7	Border compliance (hours) Cost to export Documentary compliance (US\$) Border compliance (US\$) Time to import Documentary compliance (hours) Border compliance (hours) Cost to import Documentary compliance (US\$) Border compliance (US\$) Border compliance (US\$) Border compliance (US\$) Enforcing contracts (rank) DTF score for enforcing contracts (0–100) Time (days) Cost (% of claim) Quality of judicial processes index (0–18) Resolving insolvency (rank) DTF score for resolving insolvency (0–100) Time (years)	109 350 74 104 146 1,585 167 38.02 1,340 19.7 6.5

✗ Change making it more difficult to do business

			m making it easie		
BELARUS Ease of doing business rank (1–190)	37	Europe & Central Asia Overall distance to frontier (DTF) score (0–100)		GNI per capita (US\$) Population	6,460 9,513,000
Starting a business (rank)	31	✓ Getting credit (rank)	101	Trading across borders (rank)	30
DTF score for starting a business (0–100)	92.91	DTF score for getting credit (0–100)	45.00	DTF score for trading across borders (0–100)	93.71
Procedures (number) Time (days)	5 5	Strength of legal rights index (0–12) Depth of credit information index (0–8)	2 7	Time to export Documentary compliance (hours)	4
Cost (% of income per capita)	0.6	Credit bureau coverage (% of adults)	0.0	Border compliance (hours)	5
Minimum capital (% of income per capita)	0.0	Credit registry coverage (% of adults)	70.1	Cost to export Documentary compliance (US\$)	140
Dealing with construction permits (rank)	28	✓ Protecting minority investors (rank)		Border compliance (US\$)	108
DTF score for dealing with construction permits (0–100)	78.32	DTF score for protecting minority investors (0–100)	63.33	Time to import	
Procedures (number) Time (days)	16 115	Extent of disclosure index (0–10) Extent of director liability index (0–10)		Documentary compliance (hours) Border compliance (hours)	4
Cost (% of warehouse value)	0.7	Ease of shareholder suits index (0–10)		Cost to import	'
Building quality control index (0–15)	13.0	Extent of shareholder rights index (0–10)		Documentary compliance (US\$)	0
✓ Getting electricity (rank)	24	Extent of ownership and control index (0–10) Extent of corporate transparency index (0–10)	8 7	Border compliance (US\$)	0
DTF score for getting electricity (0–100)	86.01			Enforcing contracts (rank)	27
Procedures (number)	4 105	Paying taxes (rank)		DTF score for enforcing contracts (0–100)	70.36 275
Time (days) Cost (% of income per capita)	119.3	DTF score for paying taxes (0–100) Payments (number per year)		Time (days) Cost (% of claim)	27.5
Reliability of supply and transparency of tariffs index (0-8)	8	Time (hours per year)	176	Quality of judicial processes index (0–18)	9.0
Posictoring property (rank)	5	Total tax rate (% of profit) Postfiling index (0–100)	54.8 50.00	Resolving insolvency (rank)	69
✓ Registering property (rank) DTF score for registering property (0–100)	92.19	rostilling index (0=100)	30.00	DTF score for resolving insolvency (0–100)	49.08
Procedures (number)	2			Time (years)	1.5
Time (days)	3			Cost (% of estate)	20.0
Cost (% of property value) Quality of land administration index (0–30)	0.0 23.5			Recovery rate (cents on the dollar) Strength of insolvency framework index (0–16)	33.1 10.0
BELGIUM		OECD high income		GNI per capita (US\$)	44,360
Ease of doing business rank (1–190)	42	Overall distance to frontier (DTF) score (0–100)	73.00	Population	11,285,721
Starting a business (rank)	17	Getting credit (rank)	101	Trading across borders (rank)	1
DTF score for starting a business (0–100)	94.49	DTF score for getting credit (0–100)		DTF score for trading across borders (0–100)	100.00
Procedures (number)	3	Strength of legal rights index (0-12)	4	Time to export	
Time (days)	4	Depth of credit information index (0–8)		Documentary compliance (hours)	1 0
Cost (% of income per capita) Minimum capital (% of income per capita)	5.0 17.0	Credit bureau coverage (% of adults) Credit registry coverage (% of adults)	0.0 95.3	Border compliance (hours) Cost to export	U
				Documentary compliance (US\$)	0
Dealing with construction permits (rank)	75.24	Protecting minority investors (rank)		Border compliance (US\$)	0
DTF score for dealing with construction permits (0–100) Procedures (number)	75.34 10	DTF score for protecting minority investors (0–100) Extent of disclosure index (0–10)	58.33 8	Time to import Documentary compliance (hours)	1
Time (days)	212	Extent of director liability index (0-10)	6	Border compliance (hours)	0
Cost (% of warehouse value)	1.0 12.0	Ease of shareholder suits index (0–10) Extent of shareholder rights index (0–10)	7 4	Cost to import Documentary compliance (US\$)	0
Building quality control index (0–15)	12.0	Extent of shareholder rights index (0–10) Extent of ownership and control index (0–10)		Border compliance (US\$)	0
Getting electricity (rank)	60	Extent of corporate transparency index (0–10)	6	• • • • • • • • • • • • • • • • • • • •	
DTF score for getting electricity (0–100) Procedures (number)	79.58 6	Paying taxes (rank)		Enforcing contracts (rank) DTF score for enforcing contracts (0–100)	52 64.25
Time (days)	88	DTF score for paying taxes (0–100)		Time (days)	505
Cost (% of income per capita)	102.4	Payments (number per year)		Cost (% of claim)	18.0
Reliability of supply and transparency of tariffs index (0–8)	8	Time (hours per year) Total tax rate (% of profit)	161 58.7	Quality of judicial processes index (0–18)	8.0
Registering property (rank)	131	Postfiling index (0–100)		Resolving insolvency (rank)	10
DTF score for registering property (0–100)	51.43	-		DTF score for resolving insolvency (0–100)	84.32
Procedures (number) Time (days)	8 56			Time (years) Cost (% of estate)	0.9 3.5
Cost (% of property value)	12.7			Recovery rate (cents on the dollar)	89.9
Quality of land administration index (0–30)	22.5			Strength of insolvency framework index (0–16)	11.5
BELIZE		Latin America & Caribbean		GNI per capita (US\$)	4,420
Ease of doing business rank (1–190)	112	Overall distance to frontier (DTF) score (0–100)	58.06	Population	359,287
Starting a business (rank)	158	Getting credit (rank)		Trading across borders (rank)	101
DTF score for starting a business (0–100) Procedures (number)	73.22 9	DTF score for getting credit (0–100) Strength of legal rights index (0–12)		DTF score for trading across borders (0–100) Time to export	68.13
Time (days)	43	Depth of credit information index (0–8)		Documentary compliance (hours)	38
Cost (% of income per capita)	34.6	Credit bureau coverage (% of adults)		Border compliance (hours)	96
Minimum capital (% of income per capita)	0.1	Credit registry coverage (% of adults)	0.0	Cost to export Documentary compliance (US\$)	28
Dealing with construction permits (rank)	100	Protecting minority investors (rank)		Border compliance (US\$)	710
DTF score for dealing with construction permits (0–100)	68.17	DTF score for protecting minority investors (0–100)	46.67	Time to import	26
Procedures (number) Time (days)	15 109	Extent of disclosure index (0–10) Extent of director liability index (0–10)		Documentary compliance (hours) Border compliance (hours)	36 48
Cost (% of warehouse value)	2.0	Ease of shareholder suits index (0–10)	7	Cost to import	
	7.0	Extent of shareholder rights index (0–10) Extent of ownership and control index (0–10)		Documentary compliance (US\$) Border compliance (US\$)	75 688
Building quality control index (0–15)			2	burder compliance (03\$)	000
Building quality control index (0–15) Getting electricity (rank)	79	Extent of corporate transparency index (0–10)	5		
Getting electricity (rank) DTF score for getting electricity (0–100)	72.96	Extent of corporate transparency index (0–10)		Enforcing contracts (rank)	134
Getting electricity (rank) DTF score for getting electricity (0–100) Procedures (number)	72.96 5	Extent of corporate transparency index (0–10) Paying taxes (rank)	44	DTF score for enforcing contracts (0–100)	50.11
Getting electricity (rank) DTF score for getting electricity (0–100)	72.96	Extent of corporate transparency index (0–10)	44 83.03		
Getting electricity (rank) DTF score for getting electricity (0–100) Procedures (number) Time (days)	72.96 5 66	Extent of corporate transparency index (0–10) Paying taxes (rank) DTF score for paying taxes (0–100) Payments (number per year) Time (hours per year)	44 83.03 29 147	DTF score for enforcing contracts (0–100) Time (days)	50.11 892
Getting electricity (rank) DTF score for getting electricity (0–100) Procedures (number) Time (days) Cost (% of income per capita) Reliability of supply and transparency of tariffs index (0–8)	72.96 5 66 319.9 4	Extent of corporate transparency index (0–10) Paying taxes (rank) DTF score for paying taxes (0–100) Payments (number per year) Time (hours per year) Total tax rate (% of profit)	83.03 29 147 31.1	DTF score for enforcing contracts (0–100) Time (days) Cost (% of claim) Quality of judicial processes index (0–18)	50.11 892 27.5 8.0
Getting electricity (rank) DTF score for getting electricity (0–100) Procedures (number) Time (days) Cost (% of income per capita)	72.96 5 66 319.9	Extent of corporate transparency index (0–10) Paying taxes (rank) DTF score for paying taxes (0–100) Payments (number per year) Time (hours per year)	44 83.03 29 147 31.1 97.60	DTF score for enforcing contracts (0–100) Time (days) Cost (% of claim)	50.11 892 27.5
Getting electricity (rank) DTF score for getting electricity (0–100) Procedures (number) Time (days) Cost (% of income per capita) Reliability of supply and transparency of tariffs index (0–8) Registering property (rank) DTF score for registering property (0–100) Procedures (number)	72.96 5 66 319.9 4 126 52.84 9	Extent of corporate transparency index (0–10) Paying taxes (rank) DTF score for paying taxes (0–100) Payments (number per year) Time (hours per year) Total tax rate (% of profit)	44 83.03 29 147 31.1 97.60	DTF score for enforcing contracts (0–100) Time (days) Cost (% of claim) Quality of judicial processes index (0–18) Resolving insolvency (rank) DTF score for resolving insolvency (0–100) Time (years)	50.11 892 27.5 8.0 81 45.48 2.0
Getting electricity (rank) DTF score for getting electricity (0–100) Procedures (number) Time (days) Cost (% of income per capita) Reliability of supply and transparency of tariffs index (0–8) Registering property (rank) DTF score for registering property (0–100) Procedures (number) Time (days)	72.96 5 66 319.9 4 126 52.84 9 60	Extent of corporate transparency index (0–10) Paying taxes (rank) DTF score for paying taxes (0–100) Payments (number per year) Time (hours per year) Total tax rate (% of profit)	44 83.03 29 147 31.1 97.60	DTF score for enforcing contracts (0–100) Time (days) Cost (% of claim) Quality of judicial processes index (0–18) Resolving insolvency (rank) DTF score for resolving insolvency (0–100) Time (years) Cost (% of estate)	50.11 892 27.5 8.0 81 45.48 2.0 22.5
Getting electricity (rank) DTF score for getting electricity (0–100) Procedures (number) Time (days) Cost (% of income per capita) Reliability of supply and transparency of tariffs index (0–8) Registering property (rank) DTF score for registering property (0–100) Procedures (number)	72.96 5 66 319.9 4 126 52.84 9	Extent of corporate transparency index (0–10) Paying taxes (rank) DTF score for paying taxes (0–100) Payments (number per year) Time (hours per year) Total tax rate (% of profit)	44 83.03 29 147 31.1 97.60	DTF score for enforcing contracts (0–100) Time (days) Cost (% of claim) Quality of judicial processes index (0–18) Resolving insolvency (rank) DTF score for resolving insolvency (0–100) Time (years)	50.11 892 27.5 8.0 81 45.48 2.0

	BENIN		Sub-Saharan Africa		GNI per capita (US\$)	860
	Ease of doing business rank (1–190)	155	Overall distance to frontier (DTF) score (0–100)	48.52	Population	10,879,829
V	Starting a business (rank)	57	Getting credit (rank)	139	Trading across borders (rank)	133
	DTF score for starting a business (0–100)	90.56	DTF score for getting credit (0–100)	30.00	DTF score for trading across borders (0–100)	59.89
	Procedures (number) Time (days)	5.5 8.5	Strength of legal rights index (0–12) Depth of credit information index (0–8)	6 0	Time to export Documentary compliance (hours)	48
	Cost (% of income per capita)	3.7	Credit bureau coverage (% of adults)	0.0	Border compliance (hours)	78
	Minimum capital (% of income per capita)	5.4	Credit registry coverage (% of adults)	0.6	Cost to export	
		7.4		4.45	Documentary compliance (US\$)	80
	Dealing with construction permits (rank)	74	Protecting minority investors (rank)	145	Border compliance (US\$)	487
	DTF score for dealing with construction permits (0–100) Procedures (number)	71.29 13	DTF score for protecting minority investors (0–100) Extent of disclosure index (0–10)	40.00 7	Time to import Documentary compliance (hours)	59
	Time (days)	88	Extent of disclosure index (0 10) Extent of director liability index (0–10)	1	Border compliance (hours)	82
	Cost (% of warehouse value)	3.0	Ease of shareholder suits index (0-10)	5	Cost to import	
	Building quality control index (0–15)	7.5	Extent of shareholder rights index (0–10)	5	Documentary compliance (US\$)	529
	Getting electricity (rank)	174	Extent of ownership and control index (0–10)	4 2	Border compliance (US\$)	599
	DTF score for getting electricity (0–100)	33.84	Extent of corporate transparency index (0–10)	Z	Enforcing contracts (rank)	169
	Procedures (number)	5	Paying taxes (rank)	173	DTF score for enforcing contracts (0–100)	36.34
	Time (days)	90	DTF score for paying taxes (0–100)	44.61	Time (days)	750
	Cost (% of income per capita)	12,581.5	Payments (number per year)	57	Cost (% of claim)	64.7
	Reliability of supply and transparency of tariffs index (0–8)	0	Time (hours per year) Total tax rate (% of profit)	270 57.4	Quality of judicial processes index (0–18)	6.0
	Registering property (rank)	173	Postfiling index (0–100)	48.85	✓ Resolving insolvency (rank)	115
	DTF score for registering property (0–100)	39.96	Tostilling mack (o Too)	40.05	DTF score for resolving insolvency (0–100)	38.72
	Procedures (number)	4			Time (years)	4.0
	Time (days)	120			Cost (% of estate)	21.5
	Cost (% of property value)	11.5			Recovery rate (cents on the dollar)	19.7
	Quality of land administration index (0–30)	5.5			Strength of insolvency framework index (0–16)	9.0
	BHUTAN		South Asia		GNI per capita (US\$)	2,370
	Ease of doing business rank (1–190)	73	Overall distance to frontier (DTF) score (0–100)	65.37	Population	774,830
	Starting a business (rank)	94	Getting credit (rank)	82	Trading across borders (rank)	26
	DTF score for starting a business (0–100)	85.59	DTF score for getting credit (0–100)	50.00	DTF score for trading across borders (0–100)	94.25
	Procedures (number)	8	Strength of legal rights index (0–12)	4	Time to export	
	Time (days)	15	Depth of credit information index (0–8)	6	Documentary compliance (hours)	9
	Cost (% of income per capita)	3.8 0.0	Credit bureau coverage (% of adults)	26.0 0.0	Border compliance (hours)	5
	Minimum capital (% of income per capita)	0.0	Credit registry coverage (% of adults)	0.0	Cost to export Documentary compliance (US\$)	50
	Dealing with construction permits (rank)	97	Protecting minority investors (rank)	114	Border compliance (US\$)	59
	DTF score for dealing with construction permits (0–100)	68.47	DTF score for protecting minority investors (0–100)	48.33	Time to import	
	Procedures (number)	21	Extent of disclosure index (0–10)	4	Documentary compliance (hours)	8
	Time (days)	151	Extent of director liability index (0–10)	4	Border compliance (hours)	5
	Cost (% of warehouse value) Building quality control index (0–15)	1.2 12.0	Ease of shareholder suits index (0–10) Extent of shareholder rights index (0–10)	6 6	Cost to import Documentary compliance (US\$)	50
	building quality control index (o 15)	12.0	Extent of shareholder rights index (0 -10)	4	Border compliance (US\$)	110
	Getting electricity (rank)	54	Extent of corporate transparency index (0–10)	5	(-	
	DTF score for getting electricity (0–100)	80.16			Enforcing contracts (rank)	47
	Procedures (number)	4	Paying taxes (rank)	19	DTF score for enforcing contracts (0–100)	65.36
	Time (days) Cost (% of income per capita)	61 525.4	DTF score for paying taxes (0–100) Payments (number per year)	88.11 18	Time (days) Cost (% of claim)	225 23.1
	Reliability of supply and transparency of tariffs index (0–8)	5	Time (hours per year)	85	Quality of judicial processes index (0–18)	5.5
	renability of supply and datisparency of tallins mack (or o)		Total tax rate (% of profit)	35.3	quanty or judicial processes mack (c 10)	3.3
	Registering property (rank)	51	Postfiling index (0–100)	95.95	Resolving insolvency (rank)	169
	DTF score for registering property (0–100)	73.40			DTF score for resolving insolvency (0–100)	0.00
	Procedures (number)	3 77			Time (years) Cost (% of estate)	NO PRACTICE NO PRACTICE
	Time (days) Cost (% of property value)	5.0			Recovery rate (cents on the dollar)	0.0
	Quality of land administration index (0–30)	24.0			Strength of insolvency framework index (0–16)	0.0
	BOLIVIA		Latin America & Caribbean		GNI per capita (US\$)	3,080
	Ease of doing business rank (1–190)	149	Overall distance to frontier (DTF) score (0–100)	49.85	Population	10,724,705
					•	
~	Starting a business (rank) DTF score for starting a business (0–100)	177 62.94	Getting credit (rank) DTF score for getting credit (0–100)	133 35.00	Trading across borders (rank) DTF score for trading across borders (0–100)	98 68.41
	Procedures (number)	14	Strength of legal rights index (0–12)	0	Time to export	00.41
	Time (days)	45	Depth of credit information index (0–8)	7	Documentary compliance (hours)	192
	Cost (% of income per capita)	54.1	Credit bureau coverage (% of adults)	45.2	Border compliance (hours)	48
	Minimum capital (% of income per capita)	0.0	Credit registry coverage (% of adults)	15.4	Cost to export	
		152	D	127	Documentary compliance (US\$)	25
	Dooling with construction newsite (well)	152	Protecting minority investors (rank)	137	Border compliance (US\$) Time to import	65
×			1) It score for protecting minority investors (0_100)	41.67		
×	Dealing with construction permits (rank) DTF score for dealing with construction permits (0–100) Procedures (number)	57.18	DTF score for protecting minority investors (0–100) Extent of disclosure index (0–10)	41.67 1	Documentary compliance (hours)	96
x	DTF score for dealing with construction permits (0–100) Procedures (number) Time (days)	57.18 12 322	Extent of disclosure index (0–10) Extent of director liability index (0–10)	1 5	Documentary compliance (hours) Border compliance (hours)	96 114
x	DTF score for dealing with construction permits (0–100) Procedures (number) Time (days) Cost (% of warehouse value)	57.18 12 322 0.9	Extent of disclosure index (0–10) Extent of director liability index (0–10) Ease of shareholder suits index (0–10)	1 5 6	Documentary compliance (hours) Border compliance (hours) Cost to import	114
x	DTF score for dealing with construction permits (0–100) Procedures (number) Time (days)	57.18 12 322	Extent of disclosure index (0–10) Extent of director liability index (0–10) Ease of shareholder suits index (0–10) Extent of shareholder rights index (0–10)	1 5 6 7	Documentary compliance (hours) Border compliance (hours) Cost to import Documentary compliance (US\$)	114 30
×	DTF score for dealing with construction permits (0–100) Procedures (number) Time (days) Cost (% of warehouse value) Building quality control index (0–15)	57.18 12 322 0.9 7.0	Extent of disclosure index (0–10) Extent of director liability index (0–10) Ease of shareholder suits index (0–10) Extent of shareholder rights index (0–10) Extent of ownership and control index (0–10)	1 5 6 7 2	Documentary compliance (hours) Border compliance (hours) Cost to import	114
×	DTF score for dealing with construction permits (0–100) Procedures (number) Time (days) Cost (% of warehouse value) Building quality control index (0–15) Getting electricity (rank)	57.18 12 322 0.9 7.0	Extent of disclosure index (0–10) Extent of director liability index (0–10) Ease of shareholder suits index (0–10) Extent of shareholder rights index (0–10)	1 5 6 7	Documentary compliance (hours) Border compliance (hours) Cost to import Documentary compliance (US\$) Border compliance (US\$)	114 30 315
x	DTF score for dealing with construction permits (0–100) Procedures (number) Time (days) Cost (% of warehouse value) Building quality control index (0–15)	57.18 12 322 0.9 7.0	Extent of disclosure index (0–10) Extent of director liability index (0–10) Ease of shareholder suits index (0–10) Extent of shareholder rights index (0–10) Extent of ownership and control index (0–10)	1 5 6 7 2	Documentary compliance (hours) Border compliance (hours) Cost to import Documentary compliance (US\$)	114 30
x	DTF score for dealing with construction permits (0–100) Procedures (number) Time (days) Cost (% of warehouse value) Building quality control index (0–15) Getting electricity (rank) DTF score for getting electricity (0–100) Procedures (number) Time (days)	57.18 12 322 0.9 7.0 99 68.19 8 42	Extent of disclosure index (0–10) Extent of director liability index (0–10) Ease of shareholder suits index (0–10) Extent of shareholder rights index (0–10) Extent of ownership and control index (0–10) Extent of corporate transparency index (0–10) Paying taxes (rank) DTF score for paying taxes (0–100)	1 5 6 7 2 4 186 21.41	Documentary compliance (hours) Border compliance (hours) Cost to import Documentary compliance (US\$) Border compliance (US\$) Enforcing contracts (rank) DTF score for enforcing contracts (0–100) Time (days)	114 30 315 128 51.57 591
×	DTF score for dealing with construction permits (0–100) Procedures (number) Time (days) Cost (% of warehouse value) Building quality control index (0–15) Getting electricity (rank) DTF score for getting electricity (0–100) Procedures (number) Time (days) Cost (% of income per capita)	57.18 12 322 0.9 7.0 99 68.19 8 42 686.8	Extent of disclosure index (0–10) Extent of director liability index (0–10) Ease of shareholder suits index (0–10) Extent of shareholder rights index (0–10) Extent of ownership and control index (0–10) Extent of corporate transparency index (0–10) Paying taxes (rank) DTF score for paying taxes (0–100) Payments (number per year)	1 5 6 7 2 4 186 21.41 42	Documentary compliance (hours) Border compliance (hours) Cost to import Documentary compliance (US\$) Border compliance (US\$) Enforcing contracts (rank) DTF score for enforcing contracts (0–100) Time (days) Cost (% of claim)	114 30 315 128 51.57 591 33.2
×	DTF score for dealing with construction permits (0–100) Procedures (number) Time (days) Cost (% of warehouse value) Building quality control index (0–15) Getting electricity (rank) DTF score for getting electricity (0–100) Procedures (number) Time (days)	57.18 12 322 0.9 7.0 99 68.19 8 42	Extent of disclosure index (0–10) Extent of director liability index (0–10) Ease of shareholder suits index (0–10) Extent of shareholder rights index (0–10) Extent of ownership and control index (0–10) Extent of corporate transparency index (0–10) Paying taxes (rank) DTF score for paying taxes (0–100) Payments (number per year) Time (hours per year)	1 5 6 7 2 4 186 21.41 42 1,025	Documentary compliance (hours) Border compliance (hours) Cost to import Documentary compliance (US\$) Border compliance (US\$) Enforcing contracts (rank) DTF score for enforcing contracts (0–100) Time (days)	114 30 315 128 51.57 591
×	DTF score for dealing with construction permits (0–100) Procedures (number) Time (days) Cost (% of warehouse value) Building quality control index (0–15) Getting electricity (rank) DTF score for getting electricity (0–100) Procedures (number) Time (days) Cost (% of income per capita) Reliability of supply and transparency of tariffs index (0–8)	57.18 12 322 0.9 7.0 99 68.19 8 42 686.8 6	Extent of disclosure index (0–10) Extent of director liability index (0–10) Ease of shareholder suits index (0–10) Extent of shareholder rights index (0–10) Extent of ownership and control index (0–10) Extent of corporate transparency index (0–10) Paying taxes (rank) DTF score for paying taxes (0–100) Payments (number per year) Time (hours per year) Total tax rate (% of profit)	1 5 6 7 2 4 186 21.41 42 1,025 83.7	Documentary compliance (hours) Border compliance (hours) Cost to import Documentary compliance (US\$) Border compliance (US\$) Finforcing contracts (rank) DTF score for enforcing contracts (0–100) Time (days) Cost (% of claim) Quality of judicial processes index (0–18)	114 30 315 128 51.57 591 33.2 5.5
×	DTF score for dealing with construction permits (0–100) Procedures (number) Time (days) Cost (% of warehouse value) Building quality control index (0–15) Getting electricity (rank) DTF score for getting electricity (0–100) Procedures (number) Time (days) Cost (% of income per capita)	57.18 12 322 0.9 7.0 99 68.19 8 42 686.8	Extent of disclosure index (0–10) Extent of director liability index (0–10) Ease of shareholder suits index (0–10) Extent of shareholder rights index (0–10) Extent of ownership and control index (0–10) Extent of corporate transparency index (0–10) Paying taxes (rank) DTF score for paying taxes (0–100) Payments (number per year) Time (hours per year)	1 5 6 7 2 4 186 21.41 42 1,025	Documentary compliance (hours) Border compliance (hours) Cost to import Documentary compliance (US\$) Border compliance (US\$) Enforcing contracts (rank) DTF score for enforcing contracts (0–100) Time (days) Cost (% of claim)	114 30 315 128 51.57 591 33.2
×	DTF score for dealing with construction permits (0–100) Procedures (number) Time (days) Cost (% of warehouse value) Building quality control index (0–15) Getting electricity (rank) DTF score for getting electricity (0–100) Procedures (number) Time (days) Cost (% of income per capita) Reliability of supply and transparency of tariffs index (0–8) Registering property (rank) DTF score for registering property (0–100) Procedures (number)	57.18 12 322 0.9 7.0 99 68.19 8 42 686.8 6	Extent of disclosure index (0–10) Extent of director liability index (0–10) Ease of shareholder suits index (0–10) Extent of shareholder rights index (0–10) Extent of ownership and control index (0–10) Extent of corporate transparency index (0–10) Paying taxes (rank) DTF score for paying taxes (0–100) Payments (number per year) Time (hours per year) Total tax rate (% of profit)	1 5 6 7 2 4 186 21.41 42 1,025 83.7	Documentary compliance (hours) Border compliance (hours) Cost to import Documentary compliance (US\$) Border compliance (US\$) Finforcing contracts (rank) DTF score for enforcing contracts (0–100) Time (days) Cost (% of claim) Quality of judicial processes index (0–18) Resolving insolvency (rank) DTF score for resolving insolvency (0–100) Time (years)	114 30 315 128 51.57 591 33.2 5.5 96 42.28 1.8
×	DTF score for dealing with construction permits (0–100) Procedures (number) Time (days) Cost (% of warehouse value) Building quality control index (0–15) Getting electricity (rank) DTF score for getting electricity (0–100) Procedures (number) Time (days) Cost (% of income per capita) Reliability of supply and transparency of tariffs index (0–8) Registering property (rank) DTF score for registering property (0–100) Procedures (number) Time (days)	57.18 12 322 0.9 7.0 99 68.19 8 42 686.8 6 139 49.90 7 90	Extent of disclosure index (0–10) Extent of director liability index (0–10) Ease of shareholder suits index (0–10) Extent of shareholder rights index (0–10) Extent of ownership and control index (0–10) Extent of corporate transparency index (0–10) Paying taxes (rank) DTF score for paying taxes (0–100) Payments (number per year) Time (hours per year) Total tax rate (% of profit)	1 5 6 7 2 4 186 21.41 42 1,025 83.7	Documentary compliance (hours) Border compliance (hours) Cost to import Documentary compliance (US\$) Border compliance (US\$) Fiforcing contracts (rank) DTF score for enforcing contracts (0–100) Time (days) Cost (% of claim) Quality of judicial processes index (0–18) Resolving insolvency (rank) DTF score for resolving insolvency (0–100) Time (years) Cost (% of estate)	114 30 315 128 51.57 591 33.2 5.5 96 42.28 1.8 14.5
×	DTF score for dealing with construction permits (0–100) Procedures (number) Time (days) Cost (% of warehouse value) Building quality control index (0–15) Getting electricity (rank) DTF score for getting electricity (0–100) Procedures (number) Time (days) Cost (% of income per capita) Reliability of supply and transparency of tariffs index (0–8) Registering property (rank) DTF score for registering property (0–100) Procedures (number)	57.18 12 322 0.9 7.0 99 68.19 8 42 686.8 6	Extent of disclosure index (0–10) Extent of director liability index (0–10) Ease of shareholder suits index (0–10) Extent of shareholder rights index (0–10) Extent of ownership and control index (0–10) Extent of corporate transparency index (0–10) Paying taxes (rank) DTF score for paying taxes (0–100) Payments (number per year) Time (hours per year) Total tax rate (% of profit)	1 5 6 7 2 4 186 21.41 42 1,025 83.7	Documentary compliance (hours) Border compliance (hours) Cost to import Documentary compliance (US\$) Border compliance (US\$) Finforcing contracts (rank) DTF score for enforcing contracts (0–100) Time (days) Cost (% of claim) Quality of judicial processes index (0–18) Resolving insolvency (rank) DTF score for resolving insolvency (0–100) Time (years)	114 30 315 128 51.57 591 33.2 5.5 96 42.28 1.8

✗ Change making it more difficult to do business

	BOSNIA AND HERZEGOVINA		Europe & Central Asia	n making it ea	Asier to do business X Change making it more diffi GNI per capita (US\$)	cult to do business 4,680
	Ease of doing business rank (1–190)	81	Overall distance to frontier (DTF) score (0–100)	63.87	Population Population	3,810,416
~	Starting a business (rank)	174	Getting credit (rank)	44	Trading across borders (rank)	36
	DTF score for starting a business (0–100) Procedures (number)	65.09 12	DTF score for getting credit (0–100) Strength of legal rights index (0–12)	65.00 7	DTF score for trading across borders (0–100) Time to export	91.87
	Time (days)	65	Depth of credit information index (0–8) Credit bureau coverage (% of adults)	6	Documentary compliance (hours)	4 5
	Cost (% of income per capita) Minimum capital (% of income per capita)	13.5 13.4	Credit bureau coverage (% of adults) Credit registry coverage (% of adults)	10.4 37.6	Border compliance (hours) Cost to export	5
	Dealing with construction permits (rank)	170	Protecting minority investors (rank)	81	Documentary compliance (US\$) Border compliance (US\$)	92 106
	DTF score for dealing with construction permits (0–100)	52.54	DTF score for protecting minority investors (0–100)	55.00	Time to import	100
	Procedures (number) Time (days)	15 179	Extent of disclosure index (0–10) Extent of director liability index (0–10)	3 6	Documentary compliance (hours) Border compliance (hours)	8
	Cost (% of warehouse value)	18.5	Ease of shareholder suits index (0-10)	5	Cost to import	
	Building quality control index (0–15)	13.0	Extent of shareholder rights index (0–10) Extent of ownership and control index (0–10)	7 6	Documentary compliance (US\$) Border compliance (US\$)	97 109
	Getting electricity (rank)	123	Extent of corporate transparency index (0–10)	6		
	DTF score for getting electricity (0–100) Procedures (number)	60.05	✓ Paying taxes (rank)	133	Enforcing contracts (rank) DTF score for enforcing contracts (0–100)	64 60.60
	Time (days)	125	DTF score for paying taxes (0–100)	60.08	Time (days)	595
	Cost (% of income per capita) Reliability of supply and transparency of tariffs index (0–8)	400.2 6	Payments (number per year) Time (hours per year)	34 411	Cost (% of claim) Quality of judicial processes index (0–18)	36.0 11.0
			Total tax rate (% of profit)	22.6		
	Registering property (rank) DTF score for registering property (0–100)	99 61.54	Postfiling index (0–100)	47.94	Resolving insolvency (rank) DTF score for resolving insolvency (0–100)	66.93
	Procedures (number)	7			Time (years)	3.3
	Time (days) Cost (% of property value)	24 5.2			Cost (% of estate) Recovery rate (cents on the dollar)	9.0 37.3
	Quality of land administration index (0–30)	12.5			Strength of insolvency framework index (0–16)	15.0
	BOTSWANA		Sub-Saharan Africa		GNI per capita (US\$)	6,510
	Ease of doing business rank (1–190)	71	Overall distance to frontier (DTF) score (0–100)	65.55	Population	2,262,485
	Starting a business (rank)	153	Getting credit (rank)	75	Trading across borders (rank)	51
	DTF score for starting a business (0–100) Procedures (number)	76.21 9	DTF score for getting credit (0–100) Strength of legal rights index (0–12)	55.00 5	DTF score for trading across borders (0–100) Time to export	85.93
	Time (days)	48	Depth of credit information index (0-8)	6	Documentary compliance (hours)	24
	Cost (% of income per capita) Minimum capital (% of income per capita)	0.8	Credit bureau coverage (% of adults) Credit registry coverage (% of adults)	53.5 0.0	Border compliance (hours) Cost to export	8
					Documentary compliance (US\$)	179
~	Dealing with construction permits (rank) DTF score for dealing with construction permits (0–100)	50 74.81	Protecting minority investors (rank) DTF score for protecting minority investors (0–100)	55.00	Border compliance (US\$) Time to import	317
	Procedures (number)	17	Extent of disclosure index (0-10)	7	Documentary compliance (hours)	3
	Time (days) Cost (% of warehouse value)	100 0.3	Extent of director liability index (0–10) Ease of shareholder suits index (0–10)	8	Border compliance (hours) Cost to import	4
	Building quality control index (0–15)	10.5	Extent of shareholder rights index (0-10)	6	Documentary compliance (US\$)	67
	Getting electricity (rank)	125	Extent of ownership and control index (0-10) Extent of corporate transparency index (0-10)	3 6	Border compliance (US\$)	98
	DTF score for getting electricity (0–100)	59.25			Enforcing contracts (rank)	132
	Procedures (number) Time (days)	5 77	Paying taxes (rank) DTF score for paying taxes (0–100)	55 80.58	DTF score for enforcing contracts (0–100) Time (days)	50.95 625
	Cost (% of income per capita)	323.7	Payments (number per year)	34	Cost (% of claim)	39.8
	Reliability of supply and transparency of tariffs index (0–8)	0	Time (hours per year) Total tax rate (% of profit)	152 25.1	Quality of judicial processes index (0–18)	7.0
	Registering property (rank)	70	Postfiling index (0–100)	89.89	Resolving insolvency (rank)	64
	DTF score for registering property (0–100) Procedures (number)	67.27 4			DTF score for resolving insolvency (0–100) Time (years)	50.53 1.7
	Time (days)	12			Cost (% of estate)	18.0
	Cost (% of property value) Quality of land administration index (0–30)	5.1 10.0			Recovery rate (cents on the dollar) Strength of insolvency framework index (0–16)	64.8 5.0
	BRAZIL	10.0	Latin America & Caribbean		GNI per capita (US\$)	9,850
	Ease of doing business rank (1–190)	123	Overall distance to frontier (DTF) score (0–100)	56.53	Population Population	207,847,528
~	Starting a business (rank)	175	Getting credit (rank)	101	✓ Trading across borders (rank)	149
	DTF score for starting a business (0–100) Procedures (number)	65.04 11	DTF score for getting credit (0–100) Strength of legal rights index (0–12)	45.00 2	DTF score for trading across borders (0–100) Time to export	55.57
	Time (days)	79.5	Depth of credit information index (0–12)	7	Documentary compliance (hours)	18
	Cost (% of income per capita) Minimum capital (% of income per capita)	5.2 0.0	Credit bureau coverage (% of adults)	78.9 53.4	Border compliance (hours)	49
	winimum capital (% of income per capita)	0.0	Credit registry coverage (% of adults)	55.4	Cost to export Documentary compliance (US\$)	226.4
	Dealing with construction permits (rank)	172	Protecting minority investors (rank)	32 65.00	Border compliance (US\$)	958.7
	DTF score for dealing with construction permits (0–100) Procedures (number)	51.28 18.2	DTF score for protecting minority investors (0–100) Extent of disclosure index (0–10)	5	Time to import Documentary compliance (hours)	120
	Time (days)	425.7 0.4	Extent of director liability index (0–10)	8	Border compliance (hours)	63.1
	Cost (% of warehouse value) Building quality control index (0–15)	9.0	Ease of shareholder suits index (0–10) Extent of shareholder rights index (0–10)	4 7	Cost to import Documentary compliance (US\$)	106.9
	Cotting electricity (reals)	47	Extent of ownership and control index (0–10)	7 8	Border compliance (US\$)	969.6
	Getting electricity (rank) DTF score for getting electricity (0–100)	81.23	Extent of corporate transparency index (0–10)		✓ Enforcing contracts (rank)	37
	Procedures (number)	4 64.4	Paying taxes (rank)	181	DTF score for enforcing contracts (0–100)	67.41
	Time (days) Cost (% of income per capita)	64.4 58.0	DTF score for paying taxes (0–100) Payments (number per year)	33.03 9.6	Time (days) Cost (% of claim)	731 20.7
	Reliability of supply and transparency of tariffs index (0–8)	5	Time (hours per year)	2,038	Quality of judicial processes index (0–18)	13.6
	Registering property (rank)	128	Total tax rate (% of profit) Postfiling index (0–100)	68.4 8.03	Resolving insolvency (rank)	67
	DTF score for registering property (0–100)	52.62			DTF score for resolving insolvency (0–100)	49.15
	Procedures (number) Time (days)	13.6 31.4			Time (years) Cost (% of estate)	4.0 12.0
	Cost (% of property value)	3.1			Recovery rate (cents on the dollar)	15.8
	Quality of land administration index (0–30)	13.8			Strength of insolvency framework index (0–16)	13.0

					m making it ea	sier to do business	★ Change making it more diff	
	NEI DARUSSALAM doing business rank (1–190)	72		East Asia & Pacific Overall distance to frontier (DTF) score (0–100)	65.51	GNI per capitation	a (US\$)	24,892 423,188
	g a business (rank)	84	~	Getting credit (rank)	62	Trading across	borders (rank)	142
DTF sco	re for starting a business (0–100)	86.72		DTF score for getting credit (0–100)	60.00	DTF score for trac	ling across borders (0–100)	57.69
Procedu Time (da	res (number) avs)	7.5 14.5		Strength of legal rights index (0–12) Depth of credit information index (0–8)	5 7	Time to export Documentary con	npliance (hours)	163
Cost (%	of income per capita)	1.6		Credit bureau coverage (% of adults)	0.0	Border complianc		117
Minimu	m capital (% of income per capita)	0.0		Credit registry coverage (% of adults)	61.8	Cost to export Documentary con	npliance (US\$)	90
	with construction permits (rank)	37	~	Protecting minority investors (rank)	102	Border compliance		340
	re for dealing with construction permits (0–100) res (number)	76.06 18		DTF score for protecting minority investors (0–100) Extent of disclosure index (0–10)	51.67 4	Time to import Documentary con	onliance (hours)	140
Time (da	ays)	75		Extent of director liability index (0-10)	8	Border complianc		48
	of warehouse value) quality control index (0–15)	1.9 12.0		Ease of shareholder suits index (0–10) Extent of shareholder rights index (0–10)	8 5	Cost to import Documentary con	nnliance (US\$)	50
				Extent of ownership and control index (0–10)	1	Border complianc		395
	g electricity (rank) re for getting electricity (0–100)	21 87.57		Extent of corporate transparency index (0–10)	5	✓ Enforcing contr	cacts (rank)	93
Procedu	res (number)	4	V	Paying taxes (rank)	89	DTF score for enfo	orcing contracts (0–100)	57.25
Time (da	ays) of income per capita)	35 54.2		DTF score for paying taxes (0–100) Payments (number per year)	72.43 16	Time (days) Cost (% of claim)		540 36.6
	y of supply and transparency of tariffs index (0–8)	6		Time (hours per year)	76.5		processes index (0–18)	8.5
Domina	wine manager (vanis)	134		Total tax rate (% of profit)	8.7		· · · · · · · · · · · · · · · · · · ·	57
	ering property (rank) re for registering property (0–100)	50.65		Postfiling index (0–100)	15.05	Resolving insol DTF score for reso	olving insolvency (0–100)	55.11
Procedu	res (number)	6				Time (years)		2.5
Time (da Cost (%	ays) of property value)	298 0.6				Cost (% of estate Recovery rate (cer		3.5 47.2
	of land administration index (0–30)	14.5					ency framework index (0–16)	9.5
	ARIA			Europe & Central Asia		GNI per capita	a (US\$)	7,220
Ease of	doing business rank (1–190)	39		Overall distance to frontier (DTF) score (0–100)	73.51	Population		7,177,991
	g a business (rank)	82		Getting credit (rank)	32	Trading across		21
	re for starting a business (0–100) res (number)	86.82		DTF score for getting credit (0–100) Strength of legal rights index (0–12)	70.00 9	Time to export	ling across borders (0–100)	97.41
Time (da	ays)	23		Depth of credit information index (0-8)	5	Documentary con		2
	of income per capita) m capital (% of income per capita)	1.3		Credit bureau coverage (% of adults) Credit registry coverage (% of adults)	0.0 66.9	Border complianc Cost to export	e (hours)	4
						Documentary con		52
	g with construction permits (rank) re for dealing with construction permits (0–100)	48 75.06		Protecting minority investors (rank) DTF score for protecting minority investors (0–100)	73.33	Border compliance Time to import	e (US\$)	55
Procedu	res (number)	16		Extent of disclosure index (0–10)	10	Documentary con		1
Time (da	ays) of warehouse value)	105 3.9		Extent of director liability index (0–10) Ease of shareholder suits index (0–10)	2 8	Border complianc Cost to import	e (hours)	1
	quality control index (0–15)	13.0		Extent of shareholder rights index (0-10)	9	Documentary con		0
Getting	g electricity (rank)	104		Extent of ownership and control index (0–10) Extent of corporate transparency index (0–10)	6 9	Border complianc	e (US\$)	0
DTF sco	re for getting electricity (0–100)	64.97				Enforcing contr		49
Procedu Time (da	res (number)	6 130		Paying taxes (rank) DTF score for paying taxes (0–100)	72.81	DTF score for enfo Time (days)	orcing contracts (0–100)	65.09 564
Cost (%	of income per capita)	318.3		Payments (number per year)	14	Cost (% of claim)		23.8
Reliabilit	y of supply and transparency of tariffs index (0–8)	5		Time (hours per year) Total tax rate (% of profit)	453 27.0	Quality of judicial	processes index (0–18)	10.5
Registe	ering property (rank)	60		Postfiling index (0–100)	73.30	Resolving insol	vency (rank)	48
DTF sco	re for registering property (0–100) res (number)	70.19 8				DTF score for reso Time (years)	olving insolvency (0–100)	59.38 3.3
Time (da		11				Cost (% of estate)	9.0
	of property value)	2.9 19.0				Recovery rate (cer		34.9 13.0
	of land administration index (0–30)	19.0		Colo Colomon Africa			ency framework index (0–16)	
	(INA FASO doing business rank (1–190)	146		Sub-Saharan Africa Overall distance to frontier (DTF) score (0–100)	51.33	GNI per capitation	a (US\$)	660 18,105,570
	g a business (rank)	72	~	Getting credit (rank)	139	Trading across	horders (rank)	104
DTF sco	re for starting a business (0–100)	88.06	Ť	DTF score for getting credit (0–100)	30.00	DTF score for trac	ling across borders (0–100)	66.58
Procedu Time (da	res (number)	3 13		Strength of legal rights index (0–12) Depth of credit information index (0–8)	6 0	Time to export Documentary con	onliance (hours)	84
	of income per capita)	43.4		Credit bureau coverage (% of adults)	0.0	Border complianc		75
Minimu	m capital (% of income per capita)	7.0		Credit registry coverage (% of adults)	0.3	Cost to export Documentary con	onliance (US\$)	86
Dealing	g with construction permits (rank)	61		Protecting minority investors (rank)	145	Border complianc		261
	e for dealing with construction permits (0–100)	72.87		DTF score for protecting minority investors (0–100) Extent of disclosure index (0–10)	40.00	Time to import Documentary con	anliance (hours)	06
Time (da	res (number) ays)	14 121		Extent of director liability index (0–10)	7 1	Border complianc		96 102
	of warehouse value)	5.0		Ease of shareholder suits index (0–10)	5	Cost to import		107
Building	quality control index (0–15)	12.0		Extent of shareholder rights index (0–10) Extent of ownership and control index (0–10)	5 4	Documentary con Border complianc		197 265
	g electricity (rank)	181 29.42		Extent of corporate transparency index (0–10)	2			
	re for getting electricity (0–100) res (number)	29.42		Paying taxes (rank)	150	DTF score for enfo	orcing contracts (0–100)	161 41.05
Time (da	ays)	169		DTF score for paying taxes (0–100)	55.77	Time (days)		446
	of income per capita) y of supply and transparency of tariffs index (0–8)	10,028.1 0		Payments (number per year) Time (hours per year)	45 270	Cost (% of claim) Quality of judicial	processes index (0–18)	81.7 7.5
				Total tax rate (% of profit)	41.3			
	ering property (rank) re for registering property (0–100)	136 50.26		Postfiling index (0–100)	48.85	Resolving insol DTF score for reso	vency (rank) olving insolvency (0–100)	112 39.25
Procedu	res (number)	4				Time (years)	, , , , ,	4.0
Time (da Cost (%	ays) of property value)	67 12.1				Cost (% of estate Recovery rate (cer		21.0 20.7
	of land administration index (0–30)	11.5					ency framework index (0–16)	9.0
Quality								

✗ Change making it more difficult to do business

BURUNDI		Sub-Saharan Africa	n making it ea	siser to do business	260
Ease of doing business rank (1–190)	157	Overall distance to frontier (DTF) score (0–100)	47.37	GNI per capita (US\$) Population	11,178,921
Starting a business (rank)	18	Getting credit (rank)	175	Trading across borders (rank)	160
DTF score for starting a business (0–100)	94.45	DTF score for getting credit (0–100)	10.00	DTF score for trading across borders (0–100)	47.38
Procedures (number) Time (days)	3 4	Strength of legal rights index (0–12) Depth of credit information index (0–8)	2	Time to export Documentary compliance (hours)	120
Cost (% of income per capita)	13.9	Credit bureau coverage (% of adults)	0.0	Border compliance (hours)	59
Minimum capital (% of income per capita)	0.0	Credit registry coverage (% of adults)	4.0	Cost to export Documentary compliance (US\$)	150
Dealing with construction permits (rank)	169	Protecting minority investors (rank)	137	Border compliance (US\$)	106
DTF score for dealing with construction permits (0–100)	52.72	DTF score for protecting minority investors (0–100)	41.67	Time to import	
Procedures (number) Time (days)	14 99	Extent of disclosure index (0–10) Extent of director liability index (0–10)	8 7	Documentary compliance (hours) Border compliance (hours)	180 154
Cost (% of warehouse value)	10.4	Ease of shareholder suits index (0–10)	2	Cost to import	154
Building quality control index (0–15)	3.0	Extent of shareholder rights index (0–10)	6	Documentary compliance (US\$)	1,025
Getting electricity (rank)	183	Extent of ownership and control index (0–10) Extent of corporate transparency index (0–10)	1	Border compliance (US\$)	444
DTF score for getting electricity (0–100)	26.45			Enforcing contracts (rank)	149
Procedures (number)	5	Paying taxes (rank)	123	DTF score for enforcing contracts (0–100)	45.74
Time (days) Cost (% of income per capita)	158 16,917.5	DTF score for paying taxes (0–100) Payments (number per year)	62.20 25	Time (days) Cost (% of claim)	832 38.6
Reliability of supply and transparency of tariffs index (0–8)	0	Time (hours per year)	232	Quality of judicial processes index (0–18)	7.0
D	0.4	Total tax rate (% of profit)	40.3	5 1:	444
Registering property (rank) DTF score for registering property (0–100)	94 62.52	Postfiling index (0–100)	33.99	Resolving insolvency (rank) DTF score for resolving insolvency (0–100)	141 30.52
Procedures (number)	5			Time (years)	5.0
Time (days)	23			Cost (% of estate)	30.0
Cost (% of property value)	3.2			Recovery rate (cents on the dollar)	7.4
Quality of land administration index (0–30)	4.5			Strength of insolvency framework index (0–16)	8.5
CABO VERDE Ease of doing business rank (1–190)	129	Sub-Saharan Africa Overall distance to frontier (DTF) score (0–100)	55.28	GNI per capita (US\$)	3,290
				Population	520,502
Starting a business (rank)	100	Getting credit (rank) DTF score for getting credit (0–100)	118 40.00	Trading across borders (rank) DTF score for trading across borders (0–100)	113 64.74
DTF score for starting a business (0–100) Procedures (number)	85.24 8	Strength of legal rights index (0–12)	40.00	Time to export	04.74
Time (days)	11	Depth of credit information index (0–8)	6	Documentary compliance (hours)	48
Cost (% of income per capita)	14.7	Credit bureau coverage (% of adults)	0.0	Border compliance (hours)	90
Minimum capital (% of income per capita)	0.0	Credit registry coverage (% of adults)	20.0	Cost to export Documentary compliance (US\$)	125
Dealing with construction permits (rank)	108	Protecting minority investors (rank)	162	Border compliance (US\$)	630
DTF score for dealing with construction permits (0–100)	67.28	DTF score for protecting minority investors (0–100)	36.67	Time to import	
Procedures (number)	16	Extent of disclosure index (0–10)	1	Documentary compliance (hours)	48
Time (days) Cost (% of warehouse value)	140 4.1	Extent of director liability index (0–10) Ease of shareholder suits index (0–10)	5 6	Border compliance (hours) Cost to import	60
Building quality control index (0–15)	10.0	Extent of shareholder rights index (0-10)	3	Documentary compliance (US\$)	125
C-44:	142	Extent of ownership and control index (0–10)	5	Border compliance (US\$)	588
Getting electricity (rank) DTF score for getting electricity (0–100)	142 53.81	Extent of corporate transparency index (0–10)	2	Enforcing contracts (rank)	43
Procedures (number)	7	Paying taxes (rank)	86	DTF score for enforcing contracts (0–100)	65.76
Time (days)	88	DTF score for paying taxes (0–100)	72.64	Time (days)	425
Cost (% of income per capita) Reliability of supply and transparency of tariffs index (0–8)	1,026.9 2	Payments (number per year) Time (hours per year)	30 180	Cost (% of claim) Quality of judicial processes index (0–18)	19.8 8.0
		Total tax rate (% of profit)	36.6		
Registering property (rank)	73	Postfiling index (0–100)	70.62	Resolving insolvency (rank)	169
DTF score for registering property (0–100) Procedures (number)	66.63 6			DTF score for resolving insolvency (0–100) Time (years)	0.00 NO PRACTICE
Time (days)	22			Cost (% of estate)	NO PRACTICE
Cost (% of property value)	2.3			Recovery rate (cents on the dollar)	0.0
Quality of land administration index (0–30)	10.0			Strength of insolvency framework index (0–16)	0.0
CAMBODIA Ease of doing business rank (1–190)	131	East Asia & Pacific Overall distance to frontier (DTF) score (0–100)	54.79	GNI per capita (US\$) Population	1,070 15,577,899
				·	
X Starting a business (rank) DTF score for starting a business (0–100)	180 54.93	✓ Getting credit (rank) DTF score for getting credit (0—100)	85.00	Trading across borders (rank) DTF score for trading across borders (0–100)	102 67.28
Procedures (number)	9	Strength of legal rights index (0–12)	11	Time to export	07.20
Time (days)	99	Depth of credit information index (0–8)	6	Documentary compliance (hours)	132
Cost (% of income per capita) Minimum capital (% of income per capita)	57.2 22.5	Credit bureau coverage (% of adults) Credit registry coverage (% of adults)	44.0 0.0	Border compliance (hours) Cost to export	48
Millindin capital (% of income per capita)	22.3	Credit registry coverage (% or addits)	0.0	Documentary compliance (US\$)	100
Dealing with construction permits (rank)	183	Protecting minority investors (rank)	114	Border compliance (US\$)	375
DTF score for dealing with construction permits (0–100) Procedures (number)	38.64 20	DTF score for protecting minority investors (0–100) Extent of disclosure index (0–10)	48.33 5	Time to import Documentary compliance (hours)	132
Time (days)	652	Extent of disclosure index (0–10) Extent of director liability index (0–10)	10	Border compliance (hours)	8
Cost (% of warehouse value)	5.8	Ease of shareholder suits index (0–10)	4	Cost to import	
Building quality control index (0–15)	6.5	Extent of shareholder rights index (0–10) Extent of ownership and control index (0–10)	1	Documentary compliance (US\$)	120
Getting electricity (rank)	136	Extent of ownership and control index $(0-10)$ Extent of corporate transparency index $(0-10)$	4 5	Border compliance (US\$)	240
DTF score for getting electricity (0–100)	56.00	Product Across (et 1)	40.4	Enforcing contracts (rank)	178
Procedures (number) Time (days)	4 179	Paying taxes (rank) DTF score for paying taxes (0–100)	124 61.97	DTF score for enforcing contracts (0–100) Time (days)	32.67 483
Cost (% of income per capita)	2,172.3	Payments (number per year)	40	Cost (% of claim)	103.4
Reliability of supply and transparency of tariffs index (0–8)	3	Time (hours per year)	173	Quality of judicial processes index (0–18)	5.0
Registering property (raph)	120	Total tax rate (% of profit)	21.0	Resolving insolvency (rank)	72
Registering property (rank) DTF score for registering property (0–100)	120 54.96	Postfiling index (0–100)	28.73	Resolving insolvency (rank) DTF score for resolving insolvency (0–100)	48.10
Procedures (number)	7			Time (years)	6.0
Time (days)	56 4.2			Cost (% of estate)	18.0
Cost (% of property value) Quality of land administration index (0–30)	4.3 7.5			Recovery rate (cents on the dollar) Strength of insolvency framework index (0–16)	13.9 13.0
,,	,			g nameronk mack (o 10)	13.0

				m making it ea	sier to do business X Change making it more dif	
	CAMEROON Ease of doing business rank (1–190)	166	Sub-Saharan Africa Overall distance to frontier (DTF) score (0–100)	45.27	GNI per capita (US\$) Population	1,330 23,344,179
	Starting a business (rank)	149	Getting credit (rank)	133	Trading across borders (rank)	186
	DTF score for starting a business (0–100) Procedures (number)	76.99 5.5	DTF score for getting credit (0–100) Strength of legal rights index (0–12)	35.00 6	DTF score for trading across borders (0–100) Time to export	15.99
	Time (days)	15.5	Depth of credit information index (0–8)	1	Documentary compliance (hours)	66
	Cost (% of income per capita) Minimum capital (% of income per capita)	32.2 137.6	Credit bureau coverage (% of adults) Credit registry coverage (% of adults)	0.0 8.0	Border compliance (hours) Cost to export	202
					Documentary compliance (US\$)	306
~	Dealing with construction permits (rank) DTF score for dealing with construction permits (0–100)	141 61.18	Protecting minority investors (rank) DTF score for protecting minority investors (0–100)	137 41.67	Border compliance (US\$) Time to import	983
	Procedures (number)	15	Extent of disclosure index (0–10)	7	Documentary compliance (hours)	163
	Time (days)	135	Extent of director liability index (0–10)	1 6	Border compliance (hours) Cost to import	271
	Cost (% of warehouse value) Building quality control index (0–15)	14.1 13.0	Ease of shareholder suits index (0–10) Extent of shareholder rights index (0–10)	5	Documentary compliance (US\$)	849
	Casting of a state (see 1)	00	Extent of ownership and control index (0–10)	4	Border compliance (US\$)	1,407
	Getting electricity (rank) DTF score for getting electricity (0–100)	70.28	Extent of corporate transparency index (0–10)	2	Enforcing contracts (rank)	160
	Procedures (number)	4	Paying taxes (rank)	180	DTF score for enforcing contracts (0–100)	41.76
	Time (days) Cost (% of income per capita)	64 1,597.4	DTF score for paying taxes (0–100) Payments (number per year)	35.87 44	Time (days) Cost (% of claim)	800 46.6
	Reliability of supply and transparency of tariffs index (0–8)	3	Time (hours per year)	630	Quality of judicial processes index (0–18)	6.0
	Registering property (rank)	177	Total tax rate (% of profit) Postfiling index (0–100)	57.7 48.39	Resolving insolvency (rank)	122
	DTF score for registering property (0–100)	37.33	rostilling index (or roo)	10.55	DTF score for resolving insolvency (0–100)	36.63
	Procedures (number)	5 86			Time (years)	2.8
	Time (days) Cost (% of property value)	18.8			Cost (% of estate) Recovery rate (cents on the dollar)	33.5 15.8
	Quality of land administration index (0-30)	7.0			Strength of insolvency framework index (0–16)	9.0
	CANADA		OECD high income		GNI per capita (US\$)	47,500
	Ease of doing business rank (1–190)	22	Overall distance to frontier (DTF) score (0–100)	78.57	Population	35,851,774
	Starting a business (rank)	2	Getting credit (rank)	7	Trading across borders (rank)	46
	DTF score for starting a business (0–100) Procedures (number)	98.23 2	DTF score for getting credit (0–100) Strength of legal rights index (0–12)	85.00 9	DTF score for trading across borders (0–100) Time to export	88.36
	Time (days)	1.5	Depth of credit information index (0–8)	8	Documentary compliance (hours)	1
	Cost (% of income per capita) Minimum capital (% of income per capita)	0.4 0.0	Credit bureau coverage (% of adults) Credit registry coverage (% of adults)	100.0 0.0	Border compliance (hours) Cost to export	2
					Documentary compliance (US\$)	156
	Dealing with construction permits (rank) DTF score for dealing with construction permits (0–100)	57 73.66	Protecting minority investors (rank) DTF score for protecting minority investors (0–100)	7 76.67	Border compliance (US\$) Time to import	167
	Procedures (number)	12	Extent of disclosure index (0-10)	8	Documentary compliance (hours)	1
	Time (days) Cost (% of warehouse value)	249 1.3	Extent of director liability index (0–10) Ease of shareholder suits index (0–10)	9 9	Border compliance (hours) Cost to import	2
	Building quality control index (0–15)	14.0	Extent of shareholder rights index (0-10)	6	Documentary compliance (US\$)	163
	Getting electricity (rank)	108	Extent of ownership and control index (0–10) Extent of corporate transparency index (0–10)	8 6	Border compliance (US\$)	172
	DTF score for getting electricity (0–100)	63.76			Enforcing contracts (rank)	112
	Procedures (number) Time (days)	7 137	Paying taxes (rank) DTF score for paying taxes (0–100)	17 88.86	DTF score for enforcing contracts (0–100) Time (days)	54.35 910
	Cost (% of income per capita)	125.8	Payments (number per year)	8	Cost (% of claim)	22.3
	Reliability of supply and transparency of tariffs index (0–8)	6	Time (hours per year) Total tax rate (% of profit)	131 21.0	Quality of judicial processes index (0–18)	9.5
	Registering property (rank)	43	Postfiling index (0–100)	76.44	Resolving insolvency (rank)	15
	DTF score for registering property (0–100)	75.40 6			DTF score for resolving insolvency (0–100)	81.43
	Procedures (number) Time (days)	16.5			Time (years) Cost (% of estate)	0.8 7.0
	Cost (% of property value)	3.1			Recovery rate (cents on the dollar)	87.4
	Quality of land administration index (0–30)	21.5			Strength of insolvency framework index (0–16)	11.0
	CENTRAL AFRICAN REPUBLIC Ease of doing business rank (1–190)	185	Sub-Saharan Africa Overall distance to frontier (DTF) score (0–100)	36.25	GNI per capita (US\$) Population	4,900,274
	Starting a business (rank)	190	Getting credit (rank)	139	Trading across borders (rank)	138
	DTF score for starting a business (0–100)	31.36	DTF score for getting credit (0–100)	30.00	DTF score for trading across borders (0–100)	58.64
	Procedures (number)	10 22	Strength of legal rights index (0–12) Depth of credit information index (0–8)	6 0	Time to export Documentary compliance (hours)	48
	Time (days) Cost (% of income per capita)	209.4	Credit bureau coverage (% of adults)	0.0	Border compliance (hours)	48 141
	Minimum capital (% of income per capita)	556.6	Credit registry coverage (% of adults)	3.1	Cost to export	
	Dealing with construction permits (rank)	154	Protecting minority investors (rank)	145	Documentary compliance (US\$) Border compliance (US\$)	60 280
	DTF score for dealing with construction permits (0–100)	56.88	DTF score for protecting minority investors (0–100)	40.00	Time to import	400
	Procedures (number) Time (days)	15 200	Extent of disclosure index (0–10) Extent of director liability index (0–10)	7 1	Documentary compliance (hours) Border compliance (hours)	120 98
	Cost (% of warehouse value)	4.5	Ease of shareholder suits index (0–10)	5	Cost to import	
	Building quality control index (0–15)	6.0	Extent of shareholder rights index (0–10) Extent of ownership and control index (0–10)	5 4	Documentary compliance (US\$) Border compliance (US\$)	500 209
	Getting electricity (rank)	184	Extent of corporate transparency index (0–10)	2		
	DTF score for getting electricity (0–100) Procedures (number)	24.64 7	Paying taxes (rank)	187	Enforcing contracts (rank) DTF score for enforcing contracts (0–100)	182 30.46
	Time (days)	98	DTF score for paying taxes (0–100)	20.56	Time (days)	660
	Cost (% of income per capita) Reliability of supply and transparency of tariffs index (0–8)	15,810.3 0	Payments (number per year) Time (hours per year)	56 483	Cost (% of claim) Quality of judicial processes index (0–18)	82.0 5.0
			Total tax rate (% of profit)	73.3		
	Registering property (rank) DTF score for registering property (0–100)	167 41.87	Postfiling index (0–100)	11.83	Resolving insolvency (rank) DTF score for resolving insolvency (0–100)	146 28.13
	Procedures (number)	5			Time (years)	4.8
	Time (days) Cost (% of property value)	75 11.1			Cost (% of estate) Recovery rate (cents on the dollar)	76.0 0.0
		3.0			Strength of insolvency framework index (0–16)	9.0
	Quality of land administration index (0–30)	5.0			Strength of hisolvency framework index (0-10)	9.0

✗ Change making it more difficult to do business

CHAD		Sub-Saharan Africa		GNI per capita (US\$)	880
Ease of doing business rank (1–190)	180	Overall distance to frontier (DTF) score (0–100)	39.07	Population	14,037,472
Starting a business (rank)	182	Getting credit (rank)	139	Trading across borders (rank)	171
DTF score for starting a business (0–100) Procedures (number)	51.91 9	DTF score for getting credit (0–100) Strength of legal rights index (0–12)	30.00 6	DTF score for trading across borders (0–100) Time to export	40.12
Time (days)	60	Depth of credit information index (0-8)	0	Documentary compliance (hours)	87
Cost (% of income per capita) Minimum capital (% of income per capita)	159.8 22.4	Credit bureau coverage (% of adults) Credit registry coverage (% of adults)	0.0 2.3	Border compliance (hours) Cost to export	106
				Documentary compliance (US\$)	188
Dealing with construction permits (rank) DTF score for dealing with construction permits (0–100)	133 62.00	Protecting minority investors (rank) DTF score for protecting minority investors (0–100)	158 38.33	Border compliance (US\$) Time to import	319
Procedures (number)	13	Extent of disclosure index (0-10)	7	Documentary compliance (hours)	172
Time (days) Cost (% of warehouse value)	221 8.1	Extent of director liability index (0–10) Ease of shareholder suits index (0–10)	1 4	Border compliance (hours) Cost to import	242
Building quality control index (0–15)	11.5	Extent of shareholder rights index (0–10)	5	Documentary compliance (US\$)	500
Casting a landwicky (could	170	Extent of ownership and control index (0–10)	4	Border compliance (US\$)	669
Getting electricity (rank) DTF score for getting electricity (0—100)	179 32.17	Extent of corporate transparency index (0–10)	2	Enforcing contracts (rank)	154
Procedures (number)	6	Paying taxes (rank)	189	DTF score for enforcing contracts (0–100)	44.58
Time (days) Cost (% of income per capita)	67 8,526.9	DTF score for paying taxes (0–100) Payments (number per year)	18.76 54	Time (days) Cost (% of claim)	743 45.7
Reliability of supply and transparency of tariffs index (0–8)	0	Time (hours per year)	766	Quality of judicial processes index (0–18)	6.5
Registering property (rank)	157	Total tax rate (% of profit) Postfiling index (0–100)	63.5 16.42	✓ Resolving insolvency (rank)	146
DTF score for registering property (0–100)	44.74	rostning mack to 1007	10.42	DTF score for resolving insolvency (0–100)	28.13
Procedures (number)	6			Time (years)	4.0
Time (days) Cost (% of property value)	44 12.8			Cost (% of estate) Recovery rate (cents on the dollar)	60.0 0.0
Quality of land administration index (0–30)	8.0			Strength of insolvency framework index (0–16)	9.0
CHILE		OECD high income		GNI per capita (US\$)	14,060
Ease of doing business rank (1–190)	57	Overall distance to frontier (DTF) score (0–100)	69.56	Population	17,948,141
Starting a business (rank)	59	Getting credit (rank)	82	Trading across borders (rank)	65
DTF score for starting a business (0–100) Procedures (number)	89.84 7	DTF score for getting credit (0–100) Strength of legal rights index (0–12)	50.00 4	DTF score for trading across borders (0–100) Time to export	80.56
Time (days)	5.5	Depth of credit information index (0-8)	6	Documentary compliance (hours)	24
Cost (% of income per capita) Minimum capital (% of income per capita)	0.7 0.0	Credit bureau coverage (% of adults) Credit registry coverage (% of adults)	12.4 48.4	Border compliance (hours) Cost to export	60
				Documentary compliance (US\$)	50
Dealing with construction permits (rank) DTF score for dealing with construction permits (0–100)	78.83	Protecting minority investors (rank) DTF score for protecting minority investors (0–100)	65.00	Border compliance (US\$) Time to import	290
Procedures (number)	13	Extent of disclosure index (0-10)	8	Documentary compliance (hours)	36
Time (days) Cost (% of warehouse value)	152 0.6	Extent of director liability index (0–10) Ease of shareholder suits index (0–10)	6 7	Border compliance (hours) Cost to import	54
Building quality control index (0–15)	13.0	Extent of shareholder rights index (0–10)	10	Documentary compliance (US\$)	50
Getting electricity (rank)	64	Extent of ownership and control index (0–10) Extent of corporate transparency index (0–10)	6 2	Border compliance (US\$)	290
DTF score for getting electricity (0–100)	78.31	Extent of corporate transparency index (0=10)	2	Enforcing contracts (rank)	56
Procedures (number) Time (days)	6 43	Paying taxes (rank) DTF score for paying taxes (0–100)	120 63.85	DTF score for enforcing contracts (0–100)	62.81 480
Cost (% of income per capita)	70.5	Payments (number per year)	7	Time (days) Cost (% of claim)	28.6
Reliability of supply and transparency of tariffs index (0–8)	6	Time (hours per year)	291	Quality of judicial processes index (0–18)	9.0
Registering property (rank)	58	Total tax rate (% of profit) Postfiling index (0–100)	30.5 5.58	Resolving insolvency (rank)	55
DTF score for registering property (0–100)	70.89	3		DTF score for resolving insolvency (0–100)	
	_				55.51
Procedures (number) Time (days)	6 28.5			Time (years)	55.51 3.2
Time (days) Cost (% of property value)	28.5 1.2			Time (years) Cost (% of estate) Recovery rate (cents on the dollar)	55.51 3.2 14.5 33.5
Time (days) Cost (% of property value) Quality of land administration index (0–30)	28.5			Time (years) Cost (% of estate) Recovery rate (cents on the dollar) Strength of insolvency framework index (0–16)	55.51 3.2 14.5 33.5 12.0
Time (days) Cost (% of property value) Quality of land administration index (0–30) CHINA	28.5 1.2 14.0	East Asia & Pacific Overall distance to frontier (DTF) score (0–100)	64.28	Time (years) Cost (% of estate) Recovery rate (cents on the dollar) Strength of insolvency framework index (0–16) GNI per capita (USS)	55.51 3.2 14.5 33.5 12.0
Time (days) Cost (% of property value) Quality of land administration index (0–30) CHINA Ease of doing business rank (1–190)	28.5 1.2 14.0	Overall distance to frontier (DTF) score (0–100)	64.28	Time (years) Cost (% of estate) Recovery rate (cents on the dollar) Strength of insolvency framework index (0–16) GNI per capita (USS) Population	55.51 3.2 14.5 33.5 12.0 7,820 1,371,220,000
Time (days) Cost (% of property value) Quality of land administration index (0–30) CHINA	28.5 1.2 14.0		64.28 62 60.00	Time (years) Cost (% of estate) Recovery rate (cents on the dollar) Strength of insolvency framework index (0–16) GNI per capita (USS)	55.51 3.2 14.5 33.5 12.0
Time (days) Cost (% of property value) Quality of land administration index (0–30) CHINA Ease of doing business rank (1–190) Starting a business (rank) DTF score for starting a business (0–100) Procedures (number)	28.5 1.2 14.0 78 127 81.02 9	Overall distance to frontier (DTF) score (0–100) Getting credit (rank) DTF score for getting credit (0–100) Strength of legal rights index (0–12)	62 60.00 4	Time (years) Cost (% of estate) Recovery rate (cents on the dollar) Strength of insolvency framework index (0–16) GNI per capita (USS) Population Trading across borders (rank) DTF score for trading across borders (0–100) Time to export	55.51 3.2 14.5 33.5 12.0 7,820 1,371,220,000 96 69.13
Time (days) Cost (% of property value) Quality of land administration index (0–30) CHINA Ease of doing business rank (1–190) Starting a business (rank) DTF score for starting a business (0–100) Procedures (number) Time (days)	28.5 1.2 14.0 78 127 81.02 9 28.9	Overall distance to frontier (DTF) score (0–100) Getting credit (rank) DTF score for getting credit (0–100) Strength of legal rights index (0–12) Depth of credit information index (0–8)	62 60.00 4 8	Time (years) Cost (% of estate) Recovery rate (cents on the dollar) Strength of insolvency framework index (0–16) GNI per capita (USS) Population Trading across borders (rank) DTF score for trading across borders (0–100) Time to export Documentary compliance (hours)	55.51 3.2 14.5 33.5 12.0 7,820 1,371,220,000 96 69.13
Time (days) Cost (% of property value) Quality of land administration index (0–30) CHINA Ease of doing business rank (1–190) Starting a business (rank) DTF score for starting a business (0–100) Procedures (number)	28.5 1.2 14.0 78 127 81.02 9	Overall distance to frontier (DTF) score (0–100) Getting credit (rank) DTF score for getting credit (0–100) Strength of legal rights index (0–12)	62 60.00 4	Time (years) Cost (% of estate) Recovery rate (cents on the dollar) Strength of insolvency framework index (0–16) GNI per capita (USS) Population Trading across borders (rank) DTF score for trading across borders (0–100) Time to export Documentary compliance (hours) Border compliance (hours) Cost to export	55.51 3.2 14.5 33.5 12.0 7,820 1,371,220,000 96 69.13 21.2 25.9
Time (days) Cost (% of property value) Quality of land administration index (0–30) CHINA Ease of doing business rank (1–190) Starting a business (rank) DTF score for starting a business (0–100) Procedures (number) Time (days) Cost (% of income per capita) Minimum capital (% of income per capita)	28.5 1.2 14.0 78 127 81.02 9 28.9 0.7 0.0	Overall distance to frontier (DTF) score (0–100) Getting credit (rank) DTF score for getting credit (0–100) Strength of legal rights index (0–12) Depth of credit information index (0–8) Credit bureau coverage (% of adults) Credit registry coverage (% of adults)	62 60.00 4 8 21.3 91.1	Time (years) Cost (% of estate) Recovery rate (cents on the dollar) Strength of insolvency framework index (0–16) GNI per capita (USS) Population Trading across borders (rank) DTF score for trading across borders (0–100) Time to export Documentary compliance (hours) Border compliance (hours) Cost to export Documentary compliance (US\$)	55.51 3.2 14.5 33.5 12.0 7.820 1,371,220,000 96 69.13 21.2 25.9 84.6
Time (days) Cost (% of property value) Quality of land administration index (0–30) CHINA Ease of doing business rank (1–190) Starting a business (rank) DTF score for starting a business (0–100) Procedures (number) Time (days) Cost (% of income per capita) Minimum capital (% of income per capita) Dealing with construction permits (rank) DTF score for dealing with construction permits (0–100)	28.5 1.2 14.0 78 127 81.02 9 28.9 0.7 0.0	Overall distance to frontier (DTF) score (0–100) Getting credit (rank) DTF score for getting credit (0–100) Strength of legal rights index (0–12) Depth of credit information index (0–8) Credit bureau coverage (% of adults) Credit registry coverage (% of adults) Protecting minority investors (rank) DTF score for protecting minority investors (0–100)	62 60.00 4 8 21.3 91.1 123 45.00	Time (years) Cost (% of estate) Recovery rate (cents on the dollar) Strength of insolvency framework index (0–16) GNI per capita (USS) Population Trading across borders (rank) DTF score for trading across borders (0–100) Time to export Documentary compliance (hours) Border compliance (hours) Cost to export Documentary compliance (USS) Border compliance (USS) Time to import	55.51 3.2 14.5 33.5 12.0 7,820 1,371,220,000 96 69.13 21.2 25.9 84.6 522.4
Time (days) Cost (% of property value) Quality of land administration index (0–30) CHINA Ease of doing business rank (1–190) Starting a business (rank) DTF score for starting a business (0–100) Procedures (number) Time (days) Cost (% of income per capita) Minimum capital (% of income per capita) Dealing with construction permits (rank) DTF score for dealing with construction permits (0–100) Procedures (number)	28.5 1.2 14.0 78 127 81.02 9 28.9 0.7 0.0	Overall distance to frontier (DTF) score (0–100) Getting credit (rank) DTF score for getting credit (0–100) Strength of legal rights index (0–12) Depth of credit information index (0–8) Credit bureau coverage (% of adults) Credit registry coverage (% of adults) Protecting minority investors (rank) DTF score for protecting minority investors (0–100) Extent of disclosure index (0–10)	62 60.00 4 8 21.3 91.1 123 45.00 10	Time (years) Cost (% of estate) Recovery rate (cents on the dollar) Strength of insolvency framework index (0–16) GNI per capita (USS) Population Trading across borders (rank) DTF score for trading across borders (0–100) Time to export Documentary compliance (hours) Border compliance (hours) Cost to export Documentary compliance (US\$) Border compliance (US\$) Time to import Documentary compliance (hours)	55.51 3.2 14.5 33.5 12.0 7,820 1,371,220,000 96 69.13 21.2 25.9 84.6 522.4 65.7
Time (days) Cost (% of property value) Quality of land administration index (0–30) CHINA Ease of doing business rank (1–190) Starting a business (rank) DTF score for starting a business (0–100) Procedures (number) Time (days) Cost (% of income per capita) Minimum capital (% of income per capita) Dealing with construction permits (rank) DTF score for dealing with construction permits (0–100)	28.5 1.2 14.0 78 127 81.02 9 28.9 0.7 0.0 177 48.52 22 244.3 7.0	Overall distance to frontier (DTF) score (0–100) Getting credit (rank) DTF score for getting credit (0–100) Strength of legal rights index (0–12) Depth of credit information index (0–8) Credit bureau coverage (% of adults) Credit registry coverage (% of adults) Protecting minority investors (rank) DTF score for protecting minority investors (0–100) Extent of disclosure index (0–10) Extent of director liability index (0–10) Ease of shareholder suits index (0–10)	62 60.00 4 8 21.3 91.1 123 45.00	Time (years) Cost (% of estate) Recovery rate (cents on the dollar) Strength of insolvency framework index (0–16) GNI per capita (USS) Population Trading across borders (rank) DTF score for trading across borders (0–100) Time to export Documentary compliance (hours) Border compliance (hours) Cost to export Documentary compliance (USS) Time to import Documentary compliance (hours) Border compliance (hours) Cost to import Cost to import Cost to import	55.51 3.2 14.5 33.5 12.0 7,820 1,371,220,000 96 69.13 21.2 25.9 84.6 522.4
Time (days) Cost (% of property value) Quality of land administration index (0–30) CHINA Ease of doing business rank (1–190) Starting a business (rank) DTF score for starting a business (0–100) Procedures (number) Time (days) Cost (% of income per capita) Minimum capital (% of income per capita) Dealing with construction permits (rank) DTF score for dealing with construction permits (0–100) Procedures (number) Time (days)	28.5 1.2 14.0 78 127 81.02 9 28.9 0.7 0.0	Overall distance to frontier (DTF) score (0–100) Getting credit (rank) DTF score for getting credit (0–100) Strength of legal rights index (0–12) Depth of credit information index (0–8) Credit bureau coverage (% of adults) Credit registry coverage (% of adults) Protecting minority investors (rank) DTF score for protecting minority investors (0–100) Extent of disclosure index (0–10) Ease of shareholder suits index (0–10) Extent of shareholder rights index (0–10) Extent of shareholder rights index (0–10)	62 60.00 4 8 21.3 91.1 123 45.00 10 1 4	Time (years) Cost (% of estate) Recovery rate (cents on the dollar) Strength of insolvency framework index (0–16) GNI per capita (USS) Population Trading across borders (rank) DTF score for trading across borders (0–100) Time to export Documentary compliance (hours) Border compliance (hours) Cost to export Documentary compliance (US\$) Border compliance (US\$) Time to import Documentary compliance (hours) Border compliance (hours) Cost to import Documentary compliance (hours) Border compliance (hours) Border compliance (hours) Border compliance (hours)	55.51 3.2 14.5 33.5 12.0 7,820 1,371,220,000 96 69.13 21.2 25.9 84.6 522.4 65.7 92.3 170.9
Time (days) Cost (% of property value) Quality of land administration index (0–30) CHINA Ease of doing business rank (1–190) Starting a business (rank) DTF score for starting a business (0–100) Procedures (number) Time (days) Cost (% of income per capita) Minimum capital (% of income per capita) Dealing with construction permits (rank) DTF score for dealing with construction permits (0–100) Procedures (number) Time (days) Cost (% of warehouse value) Building quality control index (0–15) Getting electricity (rank)	28.5 1.2 14.0 78 127 81.02 9 28.9 0.7 0.0 177 48.52 22 244.3 7.0 9.0	Overall distance to frontier (DTF) score (0–100) Getting credit (rank) DTF score for getting credit (0–100) Strength of legal rights index (0–12) Depth of credit information index (0–8) Credit bureau coverage (% of adults) Credit registry coverage (% of adults) Protecting minority investors (rank) DTF score for protecting minority investors (0–100) Extent of disclosure index (0–10) Extent of director liability index (0–10) Ease of shareholder suits index (0–10)	62 60.00 4 8 21.3 91.1 123 45.00 10 1	Time (years) Cost (% of estate) Recovery rate (cents on the dollar) Strength of insolvency framework index (0–16) GNI per capita (USS) Population Trading across borders (rank) DTF score for trading across borders (0–100) Time to export Documentary compliance (hours) Border compliance (hours) Cost to export Documentary compliance (USS) Time to import Documentary compliance (hours) Border compliance (hours) Cost to import Cost to import Cost to import	55.51 3.2 14.5 33.5 12.0 7,820 1,371,220,000 96 69.13 21.2 25.9 84.6 522.4 65.7 92.3 170.9 776.6
Time (days) Cost (% of property value) Quality of land administration index (0–30) CHINA Ease of doing business rank (1–190) Starting a business (rank) DTF score for starting a business (0–100) Procedures (number) Time (days) Cost (% of income per capita) Minimum capital (% of income per capita) Dealing with construction permits (rank) DTF score for dealing with construction permits (0–100) Procedures (number) Time (days) Cost (% of warehouse value) Building quality control index (0–15) Getting electricity (rank) DTF score for getting electricity (0–100)	28.5 1.2 14.0 78 127 81.02 9 28.9 0.7 0.0 177 48.52 22 244.3 7.0 9.0 97 68.73	Overall distance to frontier (DTF) score (0–100) Getting credit (rank) DTF score for getting credit (0–100) Strength of legal rights index (0–12) Depth of credit information index (0–8) Credit bureau coverage (% of adults) Credit registry coverage (% of adults) Protecting minority investors (rank) DTF score for protecting minority investors (0–100) Extent of disclosure index (0–10) Extent of director liability index (0–10) Extent of shareholder suits index (0–10) Extent of ownership and control index (0–10) Extent of corporate transparency index (0–10)	62 60.00 4 8 21.3 91.1 123 45.00 10 1 4 1 2 9	Time (years) Cost (% of estate) Recovery rate (cents on the dollar) Strength of insolvency framework index (0–16) GNI per capita (US\$) Population Trading across borders (rank) DTF score for trading across borders (0–100) Time to export Documentary compliance (hours) Border compliance (hours) Cost to export Documentary compliance (US\$) Border compliance (US\$) Time to import Documentary compliance (hours) Cost to import Documentary compliance (hours) Border compliance (hours) Cost to import Documentary compliance (US\$) Border compliance (US\$)	55.51 3.2 14.5 33.5 12.0 7,820 1,371,220,000 96 69.13 21.2 25.9 84.6 522.4 65.7 92.3 170.9 776.6
Time (days) Cost (% of property value) Quality of land administration index (0–30) CHINA Ease of doing business rank (1–190) Starting a business (rank) DTF score for starting a business (0–100) Procedures (number) Time (days) Cost (% of income per capita) Minimum capital (% of income per capita) Dealing with construction permits (rank) DTF score for dealing with construction permits (0–100) Procedures (number) Time (days) Cost (% of warehouse value) Building quality control index (0–15) Getting electricity (rank)	28.5 1.2 14.0 78 127 81.02 9 28.9 0.7 0.0 177 48.52 22 244.3 7.0 9.0	Overall distance to frontier (DTF) score (0–100) Getting credit (rank) DTF score for getting credit (0–100) Strength of legal rights index (0–12) Depth of credit information index (0–8) Credit bureau coverage (% of adults) Credit registry coverage (% of adults) Protecting minority investors (rank) DTF score for protecting minority investors (0–100) Extent of disclosure index (0–10) Extent of director liability index (0–10) Extent of shareholder suits index (0–10) Extent of shareholder rights index (0–10) Extent of ownership and control index (0–10)	62 60.00 4 8 21.3 91.1 123 45.00 10 1 4 1 2	Time (years) Cost (% of estate) Recovery rate (cents on the dollar) Strength of insolvency framework index (0–16) GNI per capita (USS) Population Trading across borders (rank) DTF score for trading across borders (0–100) Time to export Documentary compliance (hours) Cost to export Documentary compliance (US\$) Border compliance (US\$) Time to import Documentary compliance (hours) Cost to import Documentary compliance (hours) Border compliance (hours) Cost to import Documentary compliance (US\$) Border compliance (US\$)	55.51 3.2 14.5 33.5 12.0 7,820 1,371,220,000 96 69.13 21.2 25.9 84.6 522.4 65.7 92.3 170.9 776.6
Time (days) Cost (% of property value) Quality of land administration index (0–30) CHINA Ease of doing business rank (1–190) Starting a business (rank) DTF score for starting a business (0–100) Procedures (number) Time (days) Cost (% of income per capita) Minimum capital (% of income per capita) Dealing with construction permits (rank) DTF score for dealing with construction permits (0–100) Procedures (number) Time (days) Cost (% of warehouse value) Building quality control index (0–15) Getting electricity (rank) DTF score for getting electricity (0–100) Procedures (number) Time (days) Cost (% of income per capita)	28.5 1.2 14.0 78 127 81.02 9 28.9 0.7 0.0 177 48.52 22 244.3 7.0 9.0 97 68.73 5.5 143.2 390.4	Overall distance to frontier (DTF) score (0–100) Getting credit (rank) DTF score for getting credit (0–100) Strength of legal rights index (0–12) Depth of credit information index (0–8) Credit bureau coverage (% of adults) Credit registry coverage (% of adults) Protecting minority investors (rank) DTF score for protecting minority investors (0–100) Extent of director liability index (0–10) Extent of director liability index (0–10) Extent of shareholder rights index (0–10) Extent of ownership and control index (0–10) Extent of corporate transparency index (0–10) Paying taxes (rank) DTF score for paying taxes (0–100) Payments (number per year)	62 60.00 4 8 8 21.3 91.1 123 45.00 10 1 1 4 1 2 9	Time (years) Cost (% of estate) Recovery rate (cents on the dollar) Strength of insolvency framework index (0–16) GNI per capita (USS) Population Trading across borders (rank) DTF score for trading across borders (0–100) Time to export Documentary compliance (hours) Border compliance (hours) Cost to export Documentary compliance (US\$) Birder compliance (US\$) Time to import Documentary compliance (hours) Border compliance (hours) Cost to import Documentary compliance (US\$) Border compliance (US\$) Cost (yib contracts (rank) DTF score for enforcing contracts (0–100) Time (days) Cost (yib of claim)	55.51 3.2 14.5 33.5 12.0 7,820 1,371,220,000 96 69.13 21.2 25.9 84.6 522.4 65.7 92.3 170.9 776.6 577.98 452.8 16.2
Time (days) Cost (% of property value) Quality of land administration index (0–30) CHINA Ease of doing business rank (1–190) Starting a business (rank) DTF score for starting a business (0–100) Procedures (number) Time (days) Cost (% of income per capita) Minimum capital (% of income per capita) Dealing with construction permits (rank) DTF score for dealing with construction permits (0–100) Procedures (number) Time (days) Cost (% of warehouse value) Building quality control index (0–15) Getting electricity (rank) DTF score for getting electricity (0–100) Procedures (number) Time (days)	28.5 1.2 14.0 78 127 81.02 9 28.9 0.7 0.0 177 48.52 22 244.3 7.0 9.0 97 68.73 5.5 143.2	Overall distance to frontier (DTF) score (0–100) Getting credit (rank) DTF score for getting credit (0–100) Strength of legal rights index (0–12) Depth of credit information index (0–8) Credit bureau coverage (% of adults) Credit registry coverage (% of adults) Protecting minority investors (rank) DTF score for protecting minority investors (0–100) Extent of disclosure index (0–10) Ease of shareholder suits index (0–10) Extent of ownership and control index (0–10) Extent of corporate transparency index (0–10) Extent of corporate transparency index (0–10) Paying taxes (rank) DTF score for paying taxes (0–100) Payments (number per year) Time (hours per year)	62 60.00 4 8 8 21.3 91.1 123 45.00 10 1 4 1 2 9	Time (years) Cost (% of estate) Recovery rate (cents on the dollar) Strength of insolvency framework index (0–16) GNI per capita (USS) Population Trading across borders (rank) DTF score for trading across borders (0–100) Time to export Documentary compliance (hours) Border compliance (hours) Cost to export Documentary compliance (US\$) Border compliance (US\$) Time to import Documentary compliance (hours) Cost to import Documentary compliance (hours) Border compliance (hours) Cost to import Documentary compliance (hours) Border compliance (US\$)	55.51 3.2 14.5 33.5 12.0 7,820 1,371,220,000 96 69.13 21.2 25.9 84.6 522.4 65.7 92.3 170.9 776.6 5 77.98 452.8
Time (days) Cost (% of property value) Quality of land administration index (0–30) CHINA Ease of doing business rank (1–190) Starting a business (rank) DTF score for starting a business (0–100) Procedures (number) Time (days) Cost (% of income per capita) Minimum capital (% of income per capita) Dealing with construction permits (rank) DTF score for dealing with construction permits (0–100) Procedures (number) Time (days) Cost (% of warehouse value) Building quality control index (0–15) Getting electricity (rank) DTF score for getting electricity (0–100) Procedures (number) Time (days) Cost (% of income per capita) Reliability of supply and transparency of tariffs index (0–8) Registering property (rank)	28.5 1.2 14.0 78 127 81.02 9 28.9 0.7 0.0 177 48.52 22 244.3 7.0 9.0 97 68.73 5.5 143.2 390.4 6	Overall distance to frontier (DTF) score (0–100) Getting credit (rank) DTF score for getting credit (0–100) Strength of legal rights index (0–12) Depth of credit information index (0–8) Credit bureau coverage (% of adults) Credit registry coverage (% of adults) Protecting minority investors (rank) DTF score for protecting minority investors (0–100) Extent of director liability index (0–10) Extent of director liability index (0–10) Extent of shareholder rights index (0–10) Extent of ownership and control index (0–10) Extent of corporate transparency index (0–10) Paying taxes (rank) DTF score for paying taxes (0–100) Payments (number per year)	62 60.00 4 8 8 21.3 91.1 123 45.00 10 1 1 4 1 2 9	Time (years) Cost (% of estate) Recovery rate (cents on the dollar) Strength of insolvency framework index (0–16) GNI per capita (USS) Population Trading across borders (rank) DTF score for trading across borders (0–100) Time to export Documentary compliance (hours) Cost to export Documentary compliance (US\$) Border compliance (US\$) Time to import Documentary compliance (hours) Cost to import Documentary compliance (hours) Cost to import Documentary compliance (hours) Border compliance (US\$) Border compliance (US\$) Border ompliance (US\$) Border ompliance (US\$) Cost to import Documentary compliance (US\$) Border compliance (US\$) Cost (% of claim) Quality of judicial processes index (0–18) Resolving insolvency (rank)	55.51 3.2 14.5 33.5 12.0 7,820 1,371,220,000 96 69.13 21.2 25.9 84.6 522.4 65.7 92.3 170.9 776.6 5 77.98 452.8 16.2 14.3
Time (days) Cost (% of property value) Quality of land administration index (0–30) CHINA Ease of doing business rank (1–190) Starting a business (rank) DIF score for starting a business (0–100) Procedures (number) Time (days) Cost (% of income per capita) Minimum capital (% of income per capita) Dealing with construction permits (rank) DIF score for dealing with construction permits (0–100) Procedures (number) Time (days) Cost (% of warehouse value) Building quality control index (0–15) Getting electricity (rank) DIF score for getting electricity (0–100) Procedures (number) Time (days) Cost (% of income per capita) Reliability of supply and transparency of tariffs index (0–8) Registering property (rank) DIF score for registering property (0–100)	28.5 1.2 14.0 78 127 81.02 9 28.9 0.7 0.0 177 48.52 22 244.3 7.0 9.0 97 68.73 5.5 143.2 390.4 6	Overall distance to frontier (DTF) score (0–100) Getting credit (rank) DTF score for getting credit (0–100) Strength of legal rights index (0–12) Depth of credit information index (0–8) Credit bureau coverage (% of adults) Credit registry coverage (% of adults) Protecting minority investors (rank) DTF score for protecting minority investors (0–100) Extent of disclosure index (0–10) Extent of director liability index (0–10) Extent of shareholder suits index (0–10) Extent of ownership and control index (0–10) Extent of corporate transparency index (0–10) Paying taxes (rank) DTF score for paying taxes (0–100) Payments (number per year) Time (hours per year) Total tax rate (% of profit)	62 60.00 4 8 21.3 91.1 123 45.00 10 1 4 4 1 2 9	Time (years) Cost (% of estate) Recovery rate (cents on the dollar) Strength of insolvency framework index (0–16) GNI per capita (USS) Population Trading across borders (rank) DTF score for trading across borders (0–100) Time to export Documentary compliance (hours) Border compliance (hours) Cost to export Documentary compliance (US\$) Border compliance (US\$) Time to import Documentary compliance (hours) Border compliance (hours) Cost to import Documentary compliance (US\$) Border compliance (US\$) Border compliance (US\$) Border compliance (US\$) Cost (%) Enforcing contracts (rank) DTF score for enforcing contracts (0–100) Time (days) Cost (%) of claim) Quality of judicial processes index (0–18) Resolving insolvency (rank) DTF score for resolving insolvency (0–100)	55.51 3.2 14.5 33.5 12.0 7,820 1,371,220,000 96 69.13 21.2 25.9 84.6 522.4 65.7 92.3 170.9 776.6 577.98 452.8 452.8 16.2 14.3
Time (days) Cost (% of property value) Quality of land administration index (0–30) CHINA Ease of doing business rank (1–190) Starting a business (rank) DTF score for starting a business (0–100) Procedures (number) Time (days) Cost (% of income per capita) Minimum capital (% of income per capita) Dealing with construction permits (rank) DTF score for dealing with construction permits (0–100) Procedures (number) Time (days) Cost (% of warehouse value) Building quality control index (0–15) Getting electricity (rank) DTF score for getting electricity (0–100) Procedures (number) Time (days) Cost (% of income per capita) Reliability of supply and transparency of tariffs index (0–8) Registering property (rank) DTF score for registering property (0–100) Procedures (number) Time (days)	28.5 1.2 14.0 78 127 81.02 9 28.9 0.7 0.0 177 48.52 22 244.3 7.0 9.0 97 68.73 5.5 143.2 390.4 6	Overall distance to frontier (DTF) score (0–100) Getting credit (rank) DTF score for getting credit (0–100) Strength of legal rights index (0–12) Depth of credit information index (0–8) Credit bureau coverage (% of adults) Credit registry coverage (% of adults) Protecting minority investors (rank) DTF score for protecting minority investors (0–100) Extent of disclosure index (0–10) Extent of director liability index (0–10) Extent of shareholder suits index (0–10) Extent of ownership and control index (0–10) Extent of corporate transparency index (0–10) Paying taxes (rank) DTF score for paying taxes (0–100) Payments (number per year) Time (hours per year) Total tax rate (% of profit)	62 60.00 4 8 21.3 91.1 123 45.00 10 1 4 4 1 2 9	Time (years) Cost (% of estate) Recovery rate (cents on the dollar) Strength of insolvency framework index (0–16) GNI per capita (USS) Population Trading across borders (rank) DTF score for trading across borders (0–100) Time to export Documentary compliance (hours) Border compliance (hours) Cost to export Documentary compliance (US\$) Border compliance (US\$) Time to import Documentary compliance (hours) Cost to import Documentary compliance (hours) Border compliance (hours) Cost to import Documentary compliance (US\$) Border compliance (US\$) Border compliance (US\$) Border compliance (US\$) Cost (% of claim) Quality of judicial processes index (0–18) Resolving insolvency (rank) DTF score for resolving insolvency (0–100) Time (years) Cost (% of estate)	55.51 3.2 14.5 33.5 12.0 7,820 1,371,220,000 96 69.13 21.2 25.9 84.6 522.4 65.7 92.3 170.9 776.6 577.98 452.8 16.2 14.3 55.82 1.7 22.0
Time (days) Cost (% of property value) Quality of land administration index (0–30) CHINA Ease of doing business rank (1–190) Starting a business (rank) DTF score for starting a business (0–100) Procedures (number) Time (days) Cost (% of income per capita) Minimum capital (% of income per capita) Dealing with construction permits (rank) DTF score for dealing with construction permits (0–100) Procedures (number) Time (days) Cost (% of warehouse value) Building quality control index (0–15) Getting electricity (rank) DTF score for getting electricity (0–100) Procedures (number) Time (days) Cost (% of income per capita) Reliability of supply and transparency of tariffs index (0–8) Registering property (rank) DTF score for registering property (0–100) Procedures (number)	28.5 1.2 14.0 78 127 81.02 9 28.9 0.7 0.0 177 48.52 22 244.3 7.0 9.0 97 68.73 5.5 143.2 390.4 6 42 76.15	Overall distance to frontier (DTF) score (0–100) Getting credit (rank) DTF score for getting credit (0–100) Strength of legal rights index (0–12) Depth of credit information index (0–8) Credit bureau coverage (% of adults) Credit registry coverage (% of adults) Protecting minority investors (rank) DTF score for protecting minority investors (0–100) Extent of disclosure index (0–10) Extent of director liability index (0–10) Extent of shareholder suits index (0–10) Extent of ownership and control index (0–10) Extent of corporate transparency index (0–10) Paying taxes (rank) DTF score for paying taxes (0–100) Payments (number per year) Time (hours per year) Total tax rate (% of profit)	62 60.00 4 8 21.3 91.1 123 45.00 10 1 4 4 1 2 9	Time (years) Cost (% of estate) Recovery rate (cents on the dollar) Strength of insolvency framework index (0–16) GNI per capita (USS) Population Trading across borders (rank) DTF score for trading across borders (0–100) Time to export Documentary compliance (hours) Cost to export Documentary compliance (USS) Border compliance (USS) Time to import Documentary compliance (hours) Cost to import Documentary compliance (hours) Border compliance (USS) Border compliance (USS) Enforcing contracts (rank) DTF score for enforcing contracts (0–100) Time (days) Cost (% of claim) Quality of judicial processes index (0–18) Resolving insolvency (rank) DTF score for resolving insolvency (0–100) Time (years)	55.51 3.2 14.5 33.5 12.0 7.820 1,371,220,000 96 69.13 21.2 25.9 84.6 522.4 65.7 92.3 170.9 776.6 57.98 452.8 16.2 14.3 53 55.82 1.7

	COLOMBIA Ease of doing business rank (1–190)	53	Latin America & Caribbean Overall distance to frontier (DTF) score (0–100)	70.92	GNI per capita (US\$) Population	7,130 48,228,704
					•	
V	' Starting a business (rank) DTF score for starting a business (0–100)	61 89.57	Getting credit (rank) DTF score for getting credit (0–100)	95.00	Trading across borders (rank) DTF score for trading across borders (0–100)	62.83
	Procedures (number)	6	Strength of legal rights index (0–12)	12	Time to export	02.03
	Time (days)	9	Depth of credit information index (0–8)	7	Documentary compliance (hours)	60
	Cost (% of income per capita)	7.5	Credit bureau coverage (% of adults)	92.1	Border compliance (hours)	112
	Minimum capital (% of income per capita)	0.0	Credit registry coverage (% of adults)	0.0	Cost to export	
	Dealing with construction permits (rank)	34	Protecting minority investors (rank)	13	Documentary compliance (US\$) Border compliance (US\$)	90 545
	DTF score for dealing with construction permits (0–100)	76.54	DTF score for protecting minority investors (0–100)	73.33	Time to import	343
	Procedures (number)	10	Extent of disclosure index (0–10)	9	Documentary compliance (hours)	64
	Time (days)	73	Extent of director liability index (0-10)	7	Border compliance (hours)	112
	Cost (% of warehouse value)	6.7	Ease of shareholder suits index (0–10)	8	Cost to import	
	Building quality control index (0–15)	11.0	Extent of shareholder rights index (0–10)	6	Documentary compliance (US\$)	50
	Catting alastnisity (van)	7.4	Extent of ownership and control index (0–10)	8	Border compliance (US\$)	545
	Getting electricity (rank) DTF score for getting electricity (0–100)	74 73.73	Extent of corporate transparency index (0–10)	6	Enforcing contracts (rank)	174
	Procedures (number)	5	Paying taxes (rank)	139	DTF score for enforcing contracts (0–100)	34.29
	Time (days)	109	DTF score for paying taxes (0–100)	58.91	Time (days)	1,288
	Cost (% of income per capita)	581.4	Payments (number per year)	12	Cost (% of claim)	45.8
	Reliability of supply and transparency of tariffs index (0–8)	6	Time (hours per year)	239	Quality of judicial processes index (0–18)	9.0
	Desistantian and the formula	F2	Total tax rate (% of profit)	69.8	D	22
	Registering property (rank)	53	Postfiling index (0–100)	47.48	Resolving insolvency (rank)	33
	DTF score for registering property (0–100)	73.29			DTF score for resolving insolvency (0–100)	71.74
	Procedures (number) Time (days)	6 16			Time (years) Cost (% of estate)	1.7 8.5
	Cost (% of property value)	2.0			Recovery rate (cents on the dollar)	69.4
	Quality of land administration index (0–30)	16.5			Strength of insolvency framework index (0–16)	11.0
	<u> </u>		Cult Calanan Africa			
	COMOROS Ease of doing business rank (1–190)	153	Sub-Saharan Africa Overall distance to frontier (DTF) score (0–100)	48.69	GNI per capita (US\$) Population	647 788,474
	Ease of doing business fallk (1–150)	133	Overall distance to frontier (DTF) score (0–100)	40.03	ropulation	700,474
	Starting a business (rank)	161	Getting credit (rank)	118	Trading across borders (rank)	107
	DTF score for starting a business (0–100)	71.59	DTF score for getting credit (0–100)	40.00	DTF score for trading across borders (0–100)	66.18
	Procedures (number)	8	Strength of legal rights index (0–12)	6	Time to export	
	Time (days)	15	Depth of credit information index (0–8)	2	Documentary compliance (hours)	57
	Cost (% of income per capita) Minimum capital (% of income per capita)	98.4 34.8	Credit bureau coverage (% of adults) Credit registry coverage (% of adults)	0.0 7.9	Border compliance (hours) Cost to export	51
	Millimum capital (% of income per capita)	34.0	Credit registry coverage (% or addits)	7.9	Documentary compliance (US\$)	124
	Dealing with construction permits (rank)	92	Protecting minority investors (rank)	145	Border compliance (US\$)	651
	DTF score for dealing with construction permits (0–100)	68.88	DTF score for protecting minority investors (0–100)	40.00	Time to import	03.
	Procedures (number)	10	Extent of disclosure index (0-10)	7	Documentary compliance (hours)	29
	Time (days)	108	Extent of director liability index (0-10)	1	Border compliance (hours)	70
	Cost (% of warehouse value)	1.5	Ease of shareholder suits index (0–10)	5	Cost to import	
	Building quality control index (0–15)	4.0	Extent of shareholder rights index (0–10)	5	Documentary compliance (US\$)	93
	Getting electricity (rank)	135	Extent of ownership and control index (0–10) Extent of corporate transparency index (0–10)	4 2	Border compliance (US\$)	765
	DTF score for getting electricity (0–100)	56.35	Extent of corporate transparency index (0=10)	2	Enforcing contracts (rank)	179
	Procedures (number)	30.55	Paying taxes (rank)	168	DTF score for enforcing contracts (0–100)	32.05
	Time (days)	120	DTF score for paying taxes (0–100)	48.41	Time (days)	506
	Cost (% of income per capita)	2,451.0	Payments (number per year)	33	Cost (% of claim)	89.4
	Reliability of supply and transparency of tariffs index (0–8)	0	Time (hours per year)	100	Quality of judicial processes index (0–18)	5.0
	B : ()	00	Total tax rate (% of profit)	216.5	15 1: : 1 (1)	400
~	Registering property (rank)	90	Postfiling index (0–100)	51.53		169
	DTF score for registering property (0–100) Procedures (number)	63.47 4			DTF score for resolving insolvency (0–100) Time (years)	0.00
	Time (days)	30				NO PRACTICE
	Cost (% of property value)	4.6			COST (% OT estate)	NO PRACTICE NO PRACTICE
	Quality of land administration index (0-30)				Cost (% of estate) Recovery rate (cents on the dollar)	NO PRACTICE NO PRACTICE 0.0
	Quality of fatia autilitistration flues (0-30)	7.0			Cost (% of estate) Recovery rate (cents on the dollar) Strength of insolvency framework index (0–16)	NO PRACTICE
	*	7.0	Sub-Saharan Africa		Recovery rate (cents on the dollar) Strength of insolvency framework index (0–16)	NO PRACTICE 0.0
	CONGO, DEM. REP. Ease of doing business rank (1–190)	7.0 184	Sub-Saharan Africa Overall distance to frontier (DTF) score (0–100)	37.57	Recovery rate (cents on the dollar)	NO PRACTICE 0.0 0.0
	CONGO, DEM. REP. Ease of doing business rank (1–190)	184	Overall distance to frontier (DTF) score (0–100)		Recovery rate (cents on the dollar) Strength of insolvency framework index (0–16) GNI per capita (USS) Population	NO PRACTICE 0.0 0.0 410 77,266,814
	CONGO, DEM. REP. Ease of doing business rank (1–190) Starting a business (rank)	184 96	Overall distance to frontier (DTF) score (0–100) Getting credit (rank)	139	Recovery rate (cents on the dollar) Strength of insolvency framework index (0–16) GNI per capita (USS) Population Trading across borders (rank)	NO PRACTICE 0.0 0.0 410 77,266,814
	CONGO, DEW. REP. Ease of doing business rank (1–190) Starting a business (rank) DTF score for starting a business (0–100)	184 96 85.49	Overall distance to frontier (DTF) score (0–100) Getting credit (rank) DTF score for getting credit (0–100)	139 30.00	Recovery rate (cents on the dollar) Strength of insolvency framework index (0–16) GNI per capita (USS) Population Trading across borders (rank) DTF score for trading across borders (0–100)	NO PRACTICE 0.0 0.0 410 77,266,814
	CONGO, DEM. REP. Ease of doing business rank (1–190) Starting a business (rank) DTF score for starting a business (0–100) Procedures (number)	96 85.49 6.5	Overall distance to frontier (DTF) score (0–100) Getting credit (rank) DTF score for getting credit (0–100) Strength of legal rights index (0–12)	139	Recovery rate (cents on the dollar) Strength of insolvency framework index (0–16) GNI per capita (USS) Population Trading across borders (rank)	NO PRACTICE 0.0 0.0 410 77,266,814
	CONGO, DEIM. REP. Ease of doing business rank (1–190) Starting a business (rank) DTF score for starting a business (0–100) Procedures (number) Time (days) Cost (% of income per capita)	96 85.49 6.5 11.5 29.3	Overall distance to frontier (DTF) score (0–100) Getting credit (rank) DTF score for getting credit (0–100) Strength of legal rights index (0–12) Depth of credit information index (0–8) Credit bureau coverage (% of adults)	139 30.00 6 0	Recovery rate (cents on the dollar) Strength of insolvency framework index (0–16) GNI per capita (USS) Population Trading across borders (rank) DTF score for trading across borders (0–100) Time to export Documentary compliance (hours) Border compliance (hours)	NO PRACTICE 0.0 0.0 410 77,266,814 188 1.26
	CONGO, DEM. REP. Ease of doing business rank (1–190) Starting a business (rank) DTF score for starting a business (0–100) Procedures (number) Time (days)	96 85.49 6.5 11.5	Overall distance to frontier (DTF) score (0–100) Getting credit (rank) DTF score for getting credit (0–100) Strength of legal rights index (0–12) Depth of credit information index (0–8)	139 30.00 6 0	Recovery rate (cents on the dollar) Strength of insolvency framework index (0–16) GNI per capita (USS) Population Trading across borders (rank) DTF score for trading across borders (0–100) Time to export Documentary compliance (hours) Border compliance (hours) Cost to export	NO PRACTICE 0.0 0.0 410 77,266,814 188 1.26 698 515
	CONGO, DEM. REP. Ease of doing business rank (1–190) Starting a business (rank) DTF score for starting a business (0–100) Procedures (number) Time (days) Cost (% of income per capita) Minimum capital (% of income per capita)	96 85.49 6.5 11.5 29.3 0.0	Overall distance to frontier (DTF) score (0–100) Getting credit (rank) DTF score for getting credit (0–100) Strength of legal rights index (0–12) Depth of credit information index (0–8) Credit bureau coverage (% of adults) Credit registry coverage (% of adults)	139 30.00 6 0 0.0 0.7	Recovery rate (cents on the dollar) Strength of insolvency framework index (0–16) GNI per capita (USS) Population Trading across borders (rank) DTF score for trading across borders (0–100) Time to export Documentary compliance (hours) Border compliance (hours) Cost to export Documentary compliance (USS)	NO PRACTICE 0.0 0.0 1.0 1.0 1.0 1.0 1.0 1.0 1.0 1.0
	CONGO, DEM. REP. Ease of doing business rank (1–190) Starting a business (rank) DTF score for starting a business (0–100) Procedures (number) Time (days) Cost (% of income per capita) Minimum capital (% of income per capita) / Dealing with construction permits (rank)	184 96 85.49 6.5 11.5 29.3 0.0	Overall distance to frontier (DTF) score (0–100) Getting credit (rank) DTF score for getting credit (0–100) Strength of legal rights index (0–12) Depth of credit information index (0–8) Credit bureau coverage (% of adults) Credit registry coverage (% of adults) Protecting minority investors (rank)	139 30.00 6 0 0.0 0.7	Recovery rate (cents on the dollar) Strength of insolvency framework index (0–16) GNI per capita (US\$) Population Trading across borders (rank) DTF score for trading across borders (0–100) Time to export Documentary compliance (hours) Border compliance (hours) Cost to export Documentary compliance (US\$) Border compliance (US\$)	NO PRACTICE 0.0 0.0 410 77,266,814 188 1.26 698 515
	CONGO, DEIM. REP. Ease of doing business rank (1–190) Starting a business (rank) DTF score for starting a business (0–100) Procedures (number) Time (days) Cost (% of income per capita) Minimum capital (% of income per capita) Dealing with construction permits (rank) DTF score for dealing with construction permits (0–100)	184 96 85.49 6.5 11.5 29.3 0.0	Overall distance to frontier (DTF) score (0–100) Getting credit (rank) DTF score for getting credit (0–100) Strength of legal rights index (0–12) Depth of credit information index (0–8) Credit bureau coverage (% of adults) Credit registry coverage (% of adults) Protecting minority investors (rank) DTF score for protecting minority investors (0–100)	139 30.00 6 0 0.0 0.7 162 36.67	Recovery rate (cents on the dollar) Strength of insolvency framework index (0–16) GNI per capita (US\$) Population Trading across borders (rank) DTF score for trading across borders (0–100) Time to export Documentary compliance (hours) Border compliance (hours) Cost to export Documentary compliance (US\$) Border compliance (US\$) Time to import	NO PRACTICE 0.0 0.0 1.0 1.0 1.0 1.0 1.0 1.0 1.0 1.0
	CONGO, DEM. REP. Ease of doing business rank (1–190) Starting a business (rank) DTF score for starting a business (0–100) Procedures (number) Time (days) Cost (% of income per capita) Minimum capital (% of income per capita) DEALING with construction permits (rank) DTF score for dealing with construction permits (0–100) Procedures (number)	184 96 85.49 6.5 11.5 29.3 0.0	Overall distance to frontier (DTF) score (0–100) Getting credit (rank) DTF score for getting credit (0–100) Strength of legal rights index (0–12) Depth of credit information index (0–8) Credit bureau coverage (% of adults) Credit registry coverage (% of adults) Protecting minority investors (rank) DTF score for protecting minority investors (0–100) Extent of disclosure index (0–10)	139 30.00 6 0 0.0 0.7	Recovery rate (cents on the dollar) Strength of insolvency framework index (0–16) GNI per capita (US\$) Population Trading across borders (rank) DTF score for trading across borders (0–100) Time to export Documentary compliance (hours) Border compliance (hours) Cost to export Documentary compliance (US\$) Border compliance (US\$)	NO PRACTICE 0.0 0.0 1.0 1.0 1.0 1.0 1.0 1.0 1.0 1.0
	CONGO, DEIM. REP. Ease of doing business rank (1–190) Starting a business (rank) DTF score for starting a business (0–100) Procedures (number) Time (days) Cost (% of income per capita) Minimum capital (% of income per capita) Dealing with construction permits (rank) DTF score for dealing with construction permits (0–100)	184 96 85.49 6.5 11.5 29.3 0.0 114 65.89 12	Overall distance to frontier (DTF) score (0–100) Getting credit (rank) DTF score for getting credit (0–100) Strength of legal rights index (0–12) Depth of credit information index (0–8) Credit bureau coverage (% of adults) Credit registry coverage (% of adults) Protecting minority investors (rank) DTF score for protecting minority investors (0–100)	139 30.00 6 0 0.0 0.7 162 36.67 7	Recovery rate (cents on the dollar) Strength of insolvency framework index (0–16) GNI per capita (USS) Population Trading across borders (rank) DTF score for trading across borders (0–100) Time to export Documentary compliance (hours) Border compliance (hours) Cost to export Documentary compliance (US\$) Border compliance (US\$) Time to import Documentary compliance (hours)	NO PRACTICE 0.0 0.0 1.0 1.0 1.0 1.0 1.0 1.0 1.0 1.0
	CONGO, DEM. REP. Ease of doing business rank (1–190) Starting a business (rank) DTF score for starting a business (0–100) Procedures (number) Time (days) Cost (% of income per capita) Minimum capital (% of income per capita) Dealing with construction permits (rank) DTF score for dealing with construction permits (0–100) Procedures (number) Time (days)	184 96 85.49 6.5 11.5 29.3 0.0 114 65.89 12 122	Overall distance to frontier (DTF) score (0–100) Getting credit (rank) DTF score for getting credit (0–100) Strength of legal rights index (0–12) Depth of credit information index (0–8) Credit bureau coverage (% of adults) Credit registry coverage (% of adults) Protecting minority investors (rank) DTF score for protecting minority investors (0–100) Extent of director liability index (0–10) Ease of shareholder suits index (0–10) Extent of shareholder rights index (0–10)	139 30.00 6 0 0.0 0.7 162 36.67 7 1 3 5	Recovery rate (cents on the dollar) Strength of insolvency framework index (0–16) GNI per capita (USS) Population Trading across borders (rank) DTF score for trading across borders (0–100) Time to export Documentary compliance (hours) Border compliance (hours) Cost to export Documentary compliance (US\$) Border compliance (US\$) Time to import Documentary compliance (hours) Border compliance (hours) Cost to import Documentary compliance (hours) Cost to import Documentary compliance (DS\$)	NO PRACTICE 0.0 0.0 1.0 1.0 1.0 1.0 1.0 1.0 1.0 1.0
	CONGO, DEM. REP. Ease of doing business rank (1–190) Starting a business (rank) DTF score for starting a business (0–100) Procedures (number) Time (days) Cost (% of income per capita) Minimum capital (% of income per capita) DEF score for dealing with construction permits (rank) DTF score for dealing with construction permits (0–100) Procedures (number) Time (days) Cost (% of warehouse value) Building quality control index (0–15)	184 96 85.49 6.5 11.5 29.3 0.0 114 65.89 12 122 6.2 7.5	Overall distance to frontier (DTF) score (0–100) Getting credit (rank) DTF score for getting credit (0–100) Strength of legal rights index (0–12) Depth of credit information index (0–8) Credit bureau coverage (% of adults) Credit registry coverage (% of adults) Protecting minority investors (rank) DTF score for protecting minority investors (0–100) Extent of disclosure index (0–10) Extent of director liability index (0–10) Extent of shareholder suits index (0–10) Extent of shareholder rights index (0–10) Extent of shareholder rights index (0–10) Extent of shareholder ontrol index (0–10)	139 30.00 6 0 0.0 0.7 162 36.67 7 1 3 5 4	Recovery rate (cents on the dollar) Strength of insolvency framework index (0–16) GNI per capita (USS) Population Trading across borders (rank) DTF score for trading across borders (0–100) Time to export Documentary compliance (hours) Border compliance (hours) Cost to export Documentary compliance (US\$) Border compliance (US\$) Time to import Documentary compliance (hours) Border compliance (US\$) Time to import Documentary compliance (hours) Cost to import	NO PRACTICE 0.0 0.0 0.0 410 77,266,814 188 1.26 698 515 2,500 2,223 216 588
	CONGO, DEM. REP. Ease of doing business rank (1–190) Starting a business (rank) DTF score for starting a business (0–100) Procedures (number) Time (days) Cost (% of income per capita) Minimum capital (% of income per capita) DEALING with construction permits (rank) DTF score for dealing with construction permits (0–100) Procedures (number) Time (days) Cost (% of warehouse value) Building quality control index (0–15) Getting electricity (rank)	184 96 85.49 6.5 11.5 29.3 0.0 114 65.89 12 122 6.2 7.5	Overall distance to frontier (DTF) score (0–100) Getting credit (rank) DTF score for getting credit (0–100) Strength of legal rights index (0–12) Depth of credit information index (0–8) Credit bureau coverage (% of adults) Credit registry coverage (% of adults) Protecting minority investors (rank) DTF score for protecting minority investors (0–100) Extent of director liability index (0–10) Ease of shareholder suits index (0–10) Extent of shareholder rights index (0–10)	139 30.00 6 0 0.0 0.7 162 36.67 7 1 3 5	Recovery rate (cents on the dollar) Strength of insolvency framework index (0–16) GNI per capita (US\$) Population Trading across borders (rank) DTF score for trading across borders (0–100) Time to export Documentary compliance (hours) Border compliance (hours) Cost to export Documentary compliance (US\$) Border compliance (US\$) Time to import Documentary compliance (hours) Cost to import Documentary compliance (hours) Border compliance (hours) Cost to import Documentary compliance (US\$) Border compliance (US\$)	NO PRACTICE 0.0 0.0 1.0 1.0 1.0 1.0 1.0 1.0 1.0 1.0
	CONGO, DEM. REP. Ease of doing business rank (1–190) Starting a business (rank) DTF score for starting a business (0–100) Procedures (number) Time (days) Cost (% of income per capita) Minimum capital (% of income per capita) **Dealing with construction permits (rank) DTF score for dealing with construction permits (0–100) Procedures (number) Time (days) Cost (% of warehouse value) Building quality control index (0–15) Getting electricity (rank) DTF score for getting electricity (0–100)	184 96 85.49 6.5 11.5 29.3 0.0 114 65.89 12 122 6.2 7.5	Overall distance to frontier (DTF) score (0–100) Getting credit (rank) DTF score for getting credit (0–100) Strength of legal rights index (0–12) Depth of credit information index (0–8) Credit bureau coverage (% of adults) Credit registry coverage (% of adults) Protecting minority investors (rank) DTF score for protecting minority investors (0–100) Extent of disclosure index (0–10) Extent of director liability index (0–10) Ease of shareholder suits index (0–10) Extent of ownership and control index (0–10) Extent of corporate transparency index (0–10)	139 30.00 6 0 0.0 0.7 162 36.67 7 1 3 5 4	Recovery rate (cents on the dollar) Strength of insolvency framework index (0–16) GNI per capita (US\$) Population Trading across borders (rank) DTF score for trading across borders (0–100) Time to export Documentary compliance (hours) Border compliance (hours) Cost to export Documentary compliance (US\$) Border compliance (US\$) Time to import Documentary compliance (hours) Border compliance (hours) Cost to import Documentary compliance (US\$) Border compliance (US\$) Border compliance (US\$) Border compliance (US\$)	NO PRACTICE 0.0 0.0 1.0 0.0 1.0 1.0 1.26 1.26 1.26 1.26 1.26 1.26 1.26 1.26
	CONGO, DEM. REP. Ease of doing business rank (1–190) Starting a business (rank) DTF score for starting a business (0–100) Procedures (number) Time (days) Cost (% of income per capita) Minimum capital (% of income per capita) **Dealing with construction permits (rank) DTF score for dealing with construction permits (0–100) Procedures (number) Time (days) Cost (% of warehouse value) Building quality control index (0–15) Getting electricity (rank) DTF score for getting electricity (0–100) Procedures (number)	184 96 85.49 6.5 11.5 29.3 0.0 114 65.89 12 122 6.2 7.5 175 33.59 6	Overall distance to frontier (DTF) score (0–100) Getting credit (rank) DTF score for getting credit (0–100) Strength of legal rights index (0–12) Depth of credit information index (0–8) Credit bureau coverage (% of adults) Credit registry coverage (% of adults) Protecting minority investors (rank) DTF score for protecting minority investors (0–100) Extent of disclosure index (0–10) Extent of director liability index (0–10) Ease of shareholder suits index (0–10) Extent of shareholder rights index (0–10) Extent of ownership and control index (0–10) Extent of corporate transparency index (0–10) Paying taxes (rank)	139 30.00 6 0 0.0 0.7 162 36.67 7 1 3 5 4 2	Recovery rate (cents on the dollar) Strength of insolvency framework index (0–16) GNI per capita (USS) Population Trading across borders (rank) DTF score for trading across borders (0–100) Time to export Documentary compliance (hours) Border compliance (hours) Cost to export Documentary compliance (USS) Border compliance (USS) Time to import Documentary compliance (hours) Cost to import Documentary compliance (hours) Cost to import Documentary compliance (USS) Border compliance (USS) Border compliance (USS) Border compliance (USS) Border compliance (USS)	NO PRACTICE 0.0 0.0 1.0 1.0 1.0 1.0 1.0 1.0 1.0 1.0
	CONGO, DEM. REP. Ease of doing business rank (1–190) Starting a business (rank) DTF score for starting a business (0–100) Procedures (number) Time (days) Cost (% of income per capita) Minimum capital (% of income per capita) **Dealing with construction permits (rank) DTF score for dealing with construction permits (0–100) Procedures (number) Time (days) Getting electricity (rank) DTF score for getting electricity (0–100) Procedures (number) Time (days)	184 96 85.49 6.5 11.5 29.3 0.0 114 65.89 12 122 6.2 7.5 175 33.59 6 54	Overall distance to frontier (DTF) score (0–100) Getting credit (rank) DTF score for getting credit (0–100) Strength of legal rights index (0–12) Depth of credit information index (0–8) Credit bureau coverage (% of adults) Credit registry coverage (% of adults) Protecting minority investors (rank) DTF score for protecting minority investors (0–100) Extent of disclosure index (0–10) Extent of director liability index (0–10) Extent of shareholder suits index (0–10) Extent of shareholder rights index (0–10) Extent of ownership and control index (0–10) Extent of corporate transparency index (0–10) Paying taxes (rank) DTF score for paying taxes (0–100)	139 30.00 6 0 0.0 0.7 162 36.67 7 1 3 5 4 2	Recovery rate (cents on the dollar) Strength of insolvency framework index (0–16) GNI per capita (US\$) Population Trading across borders (rank) DTF score for trading across borders (0–100) Time to export Documentary compliance (hours) Border compliance (hours) Cost to export Documentary compliance (US\$) Border compliance (US\$) Time to import Documentary compliance (hours) Border compliance (hours) Cost to import Documentary compliance (US\$) Border compliance (US\$)	NO PRACTICE 0.0 0.0 0.0 410 77,266,814 188 1.26 698 515 2,500 2,223 216 588 875 3,039 171 36.06 610
	CONGO, DEM. REP. Ease of doing business rank (1–190) Starting a business (rank) DTF score for starting a business (0–100) Procedures (number) Time (days) Cost (% of income per capita) Minimum capital (% of income per capita) **Dealing with construction permits (rank) DTF score for dealing with construction permits (0–100) Procedures (number) Time (days) Cost (% of warehouse value) Building quality control index (0–15) Getting electricity (rank) DTF score for getting electricity (0–100) Procedures (number)	184 96 85.49 6.5 11.5 29.3 0.0 114 65.89 12 122 6.2 7.5 175 33.59 6	Overall distance to frontier (DTF) score (0–100) Getting credit (rank) DTF score for getting credit (0–100) Strength of legal rights index (0–12) Depth of credit information index (0–8) Credit bureau coverage (% of adults) Credit registry coverage (% of adults) Protecting minority investors (rank) DTF score for protecting minority investors (0–100) Extent of disclosure index (0–10) Extent of director liability index (0–10) Ease of shareholder suits index (0–10) Extent of shareholder rights index (0–10) Extent of ownership and control index (0–10) Extent of corporate transparency index (0–10) Paying taxes (rank)	139 30.00 6 0 0.0 0.7 162 36.67 7 1 3 5 4 2	Recovery rate (cents on the dollar) Strength of insolvency framework index (0–16) GNI per capita (USS) Population Trading across borders (rank) DTF score for trading across borders (0–100) Time to export Documentary compliance (hours) Border compliance (hours) Cost to export Documentary compliance (USS) Border compliance (USS) Time to import Documentary compliance (hours) Cost to import Documentary compliance (hours) Cost to import Documentary compliance (USS) Border compliance (USS) Border compliance (USS) Border compliance (USS) Border compliance (USS)	NO PRACTICE 0.0 0.0 1.0 1.0 1.0 1.0 1.0 1.0 1.0 1.0
	CONGO, DEM. REP. Ease of doing business rank (1–190) Starting a business (rank) DTF score for starting a business (0–100) Procedures (number) Time (days) Cost (% of income per capita) Minimum capital (% of income per capita) / Dealing with construction permits (rank) DTF score for dealing with construction permits (0–100) Procedures (number) Time (days) Cost (% of warehouse value) Building quality control index (0–15) Getting electricity (rank) DTF score for getting electricity (0–100) Procedures (number) Time (days) Cost (% of income per capita) Reliability of supply and transparency of tariffs index (0–8)	184 96 85.49 6.5 11.5 29.3 0.0 114 65.89 12 122 6.2 7.5 175 33.59 6 54 15,264.0	Overall distance to frontier (DTF) score (0–100) Getting credit (rank) DTF score for getting credit (0–100) Strength of legal rights index (0–12) Depth of credit information index (0–8) Credit bureau coverage (% of adults) Credit registry coverage (% of adults) Protecting minority investors (rank) DTF score for protecting minority investors (0–100) Extent of disclosure index (0–10) Extent of director liability index (0–10) Extent of shareholder suits index (0–10) Extent of ownership and control index (0–10) Extent of corporate transparency index (0–10) Paying taxes (rank) DTF score for paying taxes (0–100) Payments (number per year)	139 30.00 6 0 0.0 0.7 162 36.67 7 1 3 5 4 2	Recovery rate (cents on the dollar) Strength of insolvency framework index (0–16) GNI per capita (USS) Population Trading across borders (rank) DTF score for trading across borders (0–100) Time to export Documentary compliance (hours) Border compliance (hours) Cost to export Documentary compliance (US\$) Border compliance (US\$) Time to import Documentary compliance (hours) Cost to import Documentary compliance (hours) Border compliance (hours) Cost to import Documentary compliance (US\$) Border compliance (US\$) Border compliance (US\$) Border compliance (US\$) Cost to import Documentary compliance (US\$) Cost (% of claim)	NO PRACTICE 0.0 0.0 1.0 0.0 1.0 1.0 1.0 1.0 1.0 1.0
	CONGO, DEIM. REP. Ease of doing business rank (1–190) Starting a business (rank) DTF score for starting a business (0–100) Procedures (number) Time (days) Cost (% of income per capita) Minimum capital (% of income per capita) DEALING WITH CONSTRUCTION PERMITS (rank) DTF score for dealing with construction permits (0–100) Procedures (number) Time (days) Cost (% of warehouse value) Building quality control index (0–15) Getting electricity (rank) DTF score for getting electricity (0–100) Procedures (number) Time (days) Cost (% of income per capita) Reliability of supply and transparency of tariffs index (0–8) Registering property (rank)	184 96 85.49 6.5 11.5 29.3 0.0 114 65.89 12 122 6.2 7.5 175 33.59 6 54 15,264.0 0	Overall distance to frontier (DTF) score (0–100) Getting credit (rank) DTF score for getting credit (0–100) Strength of legal rights index (0–12) Depth of credit information index (0–8) Credit bureau coverage (% of adults) Credit registry coverage (% of adults) Protecting minority investors (rank) DTF score for protecting minority investors (0–100) Extent of disclosure index (0–10) Extent of director liability index (0–10) Extent of shareholder suits index (0–10) Extent of shareholder rights index (0–10) Extent of cownership and control index (0–10) Extent of corporate transparency index (0–10) Paying taxes (rank) DTF score for paying taxes (0–100) Payments (number per year) Time (hours per year)	139 30.00 6 0 0.0 0.7 162 36.67 7 1 3 5 4 2 177 40.12 52 346 54.6	Recovery rate (cents on the dollar) Strength of insolvency framework index (0–16) GNI per capita (US\$) Population Trading across borders (rank) DTF score for trading across borders (0–100) Time to export Documentary compliance (hours) Border compliance (hours) Cost to export Documentary compliance (US\$) Border compliance (US\$) Time to import Documentary compliance (hours) Cost to import Documentary compliance (US\$) Border compliance (US\$) Cost to import Documentary compliance (US\$) Border compliance (US\$) Cost (% of claim) Quality of judicial processes index (0–18) **Resolving insolvency (rank)	NO PRACTICE 0.0 0.0 0.0 1.0 1.0 1.0 1.0 1.0 1.0 1.0
	CONGO, DEM. REP. Ease of doing business rank (1–190) Starting a business (rank) DTF score for starting a business (0–100) Procedures (number) Time (days) Cost (% of income per capita) Minimum capital (% of income per capita) **Dealing with construction permits (rank) DTF score for dealing with construction permits (0–100) Procedures (number) Time (days) Cost (% of warehouse value) Building quality control index (0–15) Getting electricity (rank) DTF score for getting electricity (0–100) Procedures (number) Time (days) Cost (% of income per capita) Reliability of supply and transparency of tariffs index (0–8) **Registering property (rank) DTF score for registering property (0–100)	184 96 85.49 6.5 11.5 29.3 0.0 114 65.89 12 122 6.2 7.5 175 33.59 6 54 15,264.0 0	Overall distance to frontier (DTF) score (0–100) Getting credit (rank) DTF score for getting credit (0–100) Strength of legal rights index (0–12) Depth of credit information index (0–8) Credit bureau coverage (% of adults) Credit registry coverage (% of adults) Protecting minority investors (rank) DTF score for protecting minority investors (0–100) Extent of disclosure index (0–10) Extent of director liability index (0–10) Extent of shareholder suits index (0–10) Extent of ownership and control index (0–10) Extent of corporate transparency index (0–10) Paying taxes (rank) DTF score for paying taxes (0–100) Payments (number per year) Time (hours per year) Total tax rate (% of profit)	139 30.00 6 0 0.0 0.7 162 36.67 7 1 3 5 4 2 177 40.12 52 346 54.6	Recovery rate (cents on the dollar) Strength of insolvency framework index (0–16) GNI per capita (USS) Population Trading across borders (rank) DTF score for trading across borders (0–100) Time to export Documentary compliance (hours) Border compliance (hours) Cost to export Documentary compliance (US\$) Border compliance (US\$) Time to import Documentary compliance (hours) Cost to import Documentary compliance (hours) Border compliance (hours) Cost to import Documentary compliance (US\$) Border compliance (US\$) Border compliance (US\$) Border compliance (US\$) Cost (% of claim) Quality of judicial processes index (0–18) Resolving insolvency (rank) DTF score for resolving insolvency (0–100)	NO PRACTICE 0.0 0.0 1.0 0.0 1.0 1.0 1.0 1.0 1.0 1.0
	CONGO, DEM. REP. Ease of doing business rank (1–190) Starting a business (rank) DTF score for starting a business (0–100) Procedures (number) Time (days) Cost (% of income per capita) Minimum capital (% of income per capita) **Dealing with construction permits (rank) DTF score for dealing with construction permits (0–100) Procedures (number) Time (days) Cost (% of warehouse value) Building quality control index (0–15) Getting electricity (rank) DTF score for getting electricity (0–100) Procedures (number) Time (days) Cost (% of income per capita) Reliability of supply and transparency of tariffs index (0–8) Registering property (rank) DTF score for registering property (0–100) Procedures (number)	184 96 85.49 6.5 11.5 29.3 0.0 114 65.89 12 122 6.2 7.5 175 33.59 6 54 15,264.0 0	Overall distance to frontier (DTF) score (0–100) Getting credit (rank) DTF score for getting credit (0–100) Strength of legal rights index (0–12) Depth of credit information index (0–8) Credit bureau coverage (% of adults) Credit registry coverage (% of adults) Protecting minority investors (rank) DTF score for protecting minority investors (0–100) Extent of disclosure index (0–10) Extent of director liability index (0–10) Extent of shareholder suits index (0–10) Extent of ownership and control index (0–10) Extent of corporate transparency index (0–10) Paying taxes (rank) DTF score for paying taxes (0–100) Payments (number per year) Time (hours per year) Total tax rate (% of profit)	139 30.00 6 0 0.0 0.7 162 36.67 7 1 3 5 4 2 177 40.12 52 346 54.6	Recovery rate (cents on the dollar) Strength of insolvency framework index (0–16) GNI per capita (USS) Population Trading across borders (rank) DTF score for trading across borders (0–100) Time to export Documentary compliance (hours) Cost to export Documentary compliance (USS) Border compliance (USS) Time to import Documentary compliance (hours) Cost to import Documentary compliance (USS) Border compliance (USS) Border compliance (USS) Enforcing contracts (rank) DTF score for enforcing contracts (0–100) Time (days) Cost (% of claim) Quality of judicial processes index (0–18) Resolving insolvency (rank) DTF score for resolving insolvency (0–100) Time (years)	NO PRACTICE 0.0 0.0 410 77,266,814 188 1.26 698 515 2,500 2,223 216 588 875 3,039 171 36.06 610 80.6 7.0 169 0.00 NO PRACTICE
	CONGO, DEM. REP. Ease of doing business rank (1–190) Starting a business (rank) DTF score for starting a business (0–100) Procedures (number) Time (days) Cost (% of income per capita) Minimum capital (% of income per capita) / Dealing with construction permits (rank) DTF score for dealing with construction permits (0–100) Procedures (number) Time (days) Cost (% of warehouse value) Building quality control index (0–15) Getting electricity (rank) DTF score for getting electricity (0–100) Procedures (number) Time (days) Cost (% of income per capita) Reliability of supply and transparency of tariffs index (0–8) Registering property (rank) DTF score for registering property (0–100) Procedures (number) Time (days)	184 96 85.49 6.5 11.5 29.3 0.0 114 65.89 12 122 6.2 7.5 175 33.59 6 54 15,264.0 0 156 46.60 7 44	Overall distance to frontier (DTF) score (0–100) Getting credit (rank) DTF score for getting credit (0–100) Strength of legal rights index (0–12) Depth of credit information index (0–8) Credit bureau coverage (% of adults) Credit registry coverage (% of adults) Protecting minority investors (rank) DTF score for protecting minority investors (0–100) Extent of disclosure index (0–10) Extent of director liability index (0–10) Extent of shareholder suits index (0–10) Extent of ownership and control index (0–10) Extent of corporate transparency index (0–10) Paying taxes (rank) DTF score for paying taxes (0–100) Payments (number per year) Time (hours per year) Total tax rate (% of profit)	139 30.00 6 0 0.0 0.7 162 36.67 7 1 3 5 4 2 177 40.12 52 346 54.6	Recovery rate (cents on the dollar) Strength of insolvency framework index (0–16) GNI per capita (US\$) Population Trading across borders (rank) DTF score for trading across borders (0–100) Time to export Documentary compliance (hours) Border compliance (hours) Cost to export Documentary compliance (US\$) Border compliance (US\$) Time to import Documentary compliance (hours) Border compliance (hours) Cost to import Documentary compliance (US\$) Border compliance (US\$) Border compliance (US\$) Border compliance (US\$) Border compliance (US\$) Enforcing contracts (rank) DTF score for enforcing contracts (0–100) Time (days) Cost (% of claim) Quality of judicial processes index (0–18) * Resolving insolvency (rank) DTF score for resolving insolvency (0–100) Time (years) Cost (% of estate)	NO PRACTICE 0.0 0.0 410 77,266,814 188 1.26 698 515 2,500 2,223 216 588 875 3,039 171 36.06 610 80.6 7.0 169 0.00 NO PRACTICE NO PRACTICE
	CONGO, DEM. REP. Ease of doing business rank (1–190) Starting a business (rank) DTF score for starting a business (0–100) Procedures (number) Time (days) Cost (% of income per capita) Minimum capital (% of income per capita) **Dealing with construction permits (rank) DTF score for dealing with construction permits (0–100) Procedures (number) Time (days) Cost (% of warehouse value) Building quality control index (0–15) Getting electricity (rank) DTF score for getting electricity (0–100) Procedures (number) Time (days) Cost (% of income per capita) Reliability of supply and transparency of tariffs index (0–8) Registering property (rank) DTF score for registering property (0–100) Procedures (number)	184 96 85.49 6.5 11.5 29.3 0.0 114 65.89 12 122 6.2 7.5 175 33.59 6 54 15,264.0 0	Overall distance to frontier (DTF) score (0–100) Getting credit (rank) DTF score for getting credit (0–100) Strength of legal rights index (0–12) Depth of credit information index (0–8) Credit bureau coverage (% of adults) Credit registry coverage (% of adults) Protecting minority investors (rank) DTF score for protecting minority investors (0–100) Extent of disclosure index (0–10) Extent of director liability index (0–10) Extent of shareholder suits index (0–10) Extent of ownership and control index (0–10) Extent of corporate transparency index (0–10) Paying taxes (rank) DTF score for paying taxes (0–100) Payments (number per year) Time (hours per year) Total tax rate (% of profit)	139 30.00 6 0 0.0 0.7 162 36.67 7 1 3 5 4 2 177 40.12 52 346 54.6	Recovery rate (cents on the dollar) Strength of insolvency framework index (0–16) GNI per capita (USS) Population Trading across borders (rank) DTF score for trading across borders (0–100) Time to export Documentary compliance (hours) Cost to export Documentary compliance (USS) Border compliance (USS) Time to import Documentary compliance (hours) Cost to import Documentary compliance (USS) Border compliance (USS) Border compliance (USS) Enforcing contracts (rank) DTF score for enforcing contracts (0–100) Time (days) Cost (% of claim) Quality of judicial processes index (0–18) Resolving insolvency (rank) DTF score for resolving insolvency (0–100) Time (years)	NO PRACTICE 0.0 0.0 410 77,266,814 188 1.26 698 515 2,500 2,223 216 588 875 3,039 171 36.06 610 80.6 7.0 169 0.00 NO PRACTICE

✗ Change making it more difficult to do business

CONGO, REP. Ease of doing business rank (1–190) Starting a business (rank) DIF score for starting a business (conk) Minimum capital (% of income per capita) DIF score for starting a business (conk) DIF score for for starting	120 276 165 1,975 208 397 310 1,581 155 43.99 560 53.2 5.0 117 37.75 3.3 25.0 17.9 9-16) 9.0
DIF score for starting a business (0-100) 59.44 DIF score for getting credit (0-100) 40.00 DIF score for trading across borders (0-1 Time to export Time (days) 50 Depth of credit information index (0-8) 2 Documentary compliance (hours) Documentary compliance (pours) Documentary compliance (pours) Documentary compliance (pours) Documentary compliance (USS) Dif score for dealing with construction permits (rank) 124 DIF score for dealing with construction permits (rank) 124 DIF score for dealing with construction permits (nank) 124 DIF score for dealing with construction permits (nank) 124 DIF score for dealing with construction permits (nank) 124 DIF score for dealing with construction permits (nank) 124 DIF score for dealing with construction permits (nank) 124 DIF score for dealing with construction permits (nank) 125 DIF score for dealing with construction permits (nank) 126 DIF score for dealing with construction permits (nank) 126 DIF score for dealing with construction permits (nank) 127 DIF score for dealing with construction permits (nank) 128 DIF score for dealing with construction permits (nank) 128 DIF score for getting electricity (nank) 128 DIF score for getting electricity (nank) 128 DIF score for getting electricity (nank) 129 DIF score for paying taxes (nank) 128 DIF score for sepisting property (nank) 129 DIF score for paying taxes (nank) 129 DIF score for respicting property (nank) 120 D	19.68 120 276 165 1,975 208 397 310 1,581 155 43.99 560 53.2 5.0 117 37.75 3.3 25.0 17.9 9-16) 9.0 10,210 4,807,850
Dif score for starting a business (0–100) 59.44 Dif score for getting credit (0–100) 40.00 Dif score for trading across borders (0–1 Time to export Time (days) 50 Depth of credit information index (0–8) 2 Documentary compliance (hours) Documentary compliance (pours) Documentary compliance (pours) Documentary compliance (pours) Documentary compliance (USS) Dif score for dealing with construction permits (rank) 124 Dif score for dealing with construction permits (rank) 124 Dif score for dealing with construction permits (0–100) 64.16 Dif score for dealing with construction permits (0–100) 64.16 Dif score for dealing with construction permits (0–100) 64.16 Dif score for dealing with construction permits (0–100) 64.16 Dif score for dealing with construction permits (0–100) 64.16 Dif score for dealing with construction permits (0–100) Dif score for getting electricity (rank) Time to import Documentary compliance (USS) Documentary compliance (USS) Documentary compliance (USS) Documentary compliance (Dust) Documentary compliance (Dust) Documentary compliance (USS) Dif score for getting electricity (rank) Dif score for getting electricity (namber per year) Documentary compliance (USS) Dif score for registering property (rank) Dif score for r	19.68 120 276 165 1,975 208 397 310 1,581 155 43.99 560 53.2 5.0 117 37.75 3.3 25.0 17.9 9-16) 9.0 10,210 4,807,850
Time (days) Cost (% of income per capita) Minimum capital (% of income per capita) Dealing with construction permits (rank) DIF score for dealing with construction permits (o-10) Procedures (number) Time (days) Cost (% of warehouse value) Building quality control index (0-15) Building quality control index (0-15) DIF score for getting electricity (rank) DIF score for getting electricity (rank) DIF score for paying taxes (ank) DIF score for paying taxes (o-100) DIF score for paying taxes (o-100) DIF score for procedures (number) Time (days) Cost (% of income per capita) DIF score for paying taxes (o-100) Sost (% of income per capita) DIF score for paying taxes (o-100) DIF score for payin	276 165 1,975 208 397 310 1,581 155 43.99 560 53.2 5.0 117) 37.75 3.3 25.0 17.9 9-16) 9.0 10,210 4,807,850
Cost (% of income per capita) Minimum capital (% of income per capita) 92.2 Credit bureau coverage (% of adults) 12.2 Cost to export Dealing with construction permits (rank) Diff score for dealing with construction permits (0-10) 64.16 Diff score for dealing with construction permits (0-10) 12. Extent of disclosure index (0-10) Time (days) Cost (% of warehouse value) 7.1 Ease of shareholder sights index (0-10) Forcedures (number) 12. Extent of of shareholder sights index (0-10) Settent of ownerships and control index (0-10) Extent of convership and control index (0-10) Extent of convership and control index (0-10) Extent of shareholder sights index (0-10) Extent of shareholder sights index (0-10) Extent of shareholder sights index (0-10) Extent of convership and control index (0-10) Extent of shareholder sights index (0-10) Extent of s	276 165 1,975 208 397 310 1,581 155 43.99 560 53.2 5.0 117) 37.75 3.3 25.0 17.9 9-16) 9.0 10,210 4,807,850
Minimum capital (% of income per capita) Dealing with construction permits (rank) Diff score for dealing with construction permits (0-100) Extent of disclosure disclosure in disclosure in the construction permits (0-100) Building quality control index (0-10) Diff score for getting electricity (rank) Diff score for perticity (rank) Diff score for getting electricity (0-100) Extent of disclosure internaparency index (0-10) Extent of shareholder rights index (0-10) Extent of paying taxes (rank) Diff score for getting electricity (0-100) Extent of paying taxes (ank) Diff score for getting electricity (1-100) Registering property (rank) Diff score for registering property (rank) Diff score for registering property (rank) Diff score for registering property (0-100) A0.52 Procedures (number) 6 Registering property (rank) Diff score for registering property (0-100) A0.52 Procedures (number) 6 Cost (% of property value) Quality of land administration index (0-30) Starting a business (ank) Diff score for starting a business (0-100) Starting a business (ank) Diff score for starting a business (0-100) Starting a business (rank) Diff score for starting a business (0-100) Starting a business (rank) Diff score for starting a business (0-100) Starting a business (rank) Diff score for starting a business (0-100) Starting a business (rank) Diff score for starting a business (0-100) Starting a business (rank) Diff score for starting a business (0-100) Starting a business (rank) Diff score for starting a business (0-100) Starting a business (rank) Diff score for starting a business (0-100) Starting a business (rank) Diff score for starting a business (0-100) Starting a business (rank) Di	1,975 208 397 310 1,581 155 43.99 560 53.2 5.0 117 37.75 3.3 25.0 17.9 9-16) 9.0 10,210 4,807,850
Dealing with construction permits (ank) 124 Protecting minority investors (rank) 145 Border compliance (US\$)	1,975 208 397 310 1,581 155 43.99 560 53.2 5.0 117 37.75 3.3 25.0 17.9 9-16) 9.0 10,210 4,807,850
DTF score for dealing with construction permits (0-100) 64.16 Procedures (number) 12 Extent of disclosure index (0-10) 77 Documentary compliance (hours) Extent of disclosure index (0-10) 1 Border compliance (hours) Extent of director liability index (0-10) 1 Border compliance (hours) Cost (% of warehous value) 7.1 Ease of shareholder suits index (0-10) 5 Cost to import Building quality control index (0-15) 9.0 Extent of shareholder suits index (0-10) 5 Documentary compliance (US\$) Extent of shareholder suits index (0-10) 5 Documentary compliance (US\$) Extent of shareholder suits index (0-10) 5 Documentary compliance (US\$) Border compliance (US\$) Border compliance (US\$) Extent of shareholder suits index (0-10) 2 Extent of shareholder suits index (0-10) 4 Border compliance (US\$) Extent of sonethed control index (0-10) 4 Border compliance (US\$) Extent of sonetholder suits index (0-10) 2 Extent of shareholder suits index (0-10) 2 Extent of corporate transparency index (0-10	208 397 310 1,581 155 43.99 560 53.2 5.0 117) 37.75 3.3 25.0 17.9 9-16) 9.0
Time (days) Cost (% of warehouse value) Border compliance (hours) Cost (% of warehouse value) Regitaring electricity (rank) Procedures (number) Registering property (rank) DIF score for registering property (Gank) DIF score for pregistering property (Gank) DIF score for registering property (Gank) DIF score for property value) Cost (% of property value) Quality of land administration index (0–30) Starting a business (rank) DIF score for registering a business (Gank) DIF score for registering a business (Gank) DIF score for registering a business (Gank) DIF score for getting a business (Gank) DIF score for getting a business (Gank) DIF score for registering property DIF score for registering property DIF score for registering property (Gank) DIF score for starting a business for	397 310 1,581 155 43.99 560 53.2 5.0 117 37.75 3.3 25.0 17.9 9-16) 9.0 10,210 4,807,850
Cost (% of warehouse value) Building quality control index (0–15) Building quality control index (0–15) Building quality control index (0–15) Getting electricity (rank) DTF score for getting electricity (0–100) 32.90 Procedures (number) Time (days) Cost (% of income per capita) Total tax rate (% of profit) Time (days) Cost (% of property value) Quality of land administration index (0–30) Quality of land administration index (0–30) Starting a business (rank) DTF score for getting a business (0–100) Starting a business (rank) DTF score for getting a business (0–100) Starting a business (0–100) Starting a business (0–100) Starting a business (0–100) Starting a business (0–100) DTF score for getting receptia) Cost (% of income per capita) Strength of insodvency framk) DTF score for registering property (rank) DTF score for setting a business (0–100) Starting a business (0–100) DTF score for seapita) Cost (% of income per capita) DTF score for getting credit (rank) DTF score for getting credit (0–100) Starting a business (0–10	310 1,581 155 43.99 560 53.2 5.0 117) 37.75 3.3 25.0 0-16) 9.0 10,210 4,807,850
Building quality control index (0–15) Getting electricity (rank) DTF score for getting electricity (0–100) Procedures (number) Reliability of supply and transparency of tariffs index (0–8) Total tax rate (% of property value) Cost (% of property value) Quality of Jand administration index (0–30) Alease of doing business rank (1–190) Starting a business (rank) DTF score for getting abusiness (0–100) Time (days) Cost (% of income per capita) Registering property (ank) DTF score for paying taxes (0–100) Total tax rate (% of property Cost (% of property value) Quality of Jand administration index (0–30) Starting a business (rank) DTF score for getting electricity (0–100) Starting a business (ank) DTF score for getting redeit (0–100) Starting a business (cank) DTF score for getting exes (rank) DTF score for registering property (and administration index (0–30) Starting a business (cank) DTF score for getting redeit (0–100) Starting a business (cank) DTF score for getting redeit (0–100) Starting a business (cank) DTF score for getting redeit (0–100) Starting a business (cank) DTF score for getting credit (rank) DTF score for starting a business (0–100) Starting a business (cank) DTF score for getting credit (rank) DTF score for trading across borders (ank) DTF score for starting a business (ank) DTF score for getting credit (rank) DTF score for starting a business (ank) DTF score for getting credit (rank) DTF score for starting a business (ank) DTF score for getting credit (rank) DTF score for getting credit (rank) DTF score for getting across borders (ank) DTF score for getting credit information index (0–8) Time to export Trading across borders (ank) DTF score for trading across borders (ank) DTF score for getting credit information index (0–8) Time to export Documentary compliance (USS) Border compliance (USS) Depth of credit information index (0–8) Total tax rate (% of income per capita) DTF score for getting credit (rank) Trading across borders (rank) DTF	1,581 155 43.99 560 53.2 5.0 117 37.75 3.3 25.0 17.9 10,210 4,807,850
Getting electricity (rank) DTF score for getting electricity (0–100) 32.90 Procedures (number) Time (days) Cost (% of income per capita) Registering property (rank) DTF score for registering property (0–100) 40.52 Procedures (number) Time (days) Cost (% of property value) Quality of land administration index (0–30) Total xa rate (% of property value) Quality of land administration index (0–30) Starting a business (ank) DTF score for getting electricity (0–100) Starting a business (ank) DTF score for getting electricity (0–100) Starting a business (ank) DTF score for registering property Starting a business (ank) DTF score for registering property DTF score for registering property (0–100) Starting a business (ank) DTF score for registering property (0–100) Starting a business (ank) DTF score for registering property (0–100) Starting a business (ank) DTF score for registering property (0–100) Starting a business (ank) DTF score for getting electricity (0–100) Starting a business (ank) DTF score for getting electricity (0–100) Starting a business (0–100) Starting a business (0–100) Starting a business (ank) DTF score for starting a business (0–100) Starting a business (ank) DTF score for starting a business (0–100) Starting a business (ank) DTF score for starting a business (0–100) Starting a business (ank) DTF score for starting a business (0–100) Start	155 43.99 560 53.2 5.0 117) 37.75 3.3 25.0 17.9 9-16) 9.0
Procedures (number) Registering property (rank) DTF score for registering property (rank) DTF score for registering property (0–100) Procedures (number) Accepted to guality of supply and transparency of tariffs index (0–8) Time (days) Registering property (rank) DTF score for registering property (rank) DTF score for registering property (0–100) Procedures (number) Time (days) Cost (% of property value) Quality of property value) Quality of land administration index (0–30) Starting a business rank (1–190) Starting a business (rank) DTF score for registering a business (0–100) Starting a business (rank) DTF score for registering property Starting a business (rank) DTF score for registering property Starting a business (rank) DTF score for registering property Starting a business (rank) DTF score for registing centit (0–100) Starting a business (rank) DTF score for registing centit (0–100) Starting a business (rank) DTF score for registing centit (0–100) Starting a business (rank) DTF score for registing centit (0–100) Starting a business (rank) DTF score for registing centit (0–100) Starting a business (rank) DTF score for registing centit (0–100) Starting a business (rank) DTF score for registing centit (0–100) Starting a business (rank) DTF score for registing centit (0–100) Starting a business (rank) DTF score for registing centit (0–100) Starting a business (rank) DTF score for registing centit (0–100) Starting a business (rank) DTF score for registing centit (0–100) Starting a business (0–100) Starting a busine	43.99 560 53.2 5.0 117 37.75 3.3 25.0 17.9 9-16) 9.0 10,210 4,807,850
Procedures (number) Time (days) Time (d	43.99 560 53.2 5.0 117 37.75 3.3 25.0 17.9 9-16) 9.0 10,210 4,807,850
Cost (% of income per capita) Reliability of supply and transparency of tariffs index (0–8) Registering property (rank) DTF score for registering property (0–100) Procedures (number) Time (days) Quality of judicial processes index (0–18) Time (hours per year) Total tax rate (% of profit) Total tax rate (% of profit) Postfiling index (0–100) 40.52 Procedures (number) Time (days) Cost (% of property value) Quality of property value) Quality of property value) Quality of property value) Quality of property value) Ease of doing business rank (1–190) Starting a business (rank) DTF score for registering property (0–100) Starting a business (0–1	53.2 5.0 117 37.75 3.3 25.0 17.9 10,210 4,807,850
Reliability of supply and transparency of tariffs index (0–8) Registering property (rank) DIF score for registering property (0–100) Procedures (number) Iime (days) Quality of property (1–100) Postfiling index (0–100) Time (days) Cost (% of property value) Quality of land administration index (0–30) Starting a business rank (1–190) Starting a business (rank) DIF score for starting a business (0–100) Starti	5.0 117 37.75 3.3 25.0 17.9 9.0 10,210 4,807,850
Total tax rate (% of profit) Postfiling property (rank) DTF score for registering property (0–100) 40.52 Procedures (number) 6 Time (days) Cost (% of property value) Quality of land administration index (0–30) Starting a business rank (1–190) Starting a business (rank) DTF score for resolving insolvency (0–100 Recovery rate (cents on the dollar) Strength of insolvency framework index (0 Starting a business (rank) DTF score for starting a business (0–100) Star	37.75 3.3 25.0 17.9 9-16) 9.0 10,210 4,807,850
DTF score for registering property (0–100) Procedures (number) Fine (days) Cost (% of property value) Quality of land administration index (0–30) Starting a business rank (1–190) Starting a business (rank) DTF score for resolving insolvency (0–100) Starting a business (number) Forcedures (number) Force	37.75 3.3 25.0 17.9 9-16) 9.0 10,210 4,807,850
Procedures (number) Time (years) Time (years) Cost (% of property value) Quality of land administration index (0–30) Ease of doing business rank (1–190) Starting a business (rank) DTF score for starting a business (0–100) Procedures (number) Time (years) Strength of insolvency framework index (0 GNI per capita (US\$) Population Trading across borders (rank) DTF score for starting a business (0–100) Starti	3.3 25.0 17.9 9.0 10,210 4,807,850
Time (days) Cost (% of property value) Quality of land administration index (0–30) 3.5 Latin America & Caribbean Ease of doing business rank (1–190) Starting a business (rank) DTF score for starting a business (0–100) 81.57 DTF score for getting credit (0–100) Time (days) Cost (% of estate) Population Trading across borders (rank) DTF score for getting credit (0–100) Time (days) Cost (% of income per capita) DFF score for edult information index (0–8) DFF score for starting a business (nomber) Time (days) Cost (% of income per capita) DFF score for edult information index (0–8) DFF score for starting a business (nomber) Time (days) Cost (% of income per capita) DFF score for edult information index (0–8) DFF score for starting a business (nomber) Time to export Documentary compliance (hours) Cost (% of income per capita) DFF score for delti information index (0–8) Time to export Documentary compliance (hours) Cost (% of income per capita) DEALING TRANKS DFF score for starting a business (nomber) Trading across borders (nomber) Trading	25.0 17.9 9.0 10,210 4,807,850
Quality of land administration index (0–30) 3.5 COSTA RICA Ease of doing business rank (1–190) 5 Verall distance to frontier (DTF) score (0–100) Starting a business (rank) DTF score for starting a business (0–100) Procedures (number) Time (days) Cost (% of income per capita) Minimum capital (% of income per capita) Dealing with construction permits (rank) Data tatin America & Caribbean GNI per capita (USS) Population Trading across borders (rank) DTF score for getting credit (0–100) Store for getting credit (0–100) Strength of legal rights index (0–12) Time to export To Documentary compliance (hours) Credit bureau coverage (% of adults) Dealing with construction permits (rank) Protecting minority investors (rank) 100.0 Strength of insolvency framework index (0–100) SNI per capita (USS) Population Trading across borders (rank) DTF score for trading across borders (o–1) Time to export	9.0 10,210 4,807,850 71
COSTA RICA Ease of doing business rank (1–190) 62 Overall distance to frontier (DTF) score (0–100) 68.50 Population Starting a business (rank) DTF score for starting a business (0–100) 81.57 DTF score for getting credit (rank) Procedures (number) 9 Strength of legal rights index (0–12) Time (days) Cost (% of income per capita) Minimum capital (% of income per capita) 0.0 Credit registry coverage (% of adults) Dealing with construction permits (rank) 53 Protecting minority investors (rank) 125 Getting credit (rank) 7 Trading across borders (rank) DTF score for trading across borders (o–1 Time to export 10 Time to export 10 Time to export 10 Documentary compliance (hours) Cost (% of income per capita) 0.0 Credit registry coverage (% of adults) 0.0 Dealing with construction permits (rank) 165 Border compliance (US\$)	10,210 4,807,850 71
Ease of doing business rank (1–190) 5	4,807,850
Starting a business (rank) DTF score for starting a business (0–100) 81.57 DTF score for getting credit (rank) Procedures (number) 9 Strength of legal rights index (0–12) Time (days) Cost (% of income per capita) Minimum capital (% of income per capita) Dealing with construction permits (rank) 9 Protecting minority investors (rank) 7 DTF score for trading across borders (rank) Time to export 7 Documentary compliance (hours) 7 Documentary compliance (hours) 85.00 Time to export 9 Strength of legal rights index (0–12) 10 Time to export 100.0 Border compliance (hours) Cost to export Documentary compliance (US\$) Protecting minority investors (rank) 165 Border compliance (US\$)	71
DTF score for starting a business (0–100) Procedures (number) 9 Strength of legal rights index (0–12) Time (days) Cost (% of income per capita) Nimimum capital (% of income per capita) Dealing with construction permits (rank) 85.00 DTF score for trading across borders (0–1) Time to export Tocumentary compliance (hours) Pocumentary compliance (hours) Credit registry coverage (% of adults) Protecting minority investors (rank) Date of redit unformation index (0–8) 7 Documentary compliance (hours) Border compliance (hours) Cost to export Documentary compliance (US\$) Protecting minority investors (rank) 165 Border compliance (US\$)	
Procedures (number) 9 Strength of legal rights index (0—12) 10 Time to export Time (days) 22.5 Depth of credit information index (0—8) 7 Documentary compliance (hours) Cost (% of income per capita) 9.1 Credit bureau coverage (% of adults) 100.0 Border compliance (hours) Minimum capital (% of income per capita) 0.0 Credit registry coverage (% of adults) 30.5 Cost to export Dealing with construction permits (rank) 53 Protecting minority investors (rank) 165 Border compliance (US\$)	
Time (days) Cost (% of income per capita) Minimum capital (% of income per capita) Dealing with construction permits (rank) 22.5 Depth of credit information index (0-8) 9.1 Credit bureau coverage (% of adults) Credit registry coverage (% of adults) 7 Documentary compliance (hours) Cost to export Documentary compliance (US\$) Protecting minority investors (rank) 165 Border compliance (US\$)	00) 79.32
Minimum capital (% of income per capita) 0.0 Credit registry coverage (% of adults) 30.5 Cost to export Documentary compliance (US\$) Pealing with construction permits (rank) 53 Protecting minority investors (rank) 165 Border compliance (US\$)	24
Documentary compliance (US\$) Protecting minority investors (rank) Documentary compliance (US\$) Border compliance (US\$)	20
Dealing with construction permits (rank) 53 Protecting minority investors (rank) 165 Border compliance (US\$)	80
DTE score for dealing with construction permits (0–100) 74.63 DTE score for protecting minority investors (0–100) 35.00 Time to import	375
Procedures (number) 15 Extent of disclosure index (0–10) 2 Documentary compliance (hours) Time (days) 118 Extent of director liability index (0–10) 5 Border compliance (hours)	26
Time (days) 118 Extent of director liability index (0–10) 5 Border compliance (hours) Cost (% of warehouse value) 1.7 Ease of shareholder suits index (0–10) 3 Cost to import	80
Building quality control index (0–15) 11.0 Extent of shareholder rights index (0–10) 4 Documentary compliance (US\$)	75
Extent of ownership and control index (0–10) 5 Border compliance (US\$)	420
Getting electricity (rank) 27 Extent of corporate transparency index (0–10) 2 DTF score for getting electricity (0–100) 85.04 Enforcing contracts (rank)	125
Procedures (number) 5 Paying taxes (rank) 62 DTF score for enforcing contracts (0–100)	
Time (days) 45 DTF score for paying taxes (0–100) 78.98 Time (days)	852
Cost (% of income per capita) Reliability of supply and transparency of tariffs index (0–8) 7 Jime (hours per year) 10 Cost (% of claim) Cost (% of claim) 151 Quality of judicial processes index (0–18)	24.3 8.0
Total tax rate (% of profit) 58.3	0.0
Registering property (rank) 52 Postfiling index (0–100) 91.11 Resolving insolvency (rank)	107
DTF score for registering property (0–100) 73.39 DTF score for resolving insolvency (0–100 Time (years)	39.62 3.0
Time (days) 19 Cost (% of estate)	14.5
Cost (% of property value) 3.4 Recovery rate (cents on the dollar)	27.2
Quality of land administration index (0–30) 17.5 Strength of insolvency framework index (0–30)	
CÔTE D'IVOIRE Sub-Saharan Africa GNI per capita (US\$)	1,410
Ease of doing business rank (1–190) 142 Overall distance to frontier (DTF) score (0–100) 52.31 Population	22,701,556
Starting a business (rank) 50 Getting credit (rank) 139 Trading across borders (rank)	150
DTF score for starting a business (0–100) 91.38 DTF score for getting credit (0–100) 91.38 DTF score for getting credit (0–100) 30.00 DTF score for trading across borders (0–1) Strength of legal rights index (0–12) 6 Time to export	00) 54.15
Time (days) 7 Depth of credit information index (0-8) 0 Documentary compliance (hours)	120
Cost (% of income per capita) 18.9 Credit bureau coverage (% of adults) 2.3 Border compliance (hours)	110
Minimum capital (% of income per capita) 3.3 Credit registry coverage (% of adults) 0.3 Cost to export Documentary compliance (US\$)	136
Dealing with construction permits (rank) 182 Protecting minority investors (rank) 145 Border compliance (USS)	387
DTF score for dealing with construction permits (0–100) 44.36 DTF score for protecting minority investors (0–100) 40.00 Time to import	
Procedures (number) 23 Extent of disclosure index (0–10) 7 Documentary compliance (hours) Time (days) 347 Extent of director liability index (0–10) 1 Border compliance (hours)	89 125
Time (days) 347 Extent of director liability index (0–10) 1 Border compliance (hours) Cost (% of warehouse value) 0.9 Ease of shareholder suits index (0–10) 5 Cost to import	123
Building quality control index (0–15) 7.0 Extent of shareholder rights index (0–10) 5 Documentary compliance (US\$)	267
Extent of ownership and control index (0-10) 4 Border compliance (US\$) Getting electricity (rank) 132 Extent of corporate transparency index (0-10) 2	456
Getting electricity (rank) 132 Extent of corporate transparency index (0−10) 2 DTF score for getting electricity (0−100) 57.78 Extent of corporate transparency index (0−10) 2 V Enforcing contracts (rank)	101
Procedures (number) 8 Paying taxes (rank) 175 DTF score for enforcing contracts (0–100)	55.74
Time (days) 55 DTF score for paying taxes (0–100) 43.35 Time (days) Cost (%) of income pay capita) 63 Cost (%) of claim)	525
Cost (% of income per capita) 2,589.5 Payments (number per year) 63 Cost (% of claim) Reliability of supply and transparency of tariffs index (0–8) 5 Time (hours per year) 270 Quality of judicial processes index (0–18)	41.7 8.5
Total tax rate (% of profit) 51.3	
Registering property (rank) 113 Postfiling index (0–100) 44.27 Resolving insolvency (rank)	68
DTF score for registering property (0–100) 57.24 DTF score for resolving insolvency (0–100 Procedures (number) 6 Time (years)) 49.13 2.2
Time (days) 30 Cost (% of estate)	18.0
Cost (% of property value) 7.6 Recovery rate (cents on the dollar)	39.0
Quality of land administration index (0–30) 10.5 Strength of insolvency framework index (1	

CROATIA Ease of doing business rank (1–190)	43	Europe & Central Asia Overall distance to frontier (DTF) score (0–100)	72.99	GNI per capita (US\$) Population	12,690 4,224,404
Starting a business (rank)	95	Getting credit (rank)	75	Trading across borders (rank)	1
DTF score for starting a business (0–100)	85.56	DTF score for getting credit (0–100)	55.00	DTF score for trading across borders (0–100)	100.00
Procedures (number)	8	Strength of legal rights index (0–12)	5	Time to export	4
Time (days) Cost (% of income per capita)	7 7.3	Depth of credit information index (0–8) Credit bureau coverage (% of adults)	6 100.0	Documentary compliance (hours) Border compliance (hours)	1 0
Minimum capital (% of income per capita)	25.5	Credit registry coverage (% of adults)	0.0	Cost to export	Ü
				Documentary compliance (US\$)	0
Dealing with construction permits (rank) DTF score for dealing with construction permits (0–100)	128 63.41	✓ Protecting minority investors (rank) DTF score for protecting minority investors (0–100)	27 66.67	Border compliance (US\$) Time to import	0
Procedures (number)	19	Extent of disclosure index (0–10)	5	Documentary compliance (hours)	1
Time (days)	127	Extent of director liability index (0-10)	6	Border compliance (hours)	0
Cost (% of warehouse value)	8.3	Ease of shareholder suits index (0–10)	6 8	Cost to import	0
Building quality control index (0–15)	12.0	Extent of shareholder rights index (0–10) Extent of ownership and control index (0–10)	8 9	Documentary compliance (US\$) Border compliance (US\$)	0
Getting electricity (rank)	68	Extent of corporate transparency index (0–10)	6	(/	
DTF score for getting electricity (0–100)	76.25	w.B.: (1)	40	Enforcing contracts (rank)	7
Procedures (number) Time (days)	5 65	X Paying taxes (rank) DTF score for paying taxes (0–100)	49 81.74	DTF score for enforcing contracts (0–100) Time (days)	75.87 572
Cost (% of income per capita)	303.2	Payments (number per year)	31	Cost (% of claim)	16.7
Reliability of supply and transparency of tariffs index (0–8)	5	Time (hours per year)	206	Quality of judicial processes index (0–18)	15.0
Registering property (rank)	62	Total tax rate (% of profit) Postfiling index (0–100)	20.9 97.88	Resolving insolvency (rank)	54
DTF score for registering property (0–100)	69.77	rostilling index (0=100)	37.00	DTF score for resolving insolvency (0–100)	55.62
Procedures (number)	5			Time (years)	3.1
Time (days)	62			Cost (% of estate)	14.5
Cost (% of property value)	5.0			Recovery rate (cents on the dollar)	33.7
Quality of land administration index (0–30)	22.5			Strength of insolvency framework index (0–16)	12.0
CYPRUS	45	Europe & Central Asia Overall distance to frontier (DTF) score (0–100)	72.65	GNI per capita (US\$)	25,930
Ease of doing business rank (1–190)	45	Overall distance to frontier (DTF) score (0–100)	72.65	Population	1,165,300
✓ Starting a business (rank)	53	✗ Getting credit (rank)	62	Trading across borders (rank)	45
DTF score for starting a business (0–100) Procedures (number)	91.21 5	DTF score for getting credit (0–100) Strength of legal rights index (0–12)	60.00 7	DTF score for trading across borders (0–100) Time to export	88.44
Time (days)	6	Depth of credit information index (0–12)	5	Documentary compliance (hours)	2
Cost (% of income per capita)	12.2	Credit bureau coverage (% of adults)	68.9	Border compliance (hours)	18
Minimum capital (% of income per capita)	0.0	Credit registry coverage (% of adults)	0.0	Cost to export	
Dealing with construction permits (rank)	125	Protecting minority investors (rank)	27	Documentary compliance (US\$) Border compliance (US\$)	50 300
DTF score for dealing with construction permits (0–100)	64.01	DTF score for protecting minority investors (0–100)	66.67	Time to import	300
Procedures (number)	8	Extent of disclosure index (0-10)	8	Documentary compliance (hours)	2
Time (days)	507	Extent of director liability index (0–10)	4 8	Border compliance (hours)	15
Cost (% of warehouse value) Building quality control index (0–15)	1.1 11.0	Ease of shareholder suits index (0–10) Extent of shareholder rights index (0–10)	6	Cost to import Documentary compliance (US\$)	50
banang quanty control mack (o 15)		Extent of ownership and control index (0–10)	7	Border compliance (US\$)	335
Getting electricity (rank)	63	Extent of corporate transparency index (0–10)	7		
DTF score for getting electricity (0–100) Procedures (number)	78.33 5	✓ Paying taxes (rank)	34	Enforcing contracts (rank) DTF score for enforcing contracts (0–100)	139 48.59
Time (days)	137	DTF score for paying taxes (0–100)	84.45	Time (days)	1,100
Cost (% of income per capita)	130.4	Payments (number per year)	28	Cost (% of claim)	16.4
Reliability of supply and transparency of tariffs index (0–8)	8	Time (hours per year) Total tax rate (% of profit)	127	Quality of judicial processes index (0–18)	8.0
Registering property (rank)	91	Postfiling index (0–100)	24.7 91.53	Resolving insolvency (rank)	16
DTF score for registering property (0–100)	63.43			DTF score for resolving insolvency (0–100)	81.38
Procedures (number)	7			Time (years)	1.5
Time (days) Cost (% of property value)	9 10.4			Cost (% of estate) Recovery rate (cents on the dollar)	14.5 72.8
Quality of land administration index (0–30)	23.0			Strength of insolvency framework index (0–16)	13.5
CZECH REPUBLIC		OECD high income		GNI per capita (US\$)	18.050
Ease of doing business rank (1–190)	27	Overall distance to frontier (DTF) score (0–100)	76.71	Population	10,551,219
✓ Starting a business (rank)	81	Getting credit (rank)	32	Trading across borders (rank)	1
DTF score for starting a business (0–100)	86.86	DTF score for getting credit (0–100)	70.00	DTF score for trading across borders (0–100)	100.00
Procedures (number)	8	Strength of legal rights index (0–12)	7	Time to export	
Time (days)	9	Depth of credit information index (0–8)	7	Documentary compliance (hours)	1
Cost (% of income per capita) Minimum capital (% of income per capita)	5.7 0.0	Credit bureau coverage (% of adults) Credit registry coverage (% of adults)	79.2 6.8	Border compliance (hours) Cost to export	0
	0.0	c.ca.cregistry coverage (70 or addits)		Documentary compliance (US\$)	0
Dealing with construction permits (rank)	130	Protecting minority investors (rank)	53	Border compliance (US\$)	0
DTF score for dealing with construction permits (0–100)	62.76	DTF score for protecting minority investors (0–100)	60.00	Time to import	1
Procedures (number) Time (days)	21 247	Extent of disclosure index (0–10) Extent of director liability index (0–10)	2 5	Documentary compliance (hours) Border compliance (hours)	1 0
		Ease of shareholder suits index (0–10)	9	Cost to import	· ·
Cost (% of warehouse value)	0.3	Extent of about bolder simble index (O. 10)	8	Documentary compliance (US\$)	0
	12.0	Extent of shareholder rights index (0–10)			0
Cost (% of warehouse value) Building quality control index (0–15)	12.0	Extent of ownership and control index (0-10)	7	Border compliance (US\$)	
Cost (% of warehouse value)					68
Cost (% of warehouse value) Building quality control index (0–15) Getting electricity (rank) DTF score for getting electricity (0–100) Procedures (number)	12.0 13 90.32 4	Extent of ownership and control index (0–10) Extent of corporate transparency index (0–10) Paying taxes (rank)	7 5 53	Border compliance (US\$) Enforcing contracts (rank) DTF score for enforcing contracts (0–100)	60.36
Cost (% of warehouse value) Building quality control index (0–15) Getting electricity (rank) DTF score for getting electricity (0–100) Procedures (number) Time (days)	12.0 13 90.32 4 68	Extent of ownership and control index (0–10) Extent of corporate transparency index (0–10) Paying taxes (rank) DTF score for paying taxes (0–100)	7 5 53 80.69	Border compliance (US\$) Enforcing contracts (rank) DTF score for enforcing contracts (0–100) Time (days)	60.36 611
Cost (% of warehouse value) Building quality control index (0–15) Getting electricity (rank) DTF score for getting electricity (0–100) Procedures (number) Time (days) Cost (% of income per capita)	12.0 13 90.32 4	Extent of ownership and control index (0–10) Extent of corporate transparency index (0–10) Paying taxes (rank) DTF score for paying taxes (0–100) Payments (number per year)	7 5 53 80.69 8	Border compliance (US\$) Enforcing contracts (rank) DTF score for enforcing contracts (0–100) Time (days) Cost (% of claim)	60.36
Cost (% of warehouse value) Building quality control index (0–15) Getting electricity (rank) DTF score for getting electricity (0–100) Procedures (number) Time (days) Cost (% of income per capita) Reliability of supply and transparency of tariffs index (0–8)	12.0 13 90.32 4 68 25.0 8	Extent of ownership and control index (0–10) Extent of corporate transparency index (0–10) Paying taxes (rank) DTF score for paying taxes (0–100) Payments (number per year) Time (hours per year) Total tax rate (% of profit)	7 53 80.69 8 234 50.0	Border compliance (US\$) Enforcing contracts (rank) DTF score for enforcing contracts (0–100) Time (days) Cost (% of claim) Quality of judicial processes index (0–18)	60.36 611 33.0 10.5
Cost (% of warehouse value) Building quality control index (0–15) Getting electricity (rank) DTF score for getting electricity (0–100) Procedures (number) Time (days) Cost (% of income per capita) Reliability of supply and transparency of tariffs index (0–8) Registering property (rank)	12.0 13 90.32 4 68 25.0 8	Extent of ownership and control index (0–10) Extent of corporate transparency index (0–10) Paying taxes (rank) DTF score for paying taxes (0–100) Payments (number per year) Time (hours per year)	7 5 53 80.69 8 234	Border compliance (US\$) Enforcing contracts (rank) DTF score for enforcing contracts (0–100) Time (days) Cost (% of claim) Quality of judicial processes index (0–18) Resolving insolvency (rank)	60.36 611 33.0 10.5
Cost (% of warehouse value) Building quality control index (0–15) Getting electricity (rank) DTF score for getting electricity (0–100) Procedures (number) Time (days) Cost (% of income per capita) Reliability of supply and transparency of tariffs index (0–8) Registering property (rank) DTF score for registering property (0–100)	12.0 13 90.32 4 68 25.0 8	Extent of ownership and control index (0–10) Extent of corporate transparency index (0–10) Paying taxes (rank) DTF score for paying taxes (0–100) Payments (number per year) Time (hours per year) Total tax rate (% of profit)	7 53 80.69 8 234 50.0	Border compliance (US\$) Enforcing contracts (rank) DTF score for enforcing contracts (0–100) Time (days) Cost (% of claim) Quality of judicial processes index (0–18) Resolving insolvency (rank) DTF score for resolving insolvency (0–100)	60.36 611 33.0 10.5 26 76.42
Cost (% of warehouse value) Building quality control index (0–15) Getting electricity (rank) DTF score for getting electricity (0–100) Procedures (number) Time (days) Cost (% of income per capita) Reliability of supply and transparency of tariffs index (0–8) Registering property (rank)	12.0 13 90.32 4 68 25.0 8	Extent of ownership and control index (0–10) Extent of corporate transparency index (0–10) Paying taxes (rank) DTF score for paying taxes (0–100) Payments (number per year) Time (hours per year) Total tax rate (% of profit)	7 53 80.69 8 234 50.0	Border compliance (US\$) Enforcing contracts (rank) DTF score for enforcing contracts (0–100) Time (days) Cost (% of claim) Quality of judicial processes index (0–18) Resolving insolvency (rank)	60.36 611 33.0 10.5
Cost (% of warehouse value) Building quality control index (0–15) Getting electricity (rank) DTF score for getting electricity (0–100) Procedures (number) Time (days) Cost (% of income per capita) Reliability of supply and transparency of tariffs index (0–8) Registering property (rank) DTF score for registering property (0–100) Procedures (number)	12.0 13 90.32 4 68 25.0 8 31 79.68 4	Extent of ownership and control index (0–10) Extent of corporate transparency index (0–10) Paying taxes (rank) DTF score for paying taxes (0–100) Payments (number per year) Time (hours per year) Total tax rate (% of profit)	7 53 80.69 8 234 50.0	Border compliance (US\$) Enforcing contracts (rank) DTF score for enforcing contracts (0–100) Time (days) Cost (% of claim) Quality of judicial processes index (0–18) Resolving insolvency (rank) DTF score for resolving insolvency (0–100) Time (years)	60.36 611 33.0 10.5 26 76.42 2.1

✗ Change making it more difficult to do business

DENMARK		OECD high income	n making it ea	GNI per capita (US\$)	58,590
Ease of doing business rank (1–190)	3	Overall distance to frontier (DTF) score (0–100)	84.87	Population	5,676,002
Starting a business (rank)	24	Getting credit (rank)	32	Trading across borders (rank)	1
DTF score for starting a business (0–100)	94.07	DTF score for getting credit (0–100)	70.00 8	DTF score for trading across borders (0–100)	100.00
Procedures (number) Time (days)	4	Strength of legal rights index (0–12) Depth of credit information index (0–8)	6	Time to export Documentary compliance (hours)	1
Cost (% of income per capita)	0.2	Credit bureau coverage (% of adults)	7.4	Border compliance (hours)	0
Minimum capital (% of income per capita)	13.9	Credit registry coverage (% of adults)	0.0	Cost to export Documentary compliance (US\$)	0
Dealing with construction permits (rank)	6	Protecting minority investors (rank)	19	Border compliance (US\$)	0
DTF score for dealing with construction permits (0–100)	84.69	DTF score for protecting minority investors (0–100)	71.67	Time to import	4
Procedures (number) Time (days)	7 64	Extent of disclosure index (0–10) Extent of director liability index (0–10)	7 5	Documentary compliance (hours) Border compliance (hours)	1 0
Cost (% of warehouse value)	1.8	Ease of shareholder suits index (0-10)	8	Cost to import	
Building quality control index (0–15)	10.0	Extent of shareholder rights index (0–10) Extent of ownership and control index (0–10)	8 6	Documentary compliance (US\$) Border compliance (US\$)	0
Getting electricity (rank)	14	Extent of corporate transparency index (0—10)	9	Border compliance (034)	U
DTF score for getting electricity (0–100)	90.20	5 • • • • • • • • • • • • • • • • • • •	_	Enforcing contracts (rank)	24
Procedures (number) Time (days)	4 38	Paying taxes (rank) DTF score for paying taxes (0–100)	92.11	DTF score for enforcing contracts (0–100) Time (days)	71.23 380
Cost (% of income per capita)	109.4	Payments (number per year)	10	Cost (% of claim)	23.3
Reliability of supply and transparency of tariffs index (0–8)	7	Time (hours per year) Total tax rate (% of profit)	130 25.0	Quality of judicial processes index (0–18)	11.0
Registering property (rank)	12	Postfiling index (0–100)	92.63	Resolving insolvency (rank)	8
DTF score for registering property (0–100)	89.88			DTF score for resolving insolvency (0–100)	84.86
Procedures (number)	3			Time (years)	1.0
Time (days) Cost (% of property value)	4 0.6			Cost (% of estate) Recovery rate (cents on the dollar)	4.0 88.0
Quality of land administration index (0-30)	24.5			Strength of insolvency framework index (0–16)	12.0
DJIBOUTI		Middle East & North Africa		GNI per capita (US\$)	1,789
Ease of doing business rank (1–190)	171	Overall distance to frontier (DTF) score (0-100)	44.50	Population	887,861
Starting a business (rank)	172	Getting credit (rank)	181	Trading across borders (rank)	155
DTF score for starting a business (0–100) Procedures (number)	66.91 7	DTF score for getting credit (0–100) Strength of legal rights index (0–12)	5.00 1	DTF score for trading across borders (0–100) Time to export	51.87
Time (days)	14	Depth of credit information index (0-8)	0	Documentary compliance (hours)	72
Cost (% of income per capita) Minimum capital (% of income per capita)	167.0 0.0	Credit presistant coverage (% of adults)	0.0 0.4	Border compliance (hours) Cost to export	109
Millindin capital (% of income per capita)	0.0	Credit registry coverage (% of adults)	0.4	Documentary compliance (US\$)	95
Dealing with construction permits (rank)	120	Protecting minority investors (rank)	178	Border compliance (US\$)	944
DTF score for dealing with construction permits (0–100) Procedures (number)	64.87 17	DTF score for protecting minority investors (0–100) Extent of disclosure index (0–10)	30.00 4	Time to import Documentary compliance (hours)	50
Time (days)	111	Extent of disclosure fidex (0 10)	3	Border compliance (hours)	78
Cost (% of warehouse value)	6.9	Ease of shareholder suits index (0–10)	0	Cost to import	100
Building quality control index (0–15)	10.0	Extent of shareholder rights index (0–10) Extent of ownership and control index (0–10)	6 3	Documentary compliance (US\$) Border compliance (US\$)	100 1,209
Getting electricity (rank)	172	Extent of corporate transparency index (0–10)	2		
DTF score for getting electricity (0–100) Procedures (number)	39.49 4	Paying taxes (rank)	106	Enforcing contracts (rank) DTF score for enforcing contracts (0–100)	184 28.39
Time (days)	125	DTF score for paying taxes (0–100)	68.96	Time (days)	1,225
Cost (% of income per capita)	6,386.8	Payments (number per year)	36	Cost (% of claim)	34.0
Reliability of supply and transparency of tariffs index (0–8)	0	Time (hours per year) Total tax rate (% of profit)	82 37.6	Quality of judicial processes index (0–18)	2.5
Registering property (rank)	168	Postfiling index (0–100)	52.18	Resolving insolvency (rank)	71
DTF score for registering property (0–100)	41.34			DTF score for resolving insolvency (0–100)	48.20
Procedures (number) Time (days)	6 39			Time (years) Cost (% of estate)	2.3 11.0
Cost (% of property value)	12.7			Recovery rate (cents on the dollar)	37.3
Quality of land administration index (0–30)	3.0			Strength of insolvency framework index (0–16)	9.0
DOMINICA Ease of doing business rank (1–190)	101	Latin America & Caribbean Overall distance to frontier (DTF) score (0–100)	60.27	GNI per capita (US\$) Population	6,760 72,680
				•	
Starting a business (rank) DTF score for starting a business (0–100)	64 89.26	Getting credit (rank) DTF score for getting credit (0–100)	139 30.00	Trading across borders (rank) DTF score for trading across borders (0–100)	74.26
Procedures (number)	5	Strength of legal rights index (0–12)	6	Time to export	
Time (days)	12 15.7	Depth of credit information index (0–8)	0 0.0	Documentary compliance (hours)	12 36
Cost (% of income per capita) Minimum capital (% of income per capita)	15.7 0.0	Credit bureau coverage (% of adults) Credit registry coverage (% of adults)	0.0	Border compliance (hours) Cost to export	30
				Documentary compliance (US\$)	50
Dealing with construction permits (rank) DTF score for dealing with construction permits (0–100)	90 69.09	Protecting minority investors (rank) DTF score for protecting minority investors (0–100)	70 56.67	Border compliance (US\$) Time to import	625
Procedures (number)	10	Extent of disclosure index (0-10)	4	Documentary compliance (hours)	24
Time (days)	175	Extent of director liability index (0–10)	8	Border compliance (hours)	39
Cost (% of warehouse value) Building quality control index (0—15)	0.1 6.0	Ease of shareholder suits index (0–10) Extent of shareholder rights index (0–10)	8 6	Cost to import Documentary compliance (US\$)	50
		Extent of ownership and control index (0-10)	5	Border compliance (US\$)	906
Getting electricity (rank) DTF score for getting electricity (0—100)	79.26	Extent of corporate transparency index (0–10)	3	Enforcing contracts (rank)	79
Procedures (number)		✓ Paying taxes (rank)	111	DTF score for enforcing contracts (0–100)	59.17
Time (days)	61	DTF score for paying taxes (0–100)	67.38	Time (days)	681
Cost (% of income per capita) Reliability of supply and transparency of tariffs index (0–8)	479.7 6	Payments (number per year) Time (hours per year)	37 117	Cost (% of claim) Quality of judicial processes index (0–18)	36.0 11.5
		Total tax rate (% of profit)	35.2		
Registering property (rank)	164	Postfiling index (0–100)	49.54	Resolving insolvency (rank)	128
DTF score for registering property (0–100) Procedures (number)	43.39 5			DTF score for resolving insolvency (0–100) Time (years)	34.19 4.0
Time (days)	42			Cost (% of estate)	10.0
Cost (% of property value)	13.3			Recovery rate (cents on the dollar)	28.7
Quality of land administration index (0-30)	4.5			Strength of insolvency framework index (0–16)	6.0

_				m making it e	asier to do business	
	DOMINICAN REPUBLIC Ease of doing business rank (1–190)	103	Latin America & Caribbean Overall distance to frontier (DTF) score (0–100)	59.35	GNI per capita (US\$) Population	6,130 10,528,391
	Starting a business (rank)	115	Getting credit (rank)	101	Trading across borders (rank)	58
	DTF score for starting a business (0–100)	83.34	DTF score for getting credit (0–100)	45.00	DTF score for trading across borders (0–100)	83.51
	Procedures (number) Time (days)	7 14.5	Strength of legal rights index (0–12) Depth of credit information index (0–8)	1 8	Time to export Documentary compliance (hours)	10
	Cost (% of income per capita)	16.3	Credit bureau coverage (% of adults)	74.9	Border compliance (hours)	16
	Minimum capital (% of income per capita)	36.5	Credit registry coverage (% of adults)	25.2	Cost to export	45
	Dealing with construction permits (rank)	45	Protecting minority investors (rank)	87	Documentary compliance (US\$) Border compliance (US\$)	15 488
	DTF score for dealing with construction permits (0–100)	75.20	DTF score for protecting minority investors (0–100)	53.33	Time to import	
	Procedures (number) Time (days)	13 184	Extent of disclosure index (0–10) Extent of director liability index (0–10)	5 4	Documentary compliance (hours) Border compliance (hours)	14 24
	Cost (% of warehouse value)	1.7	Ease of shareholder suits index (0–10)	7	Cost to import	24
	Building quality control index (0–15)	13.0	Extent of shareholder rights index (0–10)	9	Documentary compliance (US\$)	40
.,	Getting electricity (rank)	148	Extent of ownership and control index (0–10) Extent of corporate transparency index (0–10)	2 5	Border compliance (US\$)	579
	DTF score for getting electricity (0–100)	52.18			Enforcing contracts (rank)	131
	Procedures (number) Time (days)	7 67	✓ Paying taxes (rank) DTF score for paying taxes (0−100)	129 60.70	DTF score for enforcing contracts (0–100) Time (days)	51.03 505
	Cost (% of income per capita)	267.1	Payments (number per year)	7	Cost (% of claim)	40.9
	Reliability of supply and transparency of tariffs index (0–8)	0	Time (hours per year)	317	Quality of judicial processes index (0–18)	5.5
	Registering property (rank)	82	Total tax rate (% of profit) Postfiling index (0–100)	42.4 14.06	Resolving insolvency (rank)	160
	DTF score for registering property (0–100)	65.61	restaming mack (e 100)		DTF score for resolving insolvency (0–100)	23.55
	Procedures (number)	6			Time (years)	3.5
	Time (days) Cost (% of property value)	45 3.5			Cost (% of estate) Recovery rate (cents on the dollar)	38.0 8.9
	Quality of land administration index (0–30)	14.5			Strength of insolvency framework index (0–16)	6.0
	ECUADOR		Latin America & Caribbean		GNI per capita (US\$)	6,010
	Ease of doing business rank (1–190)	114	Overall distance to frontier (DTF) score (0–100)	57.97	Population	16,144,363
V	Starting a business (rank)	166	Getting credit (rank)	101	Trading across borders (rank)	97
	DTF score for starting a business (0–100)	70.61	DTF score for getting credit (0–100)	45.00	DTF score for trading across borders (0–100)	68.65
	Procedures (number) Time (days)	11 48.5	Strength of legal rights index (0–12) Depth of credit information index (0–8)	1	Time to export Documentary compliance (hours)	24
	Cost (% of income per capita)	21.0	Credit bureau coverage (% of adults)	58.3	Border compliance (hours)	96
	Minimum capital (% of income per capita)	0.0	Credit registry coverage (% of adults)	0.0	Cost to export Documentary compliance (US\$)	140
	Dealing with construction permits (rank)	76	Protecting minority investors (rank)	118	Border compliance (US\$)	560
	DTF score for dealing with construction permits (0–100)	71.03	DTF score for protecting minority investors (0–100)	46.67	Time to import	420
	Procedures (number) Time (days)	15 114	Extent of disclosure index (0–10) Extent of director liability index (0–10)	2 5	Documentary compliance (hours) Border compliance (hours)	120 24
	Cost (% of warehouse value)	0.8	Ease of shareholder suits index (0-10)	6	Cost to import	
	Building quality control index (0–15)	8.0	Extent of shareholder rights index (0–10) Extent of ownership and control index (0–10)	8 5	Documentary compliance (US\$) Border compliance (US\$)	75 250
	Getting electricity (rank)	95	Extent of ownership and control index (0–10) Extent of corporate transparency index (0–10)	2	border compliance (03\$)	230
	DTF score for getting electricity (0–100)	69.13		127	Enforcing contracts (rank)	96
	Procedures (number) Time (days)	7 74	Paying taxes (rank) DTF score for paying taxes (0–100)	137 59.25	DTF score for enforcing contracts (0–100) Time (days)	56.68 588
	Cost (% of income per capita)	606.3	Payments (number per year)	8	Cost (% of claim)	27.2
	Reliability of supply and transparency of tariffs index (0–8)	6	Time (hours per year) Total tax rate (% of profit)	664 32.5	Quality of judicial processes index (0–18)	7.0
	Registering property (rank)	69	Postfiling index (0–100)	49.31	Resolving insolvency (rank)	157
	DTF score for registering property (0–100)	67.53			DTF score for resolving insolvency (0–100)	25.17
	Procedures (number) Time (days)	7 38			Time (years) Cost (% of estate)	5.3 18.0
	Cost (% of property value)	2.1			Recovery rate (cents on the dollar)	17.7
	Quality of land administration index (0–30)	15.5			Strength of insolvency framework index (0–16)	5.0
	EGYPT, ARAB REP.	122	Middle East & North Africa	E6 64	GNI per capita (US\$) Population	3,340 91,508,084
	Ease of doing business rank (1–190)		Overall distance to frontier (DTF) score (0–100)	56.64	•	
~	Starting a business (rank) DTF score for starting a business (0–100)	39 92.43	Getting credit (rank) DTF score for getting credit (0–100)	50.00	Trading across borders (rank) DTF score for trading across borders (0–100)	168 42.23
	Procedures (number)	4.5	Strength of legal rights index (0–12)	2	Time to export	42.23
	Time (days)	6.5	Depth of credit information index (0-8)	8	Documentary compliance (hours)	88
	Cost (% of income per capita) Minimum capital (% of income per capita)	7.4 0.0	Credit bureau coverage (% of adults) Credit registry coverage (% of adults)	21.6 7.1	Border compliance (hours) Cost to export	48
					Documentary compliance (US\$)	100
	Dealing with construction permits (rank) DTF score for dealing with construction permits (0–100)	72.46	✓ Protecting minority investors (rank) DTF score for protecting minority investors (0–100)	114 48.33	Border compliance (US\$) Time to import	258
	Procedures (number)	17	Extent of disclosure index (0–10)	48.33	Documentary compliance (hours)	265
	Time (days)	145	Extent of director liability index (0-10)	3	Border compliance (hours)	240
	Cost (% of warehouse value) Building quality control index (0–15)	1.6 12.0	Ease of shareholder suits index (0–10) Extent of shareholder rights index (0–10)	3	Cost to import Documentary compliance (US\$)	1,000
			Extent of ownership and control index (0-10)	7	Border compliance (US\$)	554
	Getting electricity (rank) DTF score for getting electricity (0–100)	70.33	Extent of corporate transparency index (0–10)	5	Enforcing contracts (rank)	162
	Procedures (number)	6	Paying taxes (rank)	162	DTF score for enforcing contracts (0–100)	40.9
	Time (days)	54	DTF score for paying taxes (0–100)	51.96	Time (days)	1,010
	Cost (% of income per capita) Reliability of supply and transparency of tariffs index (0–8)	244.9 4	Payments (number per year) Time (hours per year)	29 392	Cost (% of claim) Quality of judicial processes index (0–18)	26.2 4.5
			Total tax rate (% of profit)	43.5		
	Registering property (rank) DTF score for registering property (0–100)	109 58.30	Postfiling index (0–100)	29.05	Resolving insolvency (rank) DTF score for resolving insolvency (0–100)	109 39.51
	Procedures (number)	8			Time (years)	2.5
	Time (days)	60			Cost (% of estate)	22.0
	Cost (% of property value) Quality of land administration index (0–30)	0.5 7.0			Recovery rate (cents on the dollar) Strength of insolvency framework index (0–16)	27.0 8.0
	. ,				. 3	

✗ Change making it more difficult to do business

Statistical Number 1997	EL CALVADOR				m making it ea	sier to do business X Change making it more diff	
Fig. 1	EL SALVADOR Ease of doing business rank (1–190)	95		Latin America & Caribbean Overall distance to frontier (DTF) score (0–100)	61.02	GNI per capita (US\$) Population	3,940 6,126,583
Rendersy humbor	Starting a business (rank)	129	×	Getting credit (rank)	44	Trading across borders (rank)	44
Inter- fields 1							88.49
Coord for Homes per capable Coor							9
Description of the content of the	Cost (% of income per capita)	40.7					
Decision Process Company Com	Minimum capital (% of income per capita)	2.5		Credit registry coverage (% of adults)	28.7		FO
Part	Dealing with construction permits (rank)	156		Protecting minority investors (rank)	158		
Time (sign)	DTF score for dealing with construction permits (0-100)	56.29		DTF score for protecting minority investors (0–100)	38.33	Time to import	
Coal for development values 4.3 Ease of observations with the Chill 1.0 2							
Earlier of Journal Service (1975)							40
Discover language queries (N-10) 6.57		7.0				Documentary compliance (US\$)	
Profession for genting electricity (1-10) 1-10	Gotting electricity (rank)	100				Border compliance (US\$)	128
Time (bigs)				Extent of corporate transparency index (o 10)	,	Enforcing contracts (rank)	104
Cont (set from per copta) State			~				
Relability dusply and immagrately (solid) 1.00							
Registring property (anis)							
Diff some for reaching processory (0-100) 6.7.09	5 (1)	7.1					
Processing functions (Lamber) 13 1 1 1 1 1 1 1 1				Postfiling index (0–100)	10.09		
Time (days)							
EQUATORIAL GUINES Sub-Sharan Affice Sub-							
Exist of doing lociness rank (1-190) 178 Overall distance to frontier (DT) score (0-100) 39.83 Population 88.56 (60) 178 Overall distance to frontier (DT) score (0-100) 39.83 Population 88.56 (60) 178 Population 88.56 (60) 1							
Saming abusiness rank (1–190)		12.5				, , , , , , , , , , , , , , , , , , , ,	
Starting a business (rails) 157		170			20.02		
Dif source for starting a business 0-100 3.50						•	
Procedures (number) 17 25 tength of legal ringits index (0-12) 6 75 tent to expect with the process of the process o							
Time (days)							32.05
Dealing with construction permits (ank) 160 175 core for periodic grant part of shareholder in the street protecting minority investors (ank) 137	Time (days)	134		Depth of credit information index (0–8)	2	Documentary compliance (hours)	
Dealing with construction permits (rank) 160 DIT score for dealing with construction permits (rank) 160 DIT score for geneling with construction permits (rank) 160 DIT score for protecting minority investors (rank) 137 Time (rank) 160 DIT score for protecting minority investors (rank) 170 Time (rank) 170 DIT score for protecting minority investors (rank) 170 Time (rank) 170 DIT score for protecting minority investors (rank) 170 Time (rank) 170 DIT score for general part (rank) 170 DIT score for genting electricity (rank) 143 Extent of director labelity index (0-11) 170 DIT score for genting electricity (rank) 143 Extent of director labelity index (0-11) 170 DIT score for genting electricity (rank) 170 DIT score for genting (132
Dealing with construction permits (annk) 160 151 252 275	Minimum capital (% of income per capita)	27.8		Credit registry coverage (% of adults)	9.0		85
Procedures frumber	Dealing with construction permits (rank)	160		Protecting minority investors (rank)	137		
Time (days)							240
Cost (% of variebouse value) 4.2 Ease of shareholder suits index (0-10) 5 Cost to import							
Electric glectricity (ank)							240
Getting electricity (ank) 143 bit Score for petting electricity (0-100) 15 are placed per cepting electricity (0-100) 53.75 bit Score for petting electricity (0-100) 53.75 bit Score for petting electricity (0-100) 105 bit Score for petting electricity (0-100) 55.25 bit Score for period per cepting for period supply and transparency of surply surply of surply and transparency of surply surply of surply and transparency of surply of surply and transparency of surply of surply and transparency of surply surply of surply and transparency of surply surply of surply and transparency of surply surply surply of surply surply surply of surply su	Building quality control index (0—15)	1.0					
DF Score for petting electricity (0-100) 53.75	Getting electricity (rank)	143				Border compliance (US\$)	985
Time (days)	DTF score for getting electricity (0–100)			Extent of corporate transparency mack to 107	-	Enforcing contracts (rank)	103
Cost (% of income per capital 1,085.4 Reliability of supply and transparency of tariffs index (0-8) 0			X				
Registering property (rank							
Postfling index (0-100) 44.45				Time (hours per year)			
Dif score for registering property (0-100)	D	160				4 B 1 1 1 1 1 1 1 1 1 1 1 1 1 1 1 1 1 1	450
Procedures (number) 6 1 1 1 1 1 1 1 1 1				Postfiling index (U=100)	83.94		
Cost (% of property value)		6					NO PRACTICE
Quality of land administration index (0–30) 4.0 ERITREA Sub-Saharan Africa Ease of doing business rank (1–190) 189 Overall distance to frontier (DTF) score (0–100) 28.05 Population Starting a business (rank) 186 DTF score for starting a business (c) 100) 46.36 DTF score for starting a business (0–100) 46.36 DTF score for getting credit (0–100) 0.00 Procedures (number) 13 Stength of legal rights index (0–12) 0 177 score for trading across borders (rank) 189 DTF score for getting credit (0–100) 0.00 DTF score for trading across borders (cont) 0.00 DTF score for getting credit (0–100) 0.00 Rocedures (number) 165. Dealing with construction permits (cont) 165. Time (days) 167. Cost (% of warehouse value) NO PRACTICE Extent of disclosure index (0–10) 0.00 DTF score for protecting minority investors (cont) 0.00 DTF score for getting electricity (cont) 0.00 DTF score for protecting minority investors (cont) 0.00 DTF score for getting electricity (cont) 0.00 DTF score							
ERITREA Sub-Saharan Africa Sub-Saharan Africa GN per capital (USS) S91							
Starting a business (rank) 186 Getting credit (rank) 185 DTF score for starting a business (rank) 186 DTF score for starting a business (rank) 186 DTF score for starting a business (0-100) 46.36 DTF score for getting credit (0-100) 0.00 DTF score for starting a business (0-100) 46.36 DTF score for getting credit (0-100) 0.00 DTF score for trading across borders (rank) 189 DTF score for starting a business (0-100) 46.36 DTF score for getting credit (0-100) 0.00 DTF score for trading across borders (rank) 189 DTF score for starting a business (0-100) 0.00 DTF score for trading across borders (rank) 180 DTF score for starting a business (0-100) 0.00 DTF score for getting credit (0-100) 0.00 DTF score for dealing with construction permits (ank) 187 DTF score for dealing with construction permits (rank) 187 DTF score for dealing with construction permits (0-100) 0.00 DTF score for protecting minority investors (rank) 165 DTF score for dealing with construction permits (0-100) 0.00 DTF score for protecting minority investors (rank) 165 DTF score for dealing with construction permits (0-100) 0.00 DTF score for protecting minority investors (rank) 165 DTF score for dealing with construction permits (0-100) 0.00 DTF score for protecting minority investors (rank) 165 DTF score for dealing with construction permits (0-100) 0.00 DTF score for protecting minority investors (rank) 0.00 DC score for protecting minority investors (0-100) 0.00 DC score for protecting minority investors (rank) 0.00 DC score for protecting minority investors (rank) 0.00 DC score for protecting minority investors (rank) 0.00 DC score for protecting minority investors (0-100) 0.00 DC score for protecting minority investors (rank) 0.00 DC s				Sub-Saharan Africa			
DTF score for starting a business (0–100) 46.36 Procedures (number) 13 Strength of legal rights index (0–12) 0 Time to export TIme (days) 84 Cost (% of income per capita) 37.6 Credit bureau coverage (% of adults) 0.0 Border compliance (hours) NO PRACTICE (redit registry coverage (% of adults) 0.0 Border compliance (hours) NO PRACTICE (redit registry coverage (% of adults) 0.0 Cost to export Documentary compliance (hours) NO PRACTICE (redit registry coverage (% of adults) 0.0 Cost to export Documentary compliance (US\$) NO PRACTICE Documentary compliance (US\$) NO PRACTICE (redit registry coverage (% of adults) 0.0 Documentary compliance (hours) NO PRACTICE (redit registry coverage (% of adults) 0.0 Cost to export Documentary compliance (US\$) NO PRACTICE (redit registry coverage (% of adults) 0.0 Documentary compliance (US\$) NO PRACTICE (redit registry coverage (% of adults) 0.0 Cost to export Documentary compliance (US\$) NO PRACTICE (redit registry coverage (% of adults) 0.0 Documentary compliance (US\$) NO PRACTICE (redit registry coverage (% of adults) 0.0 Documentary compliance (US\$) NO PRACTICE (redit registry investors (rank) 0.0 Documentary compliance (bours) NO PRACTICE (redit registry investors (0–100) 0.0 Border compliance (hours) NO PRACTICE (redit registry investors (0–100) 0.0 Border compliance (hours) NO PRACTICE (redit registry investors (0–100) 0.0 Border compliance (hours) NO PRACTICE (redit of shareholder rights index (0–10) 4 Procedures (number) 14 DTF score for getting electricity (0–100) 54.33 Procedures (number) 5 Time (days) 59 Cost (% of income per capita) 2,553.0 Payments (number per year) 30 Cost (% of income per capita) 2,553.0 Payments (number per year) 30 Cost (% of income per capita) 17 Time (days) 78 Registering property (rank) 178 DTF score for registering property (0–100) 35.26 Procedures (number) 17 Time (days) 78 Registering property (rank) 178 DTF score for protecting index (0–100) 96.79 DTF score for registering property (0–100) 35.26 Poste for paying taxes (0–100		189			28.05		
DTF score for starting a business (0–100) 46.36 Procedures (number) 13 Strength of legal rights index (0–12) 0 Time to export 1 Time to days) 84 Depth of credit information index (0–8) 0 Documentary compliance (hours) NO PRACTICE (redit bureau coverage (% of adults) 0.0 Border compliance (hours) NO PRACTICE (redit prejets voerage (% of adults) 0.0 Border compliance (hours) NO PRACTICE (redit registry coverage (% of adults) 0.0 Cost to export Documentary compliance (US\$) NO PRACTICE Dealing with construction permits (rank) 187 DTF score for dealing with construction permits (0–100) 0.00 Procedures (number) NO PRACTICE Ime (days) NO PRACTICE Suited of director liability index (0–10) 3 Documentary compliance (US\$) NO PRACTICE Extent of disclosure index (0–10) 3 Documentary compliance (hours) NO PRACTICE Extent of disclosure index (0–10) 5 Cost to export Documentary compliance (US\$) NO PRACTICE Extent of disclosure index (0–10) 5 Cost (import import) index (0–15) 0.0 Extent of office for protecting minority investors (0–100) 3 Documentary compliance (hours) NO PRACTICE Extent of disclosure index (0–10) 5 Cost to import imp	Starting a business (rank)	186		Getting credit (rank)	185	Trading across borders (rank)	189
Time (days) 84 Depth of credit information index (0–8) 0 Documentary compliance (hours) NO PRACTICE Cost (% of income per capita) 37.6 Credit of information index (0–8) 0.0 Border compliance (hours) NO PRACTICE Credit registry coverage (% of adults) 0.0 Cost to export Documentary compliance (hours) NO PRACTICE Dealing with construction permits (rank) 187 DTF score for dealing with construction permits (0–100) 0.00 Procedures (number) NO PRACTICE Time (days) NO PRACTICE Date (1–1) NO PRACTICE Ease of shareholder suits index (0–10) 3 Documentary compliance (US\$) NO PRACTICE Ease of shareholder suits index (0–10) 3 Documentary compliance (US\$) NO PRACTICE Ease of shareholder suits index (0–10) 5 Cost to export Time to import Time to import Time to import Time (days) NO PRACTICE Ease of shareholder suits index (0–10) 5 Cost to index (0–15) 0.0 Extent of director liability index (0–10) 5 Cost to index (0–15) 0.0 Extent of ownership and control index (0–10) 6 Documentary compliance (hours) NO PRACTICE Extent of shareholder suits index (0–10) 6 Documentary compliance (hours) NO PRACTICE Extent of shareholder suits index (0–10) 4 Extent of ownership and control index (0–10) 4 Extent of corporate transparency index (0–10) 5 Cost (% of income per capita) 2,553.0 Registering property (rank) 178 DTF score for positing index (0–100) 96.79 Resolving insolvency (rank) 179 DTF score for resolving insolvency (rank) 179 DTF score for resolving insolvency (rank) 179 DTF score				DTF score for getting credit (0–100)			
Cost (% of income per capita) 37.6 Credit bureau coverage (% of adults) 0.0 Border compliance (hours) NO PRACTICE Minimum capital (% of income per capita) 165.1 Credit registry coverage (% of adults) 0.0 Cost to export Dealing with construction permits (rank) 187 DTF score for dealing with construction permits (0–100) 0.00 DTF score for dealing with construction permits (0–100) 0.00 DTF score for protecting minority investors (rank) 165 Border compliance (US\$) NO PRACTICE Time (days) NO PRACTICE Extent of director liability investors (0–100) 3 Documentary compliance (hours) NO PRACTICE Extent of director liability index (0–10) 3 Border compliance (hours) NO PRACTICE Extent of director liability index (0–10) 5 Cost to import Extent of ownership and control index (0–10) 5 Cost to import Extent of ownership and control index (0–10) 3 Border compliance (hours) NO PRACTICE Extent of director liability index (0–10) 5 Cost to import Extent of ownership and control index (0–10) 5 Cost to import Extent of ownership and control index (0–10) 3 Border compliance (hours) NO PRACTICE Extent of director liability index (0–10) 5 Cost to import Extent of ownership and control index (0–10) 3 Border compliance (hours) NO PRACTICE Extent of ownership and control index (0–10) 3 Border compliance (US\$) NO PRACTICE Extent of ownership and control index (0–10) 3 Border compliance (US\$) NO PRACTICE Extent of ownership and control index (0–10) 3 Border compliance (US\$) NO PRACTICE Extent of ownership and control index (0–10) 3 Border compliance (US\$) NO PRACTICE Extent of ownership and control index (0–10) 3 Border compliance (US\$) NO PRACTICE Extent of ownership and control index (0–10) 3 Border compliance (US\$) NO PRACTICE Extent of ownership and control index (0–10) 3 Border compliance (US\$) NO PRACTICE Extent of ownership and control index (0–10) 3 Border compli							NO DDACTICE
Minimum capital (% of income per capita) Dealing with construction permits (rank) DTF score for dealing with construction permits (0–100) Procedures (number) No PRACTICE Extent of disclosure index (0–10) Building quality control index (0–15) Cest (% of warehouse value) No PRACTICE Extent of shareholder rights index (0–10) Extent of or corporate transparency index (0–10) Procedures (number) Solution (2–10) Building quality control index (0–15) Cost (% of income per capita) Paying taxes (rank) Paying taxes (rank) Time (days) Registering property (rank) DTF score for projecting minority investors (rank) 178 Documentary compliance (US\$) No PRACTICE Extent of disclosure index (0–10) Extent of director liability index (0–10) Extent of shareholder suits index (0–10) Extent of shareholder rights index (0–10) Extent of ownership and control index (0–10) Extent of oroproject transparency index (0–10) Extent of oroproject transparency index (0–10) Focot (% of income per capita) Cost (% of income per capita) Paying taxes (rank) DTF score for paying taxes (rank) DTF score for registering property (rank) Payments (number per year) Time (hours per year) Postfiling index (0–100) Solution Registering property (rank) DTF score for registering property (0–100) Solution Time (hours per year) Postfiling index (0–100) DTF score for resolving insolvency (rank) Time (days) Postfiling index (0–100) Postfiling index (0–100) Documentary compliance (US\$) No PRACTICE Extent of directoring index (0–10) Border compliance (hours) No PRACTICE Extent of directoring index (0–10) Border compliance (hours) No PRACTICE Extent of directoring index (0–10) Border compliance (US\$) No PRACTICE Extent of directoring index (0–10) Border compliance (US\$) No PRACTICE Extent of directoring index (0–10) Border compliance (US\$) No PRACTICE Extent of directoring index (0–10) Border compliance (US\$) No PRACTICE Extent of directoring index (0–10) Border compliance (US\$) No PRACTICE Extent of d							
Protecting minority investors (rank) 187 DTF score for dealing with construction permits (0-100) 0.00 DTF score for protecting minority investors (0-100) 35.00 Time to import							
DTF score for dealing with construction permits (0–100) 0.00 Procedures (number) NO PRACTICE Time (days) NO PRACTICE Cost (% of warehouse value) NO PRACTICE Building quality control index (0–15) 0.0 Extent of disclosure index (0–10) 5 Cost to import Building quality control index (0–15) 0.0 Extent of director liability index (0–10) 5 Cost to import Extent of or shareholder rights index (0–10) 6 Documentary compliance (hours) NO PRACTICE Ease of shareholder rights index (0–10) 6 Documentary compliance (US\$) NO PRACTICE Extent of shareholder rights index (0–10) 3 Border compliance (hours) NO PRACTICE Extent of shareholder rights index (0–10) 6 Documentary compliance (US\$) NO PRACTICE Extent of ownership and control index (0–10) 3 Border compliance (US\$) NO PRACTICE Extent of shareholder rights index (0–10) 4 DTF score for getting electricity (rank) 141 PTF score for getting electricity (0–100) 54.33 Procedures (number) 5 5 DTF score for paying taxes (0–100) 56.82 Reliability of supply and transparency of tariffs index (0–8) 0 PTF score for registering property (rank) 178 Registering property (rank) 178 DTF score for registering property (0–100) 35.26 Procedures (number) 11 Time (days) 7 Registering property (nank) 178 DTF score for registering property (0–100) 35.26 Procedures (number) 11 Time (days) 7 Registering property (rank) 178 DTF score for registering property (0–100) 35.26 Procedures (number) 11 Time (days) 7 Registering property (nank) 178 DTF score for registering property (0–100) 35.26 Procedures (number) 11 Time (days) 7 Registering property (nank) 178 DTF score for registering property (0–100) 35.26 Procedures (number) 11 Time (days) 7 Registering property (nank) 178 Registering property	B P 24 (1)	407			465		
Procedures (number) NO PRACTICE Time (days) NO PRACTICE To the foliability index (0-10) Source for registering property (rank) 178 Porcedures (number) 178 Cost (% of property value) 9.1 Procedures (number) 178 Cost (% of property value) 9.1 Procedures (number) 178 Cost (% of property value) 9.1 Procedures (number) 180 PRACTICE Time (days) 9.1 Procedures (number) 19.1 Proced							NO PRACTICE
Cost (% of warehouse value) Building quality control index (0–15) Cost (wo for warehouse value) NO PRACTICE Extent of shareholder rights index (0–10) Extent of ownership and control index (0–10) Settent of ownership and control index (0–10) Extent of ownership and control index (0–10) Time (days) Cost (wo for income per capita) Registering property (rank) DTF score for registering property (rank) DTF score for registering property (namk) DTF score for registering property (namk) DTF score for registering property (0–100) South of the management of the state of the state of the state of the state of corporate transparency index (0–10) DTF score for paying taxes (0–100) DTF score for paying taxes (0–100) DTF score for paying taxes (0–100) South of income per capita) Registering property (rank) DTF score for registering property (rank) DTF score for registering property (namk) DTF score for registering property (0–100) South of the import Extent of shareholder rights index (0–10) A Border compliance (US\$) NO PRACTICE Extent of shareholder rights index (0–10) 4 Extent of shareholder rights index (0–10) 4 Extent of shareholder rights index (0–10) 4 Extent of orporate transparency index (0–10) 4 Extent of orporate transparency index (0–10) 4 Extent of corporate transparency index (0–10) 4 Extent of corporate transparency index (0–10) 5 Cost (% of laim) Cost (% of claim) Cost (% of claim) 22.6 Cost (% of claim) 22.6 Cost (% of claim) 22.6 Resolving insolvency (rank) DTF score for resolving insolvency (o–100) 0.00 Time (years) NO PRACTICE Cost (% of estate) NO PRACTICE NO PRACTICE NO PRACTICE Cost (% of property value) Paying taxes (nank) 121 DTF score for enforcing contracts (rank) DTF score for enforcing contracts (rank) DTF score for cenforcing contracts (rank) DTF score for enforcing contracts (rank) DTF score for for claim (umber) South of claim (umber) South of claim (umber) Time (days) Quality of judicial processes index (0–18) DTF score for							NO PRACTICE
Building quality control index (0–15) Getting electricity (rank) DTF score for getting electricity (0–100) Fine (days) Cost (% of income per capita) Registering property (rank) DTF score for registering property (rank) DTF score for registering property (nank) DTF score for registering property (nank) DTF score for registering property (0–100) St.33 Paying taxes (rank) DTF score for paying taxes (0–100) Paying taxes (rank) DTF score for paying taxes (0–100) Paying taxes (rank) DTF score for paying taxes (0–100) St.275 DTF score for paying taxes (0–100) St.275 DTF score for paying taxes (0–100) Time (hours per year) Total tax rate (% of profit) DTF score for registering property (nank) Postfiling index (0–100) Procedures (number) Time (days) Postfiling index (0–100) St.275 Registering property (0–100) St.275 Total tax rate (% of profit) Time (days) Postfiling index (0–100) Time (days) Postfiling index (0–100) Time (days) Postfiling index (0–100) Time (bars per year) Total tax rate (% of profit) Time (days) Postfiling index (0–100) Time (days) Postfiling index (0–100) Time (years) Cost (% of estate) NO PRACTICE Time (days) T							NO PRACTICE
Extent of ownership and control index (0-10) 3 Extent of corporate transparency index (0-10) 4 DTF score for getting electricity (0-100) 54.33 Procedures (number) 5 Time (days) 59 Cost (% of income per capita) 2,553.0 Registering property (rank) 178 DTF score for registering property (rank) 178 DTF score for registering property (rank) 178 DTF score for registering property (0-100) 35.26 Procedures (number) 178 Cost (% of property value) 9.1 Extent of ownership and control index (0-10) 4 Extent of ownership and control index (0-10) 4 Extent of ownership and control index (0-10) 4 Extent of ownership and control index (0-10) 4 Extent of ownership and control index (0-10) 4 Extent of ownership and control index (0-10) 4 Extent of ownership and control index (0-10) 4 Extent of ownership and control index (0-10) 4 Extent of ownership and control index (0-10) 4 Extent of ownership and control index (0-10) 4 Extent of ownership and control index (0-10) 4 Extent of ownership and control index (0-10) 4 Extent of ownership and control index (0-10) 4 Extent of ownership and control index (0-10) 5 Extent of oxnership and control index (0-10) 5 Extent of oxners							NO PRACTICE
DTF score for getting electricity (0-100) 54,33 Procedures (number) 5 Time (days) 59 Cost (% of income per capita) 2,553.0 Reliability of supply and transparency of tariffs index (0-8) 17 Registering property (rank) 17 Registering property (rank) 17 DTF score for paying taxes (rank) 147 DTF score for enforcing contracts (rank) 121 DTF				Extent of ownership and control index (0-10)	3		
Procedures (number) 5 Paying taxes (rank) 147 DTF score for enforcing contracts (0–100) 52.75 Time (days) 59 DTF score for paying taxes (0–100) 56.82 Time (days) 490 Cost (% of income per capita) 2,553.0 Payments (number per year) 30 Cost (% of claim) 22.6 Reliability of supply and transparency of tariffs index (0–8) 0 Time (hours per year) 216 Quality of judicial processes index (0–18) 2.5 Total tax rate (% of profit) 83.7 Registering property (rank) 178 Postfiling index (0–100) 96.79 Resolving insolvency (rank) 169 DTF score for registering property (0–100) 35.26 DTF score for registering property (0–100) 15.26 Time (days) Cost (% of property value) 9.1				Extent of corporate transparency index (0–10)	4	Enforcing contracts (rook)	121
Time (days) 59 DTF score for paying taxes (0–100) 56.82 Time (days) 490 Cost (% of income per capita) 2,553.0 Payments (number per year) 30 Cost (% of claim) 22.6 Reliability of supply and transparency of tariffs index (0–8) 0 Time (hours per year) 216 Quality of judicial processes index (0–18) 2.5 Total tax rate (% of profit) 83.7 Registering property (rank) 178 Postfiling index (0–100) 96.79 Resolving insolvency (rank) 169 DTF score for registering property (0–100) 35.26 Procedures (number) 11 Time (days) 78 Cost (% of property value) 9.1 Cost (% of property value) 9.1 Recovery rate (cents on the dollar) 0.00				Paying taxes (rank)	147		
Reliability of supply and transparency of tariffs index (0–8) 0 Time (hours per year) 216 Quality of judicial processes index (0–18) 2.5 Registering property (rank) 178 Postfiling index (0–100) 96.79 Resolving insolvency (rank) 169 DTF score for registering property (0–100) 35.26 Procedures (number) 11 Time (days) 78 Cost (% of property value) 9.1 Cost (% of property value) 9.1 Recovery rate (cents on the dollar) 2.5	Time (days)	59		DTF score for paying taxes (0–100)	56.82	Time (days)	490
Total tax rate (% of profit) Registering property (rank) DTF score for registering property (0–100) Procedures (number) Time (days) Cost (% of property value) Total tax rate (% of profit) Postfiling index (0–100) Time (years) Cost (% of property value) NO PRACTICE Recovery rate (cents on the dollar) 0.00							
Registering property (rank) 178 Postfiling index (0-100) 96.79 Resolving insolvency (rank) 169 DTF score for registering property (0-100) 35.26 DTF score for resolving insolvency (0-100) 0.00 Procedures (number) 11 Time (days) Time (years) NO PRACTICE Cost (% of property value) 9.1 Recovery rate (cents on the dollar) 0.0	neliability of supply and transparency of tariffs index (0–8)	0				Quality of Judicial processes index (0–18)	2.5
Procedures (number)11Time (years)NO PRACTICETime (days)78Cost (% of estate)NO PRACTICECost (% of property value)9.1Recovery rate (cents on the dollar)0.0							
Time (days) 78 Cost (% of estate) NO PRACTICE Cost (% of property value) 9.1 Recovery rate (cents on the dollar) 0.0	DTF score for registering property (0–100)						
Cost (% of property value) 9.1 Recovery rate (cents on the dollar) 0.0							
Quality of land administration index (0–30) 6.5 Strength of insolvency framework index (0–16) 0.0	Cost (% of property value)	9.1				Recovery rate (cents on the dollar)	0.0
	Quality of land administration index (0–30)	6.5				Strength of insolvency framework index (0–16)	0.0

ESTONIA		OECD high income	. ,	GNI per capita (US\$)	18,480
Ease of doing business rank (1–190)	12	Overall distance to frontier (DTF) score (0–100)	81.05	Population	1,311,998
Starting a business (rank)	14	Getting credit (rank)	32	Trading across borders (rank)	17
DTF score for starting a business (0–100)	95.13	DTF score for getting credit (0–100)	70.00	DTF score for trading across borders (0–100)	99.92
Procedures (number)	3	Strength of legal rights index (0–12)	7 7	Time to export	4
Time (days) Cost (% of income per capita)	3.5 1.2	Depth of credit information index (0–8) Credit bureau coverage (% of adults)	35.1	Documentary compliance (hours) Border compliance (hours)	1 2
Minimum capital (% of income per capita)	16.4	Credit registry coverage (% of adults)	0.0	Cost to export	2
				Documentary compliance (US\$)	0
Dealing with construction permits (rank)	9	Protecting minority investors (rank)	53	Border compliance (US\$)	0
DTF score for dealing with construction permits (0–100)	82.57	DTF score for protecting minority investors (0–100)	60.00	Time to import	
Procedures (number) Time (days)	10 102	Extent of disclosure index (0–10) Extent of director liability index (0–10)	8 3	Documentary compliance (hours) Border compliance (hours)	1 0
Cost (% of warehouse value)	0.2	Ease of shareholder suits index (0–10)	6	Cost to import	U
Building quality control index (0–15)	11.0	Extent of shareholder rights index (0–10)	9	Documentary compliance (US\$)	0
		Extent of ownership and control index (0-10)	4	Border compliance (US\$)	0
Getting electricity (rank)	38	Extent of corporate transparency index (0–10)	6		
DTF score for getting electricity (0–100)	83.20	Design Acres (mark)	2.1	Enforcing contracts (rank)	11
Procedures (number) Time (days)	5 91	Paying taxes (rank) DTF score for paying taxes (0–100)	88.04	DTF score for enforcing contracts (0–100) Time (days)	75.16 425
Cost (% of income per capita)	173.0	Payments (number per year)	8	Cost (% of claim)	21.9
Reliability of supply and transparency of tariffs index (0-8)	8	Time (hours per year)	84	Quality of judicial processes index (0-18)	13.5
		Total tax rate (% of profit)	48.7		
Registering property (rank)	6	Postfiling index (0–100)	98.55	Resolving insolvency (rank)	42
DTF score for registering property (0–100)	91.02			DTF score for resolving insolvency (0–100)	65.46
Procedures (number)	3			Time (years)	3.0
Time (days)	17.5 0.5			Cost (% of estate) Recovery rate (cents on the dollar)	9.0 40.3
Cost (% of property value) Quality of land administration index (0–30)	0.5 27.5			Strength of insolvency framework index (0–16)	40.3 14.0
	21.3			, , , , , , , , , , , , , , , , , , , ,	
ETHIOPIA Ease of doing business rank (1–190)	159	Sub-Saharan Africa Overall distance to frontier (DTF) score (0–100)	47.25	GNI per capita (US\$) Population	590 99,390,750
				•	
Starting a business (rank)	179	Getting credit (rank)	170	Trading across borders (rank)	167
DTF score for starting a business (0–100) Procedures (number)	55.96 14	DTF score for getting credit (0–100) Strength of legal rights index (0–12)	15.00 3	DTF score for trading across borders (0–100) Time to export	42.39
Time (days)	35	Depth of credit information index (0–8)	0	Documentary compliance (hours)	91
Cost (% of income per capita)	69.3	Credit bureau coverage (% of adults)	0.0	Border compliance (hours)	57
Minimum capital (% of income per capita)	121.5	Credit registry coverage (% of adults)	0.2	Cost to export	3,
				Documentary compliance (US\$)	175
Dealing with construction permits (rank)	176	Protecting minority investors (rank)	175	Border compliance (US\$)	144
DTF score for dealing with construction permits (0–100)	48.83	DTF score for protecting minority investors (0–100)	31.67	Time to import	200
Procedures (number)	12 130	Extent of disclosure index (0–10)	3 0	Documentary compliance (hours)	209 203
Time (days) Cost (% of warehouse value)	18.7	Extent of director liability index (0–10) Ease of shareholder suits index (0–10)	3	Border compliance (hours) Cost to import	203
Building quality control index (0–15)	7.0	Extent of shareholder rights index (0–10)	6	Documentary compliance (US\$)	750
3 1 2 7 2 2 2 2 2 2 2 2 2 2 2 2 2 2 2 2 2		Extent of ownership and control index (0-10)	3	Border compliance (US\$)	668
Getting electricity (rank)	127	Extent of corporate transparency index (0–10)	4		
DTF score for getting electricity (0–100)	58.64	D : (1)	0.0	Enforcing contracts (rank)	80
Procedures (number) Time (days)	4 95	Paying taxes (rank) DTF score for paying taxes (0–100)	90 72.06	DTF score for enforcing contracts (0–100) Time (days)	59.06 530
Cost (% of income per capita)	1,238.8	Payments (number per year)	30	Cost (% of claim)	15.2
Reliability of supply and transparency of tariffs index (0–8)	1,230.0	Time (hours per year)	306	Quality of judicial processes index (0–18)	5.0
,,,		Total tax rate (% of profit)	38.6	()	
Registering property (rank)	133	Postfiling index (0–100)	90.57	Resolving insolvency (rank)	120
DTF score for registering property (0–100)	51.30			DTF score for resolving insolvency (0–100)	37.60
Procedures (number)	7			Time (years)	3.0
Time (days)	52			Cost (% of estate)	14.5
Cost (% of property value) Quality of land administration index (0–30)	6.1 6.0			Recovery rate (cents on the dollar) Strength of insolvency framework index (0–16)	29.2 7.0
	0.0	Foot Asia 9 Posific			
Ease of doing business rank (1–190)	97	East Asia & Pacific Overall distance to frontier (DTF) score (0–100)	60.71	GNI per capita (US\$) Population	4,800 892,145
				·	
✓ Starting a business (rank) DTF score for starting a business (0–100)	159 73.13	X Getting credit (rank) DTF score for getting credit (0–100)	157 25.00	Trading across borders (rank) DTF score for trading across borders (0–100)	75 77.57
Procedures (number)	11	Strength of legal rights index (0–100)	25.00	Time to export	11.31
Time (days)	40	Depth of credit information index (0–8)	0	Documentary compliance (hours)	56
Cost (% of income per capita)	17.9	Credit bureau coverage (% of adults)	0.0	Border compliance (hours)	56
Minimum capital (% of income per capita)	0.0	Credit registry coverage (% of adults)	0.0	Cost to export	
				Documentary compliance (US\$)	76
B 15 14 1 1 1 1 1 1 1 1 1 1 1 1 1 1 1 1 1	101	✓ Protecting minority investors (rank)	106	Border compliance (US\$)	317
Dealing with construction permits (rank)				Time to import	2.4
DTF score for dealing with construction permits (0–100)	67.88	DTF score for protecting minority investors (0–100)	50.00		
DTF score for dealing with construction permits (0–100) Procedures (number)	67.88 15	DTF score for protecting minority investors (0–100) Extent of disclosure index (0–10)	2	Documentary compliance (hours)	34 42
DTF score for dealing with construction permits (0–100)	67.88	DTF score for protecting minority investors (0–100)			42 42
DTF score for dealing with construction permits (0–100) Procedures (number) Time (days)	67.88 15 141	DTF score for protecting minority investors (0–100) Extent of disclosure index (0–10) Extent of director liability index (0–10)	2 8	Documentary compliance (hours) Border compliance (hours)	
DTF score for dealing with construction permits (0–100) Procedures (number) Time (days) Cost (% of warehouse value) Building quality control index (0–15)	67.88 15 141 0.4 7.0	DTF score for protecting minority investors (0–100) Extent of disclosure index (0–10) Extent of director liability index (0–10) Ease of shareholder suits index (0–10) Extent of shareholder rights index (0–10) Extent of ownership and control index (0–10)	2 8 7 6 4	Documentary compliance (hours) Border compliance (hours) Cost to import	42
DTF score for dealing with construction permits (0–100) Procedures (number) Time (days) Cost (% of warehouse value) Building quality control index (0–15) Getting electricity (rank)	67.88 15 141 0.4 7.0	DTF score for protecting minority investors (0–100) Extent of disclosure index (0–10) Extent of director liability index (0–10) Ease of shareholder suits index (0–10) Extent of shareholder rights index (0–10)	2 8 7 6	Documentary compliance (hours) Border compliance (hours) Cost to import Documentary compliance (US\$) Border compliance (US\$)	58 320
DTF score for dealing with construction permits (0–100) Procedures (number) Time (days) Cost (% of warehouse value) Building quality control index (0–15) Getting electricity (rank) DTF score for getting electricity (0–100)	67.88 15 141 0.4 7.0 82 71.92	DTF score for protecting minority investors (0–100) Extent of disclosure index (0–10) Extent of director liability index (0–10) Ease of shareholder suits index (0–10) Extent of shareholder rights index (0–10) Extent of ownership and control index (0–10) Extent of corporate transparency index (0–10)	2 8 7 6 4 3	Documentary compliance (hours) Border compliance (hours) Cost to import Documentary compliance (US\$) Border compliance (US\$) Enforcing contracts (rank)	42 58 320 86
DTF score for dealing with construction permits (0–100) Procedures (number) Time (days) Cost (% of warehouse value) Building quality control index (0–15) Getting electricity (rank) DTF score for getting electricity (0–100) Procedures (number)	67.88 15 141 0.4 7.0 82 71.92 4	DTF score for protecting minority investors (0–100) Extent of disclosure index (0–10) Extent of director liability index (0–10) Ease of shareholder suits index (0–10) Extent of shareholder rights index (0–10) Extent of ownership and control index (0–10) Extent of corporate transparency index (0–10) Paying taxes (rank)	2 8 7 6 4 3	Documentary compliance (hours) Border compliance (hours) Cost to import Documentary compliance (US\$) Border compliance (US\$) Enforcing contracts (rank) DTF score for enforcing contracts (0–100)	42 58 320 86 58.44
DTF score for dealing with construction permits (0–100) Procedures (number) Time (days) Cost (% of warehouse value) Building quality control index (0–15) Getting electricity (rank) DTF score for getting electricity (0–100) Procedures (number) Time (days)	67.88 15 141 0.4 7.0 82 71.92 4 81	DTF score for protecting minority investors (0–100) Extent of disclosure index (0–10) Extent of director liability index (0–10) Ease of shareholder suits index (0–10) Extent of shareholder rights index (0–10) Extent of ownership and control index (0–10) Extent of corporate transparency index (0–10) Paying taxes (rank) DTF score for paying taxes (0–100)	2 8 7 6 4 3	Documentary compliance (hours) Border compliance (hours) Cost to import Documentary compliance (US\$) Border compliance (US\$) Enforcing contracts (rank) DTF score for enforcing contracts (0–100) Time (days)	42 58 320 86 58.44 397
DTF score for dealing with construction permits (0–100) Procedures (number) Time (days) Cost (% of warehouse value) Building quality control index (0–15) Getting electricity (rank) DTF score for getting electricity (0–100) Procedures (number)	67.88 15 141 0.4 7.0 82 71.92 4	DTF score for protecting minority investors (0–100) Extent of disclosure index (0–10) Extent of director liability index (0–10) Ease of shareholder suits index (0–10) Extent of shareholder rights index (0–10) Extent of ownership and control index (0–10) Extent of corporate transparency index (0–10) Paying taxes (rank)	2 8 7 6 4 3	Documentary compliance (hours) Border compliance (hours) Cost to import Documentary compliance (US\$) Border compliance (US\$) Enforcing contracts (rank) DTF score for enforcing contracts (0–100)	42 58 320 86 58.44
DTF score for dealing with construction permits (0–100) Procedures (number) Time (days) Cost (% of warehouse value) Building quality control index (0–15) Getting electricity (rank) DTF score for getting electricity (0–100) Procedures (number) Time (days) Cost (% of income per capita)	67.88 15 141 0.4 7.0 82 71.92 4 81 1,477.7	DTF score for protecting minority investors (0–100) Extent of disclosure index (0–10) Extent of director liability index (0–10) Ease of shareholder suits index (0–10) Extent of shareholder rights index (0–10) Extent of ownership and control index (0–10) Extent of corporate transparency index (0–10) Paying taxes (rank) DTF score for paying taxes (0–100) Payments (number per year)	2 8 7 6 4 3 110 67.55 38	Documentary compliance (hours) Border compliance (hours) Cost to import Documentary compliance (US\$) Border compliance (US\$) Enforcing contracts (rank) DTF score for enforcing contracts (0–100) Time (days) Cost (% of claim)	58 320 86 58.44 397 38.9 7.5
DTF score for dealing with construction permits (0–100) Procedures (number) Time (days) Cost (% of warehouse value) Building quality control index (0–15) Getting electricity (rank) DTF score for getting electricity (0–100) Procedures (number) Time (days) Cost (% of income per capita) Reliability of supply and transparency of tariffs index (0–8) Registering property (rank)	67.88 15 141 0.4 7.0 82 71.92 4 81 1,477.7 4	DTF score for protecting minority investors (0–100) Extent of disclosure index (0–10) Extent of director liability index (0–10) Ease of shareholder suits index (0–10) Extent of shareholder rights index (0–10) Extent of ownership and control index (0–10) Extent of corporate transparency index (0–10) Paying taxes (rank) DTF score for paying taxes (0–100) Payments (number per year) Time (hours per year)	2 8 7 6 4 3 110 67.55 38 247	Documentary compliance (hours) Border compliance (hours) Cost to import Documentary compliance (US\$) Border compliance (US\$) Enforcing contracts (rank) DTF score for enforcing contracts (0–100) Time (days) Cost (% of claim) Quality of judicial processes index (0–18) Resolving insolvency (rank)	58 320 86 58.44 397 38.9 7.5
DTF score for dealing with construction permits (0–100) Procedures (number) Time (days) Cost (% of warehouse value) Building quality control index (0–15) Getting electricity (rank) DTF score for getting electricity (0–100) Procedures (number) Time (days) Cost (% of income per capita) Reliability of supply and transparency of tariffs index (0–8) Registering property (rank) DTF score for registering property (0–100)	67.88 15 141 0.4 7.0 82 71.92 4 81 1,477.7 4	DTF score for protecting minority investors (0–100) Extent of disclosure index (0–10) Extent of director liability index (0–10) Ease of shareholder suits index (0–10) Extent of shareholder rights index (0–10) Extent of ownership and control index (0–10) Extent of corporate transparency index (0–10) Paying taxes (rank) DTF score for paying taxes (0–100) Payments (number per year) Time (hours per year) Total tax rate (% of profit)	2 8 7 6 4 3 110 67.55 38 247 33.1	Documentary compliance (hours) Border compliance (hours) Cost to import Documentary compliance (US\$) Border compliance (US\$) Enforcing contracts (rank) DTF score for enforcing contracts (0–100) Time (days) Cost (% of claim) Quality of judicial processes index (0–18) Resolving insolvency (rank) DTF score for resolving insolvency (0–100)	42 58 320 86 58.44 397 38.9 7.5
DTF score for dealing with construction permits (0–100) Procedures (number) Time (days) Cost (% of warehouse value) Building quality control index (0–15) Getting electricity (rank) DTF score for getting electricity (0–100) Procedures (number) Time (days) Cost (% of income per capita) Reliability of supply and transparency of tariffs index (0–8) Registering property (rank) DTF score for registering property (0–100) Procedures (number)	67.88 15 141 0.4 7.0 82 71.92 4 81 1,477.7 4	DTF score for protecting minority investors (0–100) Extent of disclosure index (0–10) Extent of director liability index (0–10) Ease of shareholder suits index (0–10) Extent of shareholder rights index (0–10) Extent of ownership and control index (0–10) Extent of corporate transparency index (0–10) Paying taxes (rank) DTF score for paying taxes (0–100) Payments (number per year) Time (hours per year) Total tax rate (% of profit)	2 8 7 6 4 3 110 67.55 38 247 33.1	Documentary compliance (hours) Border compliance (hours) Cost to import Documentary compliance (US\$) Border compliance (US\$) Enforcing contracts (rank) DTF score for enforcing contracts (0–100) Time (days) Cost (% of claim) Quality of judicial processes index (0–18) Resolving insolvency (rank) DTF score for resolving insolvency (0–100) Time (years)	42 58 320 86 58.44 397 38.9 7.5
DTF score for dealing with construction permits (0–100) Procedures (number) Time (days) Cost (% of warehouse value) Building quality control index (0–15) Getting electricity (rank) DTF score for getting electricity (0–100) Procedures (number) Time (days) Cost (% of income per capita) Reliability of supply and transparency of tariffs index (0–8) Registering property (rank) DTF score for registering property (0–100) Procedures (number) Time (days)	67.88 15 141 0.4 7.0 82 71.92 4 81 1,477.7 4	DTF score for protecting minority investors (0–100) Extent of disclosure index (0–10) Extent of director liability index (0–10) Ease of shareholder suits index (0–10) Extent of shareholder rights index (0–10) Extent of ownership and control index (0–10) Extent of corporate transparency index (0–10) Paying taxes (rank) DTF score for paying taxes (0–100) Payments (number per year) Time (hours per year) Total tax rate (% of profit)	2 8 7 6 4 3 110 67.55 38 247 33.1	Documentary compliance (hours) Border compliance (hours) Cost to import Documentary compliance (US\$) Border compliance (US\$) Enforcing contracts (rank) DTF score for enforcing contracts (0–100) Time (days) Cost (% of claim) Quality of judicial processes index (0–18) Resolving insolvency (rank) DTF score for resolving insolvency (0–100) Time (years) Cost (% of estate)	42 58 320 86 58.44 397 38.9 7.5 90 43.75 1.8
DTF score for dealing with construction permits (0–100) Procedures (number) Time (days) Cost (% of warehouse value) Building quality control index (0–15) Getting electricity (rank) DTF score for getting electricity (0–100) Procedures (number) Time (days) Cost (% of income per capita) Reliability of supply and transparency of tariffs index (0–8) Registering property (rank) DTF score for registering property (0–100) Procedures (number)	67.88 15 141 0.4 7.0 82 71.92 4 81 1,477.7 4	DTF score for protecting minority investors (0–100) Extent of disclosure index (0–10) Extent of director liability index (0–10) Ease of shareholder suits index (0–10) Extent of shareholder rights index (0–10) Extent of ownership and control index (0–10) Extent of corporate transparency index (0–10) Paying taxes (rank) DTF score for paying taxes (0–100) Payments (number per year) Time (hours per year) Total tax rate (% of profit)	2 8 7 6 4 3 110 67.55 38 247 33.1	Documentary compliance (hours) Border compliance (hours) Cost to import Documentary compliance (US\$) Border compliance (US\$) Enforcing contracts (rank) DTF score for enforcing contracts (0–100) Time (days) Cost (% of claim) Quality of judicial processes index (0–18) Resolving insolvency (rank) DTF score for resolving insolvency (0–100) Time (years)	42 58 320 86 58.44 397 7.5 90 43.75 1.8

✗ Change making it more difficult to do business

FINI AND		OFCD high income		CNI nov conito (LICE)	46.260
FINLAND Ease of doing business rank (1–190)	13	OFCD high income Overall distance to frontier (DTF) score (0–100)	80.84	GNI per capita (US\$) Population	46,360 5,482,013
Starting a business (rank)	28	Getting credit (rank)	44	Trading across borders (rank)	33
DTF score for starting a business (0–100)	93.13	DTF score for getting credit (0–100)	65.00	DTF score for trading across borders (0–100)	92.44
Procedures (number) Time (days)	3 14	Strength of legal rights index (0–12) Depth of credit information index (0–8)	7 6	Time to export Documentary compliance (hours)	2
Cost (% of income per capita)	1.0	Credit bureau coverage (% of adults)	20.7	Border compliance (hours)	36
Minimum capital (% of income per capita)	6.6	Credit registry coverage (% of adults)	0.0	Cost to export	
D - I'm iah	40	P	70	Documentary compliance (US\$)	70
Dealing with construction permits (rank) DTF score for dealing with construction permits (0–10)	40 00) 75.72	Protecting minority investors (rank) DTF score for protecting minority investors (0–100)	70 56.67	Border compliance (US\$) Time to import	213
Procedures (number)	17	Extent of disclosure index (0–10)	6	Documentary compliance (hours)	1
Time (days)	65	Extent of director liability index (0-10)	4	Border compliance (hours)	2
Cost (% of warehouse value) Building quality control index (0–15)	0.9 10.0	Ease of shareholder suits index (0–10) Extent of shareholder rights index (0–10)	8 7	Cost to import	0
Building quality control index (0–15)	10.0	Extent of shareholder rights index (0–10) Extent of ownership and control index (0–10)	3	Documentary compliance (US\$) Border compliance (US\$)	0
Getting electricity (rank)	18	Extent of corporate transparency index (0–10)	6		_
DTF score for getting electricity (0–100)	88.97			Enforcing contracts (rank)	30
Procedures (number) Time (days)	5 42	Paying taxes (rank) DTF score for paying taxes (0–100)	90.23	DTF score for enforcing contracts (0–100) Time (days)	69.40 375
Cost (% of income per capita)	28.0	Payments (number per year)	8	Cost (% of claim)	16.2
Reliability of supply and transparency of tariffs index (0		Time (hours per year)	93	Quality of judicial processes index (0–18)	8.5
5 (1)		Total tax rate (% of profit)	38.1		
Registering property (rank)	20	Postfiling index (0–100)	93.09	Resolving insolvency (rank)	1
DTF score for registering property (0–100) Procedures (number)	82.94 3			DTF score for resolving insolvency (0–100)	93.89
Time (days)	32			Time (years) Cost (% of estate)	0.9 3.5
Cost (% of property value)	4.0			Recovery rate (cents on the dollar)	90.3
Quality of land administration index (0-30)	27.0			Strength of insolvency framework index (0-16)	14.5
FRANCE		OECD high income		GNI per capita (US\$)	40,580
Ease of doing business rank (1–190)	29	Overall distance to frontier (DTF) score (0–100)	76.27	Population	66,808,385
Starting a business (rank)	27	Getting credit (rank)	82	Trading across borders (rank)	1
DTF score for starting a business (0–100)	93.27	DTF score for getting credit (0–100)	50.00	DTF score for trading across borders (0–100)	100.00
Procedures (number)	5	Strength of legal rights index (0–12)	4	Time to export	
Time (days)	3.5	Depth of credit information index (0–8)	6	Documentary compliance (hours)	1
Cost (% of income per capita) Minimum capital (% of income per capita)	0.7 0.0	Credit bureau coverage (% of adults) Credit registry coverage (% of adults)	0.0 46.7	Border compliance (hours) Cost to export	0
William capital (70 of income per capita)	0.0	credit registry coverage (70 or addres)	40.7	Documentary compliance (US\$)	0
✓ Dealing with construction permits (rank)	20	Protecting minority investors (rank)	32	Border compliance (US\$)	0
DTF score for dealing with construction permits (0–10		DTF score for protecting minority investors (0–100)	65.00	Time to import	
Procedures (number)	9 183	Extent of disclosure index (0–10) Extent of director liability index (0–10)	8	Documentary compliance (hours) Border compliance (hours)	1
Time (days) Cost (% of warehouse value)	3.0	Ease of shareholder suits index (0–10)	3 6	Cost to import	U
Building quality control index (0–15)	14.0	Extent of shareholder rights index (0–10)	6	Documentary compliance (US\$)	0
		Extent of ownership and control index (0-10)	8	Border compliance (US\$)	0
Getting electricity (rank)	25	Extent of corporate transparency index (0–10)	8	5.5.1.1.1.1.1.1.1.1.1.1.1.1.1.1.1.1.1.1	40
DTF score for getting electricity (0–100) Procedures (number)	85.78 5	Paying taxes (rank)	63	Enforcing contracts (rank) DTF score for enforcing contracts (0–100)	73.04
Time (days)	71	DTF score for paying taxes (0–100)	78.72	Time (days)	395
Cost (% of income per capita)	40.8	Payments (number per year)	8	Cost (% of claim)	17.4
Reliability of supply and transparency of tariffs index (0)–8) 8	Time (hours per year)	139	Quality of judicial processes index (0–18)	11.0
Pogistoring property (rapk)	100	Total tax rate (% of profit) Postfiling index (0–100)	62.8	Resolving insolvency (rank)	2.4
Registering property (rank) DTF score for registering property (0–100)	61.09	Postilling lindex (0—100)	92.42	DTF score for resolving insolvency (0–100)	76.62
Procedures (number)	8			Time (years)	1.9
Time (days)	64			Cost (% of estate)	9.0
Cost (% of property value)	7.3			Recovery rate (cents on the dollar)	78.5
Quality of land administration index (0–30)	24.5			Strength of insolvency framework index (0–16)	11.0
GABON	164	Sub-Saharan Africa Overall distance to frontier (DTF) score (0–100)		GNI per capita (US\$)	9,210
Ease of doing business rank (1–190)	164	Overall distance to trontier (DTF) score (U=100)			
		overall distance to nontier (511) score (6 100)	45.88	Population	1,725,292
Starting a business (rank)	152	Getting credit (rank)	118	Trading across borders (rank)	1,725,292 166
DTF score for starting a business (0–100)	152 76.28	Getting credit (rank) DTF score for getting credit (0–100)	118 40.00	Trading across borders (rank) DTF score for trading across borders (0–100)	1,725,292
DTF score for starting a business (0–100) Procedures (number)	152 76.28 7	Getting credit (rank) DTF score for getting credit (0–100) Strength of legal rights index (0–12)	118 40.00 6	Trading across borders (rank) DTF score for trading across borders (0–100) Time to export	1,725,292 166 43.94
DTF score for starting a business (0–100) Procedures (number) Time (days)	152 76.28 7 50	Getting credit (rank) DTF score for getting credit (0–100) Strength of legal rights index (0–12) Depth of credit information index (0–8)	118 40.00 6 2	Trading across borders (rank) DTF score for trading across borders (0–100) Time to export Documentary compliance (hours)	1,725,292 166 43.94 60
DTF score for starting a business (0–100) Procedures (number)	152 76.28 7	Getting credit (rank) DTF score for getting credit (0–100) Strength of legal rights index (0–12)	118 40.00 6	Trading across borders (rank) DTF score for trading across borders (0–100) Time to export	1,725,292 166 43.94
DTF score for starting a business (0–100) Procedures (number) Time (days) Cost (% of income per capita) Minimum capital (% of income per capita)	76.28 7 50 14.3 10.8	Getting credit (rank) DTF score for getting credit (0–100) Strength of legal rights index (0–12) Depth of credit information index (0–8) Credit bureau coverage (% of adults) Credit registry coverage (% of adults)	118 40.00 6 2 0.0 50.8	Trading across borders (rank) DTF score for trading across borders (0–100) Time to export Documentary compliance (hours) Border compliance (hours) Cost to export Documentary compliance (US\$)	1,725,292 166 43.94 60 96 200
DTF score for starting a business (0–100) Procedures (number) Time (days) Cost (% of income per capita) Minimum capital (% of income per capita) Dealing with construction permits (rank)	152 76.28 7 50 14.3 10.8	Getting credit (rank) DTF score for getting credit (0–100) Strength of legal rights index (0–12) Depth of credit information index (0–8) Credit bureau coverage (% of adults) Credit registry coverage (% of adults)	118 40.00 6 2 0.0 50.8	Trading across borders (rank) DTF score for trading across borders (0–100) Time to export Documentary compliance (hours) Border compliance (hours) Cost to export Documentary compliance (US\$) Border compliance (US\$)	1,725,292 166 43.94 60 96
DTF score for starting a business (0–100) Procedures (number) Time (days) Cost (% of income per capita) Minimum capital (% of income per capita) Dealing with construction permits (rank) DTF score for dealing with construction permits (0–10)	152 76.28 7 50 14.3 10.8 167 00) 53.33	Getting credit (rank) DTF score for getting credit (0–100) Strength of legal rights index (0–12) Depth of credit information index (0–8) Credit bureau coverage (% of adults) Credit registry coverage (% of adults) Protecting minority investors (rank) DTF score for protecting minority investors (0–100)	118 40.00 6 2 0.0 50.8 158 38.33	Trading across borders (rank) DTF score for trading across borders (0–100) Time to export Documentary compliance (hours) Border compliance (hours) Cost to export Documentary compliance (US\$) Border compliance (US\$) Time to import	1,725,292 166 43.94 60 96 200 1,633
DTF score for starting a business (0–100) Procedures (number) Time (days) Cost (% of income per capita) Minimum capital (% of income per capita) Dealing with construction permits (rank)	152 76.28 7 50 14.3 10.8	Getting credit (rank) DTF score for getting credit (0–100) Strength of legal rights index (0–12) Depth of credit information index (0–8) Credit bureau coverage (% of adults) Credit registry coverage (% of adults)	118 40.00 6 2 0.0 50.8	Trading across borders (rank) DTF score for trading across borders (0–100) Time to export Documentary compliance (hours) Border compliance (hours) Cost to export Documentary compliance (US\$) Border compliance (US\$) Time to import Documentary compliance (hours)	1,725,292 166 43.94 60 96 200
DTF score for starting a business (0–100) Procedures (number) Time (days) Cost (% of income per capita) Minimum capital (% of income per capita) Dealing with construction permits (rank) DTF score for dealing with construction permits (0–10 Procedures (number) Time (days) Cost (% of warehouse value)	152 76.28 7 50 14.3 10.8 167 00) 53.33 12 329 0.9	Getting credit (rank) DTF score for getting credit (0–100) Strength of legal rights index (0–12) Depth of credit information index (0–8) Credit bureau coverage (% of adults) Credit registry coverage (% of adults) Protecting minority investors (rank) DTF score for protecting minority investors (0–100) Extent of disclosure index (0–10) Extent of director liability index (0–10) Ease of shareholder suits index (0–10)	118 40.00 6 2 0.0 50.8 158 38.33 7 1 4	Trading across borders (rank) DTF score for trading across borders (0–100) Time to export Documentary compliance (hours) Border compliance (hours) Cost to export Documentary compliance (US\$) Border compliance (US\$) Time to import Documentary compliance (hours) Border compliance (hours) Cost to import	1,725,292 166 43.94 60 96 200 1,633 120 84
DTF score for starting a business (0–100) Procedures (number) Time (days) Cost (% of income per capita) Minimum capital (% of income per capita) Dealing with construction permits (rank) DTF score for dealing with construction permits (0–10) Procedures (number) Time (days)	152 76.28 7 50 14.3 10.8 167 00) 53.33 12 329	Getting credit (rank) DIF score for getting credit (0–100) Strength of legal rights index (0–12) Depth of credit information index (0–8) Credit bureau coverage (% of adults) Credit registry coverage (% of adults) Protecting minority investors (rank) DIF score for protecting minority investors (0–100) Extent of disclosure index (0–10) Extent of director liability index (0–10) Ease of shareholder suits index (0–10) Extent of shareholder rights index (0–10)	118 40.00 6 2 0.0 50.8 158 38.33 7 1 4 5	Trading across borders (rank) DTF score for trading across borders (0–100) Time to export Documentary compliance (hours) Border compliance (hours) Cost to export Documentary compliance (US\$) Border compliance (US\$) Time to import Documentary compliance (hours) Border compliance (hours) Cost to import Documentary compliance (hours) Cost to import Documentary compliance (US\$)	1,725,292 166 43.94 60 96 200 1,633 120 84 170
DTF score for starting a business (0–100) Procedures (number) Time (days) Cost (% of income per capita) Minimum capital (% of income per capita) Dealing with construction permits (rank) DTF score for dealing with construction permits (0–10 Procedures (number) Time (days) Cost (% of warehouse value) Building quality control index (0–15)	152 76.28 7 50 14.3 10.8 167 00) 53.33 12 329 0.9 5.0	Getting credit (rank) DTF score for getting credit (0–100) Strength of legal rights index (0–12) Depth of credit information index (0–8) Credit bureau coverage (% of adults) Credit registry coverage (% of adults) Protecting minority investors (rank) DTF score for protecting minority investors (0–100) Extent of disclosure index (0–10) Extent of director liability index (0–10) Extent of shareholder suits index (0–10) Extent of shareholder rights index (0–10) Extent of ownership and control index (0–10)	118 40.00 6 2 0.0 50.8 158 38.33 7 1 4 5 4	Trading across borders (rank) DTF score for trading across borders (0–100) Time to export Documentary compliance (hours) Border compliance (hours) Cost to export Documentary compliance (US\$) Border compliance (US\$) Time to import Documentary compliance (hours) Border compliance (hours) Cost to import	1,725,292 166 43.94 60 96 200 1,633 120 84
DTF score for starting a business (0–100) Procedures (number) Time (days) Cost (% of income per capita) Minimum capital (% of income per capita) Dealing with construction permits (rank) DTF score for dealing with construction permits (0–10 Procedures (number) Time (days) Cost (% of warehouse value)	152 76.28 7 50 14.3 10.8 167 00) 53.33 12 329 0.9	Getting credit (rank) DIF score for getting credit (0–100) Strength of legal rights index (0–12) Depth of credit information index (0–8) Credit bureau coverage (% of adults) Credit registry coverage (% of adults) Protecting minority investors (rank) DIF score for protecting minority investors (0–100) Extent of disclosure index (0–10) Extent of director liability index (0–10) Ease of shareholder suits index (0–10) Extent of shareholder rights index (0–10)	118 40.00 6 2 0.0 50.8 158 38.33 7 1 4 5	Trading across borders (rank) DTF score for trading across borders (0–100) Time to export Documentary compliance (hours) Border compliance (hours) Cost to export Documentary compliance (US\$) Border compliance (US\$) Time to import Documentary compliance (hours) Border compliance (hours) Cost to import Documentary compliance (hours) Cost to import Documentary compliance (US\$)	1,725,292 166 43.94 60 96 200 1,633 120 84 170
DTF score for starting a business (0–100) Procedures (number) Time (days) Cost (% of income per capita) Minimum capital (% of income per capita) Dealing with construction permits (rank) DTF score for dealing with construction permits (0–10) Procedures (number) Time (days) Cost (% of warehouse value) Building quality control index (0–15) Getting electricity (rank) DTF score for getting electricity (0–100) Procedures (number)	152 76.28 7 50 14.3 10.8 167 00) 53.33 12 329 0.9 5.0 158 47.05 7	Getting credit (rank) DTF score for getting credit (0–100) Strength of legal rights index (0–12) Depth of credit information index (0–8) Credit bureau coverage (% of adults) Credit registry coverage (% of adults) Protecting minority investors (rank) DTF score for protecting minority investors (0–100) Extent of disclosure index (0–10) Extent of director liability index (0–10) Extent of shareholder suits index (0–10) Extent of ownership and control index (0–10) Extent of corporate transparency index (0–10) Paying taxes (rank)	118 40.00 6 2 0.0 50.8 158 38.33 7 1 4 5 4 2	Trading across borders (rank) DTF score for trading across borders (0–100) Time to export Documentary compliance (hours) Border compliance (hours) Cost to export Documentary compliance (US\$) Border compliance (US\$) Time to import Documentary compliance (hours) Border compliance (hours) Cost to import Documentary compliance (tous) Border compliance (tous) Enforcing contracts (rank) DTF score for enforcing contracts (0–100)	1,725,292 166 43.94 60 96 200 1,633 120 84 170 1,320 177 32.84
DTF score for starting a business (0–100) Procedures (number) Time (days) Cost (% of income per capita) Minimum capital (% of income per capita) Dealing with construction permits (rank) DTF score for dealing with construction permits (0–10 Procedures (number) Time (days) Cost (% of warehouse value) Building quality control index (0–15) Getting electricity (rank) DTF score for getting electricity (0–100) Procedures (number) Time (days)	152 76.28 7 50 14.3 10.8 167 00) 53.33 12 329 0.9 5.0 158 47.05 7 148	Getting credit (rank) DTF score for getting credit (0–100) Strength of legal rights index (0–12) Depth of credit information index (0–8) Credit bureau coverage (% of adults) Credit registry coverage (% of adults) Protecting minority investors (rank) DTF score for protecting minority investors (0–100) Extent of disclosure index (0–10) Extent of director liability index (0–10) Extent of shareholder suits index (0–10) Extent of shareholder rights index (0–10) Extent of comership and control index (0–10) Extent of corporate transparency index (0–10) Paying taxes (rank) DTF score for paying taxes (0–100)	118 40.00 6 2 0.0 50.8 158 38.33 7 1 4 5 4 2	Trading across borders (rank) DTF score for trading across borders (0–100) Time to export Documentary compliance (hours) Border compliance (hours) Cost to export Documentary compliance (US\$) Border compliance (US\$) Time to import Documentary compliance (hours) Border compliance (hours) Cost to import Documentary compliance (US\$) Border compliance (US\$) Border compliance (US\$) Border compliance (US\$) Border compliance (US\$)	1,725,292 166 43.94 60 96 200 1,633 120 84 170 1,320 177 32.84 1,160
DTF score for starting a business (0–100) Procedures (number) Time (days) Cost (% of income per capita) Minimum capital (% of income per capita) Dealing with construction permits (rank) DTF score for dealing with construction permits (0–10) Procedures (number) Time (days) Cost (% of warehouse value) Building quality control index (0–15) Getting electricity (rank) DTF score for getting electricity (0–100) Procedures (number) Time (days) Cost (% of income per capita)	152 76.28 7 50 14.3 10.8 167 00) 53.33 12 329 0.9 5.0 158 47.05 7 148 1,101.7	Getting credit (rank) DTF score for getting credit (0–100) Strength of legal rights index (0–12) Depth of credit information index (0–8) Credit bureau coverage (% of adults) Credit registry coverage (% of adults) Protecting minority investors (rank) DTF score for protecting minority investors (0–100) Extent of disclosure index (0–10) Extent of director liability index (0–10) Exent of shareholder suits index (0–10) Extent of shareholder rights index (0–10) Extent of ownership and control index (0–10) Extent of corporate transparency index (0–10) Paying taxes (rank) DTF score for paying taxes (0–100) Payments (number per year)	118 40.00 6 2 0.0 50.8 158 38.33 7 1 4 5 4 2	Trading across borders (rank) DTF score for trading across borders (0–100) Time to export Documentary compliance (hours) Border compliance (hours) Cost to export Documentary compliance (US\$) Border compliance (US\$) Time to import Documentary compliance (hours) Border compliance (hours) Cost to import Documentary compliance (US\$) Border compliance (US\$) Border compliance (US\$) Total contracts (rank) DTF score for enforcing contracts (0–100) Time (days) Cost (% of claim)	1,725,292 166 43.94 60 96 200 1,633 120 84 170 1,320 177 32.84 1,160 34.3
DTF score for starting a business (0–100) Procedures (number) Time (days) Cost (% of income per capita) Minimum capital (% of income per capita) Dealing with construction permits (rank) DTF score for dealing with construction permits (0–10 Procedures (number) Time (days) Cost (% of warehouse value) Building quality control index (0–15) Getting electricity (rank) DTF score for getting electricity (0–100) Procedures (number) Time (days)	152 76.28 7 50 14.3 10.8 167 00) 53.33 12 329 0.9 5.0 158 47.05 7 148 1,101.7	Getting credit (rank) DIF score for getting credit (0–100) Strength of legal rights index (0–12) Depth of credit information index (0–8) Credit bureau coverage (% of adults) Credit registry coverage (% of adults) Protecting minority investors (rank) DIF score for protecting minority investors (0–100) Extent of disclosure index (0–10) Extent of director liability index (0–10) Extent of shareholder suits index (0–10) Extent of ownership and control index (0–10) Extent of corporate transparency index (0–10) Paying taxes (rank) DIF score for paying taxes (0–100) Payments (number per year) Time (hours per year)	118 40.00 6 2 0.0 50.8 158 38.33 7 1 4 5 4 2 161 53.00 26 488	Trading across borders (rank) DTF score for trading across borders (0–100) Time to export Documentary compliance (hours) Border compliance (hours) Cost to export Documentary compliance (US\$) Border compliance (US\$) Time to import Documentary compliance (hours) Border compliance (hours) Cost to import Documentary compliance (US\$) Border compliance (US\$) Border compliance (US\$) Border compliance (US\$) Border compliance (US\$)	1,725,292 166 43.94 60 96 200 1,633 120 84 170 1,320 177 32.84 1,160
DTF score for starting a business (0–100) Procedures (number) Time (days) Cost (% of income per capita) Minimum capital (% of income per capita) Dealing with construction permits (rank) DTF score for dealing with construction permits (0–10) Procedures (number) Time (days) Cost (% of warehouse value) Building quality control index (0–15) Getting electricity (rank) DTF score for getting electricity (0–100) Procedures (number) Time (days) Cost (% of income per capita)	152 76.28 7 50 14.3 10.8 167 00) 53.33 12 329 0.9 5.0 158 47.05 7 148 1,101.7	Getting credit (rank) DTF score for getting credit (0–100) Strength of legal rights index (0–12) Depth of credit information index (0–8) Credit bureau coverage (% of adults) Credit registry coverage (% of adults) Protecting minority investors (rank) DTF score for protecting minority investors (0–100) Extent of disclosure index (0–10) Extent of director liability index (0–10) Exent of shareholder suits index (0–10) Extent of shareholder rights index (0–10) Extent of ownership and control index (0–10) Extent of corporate transparency index (0–10) Paying taxes (rank) DTF score for paying taxes (0–100) Payments (number per year)	118 40.00 6 2 0.0 50.8 158 38.33 7 1 4 5 4 2 161 53.00 26 488 45.2	Trading across borders (rank) DTF score for trading across borders (0–100) Time to export Documentary compliance (hours) Border compliance (hours) Cost to export Documentary compliance (US\$) Border compliance (US\$) Time to import Documentary compliance (hours) Border compliance (hours) Cost to import Documentary compliance (US\$) Border compliance (US\$) Border compliance (US\$) Total contracts (rank) DTF score for enforcing contracts (0–100) Time (days) Cost (% of claim)	1,725,292 166 43.94 60 96 200 1,633 120 84 170 1,320 177 32.84 1,160 34.3
DTF score for starting a business (0–100) Procedures (number) Time (days) Cost (% of income per capita) Minimum capital (% of income per capita) Dealing with construction permits (rank) DTF score for dealing with construction permits (0–10 Procedures (number) Time (days) Cost (% of warehouse value) Building quality control index (0–15) Getting electricity (rank) DTF score for getting electricity (0–100) Procedures (number) Time (days) Cost (% of income per capita) Reliability of supply and transparency of tariffs index (0 Registering property (rank) DTF score for registering property (0–100)	152 76.28 7 50 14.3 10.8 10.8 10.9 53.33 12 329 0.9 5.0 158 47.05 7 148 1,101.7 1-8) 2	Getting credit (rank) DTF score for getting credit (0–100) Strength of legal rights index (0–12) Depth of credit information index (0–8) Credit bureau coverage (% of adults) Credit registry coverage (% of adults) Protecting minority investors (rank) DTF score for protecting minority investors (0–100) Extent of disclosure index (0–10) Extent of director liability index (0–10) Extent of shareholder suits index (0–10) Extent of shareholder rights index (0–10) Extent of ownership and control index (0–10) Extent of corporate transparency index (0–10) Paying taxes (rank) DTF score for paying taxes (0–100) Payments (number per year) Time (hours per year) Total tax rate (% of profit)	118 40.00 6 2 0.0 50.8 158 38.33 7 1 4 5 4 2 161 53.00 26 488 45.2	Trading across borders (rank) DTF score for trading across borders (0–100) Time to export Documentary compliance (hours) Border compliance (hours) Cost to export Documentary compliance (US\$) Border compliance (US\$) Time to import Documentary compliance (hours) Cost to import Documentary compliance (hours) Cost to import Documentary compliance (US\$) Border compliance (US\$) Border compliance (US\$) Enforcing contracts (rank) DTF score for enforcing contracts (0–100) Time (days) Cost (% of claim) Quality of judicial processes index (0–18) ** Resolving insolvency (rank) DTF score for resolving insolvency (0–100)	1,725,292 166 43.94 60 96 200 1,633 120 84 170 1,320 177 32.84 1,160 34.3 4.0 123 36.18
DTF score for starting a business (0–100) Procedures (number) Time (days) Cost (% of income per capita) Minimum capital (% of income per capita) Dealing with construction permits (rank) DTF score for dealing with construction permits (0–16) Procedures (number) Time (days) Cost (% of warehouse value) Building quality control index (0–15) Getting electricity (rank) DTF score for getting electricity (0–100) Procedures (number) Time (days) Cost (% of income per capita) Reliability of supply and transparency of tariffs index (0 Registering property (rank) DTF score for registering property (0–100) Procedures (number)	152 76.28 7 50 14.3 10.8 167 00) 53.33 12 329 0.9 5.0 158 47.05 7 148 1,101.7 1-8) 2	Getting credit (rank) DTF score for getting credit (0–100) Strength of legal rights index (0–12) Depth of credit information index (0–8) Credit bureau coverage (% of adults) Credit registry coverage (% of adults) Protecting minority investors (rank) DTF score for protecting minority investors (0–100) Extent of disclosure index (0–10) Extent of director liability index (0–10) Extent of shareholder suits index (0–10) Extent of shareholder rights index (0–10) Extent of ownership and control index (0–10) Extent of corporate transparency index (0–10) Paying taxes (rank) DTF score for paying taxes (0–100) Payments (number per year) Time (hours per year) Total tax rate (% of profit)	118 40.00 6 2 0.0 50.8 158 38.33 7 1 4 5 4 2 161 53.00 26 488 45.2	Trading across borders (rank) DTF score for trading across borders (0–100) Time to export Documentary compliance (hours) Border compliance (hours) Cost to export Documentary compliance (US\$) Border compliance (US\$) Time to import Documentary compliance (hours) Border compliance (hours) Cost to import Documentary compliance (US\$) Border compliance (US\$) Border compliance (US\$) Border compliance (US\$) Enforcing contracts (rank) DTF score for enforcing contracts (0–100) Time (days) Cost (% of claim) Quality of judicial processes index (0–18) Resolving insolvency (rank) DTF score for resolving insolvency (0–100) Time (years)	1,725,292 166 43.94 60 96 200 1,633 120 84 170 1,320 177 32.84 1,160 34.3 4.0 123 36.18 5.0
DTF score for starting a business (0–100) Procedures (number) Time (days) Cost (% of income per capita) Minimum capital (% of income per capita) Dealing with construction permits (rank) DTF score for dealing with construction permits (0–10) Procedures (number) Time (days) Cost (% of warehouse value) Building quality control index (0–15) Getting electricity (rank) DTF score for getting electricity (0–100) Procedures (number) Time (days) Cost (% of income per capita) Reliability of supply and transparency of tariffs index (0 Registering property (rank) DTF score for registering property (0–100) Procedures (number) Time (days)	152 76.28 7 50 14.3 10.8 167 00) 53.33 12 329 0.9 5.0 158 47.05 7 148 1,101.7)-8) 2	Getting credit (rank) DTF score for getting credit (0–100) Strength of legal rights index (0–12) Depth of credit information index (0–8) Credit bureau coverage (% of adults) Credit registry coverage (% of adults) Protecting minority investors (rank) DTF score for protecting minority investors (0–100) Extent of disclosure index (0–10) Extent of director liability index (0–10) Extent of shareholder suits index (0–10) Extent of shareholder rights index (0–10) Extent of ownership and control index (0–10) Extent of corporate transparency index (0–10) Paying taxes (rank) DTF score for paying taxes (0–100) Payments (number per year) Time (hours per year) Total tax rate (% of profit)	118 40.00 6 2 0.0 50.8 158 38.33 7 1 4 5 4 2 161 53.00 26 488 45.2	Trading across borders (rank) DTF score for trading across borders (0–100) Time to export Documentary compliance (hours) Border compliance (hours) Cost to export Documentary compliance (US\$) Border compliance (US\$) Time to import Documentary compliance (hours) Cost to import Documentary compliance (US\$) Border compliance (bours) Cost to import Documentary compliance (US\$) Border compliance (US\$) Enforcing contracts (rank) DTF score for enforcing contracts (0–100) Time (days) Cost (% of claim) Quality of judicial processes index (0–18) ** Resolving insolvency (rank) DTF score for resolving insolvency (0–100) Time (years) Cost (% of estate)	1,725,292 166 43.94 60 96 200 1,633 120 84 170 1,320 177 32.84 1,160 34.3 4.0 123 36.18 5.0 14.5
DTF score for starting a business (0–100) Procedures (number) Time (days) Cost (% of income per capita) Minimum capital (% of income per capita) Dealing with construction permits (rank) DTF score for dealing with construction permits (0–16) Procedures (number) Time (days) Cost (% of warehouse value) Building quality control index (0–15) Getting electricity (rank) DTF score for getting electricity (0–100) Procedures (number) Time (days) Cost (% of income per capita) Reliability of supply and transparency of tariffs index (0 Registering property (rank) DTF score for registering property (0–100) Procedures (number)	152 76.28 7 50 14.3 10.8 167 00) 53.33 12 329 0.9 5.0 158 47.05 7 148 1,101.7 1-8) 2	Getting credit (rank) DTF score for getting credit (0–100) Strength of legal rights index (0–12) Depth of credit information index (0–8) Credit bureau coverage (% of adults) Credit registry coverage (% of adults) Protecting minority investors (rank) DTF score for protecting minority investors (0–100) Extent of disclosure index (0–10) Extent of director liability index (0–10) Extent of shareholder suits index (0–10) Extent of shareholder rights index (0–10) Extent of ownership and control index (0–10) Extent of corporate transparency index (0–10) Paying taxes (rank) DTF score for paying taxes (0–100) Payments (number per year) Time (hours per year) Total tax rate (% of profit)	118 40.00 6 2 0.0 50.8 158 38.33 7 1 4 5 4 2 161 53.00 26 488 45.2	Trading across borders (rank) DTF score for trading across borders (0–100) Time to export Documentary compliance (hours) Border compliance (hours) Cost to export Documentary compliance (US\$) Border compliance (US\$) Time to import Documentary compliance (hours) Border compliance (hours) Cost to import Documentary compliance (US\$) Border compliance (US\$) Border compliance (US\$) Border compliance (US\$) Enforcing contracts (rank) DTF score for enforcing contracts (0–100) Time (days) Cost (% of claim) Quality of judicial processes index (0–18) Resolving insolvency (rank) DTF score for resolving insolvency (0–100) Time (years)	1,725,292 166 43.94 60 96 200 1,633 120 84 170 1,320 177 32.84 1,160 34.3 4.0 123 36.18 5.0

	CANADIA TUE				n making it ea	sier to do business	
	GAMBIA, THE Ease of doing business rank (1–190)	145		Sub-Saharan Africa Overall distance to frontier (DTF) score (0–100)	51.70	GNI per capita (US\$) Population	485 1,990,924
	Starting a business (rank)	168	V	Getting credit (rank)	118	Trading across borders (rank)	112
	DTF score for starting a business (0–100) Procedures (number)	69.37		DTF score for getting credit (0–100)	40.00	DTF score for trading across borders (0–100)	65.27
	Time (days)	7 25		Strength of legal rights index (0–12) Depth of credit information index (0–8)	8 0	Time to export Documentary compliance (hours)	61
	Cost (% of income per capita)	125.2		Credit bureau coverage (% of adults)	0.0	Border compliance (hours)	109
	Minimum capital (% of income per capita)	0.0		Credit registry coverage (% of adults)	0.0	Cost to export Documentary compliance (US\$)	183
	Dealing with construction permits (rank)	122		Protecting minority investors (rank)	165	Border compliance (US\$)	381
	DTF score for dealing with construction permits (0–100) Procedures (number)	64.27		DTF score for protecting minority investors (0–100) Extent of disclosure index (0–10)	35.00 2	Time to import Documentary compliance (hours)	32
	Time (days)	144		Extent of director liability index (0-10)	5	Border compliance (hours)	87
	Cost (% of warehouse value) Building quality control index (0–15)	2.2 4.5		Ease of shareholder suits index (0–10) Extent of shareholder rights index (0–10)	5 4	Cost to import Documentary compliance (US\$)	152
	building quality control index (0–15)	4.5		Extent of smareholder rights index (0–10) Extent of ownership and control index (0–10)	1	Border compliance (US\$)	326
	Getting electricity (rank)	154		Extent of corporate transparency index (0–10)	4	- ()	
	DTF score for getting electricity (0–100) Procedures (number)	49.13		Paying taxes (rank)	171	Enforcing contracts (rank) DTF score for enforcing contracts (0–100)	107 54.84
	Time (days)	78		DTF score for paying taxes (0–100)	48.08	Time (days)	407
	Cost (% of income per capita) Reliability of supply and transparency of tariffs index (0–8)	3,569.1 0		Payments (number per year) Time (hours per year)	49 326	Cost (% of claim) Quality of judicial processes index (0–18)	37.9 5.5
	reliability of supply and transparency of tariffs findex (0–6)	U		Total tax rate (% of profit)	51.3	Quality of Judicial processes fildex (0–16)	3.3
	Registering property (rank)	124		Postfiling index (0—100)	48.43	Resolving insolvency (rank)	117
	DTF score for registering property (0–100) Procedures (number)	53.27 5				DTF score for resolving insolvency (0–100) Time (years)	37.75 2.0
	Time (days)	66				Cost (% of estate)	14.5
	Cost (% of property value)	7.6				Recovery rate (cents on the dollar)	26.6
	Quality of land administration index (0–30)	8.5				Strength of insolvency framework index (0–16)	7.5
	GEORGIA Ease of doing business rank (1–190)	16		Europe & Central Asia Overall distance to frontier (DTF) score (0–100)	80.20	GNI per capita (US\$) Population	4,160 3,679,000
						•	
	Starting a business (rank) DTF score for starting a business (0–100)	96.13		Getting credit (rank) DTF score for getting credit (0–100)	85.00	✓ Trading across borders (rank) DTF score for trading across borders (0−100)	54 85.15
	Procedures (number)	3		Strength of legal rights index (0–12)	9	Time to export	
	Time (days) Cost (% of income per capita)	3 2.4		Depth of credit information index (0–8) Credit bureau coverage (% of adults)	8 88.6	Documentary compliance (hours) Border compliance (hours)	2 14
	Minimum capital (% of income per capita)	0.0		Credit bureau coverage (% of adults) Credit registry coverage (% of adults)	0.0	Cost to export	14
					_	Documentary compliance (US\$)	35
	Dealing with construction permits (rank) DTF score for dealing with construction permits (0–100)	82.84	~	Protecting minority investors (rank) DTF score for protecting minority investors (0–100)	7 76.67	Border compliance (US\$) Time to import	383
	Procedures (number)	7		Extent of disclosure index (0–10)	9	Documentary compliance (hours)	2
	Time (days)	48		Extent of director liability index (0–10)	6 8	Border compliance (hours)	15
	Cost (% of warehouse value) Building quality control index (0–15)	0.2 7.0		Ease of shareholder suits index (0–10) Extent of shareholder rights index (0–10)	8 7	Cost to import Documentary compliance (US\$)	189
				Extent of ownership and control index (0–10)	8	Border compliance (US\$)	396
~	DTF score for getting electricity (0–100)	39 82.73		Extent of corporate transparency index (0–10)	8	Enforcing contracts (rank)	16
	Procedures (number)	4	~		22	DTF score for enforcing contracts (0–100)	73.21
	Time (days)	71		DTF score for paying taxes (0–100)	87.43 5	Time (days) Cost (% of claim)	285 29.9
	Cost (% of income per capita) Reliability of supply and transparency of tariffs index (0–8)	354.0 6		Payments (number per year) Time (hours per year)	270	Quality of judicial processes index (0–18)	12.0
				Total tax rate (% of profit)	16.4		
~	Registering property (rank) DTF score for registering property (0–100)	92.85		Postfiling index (0–100)	87.22	Resolving insolvency (rank) DTF score for resolving insolvency (0–100)	106 40.02
	Procedures (number)	1				Time (years)	2.0
	Time (days)	1				Cost (% of estate)	10.0
	Cost (% of property value) Quality of land administration index (0–30)	0.0 21.5				Recovery rate (cents on the dollar) Strength of insolvency framework index (0–16)	39.5 6.0
	GERMANY			OECD high income		GNI per capita (US\$)	45,790
	Ease of doing business rank (1–190)	17		Overall distance to frontier (DTF) score (0–100)	79.87	Population	81,413,145
	Starting a business (rank)	114		Getting credit (rank)	32	Trading across borders (rank)	38
	DTF score for starting a business (0–100)	83.42		DTF score for getting credit (0–100)	70.00	DTF score for trading across borders (0–100)	91.77
	Procedures (number) Time (days)	9 10.5		Strength of legal rights index (0–12) Depth of credit information index (0–8)	6 8	Time to export Documentary compliance (hours)	1
	Cost (% of income per capita)	1.9		Credit bureau coverage (% of adults)	100.0	Border compliance (hours)	36
	Minimum capital (% of income per capita)	32.9		Credit registry coverage (% of adults)	1.9	Cost to export	45
	Dealing with construction permits (rank)	12		Protecting minority investors (rank)	53	Documentary compliance (US\$) Border compliance (US\$)	45 345
	DTF score for dealing with construction permits (0–100)	81.45		DTF score for protecting minority investors (0–100)	60.00	Time to import	
	Procedures (number) Time (days)	8 96		Extent of disclosure index (0–10) Extent of director liability index (0–10)	5 5	Documentary compliance (hours) Border compliance (hours)	1 0
	Cost (% of warehouse value)	1.1		Ease of shareholder suits index (0–10)	5	Cost to import	
	Building quality control index (0–15)	9.5		Extent of shareholder rights index (0–10) Extent of ownership and control index (0–10)	8 6	Documentary compliance (US\$) Border compliance (US\$)	0
	Getting electricity (rank)	5		Extent of ownership and control index (0–10) Extent of corporate transparency index (0–10)	7	porder compliance (US\$)	U
	DTF score for getting electricity (0–100)	98.79				Enforcing contracts (rank)	17
	Procedures (number) Time (days)	3 28		Paying taxes (rank) DTF score for paying taxes (0–100)	48 82.10	DTF score for enforcing contracts (0–100) Time (days)	73.17 499
	Cost (% of income per capita)	40.8		Payments (number per year)	9	Cost (% of claim)	14.4
	Daliability of symply and transparency of tariffs inday (0, 0)	8		Time (hours per year)	218	Quality of judicial processes index (0–18)	12.0
	Reliability of supply and transparency of tariffs index (0–8)			Total tay rate (% of profit)			
	Registering property (rank)	79		Total tax rate (% of profit) Postfiling index (0–100)	48.9 97.45	Resolving insolvency (rank)	3
	Registering property (rank) DTF score for registering property (0–100)	65.72				DTF score for resolving insolvency (0–100)	92.28
	Registering property (rank) DTF score for registering property (0–100) Procedures (number)	65.72 6				DTF score for resolving insolvency (0–100) Time (years)	92.28 1.2
	Registering property (rank) DTF score for registering property (0–100)	65.72				DTF score for resolving insolvency (0–100)	92.28

✗ Change making it more difficult to do business

GHANA		Sub-Saharan Africa		GNI per capita (IIS\$)	1,480
Ease of doing business rank (1–190)	108	Overall distance to frontier (DTF) score (0–100)	58.82	GNI per capita (US\$) Population	27,409,893
X Starting a business (rank)	110	Getting credit (rank)	44	✓ Trading across borders (rank)	154
DTF score for starting a business (0–100) Procedures (number)	83.73 8	DTF score for getting credit (0–100) Strength of legal rights index (0–12)	65.00 7	DTF score for trading across borders (0–100) Time to export	52.32
Time (days)	14	Depth of credit information index (0-8)	6	Documentary compliance (hours)	89
Cost (% of income per capita) Minimum capital (% of income per capita)	19.7 2.0	Credit bureau coverage (% of adults) Credit registry coverage (% of adults)	16.0 0.0	Border compliance (hours) Cost to export	108
	2.0	Credit registry coverage (70 or addits)	0.0	Documentary compliance (US\$)	155
✗ Dealing with construction permits (rank) DTF score for dealing with construction permits (0−100)	117	Protecting minority investors (rank) DTF score for protecting minority investors (0–100)	87	Border compliance (US\$)	490
Procedures (number)	65.34 14	Extent of disclosure index (0–100)	53.33 7	Time to import Documentary compliance (hours)	76
Time (days)	170	Extent of director liability index (0–10)	5	Border compliance (hours)	89
Cost (% of warehouse value) Building quality control index (0–15)	2.9 8.0	Ease of shareholder suits index (0–10) Extent of shareholder rights index (0–10)	8 7	Cost to import Documentary compliance (US\$)	474
		Extent of ownership and control index (0–10)	3	Border compliance (US\$)	553
Getting electricity (rank) DTF score for getting electricity (0–100)	120 60.30	Extent of corporate transparency index (0–10)	2	Enforcing contracts (rank)	114
Procedures (number)	4	Paying taxes (rank)	122	DTF score for enforcing contracts (0–100)	54.00
Time (days) Cost (% of income per capita)	79 1,265.8	DTF score for paying taxes (0–100) Payments (number per year)	62.91 33	Time (days) Cost (% of claim)	710 23.0
Reliability of supply and transparency of tariffs index (0–8)		Time (hours per year)	224	Quality of judicial processes index (0–18)	6.5
Pagistaring property (rank)	77	Total tax rate (% of profit) Postfiling index (0–100)	32.7 37.92	Possibing insolveney (rank)	155
Registering property (rank) DTF score for registering property (0–100)	77 65.99	Postilling index (0–100)	37.92	Resolving insolvency (rank) DTF score for resolving insolvency (0–100)	25.27
Procedures (number)	5			Time (years)	1.9
Time (days) Cost (% of property value)	46 1.2			Cost (% of estate)	22.0 23.7
Quality of land administration index (0–30)	1.2 8.0			Recovery rate (cents on the dollar) Strength of insolvency framework index (0–16)	4.0
GREECE		OECD high income		GNI per capita (US\$)	20,290
Ease of doing business rank (1–190)	61	Overall distance to frontier (DTF) score (0–100)	68.67	Population	10,823,732
Starting a business (rank)	56	Getting credit (rank)	82	Trading across borders (rank)	29
DTF score for starting a business (0–100) Procedures (number)	90.70 5	DTF score for getting credit (0–100) Strength of legal rights index (0–12)	50.00 3	DTF score for trading across borders (0–100) Time to export	93.72
Time (days)	13	Depth of credit information index (0–12)	7	Documentary compliance (hours)	1
Cost (% of income per capita)	2.2	Credit bureau coverage (% of adults)	79.6	Border compliance (hours)	24
Minimum capital (% of income per capita)	0.0	Credit registry coverage (% of adults)	0.0	Cost to export Documentary compliance (US\$)	30
Dealing with construction permits (rank)	58	Protecting minority investors (rank)	42	Border compliance (US\$)	300
DTF score for dealing with construction permits (0–100) Procedures (number)	73.63 17	DTF score for protecting minority investors (0–100) Extent of disclosure index (0–10)	63.33 7	Time to import Documentary compliance (hours)	1
Time (days)	124	Extent of disclosure index (0–10) Extent of director liability index (0–10)	4	Border compliance (hours)	1
Cost (% of warehouse value)	1.8	Ease of shareholder suits index (0–10)	5	Cost to import	0
Building quality control index (0–15)	12.0	Extent of shareholder rights index (0–10) Extent of ownership and control index (0–10)	8 7	Documentary compliance (US\$) Border compliance (US\$)	0
Getting electricity (rank)	52	Extent of corporate transparency index (0–10)	7		
DTF score for getting electricity (0–100) Procedures (number)	80.57 6	X Paying taxes (rank)	64	✓ Enforcing contracts (rank) DTF score for enforcing contracts (0−100)	133 50.19
Time (days)	51	DTF score for paying taxes (0–100)	78.22	Time (days)	1,580
Cost (% of income per capita) Reliability of supply and transparency of tariffs index (0–8)	69.9 7	Payments (number per year) Time (hours per year)	8 193	Cost (% of claim) Quality of judicial processes index (0–18)	14.4 12.0
reliability of supply and dansparency of tarins mack (or o)	,		155	quality of Judicial processes mack (o 10)	
		Total tax rate (% of profit)	50.7		12.0
Registering property (rank)	141	Total tax rate (% of profit) Postfiling index (0—100)	50.7 79.27	Resolving insolvency (rank)	52
Registering property (rank) DTF score for registering property (0–100) Procedures (number)	141 49.67 10			Resolving insolvency (rank) DTF score for resolving insolvency (0–100) Time (years)	
DTF score for registering property (0–100) Procedures (number) Time (days)	49.67 10 20			DTF score for resolving insolvency (0–100) Time (years) Cost (% of estate)	52 56.66 3.5 9.0
DTF score for registering property (0–100) Procedures (number) Time (days) Cost (% of property value)	49.67 10 20 4.8			DTF score for resolving insolvency (0–100) Time (years) Cost (% of estate) Recovery rate (cents on the dollar)	52 56.66 3.5 9.0 35.6
DTF score for registering property (0–100) Procedures (number) Time (days) Cost (% of property value) Quality of land administration index (0–30)	49.67 10 20	Postfiling index (0–100)		DTF score for resolving insolvency (0–100) Time (years) Cost (% of estate) Recovery rate (cents on the dollar) Strength of insolvency framework index (0–16)	52 56.66 3.5 9.0 35.6 12.0
DTF score for registering property (0–100) Procedures (number) Time (days) Cost (% of property value)	49.67 10 20 4.8			DTF score for resolving insolvency (0–100) Time (years) Cost (% of estate) Recovery rate (cents on the dollar)	52 56.66 3.5 9.0 35.6
DTF score for registering property (0–100) Procedures (number) Time (days) Cost (% of property value) Quality of land administration index (0–30) GRENADA	49.67 10 20 4.8 4.5	Postfiling index (0–100) Latin America & Caribbean	79.27 53.75	DTF score for resolving insolvency (0–100) Time (years) Cost (% of estate) Recovery rate (cents on the dollar) Strength of insolvency framework index (0–16) GNI per capita (USS)	52 56.66 3.5 9.0 35.6 12.0
DTF score for registering property (0–100) Procedures (number) Time (days) Cost (% of property value) Quality of land administration index (0–30) GRENADA Ease of doing business rank (1–190) Starting a business (rank) DTF score for starting a business (0–100)	49.67 10 20 4.8 4.5 138 77 87.02	Postfiling index (0–100) Latin America & Caribbean Overall distance to frontier (DTF) score (0–100) Getting credit (rank) DTF score for getting credit (0–100)	79.27 53.75 139 30.00	DTF score for resolving insolvency (0–100) Time (years) Cost (% of estate) Recovery rate (cents on the dollar) Strength of insolvency framework index (0–16) GNI per capita (US\$) Population Trading across borders (rank) DTF score for trading across borders (0–100)	52 56.66 3.5 9.0 35.6 12.0 8,430 106,825
DTF score for registering property (0–100) Procedures (number) Time (days) Cost (% of property value) Quality of land administration index (0–30) GRENADA Ease of doing business rank (1–190) Starting a business (rank) DTF score for starting a business (0–100) Procedures (number)	49.67 10 20 4.8 4.5 138 77 87.02 6	Postfiling index (0–100) Latin America & Caribbean Overall distance to frontier (DTF) score (0–100) Getting credit (rank) DTF score for getting credit (0–100) Strength of legal rights index (0–12)	79.27 53.75 139 30.00 6	DTF score for resolving insolvency (0–100) Time (years) Cost (% of estate) Recovery rate (cents on the dollar) Strength of insolvency framework index (0–16) GNI per capita (USS) Population Trading across borders (rank) DTF score for trading across borders (0–100) Time to export	52 56.66 3.5 9.0 35.6 12.0 8,430 106,825 126 61.52
DTF score for registering property (0–100) Procedures (number) Time (days) Cost (% of property value) Quality of land administration index (0–30) GRENADA Ease of doing business rank (1–190) Starting a business (rank) DTF score for starting a business (0–100) Procedures (number) Time (days) Cost (% of income per capita)	49.67 10 20 4.8 4.5 138 77 87.02 6 15 15.8	Postfiling index (0–100) Latin America & Caribbean Overall distance to frontier (DTF) score (0–100) Getting credit (rank) DTF score for getting credit (0–100) Strength of legal rights index (0–12) Depth of credit information index (0–8) Credit bureau coverage (% of adults)	79.27 53.75 139 30.00 6 0 0.0	DTF score for resolving insolvency (0–100) Time (years) Cost (% of estate) Recovery rate (cents on the dollar) Strength of insolvency framework index (0–16) GNI per capita (USS) Population Trading across borders (rank) DTF score for trading across borders (0–100) Time to export Documentary compliance (hours) Border compliance (hours)	52 56.66 3.5 9.0 35.6 12.0 8,430 106,825
DTF score for registering property (0–100) Procedures (number) Time (days) Cost (% of property value) Quality of land administration index (0–30) GRENADA Ease of doing business rank (1–190) Starting a business (rank) DTF score for starting a business (0–100) Procedures (number) Time (days)	49.67 10 20 4.8 4.5 138 77 87.02 6 15	Postfiling index (0–100) Latin America & Caribbean Overall distance to frontier (DTF) score (0–100) Getting credit (rank) DTF score for getting credit (0–100) Strength of legal rights index (0–12) Depth of credit information index (0–8)	79.27 53.75 139 30.00 6 0	DTF score for resolving insolvency (0–100) Time (years) Cost (% of estate) Recovery rate (cents on the dollar) Strength of insolvency framework index (0–16) GNI per capita (US\$) Population Trading across borders (rank) DTF score for trading across borders (0–100) Time to export Documentary compliance (hours) Border compliance (hours) Cost to export	52 56.66 3.5 9.0 35.6 12.0 8,430 106,825 126 61.52
DTF score for registering property (0–100) Procedures (number) Time (days) Cost (% of property value) Quality of land administration index (0–30) GRENADA Ease of doing business rank (1–190) Starting a business (rank) DTF score for starting a business (0–100) Procedures (number) Time (days) Cost (% of income per capita)	49.67 10 20 4.8 4.5 138 77 87.02 6 15 15.8	Postfiling index (0–100) Latin America & Caribbean Overall distance to frontier (DTF) score (0–100) Getting credit (rank) DTF score for getting credit (0–100) Strength of legal rights index (0–12) Depth of credit information index (0–8) Credit bureau coverage (% of adults)	79.27 53.75 139 30.00 6 0 0.0	DTF score for resolving insolvency (0–100) Time (years) Cost (% of estate) Recovery rate (cents on the dollar) Strength of insolvency framework index (0–16) GNI per capita (USS) Population Trading across borders (rank) DTF score for trading across borders (0–100) Time to export Documentary compliance (hours) Border compliance (hours)	52 56.66 3.5 9.0 35.6 12.0 8,430 106,825 126 61.52
DTF score for registering property (0–100) Procedures (number) Time (days) Cost (% of property value) Quality of land administration index (0–30) GRENADA Ease of doing business rank (1–190) Starting a business (rank) DTF score for starting a business (0–100) Procedures (number) Time (days) Cost (% of income per capita) Minimum capital (% of income per capita) Dealing with construction permits (rank) DTF score for dealing with construction permits (0–100)	49.67 10 20 4.8 4.5 138 77 87.02 6 15 15.8 0.0	Postfiling index (0–100) Latin America & Caribbean Overall distance to frontier (DTF) score (0–100) Getting credit (rank) DTF score for getting credit (0–100) Strength of legal rights index (0–12) Depth of credit information index (0–8) Credit bureau coverage (% of adults) Credit registry coverage (% of adults) Protecting minority investors (rank) DTF score for protecting minority investors (0–100)	79.27 53.75 139 30.00 6 0 0.0 0.0 123 45.00	DTF score for resolving insolvency (0–100) Time (years) Cost (% of estate) Recovery rate (cents on the dollar) Strength of insolvency framework index (0–16) GNI per capita (US\$) Population Trading across borders (rank) DTF score for trading across borders (0–100) Time to export Documentary compliance (hours) Cost to export Documentary compliance (US\$) Border compliance (US\$) Time to import	52 56.66 3.5 9.0 35.6 12.0 8.430 106,825 126 61.52 13 101 40 1,034
DTF score for registering property (0–100) Procedures (number) Time (days) Cost (% of property value) Quality of land administration index (0–30) GRENADA Ease of doing business rank (1–190) Starting a business (rank) DTF score for starting a business (0–100) Procedures (number) Time (days) Cost (% of income per capita) Minimum capital (% of income per capita) Dealing with construction permits (rank)	49.67 10 20 4.8 4.5 138 77 87.02 6 15 15.8 0.0	Postfiling index (0–100) Latin America & Caribbean Overall distance to frontier (DTF) score (0–100) Getting credit (rank) DTF score for getting credit (0–100) Strength of legal rights index (0–12) Depth of credit information index (0–8) Credit bureau coverage (% of adults) Credit registry coverage (% of adults) Protecting minority investors (rank)	79.27 53.75 139 30.00 6 0 0.0 0.0 123 45.00 4	DTF score for resolving insolvency (0–100) Time (years) Cost (% of estate) Recovery rate (cents on the dollar) Strength of insolvency framework index (0–16) GNI per capita (US\$) Population Trading across borders (rank) DTF score for trading across borders (0–100) Time to export Documentary compliance (hours) Border compliance (hours) Cost to export Documentary compliance (US\$) Border compliance (US\$) Time to import Documentary compliance (hours)	52 56.66 3.5 9.0 35.6 12.0 8,430 106,825 126 61.52 13 101
DTF score for registering property (0–100) Procedures (number) Time (days) Cost (% of property value) Quality of land administration index (0–30) GRENADA Ease of doing business rank (1–190) Starting a business (rank) DTF score for starting a business (0–100) Procedures (number) Time (days) Cost (% of income per capita) Minimum capital (% of income per capita) Dealing with construction permits (rank) DTF score for dealing with construction permits (0–100) Procedures (number) Time (days) Cost (% of warehouse value)	49.67 10 20 4.8 4.5 138 77 87.02 6 15 15.8 0.0 105 67.64 13 128 0.3	Postfiling index (0–100) Latin America & Caribbean Overall distance to frontier (DTF) score (0–100) Getting credit (rank) DTF score for getting credit (0–100) Strength of legal rights index (0–12) Depth of credit information index (0–8) Credit bureau coverage (% of adults) Credit registry coverage (% of adults) Protecting minority investors (rank) DTF score for protecting minority investors (0–100) Extent of director liability index (0–10) Exent of director liability index (0–10) Ease of shareholder suits index (0–10)	53.75 139 30.00 6 0 0.0 0.0 123 45.00 4 8 8	DTF score for resolving insolvency (0–100) Time (years) Cost (% of estate) Recovery rate (cents on the dollar) Strength of insolvency framework index (0–16) GNI per capita (US\$) Population Trading across borders (rank) DTF score for trading across borders (0–100) Time to export Documentary compliance (hours) Border compliance (US\$) Border compliance (US\$) Time to import Documentary compliance (hours) Border compliance (US\$) Time to import Documentary compliance (hours) Border compliance (hours) Cost to import	52 56.66 3.5 9.0 35.6 12.0 8,430 106,825 126 61.52 13 101 40 1,034 24 37
DTF score for registering property (0–100) Procedures (number) Time (days) Cost (% of property value) Quality of land administration index (0–30) GRENADA Ease of doing business rank (1–190) Starting a business (rank) DTF score for starting a business (0–100) Procedures (number) Time (days) Cost (% of income per capita) Minimum capital (% of income per capita) Dealing with construction permits (rank) DTF score for dealing with construction permits (0–100) Procedures (number) Time (days)	49.67 10 20 4.8 4.5 138 77 87.02 6 15 15.8 0.0 105 67.64 13 128	Postfiling index (0–100) Latin America & Caribbean Overall distance to frontier (DTF) score (0–100) Getting credit (rank) DTF score for getting credit (0–100) Strength of legal rights index (0–12) Depth of credit information index (0–8) Credit bureau coverage (% of adults) Credit registry coverage (% of adults) Protecting minority investors (rank) DTF score for protecting minority investors (0–100) Extent of director liability index (0–10) Ease of shareholder suits index (0–10) Extent of shareholder rights index (0–10) Extent of shareholder rights index (0–10)	79.27 53.75 139 30.00 6 0 0.0 123 45.00 4 8 8 8	DTF score for resolving insolvency (0−100) Time (years) Cost (% of estate) Recovery rate (cents on the dollar) Strength of insolvency framework index (0−16) GNI per capita (US\$) Population ✓ Trading across borders (rank) DTF score for trading across borders (0−100) Time to export Documentary compliance (hours) Cost to export Documentary compliance (US\$) Border compliance (US\$) Time to import Documentary compliance (hours) Cost to import Documentary compliance (hours) Cost to import Documentary compliance (hours) Cost to import Documentary compliance (US\$)	52 56.66 3.5 9.0 35.6 12.0 8,430 106,825 126 61.52 13 101 40 1,034 24 37
DTF score for registering property (0–100) Procedures (number) Time (days) Cost (% of property value) Quality of land administration index (0–30) GRENADA Ease of doing business rank (1–190) Starting a business (rank) DTF score for starting a business (0–100) Procedures (number) Time (days) Cost (% of income per capita) Minimum capital (% of income per capita) Dealing with construction permits (rank) DTF score for dealing with construction permits (0–100) Procedures (number) Time (days) Cost (% of warehouse value) Building quality control index (0–15) Getting electricity (rank)	49.67 10 20 4.8 4.5 138 77 87.02 6 15 15.8 0.0 105 67.64 13 128 0.3 5.0	Postfiling index (0–100) Latin America & Caribbean Overall distance to frontier (DTF) score (0–100) Getting credit (rank) DTF score for getting credit (0–100) Strength of legal rights index (0–12) Depth of credit information index (0–8) Credit bureau coverage (% of adults) Credit registry coverage (% of adults) Protecting minority investors (rank) DTF score for protecting minority investors (0–100) Extent of director liability index (0–10) Exent of director liability index (0–10) Ease of shareholder suits index (0–10)	53.75 139 30.00 6 0 0.0 0.0 123 45.00 4 8 8	DTF score for resolving insolvency (0–100) Time (years) Cost (% of estate) Recovery rate (cents on the dollar) Strength of insolvency framework index (0–16) GNI per capita (USS) Population Trading across borders (rank) DTF score for trading across borders (0–100) Time to export Documentary compliance (hours) Cost to export Documentary compliance (USS) Border compliance (USS) Time to import Documentary compliance (hours) Cost to import Documentary compliance (hours) Border compliance (hours) Cost to import Documentary compliance (hours) Border compliance (hours) Cost to import Documentary compliance (USS) Border compliance (USS)	52 56.66 3.5 9.0 35.6 12.0 8,430 106,825 126 61.52 13 101 40 1,034 24 37 50 1,745
DTF score for registering property (0–100) Procedures (number) Time (days) Cost (% of property value) Quality of land administration index (0–30) GRENADA Ease of doing business rank (1–190) Starting a business (rank) DTF score for starting a business (0–100) Procedures (number) Time (days) Cost (% of income per capita) Minimum capital (% of income per capita) Dealing with construction permits (rank) DTF score for dealing with construction permits (0–100) Procedures (number) Time (days) Cost (% of warehouse value) Building quality control index (0–15) Getting electricity (rank) DTF score for getting electricity (0–100)	49.67 10 20 4.8 4.5 138 77 87.02 6 15 15.8 0.0 105 67.64 13 128 0.3 5.0	Postfiling index (0–100) Latin America & Caribbean Overall distance to frontier (DTF) score (0–100) Getting credit (rank) DTF score for getting credit (0–100) Strength of legal rights index (0–12) Depth of credit information index (0–8) Credit bureau coverage (% of adults) Credit registry coverage (% of adults) Protecting minority investors (rank) DTF score for protecting minority investors (0–100) Extent of disclosure index (0–10) Ease of shareholder suits index (0–10) Extent of shareholder rights index (0–10) Extent of ownership and control index (0–10) Extent of corporate transparency index (0–10)	79.27 53.75 139 30.00 6 0 0.0 123 45.00 4 8 8 3 3 1	DTF score for resolving insolvency (0−100) Time (years) Cost (% of estate) Recovery rate (cents on the dollar) Strength of insolvency framework index (0−16) GNI per capita (US\$) Population ✓ Trading across borders (rank) DTF score for trading across borders (0−100) Time to export Documentary compliance (hours) Border compliance (hours) Cost to export Documentary compliance (US\$) Border compliance (US\$) Time to import Documentary compliance (hours) Border compliance (hours) Cost to import Documentary compliance (US\$) Border compliance (US\$) Border compliance (US\$) Border compliance (US\$)	52 56.66 3.5 9.0 35.6 12.0 8.430 106,825 126 61.52 13 101 40 1,034 24 37 50 1,745
DTF score for registering property (0–100) Procedures (number) Time (days) Cost (% of property value) Quality of land administration index (0–30) GRENADA Ease of doing business rank (1–190) Starting a business (rank) DTF score for starting a business (0–100) Procedures (number) Time (days) Cost (% of income per capita) Minimum capital (% of income per capita) Dealing with construction permits (rank) DTF score for dealing with construction permits (0–100) Procedures (number) Time (days) Cost (% of warehouse value) Building quality control index (0–15) Getting electricity (rank)	49.67 10 20 4.8 4.5 138 77 87.02 6 15 15.8 0.0 105 67.64 13 128 0.3 5.0	Postfiling index (0–100) Latin America & Caribbean Overall distance to frontier (DTF) score (0–100) Getting credit (rank) DTF score for getting credit (0–100) Strength of legal rights index (0–12) Depth of credit information index (0–8) Credit bureau coverage (% of adults) Credit registry coverage (% of adults) Protecting minority investors (rank) DTF score for protecting minority investors (0–100) Extent of director liability index (0–10) Extent of shareholder suits index (0–10) Extent of shareholder rights index (0–10) Extent of swarship and control index (0–10) Extent of ownership and control index (0–10)	79.27 53.75 139 30.00 6 0 0.0 0.0 45.00 4 8 8 3 3	DTF score for resolving insolvency (0–100) Time (years) Cost (% of estate) Recovery rate (cents on the dollar) Strength of insolvency framework index (0–16) GNI per capita (USS) Population Trading across borders (rank) DTF score for trading across borders (0–100) Time to export Documentary compliance (hours) Cost to export Documentary compliance (USS) Border compliance (USS) Time to import Documentary compliance (hours) Cost to import Documentary compliance (hours) Border compliance (hours) Cost to import Documentary compliance (hours) Border compliance (hours) Cost to import Documentary compliance (USS) Border compliance (USS)	52 56.66 3.5 9.0 35.6 12.0 8,430 106,825 126 61.52 13 101 40 1,034 24 37 50 1,745
DTF score for registering property (0–100) Procedures (number) Time (days) Cost (% of property value) Quality of land administration index (0–30) GRENADA Ease of doing business rank (1–190) Starting a business (rank) DTF score for starting a business (0–100) Procedures (number) Time (days) Cost (% of income per capita) Minimum capital (% of income per capita) Dealing with construction permits (rank) DTF score for dealing with construction permits (0–100) Procedures (number) Time (days) Cost (% of warehouse value) Building quality control index (0–15) Getting electricity (rank) DTF score for getting electricity (0–100) Procedures (number) Time (days) Cost (% of income per capita)	49.67 10 20 4.8 4.5 138 77 87.02 6 15 15.8 0.0 105 67.64 13 128 0.3 5.0 66 76.40 5 38 191.1	Postfiling index (0–100) Latin America & Caribbean Overall distance to frontier (DTF) score (0–100) Getting credit (rank) DTF score for getting credit (0–100) Strength of legal rights index (0–12) Depth of credit information index (0–8) Credit bureau coverage (% of adults) Credit registry coverage (% of adults) Protecting minority investors (rank) DTF score for protecting minority investors (0–100) Extent of director liability index (0–10) Extent of shareholder rights index (0–10) Extent of ownership and control index (0–10) Extent of corporate transparency index (0–10) Paying taxes (rank) DTF score for paying taxes (0–100) Payments (number per year)	79.27 53.75 139 30.00 6 0 0.0 0.0 123 45.00 4 8 8 3 3 1 132 60.44 42	DTF score for resolving insolvency (0–100) Time (years) Cost (% of estate) Recovery rate (cents on the dollar) Strength of insolvency framework index (0–16) GNI per capita (USS) Population Trading across borders (rank) DTF score for trading across borders (0–100) Time to export Documentary compliance (hours) Border compliance (hours) Cost to export Documentary compliance (USS) Border compliance (USS) Time to import Documentary compliance (hours) Border compliance (hours) Cost to import Documentary compliance (USS) Border compliance (USS) Cost (% of claim)	52 56.66 3.5 9.0 35.6 12.0 8.430 106,825 126 61.52 13 101 40 1,034 24 37 50 1,745 76 59.33 688 32.6
DTF score for registering property (0–100) Procedures (number) Time (days) Cost (% of property value) Quality of land administration index (0–30) GRENADA Ease of doing business rank (1–190) Starting a business (rank) DTF score for starting a business (0–100) Procedures (number) Time (days) Cost (% of income per capita) Minimum capital (% of income per capita) Dealing with construction permits (rank) DTF score for dealing with construction permits (0–100) Procedures (number) Time (days) Cost (% of warehouse value) Building quality control index (0–15) Getting electricity (rank) DTF score for getting electricity (0–100) Procedures (number) Time (days)	49.67 10 20 4.8 4.5 138 77 87.02 6 15 15.8 0.0 105 67.64 13 128 0.3 5.0 66 76.40 5 38 191.1	Postfiling index (0–100) Latin America & Caribbean Overall distance to frontier (DTF) score (0–100) Getting credit (rank) DTF score for getting credit (0–100) Strength of legal rights index (0–12) Depth of credit information index (0–8) Credit bureau coverage (% of adults) Credit registry coverage (% of adults) Protecting minority investors (rank) DTF score for protecting minority investors (0–100) Extent of director liability index (0–10) Extent of shareholder suits index (0–10) Extent of shareholder rights index (0–10) Extent of corporate transparency index (0–10) Extent of corporate transparency index (0–10) Paying taxes (rank) DTF score for paying taxes (0–100) Payments (number per year) Time (hours per year)	79.27 53.75 139 30.00 6 0 0.0 0.0 123 45.00 4 8 8 8 3 1 132 60.44 4 42 140	DTF score for resolving insolvency (0–100) Time (years) Cost (% of estate) Recovery rate (cents on the dollar) Strength of insolvency framework index (0–16) GNI per capita (USS) Population Trading across borders (rank) DTF score for trading across borders (0–100) Time to export Documentary compliance (hours) Border compliance (hours) Cost to export Documentary compliance (US\$) Border compliance (US\$) Time to import Documentary compliance (hours) Cost to import Documentary compliance (hours) Border compliance (uS\$) Sorder compliance (US\$) Border compliance (US\$)	52 56.66 3.5 9.0 35.6 12.0 8,430 106,825 126 61.52 13 101 40 1,034 24 37 50 1,745 76 59.33 688
DTF score for registering property (0–100) Procedures (number) Time (days) Cost (% of property value) Quality of land administration index (0–30) GRENADA Ease of doing business rank (1–190) Starting a business (rank) DTF score for starting a business (0–100) Procedures (number) Time (days) Cost (% of income per capita) Minimum capital (% of income per capita) Dealing with construction permits (rank) DTF score for dealing with construction permits (0–100) Procedures (number) Time (days) Cost (% of warehouse value) Building quality control index (0–15) Getting electricity (rank) DTF score for getting electricity (0–100) Procedures (number) Time (days) Cost (% of income per capita) Reliability of supply and transparency of tariffs index (0–8) Registering property (rank)	49.67 10 20 4.8 4.5 138 77 87.02 6 15 15.8 0.0 105 67.64 13 128 0.3 5.0 66 76.40 5 38 191.1 4	Postfiling index (0–100) Latin America & Caribbean Overall distance to frontier (DTF) score (0–100) Getting credit (rank) DTF score for getting credit (0–100) Strength of legal rights index (0–12) Depth of credit information index (0–8) Credit bureau coverage (% of adults) Credit registry coverage (% of adults) Protecting minority investors (rank) DTF score for protecting minority investors (0–100) Extent of director liability index (0–10) Extent of shareholder rights index (0–10) Extent of ownership and control index (0–10) Extent of corporate transparency index (0–10) Paying taxes (rank) DTF score for paying taxes (0–100) Payments (number per year)	79.27 53.75 139 30.00 6 0 0.0 0.0 123 45.00 4 8 8 3 3 1 132 60.44 42	DTF score for resolving insolvency (0–100) Time (years) Cost (% of estate) Recovery rate (cents on the dollar) Strength of insolvency framework index (0–16) GNI per capita (USS) Population Trading across borders (rank) DTF score for trading across borders (0–100) Time to export Documentary compliance (hours) Border compliance (hours) Cost to export Documentary compliance (USS) Border compliance (USS) Time to import Documentary compliance (hours) Cost to import Documentary compliance (hours) Border compliance (USS) Border compliance (Hours) Cost to import Documentary compliance (Hours) Cost t	52 56.66 3.5 9.0 35.6 12.0 8,430 106,825 126 61.52 13 101 40 1,034 24 37 50 1,745 76 59.33 688 32.6 11.0
DTF score for registering property (0–100) Procedures (number) Time (days) Cost (% of property value) Quality of land administration index (0–30) GRENADA Ease of doing business rank (1–190) Starting a business (rank) DTF score for starting a business (0–100) Procedures (number) Time (days) Cost (% of income per capita) Minimum capital (% of income per capita) Dealing with construction permits (rank) DTF score for dealing with construction permits (0–100) Procedures (number) Time (days) Cost (% of warehouse value) Building quality control index (0–15) Getting electricity (rank) DTF score for getting electricity (0–100) Procedures (number) Time (days) Cost (% of income per capita) Reliability of supply and transparency of tariffs index (0–8) Registering property (rank) DTF score for registering property (0–100)	49.67 10 20 4.8 4.5 138 77 87.02 6 15 15.8 0.0 105 67.64 13 128 0.3 5.0 66 76.40 5 38 191.1 4	Postfiling index (0–100) Latin America & Caribbean Overall distance to frontier (DTF) score (0–100) Getting credit (rank) DTF score for getting credit (0–100) Strength of legal rights index (0–12) Depth of credit information index (0–8) Credit bureau coverage (% of adults) Credit registry coverage (% of adults) Protecting minority investors (rank) DTF score for protecting minority investors (0–100) Extent of director liability index (0–10) Extent of shareholder suits index (0–10) Extent of ownership and control index (0–10) Extent of corporate transparency index (0–10) Paying taxes (rank) DTF score for paying taxes (0–100) Payments (number per year) Time (hours per year) Total tax rate (% of profit)	79.27 53.75 139 30.00 6 0 0.0 0.0 123 45.00 4 8 8 3 1 132 60.44 42 140 45.3	DTF score for resolving insolvency (0–100) Time (years) Cost (% of estate) Recovery rate (cents on the dollar) Strength of insolvency framework index (0–16) GNI per capita (US\$) Population Trading across borders (rank) DTF score for trading across borders (0–100) Time to export Documentary compliance (hours) Cost to export Documentary compliance (US\$) Border compliance (US\$) Time to import Documentary compliance (hours) Cost to import Documentary compliance (US\$) Border compliance (US\$)	52 56.66 3.5 9.0 35.6 12.0 8.430 106,825 126 61.52 13 101 40 1,034 24 37 50 1,745 76 59.33 688 32.6 11.0 169 0.00
DTF score for registering property (0–100) Procedures (number) Time (days) Cost (% of property value) Quality of land administration index (0–30) GRENADA Ease of doing business rank (1–190) Starting a business (rank) DTF score for starting a business (0–100) Procedures (number) Time (days) Cost (% of income per capita) Minimum capital (% of income per capita) Dealing with construction permits (rank) DTF score for dealing with construction permits (0–100) Procedures (number) Time (days) Cost (% of warehouse value) Building quality control index (0–15) Getting electricity (rank) DTF score for getting electricity (0–100) Procedures (number) Time (days) Cost (% of income per capita) Reliability of supply and transparency of tariffs index (0–8) Registering property (rank) DTF score for registering property (0–100) Procedures (number) Time (days)	49.67 10 20 4.8 4.5 138 77 87.02 6 15 15.8 0.0 105 67.64 13 128 0.3 5.0 66 76.40 5 38 191.1 4 137 50.15 8 32	Postfiling index (0–100) Latin America & Caribbean Overall distance to frontier (DTF) score (0–100) Getting credit (rank) DTF score for getting credit (0–100) Strength of legal rights index (0–12) Depth of credit information index (0–8) Credit bureau coverage (% of adults) Credit registry coverage (% of adults) Protecting minority investors (rank) DTF score for protecting minority investors (0–100) Extent of director liability index (0–10) Extent of shareholder suits index (0–10) Extent of ownership and control index (0–10) Extent of corporate transparency index (0–10) Paying taxes (rank) DTF score for paying taxes (0–100) Payments (number per year) Time (hours per year) Total tax rate (% of profit)	79.27 53.75 139 30.00 6 0 0.0 0.0 123 45.00 4 8 8 3 1 132 60.44 42 140 45.3	DTF score for resolving insolvency (0–100) Time (years) Cost (% of estate) Recovery rate (cents on the dollar) Strength of insolvency framework index (0–16) GNI per capita (USS) Population Trading across borders (rank) DTF score for trading across borders (0–100) Time to export Documentary compliance (hours) Border compliance (hours) Cost to export Documentary compliance (US\$) Birne to import Documentary compliance (hours) Cost to import Documentary compliance (hours) Border compliance (US\$) Time to import Documentary compliance (hours) Cost to import Documentary compliance (US\$) Border compliance (US\$) Border compliance (US\$) Border compliance (US\$) Resore for enforcing contracts (0–100) Time (days) Cost (% of claim) Quality of judicial processes index (0–18) Resolving insolvency (rank) DTF score for resolving insolvency (0–100) Time (years) Cost (% of estate)	52 56.66 3.5 9.0 35.6 12.0 8,430 106,825 126 61.52 13 101 40 1,034 24 37 50 1,745 76 59.33 688 32.6 11.0 169 0.00 NO PRACTICE NO PRACTICE
DTF score for registering property (0–100) Procedures (number) Time (days) Cost (% of property value) Quality of land administration index (0–30) GRENADA Ease of doing business rank (1–190) Starting a business (rank) DTF score for starting a business (0–100) Procedures (number) Time (days) Cost (% of income per capita) Minimum capital (% of income per capita) Dealing with construction permits (rank) DTF score for dealing with construction permits (0–100) Procedures (number) Time (days) Cost (% of warehouse value) Building quality control index (0–15) Getting electricity (rank) DTF score for getting electricity (0–100) Procedures (number) Time (days) Cost (% of income per capita) Reliability of supply and transparency of tariffs index (0–8) Registering property (rank) DTF score for registering property (0–100) Procedures (number)	49.67 10 20 4.8 4.5 138 77 87.02 6 15 15.8 0.0 105 67.64 13 128 0.3 5.0 66 76.40 5 38 191.1 4 137 50.15	Postfiling index (0–100) Latin America & Caribbean Overall distance to frontier (DTF) score (0–100) Getting credit (rank) DTF score for getting credit (0–100) Strength of legal rights index (0–12) Depth of credit information index (0–8) Credit bureau coverage (% of adults) Credit registry coverage (% of adults) Protecting minority investors (rank) DTF score for protecting minority investors (0–100) Extent of director liability index (0–10) Extent of shareholder suits index (0–10) Extent of ownership and control index (0–10) Extent of corporate transparency index (0–10) Paying taxes (rank) DTF score for paying taxes (0–100) Payments (number per year) Time (hours per year) Total tax rate (% of profit)	79.27 53.75 139 30.00 6 0 0.0 0.0 123 45.00 4 8 8 3 1 132 60.44 42 140 45.3	DTF score for resolving insolvency (0−100) Time (years) Cost (% of estate) Recovery rate (cents on the dollar) Strength of insolvency framework index (0−16) GNI per capita (USS) Population ✓ Trading across borders (rank) DTF score for trading across borders (0−100) Time to export Documentary compliance (hours) Border compliance (hours) Cost to export Documentary compliance (USS) Border compliance (USS) Time to import Documentary compliance (hours) Cost to import Documentary compliance (USS) Border compliance (USS) Border compliance (USS) Enforcing contracts (rank) DTF score for enforcing contracts (0−100) Time (days) Cost (% of claim) Quality of judicial processes index (0−18) Resolving insolvency (rank) DTF score for resolving insolvency (0−100) Time (years)	52 56.66 3.5 9.0 35.6 12.0 8,430 106,825 13 101 40 1,034 24 37 50 1,745 76 59.33 688 32.6 11.0 169 0.00 NO PRACTICE

GUATEMALA	00	Latin America & Caribbean	62.02	GNI per capita (US\$)	3,590
Ease of doing business rank (1–190)	88	Overall distance to frontier (DTF) score (0–100)	62.93	Population	16,342,897
Starting a business (rank)	119	Getting credit (rank)	16	Trading across borders (rank)	77
DTF score for starting a business (0–100)	82.31	DTF score for getting credit (0–100)	80.00	DTF score for trading across borders (0–100)	75.31
Procedures (number) Time (days)	7 19.5	Strength of legal rights index (0–12) Depth of credit information index (0–8)	9 7	Time to export Documentary compliance (hours)	48
Cost (% of income per capita)	24.1	Credit bureau coverage (% of adults)	7.9	Border compliance (hours)	36
Minimum capital (% of income per capita)	17.2	Credit registry coverage (% of adults)	17.7	Cost to export	50
				Documentary compliance (US\$)	105
Dealing with construction permits (rank)	89	Protecting minority investors (rank)	173	Border compliance (US\$)	310
DTF score for dealing with construction permits (0–100)	69.30	DTF score for protecting minority investors (0–100)	33.33	Time to import	22
Procedures (number) Time (days)	11 158	Extent of disclosure index (0–10) Extent of director liability index (0–10)	3 2	Documentary compliance (hours) Border compliance (hours)	32 72
Cost (% of warehouse value)	6.8	Ease of shareholder suits index (0–10)	5	Cost to import	12
Building quality control index (0–15)	11.0	Extent of shareholder rights index (0–10)	5	Documentary compliance (US\$)	140
		Extent of ownership and control index (0–10)	2	Border compliance (US\$)	405
Getting electricity (rank)	19	Extent of corporate transparency index (0–10)	3		
DTF score for getting electricity (0–100)	88.95	Desire desire (see la)	0.2	Enforcing contracts (rank)	173
Procedures (number) Time (days)	4 39	✓ Paying taxes (rank) DTF score for paying taxes (0–100)	93 71.55	DTF score for enforcing contracts (0–100) Time (days)	34.55 1,402
Cost (% of income per capita)	477.6	Payments (number per year)	8	Cost (% of claim)	26.5
Reliability of supply and transparency of tariffs index (0–8)	7	Time (hours per year)	256	Quality of judicial processes index (0–18)	6.0
		Total tax rate (% of profit)	35.2		
Registering property (rank)	74	Postfiling index (0–100)	39.27	Resolving insolvency (rank)	149
DTF score for registering property (0–100)	66.47			DTF score for resolving insolvency (0–100)	27.52
Procedures (number)	6			Time (years)	3.0
Time (days)	24			Cost (% of estate)	14.5
Cost (% of property value) Quality of land administration index (0–30)	3.7 13.0			Recovery rate (cents on the dollar) Strength of insolvency framework index (0–16)	27.9 4.0
·	13.0			, , , , , , , , , , , , , , , , , , , ,	
GUINEA	140	Sub-Saharan Africa	44.00	GNI per capita (US\$)	470
Ease of doing business rank (1–190)	163	Overall distance to frontier (DTF) score (0–100)	46.23	Population	12,608,590
Starting a business (rank)	133	Getting credit (rank)	139	Trading across borders (rank)	162
DTF score for starting a business (0–100)	80.20	DTF score for getting credit (0–100)	30.00	DTF score for trading across borders (0–100)	46.24
Procedures (number)	6	Strength of legal rights index (0–12)	6	Time to export	
Time (days)	8	Depth of credit information index (0–8)	0	Documentary compliance (hours)	139
Cost (% of income per capita) Minimum capital (% of income per capita)	77.7	Credit presistant coverage (% of adults)	0.0 0.0	Border compliance (hours)	72
Minimum capital (% of income per capita)	13.6	Credit registry coverage (% of adults)	0.0	Cost to export Documentary compliance (US\$)	128
Dealing with construction permits (rank)	164	Protecting minority investors (rank)	145	Border compliance (US\$)	778
DTF score for dealing with construction permits (0–100)	54.26	DTF score for protecting minority investors (0–100)	40.00	Time to import	,,,
Procedures (number)	27	Extent of disclosure index (0-10)	7	Documentary compliance (hours)	156
Time (days)	173	Extent of director liability index (0–10)	1	Border compliance (hours)	91
Cost (% of warehouse value)	1.9	Ease of shareholder suits index (0–10)	5	Cost to import	100
Building quality control index (0–15)	8.5	Extent of shareholder rights index (0–10) Extent of ownership and control index (0–10)	5 4	Documentary compliance (US\$) Border compliance (US\$)	180 909
Getting electricity (rank)	160	Extent of corporate transparency index (0–10)	2	Border compliance (03\$)	303
DTF score for getting electricity (0–100)	44.81	Extent or corporate transparency mack to 107	-	Enforcing contracts (rank)	115
Procedures (number)	4	Paying taxes (rank)	184	DTF score for enforcing contracts (0–100)	53.87
Time (days)	69	DTF score for paying taxes (0–100)	24.28	Time (days)	311
Cost (% of income per capita)	6,636.4	Payments (number per year)	57	Cost (% of claim)	45.0
Reliability of supply and transparency of tariffs index (0–8)	0	Time (hours per year) Total tax rate (% of profit)	440 68.3	Quality of judicial processes index (0–18)	5.0
Registering property (rank)	140	Postfiling index (0–100)		✓ Resolving insolvency (rank)	113
DTF score for registering property (0–100)	49.81	Tostilling index (o Too)	12.51	DTF score for resolving insolvency (0–100)	38.84
Procedures (number)	6			Time (years)	3.8
Time (days)	44			Cost (% of estate)	8.0
Cost (% of property value)	8.5			Recovery rate (cents on the dollar)	19.9
Quality of land administration index (0–30)	5.5			Strength of insolvency framework index (0–16)	9.0
GUINEA-BISSAU		Sub-Saharan Africa		GNI per capita (US\$)	590
Ease of doing business rank (1–190)	172	Overall distance to frontier (DTF) score (0–100)	41.63	Population	1,844,325
Starting a business (rank)	176	Getting credit (rank)	139	Trading across borders (rank)	153
DTF score for starting a business (0–100)	63.86	DTF score for getting credit (0–100)	30.00	DTF score for trading across borders (0–100)	52.86
Procedures (number)	8.5	Strength of legal rights index (0-12)	6	Time to export	
Time (days)	8.5	Depth of credit information index (0-8)	0	Documentary compliance (hours)	60
Cost (% of income per capita)	36.9	Credit bureau coverage (% of adults)	0.0	Border compliance (hours)	67
Minimum capital (% of income per capita)	295.7	Credit registry coverage (% of adults)	0.1	Cost to export	210
Dealing with construction permits (rank)	155	Protecting minority investors (rank)	137	Documentary compliance (US\$) Border compliance (US\$)	316 677
	56.55	DTF score for protecting minority investors (0–100)	41.67	Time to import	0//
DTF score for dealing with construction permits (0–100)	11	Extent of disclosure index (0–10)	7	Documentary compliance (hours)	36
DTF score for dealing with construction permits (0–100) Procedures (number)	1.1				72
Procedures (number) Time (days)	116	Extent of director liability index (0-10)	1	Border compliance (hours)	
Procedures (number) Time (days) Cost (% of warehouse value)	116 13.4	Ease of shareholder suits index (0–10)	6	Cost to import	
Procedures (number) Time (days)	116	Ease of shareholder suits index (0–10) Extent of shareholder rights index (0–10)	6 5	Cost to import Documentary compliance (US\$)	384
Procedures (number) Time (days) Cost (% of warehouse value) Building quality control index (0–15)	116 13.4 6.5	Ease of shareholder suits index (0–10) Extent of shareholder rights index (0–10) Extent of ownership and control index (0–10)	6 5 4	Cost to import	
Procedures (number) Time (days) Cost (% of warehouse value) Building quality control index (0–15) Getting electricity (rank)	116 13.4 6.5	Ease of shareholder suits index (0–10) Extent of shareholder rights index (0–10)	6 5	Cost to import Documentary compliance (US\$) Border compliance (US\$)	384 755
Procedures (number) Time (days) Cost (% of warehouse value) Building quality control index (0–15)	116 13.4 6.5	Ease of shareholder suits index (0–10) Extent of shareholder rights index (0–10) Extent of ownership and control index (0–10)	6 5 4	Cost to import Documentary compliance (US\$)	384
Procedures (number) Time (days) Cost (% of warehouse value) Building quality control index (0–15) Getting electricity (rank) DTF score for getting electricity (0–100)	116 13.4 6.5 182 28.64	Ease of shareholder suits index (0–10) Extent of shareholder rights index (0–10) Extent of ownership and control index (0–10) Extent of corporate transparency index (0–10)	6 5 4 2	Cost to import Documentary compliance (US\$) Border compliance (US\$) Enforcing contracts (rank)	384 755 164
Procedures (number) Time (days) Cost (% of warehouse value) Building quality control index (0–15) Getting electricity (rank) DTF score for getting electricity (0–100) Procedures (number) Time (days) Cost (% of income per capita)	116 13.4 6.5 182 28.64 7 455 1,519.8	Ease of shareholder suits index (0–10) Extent of shareholder rights index (0–10) Extent of ownership and control index (0–10) Extent of corporate transparency index (0–10) Paying taxes (rank) DTF score for paying taxes (0–100) Payments (number per year)	149 56.08 46	Cost to import Documentary compliance (US\$) Border compliance (US\$) Enforcing contracts (rank) DTF score for enforcing contracts (0–100) Time (days) Cost (% of claim)	384 755 164 38.81 1,715 25.0
Procedures (number) Time (days) Cost (% of warehouse value) Building quality control index (0–15) Getting electricity (rank) DTF score for getting electricity (0–100) Procedures (number) Time (days)	116 13.4 6.5 182 28.64 7 455	Ease of shareholder suits index (0–10) Extent of shareholder rights index (0–10) Extent of ownership and control index (0–10) Extent of corporate transparency index (0–10) Paying taxes (rank) DTF score for paying taxes (0–100) Payments (number per year) Time (hours per year)	149 56.08 46 208	Cost to import Documentary compliance (US\$) Border compliance (US\$) Enforcing contracts (rank) DTF score for enforcing contracts (0–100) Time (days)	384 755 164 38.81 1,715
Procedures (number) Time (days) Cost (% of warehouse value) Building quality control index (0–15) Getting electricity (rank) DTF score for getting electricity (0–100) Procedures (number) Time (days) Cost (% of income per capita) Reliability of supply and transparency of tariffs index (0–8)	116 13.4 6.5 182 28.64 7 455 1,519.8 0	Ease of shareholder suits index (0–10) Extent of shareholder rights index (0–10) Extent of ownership and control index (0–10) Extent of corporate transparency index (0–10) Paying taxes (rank) DTF score for paying taxes (0–100) Payments (number per year) Time (hours per year) Total tax rate (% of profit)	149 56.08 46 208 45.5	Cost to import Documentary compliance (US\$) Border compliance (US\$) Enforcing contracts (rank) DTF score for enforcing contracts (0–100) Time (days) Cost (% of claim) Quality of judicial processes index (0–18)	384 755 164 38.81 1,715 25.0 8.0
Procedures (number) Time (days) Cost (% of warehouse value) Building quality control index (0–15) Getting electricity (rank) DTF score for getting electricity (0–100) Procedures (number) Time (days) Cost (% of income per capita) Reliability of supply and transparency of tariffs index (0–8) Registering property (rank)	116 13.4 6.5 182 28.64 7 455 1,519.8 0	Ease of shareholder suits index (0–10) Extent of shareholder rights index (0–10) Extent of ownership and control index (0–10) Extent of corporate transparency index (0–10) Paying taxes (rank) DTF score for paying taxes (0–100) Payments (number per year) Time (hours per year)	149 56.08 46 208 45.5	Cost to import Documentary compliance (US\$) Border compliance (US\$) Enforcing contracts (rank) DTF score for enforcing contracts (0–100) Time (days) Cost (% of claim) Quality of judicial processes index (0–18) ** Resolving insolvency (rank)	384 755 164 38.81 1,715 25.0 8.0
Procedures (number) Time (days) Cost (% of warehouse value) Building quality control index (0–15) Getting electricity (rank) DTF score for getting electricity (0–100) Procedures (number) Time (days) Cost (% of income per capita) Reliability of supply and transparency of tariffs index (0–8) Registering property (rank) DTF score for registering property (0–100)	116 13.4 6.5 182 28.64 7 455 1,519.8 0	Ease of shareholder suits index (0–10) Extent of shareholder rights index (0–10) Extent of ownership and control index (0–10) Extent of corporate transparency index (0–10) Paying taxes (rank) DTF score for paying taxes (0–100) Payments (number per year) Time (hours per year) Total tax rate (% of profit)	149 56.08 46 208 45.5	Cost to import Documentary compliance (US\$) Border compliance (US\$) Enforcing contracts (rank) DTF score for enforcing contracts (0–100) Time (days) Cost (% of claim) Quality of judicial processes index (0–18) Resolving insolvency (rank) DTF score for resolving insolvency (0–100)	384 755 164 38.81 1,715 25.0 8.0
Procedures (number) Time (days) Cost (% of warehouse value) Building quality control index (0–15) Getting electricity (rank) DTF score for getting electricity (0–100) Procedures (number) Time (days) Cost (% of income per capita) Reliability of supply and transparency of tariffs index (0–8) Registering property (rank)	116 13.4 6.5 182 28.64 7 455 1,519.8 0	Ease of shareholder suits index (0–10) Extent of shareholder rights index (0–10) Extent of ownership and control index (0–10) Extent of corporate transparency index (0–10) Paying taxes (rank) DTF score for paying taxes (0–100) Payments (number per year) Time (hours per year) Total tax rate (% of profit)	149 56.08 46 208 45.5	Cost to import Documentary compliance (US\$) Border compliance (US\$) Enforcing contracts (rank) DTF score for enforcing contracts (0–100) Time (days) Cost (% of claim) Quality of judicial processes index (0–18) ** Resolving insolvency (rank)	384 755 164 38.81 1,715 25.0 8.0
Procedures (number) Time (days) Cost (% of warehouse value) Building quality control index (0–15) Getting electricity (rank) DTF score for getting electricity (0–100) Procedures (number) Time (days) Cost (% of income per capita) Reliability of supply and transparency of tariffs index (0–8) Registering property (rank) DTF score for registering property (0–100) Procedures (number)	116 13.4 6.5 182 28.64 7 455 1,519.8 0	Ease of shareholder suits index (0–10) Extent of shareholder rights index (0–10) Extent of ownership and control index (0–10) Extent of corporate transparency index (0–10) Paying taxes (rank) DTF score for paying taxes (0–100) Payments (number per year) Time (hours per year) Total tax rate (% of profit)	149 56.08 46 208 45.5	Cost to import Documentary compliance (US\$) Border compliance (US\$) Enforcing contracts (rank) DTF score for enforcing contracts (0–100) Time (days) Cost (% of claim) Quality of judicial processes index (0–18) ** Resolving insolvency (rank) DTF score for resolving insolvency (0–100) Time (years)	384 755 164 38.81 1,715 25.0 8.0 169 0.00 NO PRACTICE

✗ Change making it more difficult to do business

Ease of doing business rank (1–190) Starting a business (rank) DTF score for starting a business (0–100) 85.45 DTF score for starting a business (0–100) Procedures (number) Time (days) DTF score for starting a business (0–100) Cost (% of income per capita) DTF score for getting credit (o–100) Starting a business (0–100) 85.45 DTF score for getting redit (0–100) Time (days) Depth of credit information index (0–8) Time (days) Depth of credit information index (0–8) Tocedit bureau coverage (% of adults) Depth of credit information index (0–8) Tocedit bureau coverage (% of adults) Dealing with construction permits (rank) DTF score for dealing with construction permits (rank) DTF score for dealing with construction permits (0–100) Sp.28 DTF score for protecting minority investors (rank) DTF score for dealing with construction permits (0–100) Time (days) Cost (% of warehouse value) Building quality control index (0–15) Getting electricity (rank) Time (days) Cost (% of warehouse value) DTF score for paying taxes (nank) DTF score for paying taxes (0–100) Sp.28 DTF score for paying taxes (0–100) Sp.29 DTF score for paying taxes (0–100) Sp.20 DTF score for paying taxes (0–100) Sp.21 Enforcing contracts (rank) DTF score for paying taxes (0–100) Time (days) Cost (% of income per capita) Aud.6 Payments (number) Sp.27 Enforcing contracts (rank) DTF score for paying taxes (0–100) DTF score for paying taxes (0–100) Time (days) Cost (% of income per capita) Aud.6 Payments (number) Payments (number) Sp.27 Time (days) Cost (% of claim) DTF score for paying taxes (0–100) Sp.27 Time (days) Cost (% of claim) DTF score for enforcing contract Time (days) Cost (% of claim) DTF score for enforcing contract Time (days) Cost (% of claim) DTF score for paying taxes (0–100) Sp.27 Time (days) Cost (% of claim) DTF score for paying taxes (0–100) Sp.27 Time (days) Cost (% of claim) DTF score for paying taxes (0–100) Sp.27 Time (days) Cost (% of claim) DTF score f	rs) 59.33 rs) 200 72 rs) 78 378 rs) 156
DTF score for starting a business (0–100) Procedures (number) Time (days) Time	rs) 59.33 rs) 200 72 rs) 78 378 rs) 156
DTF score for starting a business (0–100) Procedures (number) Time (days) Time	rs) 59.33 rs) 200 72 rs) 78 378 rs) 156
Time (days) Cost (% of income per capita) 10.7 Credit bureau coverage (% of adults) 16.4 Border compliance (hours) Cost (% of income per capita) 10.7 Credit bureau coverage (% of adults) 10.0 Cost (% of adults) 10.0 Credit bureau coverage (% of adults) 10.0 Cost (% of adults) 10.0 Credit bureau coverage (% of adults) 10.0 Credit bureau coverage (% of adults) 10.0 Credit bureau coverage (% of adults) 10.0 Cost (% of adults) 10.0 Credit bureau coverage (% of adults) 10.0 Cost (% of inecome per capita) 10.0 Credit bureau coverage (% of adults) 10.0 Credit bureau coverage (% of adults) 10.0 Credit bureau coverage (% of adults) 10.0 Cost (% of adults) 10.0 Extent of director liability investors (rank) 10.0 Extent of director liability investors (0–100) 10.0 10.0 10.0 10.0 10.0 10.0 10.0	72) 78 378 rs) 156
Minimum capital (% of income per capita) Dealing with construction permits (rank) DTF score for dealing with construction permits (0–100) Time (days) Descripting electricity (rank) DTF score for getting electricity (0–100) DESCRIPTION Time (days) DTF score for getting electricity (0–100) DESCRIPTION SPANOR Procedures (number) 15 Extent of disclosure index (0–10) Extent of director liability index (0–10) Extent of director liability index (0–10) Extent of shareholder rights index (0–10) Extent of ownership and control index (0–10) DOCUMENTARY COMPILIANCE (US\$) DOCUMENTARY COMPILIANCE (US\$) Border compliance (US\$) Border compliance (US\$) Border compliance (US\$) Extent of shareholder rights index (0–10) Extent of ownership and control index (0–10) Extent of corporate transparency index (0–10) DOCUMENTARY COMPILIANCE (US\$) Border compliance (US\$) Enforcing contracts (rank) DTF score for getting electricity (0–100) SAGE (1) Paying taxes (rank) DTF score for paying taxes (0–100) DOCUMENTARY COMPILIANCE (US\$) Enforcing contracts (rank) DTF score for enforcing contract Time (days) Cost (% of income per capita) Reliability of supply and transparency of tariffs index (0–8) 4 Time (hours per year) Total tax rate (% of profit) 20 Cost to export Documentary compliance (US\$) Border compliance (US\$) Extent of disclosure index (0–10) Extent of director liability index (0–10) Extent of shareholder rights index (0–10) Extent of comporate transparency index (0–10) Extent of corporate transparency index (0–10) Extent of corporate transparency index (0–10) Entent of corporate transparency index (0–10) Extent of circle with care transparency index (0–10) Extent of corporate transparency index (0–10) Ex	78 378 rs) 156
Dealing with construction permits (rank) DTF score for dealing with construction permits (0–100) Procedures (number) Time (days) Cost (% of warehouse value) Desting electricity (rank) DFF score for getting electricity (rank) DFF score for potecting minority investors (0–100) Extent of disclosure index (0–10) Extent of shareholder rights index (0–10) Extent of shareholder rights index (0–10) Extent of ownership and control index (0–10) Extent of ownership and control index (0–10) Extent of corporate transparency index (0–10) Extent of corporate tra	378 rs) 156
Procedures (number) Time (days) Cost (% of warehouse value) Getting electricity (rank) Procedures (number) Time (days) Getting electricity (number) Time (days) DTF score for protecting minority investors (0–100) Time (days) Cost (% of warehouse value) Building quality control index (0–15) Getting electricity (rank) Procedures (number) Time (days) Cost (% of income per capita) Reliability of supply and transparency of tariffs index (0–8) DTF score for protecting minority investors (0–100) Time (days) DTF score for protecting minority investors (0–100) Time (days) DTF score for protecting minority investors (0–100) Time (days) DTF score for getting electricity (0–100) Time (days) DTF score for paying taxes (nank) Time (days) Time to import Documentary compliance (hours) Cost to import Documentary compliance (US\$) Extent of shareholder rights index (0–10) Time (days) Extent of ownership and control index (0–10) Time (days) DTF score for getting electricity (0–100) Time (days) DTF score for paying taxes (nank) Time (days) Cost (% of income per capita) Adv.6 Payments (number per year) Time (hours per year) Time (days) Cost (% of claim) Quality of judicial processes ind Time to import Time to import Time to import Time to import To disclosure index (0–10) To disclosure index (0–10) Time (dours) Time (days) Time to import Time to import To disclosure index (0–10) Time (days) Time to import Time (days) Time to import Time (days) Time to import Time (days) Time to index (0–10) To disclosure index (0–10) Time (days) Time to index (0–10) To disclosure index (0–10) Time (days) Time to index (0–10) To disclosure index (0–10) Time (days) Time to index (0–10) To disclosure index (0–10) Time (days) Time to index (0–10) To disclosure index (0–10) To disclosure index (0–10) To disclosure index (0–10) To disclosure ind	rs) 156
Procedures (number) 15 Extent of disclosure index (0-10) 5 Documentary compliance (hour limite (days) 188 Extent of director liability index (0-10) 5 Border compliance (hours) 6 Ease of shareholder suits index (0-10) 8 Cost to import Documentary compliance (hours) 8 Cost (% of warehouse value) 0.6 Ease of shareholder suits index (0-10) 8 Cost to import Documentary compliance (US\$) 8 Cost to import Documentary compliance (US\$) 8 Cost to import Extent of shareholder rights index (0-10) 3 Border compliance (US\$) 8 Cost to import Extent of ownership and control index (0-10) 5 Extent of corporate transparency index (0-10) 5 Extent of corporate transparency index (0-10) 5 Extent of corporate transparency index (0-10) 5 Enforcing contracts (rank) Procedures (number) 8 Paying taxes (rank) 136 DTF score for enforcing contract (rank) DTF score for enforcing contract (rank) DTF score for enforcing contract (rank) Payments (number per year) 35 Cost (% of claim) Reliability of supply and transparency of tariffs index (0-8) 4 Time (hours per year) 256 Quality of judicial processes indicated in the contract of income per capital (value) 23.3	
Time (days) Cost (% of warehouse value) Building quality control index (0–15) Building quality control index (0–15) Building electricity (rank) DIF score for getting electricity (0–100) Time (days) Cost (% of income per capita) Reliability of supply and transparency of tariffs index (0–8) Extent of idirector liability index (0–10) Extent of director liability index (0–10) Extent of director liability index (0–10) Extent of ownership and control index (0–10) Extent of corporate transparency index (0–10) Enforcing contracts (rank) DIF score for enforcing contract Time (days) Cost (% of income per capita) Reliability of supply and transparency of tariffs index (0–8) 4 Time (hours) Enforcing contracts (rank) DIF score for enforcing contract Time (days) Cost (% of claim) Time (hours) A Quality of judicial processes ind Total tax rate (% of profit) 32.3	
Building quality control index (0–15) Getting electricity (rank) DTF score for getting electricity (0–100) 8 Procedures (number) Time (days) Cost (% of income per capita) Reliability of supply and transparency of tariffs index (0–8) Reliability of supply and transparency of tariffs index (0–8) 4.0 Extent of shareholder rights index (0–10) Extent of shareholder rights index (0–10) 5 Extent of cownership and control index (0–10) 5 Extent of corporate transparency index (0–10) 5 Paying taxes (rank) DTF score for paying taxes (0–100) 5 Paying taxes (rank) DTF score for paying taxes (0–100) Time (hours per year) Time (hours per year) Total tax rate (% of profit) 3 Cost (% of profit) 3 Coulity of judicial processes individual processes in	84
Extent of ownership and control index (0-10) 3 Border compliance (US\$) Getting electricity (rank) 129 Extent of corporate transparency index (0-10) 5 DTF score for getting electricity (0-100) 58.46 Procedures (number) 8 Paying taxes (rank) 136 Time (days) 82 DTF score for paying taxes (0-100) 59.27 Cost (% of income per capita) 404.6 Payments (number per year) 35 Cost (% of claim) Reliability of supply and transparency of tariffs index (0-8) 4 Time (hours per year) 256 Total tax rate (% of profit) 32.3	63
DTF score for getting electricity (0–100) Procedures (number) Time (days) Cost (% of income per capita) Reliability of supply and transparency of tariffs index (0–8) Reliability of supply and transparency of tariffs index (0–8) Base Paying taxes (rank) DTF score for paying taxes (0–100) DTF score for paying taxes (0–100) DTF score for paying taxes (0–100) Time (hours per year) Total tax rate (% of profit) Sacratic frank) DTF score for enforcing contracts (rank) DTF score for enforcing contracts (rank) DTF score for enforcing contracts (rank) Time (days) Cost (% of claim) Time (hours per year) Total tax rate (% of profit) 32.3	265
Procedures (number) Reliability of supply and transparency of tariffs index (0–8) Paying taxes (rank) 136 DTF score for enforcing contract of paying taxes (0–100) DTF score for paying taxes (0–100) DTF score for enforcing contract of paying taxes (0–100) Time (days) Cost (% of claim) Time (hours per year) Total tax rate (% of profit) 32.3	91
Cost (% of income per capita) 404.6 Payments (number per year) 35 Cost (% of claim) Reliability of supply and transparency of tariffs index (0–8) 4 Time (hours per year) 256 Quality of judicial processes ind Total tax rate (% of profit) 32.3	cts (0–100) 57.62
Reliability of supply and transparency of tariffs index (0–8) 4 Time (hours per year) 256 Quality of judicial processes ind Total tax rate (% of profit) 32.3	581 25.2
✓ Registering property (rank) 122 Postfiling index (0−100) 31.01 Resolving insolvency (rank)	154
DTF score for registering property (0–100) 54.31 DTF score for registering property (0–100)	
Procedures (number) 6 Time (years)	3.0
Time (days) 75 Cost (% of estate) Cost (% of property value) 4.6 Recovery rate (cents on the doll	28.5 llar) 18.4
Quality of land administration index (0–30) 7.5 Strength of insolvency framewo	
HAITI Latin America & Caribbean GNI per capita (US\$)	820
Ease of doing business rank (1–190) 181 Overall distance to frontier (DTF) score (0–100) 38.66 Population	10,711,067
Starting a business (rank) 188 Getting credit (rank) 175 ✓ Trading across borders (rank) 189 OFF range for parties and the control of the	
DTF score for starting a business (0–100) 33.61 DTF score for getting credit (0–100) 10.00 DTF score for trading across both strength of legal rights index (0–12) 2 Time to export	orders (0–100) 76.69
Time (days) 97 Depth of credit information index (0–8) 0 Documentary compliance (hour	
Cost (% of income per capita) 219.3 Credit bureau coverage (% of adults) 0.0 Border compliance (hours) Minimum capital (% of income per capita) 15.5 Credit registry coverage (% of adults) 1.6 Cost to export	28
Documentary compliance (US\$)	
Dealing with construction permits (rank) 166 Protecting minority investors (rank) 188 Border compliance (US\$) DTF score for dealing with construction permits (0–100) 53.76 DTF score for protecting minority investors (0–100) 20.00 Time to import	368
Procedures (number) 12 Extent of disclosure index (0–10) 2 Documentary compliance (hour	
Time (days) 80 Extent of director liability index (0–10) 3 Border compliance (hours) Cost (% of warehouse value) 14.9 Ease of shareholder suits index (0–10) 4 Cost to import	83
Building quality control index (0–15) 5.0 Extent of shareholder rights index (0–10) 2 Documentary compliance (US\$)	
Extent of ownership and control index (0–10) 1 Border compliance (US\$) Getting electricity (rank) 139 Extent of corporate transparency index (0–10) 0	583
DTF score for getting electricity (0–100) 54.82 Enforcing contracts (rank)	123
Procedures (number) 4 Paying taxes (rank) 159 DTF score for enforcing contract Time (days) 60 DTF score for paying taxes (0–100) 53.10 Time (days)	cts (0–100) 52.49 530
Cost (% of income per capita) 3,708.5 Payments (number per year) 47 Cost (% of claim)	42.6
Reliability of supply and transparency of tariffs index (0–8) 0 Time (hours per year) 184 Quality of judicial processes ind	dex (0–18) 7.0
Total tax rate (% of profit) 40.3 Registering property (rank) 180 Postfilling index (0–100) 26.79 Resolving insolvency (rank)	169
DTF score for registering property (0–100) 32.10 DTF score for resolving insolven	
Procedures (number) 5 Time (years) Time (days) 312 Cost (% of estate)	NO PRACTICE NO PRACTICE
Cost (% of property value) 7.0 Recovery rate (cents on the doll	
Quality of land administration index (0–30) 2.5 Strength of insolvency framewo	
HONDURAS Latin America & Caribbean GNI per capita (USS) Ease of doing business rank (1–190) 105 Overall distance to frontier (DTF) score (0–100) 59.09 Population	2,270 8,075,060
Starting a business (rank) 148 Getting credit (rank) 7 X Trading across borders (rank)	
DTF score for starting a business (0–100) 7.02 DTF score for getting credit (0–100) 85.00 DTF score for trading across bolders (valid) DTF score for starting a business (0–100) 7.02 DTF score for getting credit (0–100) 85.00 DTF score for trading across bolders (valid)	
Procedures (number) 11 Strength of legal rights index (0–12) 9 Time to export Time (days) 13 Depth of credit information index (0–8) 8 Documentary compliance (hour	**\ 10
Time (days) 13 Depth of credit information index (0–8) 8 Documentary compliance (hour Cost (% of income per capita) 41.1 Credit bureau coverage (% of adults) 60.5 Border compliance (hours)	rs) 48 88
Minimum capital (% of income per capita) 0.0 Credit registry coverage (% of adults) 22.8 Cost to export	,
Dealing with construction permits (rank) 84 Protecting minority investors (rank) 132 Border compliance (US\$)	80 601
DTF score for dealing with construction permits (0–100) 69.57 DTF score for protecting minority investors (0–100) 43.33 Time to import	,
Procedures (number) 15 Extent of disclosure index (0–10) 3 Documentary compliance (hour Time (days) 89 Extent of director liability index (0–10) 8 Border compliance (hours)	rs) 72 96
Cost (% of warehouse value) 6.0 Ease of shareholder suits index (0–10) 6 Cost to import	
Building quality control index (0–15) 10.0 Extent of shareholder rights index (0–10) 5 Documentary compliance (US\$) Extent of ownership and control index (0–10) 2 Border compliance (US\$)	70 483
Getting electricity (rank) 144 Extent of corporate transparency index (0–10) 2	
DTF score for getting electricity (0–100) 53.66 Procedures (number) 7 Paying taxes (rank) 152 Enforcing contracts (rank) DTF score for enforcing contract	151 cts (0–100) 45.54
Time (days) 39 DTF score for paying taxes (0–100) 54.97 Time (days)	920
Cost (% of income per capita) 775.1 Payments (number per year) 48 Cost (% of claim) Reliability of supply and transparency of tariffs index (0–8) 0 Time (hours per year) 224 Quality of judicial processes ind	35.2 dex (0–18) 7.5
Total tax rate (% of profit) 44.4	
Registering property (rank) 85 Postfiling index (0-100) 48.07 Resolving insolvency (rank) DTF score for registering property (0-100) 64.26 DTF score for resolving insolven	
	ncy (0–100) 31.66 3.8
Procedures (number) 6 Time (years)	14.5
Procedures (number) 6 Ilme (years) Time (days) 22 Cost (% of estate) Cost (% of property value) 5.7 Recovery rate (cents on the doll	

HONG KONG SAD GUNA			ii iiiakiiig it e	asier to do business	
HONG KONG SAR, CHINA Ease of doing business rank (1–190)	4	East Asia & Pacific Overall distance to frontier (DTF) score (0–100)	84.21	GNI per capita (US\$) Population	41,000 7,305,700
✓ Starting a business (rank)	3	Getting credit (rank)	20	Trading across borders (rank)	42
DTF score for starting a business (0–100)	98.20	DTF score for getting credit (0–100)	75.00	DTF score for trading across borders (0–100)	88.94
Procedures (number)	2	Strength of legal rights index (0-12)	8	Time to export	
Time (days) Cost (% of income per capita)	1.5 0.6	Depth of credit information index (0–8) Credit bureau coverage (% of adults)	7 100.0	Documentary compliance (hours) Border compliance (hours)	1 19
Minimum capital (% of income per capita)	0.0	Credit bureau coverage (% of adults) Credit registry coverage (% of adults)	0.0	Cost to export	19
		,		Documentary compliance (US\$)	57
Dealing with construction permits (rank)	5	Protecting minority investors (rank)	3	Border compliance (US\$)	282
DTF score for dealing with construction permits (0–10) Procedures (number)	0) 84.82 11	DTF score for protecting minority investors (0–100) Extent of disclosure index (0–10)	80.00 10	Time to import Documentary compliance (hours)	1
Time (days)	72	Extent of disclosure index (0 10)	8	Border compliance (hours)	19
Cost (% of warehouse value)	0.7	Ease of shareholder suits index (0–10)	9	Cost to import	
Building quality control index (0–15)	12.0	Extent of shareholder rights index (0–10) Extent of ownership and control index (0–10)	9 4	Documentary compliance (US\$) Border compliance (US\$)	57 266
Getting electricity (rank)	3	Extent of corporate transparency index (0–10)	8	Border compliance (05\$)	200
DTF score for getting electricity (0–100)	99.02			Enforcing contracts (rank)	21
Procedures (number)	3	Paying taxes (rank)	3	DTF score for enforcing contracts (0–100)	72.57
Time (days) Cost (% of income per capita)	27 1.4	DTF score for paying taxes (0–100) Payments (number per year)	98.69 3	Time (days) Cost (% of claim)	360 21.2
Reliability of supply and transparency of tariffs index (0-		Time (hours per year)	74	Quality of judicial processes index (0–18)	11.0
		Total tax rate (% of profit)	22.9		
Registering property (rank)	61	Postfiling index (0–100)	98.62	Resolving insolvency (rank)	28
DTF score for registering property (0–100) Procedures (number)	69.79 5			DTF score for resolving insolvency (0–100) Time (years)	75.06 0.8
Time (days)	27.5			Cost (% of estate)	5.0
Cost (% of property value)	7.7			Recovery rate (cents on the dollar)	87.2
Quality of land administration index (0–30)	23.0			Strength of insolvency framework index (0–16)	9.0
HUNGARY		OECD high income		GNI per capita (US\$)	12,990
Ease of doing business rank (1–190)	41	Overall distance to frontier (DTF) score (0–100)	73.07	Population	9,844,686
Starting a business (rank)	75	Getting credit (rank)	20	Trading across borders (rank)	1
DTF score for starting a business (0–100)	87.28	DTF score for getting credit (0–100)	75.00	DTF score for trading across borders (0–100)	100.00
Procedures (number) Time (days)	6 7	Strength of legal rights index (0–12) Depth of credit information index (0–8)	10 5	Time to export Documentary compliance (hours)	1
Cost (% of income per capita)	7.1	Credit bureau coverage (% of adults)	89.8	Border compliance (hours)	0
Minimum capital (% of income per capita)	45.5	Credit registry coverage (% of adults)	0.0	Cost to export	_
				Documentary compliance (US\$)	0
Dealing with construction permits (rank) DTF score for dealing with construction permits (0–10)	69 71.70	Protecting minority investors (rank) DTF score for protecting minority investors (0–100)	55.00	Border compliance (US\$) Time to import	0
Procedures (number)	17	Extent of disclosure index (0–10)	2	Documentary compliance (hours)	1
Time (days)	202	Extent of director liability index (0-10)	4	Border compliance (hours)	0
Cost (% of warehouse value)	0.2	Ease of shareholder suits index (0–10)	6	Cost to import	0
Building quality control index (0–15)	13.0	Extent of shareholder rights index (0–10) Extent of ownership and control index (0–10)	8 6	Documentary compliance (US\$) Border compliance (US\$)	0
Getting electricity (rank)	121	Extent of corporate transparency index (0–10)	7	Border compilance (054)	Ü
DTF score for getting electricity (0–100)	60.13			✓ Enforcing contracts (rank)	8
Procedures (number) Time (days)	5 257	✓ Paying taxes (rank) DTF score for paying taxes (0–100)	77 74.46	DTF score for enforcing contracts (0–100) Time (days)	75.79 395
Cost (% of income per capita)	93.9	Payments (number per year)	11	Cost (% of claim)	15.0
Reliability of supply and transparency of tariffs index (0-		Time (hours per year)	277	Quality of judicial processes index (0–18)	12.0
5 (1)	2.0	Total tax rate (% of profit)	46.5		
Registering property (rank) DTF score for registering property (0–100)	28 80.08	Postfiling index (0–100)	75.79	Resolving insolvency (rank) DTF score for resolving insolvency (0–100)	63 51.25
Procedures (number)	4			Time (years)	2.0
Time (days)	17.5			Cost (% of estate)	14.5
Cost (% of property value)	5.0 26.0			Recovery rate (cents on the dollar)	43.0 9.0
Quality of land administration index (0–30)	26.0			Strength of insolvency framework index (0–16)	
ICELAND Ease of doing business rank (1–190)	20	OECD high income Overall distance to frontier (DTF) score (0–100)	78.91	GNI per capita (US\$) Population	49,730 330,823
				•	
Starting a business (rank) DTF score for starting a business (0–100)	92.64	Getting credit (rank) DTF score for getting credit (0–100)	62 60.00	Trading across borders (rank) DTF score for trading across borders (0–100)	66 80.27
Procedures (number)	92.04	Strength of legal rights index (0–100)	5	Time to export	60.27
Time (days)	3.5	Depth of credit information index (0–8)	7	Documentary compliance (hours)	2
Cost (% of income per capita)	2.0	Credit bureau coverage (% of adults)	100.0	Border compliance (hours)	36
Minimum capital (% of income per capita)	7.6	Credit registry coverage (% of adults)	0.0	Cost to export Documentary compliance (US\$)	40
Dealing with construction permits (rank)	70	Protecting minority investors (rank)	22	Border compliance (US\$)	655
DTF score for dealing with construction permits (0-10)		DTF score for protecting minority investors (0–100)	70.00	Time to import	
Procedures (number)	17	Extent of disclosure index (0–10)	7	Documentary compliance (hours)	3
Time (days) Cost (% of warehouse value)	84 0.4	Extent of director liability index (0–10) Ease of shareholder suits index (0–10)	5 8	Border compliance (hours) Cost to import	24
Building quality control index (0–15)	8.0	Extent of shareholder rights index (0–10)	8	Documentary compliance (US\$)	0
		Extent of ownership and control index (0-10)	7	Border compliance (US\$)	655
Getting electricity (rank)	9 92.24	Extent of corporate transparency index (0–10)	7	Enforcing contracts (rank)	วา
DTF score for getting electricity (0–100) Procedures (number)	92.24	Paying taxes (rank)	29	Enforcing contracts (rank) DTF score for enforcing contracts (0–100)	69.10
Time (days)	22	DTF score for paying taxes (0–100)	84.88	Time (days)	417
Cost (% of income per capita)	10.6	Payments (number per year)	21	Cost (% of claim)	9.0
Reliability of supply and transparency of tariffs index (0-	-8) 7	Time (hours per year) Total tax rate (% of profit)	140 30.1	Quality of judicial processes index (0–18)	7.5
			89.15	Resolving insolvency (rank)	14
Registering property (rank)	15	Postfiling index (0–100)			
DTF score for registering property (0–100)	86.61	rostilling illuex (0=100)	03.13	DTF score for resolving insolvency (0–100)	81.70
DTF score for registering property (0–100) Procedures (number)	86.61 3	rostilling linex (0-100)	03.13	DTF score for resolving insolvency (0–100) Time (years)	1.0
DTF score for registering property (0–100) Procedures (number) Time (days)	86.61 3 3.5	rosulling lideA (0–100)	03.13	DTF score for resolving insolvency (0–100) Time (years) Cost (% of estate)	1.0 3.5
DTF score for registering property (0–100) Procedures (number)	86.61 3	rosulling lidex (0–100)	03.13	DTF score for resolving insolvency (0–100) Time (years)	1.0

✗ Change making it more difficult to do business

	INDIA			South Asia	II Making it e	easie	er to do business	1,590
	Ease of doing business rank (1–190)	130		Overall distance to frontier (DTF) score (0–100)	55.27		Population	1,311,050,527
	Starting a business (rank)	155		Getting credit (rank)	44	~	Trading across borders (rank)	143
	DTF score for starting a business (0–100) Procedures (number)	74.31 12.9		DTF score for getting credit (0–100) Strength of legal rights index (0–12)	65.00 6		DTF score for trading across borders (0–100) Time to export	57.61
	Time (days) Cost (% of income per capita)	26 13.8		Depth of credit information index (0–8) Credit bureau coverage (% of adults)	7 21.4		Documentary compliance (hours) Border compliance (hours)	38.4 106.1
	Minimum capital (% of income per capita)	0.0		Credit buleau coverage (% of adults) Credit registry coverage (% of adults)	0.0		Cost to export	
	Dealing with construction permits (rank)	185		Protecting minority investors (rank)	13		Documentary compliance (US\$) Border compliance (US\$)	91.9 413.1
	DTF score for dealing with construction permits (0–100)	32.83		DTF score for protecting minority investors (0–100)	73.33		Time to import	
	Procedures (number) Time (days)	35.1 190		Extent of disclosure index (0–10) Extent of director liability index (0–10)	7 6		Documentary compliance (hours) Border compliance (hours)	61.3 283.3
	Cost (% of warehouse value)	25.9		Ease of shareholder suits index (0–10)	7		Cost to import	
	Building quality control index (0–15)	11.5		Extent of shareholder rights index (0–10) Extent of ownership and control index (0–10)	10 8		Documentary compliance (US\$) Border compliance (US\$)	134.8 574
~	Getting electricity (rank)	26		Extent of corporate transparency index (0–10)	6	.,	Fufavaina santuasta (rank)	172
	DTF score for getting electricity (0–100) Procedures (number)	85.09 5	~		172	•	Enforcing contracts (rank) DTF score for enforcing contracts (0–100)	35.19
	Time (days) Cost (% of income per capita)	45.9 133.2		DTF score for paying taxes (0–100) Payments (number per year)	46.58 25		Time (days) Cost (% of claim)	1,420 39.6
	Reliability of supply and transparency of tariffs index (0–8)	7		Time (hours per year)	241		Quality of judicial processes index (0–18)	9.0
	Registering property (rank)	138		Total tax rate (% of profit) Postfiling index (0–100)	60.6 4.27		Resolving insolvency (rank)	136
	DTF score for registering property (0–100)	50.00		. ostiming mack to 1007			DTF score for resolving insolvency (0–100)	32.75
	Procedures (number) Time (days)	7 46.8					Time (years) Cost (% of estate)	4.3 9.0
	Cost (% of property value)	7.7					Recovery rate (cents on the dollar)	26.0
_	Quality of land administration index (0–30)	7.0					Strength of insolvency framework index (0–16)	6.0
	INDONESIA Ease of doing business rank (1–190)	91		East Asia & Pacific Overall distance to frontier (DTF) score (0–100)	61.52		GNI per capita (US\$) Population	3,440 257,563,815
~	Starting a business (rank)	151	/	Getting credit (rank)	62	,	Trading across borders (rank)	108
	DTF score for starting a business (0–100)	76.43		DTF score for getting credit (0–100)	60.00		DTF score for trading across borders (0–100)	65.87
	Procedures (number) Time (days)	11.2 24.9		Strength of legal rights index (0–12) Depth of credit information index (0–8)	6 6		Time to export Documentary compliance (hours)	61.3
	Cost (% of income per capita) Minimum capital (% of income per capita)	19.4 0.0		Credit bureau coverage (% of adults) Credit registry coverage (% of adults)	0.0 51.8		Border compliance (hours) Cost to export	53.3
	willimini capital (% of income per capita)			Credit registry coverage (% or addits)			Documentary compliance (US\$)	138.8
	Dealing with construction permits (rank) DTF score for dealing with construction permits (0–100)	116 65.73		Protecting minority investors (rank) DTF score for protecting minority investors (0–100)	70 56.67		Border compliance (US\$) Time to import	253.7
	Procedures (number)	17		Extent of disclosure index (0-10)	10		Documentary compliance (hours)	132.9
	Time (days) Cost (% of warehouse value)	200.2 5.1		Extent of director liability index (0–10) Ease of shareholder suits index (0–10)	5 2		Border compliance (hours) Cost to import	99.4
	Building quality control index (0–15)	13.0		Extent of shareholder rights index (0-10)	6		Documentary compliance (US\$)	164.4
7	Getting electricity (rank)	49		Extent of ownership and control index (0-10) Extent of corporate transparency index (0-10)	6 5		Border compliance (US\$)	382.6
	DTF score for getting electricity (0–100) Procedures (number)	80.92 4.8	,	Paying taxes (rank)	104	~	Enforcing contracts (rank) DTF score for enforcing contracts (0–100)	166 38.15
	Time (days)	57.7	•	DTF score for paying taxes (0–100)	69.25		Time (days)	471
	Cost (% of income per capita) Reliability of supply and transparency of tariffs index (0–8)	357.0 6		Payments (number per year) Time (hours per year)	43 221		Cost (% of claim) Quality of judicial processes index (0–18)	115.7 7.8
				Total tax rate (% of profit)	30.6			
~	Registering property (rank) DTF score for registering property (0–100)	118 55.72		Postfiling index (0–100)	76.49		Resolving insolvency (rank) DTF score for resolving insolvency (0–100)	76 46.46
	Procedures (number)	5					Time (years)	1.9
	Time (days) Cost (% of property value)	27.4 10.8					Cost (% of estate) Recovery rate (cents on the dollar)	21.6 31.2
	Quality of land administration index (0–30)	12.3					Strength of insolvency framework index (0–16)	9.5
	IRAN, ISLAMIC REP. Ease of doing business rank (1–190)	120		Middle East & North Africa Overall distance to frontier (DTF) score (0–100)	57.26		GNI per capita (US\$) Population	6,019 79,109,272
	Starting a business (rank)	102		Getting credit (rank)	101	,	Trading across borders (rank)	170
	DTF score for starting a business (0–100)	85.06		DTF score for getting credit (0–100)	45.00		DTF score for trading across borders (0–100)	40.66
	Procedures (number) Time (days)	8.5 15.5		Strength of legal rights index (0–12) Depth of credit information index (0–8)	2 7		Time to export Documentary compliance (hours)	152
	Cost (% of income per capita)	1.1		Credit bureau coverage (% of adults)	50.5		Border compliance (hours)	101
	Minimum capital (% of income per capita)	0.0		Credit registry coverage (% of adults)	51.0		Cost to export Documentary compliance (US\$)	143
	Dealing with construction permits (rank)	27		Protecting minority investors (rank)	165		Border compliance (US\$)	565
	DTF score for dealing with construction permits (0–100) Procedures (number)	78.50 15		DTF score for protecting minority investors (0–100) Extent of disclosure index (0–10)	35.00 7		Time to import Documentary compliance (hours)	270
	Time (days) Cost (% of warehouse value)	99 1.7		Extent of director liability index (0–10) Ease of shareholder suits index (0–10)	4 1		Border compliance (hours) Cost to import	141
	Building quality control index (0–15)	12.5		Extent of shareholder rights index (0-10)	4		Documentary compliance (US\$)	197
	Getting electricity (rank)	94		Extent of ownership and control index (0-10) Extent of corporate transparency index (0-10)	3 2		Border compliance (US\$)	660
	DTF score for getting electricity (0–100)	69.15					Enforcing contracts (rank)	70
	Procedures (number) Time (days)	6 77		Paying taxes (rank) DTF score for paying taxes (0–100)	100 69.79		DTF score for enforcing contracts (0–100) Time (days)	60.00 505
	Cost (% of income per capita)	828.6		Payments (number per year)	20		Cost (% of claim)	17.0
	Reliability of supply and transparency of tariffs index (0–8)	5		Time (hours per year) Total tax rate (% of profit)	344 44.1		Quality of judicial processes index (0–18)	5.5
	Registering property (rank)	86 64 17		Postfiling index (0–100)	78.81		Resolving insolvency (rank)	156
	DTF score for registering property (0–100) Procedures (number)	64.17 7					DTF score for resolving insolvency (0–100) Time (years)	25.25 4.5
	Time (days) Cost (% of property value)	12 5.7					Cost (% of estate) Recovery rate (cents on the dollar)	15.0 17.9
	Quality of land administration index (0–30)	15.0					Strength of insolvency framework index (0–16)	5.0

			✓ Refor	m making it eas	ier to do business X Change making it more di	fficult to do busines
IRAQ Ease of doi	ng business rank (1–190)	165	Middle East & North Africa Overall distance to frontier (DTF) score (0–100)	45.61	GNI per capita (US\$) Population	5,550 36,423,395
	business (rank)	164	Getting credit (rank)	181	Trading across borders (rank)	179
DTF score for Procedures (r	r starting a business (0–100)	71.32 9.5	DTF score for getting credit (0–100) Strength of legal rights index (0–12)	5.00	DTF score for trading across borders (0–100) Time to export	23.51
Time (days)	numbery	34.5	Depth of credit information index (0–8)	Ö	Documentary compliance (hours)	504
Cost (% of in	ncome per capita)	51.9	Credit bureau coverage (% of adults)	0.0	Border compliance (hours)	69
	pital (% of income per capita)	18.6	Credit registry coverage (% of adults)	0.0	Cost to export Documentary compliance (US\$)	1,800
	th construction permits (rank) dealing with construction permits (0–100)	104 67.66	Protecting minority investors (rank) DTF score for protecting minority investors (0–100)	123 45.00	Border compliance (US\$) Time to import	1,018
Procedures (r		11	Extent of disclosure index (0–10)	45.00	Documentary compliance (hours)	176
Time (days)		167	Extent of director liability index (0–10)	5	Border compliance (hours)	131
	varehouse value)	0.3 5.5	Ease of shareholder suits index (0–10) Extent of shareholder rights index (0–10)	5 8	Cost to import	000
bulluling qual	lity control index (0–15)	5.5	Extent of shareholder rights index (0–10) Extent of ownership and control index (0–10)	3	Documentary compliance (US\$) Border compliance (US\$)	900 644
Getting ele	ectricity (rank)	133	Extent of corporate transparency index (0–10)	2	border compliance (054)	044
	r getting electricity (0–100)	57.51			Enforcing contracts (rank)	138
Procedures (r Time (days)	number)	6 56	Paying taxes (rank) DTF score for paying taxes (0–100)	52 80.86	DTF score for enforcing contracts (0–100) Time (days)	48.94 520
	ncome per capita)	279.2	Payments (number per year)	14	Cost (% of claim)	28.1
Reliability of s	supply and transparency of tariffs index (0–8)	0	Time (hours per year) Total tax rate (% of profit)	312 27.8	Quality of judicial processes index (0–18)	2.0
Registering	property (rank)	115	Postfiling index (0–100)	84.86	Resolving insolvency (rank)	169
	r registering property (0–100)	56.28			DTF score for resolving insolvency (0–100)	0.00
Procedures (r	number)	5			Time (years)	NO PRACTICE
Time (days)	roperty value)	51 7.9			Cost (% of estate) Recovery rate (cents on the dollar)	NO PRACTICE 0.0
	nd administration index (0–30)	10.5			Strength of insolvency framework index (0–16)	0.0
IRELANI	D		OECD high income		GNI per capita (US\$)	46,680
	ng business rank (1–190)	18	Overall distance to frontier (DTF) score (0–100)	79.53	Population	4,640,703
✓ Starting a k	husiness (rank)	10	Getting credit (rank)	32	Trading across borders (rank)	47
	r starting a business (0–100)	95.91	DTF score for getting credit (0–100)	70.00	DTF score for trading across borders (0–100)	87.25
Procedures (r		3	Strength of legal rights index (0-12)	7	Time to export	
Time (days)		5	Depth of credit information index (0–8)	7	Documentary compliance (hours)	1
	ncome per capita) pital (% of income per capita)	0.2 0.0	Credit bureau coverage (% of adults) Credit registry coverage (% of adults)	100.0 0.0	Border compliance (hours) Cost to export	24
wiii iii dair ca	pital (70 of illeonic per capita)	0.0	credit registry coverage (70 or addres)	0.0	Documentary compliance (US\$)	75
	th construction permits (rank)	38	Protecting minority investors (rank)	13	Border compliance (US\$)	305
DTF score for Procedures (r	dealing with construction permits (0–100)	76.01 10	DTF score for protecting minority investors (0–100) Extent of disclosure index (0–10)	73.33 9	Time to import Documentary compliance (hours)	1
Time (days)	number)	149.5	Extent of disclosure index (0–10) Extent of director liability index (0–10)	8	Border compliance (hours)	24
Cost (% of w	varehouse value)	5.4	Ease of shareholder suits index (0-10)	9	Cost to import	
Building qual	lity control index (0–15)	13.0	Extent of shareholder rights index (0–10)	7 4	Documentary compliance (US\$)	75
Getting ele	ectricity (rank)	33	Extent of ownership and control index (0–10) Extent of corporate transparency index (0–10)	7	Border compliance (US\$)	253
DTF score for	r getting electricity (0–100)	84.19			Enforcing contracts (rank)	90
Procedures (r Time (days)	number)	5 85	Paying taxes (rank) DTF score for paying taxes (0–100)	94.40	DTF score for enforcing contracts (0–100)	57.88 650
	ncome per capita)	61.9	Payments (number per year)	94.40	Time (days) Cost (% of claim)	26.9
	supply and transparency of tariffs index (0–8)	8	Time (hours per year)	82	Quality of judicial processes index (0–18)	8.5
Dogistorina	property (rank)	41	Total tax rate (% of profit) Postfiling index (0–100)	26.0	Desching inschange (ronk)	17
	r registering property (0–100)	76.28	Postilling index (0–100)	92.70	Resolving insolvency (rank) DTF score for resolving insolvency (0–100)	80.01
Procedures (r		5			Time (years)	0.4
Time (days)		31.5			Cost (% of estate)	9.0
Cost (% of p	roperty value) nd administration index (0–30)	2.5 21.0			Recovery rate (cents on the dollar) Strength of insolvency framework index (0–16)	87.7 10.5
ISRAEL	ia daministration mack (o 30)	2110	OECD high income		GNI per capita (US\$)	35,440
	ng business rank (1–190)	52	Overall distance to frontier (DTF) score (0–100)	71.65	Population	8,380,400
✓ Starting a l			6 W Pr. / 1)		- "	
	hucinocc (rank)	//1		11		50
	business (rank) r starting a business (0–100)	41 92.28	Getting credit (rank) DTF score for getting credit (0–100)	44 65.00	Trading across borders (rank) DTF score for trading across borders (0–100)	59 82.85
DTF score for Procedures (r	r starting a business (0–100)	92.28 4	DTF score for getting credit (0–100) Strength of legal rights index (0–12)	65.00 6	DTF score for trading across borders (0–100) Time to export	59 82.85
DTF score for Procedures (r Time (days)	r starting a business (0–100) number)	92.28 4 12	DTF score for getting credit (0–100) Strength of legal rights index (0–12) Depth of credit information index (0–8)	65.00 6 7	DTF score for trading across borders (0–100) Time to export Documentary compliance (hours)	82.85 13
DTF score for Procedures (r Time (days) Cost (% of in	r starting a business (0–100) number) ncome per capita)	92.28 4 12 3.3	DTF score for getting credit (0–100) Strength of legal rights index (0–12) Depth of credit information index (0–8) Credit bureau coverage (% of adults)	65.00 6 7 72.5	DTF score for trading across borders (0–100) Time to export Documentary compliance (hours) Border compliance (hours)	82.85
DTF score for Procedures (r Time (days) Cost (% of ir Minimum cap	r starting a business (0–100) number) ncome per capita) pital (% of income per capita)	92.28 4 12 3.3 0.0	DTF score for getting credit (0–100) Strength of legal rights index (0–12) Depth of credit information index (0–8) Credit bureau coverage (% of adults) Credit registry coverage (% of adults)	65.00 6 7 72.5 0.0	DTF score for trading across borders (0–100) Time to export Documentary compliance (hours) Border compliance (hours) Cost to export Documentary compliance (US\$)	82.85 13 36 73
DTF score for Procedures (r Time (days) Cost (% of ir Minimum cap	r starting a business (0–100) number) ncome per capita) pital (% of income per capita) th construction permits (rank)	92.28 4 12 3.3 0.0	DTF score for getting credit (0–100) Strength of legal rights index (0–12) Depth of credit information index (0–8) Credit bureau coverage (% of adults) Credit registry coverage (% of adults) Protecting minority investors (rank)	65.00 6 7 72.5 0.0	DTF score for trading across borders (0–100) Time to export Documentary compliance (hours) Border compliance (hours) Cost to export Documentary compliance (US\$) Border compliance (US\$)	82.85 13 36
DTF score for Procedures (r Time (days) Cost (% of in Minimum cap Dealing with	r starting a business (0–100) number) ncome per capita) pital (% of income per capita) th construction permits (rank) dealing with construction permits (0–100)	92.28 4 12 3.3 0.0	DTF score for getting credit (0–100) Strength of legal rights index (0–12) Depth of credit information index (0–8) Credit bureau coverage (% of adults) Credit registry coverage (% of adults) Protecting minority investors (rank) DTF score for protecting minority investors (0–100)	65.00 6 7 72.5 0.0	DTF score for trading across borders (0–100) Time to export Documentary compliance (hours) Border compliance (hours) Cost to export Documentary compliance (US\$) Border compliance (US\$) Time to import	82.85 13 36 73 150
DTF score for Procedures (r Time (days) Cost (% of ir Minimum cap	r starting a business (0–100) number) ncome per capita) pital (% of income per capita) th construction permits (rank) dealing with construction permits (0–100)	92.28 4 12 3.3 0.0	DTF score for getting credit (0–100) Strength of legal rights index (0–12) Depth of credit information index (0–8) Credit bureau coverage (% of adults) Credit registry coverage (% of adults) Protecting minority investors (rank) DTF score for protecting minority investors (0–100) Extent of disclosure index (0–10) Extent of director liability index (0–10)	65.00 6 7 72.5 0.0 9 75.00 7	DTF score for trading across borders (0–100) Time to export Documentary compliance (hours) Border compliance (hours) Cost to export Documentary compliance (US\$) Border compliance (US\$)	82.85 13 36 73
DTF score for Procedures (I Time (days) Cost (% of ir Minimum cap Dealing with DTF score for Procedures (I Time (days) Cost (% of w	r starting a business (0–100) number) ncome per capita) pital (% of income per capita) th construction permits (rank) dealing with construction permits (0–100) number) varehouse value)	92.28 4 12 3.3 0.0 71 71.61 15 209 1.5	DTF score for getting credit (0–100) Strength of legal rights index (0–12) Depth of credit information index (0–8) Credit bureau coverage (% of adults) Credit registry coverage (% of adults) Protecting minority investors (rank) DTF score for protecting minority investors (0–100) Extent of disclosure index (0–10) Extent of director liability index (0–10) Ease of shareholder suits index (0–10)	65.00 6 7 72.5 0.0 9 75.00 7 9	DTF score for trading across borders (0–100) Time to export Documentary compliance (hours) Border compliance (hours) Cost to export Documentary compliance (US\$) Border compliance (US\$) Time to import Documentary compliance (hours) Border compliance (hours) Cost to import	82.85 13 36 73 150 44 64
DTF score for Procedures (I Time (days) Cost (% of ir Minimum cap Dealing with DTF score for Procedures (I Time (days) Cost (% of w	r starting a business (0–100) number) ncome per capita) pital (% of income per capita) th construction permits (rank) redealing with construction permits (0–100) number)	92.28 4 12 3.3 0.0 71 71.61 15 209	DTF score for getting credit (0–100) Strength of legal rights index (0–12) Depth of credit information index (0–8) Credit bureau coverage (% of adults) Credit registry coverage (% of adults) Protecting minority investors (rank) DTF score for protecting minority investors (0–100) Extent of disclosure index (0–10) Ease of shareholder suits index (0–10) Extent of shareholder sights index (0–10) Extent of shareholder rights index (0–10)	65.00 6 7 72.5 0.0 9 75.00 7 9 9	DTF score for trading across borders (0–100) Time to export Documentary compliance (hours) Border compliance (hours) Cost to export Documentary compliance (US\$) Border compliance (US\$) Time to import Documentary compliance (hours) Border compliance (hours) Cost to import Documentary compliance (hours)	82.85 13 36 73 150 44 64 70
DTF score for Procedures (r Time (days) Cost (% of ir Minimum cap Dealing with DTF score for Procedures (r Time (days) Cost (% of w Building qual	r starting a business (0–100) number) ncome per capita) pital (% of income per capita) th construction permits (rank) dealing with construction permits (0–100) number) varehouse value)	92.28 4 12 3.3 0.0 71 71.61 15 209 1.5	DTF score for getting credit (0–100) Strength of legal rights index (0–12) Depth of credit information index (0–8) Credit bureau coverage (% of adults) Credit registry coverage (% of adults) Protecting minority investors (rank) DTF score for protecting minority investors (0–100) Extent of disclosure index (0–10) Extent of director liability index (0–10) Ease of shareholder suits index (0–10)	65.00 6 7 72.5 0.0 9 75.00 7 9	DTF score for trading across borders (0–100) Time to export Documentary compliance (hours) Border compliance (hours) Cost to export Documentary compliance (US\$) Border compliance (US\$) Time to import Documentary compliance (hours) Border compliance (hours) Cost to import	82.85 13 36 73 150 44 64
DTF score for Procedures (r Time (days) Cost (% of ir Minimum cap Dealing with DTF score for Procedures (r Time (days) Cost (% of w Building qual Getting ele DTF score for	r starting a business (0–100) number) ncome per capita) pital (% of income per capita) th construction permits (rank) dealing with construction permits (0–100) number) varehouse value) lity control index (0–15) extricity (rank) r getting electricity (0–100)	92.28 4 12 3.3 0.0 71 71.61 15 209 1.5 13.0 71 75.20	DTF score for getting credit (0–100) Strength of legal rights index (0–12) Depth of credit information index (0–8) Credit bureau coverage (% of adults) Credit registry coverage (% of adults) Protecting minority investors (rank) DTF score for protecting minority investors (0–100) Extent of disclosure index (0–10) Extent of director liability index (0–10) Extent of shareholder suits index (0–10) Extent of shareholder rights index (0–10) Extent of ownership and control index (0–10) Extent of corporate transparency index (0–10)	65.00 6 7 72.5 0.0 9 75.00 7 9 9 7 4	DTF score for trading across borders (0–100) Time to export Documentary compliance (hours) Border compliance (hours) Cost to export Documentary compliance (US\$) Border compliance (US\$) Time to import Documentary compliance (hours) Border compliance (hours) Cost to import Documentary compliance (US\$) Border compliance (US\$) Border compliance (US\$)	82.85 13 36 73 150 44 64 70 307
DTF score for Procedures (r Time (days) Cost (% of ir Minimum cap Dealing with DTF score for Procedures (r Time (days) Cost (% of w Building qual Getting ele DTF score for Procedures (r Time clays)	r starting a business (0–100) number) ncome per capita) pital (% of income per capita) th construction permits (rank) dealing with construction permits (0–100) number) varehouse value) lity control index (0–15) extricity (rank) r getting electricity (0–100)	92.28 4 12 3.3 0.0 71 71.61 15 209 1.5 13.0 71 75.20 6	DTF score for getting credit (0–100) Strength of legal rights index (0–12) Depth of credit information index (0–8) Credit bureau coverage (% of adults) Credit registry coverage (% of adults) Protecting minority investors (rank) DTF score for protecting minority investors (0–100) Extent of disclosure index (0–10) Extent of director liability index (0–10) Exent of shareholder suits index (0–10) Extent of shareholder rights index (0–10) Extent of corporate transparency index (0–10) Paying taxes (rank)	65.00 6 7 72.5 0.0 9 75.00 7 9 7 4 9	DTF score for trading across borders (0–100) Time to export Documentary compliance (hours) Border compliance (hours) Cost to export Documentary compliance (US\$) Border compliance (US\$) Time to import Documentary compliance (hours) Border compliance (hours) Cost to import Documentary compliance (US\$) Border compliance (US\$) Border compliance (US\$) Border compliance (US\$)	82.85 13 36 73 150 44 64 70 307 89 57.93
DTF score for Procedures (r Time (days) Cost (% of ir Minimum cap Dealing with DTF score for Procedures (r Time (days) Cost (% of w Building qual Getting ele DTF score for Procedures (r Time (days) (% of w Building qual Getting ele DTF score for Procedures (r Time (days)	r starting a business (0–100) number) ncome per capita) pital (% of income per capita) th construction permits (rank) dealing with construction permits (0–100) number) varehouse value) lity control index (0–15) extricity (rank) r getting electricity (0–100)	92.28 4 12 3.3 0.0 71 71.61 15 209 1.5 13.0 71 75.20	DTF score for getting credit (0–100) Strength of legal rights index (0–12) Depth of credit information index (0–8) Credit bureau coverage (% of adults) Credit registry coverage (% of adults) Protecting minority investors (rank) DTF score for protecting minority investors (0–100) Extent of disclosure index (0–10) Extent of director liability index (0–10) Extent of shareholder suits index (0–10) Extent of shareholder rights index (0–10) Extent of ownership and control index (0–10) Extent of corporate transparency index (0–10)	65.00 6 7 72.5 0.0 9 75.00 7 9 9 7 4	DTF score for trading across borders (0–100) Time to export Documentary compliance (hours) Border compliance (hours) Cost to export Documentary compliance (US\$) Border compliance (US\$) Time to import Documentary compliance (hours) Border compliance (hours) Cost to import Documentary compliance (US\$) Border compliance (US\$) Border compliance (US\$)	82.85 13 36 73 150 44 64 70 307
DTF score for Procedures (r Time (days) Cost (% of ir Minimum cap Dealing with DTF score for Procedures (r Time (days) Cost (% of w Building qual Getting ele DTF score for Procedures (r Time (days) Cost (% of ir Mine (days) Co	r starting a business (0–100) number) ncome per capita) pital (% of income per capita) th construction permits (rank) dealing with construction permits (0–100) number) varehouse value) lity control index (0–15) ectricity (rank) r getting electricity (0–100) number)	92.28 4 12 3.3 0.0 71 71.61 15 209 1.5 13.0 71 75.20 6	DTF score for getting credit (0–100) Strength of legal rights index (0–12) Depth of credit information index (0–8) Credit bureau coverage (% of adults) Credit registry coverage (% of adults) Protecting minority investors (rank) DTF score for protecting minority investors (0–100) Extent of disclosure index (0–10) Ease of shareholder suits index (0–10) Extent of ownership and control index (0–10) Extent of corporate transparency index (0–10) Extent of corporate transparency index (0–10) Paying taxes (rank) DTF score for paying taxes (0–100) Payments (number per year) Time (hours per year)	65.00 6 7 72.5 0.0 9 75.00 7 9 9 7 4 9 96 71.00 33 235	DTF score for trading across borders (0–100) Time to export Documentary compliance (hours) Border compliance (hours) Cost to export Documentary compliance (US\$) Border compliance (US\$) Time to import Documentary compliance (hours) Border compliance (hours) Cost to import Documentary compliance (US\$) Border compliance (US\$) Border compliance (US\$) Border compliance (US\$) Border compliance (US\$)	82.85 13 36 73 150 44 64 70 307 89 57.93
DTF score for Procedures (r Time (days) Cost (% of ir Minimum cap Dealing with DTF score for Procedures (r Time (days) Cost (% of w Building qual Getting ele DTF score for Procedures (r Time (days) Cost (% of ir Reliability of s	r starting a business (0–100) number) ncome per capita) pital (% of income per capita) th construction permits (rank) dealing with construction permits (0–100) number) varehouse value) lity control index (0–15) stricity (rank) or getting electricity (0–100) number) ncome per capita) supply and transparency of tariffs index (0–8)	92.28 4 12 3.3 0.0 71 71.61 15 209 1.5 13.0 71 75.20 6 102 14.7 7	DTF score for getting credit (0–100) Strength of legal rights index (0–12) Depth of credit information index (0–8) Credit bureau coverage (% of adults) Credit registry coverage (% of adults) Protecting minority investors (rank) DTF score for protecting minority investors (0–100) Extent of disclosure index (0–10) Exaent of director liability index (0–10) Extent of shareholder suits index (0–10) Extent of ownership and control index (0–10) Extent of corporate transparency index (0–10) Paying taxes (rank) DTF score for paying taxes (0–100) Payments (number per year) Time (hours per year) Total tax rate (% of profit)	65.00 6 7 72.5 0.0 9 75.00 7 9 9 7 4 9 96 71.00 33 235 28.1	DTF score for trading across borders (0–100) Time to export Documentary compliance (hours) Border compliance (hours) Cost to export Documentary compliance (US\$) Border compliance (US\$) Time to import Documentary compliance (hours) Border compliance (hours) Cost to import Documentary compliance (US\$) Border compliance (US\$) Border compliance (US\$) Border compliance (US\$) Cost to import Documentary compliance (US\$) Border compliance (US\$) Cost (% of claim) Quality of judicial processes index (0–18)	82.85 13 36 73 150 44 64 70 307 89 57.93 975 25.3 13.0
DTF score for Procedures (in Ime (days) Cost (% of in Minimum cap Dealing with DTF score for Procedures (in Ime (days) Cost (% of w. Building qual Getting ele DTF score for Procedures (in Ime (days) Cost (% of in Reliability of s. Registering	r starting a business (0–100) number) ncome per capita) pital (% of income per capita) th construction permits (rank) dealing with construction permits (0–100) number) varehouse value) lity control index (0–15) sectricity (rank) or getting electricity (0–100) number) ncome per capita) supply and transparency of tariffs index (0–8) or property (rank)	92.28 4 12 3.3 0.0 71 71.61 15 209 1.5 13.0 71 75.20 6 102 14.7 7	DTF score for getting credit (0–100) Strength of legal rights index (0–12) Depth of credit information index (0–8) Credit bureau coverage (% of adults) Credit registry coverage (% of adults) Protecting minority investors (rank) DTF score for protecting minority investors (0–100) Extent of disclosure index (0–10) Ease of shareholder suits index (0–10) Extent of ownership and control index (0–10) Extent of corporate transparency index (0–10) Extent of corporate transparency index (0–10) Paying taxes (rank) DTF score for paying taxes (0–100) Payments (number per year) Time (hours per year)	65.00 6 7 72.5 0.0 9 75.00 7 9 9 7 4 9 96 71.00 33 235	DTF score for trading across borders (0–100) Time to export Documentary compliance (hours) Border compliance (hours) Cost to export Documentary compliance (US\$) Border compliance (US\$) Time to import Documentary compliance (hours) Border compliance (hours) Border compliance (hours) Cost to import Documentary compliance (US\$) Border compliance (US\$)	82.85 13 36 73 150 44 64 70 307 89 57.93 975 25.3 13.0
DTF score for Procedures (r Time (days) Cost (% of ir Minimum cap Dealing with DTF score for Procedures (r Time (days) Cost (% of ir Building qual Getting ele DTF score for Procedures (r Time (days) Cost (% of ir Reliability of s Registering DTF score for Procedures (r Time (days) Cost (% of ir Reliability of s Procedures (r Time (days) Cost (% of ir Reliability of s Procedures (r Time (days) DTF score for Procedures (r Procedures (r starting a business (0–100) number) ncome per capita) pital (% of income per capita) th construction permits (rank) dealing with construction permits (0–100) number) varehouse value) lity control index (0–15) extricity (rank) r getting electricity (0–100) number) ncome per capita) supply and transparency of tariffs index (0–8) property (rank) r registering property (0–100)	92.28 4 12 3.3 0.0 71 71.61 15 209 1.5 13.0 71 75.20 6 102 14.7 7	DTF score for getting credit (0–100) Strength of legal rights index (0–12) Depth of credit information index (0–8) Credit bureau coverage (% of adults) Credit registry coverage (% of adults) Protecting minority investors (rank) DTF score for protecting minority investors (0–100) Extent of disclosure index (0–10) Exaent of director liability index (0–10) Extent of shareholder suits index (0–10) Extent of ownership and control index (0–10) Extent of corporate transparency index (0–10) Paying taxes (rank) DTF score for paying taxes (0–100) Payments (number per year) Time (hours per year) Total tax rate (% of profit)	65.00 6 7 72.5 0.0 9 75.00 7 9 9 7 4 9 96 71.00 33 235 28.1	DTF score for trading across borders (0–100) Time to export Documentary compliance (hours) Border compliance (hours) Cost to export Documentary compliance (US\$) Border compliance (US\$) Time to import Documentary compliance (hours) Border compliance (hours) Cost to import Documentary compliance (US\$) Border compliance (US\$) Enforcing contracts (rank) DTF score for enforcing contracts (0–100) Time (days) Resolving insolvency (rank) DTF score for resolving insolvency (0–100) Time (years)	82.85 13 36 73 150 44 64 70 307 89 57.93 975 25.3 13.0 31 72.75 2.0
DTF score for Procedures (r Time (days) Cost (% of ir Minimum cap Dealing with DTF score for Procedures (r Time (days) Cost (% of w Building qual Getting ele DTF score for Procedures (r Time (days) Cost (% of ir Reliability of s Registering DTF score for Procedures (r Time (days) Cost (% of ir Reliability of s Tracedures (r Time (days) Tracedures (r Time (days) Tracedures (r Time (days) Time (days)	r starting a business (0–100) number) ncome per capita) pital (% of income per capita) th construction permits (rank) dealing with construction permits (0–100) number) varehouse value) lity control index (0–15) extricity (rank) r getting electricity (0–100) number) ncome per capita) supply and transparency of tariffs index (0–8) property (rank) r registering property (0–100)	92.28 4 12 3.3 0.0 71 71.61 15 209 1.5 13.0 71 75.20 6 102 14.7 7	DTF score for getting credit (0–100) Strength of legal rights index (0–12) Depth of credit information index (0–8) Credit bureau coverage (% of adults) Credit registry coverage (% of adults) Protecting minority investors (rank) DTF score for protecting minority investors (0–100) Extent of disclosure index (0–10) Exaent of director liability index (0–10) Extent of shareholder suits index (0–10) Extent of ownership and control index (0–10) Extent of corporate transparency index (0–10) Paying taxes (rank) DTF score for paying taxes (0–100) Payments (number per year) Time (hours per year) Total tax rate (% of profit)	65.00 6 7 72.5 0.0 9 75.00 7 9 9 7 4 9 96 71.00 33 235 28.1	DTF score for trading across borders (0–100) Time to export Documentary compliance (hours) Border compliance (hours) Cost to export Documentary compliance (US\$) Border compliance (US\$) Time to import Documentary compliance (hours) Border compliance (hours) Border compliance (hours) Border compliance (hours) Border compliance (US\$) Border compliance (US\$) Border compliance (US\$) Border compliance (US\$) Enforcing contracts (rank) DTF score for enforcing contracts (0–100) Time (days) Cost (% of claim) Quality of judicial processes index (0–18) Resolving insolvency (rank) DTF score for resolving insolvency (0–100)	82.85 13 36 73 150 44 64 70 307 89 57.93 975 25.3 13.0 31 72.75

✗ Change making it more difficult to do business

ITALY		OECD high income	n making it easi	er to do business	icult to do business 32,790
Ease of doing business rank (1–190)	50	Overall distance to frontier (DTF) score (0–100)	72.25	GNI per capita (US\$) Population	60,802,085
Starting a business (rank)	63	Getting credit (rank)	101	Trading across borders (rank)	1
DTF score for starting a business (0–100) Procedures (number)	89.40 6	DTF score for getting credit (0–100) Strength of legal rights index (0–12)	45.00 2	DTF score for trading across borders (0–100) Time to export	100.00
Time (days)	6.5	Depth of credit information index (0–8)	7	Documentary compliance (hours)	1
Cost (% of income per capita)	13.9	Credit bureau coverage (% of adults)	100.0	Border compliance (hours)	0
Minimum capital (% of income per capita)	0.0	Credit registry coverage (% of adults)	29.0	Cost to export Documentary compliance (US\$)	0
Dealing with construction permits (rank)	86	Protecting minority investors (rank)	42	Border compliance (US\$)	0
DTF score for dealing with construction permits (0–100) Procedures (number)	69.41 10	DTF score for protecting minority investors (0–100) Extent of disclosure index (0–10)	63.33 7	Time to import Documentary compliance (hours)	1
Time (days)	227.5	Extent of director liability index (0-10)	4	Border compliance (hours)	0
Cost (% of warehouse value) Building quality control index (0—15)	3.5 11.0	Ease of shareholder suits index (0–10) Extent of shareholder rights index (0–10)	7 8	Cost to import Documentary compliance (US\$)	0
bunding quality control index (6-13)		Extent of ownership and control index (0-10)	5	Border compliance (US\$)	0
Getting electricity (rank) DTF score for getting electricity (0–100)	51 80.70	Extent of corporate transparency index (0–10)	7	Enforcing contracts (rank)	108
Procedures (number)	4	✓ Paying taxes (rank)	126	DTF score for enforcing contracts (0–100)	54.79
Time (days) Cost (% of income per capita)	124 158.0	DTF score for paying taxes (0–100) Payments (number per year)	61.65 14	Time (days) Cost (% of claim)	1,120 23.1
Reliability of supply and transparency of tariffs index (0–8)	7	Time (hours per year)	240	Quality of judicial processes index (0–18)	13.0
D	24	Total tax rate (% of profit)	62.0	B 11 1 (1)	25
Registering property (rank) DTF score for registering property (0–100)	24 81.69	Postfiling index (0–100)	48.39	Resolving insolvency (rank) DTF score for resolving insolvency (0–100)	76.59
Procedures (number)	4			Time (years)	1.8
Time (days) Cost (% of property value)	16 4.4			Cost (% of estate) Recovery rate (cents on the dollar)	22.0 63.9
Quality of land administration index (0–30)	26.5			Strength of insolvency framework index (0–16)	13.5
JAMAICA		Latin America & Caribbean		GNI per capita (US\$)	5,010
Ease of doing business rank (1–190)	67	Overall distance to frontier (DTF) score (0–100)	67.54	Population	2,725,941
X Starting a business (rank)	12	Getting credit (rank)		Trading across borders (rank)	131
DTF score for starting a business (0–100) Procedures (number)	95.61 2	DTF score for getting credit (0–100) Strength of legal rights index (0–12)	80.00	DTF score for trading across borders (0–100) Time to export	60.70
Time (days)	10	Depth of credit information index (0-8)	7	Documentary compliance (hours)	47
Cost (% of income per capita) Minimum capital (% of income per capita)	4.3 0.0	Credit bureau coverage (% of adults) Credit registry coverage (% of adults)	23.3 0.0	Border compliance (hours) Cost to export	58
Millindin Capital (% of income per Capita)	0.0	Credit registry coverage (% or addits)	0.0	Documentary compliance (US\$)	90
Dealing with construction permits (rank)	75	Protecting minority investors (rank)	63	Border compliance (US\$)	876
DTF score for dealing with construction permits (0–100) Procedures (number)	71.15 17	DTF score for protecting minority investors (0–100) Extent of disclosure index (0–10)	58.33 4	Time to import Documentary compliance (hours)	72
Time (days)	129.5	Extent of director liability index (0-10)	8	Border compliance (hours)	80
Cost (% of warehouse value) Building quality control index (0–15)	0.8 10.0	Ease of shareholder suits index (0–10) Extent of shareholder rights index (0–10)	5 6	Cost to import Documentary compliance (US\$)	90
		Extent of ownership and control index (0-10)	6	Border compliance (US\$)	906
Getting electricity (rank) DTF score for getting electricity (0–100)	101 68.00	Extent of corporate transparency index (0–10)	6	Enforcing contracts (rank)	117
Procedures (number)	7	✓ Paying taxes (rank)	116	DTF score for enforcing contracts (0–100)	53.60
Time (days) Cost (% of income per capita)	95 231.6	DTF score for paying taxes (0–100) Payments (number per year)	65.18 11	Time (days) Cost (% of claim)	550 45.6
Reliability of supply and transparency of tariffs index (0–8)	6	Time (hours per year)	268	Quality of judicial processes index (0–18)	8.5
Registering property (rank)	123	Total tax rate (% of profit) Postfiling index (0–100)	34.3 19.45	Resolving insolvency (rank)	38
DTF score for registering property (0–100)	53.70	rostning macx (o roo)	15.45	DTF score for resolving insolvency (0–100)	69.15
Procedures (number) Time (days)	8 18			Time (years) Cost (% of estate)	1.1 18.0
Cost (% of property value)	9.8			Recovery rate (cents on the dollar)	64.6
Quality of land administration index (0-30)	14.0			Strength of insolvency framework index (0–16)	11.0
JAPAN	24	OECD high income	75.50	GNI per capita (US\$)	36,680
Ease of doing business rank (1–190)	34	Overall distance to frontier (DTF) score (0–100)	75.53	Population	126,958,472
Starting a business (rank) DTF score for starting a business (0–100)	89 86.09	Getting credit (rank) DTF score for getting credit (0–100)	50.00	Trading across borders (rank) DTF score for trading across borders (0–100)	49 86.43
Procedures (number)	8	Strength of legal rights index (0–12)	4	Time to export	00.45
Time (days)	11.2	Depth of credit information index (0–8)	100.0	Documentary compliance (hours) Border compliance (hours)	2.4
Cost (% of income per capita) Minimum capital (% of income per capita)	7.5 0.0	Credit bureau coverage (% of adults) Credit registry coverage (% of adults)	100.0 0.0	Cost to export	22.6
Dealing with a section of the first transfer	60	D-4-4-4	F2	Documentary compliance (US\$)	60.4
Dealing with construction permits (rank) DTF score for dealing with construction permits (0–100)	73.33	Protecting minority investors (rank) DTF score for protecting minority investors (0–100)	53 60.00	Border compliance (US\$) Time to import	264.9
Procedures (number)	12	Extent of disclosure index (0-10)	7	Documentary compliance (hours)	3.4
Time (days) Cost (% of warehouse value)	197 0.5	Extent of director liability index (0–10) Ease of shareholder suits index (0–10)	6 8	Border compliance (hours) Cost to import	39.6
Building quality control index (0–15)	11.0	Extent of shareholder rights index (0-10)	7	Documentary compliance (US\$)	100
Getting electricity (rank)	15	Extent of ownership and control index (0-10) Extent of corporate transparency index (0-10)	3 5	Border compliance (US\$)	299.2
DTF score for getting electricity (0–100)	89.88			Enforcing contracts (rank)	48
Procedures (number) Time (days)	3.4 97.7	✓ Paying taxes (rank) DTF score for paying taxes (0−100)	70 77.03	DTF score for enforcing contracts (0–100) Time (days)	65.26 360
Cost (% of income per capita)	0.0	Payments (number per year)	14	Cost (% of claim)	23.4
	8	Time (hours per year)	175	Quality of judicial processes index (0–18)	7.5
Reliability of supply and transparency of tariffs index (0–8)	Ü	Total tax rate (% of profit)	48 a		
Registering property (rank)	49	Total tax rate (% of profit) Postfiling index (0–100)	48.9 78.91	Resolving insolvency (rank)	2
Registering property (rank) DTF score for registering property (0–100)	49 73.91			DTF score for resolving insolvency (0–100)	93.34
Registering property (rank) DTF score for registering property (0–100) Procedures (number) Time (days)	49 73.91 6 13			DTF score for resolving insolvency (0–100) Time (years) Cost (% of estate)	93.34 0.6 4.2
Registering property (rank) DTF score for registering property (0–100) Procedures (number)	49 73.91 6			DTF score for resolving insolvency (0–100) Time (years)	93.34 0.6

	IOPD AN				ii making it	easie	r to do business X Change making it more diffi	
	JORDAN Ease of doing business rank (1–190)	118		Middle East & North Africa Overall distance to frontier (DTF) score (0–100)	57.30		GNI per capita (US\$) Population	4,680 7,594,547
	Starting a business (rank)	106		Getting credit (rank)	185	V	Trading across borders (rank)	50
	DTF score for starting a business (0–100) Procedures (number)	84.62 7.5		DTF score for getting credit (0–100) Strength of legal rights index (0–12)	0.00		DTF score for trading across borders (0–100) Time to export	86.39
	Time (days)	12.5		Depth of credit information index (0-8)	0		Documentary compliance (hours)	2
	Cost (% of income per capita)	22.4		Credit bureau coverage (% of adults)	0.0		Border compliance (hours)	38
	Minimum capital (% of income per capita)	0.1		Credit registry coverage (% of adults)	2.5		Cost to export Documentary compliance (US\$)	16
	Dealing with construction permits (rank)	109		Protecting minority investors (rank)	165		Border compliance (US\$)	131
	DTF score for dealing with construction permits (0–100) Procedures (number)	67.19 16		DTF score for protecting minority investors (0–100) Extent of disclosure index (0–10)	35.00 4		Time to import Documentary compliance (hours)	55
	Time (days)	63		Extent of director liability index (0-10)	4		Border compliance (hours)	75
	Cost (% of warehouse value) Building quality control index (0–15)	10.0 11.0		Ease of shareholder suits index (0–10) Extent of shareholder rights index (0–10)	2		Cost to import Documentary compliance (US\$)	30
				Extent of ownership and control index (0–10)	5		Border compliance (US\$)	181
	Getting electricity (rank) DTF score for getting electricity (0–100)	48 80.93		Extent of corporate transparency index (0–10)	5		Enforcing contracts (rank)	124
	Procedures (number)	5	~		79		DTF score for enforcing contracts (0–100)	52.42
	Time (days) Cost (% of income per capita)	50 325.3		DTF score for paying taxes (0–100) Payments (number per year)	73.94 25		Time (days) Cost (% of claim)	689 31.2
	Reliability of supply and transparency of tariffs index (0–8)	6		Time (hours per year)	145		Quality of judicial processes index (0–18)	7.0
	Desiration of the last of the	00		Total tax rate (% of profit)	27.6		Parabigaria de la company (manta)	142
	Registering property (rank) DTF score for registering property (0–100)	96 62.18		Postfiling index (0–100)	49.31		Resolving insolvency (rank) DTF score for resolving insolvency (0–100)	142 30.38
	Procedures (number)	7					Time (years)	3.0
	Time (days)	21 9.0					Cost (% of estate)	20.0 27.4
	Cost (% of property value) Quality of land administration index (0–30)	20.5					Recovery rate (cents on the dollar) Strength of insolvency framework index (0–16)	5.0
	KAZAKHSTAN			Europe & Central Asia			GNI per capita (US\$)	11,580
	Ease of doing business rank (1–190)	35		Overall distance to frontier (DTF) score (0–100)	75.09		Population	17,544,126
V	Starting a business (rank)	45		Getting credit (rank)	75	~	Trading across borders (rank)	119
	DTF score for starting a business (0–100) Procedures (number)	91.94 5		DTF score for getting credit (0–100) Strength of legal rights index (0–12)	55.00 4		DTF score for trading across borders (0–100) Time to export	63.19
	Time (days)	9		Depth of credit information index (0–8)	7		Documentary compliance (hours)	128
	Cost (% of income per capita)	0.3		Credit bureau coverage (% of adults)	52.0		Border compliance (hours)	133
	Minimum capital (% of income per capita)	0.0		Credit registry coverage (% of adults)	0.0		Cost to export Documentary compliance (US\$)	320
V	Dealing with construction permits (rank)	22	~		3		Border compliance (US\$)	574
	DTF score for dealing with construction permits (0–100) Procedures (number)	79.05 13		DTF score for protecting minority investors (0–100) Extent of disclosure index (0–10)	80.00		Time to import Documentary compliance (hours)	6
	Time (days)	68		Extent of director liability index (0–10)	6		Border compliance (hours)	2
	Cost (% of warehouse value)	1.3		Ease of shareholder suits index (0–10)	8		Cost to import	0
	Building quality control index (0–15)	10.0		Extent of shareholder rights index (0–10) Extent of ownership and control index (0–10)	9 7		Documentary compliance (US\$) Border compliance (US\$)	0
V	Getting electricity (rank)	75		Extent of corporate transparency index (0–10)	8			
	DTF score for getting electricity (0–100) Procedures (number)	73.64 7		Paying taxes (rank)	60	~	Enforcing contracts (rank) DTF score for enforcing contracts (0–100)	75.70
	Time (days)	77		DTF score for paying taxes (0–100)	79.54		Time (days)	370
	Cost (% of income per capita) Reliability of supply and transparency of tariffs index (0–8)	50.6 7		Payments (number per year) Time (hours per year)	7 178		Cost (% of claim) Quality of judicial processes index (0–18)	22.0 13.0
	reliability of supply and transparency of tariffs findex (0-6)	,		Total tax rate (% of profit)	29.2		quality of Judicial processes fluex (0-10)	13.0
	Registering property (rank)	18		Postfiling index (0–100)	49.08	~	Resolving insolvency (rank)	37
	DTF score for registering property (0–100) Procedures (number)	83.72					DTF score for resolving insolvency (0–100) Time (years)	69.17 1.5
	Time (days)	3.5					Cost (% of estate)	15.0
	Cost (% of property value) Quality of land administration index (0–30)	0.1 16.0					Recovery rate (cents on the dollar) Strength of insolvency framework index (0–16)	41.4 15.0
	KENYA	10.0		Sub-Saharan Africa			GNI per capita (US\$)	1,340
	Ease of doing business rank (1–190)	92		Overall distance to frontier (DTF) score (0–100)	61.22		Population	46,050,302
V	Starting a business (rank)	116		Getting credit (rank)	32		Trading across borders (rank)	105
	DTF score for starting a business (0–100)	83.13		DTF score for getting credit (0–100)	70.00		DTF score for trading across borders (0–100)	66.38
	Procedures (number) Time (days)	7 22		Strength of legal rights index (0–12) Depth of credit information index (0–8)	7 7		Time to export Documentary compliance (hours)	19
	Cost (% of income per capita)	21.1		Credit bureau coverage (% of adults)	25.8		Border compliance (hours)	21
	Minimum capital (% of income per capita)	0.0		Credit registry coverage (% of adults)	0.0		Cost to export Documentary compliance (US\$)	191
	Dealing with construction permits (rank)	152	~	Protecting minority investors (rank)	87		Border compliance (US\$)	143
	DTF score for dealing with construction permits (0–100) Procedures (number)	57.18 17		DTF score for protecting minority investors (0–100) Extent of disclosure index (0–10)	53.33		Time to import Documentary compliance (hours)	84
	Time (days)	160		Extent of director liability index (0-10)	5		Border compliance (hours)	180
	Cost (% of warehouse value)	6.3		Ease of shareholder suits index (0–10)	9		Cost to import	445
	Building quality control index (0–15)	7.0		Extent of shareholder rights index (0–10) Extent of ownership and control index (0–10)	4		Documentary compliance (US\$) Border compliance (US\$)	115 833
~	Getting electricity (rank)	106		Extent of corporate transparency index (0–10)	4		•	
	DTF score for getting electricity (0–100) Procedures (number)	64.43		Paying taxes (rank)	125		Enforcing contracts (rank) DTF score for enforcing contracts (0–100)	87 58.27
	Time (days)	97		DTF score for paying taxes (0–100)	61.72		Time (days)	465
	Cost (% of income per capita) Reliability of supply and transparency of tariffs index (0–8)	642.0 0		Payments (number per year) Time (hours per year)	31 195.5		Cost (% of claim) Quality of judicial processes index (0–18)	41.8 9.0
				Total tax rate (% of profit)	37.4			
~	Registering property (rank)	121		Postfiling index (0–100)	32.12	V	Resolving insolvency (rank)	92
	DTF score for registering property (0–100) Procedures (number)	54.40 9					DTF score for resolving insolvency (0–100) Time (years)	43.39 4.5
	Time (days)	61					Cost (% of estate)	22.0
	Cost (% of property value) Quality of land administration index (0–30)	6.1 16.0					Recovery rate (cents on the dollar) Strength of insolvency framework index (0–16)	28.4 9.0
		. 5.0					j j index (0 10)	5.0

✗ Change making it more difficult to do business

KIRIBATI Ease of doing business rank (1–190) Starting a business (rank) DIF score for starting a business (0–100) Procedures (number) Time (days) Cost (% of income per capita) Minimum capital (% of income per capita) Dealing with construction permits (rank)	Getting credit (rank) DTF score for getting credit (0–100)	49.19 167 20.00	GNI per capita (US\$) Population Trading across borders (rank)	3,230 112,423
DTF score for starting a business (0–100) Procedures (number) Time (days) Cost (% of income per capita) Minimum capital (% of income per capita) 7 36.3 Minimum capital (% of income per capita)	DTF score for getting credit (0–100)			124
Procedures (number) 77 Time (days) 31 Cost (% of income per capita) 36.3 Minimum capital (% of income per capita) 13.0		20.00		
Time (days) 31 Cost (% of income per capita) 36.3 Minimum capital (% of income per capita) 13.0	Strength of legal rights flues (0-12)	4	DTF score for trading across borders (0–100) Time to export	62.08
Minimum capital (% of income per capita) 13.0	Depth of credit information index (0-8)	0	Documentary compliance (hours)	24
		0.0	Border compliance (hours) Cost to export	72
Dealing with construction permits (rank) 110			Documentary compliance (US\$)	310
		123	Border compliance (US\$)	420
DTF score for dealing with construction permits (0–100) 65.13 Procedures (number) 14		45.00 6	Time to import Documentary compliance (hours)	48
Time (days)		5	Border compliance (hours)	96
Cost (% of warehouse value) 0.3 Building quality control index (0–15) 5.0		8 5	Cost to import Documentary compliance (US\$)	120
	Extent of ownership and control index (0-10)	2	Border compliance (US\$)	685
Getting electricity (rank) 164 DTF score for getting electricity (0–100) 43.95		1	Enforcing contracts (rank)	118
Procedures (number) 6	Paying taxes (rank)	73	DTF score for enforcing contracts (0–100)	53.39
Time (days) 97 Cost (% of income per capita) 3,228.7		75.08 11	Time (days) Cost (% of claim)	660 25.8
Reliability of supply and transparency of tariffs index (0–8)	Time (hours per year)	168	Quality of judicial processes index (0–18)	6.0
Registering property (rank) 144	Total tax rate (% of profit) Postfiling index (0-100)	32.7 41.30	Resolving insolvency (rank)	169
DTF score for registering property (0–100) 49.13		41.50	DTF score for resolving insolvency (0–100)	0.00
Procedures (number) 5			Time (years)	NO PRACTICE
Time (days) 513 Cost (% of property value) 0.0			Cost (% of estate) Recovery rate (cents on the dollar)	NO PRACTICE 0.0
Quality of land administration index (0–30) 9.0			Strength of insolvency framework index (0–16)	0.0
KOREA, REP.	OECD high income		GNI per capita (US\$)	27,440
Ease of doing business rank (1–190)	Overall distance to frontier (DTF) score (0–100)	84.07	Population	50,617,045
Starting a business (rank)		44	Trading across borders (rank)	32
DTF score for starting a business (0–100) 95.83 Procedures (number) 2		65.00 5	DTF score for trading across borders (0–100) Time to export	92.52
Time (days)	Depth of credit information index (0-8)	8	Documentary compliance (hours)	1
Cost (% of income per capita) 14.6 Minimum capital (% of income per capita) 0.0		100.0 0.0	Border compliance (hours) Cost to export	13
William Capital (70 of income per capita)	Credit registry coverage (70 of addres)	0.0	Documentary compliance (US\$)	11
Dealing with construction permits (rank) 31		13	Border compliance (US\$)	185
DTF score for dealing with construction permits (0–100) 77.84 Procedures (number) 10		73.33 7	Time to import Documentary compliance (hours)	1
Time (days)	Extent of director liability index (0-10)	6	Border compliance (hours)	6
Cost (% of warehouse value) 4.3 Building quality control index (0–15) 8.0		8 7	Cost to import Documentary compliance (US\$)	27
	Extent of ownership and control index (0-10)	7	Border compliance (US\$)	315
Getting electricity (rank) 1 DTF score for getting electricity (0–100) 99.88	Extent of corporate transparency index (0–10)	9	Enforcing contracts (rank)	1
Procedures (number)	Paying taxes (rank)	23	DTF score for enforcing contracts (0–100)	84.15
Time (days) 18 Cost (% of income per capita) 38.3		86.56 12	Time (days) Cost (% of claim)	290 12.7
Reliability of supply and transparency of tariffs index (0–8)	Time (hours per year)	188	Quality of judicial processes index (0–18)	14.5
Registering property (rank) 39	Total tax rate (% of profit)	33.1 92.58	Resolving insolvency (rank)	4
Registering property (rank) 39 DTF score for registering property (0–100) 76.34		92.30	DTF score for resolving insolvency (0–100)	89.22
Procedures (number) 7			Time (years)	1.5
Time (days) 5.5 Cost (% of property value) 5.1			Cost (% of estate) Recovery rate (cents on the dollar)	3.5 84.5
Quality of land administration index (0–30) 27.5			Strength of insolvency framework index (0–16)	14.0
KOSOVO	Europe & Central Asia		GNI per capita (US\$)	3,950
Ease of doing business rank (1–190) 60	Overall distance to frontier (DTF) score (0–100)	68.79	Population	1,797,151
Starting a business (rank) 13 DTF score for starting a business (0–100) 95.54		75.00	✓ Trading across borders (rank) DTF score for trading across borders (0–100)	51 85.93
Procedures (number)		73.00	Time to export	63.93
Time (days)		6	Documentary compliance (hours)	38
Cost (% of income per capita) 1.1 Minimum capital (% of income per capita) 0.0		0.0 38.1	Border compliance (hours) Cost to export	42
			Documentary compliance (US\$)	127
Dealing with construction permits (rank) 129 DTF score for dealing with construction permits (0–100) 63.31		58.33	Border compliance (US\$) Time to import	137
Procedures (number) 15	Extent of disclosure index (0-10)	6	Documentary compliance (hours)	6
Time (days) 152 Cost (% of warehouse value) 6.1		6 4	Border compliance (hours) Cost to import	16
Building quality control index (0–15)	Extent of shareholder rights index (0-10)	10	Documentary compliance (US\$)	42
Cotting electricity (rank)	Extent of ownership and control index (0–10)	4 5	Border compliance (US\$)	83
Getting electricity (rank) 114 DTF score for getting electricity (0–100) 61.85		5	Enforcing contracts (rank)	44
Procedures (number) 7	✓ Paying taxes (rank)	43	DTF score for enforcing contracts (0–100)	65.66
Time (days) 36 Cost (% of income per capita) 253.1		83.24 10	Time (days) Cost (% of claim)	330 34.4
Reliability of supply and transparency of tariffs index (0–8)	Time (hours per year)	155	Quality of judicial processes index (0–18)	9.5
Registering property (rank) 33	Total tax rate (% of profit) Postfiling index (0–100)	15.2 61.00	Resolving insolvency (rank)	163
DTF score for registering property (0–100) 78.11		51.00	DTF score for resolving insolvency (0–100)	20.88
Procedures (number) 6			Time (years) Cost (% of estate)	2.0 15.0
Time (days)			Recovery rate (cents on the dollar)	38.8
Time (days) 27 Cost (% of property value) 0.3 Quality of land administration index (0–30) 20.5			Strength of insolvency framework index (0–16)	0.0

✗ Change making it more difficult to do business

KUWAIT		Middle East & North Africa		GNI per capita (US\$)	40,930
Ease of doing business rank (1–190)	102	Overall distance to frontier (DTF) score (0–100)	59.55	Population	3,892,115
✗ Starting a business (rank)	173	Getting credit (rank)	118	✓ Trading across borders (rank)	157
DTF score for starting a business (0–100) Procedures (number)	66.77 12.5	DTF score for getting credit (0–100) Strength of legal rights index (0–12)	40.00	DTF score for trading across borders (0–100) Time to export	50.57
Time (days)	61.5	Depth of credit information index (0–8)	6	Documentary compliance (hours)	32
Cost (% of income per capita)	2.8	Credit bureau coverage (% of adults)	31.0	Border compliance (hours)	72
Minimum capital (% of income per capital	a) 10.2	Credit registry coverage (% of adults)	14.5	Cost to export Documentary compliance (US\$)	191
Dealing with construction permits ((rank) 144	Protecting minority investors (rank)	81	Border compliance (US\$)	602
DTF score for dealing with construction pe		DTF score for protecting minority investors (0–100)	55.00	Time to import	400
Procedures (number) Time (days)	23 216	Extent of disclosure index (0–10) Extent of director liability index (0–10)	4 9	Documentary compliance (hours) Border compliance (hours)	120 215
Cost (% of warehouse value)	0.7	Ease of shareholder suits index (0–10)	4	Cost to import	2.3
Building quality control index (0-15)	11.0	Extent of shareholder rights index (0–10)	3 5	Documentary compliance (US\$)	332
Getting electricity (rank)	115	Extent of ownership and control index (0–10) Extent of corporate transparency index (0–10)	8	Border compliance (US\$)	646
DTF score for getting electricity (0–100)	61.47			Enforcing contracts (rank)	66
Procedures (number) Time (days)	8 64	Paying taxes (rank) DTF score for paying taxes (0–100)	92.48	DTF score for enforcing contracts (0–100) Time (days)	60.51 566
Cost (% of income per capita)	64.6	Payments (number per year)	12	Cost (% of claim)	18.6
Reliability of supply and transparency of tari	riffs index (0–8) 4	Time (hours per year)	98	Quality of judicial processes index (0–18)	7.0
Registering property (rank)	67	Total tax rate (% of profit) Postfiling index (0–100)	13.0 NOT APPLICABLE	Resolving insolvency (rank)	108
DTF score for registering property (0–100		rostilling index (0=100)	NOT AFFEICABLE	DTF score for resolving insolvency (0–100)	39.58
Procedures (number)	8			Time (years)	4.2
Time (days)	49			Cost (% of estate)	10.0
Cost (% of property value) Quality of land administration index (0–3)	0.5 30) 17.5			Recovery rate (cents on the dollar) Strength of insolvency framework index (0–16)	32.9 7.0
KYRGYZ REPUBLIC	17.5	Europe & Central Asia		GNI per capita (US\$)	1,170
Ease of doing business rank (1–190)	75	Overall distance to frontier (DTF) score (0–100)	65.17	Population	5,957,000
Starting a business (rank)	30	Getting credit (rank)	32	✓ Trading across borders (rank)	79
DTF score for starting a business (0-100)	92.95	DTF score for getting credit (0–100)	70.00	DTF score for trading across borders (0–100)	74.91
Procedures (number)	4	Strength of legal rights index (0–12)	8	Time to export	24
Time (days) Cost (% of income per capita)	10 2.0	Depth of credit information index (0–8) Credit bureau coverage (% of adults)	6 30.6	Documentary compliance (hours) Border compliance (hours)	21 20
Minimum capital (% of income per capita		Credit registry coverage (% of adults)	0.0	Cost to export	20
B P 31	(1) 22		42	Documentary compliance (US\$)	145
Dealing with construction permits (DTF score for dealing with construction pe		Protecting minority investors (rank) DTF score for protecting minority investors (0–100)	63.33	Border compliance (US\$) Time to import	445
Procedures (number)	11	Extent of disclosure index (0–10)	7	Documentary compliance (hours)	36
Time (days)	142	Extent of director liability index (0–10)	5	Border compliance (hours)	37
Cost (% of warehouse value) Building quality control index (0–15)	1.8 11.0	Ease of shareholder suits index (0–10) Extent of shareholder rights index (0–10)	8	Cost to import Documentary compliance (US\$)	200
bullaring quality control mack (0° 13)	11.0	Extent of smartholder rights index (0 –10)	7	Border compliance (US\$)	512
Getting electricity (rank)	163	Extent of corporate transparency index (0–10)	7		
DTF score for getting electricity (0–100) Procedures (number)	44.05	Paying taxes (rank)	148	Enforcing contracts (rank) DTF score for enforcing contracts (0–100)	141 48.57
Time (days)	125	DTF score for paying taxes (0–100)	56.43	Time (days)	410
Cost (% of income per capita)	858.1	Payments (number per year)	51	Cost (% of claim)	47.0
	.:ff- :l (O O)				47.0
Reliability of supply and transparency of tari	riffs index (0–8) 0	Time (hours per year)	225	Quality of judicial processes index (0–18)	4.0
Reliability of supply and transparency of tari Registering property (rank)	8			Quality of judicial processes index (0–18) Resolving insolvency (rank)	4.0
Reliability of supply and transparency of tari Registering property (rank) DTF score for registering property (0–100)	8 90.60	Time (hours per year) Total tax rate (% of profit)	225 29.0	Resolving insolvency (rank) DTF score for resolving insolvency (0–100)	4.0 130 34.08
Reliability of supply and transparency of tark Registering property (rank) DTF score for registering property (0–100 Procedures (number)	8 0) 90.60 3	Time (hours per year) Total tax rate (% of profit)	225 29.0	Resolving insolvency (rank) DTF score for resolving insolvency (0–100) Time (years)	4.0 130 34.08 1.5
Reliability of supply and transparency of tari Registering property (rank) DTF score for registering property (0–100)	8	Time (hours per year) Total tax rate (% of profit)	225 29.0	Resolving insolvency (rank) DTF score for resolving insolvency (0–100)	4.0 130 34.08 1.5 15.0 34.3
Reliability of supply and transparency of tari Registering property (rank) DTF score for registering property (0–100 Procedures (number) Time (days)	8 0) 90.60 3 3.5 0.2	Time (hours per year) Total tax rate (% of profit)	225 29.0	Resolving insolvency (rank) DTF score for resolving insolvency (0–100) Time (years) Cost (% of estate)	4.0 130 34.08 1.5 15.0
Reliability of supply and transparency of tari Registering property (rank) DTF score for registering property (0–100 Procedures (number) Time (days) Cost (% of property value) Quality of land administration index (0–3	8 90.60 3 3.5 0.2 24.5	Time (hours per year) Total tax rate (% of profit) Postfiling index (0–100) East Asia & Pacific	225 29.0 36.93	Resolving insolvency (rank) DTF score for resolving insolvency (0–100) Time (years) Cost (% of estate) Recovery rate (cents on the dollar) Strength of insolvency framework index (0–16) GNI per capita (USS)	4.0 34.08 1.5 15.0 34.3 5.0
Rediability of supply and transparency of tari Registering property (rank) DTF score for registering property (0–100 Procedures (number) Time (days) Cost (% of property value) Quality of land administration index (0–3	8 90.60 3 3.5 0.2 24.5	Time (hours per year) Total tax rate (% of profit) Postfiling index (0–100)	225 29.0 36.93	Resolving insolvency (rank) DTF score for resolving insolvency (0–100) Time (years) Cost (% of estate) Recovery rate (cents on the dollar) Strength of insolvency framework index (0–16) GNI per capita (US\$) Population	4.0 34.08 1.5 15.0 34.3 5.0 1,730 6,802,023
Reliability of supply and transparency of tari Registering property (rank) DTF score for registering property (0–100 Procedures (number) Time (days) Cost (% of property value) Quality of land administration index (0–3 LAO PDR Ease of doing business rank (1–190) V Starting a business (rank)	8 90.60 3 3.5 0.2 24.5 139	Time (hours per year) Total tax rate (% of profit) Postfiling index (0–100) East Asia & Pacific Overall distance to frontier (DTF) score (0–100) Getting credit (rank)	225 29.0 36.93) 53.29	Resolving insolvency (rank) DTF score for resolving insolvency (0–100) Time (years) Cost (% of estate) Recovery rate (cents on the dollar) Strength of insolvency framework index (0–16) GNI per capita (USS) Population Trading across borders (rank)	4.0 130 34.08 1.5 15.0 34.3 5.0 1,730 6,802,023
Reliability of supply and transparency of tari Registering property (rank) DTF score for registering property (0–100 Procedures (number) Time (days) Cost (% of property value) Quality of land administration index (0–3 LAO PDR Ease of doing business rank (1–190) Starting a business (rank) DTF score for starting a business (0–100)	8 90.60 3 3.5 0.2 33.5 0.2 4.5 139 160 72.42	Time (hours per year) Total tax rate (% of profit) Postfiling index (0–100) East Asia & Pacific Overall distance to frontier (DTF) score (0–100) Getting credit (rank) DTF score for getting credit (0–100)	225 29.0 36.93) 53.29 75 55.00	Resolving insolvency (rank) DTF score for resolving insolvency (0–100) Time (years) Cost (% of estate) Recovery rate (cents on the dollar) Strength of insolvency framework index (0–16) GNI per capita (USS) Population Trading across borders (rank) DTF score for trading across borders (0–100)	4.0 34.08 1.5 15.0 34.3 5.0 1,730 6,802,023
Reliability of supply and transparency of tari Registering property (rank) DTF score for registering property (0–100 Procedures (number) Time (days) Cost (% of property value) Quality of land administration index (0–3 LAO PDR Ease of doing business rank (1–190) V Starting a business (rank)	8 90.60 3 3.5 0.2 24.5 139	Time (hours per year) Total tax rate (% of profit) Postfiling index (0–100) East Asia & Pacific Overall distance to frontier (DTF) score (0–100) Getting credit (rank)	225 29.0 36.93) 53.29	Resolving insolvency (rank) DTF score for resolving insolvency (0–100) Time (years) Cost (% of estate) Recovery rate (cents on the dollar) Strength of insolvency framework index (0–16) GNI per capita (USS) Population Trading across borders (rank)	4.0 130 34.08 1.5 15.0 34.3 5.0 1,730 6,802,023
Reliability of supply and transparency of tari Registering property (rank) DTF score for registering property (0–100 Procedures (number) Time (days) Cost (% of property value) Quality of land administration index (0–3 LAO PDR Ease of doing business rank (1–190) V Starting a business (rank) DTF score for starting a business (0–100) Procedures (number) Time (days) Cost (% of income per capita)	8 90.60 3 3.5 0.2 24.5 139 160 172.42 8 67 4.6	Time (hours per year) Total tax rate (% of profit) Postfiling index (0–100) East Asia & Pacific Overall distance to frontier (DTF) score (0–100) Getting credit (rank) DTF score for getting credit (0–100) Strength of legal rights index (0–12) Depth of credit information index (0–8) Credit bureau coverage (% of adults)	225 29.0 36.93) 53.29 75 55.00 6 5 0.0	Resolving insolvency (rank) DTF score for resolving insolvency (0–100) Time (years) Cost (% of estate) Recovery rate (cents on the dollar) Strength of insolvency framework index (0–16) GNI per capita (USS) Population Trading across borders (rank) DTF score for trading across borders (0–100) Time to export Documentary compliance (hours) Border compliance (hours)	4.0 130 34.08 1.5 15.0 34.3 5.0 1,730 6,802,023 120 62.98
Reliability of supply and transparency of tari Registering property (rank) DTF score for registering property (0–100 Procedures (number) Time (days) Cost (% of property value) Quality of land administration index (0–3 LAO PDR Ease of doing business rank (1–190) V Starting a business (rank) DTF score for starting a business (0–100) Procedures (number) Time (days)	8 90.60 3 3.5 0.2 24.5 139 160 172.42 8 67 4.6	Time (hours per year) Total tax rate (% of profit) Postfiling index (0–100) East Asia & Pacific Overall distance to frontier (DTF) score (0–100) Getting credit (rank) DIF score for getting credit (0–100) Strength of legal rights index (0–12) Depth of credit information index (0–8)	225 29.0 36.93) 53.29 75 55.00 6	Resolving insolvency (rank) DTF score for resolving insolvency (0–100) Time (years) Cost (% of estate) Recovery rate (cents on the dollar) Strength of insolvency framework index (0–16) GNI per capita (USS) Population Trading across borders (rank) DTF score for trading across borders (0–100) Time to export Documentary compliance (hours) Border compliance (hours) Cost to export	4.0 130 34.08 1.5 15.0 34.3 5.0 1,730 6,802,023 120 62.98 216 12
Reliability of supply and transparency of tari Registering property (rank) DTF score for registering property (0–100 Procedures (number) Time (days) Cost (% of property value) Quality of land administration index (0–3 LAO PDR Ease of doing business rank (1–190) V Starting a business (rank) DTF score for starting a business (0–100) Procedures (number) Time (days) Cost (% of income per capita)	8 90.60 3 3.5 0.2 330) 24.5 139 160 72.42 8 67 4.6 4.6 0.0	Time (hours per year) Total tax rate (% of profit) Postfiling index (0–100) East Asia & Pacific Overall distance to frontier (DTF) score (0–100) Getting credit (rank) DTF score for getting credit (0–100) Strength of legal rights index (0–12) Depth of credit information index (0–8) Credit bureau coverage (% of adults)	225 29.0 36.93) 53.29 75 55.00 6 5 0.0	Resolving insolvency (rank) DTF score for resolving insolvency (0–100) Time (years) Cost (% of estate) Recovery rate (cents on the dollar) Strength of insolvency framework index (0–16) GNI per capita (USS) Population Trading across borders (rank) DTF score for trading across borders (0–100) Time to export Documentary compliance (hours) Border compliance (hours)	4.0 130 34.08 1.5 15.0 34.3 5.0 1,730 6,802,023 120 62.98 216
Reliability of supply and transparency of tari Registering property (rank) DTF score for registering property (0–100 Procedures (number) Time (days) Cost (% of property value) Quality of land administration index (0–3 LAO PDR Ease of doing business rank (1–190) Starting a business (rank) DTF score for starting a business (0–100) Procedures (number) Time (days) Cost (% of income per capita) Minimum capital (% of income per capita) Dealing with construction permits (in DTF score for dealing with construction permits (in DTF score f	8 90.00 90.60 3 3.5 0.2 4.5 3.5 0.2 4.5 3.5 0.2 4.5 3.6 0.2 4.5 3.6 0.2 4.5 3.6 0.2 4.5 3.6 0.2 4.6 3.0 0.0 (rank) 47 ermits (0–100) 75.11	Time (hours per year) Total tax rate (% of profit) Postfiling index (0–100) East Asia & Pacific Overall distance to frontier (DTF) score (0–100) Getting credit (rank) DTF score for getting credit (0–100) Strength of legal rights index (0–12) Depth of credit information index (0–8) Credit bureau coverage (% of adults) Credit registry coverage (% of adults) Protecting minority investors (rank) DTF score for protecting minority investors (0–100)	225 29.0 36.93) 53.29 75 55.00 6 5 0.0 10.9	Resolving insolvency (rank) DTF score for resolving insolvency (0–100) Time (years) Cost (% of estate) Recovery rate (cents on the dollar) Strength of insolvency framework index (0–16) GNI per capita (USS) Population Trading across borders (rank) DTF score for trading across borders (0–100) Time to export Documentary compliance (hours) Border compliance (hours) Cost to export Documentary compliance (USS) Border compliance (USS)	4.0 130 34.08 1.5 15.0 34.3 5.0 1,730 6,802,023 120 62.98 216 12 235 73
Reliability of supply and transparency of tari Registering property (rank) DTF score for registering property (0–100 Procedures (number) Time (days) Cost (% of property value) Quality of land administration index (0–3 LAO PDR Ease of doing business rank (1–190) Starting a business (rank) DTF score for starting a business (0–100) Procedures (number) Time (days) Cost (% of income per capita) Minimum capital (% of income per capita) Dealing with construction permits (in DTF score for dealing with construction per Procedures (number)	8 90) 90.60 3 3.5 0.2 30) 24.5 139 160 72.42 8 67 4.6 40 a) 0.0 (rank) 47 75.11 11	Time (hours per year) Total tax rate (% of profit) Postfiling index (0–100) East Asia & Pacific Overall distance to frontier (DTF) score (0–100) Getting credit (rank) DTF score for getting credit (0–100) Strength of legal rights index (0–12) Depth of credit information index (0–8) Credit bureau coverage (% of adults) Credit registry coverage (% of adults) Protecting minority investors (rank) DTF score for protecting minority investors (0–100) Extent of disclosure index (0–10)	225 29.0 36.93 36.93 53.29 75 55.00 6 5 0.0 10.9	Resolving insolvency (rank) DTF score for resolving insolvency (0–100) Time (years) Cost (% of estate) Recovery rate (cents on the dollar) Strength of insolvency framework index (0–16) GNI per capita (USS) Population Trading across borders (rank) DTF score for trading across borders (0–100) Time to export Documentary compliance (hours) Border compliance (hours) Cost to export Documentary compliance (USS) Border compliance (USS) Time to import Documentary compliance (hours)	4.0 130 34.08 1.5 15.0 34.3 5.0 1,730 6,802,023 120 62.98 216 12 235 73 216
Reliability of supply and transparency of tari Registering property (rank) DTF score for registering property (0–100 Procedures (number) Time (days) Cost (% of property value) Quality of land administration index (0–3 LAO PDR Ease of doing business rank (1–190) Starting a business (rank) DTF score for starting a business (0–100) Procedures (number) Time (days) Cost (% of income per capita) Minimum capital (% of income per capita) Dealing with construction permits (in DTF score for dealing with construction permits (in DTF score f	8 90.00 90.60 3 3.5 0.2 4.5 3.5 0.2 4.5 3.5 0.2 4.5 3.6 0.2 4.5 3.6 0.2 4.5 3.6 0.2 4.5 3.6 0.2 4.6 3.0 0.0 (rank) 47 ermits (0–100) 75.11	Time (hours per year) Total tax rate (% of profit) Postfiling index (0–100) East Asia & Pacific Overall distance to frontier (DTF) score (0–100) Getting credit (rank) DTF score for getting credit (0–100) Strength of legal rights index (0–12) Depth of credit information index (0–8) Credit bureau coverage (% of adults) Credit registry coverage (% of adults) Protecting minority investors (rank) DTF score for protecting minority investors (0–100)	225 29.0 36.93) 53.29 75 55.00 6 5 0.0 10.9	Resolving insolvency (rank) DTF score for resolving insolvency (0–100) Time (years) Cost (% of estate) Recovery rate (cents on the dollar) Strength of insolvency framework index (0–16) GNI per capita (USS) Population Trading across borders (rank) DTF score for trading across borders (0–100) Time to export Documentary compliance (hours) Border compliance (hours) Cost to export Documentary compliance (USS) Border compliance (USS)	4.0 130 34.08 1.5 15.0 34.3 5.0 1,730 6,802,023 120 62.98 216 12 235 73
Reliability of supply and transparency of tari Registering property (rank) DTF score for registering property (0–100 Procedures (number) Time (days) Cost (% of property value) Quality of land administration index (0–3 LAO PDR Ease of doing business rank (1–190) V Starting a business (rank) DTF score for starting a business (0–100) Procedures (number) Time (days) Cost (% of income per capita) Minimum capital (% of income per capita) Dealing with construction permits (in DTF score for dealing with construction per Procedures (number) Time (days)	8 90.00 90.60 3 3.5 0.2 24.5 30) 24.5 160 172.42 8 67 4.6 4.6 4.6 4.6 75.11 11 11 11	Time (hours per year) Total tax rate (% of profit) Postfiling index (0–100) East Asia & Pacific Overall distance to frontier (DTF) score (0–100) Getting credit (rank) DTF score for getting credit (0–100) Strength of legal rights index (0–12) Depth of credit information index (0–8) Credit bureau coverage (% of adults) Credit registry coverage (% of adults) Protecting minority investors (rank) DTF score for protecting minority investors (0–100) Extent of director liability index (0–10) Extent of shareholder suits index (0–10) Extent of shareholder rights index (0–10) Extent of shareholder rights index (0–10)	225 29.0 36.93 36.93 55.00 6 5 0.0 10.9 165 35.00 6 1 3	Resolving insolvency (rank) DTF score for resolving insolvency (0–100) Time (years) Cost (% of estate) Recovery rate (cents on the dollar) Strength of insolvency framework index (0–16) GNI per capita (USS) Population Trading across borders (rank) DTF score for trading across borders (0–100) Time to export Documentary compliance (hours) Border compliance (hours) Cost to export Documentary compliance (USS) Time to import Documentary compliance (hours) Border compliance (hours) Cost to import Documentary compliance (hours) Border compliance (Dours) Cost to import Documentary compliance (USS)	4.0 130 34.08 1.5 15.0 34.3 5.0 1,730 6,802,023 120 62.98 216 12 235 73 216 14 115
Reliability of supply and transparency of tari Registering property (rank) DTF score for registering property (0–100 Procedures (number) Time (days) Cost (% of property value) Quality of land administration index (0–3 LAO PDR Ease of doing business rank (1–190) Starting a business (rank) DTF score for starting a business (0–100) Procedures (number) Time (days) Cost (% of income per capita) Minimum capital (% of income per capita Dealing with construction permits (number) DTF score for dealing with construction per Procedures (number) Time (days) Cost (% of warehouse value) Building quality control index (0–15)	8 0) 90.60 3 3.5 0.2 30) 24.5 139 160 72.42 8 67 4.6 a) 0.0 (rank) 47 ermits (0–100) 75.11 11 83 0.5 6.5	Time (hours per year) Total tax rate (% of profit) Postfiling index (0–100) East Asia & Pacific Overall distance to frontier (DTF) score (0–100) Getting credit (rank) DIF score for getting credit (0–100) Strength of legal rights index (0–12) Depth of credit information index (0–8) Credit bureau coverage (% of adults) Credit registry coverage (% of adults) Protecting minority investors (rank) DIF score for protecting minority investors (0–100) Extent of director liability index (0–10) Extent of shareholder suits index (0–10) Extent of shareholder rights index (0–10) Extent of sweepship and control index (0–10) Extent of ownership and control index (0–10)	225 29.0 36.93 36.93 53.29 75 55.00 6 5 0.0 10.9 165 35.00 6 1 13	Resolving insolvency (rank) DTF score for resolving insolvency (0–100) Time (years) Cost (% of estate) Recovery rate (cents on the dollar) Strength of insolvency framework index (0–16) GNI per capita (USS) Population Trading across borders (rank) DTF score for trading across borders (0–100) Time to export Documentary compliance (hours) Cost to export Documentary compliance (USS) Border compliance (USS) Time to import Documentary compliance (hours) Border compliance (USS) Time to import Documentary compliance (hours) Border compliance (hours) Cost to import	4.0 130 34.08 1.5 15.0 1,730 6,802,023 120 62.98 216 12 235 73 216 14
Reliability of supply and transparency of tari Registering property (rank) DTF score for registering property (0–100 Procedures (number) Time (days) Cost (% of property value) Quality of land administration index (0–3 LAO PDR Ease of doing business rank (1–190) V Starting a business (rank) DTF score for starting a business (0–100) Procedures (number) Time (days) Cost (% of income per capita) Minimum capital (% of income per capita) Dealing with construction permits (DTF score for dealing with construction per Procedures (number) Time (days) Cost (% of warehouse value) Building quality control index (0–15) Getting electricity (rank) DTF score for getting electricity (0–100)	8 0) 90.60 3 3.5 0.2 30) 24.5 139 160 72.42 8 67 4.6 a) 0.0 (rank) 47 ermits (0–100) 75.11 11 83 0.5 6.5	Time (hours per year) Total tax rate (% of profit) Postfiling index (0–100) East Asia & Pacific Overall distance to frontier (DTF) score (0–100) Getting credit (rank) DTF score for getting credit (0–100) Strength of legal rights index (0–12) Depth of credit information index (0–8) Credit bureau coverage (% of adults) Credit registry coverage (% of adults) Protecting minority investors (rank) DTF score for protecting minority investors (0–100) Extent of disclosure index (0–10) Extent of director liability index (0–10) Extent of shareholder suits index (0–10) Extent of ownership and control index (0–10) Extent of corporate transparency index (0–10)	225 29.0 36.93 36.93 55.00 6 5 0.0 10.9 165 35.00 6 1 3 35.00	Resolving insolvency (rank) DTF score for resolving insolvency (0–100) Time (years) Cost (% of estate) Recovery rate (cents on the dollar) Strength of insolvency framework index (0–16) GNI per capita (USS) Population Trading across borders (rank) DTF score for trading across borders (0–100) Time to export Documentary compliance (hours) Cost to export Documentary compliance (USS) Border compliance (USS) Time to import Documentary compliance (hours) Cost to import Documentary compliance (USS) Border compliance (USS)	4.0 130 34.08 1.5 15.0 34.3 5.0 1,730 6,802,023 120 62.98 216 12 235 73 216 14 115 153
Reliability of supply and transparency of tari Registering property (rank) DTF score for registering property (0–100 Procedures (number) Time (days) Cost (% of property value) Quality of land administration index (0–3 LAO PDR Ease of doing business rank (1–190) Starting a business (rank) DTF score for starting a business (0–100) Procedures (number) Time (days) Cost (% of income per capita) Minimum capital (% of income per capita) Dealing with construction permits (income per capita) DTF score for dealing with construction per Procedures (number) Time (days) Cost (% of warehouse value) Building quality control index (0–15) Getting electricity (rank) DTF score for getting electricity (0–100) Procedures (number)	8 0) 90.60 3 3.5 0.2 30) 24.5 139 160 72.42 8 67 4.6 67 4.6 175 11 83 0.5 6.5 48.67 6	Time (hours per year) Total tax rate (% of profit) Postfiling index (0–100) East Asia & Pacific Overall distance to frontier (DTF) score (0–100) Getting credit (rank) DTF score for getting credit (0–100) Strength of legal rights index (0–12) Depth of credit information index (0–8) Credit bureau coverage (% of adults) Credit registry coverage (% of adults) Protecting minority investors (rank) DTF score for protecting minority investors (0–100) Extent of director liability index (0–10) Extent of shareholder suits index (0–10) Extent of ownership and control index (0–10) Extent of corporate transparency index (0–10) Paying taxes (rank)	225 29.0 36.93 36.93 55.00 6 5 0.0 10.9 165 35.00 6 1 1 3 5 5 1	Resolving insolvency (rank) DTF score for resolving insolvency (0–100) Time (years) Cost (% of estate) Recovery rate (cents on the dollar) Strength of insolvency framework index (0–16) GNI per capita (USS) Population Trading across borders (rank) DTF score for trading across borders (0–100) Time to export Documentary compliance (hours) Border compliance (hours) Cost to export Documentary compliance (USS) Border compliance (USS) Time to import Documentary compliance (hours) Cost to import Documentary compliance (USS) Border compliance (USS)	4.0 130 34.08 1.5 15.0 34.3 5.0 1,730 6,802,023 120 62.98 216 12 235 73 216 14 115 153 88 58.07
Reliability of supply and transparency of tari Registering property (rank) DTF score for registering property (0–100 Procedures (number) Time (days) Cost (% of property value) Quality of land administration index (0–3 LAO PDR Ease of doing business rank (1–190) Starting a business (rank) DTF score for starting a business (0–100) Procedures (number) Time (days) Cost (% of income per capita) Minimum capital (% of income per capita) Dealing with construction permits (in DTF score for dealing with construction per Procedures (number) Time (days) Cost (% of warehouse value) Building quality control index (0–15) Getting electricity (rank) DTF score for getting electricity (0–100) Procedures (number) Time (days) Togetting electricity (rank) DTF score for getting electricity (0–100) Procedures (number) Time (days)	8 0) 90.60 3 3.5 0.2 30) 24.5 139 160 172.42 8 67 4.6 a) 0.0 (rank) 47 ermits (0–100) 75.11 11 83 0.5 6.5 155 48.67 6 63	Time (hours per year) Total tax rate (% of profit) Postfiling index (0–100) East Asia & Pacific Overall distance to frontier (DTF) score (0–100) Getting credit (rank) DTF score for getting credit (0–100) Strength of legal rights index (0–12) Depth of credit information index (0–8) Credit bureau coverage (% of adults) Credit registry coverage (% of adults) Protecting minority investors (rank) DTF score for protecting minority investors (0–100) Extent of disclosure index (0–10) Extent of director liability index (0–10) Extent of shareholder suits index (0–10) Extent of ownership and control index (0–10) Extent of corporate transparency index (0–10) Paying taxes (rank) DTF score for paying taxes (0–100)	225 29.0 36.93 36.93 75 55.00 6 5 0.0 10.9 165 35.00 6 1 3 5 5 1	Resolving insolvency (rank) DTF score for resolving insolvency (0–100) Time (years) Cost (% of estate) Recovery rate (cents on the dollar) Strength of insolvency framework index (0–16) GNI per capita (USS) Population Trading across borders (rank) DTF score for trading across borders (0–100) Time to export Documentary compliance (hours) Border compliance (hours) Cost to export Documentary compliance (USS) Border compliance (USS) Time to import Documentary compliance (hours) Cost to import Documentary compliance (USS) Border compliance (USS)	4.0 130 34.08 1.5 15.0 34.3 5.0 1,730 6,802,023 120 62.98 216 12 235 73 216 14 115 153 88 58.07 443
Reliability of supply and transparency of tari Registering property (rank) DTF score for registering property (0–100 Procedures (number) Time (days) Cost (% of property value) Quality of land administration index (0–3 LAO PDR Ease of doing business rank (1–190) Starting a business (rank) DTF score for starting a business (0–100) Procedures (number) Time (days) Cost (% of income per capita) Minimum capital (% of income per capita) Dealing with construction permits (income per capita) DTF score for dealing with construction per Procedures (number) Time (days) Cost (% of warehouse value) Building quality control index (0–15) Getting electricity (rank) DTF score for getting electricity (0–100) Procedures (number)	8 8 90.0 90.60 3 3	Time (hours per year) Total tax rate (% of profit) Postfiling index (0–100) East Asia & Pacific Overall distance to frontier (DTF) score (0–100) Getting credit (rank) DTF score for getting credit (0–100) Strength of legal rights index (0–12) Depth of credit information index (0–8) Credit bureau coverage (% of adults) Credit registry coverage (% of adults) Protecting minority investors (rank) DTF score for protecting minority investors (0–100) Extent of disclosure index (0–10) Extent of disclosure index (0–10) Extent of shareholder suits index (0–10) Extent of ownership and control index (0–10) Extent of corporate transparency index (0–10) Paying taxes (rank) DTF score for paying taxes (0–100) Payments (number per year) Time (hours per year)	225 29.0 36.93 36.93 55.00 6 5 0.0 10.9 165 35.00 6 1 1 3 5 5 1 1	Resolving insolvency (rank) DTF score for resolving insolvency (0–100) Time (years) Cost (% of estate) Recovery rate (cents on the dollar) Strength of insolvency framework index (0–16) GNI per capita (USS) Population Trading across borders (rank) DTF score for trading across borders (0–100) Time to export Documentary compliance (hours) Border compliance (hours) Cost to export Documentary compliance (USS) Border compliance (USS) Time to import Documentary compliance (hours) Cost to import Documentary compliance (USS) Border compliance (USS)	4.0 130 34.08 1.5 15.0 34.3 5.0 1,730 6,802,023 120 62.98 216 12 235 73 216 14 115 153 88 58.07
Reliability of supply and transparency of tari Registering property (rank) DTF score for registering property (0–100 Procedures (number) Time (days) Cost (% of property value) Quality of land administration index (0–3 LAO PDR Ease of doing business rank (1–190) Starting a business (rank) DTF score for starting a business (0–100) Procedures (number) Time (days) Cost (% of income per capita) Minimum capital (% of income per capita) Dealing with construction permits (number) Time (days) Cost (% of warehouse value) Building quality control index (0–15) Getting electricity (rank) DTF score for getting electricity (0–100) Procedures (number) Time (days) Cost (% of income per capita) Reliability of supply and transparency of tari	8 8 90.0 90.60 3 3.5 0.2 4.5 90.2 4.5 90.0 90.60 90.60 90.60 90.60 90.0 90.60 90.0 90.	Time (hours per year) Total tax rate (% of profit) Postfiling index (0–100) East Asia & Pacific Overall distance to frontier (DTF) score (0–100) Getting credit (rank) DIF score for getting credit (0–100) Strength of legal rights index (0–12) Depth of credit information index (0–8) Credit bureau coverage (% of adults) Credit registry coverage (% of adults) Protecting minority investors (rank) DIF score for protecting minority investors (0–100) Extent of disclosure index (0–10) Extent of director liability index (0–10) Extent of shareholder suits index (0–10) Extent of corporate transparency index (0–10) Extent of corporate transparency index (0–10) Paying taxes (rank) DIF score for paying taxes (0–100) Payments (number per year) Time (hours per year) Total tax rate (% of profit)	225 29.0 36.93 36.93 75 55.00 6 5 0.0 10.9 165 35.00 6 1 3 5 5 1	Resolving insolvency (rank) DTF score for resolving insolvency (0–100) Time (years) Cost (% of estate) Recovery rate (cents on the dollar) Strength of insolvency framework index (0–16) GNI per capita (USS) Population Trading across borders (rank) DTF score for trading across borders (0–100) Time to export Documentary compliance (hours) Border compliance (hours) Cost to export Documentary compliance (USS) Border compliance (USS) Time to import Documentary compliance (hours) Border compliance (hours) Cost to import Documentary compliance (USS) Border compliance (USS) Border compliance (USS) Border compliance (USS) Cost to import Documentary compliance (USS) Border compliance (USS) Cost to import Documentary compliance (USS)	4.0 130 34.08 1.5 15.0 34.3 5.0 1,730 6,802,023 120 62.98 216 12 235 73 216 14 115 153 88 58.07 443 31.6 6.5
Reliability of supply and transparency of tari Registering property (rank) DTF score for registering property (0–100 Procedures (number) Time (days) Cost (% of property value) Quality of land administration index (0–3 LAO PDR Ease of doing business rank (1–190) V Starting a business (rank) DTF score for starting a business (0–100) Procedures (number) Time (days) Cost (% of income per capita) Minimum capital (% of income per capita) Dealing with construction permits (in DTF score for dealing with construction per Procedures (number) Time (days) Cost (% of warehouse value) Building quality control index (0–15) V Getting electricity (rank) DTF score for getting electricity (0–100) Procedures (number) Time (days) Cost (% of income per capita) Reliability of supply and transparency of tari Registering property (rank)	8 8 90.0 90.60 3 3.5 0.2 4.5 90.0 24.5 90.0 24.5 90.0 24.5 90.0 24.5 90.0 90.0 90.0 90.0 90.0 90.0 90.0 90	Time (hours per year) Total tax rate (% of profit) Postfiling index (0–100) East Asia & Pacific Overall distance to frontier (DTF) score (0–100) Getting credit (rank) DTF score for getting credit (0–100) Strength of legal rights index (0–12) Depth of credit information index (0–8) Credit bureau coverage (% of adults) Credit registry coverage (% of adults) Protecting minority investors (rank) DTF score for protecting minority investors (0–100) Extent of disclosure index (0–10) Extent of disclosure index (0–10) Extent of shareholder suits index (0–10) Extent of ownership and control index (0–10) Extent of corporate transparency index (0–10) Paying taxes (rank) DTF score for paying taxes (0–100) Payments (number per year) Time (hours per year)	225 29.0 36.93 36.93 55.00 6 5 0.0 10.9 165 35.00 6 1 1 3 5 5 1 1	Resolving insolvency (rank) DTF score for resolving insolvency (0–100) Time (years) Cost (% of estate) Recovery rate (cents on the dollar) Strength of insolvency framework index (0–16) GNI per capita (USS) Population Trading across borders (rank) DTF score for trading across borders (0–100) Time to export Documentary compliance (hours) Border compliance (hours) Cost to export Documentary compliance (USS) Border compliance (USS) Time to import Documentary compliance (hours) Border compliance (hours) Cost to import Documentary compliance (USS) Border compliance (USS) Cost (import Documentary compliance (USS) Border complia	4.0 130 34.08 1.5 15.0 34.3 5.0 1,730 6,802,023 120 62.98 216 12 235 73 216 14 115 153 88 58.07 443 31.6 6.5
Reliability of supply and transparency of tari Registering property (rank) DTF score for registering property (0–100 Procedures (number) Time (days) Cost (% of property value) Quality of land administration index (0–3 LAO PDR Ease of doing business rank (1–190) Starting a business (rank) DTF score for starting a business (0–100) Procedures (number) Time (days) Cost (% of income per capita) Minimum capital (% of income per capita) DEF score for dealing with construction permits (0 DTF score for dealing with construction per Procedures (number) Time (days) Cost (% of warehouse value) Building quality control index (0–15) Getting electricity (rank) DTF score for getting electricity (0–100) Procedures (number) Time (days) Cost (% of income per capita) Reliability of supply and transparency of tari Registering property (rank) DTF score for registering property (0–100) Procedures (number)	8 8 90.0 90.60 3 3.55 0.2 24.5 90.0 24.5 90.0 24.5 90.0 90.60 90.0 90.0 90.0 90.0 90.0 90.	Time (hours per year) Total tax rate (% of profit) Postfiling index (0–100) East Asia & Pacific Overall distance to frontier (DTF) score (0–100) Getting credit (rank) DIF score for getting credit (0–100) Strength of legal rights index (0–12) Depth of credit information index (0–8) Credit bureau coverage (% of adults) Credit registry coverage (% of adults) Protecting minority investors (rank) DIF score for protecting minority investors (0–100) Extent of disclosure index (0–10) Extent of director liability index (0–10) Extent of shareholder suits index (0–10) Extent of corporate transparency index (0–10) Extent of corporate transparency index (0–10) Paying taxes (rank) DIF score for paying taxes (0–100) Payments (number per year) Time (hours per year) Total tax rate (% of profit)	225 29.0 36.93 36.93 75 55.00 6 5 0.0 10.9 165 35.00 6 1 3 5 5 1	Resolving insolvency (rank) DTF score for resolving insolvency (0–100) Time (years) Cost (% of estate) Recovery rate (cents on the dollar) Strength of insolvency framework index (0–16) GNI per capita (USS) Population Trading across borders (rank) DTF score for trading across borders (0–100) Time to export Documentary compliance (hours) Border compliance (hours) Cost to export Documentary compliance (USS) Border compliance (USS) Time to import Documentary compliance (hours) Cost to import Documentary compliance (USS) Border compliance (USS) Border compliance (USS) Enforcing contracts (rank) DTF score for enforcing contracts (0–100) Time (days) Cost (% of claim) Quality of judicial processes index (0–18) Resolving insolvency (rank) DTF score for resolving insolvency (0–100) Time (years)	4.0 130 34.08 1.5 15.0 34.3 5.0 1,730 6,802,023 120 62.98 216 12 235 73 216 14 115 153 88 58.07 443 31.6 6.5 169 0.00 NO PRACTICE
Reliability of supply and transparency of tari Registering property (rank) DTF score for registering property (0–100 Procedures (number) Time (days) Cost (% of property value) Quality of land administration index (0–3 LAO PDR Ease of doing business rank (1–190) Starting a business (rank) DTF score for starting a business (0–100) Procedures (number) Time (days) Cost (% of income per capita) Minimum capital (% of income per capita) Dealing with construction permits (in DTF score for dealing with construction per Procedures (number) Time (days) Cost (% of warehouse value) Building quality control index (0–15) Getting electricity (rank) DTF score for getting electricity (0–100) Procedures (number) Time (days) Cost (% of income per capita) Reliability of supply and transparency of tari Registering property (rank) DTF score for registering property (0–100) Procedures (number) Time (days) Time (days)	8 0) 90.60 3 3.5 0.2 30) 24.5 139 160 72.42 8 67 4.6 a) 0.0 (rank) 47 ermits (0–100) 75.11 11 83 0.5 6.5 48.67 6 134 1,408.7 riffs index (0–8) 1 65 0) 68.70 4 53	Time (hours per year) Total tax rate (% of profit) Postfiling index (0–100) East Asia & Pacific Overall distance to frontier (DTF) score (0–100) Getting credit (rank) DIF score for getting credit (0–100) Strength of legal rights index (0–12) Depth of credit information index (0–8) Credit bureau coverage (% of adults) Credit registry coverage (% of adults) Protecting minority investors (rank) DIF score for protecting minority investors (0–100) Extent of disclosure index (0–10) Extent of director liability index (0–10) Extent of shareholder suits index (0–10) Extent of corporate transparency index (0–10) Extent of corporate transparency index (0–10) Paying taxes (rank) DIF score for paying taxes (0–100) Payments (number per year) Time (hours per year) Total tax rate (% of profit)	225 29.0 36.93 36.93 75 55.00 6 5 0.0 10.9 165 35.00 6 1 3 5 5 1	Resolving insolvency (rank) DTF score for resolving insolvency (0–100) Time (years) Cost (% of estate) Recovery rate (cents on the dollar) Strength of insolvency framework index (0–16) GNI per capita (USS) Population Trading across borders (rank) DTF score for trading across borders (0–100) Time to export Documentary compliance (hours) Border compliance (hours) Cost to export Documentary compliance (USS) Border compliance (USS) Time to import Documentary compliance (hours) Border compliance (hours) Cost to import Documentary compliance (hours) Border compliance (hours) Cost to import Documentary compliance (USS) Border compliance (USS) Border compliance (hours) Cost to import Documentary compliance (USS) Border compliance (hours) Cost (% of claim) Quality of judicial processes index (0–18) Resolving insolvency (rank) DTF score for resolving insolvency (0–100) Time (years) Cost (% of estate)	4.0 130 34.08 1.5 15.0 34.3 5.0 1,730 6,802,023 120 62.98 216 12 235 73 216 14 115 153 88 58.07 443 31.6 6.5 169 0.00 NO PRACTICE NO PRACTICE
Reliability of supply and transparency of tari Registering property (rank) DTF score for registering property (0–100 Procedures (number) Time (days) Cost (% of property value) Quality of land administration index (0–3 LAO PDR Ease of doing business rank (1–190) Starting a business (rank) DTF score for starting a business (0–100) Procedures (number) Time (days) Cost (% of income per capita) Minimum capital (% of income per capita) Dealing with construction permits (DTF score for dealing with construction per Procedures (number) Time (days) Cost (% of werehouse value) Building quality control index (0–15) Getting electricity (rank) DTF score for getting electricity (0–100) Procedures (number) Time (days) Cost (% of income per capita) Reliability of supply and transparency of tari Registering property (rank) DTF score for registering property (0–100) Procedures (number)	8 8 90.0 90.60 3 3	Time (hours per year) Total tax rate (% of profit) Postfiling index (0–100) East Asia & Pacific Overall distance to frontier (DTF) score (0–100) Getting credit (rank) DIF score for getting credit (0–100) Strength of legal rights index (0–12) Depth of credit information index (0–8) Credit bureau coverage (% of adults) Credit registry coverage (% of adults) Protecting minority investors (rank) DIF score for protecting minority investors (0–100) Extent of disclosure index (0–10) Extent of director liability index (0–10) Extent of shareholder suits index (0–10) Extent of corporate transparency index (0–10) Extent of corporate transparency index (0–10) Paying taxes (rank) DIF score for paying taxes (0–100) Payments (number per year) Time (hours per year) Total tax rate (% of profit)	225 29.0 36.93 36.93 75 55.00 6 5 0.0 10.9 165 35.00 6 1 3 5 5 1	Resolving insolvency (rank) DTF score for resolving insolvency (0–100) Time (years) Cost (% of estate) Recovery rate (cents on the dollar) Strength of insolvency framework index (0–16) GNI per capita (USS) Population Trading across borders (rank) DTF score for trading across borders (0–100) Time to export Documentary compliance (hours) Border compliance (hours) Cost to export Documentary compliance (USS) Border compliance (USS) Time to import Documentary compliance (hours) Cost to import Documentary compliance (USS) Border compliance (USS) Border compliance (USS) Enforcing contracts (rank) DTF score for enforcing contracts (0–100) Time (days) Cost (% of claim) Quality of judicial processes index (0–18) Resolving insolvency (rank) DTF score for resolving insolvency (0–100) Time (years)	4.0 130 34.08 1.5 15.0 34.3 5.0 1,730 6,802,023 120 62.98 216 12 235 73 216 14 115 153 88 58.07 443 31.6 6.5 169 0.00 NO PRACTICE

219

✓ Reform making it easier to do business

✗ Change making it more difficult to do business

LATVIA		Europe & Central Asia		GNI per capita (US\$)	14,900
Ease of doing business rank (1–190)	14	Overall distance to frontier (DTF) score (0–100)	80.61	Population	1,978,440
Starting a business (rank)	22	✓ Getting credit (rank)	7	Trading across borders (rank)	25
DTF score for starting a business (0–100) Procedures (number)	94.15 4	DTF score for getting credit (0–100) Strength of legal rights index (0–12)	85.00 9	DTF score for trading across borders (0–100) Time to export	95.26
Time (days)	5.5	Depth of credit information index (0–8)	8	Documentary compliance (hours)	2
Cost (% of income per capita) Minimum capital (% of income per capita)	1.5 0.0	Credit bureau coverage (% of adults) Credit registry coverage (% of adults)	63.2 84.9	Border compliance (hours) Cost to export	24
William Capital (70 of income per Capita)	0.0	Credit registry coverage (/// or addits)	04.3	Documentary compliance (US\$)	35
Dealing with construction permits (rank)	23	Protecting minority investors (rank)	62.22	Border compliance (US\$)	150
DTF score for dealing with construction permits (0–100) Procedures (number)	78.93 12	DTF score for protecting minority investors (0–100) Extent of disclosure index (0–10)	63.33	Time to import Documentary compliance (hours)	1
Time (days)	147	Extent of director liability index (0–10)	4	Border compliance (hours)	0
Cost (% of warehouse value) Building quality control index (0–15)	0.3 12.0	Ease of shareholder suits index (0–10) Extent of shareholder rights index (0–10)	8 10	Cost to import Documentary compliance (US\$)	0
		Extent of ownership and control index (0-10)	4	Border compliance (US\$)	0
Getting electricity (rank)	42 82.14	Extent of corporate transparency index (0–10)	7	Enforcing contracts (rank)	23
DTF score for getting electricity (0–100) Procedures (number)	02.14	✓ Paying taxes (rank)	15	Enforcing contracts (rank) DTF score for enforcing contracts (0–100)	71.66
Time (days)	107	DTF score for paying taxes (0–100)	89.79	Time (days)	469
Cost (% of income per capita) Reliability of supply and transparency of tariffs index (0–8)	289.6 7	Payments (number per year) Time (hours per year)	7 168.5	Cost (% of claim) Quality of judicial processes index (0–18)	23.1 12.5
		Total tax rate (% of profit)	35.9		
Registering property (rank)	23	Postfiling index (0–100)	98.11	Resolving insolvency (rank)	62.05
DTF score for registering property (0–100) Procedures (number)	81.87 4			DTF score for resolving insolvency (0–100) Time (years)	63.95 1.5
Time (days)	16.5			Cost (% of estate)	10.0
Cost (% of property value)	2.0			Recovery rate (cents on the dollar) Strength of insolvency framework index (0–16)	49.1
Quality of land administration index (0–30)	22.0			, , , , ,	12.0
LEBANON Ease of doing business rank (1–190)	126	Middle East & North Africa Overall distance to frontier (DTF) score (0–100)	55.90	GNI per capita (US\$) Population	7,930 5,850,743
Starting a business (rank)	139	Getting credit (rank)	118	Trading across borders (rank)	134
DTF score for starting a business (0–100)	78.45	DTF score for getting credit (0–100)	40.00	DTF score for trading across borders (0–100)	59.71
Procedures (number) Time (davs)	8 15	Strength of legal rights index (0–12) Depth of credit information index (0–8)	2 6	Time to export	40
Cost (% of income per capita)	40.6	Credit bureau coverage (% of adults)	0.0	Documentary compliance (hours) Border compliance (hours)	48 96
Minimum capital (% of income per capita)	40.7	Credit registry coverage (% of adults)	22.0	Cost to export	
Dealing with construction permits (rank)	135	Protecting minority investors (rank)	145	Documentary compliance (US\$) Border compliance (US\$)	100 410
DTF score for dealing with construction permits (0–100)	61.85	DTF score for protecting minority investors (0–100)	40.00	Time to import	410
Procedures (number)	18	Extent of disclosure index (0–10)	9	Documentary compliance (hours)	72
Time (days) Cost (% of warehouse value)	244 4.9	Extent of director liability index (0–10) Ease of shareholder suits index (0–10)	1 5	Border compliance (hours) Cost to import	180
Building quality control index (0–15)	13.0	Extent of shareholder rights index (0-10)	3	Documentary compliance (US\$)	135
Getting electricity (rank)	122	Extent of ownership and control index (0–10) Extent of corporate transparency index (0–10)	1 5	Border compliance (US\$)	695
DTF score for getting electricity (0–100)	60.12	Extent of corporate transparency macx (o To)		Enforcing contracts (rank)	127
Procedures (number)	5	Paying taxes (rank)	67	DTF score for enforcing contracts (0–100)	51.70 721
Time (days) Cost (% of income per capita)	75 114.8	DTF score for paying taxes (0–100) Payments (number per year)	77.17 20	Time (days) Cost (% of claim)	30.8
Reliability of supply and transparency of tariffs index (0–8)	0	Time (hours per year)	181	Quality of judicial processes index (0–18)	7.0
Registering property (rank)	103	Total tax rate (% of profit) Postfiling index (0–100)	30.3 63.32	Resolving insolvency (rank)	143
DTF score for registering property (0–100)	59.94	1 ostilling index (o 100)	03.32	DTF score for resolving insolvency (0–100)	30.03
Procedures (number) Time (days)	8 34			Time (years) Cost (% of estate)	3.0 15.0
Cost (% of property value)	5.9			Recovery rate (cents on the dollar)	32.6
Quality of land administration index (0–30)	16.0			Strength of insolvency framework index (0–16)	4.0
LESOTHO		Sub-Saharan Africa		GNI per capita (US\$)	1,214
Ease of doing business rank (1–190)	100	Overall distance to frontier (DTF) score (0–100)	60.37	Population	2,135,022
Starting a business (rank)	117	Getting credit (rank)	82	Trading across borders (rank)	39
DTF score for starting a business (0–100) Procedures (number)	83.00 7	DTF score for getting credit (0–100) Strength of legal rights index (0–12)	50.00	DTF score for trading across borders (0–100) Time to export	91.60
Time (days)	29	Depth of credit information index (0-8)	5	Documentary compliance (hours)	3
Cost (% of income per capita) Minimum capital (% of income per capita)	8.1 0.0	Credit bureau coverage (% of adults) Credit registry coverage (% of adults)	7.1 0.0	Border compliance (hours)	4
Millimum capital (% of income per capita)	0.0	Credit registry coverage (% or addits)	0.0	Cost to export Documentary compliance (US\$)	90
Dealing with construction permits (rank)	171	Protecting minority investors (rank)	106	Border compliance (US\$)	150
DTF score for dealing with construction permits (0–100)	52.39	DTF score for protecting minority investors (0–100)	50.00	Time to import	
DTF score for dealing with construction permits (0–100) Procedures (number) Time (days)	52.39 11 179	DTF score for protecting minority investors (0–100) Extent of disclosure index (0–10) Extent of director liability index (0–10)	50.00 3 4	Time to import Documentary compliance (hours) Border compliance (hours)	150 3 5
DTF score for dealing with construction permits (0–100) Procedures (number) Time (days) Cost (% of warehouse value)	52.39 11 179 11.8	DTF score for protecting minority investors (0–100) Extent of disclosure index (0–10) Extent of director liability index (0–10) Ease of shareholder suits index (0–10)	50.00 3 4 9	Time to import Documentary compliance (hours) Border compliance (hours) Cost to import	3 5
DTF score for dealing with construction permits (0–100) Procedures (number) Time (days)	52.39 11 179 11.8 5.5	DTF score for protecting minority investors (0–100) Extent of disclosure index (0–10) Extent of director liability index (0–10)	50.00 3 4 9 6 3	Time to import Documentary compliance (hours) Border compliance (hours)	3
DTF score for dealing with construction permits (0–100) Procedures (number) Time (days) Cost (% of warehouse value) Building quality control index (0–15) Getting electricity (rank)	52.39 11 179 11.8 5.5	DTF score for protecting minority investors (0–100) Extent of disclosure index (0–10) Extent of director liability index (0–10) Ease of shareholder suits index (0–10) Extent of shareholder rights index (0–10)	50.00 3 4 9 6	Time to import Documentary compliance (hours) Border compliance (hours) Cost to import Documentary compliance (US\$) Border compliance (US\$)	3 5 90 150
DTF score for dealing with construction permits (0–100) Procedures (number) Time (days) Cost (% of warehouse value) Building quality control index (0–15) Getting electricity (rank) DTF score for getting electricity (0–100)	52.39 11 179 11.8 5.5 150 51.84	DTF score for protecting minority investors (0–100) Extent of disclosure index (0–10) Extent of director liability index (0–10) Ease of shareholder suits index (0–10) Extent of shareholder rights index (0–10) Extent of ownership and control index (0–10) Extent of corporate transparency index (0–10)	50.00 3 4 9 6 3	Time to import Documentary compliance (hours) Border compliance (hours) Cost to import Documentary compliance (US\$) Border compliance (US\$) Enforcing contracts (rank)	3 5 90 150
DTF score for dealing with construction permits (0–100) Procedures (number) Time (days) Cost (% of warehouse value) Building quality control index (0–15) Getting electricity (rank) DTF score for getting electricity (0–100) Procedures (number) Time (days)	52.39 11 179 11.8 5.5 150 51.84 5 114	DTF score for protecting minority investors (0–100) Extent of disclosure index (0–10) Extent of director liability index (0–10) Ease of shareholder suits index (0–10) Extent of shareholder rights index (0–10) Extent of ownership and control index (0–10) Extent of corporate transparency index (0–10) Paying taxes (rank) DTF score for paying taxes (0–100)	50.00 3 4 9 6 3 5	Time to import Documentary compliance (hours) Border compliance (hours) Cost to import Documentary compliance (US\$) Border compliance (US\$) Enforcing contracts (rank) DTF score for enforcing contracts (0–100) Time (days)	90 150 94 57.18 615
DTF score for dealing with construction permits (0–100) Procedures (number) Time (days) Cost (% of warehouse value) Building quality control index (0–15) Getting electricity (rank) DTF score for getting electricity (0–100) Procedures (number) Time (days) Cost (% of income per capita)	52.39 11 179 11.8 5.5 150 51.84 5 114 1,421.7	DTF score for protecting minority investors (0–100) Extent of disclosure index (0–10) Extent of director liability index (0–10) Ease of shareholder suits index (0–10) Extent of shareholder rights index (0–10) Extent of ownership and control index (0–10) Extent of corporate transparency index (0–10) Paying taxes (rank) DTF score for paying taxes (0–100) Payments (number per year)	50.00 3 4 9 6 3 5 91 72.03 32	Time to import Documentary compliance (hours) Border compliance (hours) Cost to import Documentary compliance (US\$) Border compliance (US\$) Berforcing contracts (rank) DTF score for enforcing contracts (0–100) Time (days) Cost (% of claim)	90 150 94 57.18 615 31.3
DTF score for dealing with construction permits (0–100) Procedures (number) Time (days) Cost (% of warehouse value) Building quality control index (0–15) Getting electricity (rank) DTF score for getting electricity (0–100) Procedures (number) Time (days)	52.39 11 179 11.8 5.5 150 51.84 5 114 1,421.7	DTF score for protecting minority investors (0–100) Extent of disclosure index (0–10) Extent of director liability index (0–10) Ease of shareholder suits index (0–10) Extent of shareholder rights index (0–10) Extent of ownership and control index (0–10) Extent of corporate transparency index (0–10) Paying taxes (rank) DTF score for paying taxes (0–100)	50.00 3 4 9 6 3 5	Time to import Documentary compliance (hours) Border compliance (hours) Cost to import Documentary compliance (US\$) Border compliance (US\$) Enforcing contracts (rank) DTF score for enforcing contracts (0–100) Time (days)	90 150 94 57.18 615
DTF score for dealing with construction permits (0–100) Procedures (number) Time (days) Cost (% of warehouse value) Building quality control index (0–15) Getting electricity (rank) DTF score for getting electricity (0–100) Procedures (number) Time (days) Cost (% of income per capita) Reliability of supply and transparency of tariffs index (0–8) Registering property (rank)	52.39 11 179 11.8 5.5 150 51.84 5 114 1,421.7 0	DTF score for protecting minority investors (0–100) Extent of disclosure index (0–10) Extent of director liability index (0–10) Ease of shareholder suits index (0–10) Extent of shareholder rights index (0–10) Extent of compership and control index (0–10) Extent of corporate transparency index (0–10) Paying taxes (rank) DTF score for paying taxes (0–100) Payments (number per year) Time (hours per year)	50.00 3 4 9 6 3 5 91 72.03 32 324	Time to import Documentary compliance (hours) Border compliance (hours) Cost to import Documentary compliance (US\$) Border compliance (US\$) Enforcing contracts (rank) DTF score for enforcing contracts (0–100) Time (days) Cost (% of claim) Quality of judicial processes index (0–18) Resolving insolvency (rank)	90 150 94 57.18 615 31.3 8.5
DTF score for dealing with construction permits (0–100) Procedures (number) Time (days) Cost (% of warehouse value) Building quality control index (0–15) Getting electricity (rank) DTF score for getting electricity (0–100) Procedures (number) Time (days) Cost (% of income per capita) Reliability of supply and transparency of tariffs index (0–8)	52.39 11 179 11.8 5.5 150 51.84 5 114 1,421.7	DTF score for protecting minority investors (0–100) Extent of disclosure index (0–10) Extent of director liability index (0–10) Ease of shareholder suits index (0–10) Extent of shareholder rights index (0–10) Extent of ownership and control index (0–10) Extent of corporate transparency index (0–10) Paying taxes (rank) DTF score for paying taxes (0–100) Payments (number per year) Time (hours per year) Total tax rate (% of profit)	50.00 3 4 9 6 3 5 91 72.03 32 324 13.6	Time to import Documentary compliance (hours) Border compliance (hours) Cost to import Documentary compliance (US\$) Border compliance (US\$) Enforcing contracts (rank) DTF score for enforcing contracts (0–100) Time (days) Cost (% of claim) Quality of judicial processes index (0–18) Resolving insolvency (rank) DTF score for resolving insolvency (0–100)	90 150 94 57.18 615 31.3 8.5
DTF score for dealing with construction permits (0–100) Procedures (number) Time (days) Cost (% of warehouse value) Building quality control index (0–15) Getting electricity (rank) DTF score for getting electricity (0–100) Procedures (number) Time (days) Cost (% of income per capita) Reliability of supply and transparency of tariffs index (0–8) Registering property (rank) DTF score for registering property (0–100) Procedures (number) Time (days)	52.39 11 179 11.8 5.5 150 51.84 5 114 1,421.7 0	DTF score for protecting minority investors (0–100) Extent of disclosure index (0–10) Extent of director liability index (0–10) Ease of shareholder suits index (0–10) Extent of shareholder rights index (0–10) Extent of ownership and control index (0–10) Extent of corporate transparency index (0–10) Paying taxes (rank) DTF score for paying taxes (0–100) Payments (number per year) Time (hours per year) Total tax rate (% of profit)	50.00 3 4 9 6 3 5 91 72.03 32 324 13.6	Time to import Documentary compliance (hours) Border compliance (hours) Cost to import Documentary compliance (US\$) Border compliance (US\$) Enforcing contracts (rank) DTF score for enforcing contracts (0–100) Time (days) Cost (% of claim) Quality of judicial processes index (0–18) Resolving insolvency (rank) DTF score for resolving insolvency (0–100) Time (years) Cost (% of estate)	90 150 94 57.18 615 31.3 8.5 121 37.26 2.6 20.0
DTF score for dealing with construction permits (0–100) Procedures (number) Time (days) Cost (% of warehouse value) Building quality control index (0–15) Getting electricity (rank) DTF score for getting electricity (0–100) Procedures (number) Time (days) Cost (% of income per capita) Reliability of supply and transparency of tariffs index (0–8) Registering property (rank) DTF score for registering property (0–100) Procedures (number)	52.39 11 179 11.8 5.5 150 51.84 5 51.44 1,421.7 0	DTF score for protecting minority investors (0–100) Extent of disclosure index (0–10) Extent of director liability index (0–10) Ease of shareholder suits index (0–10) Extent of shareholder rights index (0–10) Extent of ownership and control index (0–10) Extent of corporate transparency index (0–10) Paying taxes (rank) DTF score for paying taxes (0–100) Payments (number per year) Time (hours per year) Total tax rate (% of profit)	50.00 3 4 9 6 3 5 91 72.03 32 324 13.6	Time to import Documentary compliance (hours) Border compliance (hours) Cost to import Documentary compliance (US\$) Border compliance (US\$) Enforcing contracts (rank) DTF score for enforcing contracts (0–100) Time (days) Cost (% of claim) Quality of judicial processes index (0–18) Resolving insolvency (rank) DTF score for resolving insolvency (0–100) Time (years)	90 150 94 57.18 615 31.3 8.5

Section Assignment Assign	LIBERIA		Sub-Saharan Africa		GNI per capita (US\$)	380
Dit same to stutting abschees (6-100)	Ease of doing business rank (1–190)	174		41.41		4,503,438
December 4 Streety and register index of 1-22 9 Bits to expect 1 1 1 1 1 1 1 1 1	Starting a business (rank)	37	Getting credit (rank)	101	Trading across borders (rank)	185
Fine body 15			DTF score for getting credit (0–100)		DTF score for trading across borders (0–100)	17.64
Cost Set Income per capital 16.7 Ceefs bursan coverage (% of adults)						100
Memanic capital (% of increase per equity)						186 193
Deciminal part Control						193
Declaring with construction permits (anal.) 175	willing capital (% of income per capita)	0.0	credit registry coverage (70 of addits)	1.7		628
Processes (unitaries) 22				179		755
Time (days)						
Cach						192
Eather of Author-Opin Control (1-15) 2.0						217
Eater of connection and count or index (0-11) 1 1 1 1 1 1 1 1 1						528
Discore for springly electricity (el-100)	banang quanty control mack (c 15)	2.0				660
Procedures furnished 4 Project bases (0-10) 76.07 Diffuse (or confidency cominates (0-10) 33.1 1.25 Cost (% of income per capital) 4.66.6 Progression furnisher per year) 3.3 Cost (% of college) Cost (% of point) 3.62 Cost (% of point)		177		1		
Time (spar) 465						176
Cont (% of income per capital) Applied (% of incom						33.92
Redularly of supply and interaceurs of certific index (0-8) 0 Time (buys per year) 139.5 Coultry (public processes index (0-18) 170 Cold as zera feb; 6 print) 159 Popular (150 print) 150 Popular (150 prin						
Registering property (mink) 179 DTS cone for registering property (mink) 179 DTS cone for registering property (mink) 161 DTS cone for registering property (mink) 181 DTS cone for registering (mink) 181 DVS and interest (mink) 182 Starting a business (mink) 163 DTS cone for registering (mink) 163 DTS cone for registering (mink) 163 DTS cone for registering mink (mink) 163						6.5
Peetling index (0-100) 96-79 Peetling (0-100) 96-79 Peetling index (0-100) 96-79 Peetling (0-100) 96-79 Peetling index (0-100) 96-79 Peetling (0-100) 96-79	reliability of supply and transparency of tarins mack to	, 0			Quality of Judicial processes fluex (o 10)	0.5
Procedures frumber)	Registering property (rank)	179			Resolving insolvency (rank)	168
Procedures (number) 10 13.0 1	DTF score for registering property (0–100)	33.62			DTF score for resolving insolvency (0–100)	4.59
Time (days)						3.0
LIBYA	Time (days)				Cost (% of estate)	42.5
Middle East & North Africa Ease of doing business rank (1–190) 188 Overall distance to fromiter (DTF) score (0–100) 33, 31, 9 Pequalistic formation (1975) 188 Overall distance to fromiter (DTF) score (0–100) 198 Overall distance to fromiter (DTF) score (0–100						8.5
Starting a business (mark) 163 Getting credit (rank) 163 Getting credit (rank) 163 Getting credit (rank) 163 Getting credit (rank) 164	Quality of land administration index (0–30)	5.0			Strength of insolvency framework index (0–16)	0.0
Starting a business (ank)	LIBYA		Middle East & North Africa		GNI per capita (US\$)	6,030
Diff score for stating a business (0-100) 71.48 Diff score for genting a business (0-100) 0.01 Diff score for genting and the part of the procedure (multiple) 0.05 64.67 Procedures (multiple) 3.5 Depth of credit information index (0-8) 0.0 Documentary compliance (flours) 7.7 Cost (% of income per capita) 3.1.2 Credit because coverage (% of adults) 0.0 Documentary compliance (flours) 7.7 Dalling with construction permits (article) 1.87 Protecting minority investors (0-100) 2.50 The (days) 5.5 Border compliance (flours) 5.5 Bor	Ease of doing business rank (1–190)	188	Overall distance to frontier (DTF) score (0–100)	33.19	Population	6,278,438
Diff score for stating a business (0-100) 71.48 Diff score for genting a business (0-100) 0.01 Diff score for genting and the part of the procedure (multiple) 0.05 64.67 Procedures (multiple) 3.5 Depth of credit information index (0-8) 0.0 Documentary compliance (flours) 7.7 Cost (% of income per capita) 3.1.2 Credit because coverage (% of adults) 0.0 Documentary compliance (flours) 7.7 Dalling with construction permits (article) 1.87 Protecting minority investors (0-100) 2.50 The (days) 5.5 Border compliance (flours) 5.5 Bor	Starting a husiness (rank)	163	Getting credit (rank)	185	Trading across horders (rank)	114
Procedures (number) 10 Streetgh of legal rights index (0-12) 0 Time to export						64.66
Cost (% of income per capita) 31.2 Credit bureau coverage (% of adults) 0.0 Border compliance (bours) 7.						
Minimum capital (% of income per capita) 4.3.4 Credit registry coverage (% of adults) 0.5 Cost to export		35		0		72
Dealing with construction permits (cank) 187						72
Dealing with construction permits (anix) 187 Protecting minority investors (anix) 155 Border compliance (USS) 55 DIF score for protecting minority investors (anix) 156 Border compliance (Dusr) 55 Time (days) No PRACITICE Extent of disclosure index (0-10) 14 Documentary compliance (thours) 55 Buding quality control index (0-15) 0.0 Extent of disclosure index (0-10) 14 Border compliance (thours) 55 Buding quality control index (0-15) 0.0 Extent of disclosure index (0-10) 14 Border compliance (thours) 56 Buding quality control index (0-15) 0.0 Extent of disclosure index (0-10) 14 Border compliance (USS) 66 Buding quality control index (0-10) 5.86 17 18 18 18 18 18 18 18	Minimum capital (% of income per capita)	43.4	Credit registry coverage (% of adults)	0.5		
DIF score for dealing with construction permits (0-100)	Dealing with construction narmite (reals)	107	Duatastina minarity investors (rank)	105		50
Procedures (number) NO PRACTICE Extent of disclosure index (O-10) 4 Documentary compliance (hours) 7 7 7 7 7 7 7 7 7						3/3
Time (days)						96
Building quality control index (0-15)						79
Extent of ownership and control index (0-10) 1 2 2 2 2 2 2 2 2 2				4		
Getting electricity (ank) 128 bits come for elegiting electricity (0−100) 5.86 bits producting (number) 1 Inforcing contracts (rank) 2 Inforcing contracts (ran	Building quality control index (0–15)	0.0				60
DF score for getting electricity (0-100) 58.60 Procedures (number) 118 DF score for paying taxes (ank) 121 DF score for foreign contracts (0-100) 48.8 176 178	Catting and a state (and 1)	120		-	Border compliance (US\$)	637
Procedures (number)			Extent of corporate transparency index (U=10)	ı	Enforcing contracts (rank)	143
Time (days)			Paving taxes (rank)	121		48.41
Cost (% of income per capita) Reliability of supply and transparency of tariffs index (0-8) Registering property (rank) DIF score for scoling insolvency (rank) DIF score for resolving insolvency (rank) DIF score for property (and resolving insolvency (rank) DIF score for property and insolvency (rank) DIF score for property and insolvency (rank) DIF score for property and insolvency (rank) DIF score for paying taxes (-100) Time to export Diff score for paying taxes (-100) Time to expor						690
Registering property (rank) Diff score for registering property (rank) Diff score for registering property (rank) Postfiling index (0–100) Procedures (number) NO PRACTICE Cost (% of property value) Quality of land administration index (0–30) NO PRACTICE ULITHUANIA Ease of doing business rank (1–190) 21 Overall distance to frontier (DTF) score (0–100) 78.84 Population Cost (% of property rane (cents on the dollar) Starting a business (rank) Diff score for starting a business (ank) Diff score for starting a business (o–100) 92.99 Diff score for for starting a business (o–100) 92.99 Diff score for					Cost (% of claim)	27.0
Registering property (rank) DTF score for registering property (0–100) Procedures (number) NO PRACTICE (Cost (% of property value) NO PRACTICE Recovery rate (cents on the dollar) Strength of insolvency framework index (0–16) Otherwise of doing business rank (1–190) Starting a business (rank) DTF score for starting a business (cents) DTF score for properties (cents) DTF score for properties (cents) DTF score for properties (ce	Reliability of supply and transparency of tariffs index (0–8)) 0			Quality of judicial processes index (0–18)	4.0
DTF score for registering property (0-100) 0.00	5 · · · · · · · · · · · · · · · · · · ·	407			D 1: : 1 (1)	460
Procedures (number) NO PRACTICE Time (days) NO PRACTICE Cost (% of property value) NO PRACTICE Quality of land administration index (0–30) NO PRACTICE Quality of land administration index (0–30) NO PRACTICE LITHUANIA Ease of doing business rank (1–190) 21 Overall distance to frontier (DTF) score (0–100) 78.84 Population 2,910,19 Starting a business (rank) 29 DIF score for starting a business (rank) 29 Procedures (number) 4 Time (days) 5.5 Depth of credit information index (0–8) 8 Documentary compliance (hours) Cost (% of income per capita) 20.3 Credit bureau coverage (% of adults) 84.2 DIF score for dealing with construction permits (rank) 16 DIF score for dealing with construction permits (0–100) 80.44 Procedures (number) 12 Extent of disclosure index (0–10) 7 Documentary compliance (burs) 17 DIF score for dealing with construction permits (0–100) 80.44 Procedures (number) 12 Extent of disclosure index (0–10) 7 Documentary compliance (burs) 5.5 DIF score for dealing with construction permits (0–100) 80.44 Procedures (number) 12 Extent of disclosure index (0–10) 7 Documentary compliance (burs) 15 DIF score for dealing with construction permits (0–100) 80.44 Procedures (number) 12 Extent of disclosure index (0–10) 7 Documentary compliance (burs) 15 DIF score for dealing with construction permits (0–100) 80.44 Procedures (number) 12 Extent of director liability index (0–10) 7 Documentary compliance (burs) 15 DIF score for getting electricity (0–100) 7 Documentary compliance (burs) 15 DIF score for getting electricity (0–100) 80.44 Procedures (number) 15 DIF score for getting electricity (0–100) 80.44 Procedures (number) 15 DIF score for getting electricity (0–100) 80.44 Procedures (number) 15 DIF score for getting electricity (0–100) 80.44 Procedures (number) 15 DIF score for getting electricity (0–100) 80.44 Procedures (number) 15 DIF score for getting electricity (0–100) 80.44 Procedures (number) 15 DIF score for getting electricity (0–100) 80.44 DIF score for genity (0–100) 80.44 DIF score for genity (0–100)			Postfiling Index (U=100)	90.83		169
Time (days) NO PRACTICE Cost (% of property value) NO PRACTICE Quality of land administration index (0–30) NO PRACTICE Europe & Central Asia Recovery rate (cents on the dollar) Strength of insolvency framework index (0–16) 0 LITHUANIA Ease of doing business rank (1–190) 21 Overall distance to frontier (DTF) score (0–100) 78.84 Population 2,910,19 Starting a business (rank) 29 Getting credit (rank) 32 Trading across borders (rank) DTF score for starting a business (rank) DTF score for starting a business (rank) DTF score for starting a business (0–100) 92.99 DTF score for getting credit (0–100) 70.00 DTF score for tading across borders (0–100) 97.37 Time to export Time (days) 5.5 Depth of credit information index (0–12) 6 Time to export DTF score for tading across borders (0–100) 97.37 Documentary compliance (hours) Strength of legal rights index (0–12) 6 Time to export Documentary compliance (hours) Strength of legal rights index (0–12) 8 Documentary compliance (hours) Strength of legal rights index (0–12) 8 Documentary compliance (hours) Strength of legal rights index (0–10) 8 Strength of legal rights index (0–10) 9 Time to export Time to export Documentary compliance (hours) Strength of legal rights index (0–10) 9 Time to export Documentary compliance (USS) 9 Time (days) 8 Strength of legal rights index (0–10) 9 Time to export Documentary compliance (USS) 9 Time (days) 8 Strength of legal rights index (0–10) 9 Time to export Documentary compliance (USS) 9 Time (days) 8 Strength of legal rights index (0–10) 9 Time to export Documentary compliance (USS) 9 Time (days) 8 Strength of legal rights index (0–10) 9 Time to export Documentary compliance (USS) 9 Time (days) 8 Strength of legal rights ind						
Cost (% of property value) Quality of land administration index (0-30) NO PRACTICE ULITHUANIA Europe & Central Asia Goll per capita (USS) Starting a business (rank) DIF score for starting a business (0-100) Procedures (number) A Strength of legal rights index (0-12) Fost (% of warehouse value) DIF score for dealing with construction permits (0-100) Ball for cost (% of warehouse value) Building quality control index (0-15) DIF score for getting electricity (10-100) Building quality control index (0-15) DIF score for getting electricity (0-100) Building quality control index (0-15) DIF score for getting electricity (0-100) Building value) Building value (0-10) Building quality control index (0-10) Building value) Building quality control index (0-10) Building value) Building quality control index (0-10) Building value) Building quality control index (0-10) Building value (0-10) Building quality control index (0-10) Building value (0-10) Building value (0-10) Building value (0-10) Building quality control index (0-10) Building quality control						NO PRACTICE
Europe & Central Asia Ease of doing business rank (1–190) 21 Overall distance to frontier (DTF) score (0–100) Starting a business (rank) DTF score for starting a business (0–100) 92.99 DTF score for getting credit (10–100) 70.00 DTF score for trading across borders (rank) Time (days) Cost (% of income per capita) Dealing with construction permits (annk) DTF score for dealing with construction permits (0–100) 12 Extent of disclosure index (0–10) Building quality control index (0–15) DIF score for getting electricity (rank) DTF score for getting electricity (rank) DTF score for getting electricity (0–100) 80.08 Procedures (number) Getting electricity (rank) DTF score for gaying taxes (rank) DTF score for gaying taxes (number) 110 Extent of director liability index (0–10) Extent of shareholder suits index (0–10) Extent of corporate transparency index (0–10) Building quality control index (0–15) DTF score for gaying taxes (rank) DTF score for gaying taxes (rank) DTF score for gaying taxes (number) Time (days) Starting a business (rank) DTF score for trading across borders (rank) Documentary compliance (hours) Credit registry coverage (% of adults) 84.2 Border compliance (lUS\$) DF score for getting electricity (rank) DTF score for trading across borders (rank) DTF score for trading across borders (rank) DF score for dealing with construction permits (hours) Extent of disclosure index (0–10) Extent of disclosure index (0–10) Extent of disclosure index (0–10) Extent of compliance (lUS\$) DTF score for getting electricity (rank) Extent of corporate transparency i		NO PRACTICE				0.0
Ease of doing business rank (1–190) 21 Overall distance to frontier (DTF) score (0–100) 78.84 Population 2,910,195 Starting a business (rank) 29 Getting credit (rank) 29 DTF score for starting a business (0–100) 92.99 DTF score for getting credit (0–100) 97.75 Procedures (number) 4 Strength of director liability index (0–12) 6 Time to export Dealing with construction permits (rank) 10 DTF score for dealing with construction permits (0–100) 80.44 DTF score for protecting minority investors (0–100) 80.45 DTF score for dealing with construction permits (0–100) 80.46 DTF score for protecting minority investors (0–100) 80.65 Extent of director liability index (0–10) 80.05 (% of warehouse value) 80 DTF score for getting electricity (rank) 81 DTF score for getting electricity (rank) 82 Extent of shareholder suits index (0–10) 83 Ease of shareholder suits index (0–10) 84 Border compliance (bours) 85 Extent of ownership and control index (0–10) 86 Border compliance (US\$) 87 DTF score for getting electricity (rank) 88 DTF score for paying taxes (number) 89 Procedures (number) 80 DTF score for paying taxes (0–100) 81 Extent of ownership and control index (0–10) 80 DTF score for paying taxes (number) 80 DTF score for paying taxes (number) 81 DTF score for paying taxes (number) 82 DTF score for paying taxes (number) 83 DTF score for paying taxes (number) 84 DTF score for paying taxes (number) 85 DTF score for paying taxes (0–100) 85 Extent of corporate transparency index (0–10) 85 DTF score for enforcing contracts (0–100) 87 DTF score for enforcing contracts (0–100) 87 DTF score for enforcing contracts (0–100) 87 DTF sc	Quality of land administration index (0-30)	NO PRACTICE			Strength of insolvency framework index (0–16)	0.0
Ease of doing business rank (1–190) 21 Overall distance to frontier (DTF) score (0–100) 78.84 Population 2,910,15 Starting a business (rank) 29 Getting credit (rank) 29 DTF score for starting a business (0–100) 92.99 DTF score for getting credit (0–100) 70.00 DTF score for trading across borders (0–100) 97.77 Time (days) Cost (% of income per capita) 10.6 Credit bureau coverage (% of adults) 10.6 Credit bureau coverage (% of adults) 10.6 Credit bureau coverage (% of adults) 10.7 Procedures (number) 10.8 Dealing with construction permits (rank) 10.8 DTF score for getting minority investors (rank) 10.8 DTF score for dealing with construction permits (0–100) 10.8 Extent of director liability index (0–10) 10.9 Extent of director liability index (0–10) 10.0 Extent of shareholder suits index (0–10) 10.0 Extent of shareholder suits index (0–10) 10.0 Extent of ownership and control index (0–10) 10.7 Documentary compliance (luSs) 10.8 Documentary compliance (hours) 10.9 Decumentary compliance (hours) 10.9 Decumentary compliance (hours) 10.0 Extent of director liability index (0–10) 10.0 Extent of ownership and control index (0–10) 10.0 Extent of ownership and control index (0–10) 10.7 Documentary compliance (hours) 10.8 Documentary compliance (hours) 10.0 Extent of ownership and control index (0–10) 10.0 Extent of ownership and control	LITHUANIA		Europe & Central Asia		GNI per capita (US\$)	15,000
DTF score for starting a business (0–100) 92.99 Procedures (number) 4 Strength of legal rights index (0–12) 6 Time to export Time (days) 5.5 Depth of credit information index (0–8) 8 Documentary compliance (hours) Cost (% of income per capita) 0.6 Credit bureau coverage (% of adults) 84.2 Border compliance (hours) Minimum capital (% of income per capita) 20.3 Credit registry coverage (% of adults) 37.8 Cost to export Documentary compliance (hours) Dealing with construction permits (rank) 16 DTF score for dealing with construction permits (0–100) 80.44 DTF score for protecting minority investors (rank) 51 Diff score for dealing with construction permits (0–100) 80.44 DTF score for protecting minority investors (rank) 51 Time (days) 103 Extent of disclosure index (0–10) 7 Documentary compliance (hours) Cost (% of warehouse value) 0.3 Ease of shareholder rights index (0–10) 7 Documentary compliance (hours) W Getting electricity (rank) 55 DTF score for getting electricity (rank) 61 DTF score for getting electricity (rank) 70 DTF score for paying taxes (rank) 27 Time (days) 85 DTF score for getting electricity (0–100) 80.08 Procedures (number) 6 Paying taxes (rank) 27 Time (days) 85 DTF score for getting electricity (o–100) 80.08 Procedures (number) 6 Reliability of supply and transparency of tariffs index (0–8) 8 Time (hours per year) 171 Total tax rate (% of profit) 42.7	Ease of doing business rank (1–190)	21	Overall distance to frontier (DTF) score (0–100)	78.84	Population	2,910,199
DTF score for starting a business (0–100) 92.99 Procedures (number) A Strength of legal rights index (0–12) 6 Time to export Time (days) Cost (% of income per capita) Depth of credit information index (0–8) Minimum capital (% of income per capita) Dealing with construction permits (rank) DTF score for dealing with construction permits (0–100) BUILDING quality control index (0–15) Building quality control index (0–15) Description of legal rights index (0–12) Depth of credit information index (0–8) Building quality control index (0–10) Strength of legal rights index (0–10) Strength of adults Strength of index (0–10) Strength of legal rights index (0–10) Strength of legal rights index (0–10) Strength of legal rights index (0–10) Strength of eadults Strength of legal rights index (0–10) Strength of adults Strength of legal rights index (0–10) Strength of adults Strength of redit information index (0–10) Strength of adults Strength of index (0–10) Strength of adults Strength of adults Strength of index (0–10) Strength of adults Strength of adult	Starting a business (rank)	29	Getting credit (rank)	32	Trading across borders (rank)	19
Procedures (number) Time (days) S.5. Depth of credit information index (0-8) Minimum capital (% of income per capita) Dealing with construction permits (rank) DTF score for dealing with construction permits (0-100) Time (days) S.5. Depth of credit information index (0-8) Minimum capital (% of income per capita) Dealing with construction permits (rank) DTF score for dealing with construction permits (rank) DTF score for dealing with construction permits (0-100) Time (days) S.7. Dealing with construction permits (0-100) S.7. DEALING STATE (The to import to compliance (USS) DTF score for dealing with construction permits (0-100) S.7. DEALING STATE (The to import to compliance (USS) S.7. DE						97.70
Time (days) Cost (% of income per capita) Minimum capital (% of income per capita) Dealing with construction permits (rank) DTF score for dealing with construction permits (0–100) Time (days) Cost (% of warehouse value) DOST (% of warehouse value) DTF score for getting electricity (rank) DTF score for getting electricity (rank) DTF score for getting electricity (rank) DTF score for getting electricity (10–100) STF score for protecting minority investors (0–100) STF score for getting electricity (rank) STF score for getting electricity (0–100) STF score for protecting minority investors (0–100) STF score for protecting minority investors (0–100) STF score for protecting minority investors (0–100) STF score for endition index (0–10) STF score endition index (0–10) STF score endition index (0–10) STF score for endition index (0–10) STF score for endition index (0–10) STF score endition index (0–10) STF score for endition index (0–10) STF scor						
Minimum capital (% of income per capita) 20.3 Credit registry coverage (% of adults) 37.8 Cost to export Documentary compliance (US\$) 27. Dealing with construction permits (rank) DTF score for dealing with construction permits (0–100) DTF score for dealing with construction permits (0–100) DTF score for dealing with construction permits (0–100) DTF score for protecting minority investors (rank) DTF score for dealing with construction permits (0–100) DTF score for protecting minority investors (0–100) Time (days) Cost (% of warehouse value) Building quality control index (0–15) DTF score for getting electricity (rank) DTF score for getting electricity (rank) DTF score for getting electricity (0–100) DTF score for getting electricity (0–100) Stent of corporate transparency index (0–10) Time (days) Cost (% of income per capita) Reliability of supply and transparency of tariffs index (0–8) STORE (Number per year) Total tax rate (% of profit) 20.4 Cost to export Documentary compliance (US\$) Sorder compliance (hours) Time to import Documentary compliance (hours) Cost to import Documentary compliance (hours) Finite to import Documentary compliance (hours) Cost to import Documentary compliance (hours) Finite to import Documentary compliance (hours) Cost to import Documentary compliance (US\$) Border compliance (hours) Finite to import Documentary compliance (US\$) Border compliance (US\$) DTF score for getting electricity (0–100) Border compliance (US\$) Border compliance (US\$) Border compliance (US\$)	Time (days)		Depth of credit information index (0-8)	8	Documentary compliance (hours)	3
Dealing with construction permits (rank) DTF score for dealing with construction permits (0-100) DTF score for dealing with construction permits (0-100) Procedures (number) Time (days) Cost (% of warehouse value) DTF score for dealing with control index (0-10) Extent of director liability index (0-10) Extent of shareholder suits index (0-10) Extent of ownership and control index (0-10) Extent of ownership and control index (0-10) Extent of corporate transparency index (0-10) Extent of ownership and control index (0-10) Ext						9
Dealing with construction permits (rank) DTF score for dealing with construction permits (0−100) 80.44 DTF score for protecting minority investors (rank) DTF score for dealing with construction permits (0−100) 80.44 DTF score for protecting minority investors (0−100) 61.67 Time to import Time to import DTF score for dealing with construction permits (0−100) 80.44 DTF score for protecting minority investors (0−100) 70 Documentary compliance (hours) 70 Documentary compliance (hours) 70 Documentary compliance (hours) 70 Documentary compliance (US\$) 80 Border compliance (hours) 80 DTF score for dealing with construction permits (0−10) 80 Extent of director liability index (0−10) 81 Extent of director liability index (0−10) 82 Extent of shareholder suits index (0−10) 83 Extent of shareholder rights index (0−10) 84 Border compliance (US\$) 85 DTF score for dealing with construction permits (0−10) 85 Extent of corporate transparency index (0−10) 86 Extent of corporate transparency index (0−10) 87 Extent of corporate transparency index (0−10) 88 Extent of corporate transparency index (0−10) 89 Extent of corporate transparency index (0−10) 80 Extent of co	Minimum capital (% of income per capita)	20.3	Credit registry coverage (% of adults)	37.8		2 -
DTF score for dealing with construction permits (0–100) 80.44 Procedures (number) 12 Extent of disclosure index (0–10) 7 Documentary compliance (hours) Time (days) 103 Extent of director liability index (0–10) 4 Border compliance (hours) Cost (% of warehouse value) 11.0 Extent of shareholder suits index (0–10) 7 Cost to import Extent of ownership and control index (0–10) 7 Documentary compliance (hours) Extent of ownership and control index (0–10) 6 Border compliance (US\$) Extent of ownership and control index (0–10) 6 Border compliance (US\$) Extent of ownership and control index (0–10) 6 Border compliance (US\$) Extent of ownership and control index (0–10) 6 Border compliance (US\$) Extent of ownership and control index (0–10) 6 Border compliance (US\$) Extent of corporate transparency index (0–10) 6 Border compliance (US\$) Extent of corporate transparency index (0–10) 6 Border compliance (US\$) Extent of ownership and control index (0–10) 6 Border compliance (US\$) Extent of ownership and control index (0–10) 6 Border compliance (US\$) Extent of ownership and control index (0–10) 6 Border compliance (US\$) Extent of ownership and control index (0–10) 6 Border compliance (US\$) Extent of ownership and control index (0–10) 6 Border compliance (US\$) Extent of ownership and control index (0–10) 6 Border compliance (US\$) Extent of ownership and control index (0–10) 6 Border compliance (US\$) Extent of ownership and control index (0–10) 6 Border compliance (US\$) Extent of ownership and control index (0–10) 6 Border compliance (US\$) Extent of ownership and control index (0–10) 6 Border compliance (US\$) Extent of ownership and control index (0–10) 6 Border compliance (US\$) Extent of ownership and control index (0–10) 6 Border compliance (US\$) Extent of ownership and control index (0–10) 6 Border compliance (US\$) Extent of ownership and control index (0–10) 6 Border compliance (US\$) Extent of ownership and control index (0–10) 6 Border compliance (US\$) Extent of ownership and control index (0–10) 6 Border	Dealing with construction normits (real)	10	Protecting minority investors (reals)	F1		28 58
Procedures (number) 12 Extent of disclosure index (0-10) 7 Documentary compliance (hours) Time (days) 103 Extent of director liability index (0-10) 4 Border compliance (hours) Cost (% of warehouse value) 0.3 Ease of shareholder rights index (0-10) 7 Cost to import Building quality control index (0-15) 11.0 Extent of shareholder rights index (0-10) 7 Documentary compliance (US\$) Fettent of ownership and control index (0-10) 6 Border compliance (US\$) Extent of ownership and control index (0-10) 6 Border compliance (US\$) Frozene for getting electricity (rank) 5 Extent of corporate transparency index (0-10) 6 Procedures (number) 6 Paying taxes (rank) 27 DTF score for enforcing contracts (rank) 77.8 Time (days) 85 DTF score for paying taxes (rank) 27 DTF score for enforcing contracts (0-100) 77.8 Cost (% of income per capita) 43.7 Payments (number per year) 11 Cost (% of claim) 23 Reliability of supply and transparency of tariffs index (0-8) 8 Time (hours per year) 17 Quality of judicial processes index (0-18) 14						58
Time (days) Cost (% of warehouse value) Building quality control index (0–15) Building quality control index (0–16) Building quality control index (0–16) Extent of shareholder rights index (0–10) Extent of ownership and control index (0–10) Extent of corporate transparency index (0–10) Extent of corporate transparency index (0–10) Extent of corporate transparency index (0–10) Extent of corporate transparency index (0–10) Extent of corporate transparency index (0–10) Enforcing contracts (rank) DTF score for enforcing contracts (cank) DTF score for paying taxes (cank) Time (days) 23 Reliability of supply and transparency of tariffs index (0–8) Building quality control index (0–10) Extent of conversity index (0–10) Extent of components index (0–10) Extent of conversity index (0–10) Extent of convers						1
Cost (% of warehouse value) Building quality control index (0–15) Building quality control index (0–15) Building quality control index (0–15) Extent of shareholder rights index (0–10) Extent of ownership and control index (0–10) Extent of ownership and control index (0–10) Extent of corporate transparency index (0–10) Extent of covery inde	Time (days)		Extent of director liability index (0-10)	4		0
Extent of ownership and control index (0-10) 6 Extent of corporate transparency index (0-10) 77.8 Enforcing contracts (rank) 27 DTF score for enforcing contracts (0-100) 77.8 Time (days) 37 Cost (% of income per capita) 43.7 Payments (number per year) 11 Cost (% of claim) 23 Reliability of supply and transparency of tariffs index (0-8) 8 Time (hours per year) 17 Quality of judicial processes index (0-18) 14 Total tax rate (% of profit) 42.7					Cost to import	
✓ Getting electricity (rank) 55 Extent of corporate transparency index (0−10) 6 Enforcing contracts (rank) DTF score for getting electricity (0−100) 80.08 Procedures (number) 6 Paying taxes (rank) 27 DTF score for enforcing contracts (0−100) 77.8 Time (days) 85 DTF score for paying taxes (0−100) 85.44 Time (days) 37 Cost (% of income per capita) 43.7 Payments (number per year) 11 Cost (% of claim) 23 Reliability of supply and transparency of tariffs index (0−8) 8 Time (hours per year) 171 Quality of judicial processes index (0−18) 14 Total tax rate (% of profit) 42.7	Building quality control index (0–15)	11.0				0
DTF score for getting electricity (0–100) 80.08 Procedures (number) 6 Paying taxes (rank) 27 DTF score for enforcing contracts (rank) 77.8 Time (days) 85 DTF score for paying taxes (0–100) 85.44 Time (days) 37 Cost (% of income per capita) 43.7 Payments (number per year) 11 Cost (% of claim) 23 Reliability of supply and transparency of tariffs index (0–8) 8 Time (hours per year) 171 Quality of judicial processes index (0–18) 14	Cotting electricity (reals)				Border compliance (US\$)	0
Procedures (number) 6 Paying taxes (rank) 27 DTF score for enforcing contracts (0–100) 77.8 Time (days) 85 DTF score for paying taxes (0–100) 85.44 Time (days) 37 Cost (% of income per capita) 43.7 Payments (number per ear) 11 Cost (% of claim) 23 Reliability of supply and transparency of tariffs index (0–8) 8 Time (hours per year) 171 Quality of judicial processes index (0–18) 14 Total tax rate (% of profit) 42.7			Extent of corporate transparency index (U=10)	р	Enforcing contracts (rank)	6
Time (days) 85 DTF score for paying taxes (0-100) 85.44 Time (days) 37 Cost (% of income per capita) 43.7 Payments (number per year) 11 Cost (% of claim) 23 Reliability of supply and transparency of tariffs index (0-8) 8 Time (hours per year) 171 Quality of judicial processes index (0-18) 14 Total tax rate (% of profit) 42.7			Paying taxes (rank)	27		77.88
Cost (% of income per capita) 43.7 Payments (number per year) 11 Cost (% of claim) 23 Reliability of supply and transparency of tariffs index (0–8) 8 Time (hours per year) 171 Quality of judicial processes index (0–18) 14 Total tax rate (% of profit) 42.7						370
Total tax rate (% of profit) 42.7	Cost (% of income per capita)	43.7	Payments (number per year)	11	Cost (% of claim)	23.6
	Reliability of supply and transparency of tariffs index (0-8) 8			Quality of judicial processes index (0–18)	14.5
Registering property (rank) 2 Postfiling index (0–100) 97.57 Resolving insolvency (rank)	Desirate view was a fine of the contract of th				Paralaine insul	
			rosttiling inaex (U=100)	97.57		40.22
						49.23 2.3
						10.0
						45.0
						8.0

✗ Change making it more difficult to do business

				n making it e	easier to do business X Change making it more diffi	
	JXEMBOURG se of doing business rank (1–190)	59	OECD high income Overall distance to frontier (DTF) score (0–100)	68.81	GNI per capita (US\$) Population	77,000 569,676
	arting a business (rank)	67	Getting credit (rank)	170	Trading across borders (rank)	1
DTF	score for starting a business (0–100)	88.66	DTF score for getting credit (0–100)	15.00	DTF score for trading across borders (0–100)	100.00
	cedures (number) ne (days)	5 16.5	Strength of legal rights index (0–12) Depth of credit information index (0–8)	3	Time to export Documentary compliance (hours)	1
	t (% of income per capita)	1.7	Credit bureau coverage (% of adults)	0.0	Border compliance (hours)	0
	nimum capital (% of income per capita)	19.5	Credit registry coverage (% of adults)	0.0	Cost to export	
De	aling with construction permits (rank)	7	Protecting minority investors (rank)	123	Documentary compliance (US\$) Border compliance (US\$)	0
	score for dealing with construction permits (0–100)	83.70	DTF score for protecting minority investors (0–100)	45.00	Time to import	Ü
	cedures (number)	11	Extent of disclosure index (0–10)	6	Documentary compliance (hours)	1
	ie (days) st (% of warehouse value)	157 0.7	Extent of director liability index (0–10) Ease of shareholder suits index (0–10)	4	Border compliance (hours) Cost to import	0
	Iding quality control index (0–15)	15.0	Extent of shareholder rights index (0-10)	5	Documentary compliance (US\$)	0
Car	tting alastnisity (sauls)	22	Extent of ownership and control index (0–10)	3	Border compliance (US\$)	0
	tting electricity (rank) score for getting electricity (0–100)	32 84.30	Extent of corporate transparency index (0–10)	6	Enforcing contracts (rank)	15
Pro	cedures (number)	5	Paying taxes (rank)	16	DTF score for enforcing contracts (0–100)	73.32
	e (days) st (% of income per capita)	56 36.0	DTF score for paying taxes (0–100) Payments (number per year)	88.92 23	Time (days) Cost (% of claim)	321 9.7
	iability of supply and transparency of tariffs index (0–8)	7	Time (hours per year)	55	Quality of judicial processes index (0–18)	8.5
			Total tax rate (% of profit)	20.8		
	gistering property (rank)	63.84	Postfiling index (0–100)	89.94	Resolving insolvency (rank)	82 45 40
	score for registering property (0–100) cedures (number)	63.84 7			DTF score for resolving insolvency (0–100) Time (years)	45.40 2.0
Tim	e (days)	26.5			Cost (% of estate)	14.5
Cos	st (% of property value)	10.1			Recovery rate (cents on the dollar)	43.7
	ality of land administration index (0–30)	25.5			Strength of insolvency framework index (0–16)	7.0
	ACEDONIA, FYR se of doing business rank (1–190)	10	Europe & Central Asia Overall distance to frontier (DTF) score (0–100)	81.74	GNI per capita (US\$) Population	5,140 2,078,453
	•				•	
	arting a business (rank) Score for starting a business (0—100)	98.14	✓ Getting credit (rank) DTF score for getting credit (0−100)	16 80.00	Trading across borders (rank) DTF score for trading across borders (0–100)	27 93.87
	cedures (number)	2	Strength of legal rights index (0–10)	9	Time to export	93.07
Tim	e (days)	2	Depth of credit information index (0-8)	7	Documentary compliance (hours)	2
	st (% of income per capita)	0.1	Credit bureau coverage (% of adults)	94.5	Border compliance (hours)	9
IVIII	nimum capital (% of income per capita)	0.0	Credit registry coverage (% of adults)	40.0	Cost to export Documentary compliance (US\$)	45
Dea	aling with construction permits (rank)	11	✓ Protecting minority investors (rank)	13	Border compliance (US\$)	103
	score for dealing with construction permits (0–100)	81.71	DTF score for protecting minority investors (0–100)	73.33	Time to import	
	cedures (number) ne (days)	9 89	Extent of disclosure index (0–10) Extent of director liability index (0–10)	8 9	Documentary compliance (hours) Border compliance (hours)	3 8
	st (% of warehouse value)	5.1	Ease of shareholder suits index (0–10)	5	Cost to import	Ü
Bui	lding quality control index (0-15)	13.0	Extent of shareholder rights index (0–10)	8	Documentary compliance (US\$)	50
Go	tting electricity (rank)	29	Extent of ownership and control index (0–10) Extent of corporate transparency index (0–10)	7 7	Border compliance (US\$)	150
	score for getting electricity (0—100)	84.51	Extent of corporate transparency mack (o 10)	,	X Enforcing contracts (rank)	36
Pro	cedures (number)	3	Paying taxes (rank)	9	DTF score for enforcing contracts (0–100)	67.79
	ie (days) st (% of income per capita)	97 212.3	DTF score for paying taxes (0–100) Payments (number per year)	91.67 7	Time (days) Cost (% of claim)	634 28.8
	iability of supply and transparency of tariffs index (0–8)	6	Time (hours per year)	119	Quality of judicial processes index (0–18)	14.0
			Total tax rate (% of profit)	13.0		
	gistering property (rank) score for registering property (0–100)	48 74.05	Postfiling index (0–100)	84.17	✓ Resolving insolvency (rank) DTF score for resolving insolvency (0−100)	72.38
	cedures (number)	74.03			Time (years)	1.5
	e (days)	30			Cost (% of estate)	10.0
	st (% of property value) ality of land administration index (0–30)	3.2 24.5			Recovery rate (cents on the dollar) Strength of insolvency framework index (0–16)	47.4 15.0
	·	24.3			<u> </u>	
	ADAGASCAR se of doing business rank (1–190)	167	Sub-Saharan Africa Overall distance to frontier (DTF) score (0–100)	45.10	GNI per capita (US\$) Population	420 24,235,390
	• • • • • • • • • • • • • • • • • • • •	113		170	. =	129
	arting a business (rank) Score for starting a business (0–100)	83.48	Getting credit (rank) DTF score for getting credit (0–100)	15.00	✓ Trading across borders (rank) DTF score for trading across borders (0–100)	60.95
	cedures (number)	7	Strength of legal rights index (0-12)	3	Time to export	25.02
	e (days)	11	Depth of credit information index (0–8)	0	Documentary compliance (hours)	49
	st (% of income per capita) nimum capital (% of income per capita)	40.4 0.0	Credit bureau coverage (% of adults) Credit registry coverage (% of adults)	0.0 3.0	Border compliance (hours) Cost to export	70
		0.0	creativegistry coverage (70 or dadits)		Documentary compliance (US\$)	117
	aling with construction permits (rank)	184	Protecting minority investors (rank)	114	Border compliance (US\$)	868
	score for dealing with construction permits (0–100) cedures (number)	36.88 15	DTF score for protecting minority investors (0–100) Extent of disclosure index (0–10)	48.33 7	Time to import Documentary compliance (hours)	58
Tim	e (days)	185	Extent of director liability index (0-10)	6	Border compliance (hours)	99
	st (% of warehouse value)	28.2	Ease of shareholder suits index (0–10)	5	Cost to import	450
Buil	lding quality control index (0–15)	5.0	Extent of shareholder rights index (0–10) Extent of ownership and control index (0–10)	4	Documentary compliance (US\$) Border compliance (US\$)	150 595
	tting electricity (rank)	185	Extent of corporate transparency index (0–10)	3		
	score for getting electricity (0–100)	19.91			Enforcing contracts (rank)	158
	cedures (number) ne (days)	6 450	Paying taxes (rank) DTF score for paying taxes (0–100)	117 64.80	DTF score for enforcing contracts (0–100) Time (days)	42.85 871
	st (% of income per capita)	5,699.2	Payments (number per year)	23	Cost (% of claim)	33.6
	iability of supply and transparency of tariffs index (0–8)	0	Time (hours per year)	183	Quality of judicial processes index (0–18)	5.0
Red	gistering property (rank)	159	Total tax rate (% of profit) Postfiling index (0–100)	38.1 30.21	Resolving insolvency (rank)	127
	sscore for registering property (0–100)	44.56	1 53thing much (v=100)	JU.Z I	DTF score for resolving insolvency (0–100)	34.24
Pro	cedures (number)	6			Time (years)	3.0
	e (days) st (% of property value)	100 9.2			Cost (% of estate) Recovery rate (cents on the dollar)	8.5 11.4
	ality of land administration index (0–30)	9.2 8.5			Strength of insolvency framework index (0–16)	9.0
()[[2						

P T C N	Ease of doing business rank (1–190) Starting a business (rank)	133		Overall distance to frontier (DTF) score (0–100)	54.39	Population	17,215,232
P T C M		150					,,
P T C N		150	~	Getting credit (rank)	101	Trading across borders (rank)	118
T C N	OTF score for starting a business (0–100)	76.73		DTF score for getting credit (0–100)	45.00	DTF score for trading across borders (0–100)	63.32
N D	Procedures (number)	7 37		Strength of legal rights index (0–12) Depth of credit information index (0–8)	9 0	Time to export	0.7
	īme (days) Cost (% of income per capita)	42.2		Credit bureau coverage (% of adults)	0.0	Documentary compliance (hours) Border compliance (hours)	83 85
0	Minimum capital (% of income per capita)	0.0		Credit registry coverage (% of adults)	0.0	Cost to export	03
				,		Documentary compliance (US\$)	342
	Dealing with construction permits (rank)	65		Protecting minority investors (rank)	132	Border compliance (US\$)	243
	OTF score for dealing with construction permits (0–100)	72.45		DTF score for protecting minority investors (0–100)	43.33	Time to import	
	Procedures (number) Time (days)	13 153		Extent of disclosure index (0–10) Extent of director liability index (0–10)	4 7	Documentary compliance (hours) Border compliance (hours)	63 64
	Cost (% of warehouse value)	1.0		Ease of shareholder suits index (0–10)	6	Cost to import	04
	Building quality control index (0–15)	9.5		Extent of shareholder rights index (0–10)	5	Documentary compliance (US\$)	162
				Extent of ownership and control index (0-10)	1	Border compliance (US\$)	143
	Getting electricity (rank)	169		Extent of corporate transparency index (0–10)	3		
	OTF score for getting electricity (0–100)	42.36		D : ()	402	Enforcing contracts (rank)	148
	Procedures (number) Time (days)	6 127		Paying taxes (rank) DTF score for paying taxes (0–100)	102 69.58	DTF score for enforcing contracts (0–100) Time (days)	46.48 522
	Cost (% of income per capita)	2,688.0		Payments (number per year)	35	Cost (% of claim)	69.1
	Reliability of supply and transparency of tariffs index (0–8)	0		Time (hours per year)	177.5	Quality of judicial processes index (0–18)	9.0
	,,			Total tax rate (% of profit)	34.5	()	
P	Registering property (rank)	95		Postfiling index (0–100)	63.35	Resolving insolvency (rank)	162
[DTF score for registering property (0–100)	62.41				DTF score for resolving insolvency (0–100)	22.25
	Procedures (number)	6				Time (years)	2.6
	ime (days)	69				Cost (% of estate)	25.0
	Cost (% of property value)	1.7				Recovery rate (cents on the dollar)	12.3
	Quality of land administration index (0–30)	10.5				Strength of insolvency framework index (0–16)	5.0
	MALAYSIA			East Asia & Pacific		GNI per capita (US\$)	10,570
E	Ease of doing business rank (1–190)	23		Overall distance to frontier (DTF) score (0–100)	78.11	Population	30,331,007
X 5	Starting a business (rank)	112	~	Getting credit (rank)	20	Trading across borders (rank)	60
	DTF score for starting a business (0–100)	83.67		DTF score for getting credit (0–100)	75.00	DTF score for trading across borders (0–100)	82.38
	Procedures (number)	8.5		Strength of legal rights index (0–12)	7	Time to export	
	ime (days)	18.5		Depth of credit information index (0–8)	8	Documentary compliance (hours)	10
	Cost (% of income per capita)	6.2		Credit bureau coverage (% of adults)	76.4	Border compliance (hours)	48
IV.	Minimum capital (% of income per capita)	0.0		Credit registry coverage (% of adults)	62.4	Cost to export Documentary compliance (US\$)	45
Г	Dealing with construction permits (rank)	13		Protecting minority investors (rank)	3	Border compliance (US\$)	321
	DTF score for dealing with construction permits (0–100)	81.10		DTF score for protecting minority investors (0–100)	80.00	Time to import	321
	Procedures (number)	15		Extent of disclosure index (0–10)	10	Documentary compliance (hours)	10
T	ime (days)	79		Extent of director liability index (0-10)	9	Border compliance (hours)	72
	Cost (% of warehouse value)	1.4		Ease of shareholder suits index (0–10)	7	Cost to import	
В	Building quality control index (0–15)	13.0		Extent of shareholder rights index (0–10)	8	Documentary compliance (US\$)	60
-	Getting electricity (rank)	8		Extent of ownership and control index (0–10) Extent of corporate transparency index (0–10)	7 7	Border compliance (US\$)	321
	OTF score for getting electricity (0—100)	94.34		extent of corporate transparency index (0–10)	,	Enforcing contracts (rank)	42
	Procedures (number)	4	V	Paying taxes (rank)	61	DTF score for enforcing contracts (0–100)	66.61
	ime (days)	31		DTF score for paying taxes (0–100)	79.20	Time (days)	425
	Cost (% of income per capita)	26.6		Payments (number per year)	9	Cost (% of claim)	37.3
P	Reliability of supply and transparency of tariffs index (0–8)	8		Time (hours per year)	164	Quality of judicial processes index (0–18)	12.0
		40		Total tax rate (% of profit)	40.0	5 1: : 1 (1)	46
	Registering property (rank) OTF score for registering property (0–100)	76.29		Postfiling index (0–100)	64.31	Resolving insolvency (rank) DTF score for resolving insolvency (0–100)	46 62.49
	Procedures (number)	70.29				Time (years)	1.0
	ime (days)	13				Cost (% of estate)	10.0
	Cost (% of property value)	3.4				Recovery rate (cents on the dollar)	81.3
(Quality of land administration index (0–30)	27.5				Strength of insolvency framework index (0–16)	6.0
Į	MALDIVES			South Asia		GNI per capita (US\$)	6,670
E	Ease of doing business rank (1–190)	135		Overall distance to frontier (DTF) score (0–100)	53.94	Population	409,163
Ç	Starting a business (rank)	65		Getting credit (rank)	133	Trading across borders (rank)	147
	DTF score for starting a business (0–100)	88.98		DTF score for getting credit (0–100)	35.00	DTF score for trading across borders (0–100)	55.87
Р	Procedures (number)	6		Strength of legal rights index (0–12)	2	Time to export	
	ime (days)	12		Depth of credit information index (0–8)	5	Documentary compliance (hours)	48
	Cost (% of income per capita)	5.2		Credit bureau coverage (% of adults)	0.0	Border compliance (hours)	42
V	Minimum capital (% of income per capita)	1.9		Credit registry coverage (% of adults)	22.6	Cost to export	200
r	Dealing with construction permits (rank)	62		Protecting minority investors (rank)	123	Documentary compliance (US\$) Border compliance (US\$)	300 596
	OTF score for dealing with construction permits (0–100)	72.80		DTF score for protecting minority investors (0–100)	45.00	Time to import	250
	Procedures (number)	10		Extent of disclosure index (0–10)	0	Documentary compliance (hours)	61
T	ime (days)	140		Extent of director liability index (0-10)	8	Border compliance (hours)	100
	Cost (% of warehouse value)	0.5		Ease of shareholder suits index (0–10)	8	Cost to import	
В	Building quality control index (0–15)	7.0		Extent of shareholder rights index (0–10)	4	Documentary compliance (US\$)	180
-	Getting electricity (rank)	145		Extent of ownership and control index (0–10) Extent of corporate transparency index (0–10)	2 5	Border compliance (US\$)	981
	OTF score for getting electricity (0—100)	53.57		Extent of corporate nansparency much (0-10)	J	Enforcing contracts (rank)	105
	Procedures (number)	6		Paying taxes (rank)	134	DTF score for enforcing contracts (0–100)	55.07
	ime (days)	91		DTF score for paying taxes (0–100)	60.02	Time (days)	760
(Cost (% of income per capita)	321.7		Payments (number per year)	30	Cost (% of claim)	16.5
F	Reliability of supply and transparency of tariffs index (0–8)	0		Time (hours per year)	405.5	Quality of judicial processes index (0–18)	6.5
'	Posistoring property (roals)	170		Total tax rate (% of profit)	30.2	Posolving insolven as (souls)	125
	Registering property (rank)	172 39.97		Postfiling index (0–100)	45.87	Resolving insolvency (rank)	135 33.14
F	OTF score for registering property (0–100) Procedures (number)	39.97				DTF score for resolving insolvency (0–100) Time (years)	33.14 1.5
R	roceaares (number)	U				Cost (% of estate)	4.0
R C	ime (days)	57					
R C P	īme (days) Cost (% of property value)	57 15.9				Recovery rate (cents on the dollar)	50.0

✗ Change making it more difficult to do business

MALI		Sub-Saharan Africa	Reform making it eas	GNI per capita (US\$)	790
Ease of doing business rank (1–190)	141	Overall distance to frontier (DTF) score (0–10	0) 52.96	Population	17,599,694
✓ Starting a business (rank) DTF score for starting a business (0–100)	108 84.12	✓ Getting credit (rank) DTF score for getting credit (0–100)	139 30.00	Trading across borders (rank) DTF score for trading across borders (0–100)	89 70.79
Procedures (number)	5	Strength of legal rights index (0-12)	6	Time to export	
Time (days) Cost (% of income per capita)	8.5 61.0	Depth of credit information index (0–8) Credit bureau coverage (% of adults)	0.0	Documentary compliance (hours) Border compliance (hours)	48 48
Minimum capital (% of income per capita)	5.9	Credit registry coverage (% of adults)	0.1	Cost to export	
Dealing with construction permits (rank)	142	Protecting minority investors (rank)	145	Documentary compliance (US\$) Border compliance (US\$)	33 242
DTF score for dealing with construction permits (0-10	0) 61.02	DTF score for protecting minority investors (0-100)	40.00	Time to import	
Procedures (number) Time (days)	13 124	Extent of disclosure index (0–10) Extent of director liability index (0–10)	7 1	Documentary compliance (hours) Border compliance (hours)	77 98
Cost (% of warehouse value)	6.5	Ease of shareholder suits index (0–10)	5	Cost to import	275
Building quality control index (0–15)	5.5	Extent of shareholder rights index (0–10) Extent of ownership and control index (0–10)	5 4	Documentary compliance (US\$) Border compliance (US\$)	375 298
Getting electricity (rank)	152	Extent of corporate transparency index (0–10)	2	Forfacion acutorata (cont.)	150
DTF score for getting electricity (0–100) Procedures (number)	50.60 4	Paying taxes (rank)	144	Enforcing contracts (rank) DTF score for enforcing contracts (0–100)	156 43.73
Time (days)	120	DTF score for paying taxes (0–100)	57.50	Time (days)	620
Cost (% of income per capita) Reliability of supply and transparency of tariffs index (0-	2,964.7 -8) 0	Payments (number per year) Time (hours per year)	35 270	Cost (% of claim) Quality of judicial processes index (0–18)	52.0 5.5
		Total tax rate (% of profit)	48.3		00
Registering property (rank) DTF score for registering property (0—100)	135 50.37	Postfiling index (0–100)	49.54	Resolving insolvency (rank) DTF score for resolving insolvency (0–100)	99 41.46
Procedures (number)	5			Time (years)	3.6
Time (days) Cost (% of property value)	29 11.8			Cost (% of estate) Recovery rate (cents on the dollar)	18.0 24.8
Quality of land administration index (0–30)	8.0			Strength of insolvency framework index (0–16)	9.0
MALTA		Middle East & North Africa		GNI per capita (US\$)	19,687
Ease of doing business rank (1–190)	76	Overall distance to frontier (DTF) score (0–10	0) 65.01	Population	431,333
Starting a business (rank)		Getting credit (rank)	139	Trading across borders (rank)	40
DTF score for starting a business (0–100) Procedures (number)	80.21 9	DTF score for getting credit (0–100) Strength of legal rights index (0–12)	30.00	DTF score for trading across borders (0–100) Time to export	91.01
Time (days)	26	Depth of credit information index (0-8)	4	Documentary compliance (hours)	3
Cost (% of income per capita) Minimum capital (% of income per capita)	12.3 1.3	Credit bureau coverage (% of adults) Credit registry coverage (% of adults)	0.0 53.6	Border compliance (hours) Cost to export	24
				Documentary compliance (US\$)	25
Dealing with construction permits (rank) DTF score for dealing with construction permits (0–10	82 (0) 69.99	Protecting minority investors (rank) DTF score for protecting minority investors (0–100)	65.00	Border compliance (US\$) Time to import	325
Procedures (number)	15	Extent of disclosure index (0-10)	3	Documentary compliance (hours)	1
Time (days) Cost (% of warehouse value)	167 2.5	Extent of director liability index (0–10) Ease of shareholder suits index (0–10)	6 8	Border compliance (hours) Cost to import	2
Building quality control index (0–15)	11.0	Extent of shareholder rights index (0-10)	8	Documentary compliance (US\$)	0
Getting electricity (rank)	77	Extent of ownership and control index (0–10) Extent of corporate transparency index (0–10)	5 9	Border compliance (US\$)	230
DTF score for getting electricity (0–100)	73.00			Enforcing contracts (rank)	58
Procedures (number) Time (days)	5 121	X Paying taxes (rank) DTF score for paying taxes (0–100)	33 84.59	DTF score for enforcing contracts (0–100) Time (days)	62.17 505
Cost (% of income per capita)	394.7	Payments (number per year)	8	Cost (% of claim)	35.9
Reliability of supply and transparency of tariffs index (0-	-8) 6	Time (hours per year) Total tax rate (% of profit)	139 43.8	Quality of judicial processes index (0–18)	10.5
Registering property (rank)	147	Postfiling index (0–100)	85.95	Resolving insolvency (rank)	84
DTF score for registering property (0–100) Procedures (number)	48.81 7			DTF score for resolving insolvency (0–100) Time (years)	45.35 3.0
Time (days)	15			Cost (% of estate)	10.0
Cost (% of property value) Quality of land administration index (0–30)	13.5 12.5			Recovery rate (cents on the dollar) Strength of insolvency framework index (0–16)	40.7 7.5
MARSHALL ISLANDS		East Asia & Pacific		GNI per capita (US\$)	4,241
Ease of doing business rank (1–190)	143	Overall distance to frontier (DTF) score (0–10	0) 51.92	Population	52,993
Starting a business (rank)	70	Getting credit (rank)	82	Trading across borders (rank)	64
DTF score for starting a business (0–100) Procedures (number)	88.41 5	DTF score for getting credit (0–100) Strength of legal rights index (0–12)	50.00 10	DTF score for trading across borders (0–100) Time to export	80.59
Time (days)	17	Depth of credit information index (0–12)	0	Documentary compliance (hours)	24
Cost (% of income per capita)	12.5 0.0	Credit bureau coverage (% of adults) Credit registry coverage (% of adults)	0.0 0.0	Border compliance (hours)	60
Minimum capital (% of income per capita)	0.0	Credit registry coverage (% or addits)	0.0	Cost to export Documentary compliance (US\$)	20
Dealing with construction permits (rank)	79	Protecting minority investors (rank)	175	Border compliance (US\$)	220
DTF score for dealing with construction permits (0–10 Procedures (number)	(0) 70.77 7	DTF score for protecting minority investors (0–100) Extent of disclosure index (0–10)	31.67 2	Time to import Documentary compliance (hours)	60
Time (days) Cost (% of warehouse value)	38	Extent of director liability index (0–10) Ease of shareholder suits index (0–10)	0	Border compliance (hours)	84
Building quality control index (0–15)	2.4 1.0	Extent of shareholder rights index (0–10)	8 5	Cost to import Documentary compliance (US\$)	43
Catting alastuisity (Yank)	126	Extent of ownership and control index (0–10)	2	Border compliance (US\$)	220
Getting electricity (rank) DTF score for getting electricity (0–100)	126 59.14	Extent of corporate transparency index (0–10)	2	Enforcing contracts (rank)	99
Procedures (number)	5 67	Paying taxes (rank)	82 73.45	DTF score for enforcing contracts (0–100)	55.93
Time (days) Cost (% of income per capita)	67 712.1	DTF score for paying taxes (0–100) Payments (number per year)	73.45 9	Time (days) Cost (% of claim)	616 32.1
Reliability of supply and transparency of tariffs index (0-		Time (hours per year)	120	Quality of judicial processes index (0–18)	8.0
Registering property (rank)	187	Total tax rate (% of profit) Postfiling index (0–100)	64.8 NOT APPLICABLE	Resolving insolvency (rank)	167
DTF score for registering property (0–100)	0.00	-		DTF score for resolving insolvency (0–100)	9.19
	NO DDACTICE			Time (veers)	
Procedures (number) Time (days)	NO PRACTICE NO PRACTICE			Time (years) Cost (% of estate)	2.0 38.0
Procedures (number)					

MAURITANIA		Sub-Saharan Africa		GNI per capita (US\$)	1,200
Ease of doing business rank (1–190)	160	Overall distance to frontier (DTF) score (0–100)	47.21	Population	4,067,564
Starting a business (rank)		✓ Getting credit (rank)		✓ Trading across borders (rank)	137
DTF score for starting a business (0–100)	86.87 7	DTF score for getting credit (0–100) Strength of legal rights index (0–12)	25.00 2	DTF score for trading across borders (0–100)	58.82
Procedures (number) Time (days)	8	Depth of credit information index (0–8)	3	Time to export Documentary compliance (hours)	51
Cost (% of income per capita)	19.4	Credit bureau coverage (% of adults)	0.0	Border compliance (hours)	72
Minimum capital (% of income per capita)	0.0	Credit registry coverage (% of adults)	6.6	Cost to export	
Dealing with construction permits (rank)	118	✓ Protecting minority investors (rank)	123	Documentary compliance (US\$) Border compliance (US\$)	92 749
DTF score for dealing with construction permits (0–100)	65.17	DTF score for protecting minority investors (0–100)	45.00	Time to import	743
Procedures (number)	13	Extent of disclosure index (0-10)	6	Documentary compliance (hours)	64
Time (days)	104	Extent of director liability index (0–10)	3	Border compliance (hours)	84
Cost (% of warehouse value) Building quality control index (0–15)	4.3 5.5	Ease of shareholder suits index (0–10) Extent of shareholder rights index (0–10)	7 4	Cost to import Documentary compliance (US\$)	400
bullating quality control index (6-13)	5.5	Extent of ownership and control index (0–10)	4	Border compliance (US\$)	582
Getting electricity (rank)	146	Extent of corporate transparency index (0–10)	3		
DTF score for getting electricity (0–100) Procedures (number)	52.98 5	✓ Paying taxes (rank)	188	Enforcing contracts (rank) DTF score for enforcing contracts (0—100)	83 58.58
Time (days)	67	DTF score for paying taxes (0–100)	19.69	Time (days)	370
Cost (% of income per capita)	4,735.1	Payments (number per year)	45	Cost (% of claim)	23.2
Reliability of supply and transparency of tariffs index (0–8)	2	Time (hours per year)	724	Quality of judicial processes index (0–18)	4.0
Registering property (rank)	102	Total tax rate (% of profit) Postfiling index (0–100)	71.3 18.98	Resolving insolvency (rank)	169
DTF score for registering property (0–100)	59.97	Tostilling index (0=100)	10.50	DTF score for resolving insolvency (0–100)	0.00
Procedures (number)	4			Time (years)	NO PRACTICE
Time (days)	49			Cost (% of estate)	NO PRACTICE
Cost (% of property value)	4.6			Recovery rate (cents on the dollar)	0.0
Quality of land administration index (0–30)	5.5			Strength of insolvency framework index (0–16)	0.0
MAURITIUS		Sub-Saharan Africa		GNI per capita (US\$)	9,610
Ease of doing business rank (1–190)	49	Overall distance to frontier (DTF) score (0–100)	72.27	Population	1,262,605
Starting a business (rank)	48	Getting credit (rank)	44	Trading across borders (rank)	74
DTF score for starting a business (0–100)	91.65	DTF score for getting credit (0–100)	65.00	DTF score for trading across borders (0–100)	78.67
Procedures (number) Time (days)	5.5 6.5	Strength of legal rights index (0–12) Depth of credit information index (0–8)	6 7	Time to export Documentary compliance (hours)	9
Cost (% of income per capita)	1.8	Credit bureau coverage (% of adults)	0.0	Border compliance (hours)	48
Minimum capital (% of income per capita)	0.0	Credit registry coverage (% of adults)	83.3	Cost to export	40
				Documentary compliance (US\$)	128
Dealing with construction permits (rank)	33	Protecting minority investors (rank)	32	Border compliance (US\$)	303
DTF score for dealing with construction permits (0–100) Procedures (number)	76.55 15	DTF score for protecting minority investors (0–100) Extent of disclosure index (0–10)	65.00 6	Time to import Documentary compliance (hours)	9
Time (days)	156	Extent of disclosure index (0 10)	8	Border compliance (hours)	51
Cost (% of warehouse value)	0.6	Ease of shareholder suits index (0-10)	9	Cost to import	
Building quality control index (0–15)	13.0	Extent of shareholder rights index (0–10)	6	Documentary compliance (US\$)	166
Getting electricity (rank)	110	Extent of ownership and control index (0–10) Extent of corporate transparency index (0–10)	5 5	Border compliance (US\$)	372
DTF score for getting electricity (0–100)	63.22	Extent of corporate transparency mack (o To)	,	Enforcing contracts (rank)	34
Procedures (number)	4	Paying taxes (rank)	45	DTF score for enforcing contracts (0–100)	68.65
Time (days)	81	DTF score for paying taxes (0–100)	82.96	Time (days)	519
Cost (% of income per capita) Reliability of supply and transparency of tariffs index (0–8)	247.7 0	Payments (number per year) Time (hours per year)	8 152	Cost (% of claim) Quality of judicial processes index (0–18)	25.0 12.0
iteliability of supply and transparency of tarins index (0–6)	U	Total tax rate (% of profit)	21.8	Quality of Judicial processes fildex (0-10)	12.0
✓ Registering property (rank)	98	Postfiling index (0–100)	56.08	Resolving insolvency (rank)	39
DTF score for registering property (0–100)	61.99			DTF score for resolving insolvency (0–100)	69.06
Procedures (number) Time (days)	4 14			Time (years) Cost (% of estate)	1.7 14.5
Cost (% of property value)	10.6			Recovery rate (cents on the dollar)	67.4
Quality of land administration index (0-30)	15.0			Strength of insolvency framework index (0–16)	10.5
MEXICO		Latin America & Caribbean		GNI per capita (US\$)	9,710
Ease of doing business rank (1–190)	47	Overall distance to frontier (DTF) score (0-100)	72.29	Population	127,017,224
X Starting a business (rank)	93	Getting credit (rank)	5	Trading across borders (rank)	61
DTF score for starting a business (0–100)	85.74	DTF score for getting credit (0–100)	90.00	DTF score for trading across borders (0–100)	82.09
Procedures (number)	7.8	Strength of legal rights index (0–12)	10	Time to export	
Time (days) Cost (% of income per capita)	8.4 17.8	Depth of credit information index (0–8) Credit bureau coverage (% of adults)	8 100.0	Documentary compliance (hours) Border compliance (hours)	8 20.4
Minimum capital (% of income per capita)	0.0	Credit buleau coverage (% of adults) Credit registry coverage (% of adults)	0.0	Cost to export	20.4
Milliman capital (70 of income per capita)	0.0	create registry coverage (70 or addits)	0.0	Documentary compliance (US\$)	60
Dealing with construction permits (rank)	83	Protecting minority investors (rank)	53	Border compliance (US\$)	400
DTF score for dealing with construction permits (0–100)	69.79	DTF score for protecting minority investors (0–100)	60.00	Time to import	17.6
Procedures (number) Time (days)	13 86.4	Extent of disclosure index (0–10) Extent of director liability index (0–10)	8 5	Documentary compliance (hours) Border compliance (hours)	17.6 44.2
Cost (% of warehouse value)	9.8	Ease of shareholder suits index (0–10)	5	Cost to import	77.2
Building quality control index (0–15)	11.7	Extent of shareholder rights index (0-10)	8	Documentary compliance (US\$)	100
Gatting electricity (real)	00	Extent of ownership and control index (0–10)	6	Border compliance (US\$)	450
Getting electricity (rank) DTF score for getting electricity (0–100)	98 68.32	Extent of corporate transparency index (0–10)	4	Enforcing contracts (rank)	40
Procedures (number)	6.8	Paying taxes (rank)	114	DTF score for enforcing contracts (0–100)	67.01
Time (days)	100.4	DTF score for paying taxes (0–100)	65.81	Time (days)	340.7
Cost (% of income per capita)	336.7	Payments (number per year)	6	Cost (% of claim)	33.0
Reliability of supply and transparency of tariffs index (0–8)	6.2	Time (hours per year) Total tax rate (% of profit)	286 52.0	Quality of judicial processes index (0–18)	10.1
Registering property (rank)	101	Postfiling index (0–100)	42.64	Resolving insolvency (rank)	30
DTF score for registering property (0–100)	61.05	•	•	DTF score for resolving insolvency (0–100)	73.11
Procedures (number)	7.7			Time (years)	1.8
Time (days) Cost (% of property value)	42.1 5.2			Cost (% of estate) Recovery rate (cents on the dollar)	18.0 69.1
cost (70 or property value)					
Quality of land administration index (0-30)	16.3			Strength of insolvency framework index (0–16)	11.5

✗ Change making it more difficult to do business

	MICRONESIA, FED. STS.			East Asia & Pacific			GNI per capita (US\$)	3,201
	Ease of doing business rank (1–190)	151		Overall distance to frontier (DTF) score (0–100)	49.48		Population (055)	104,460
	Starting a business (rank)	167		Getting credit (rank)	75		Trading across borders (rank)	57
	DTF score for starting a business (0–100) Procedures (number)	69.73 7		DTF score for getting credit (0–100) Strength of legal rights index (0–12)	55.00 11		DTF score for trading across borders (0–100) Time to export	84.00
	Time (days)	16		Depth of credit information index (0-8)	0		Documentary compliance (hours)	26
	Cost (% of income per capita) Minimum capital (% of income per capita)	140.4 0.0		Credit bureau coverage (% of adults) Credit registry coverage (% of adults)	0.0		Border compliance (hours) Cost to export	36
							Documentary compliance (US\$)	60
	Dealing with construction permits (rank) DTF score for dealing with construction permits (0–100)	143		Protecting minority investors (rank) DTF score for protecting minority investors (0–100)	185 25.00		Border compliance (US\$) Time to import	168
	Procedures (number)	14		Extent of disclosure index (0-10)	0		Documentary compliance (hours)	35
	Time (days) Cost (% of warehouse value)	86 0.6		Extent of director liability index (0–10)	0		Border compliance (hours)	56
	Building quality control index (0–15)	0.0		Ease of shareholder suits index (0–10) Extent of shareholder rights index (0–10)	5		Cost to import Documentary compliance (US\$)	80
		407		Extent of ownership and control index (0-10)	2		Border compliance (US\$)	180
	Getting electricity (rank) DTF score for getting electricity (0–100)	107 64.32		Extent of corporate transparency index (0–10)	0		Enforcing contracts (rank)	183
	Procedures (number)	3		Paying taxes (rank)	108		DTF score for enforcing contracts (0–100)	29.39
	Time (days) Cost (% of income per capita)	105 397.1		DTF score for paying taxes (0–100) Payments (number per year)	68.78 21		Time (days) Cost (% of claim)	885 66.0
	Reliability of supply and transparency of tariffs index (0–8			Time (hours per year)	128		Quality of judicial processes index (0–18)	4.5
	Domintoning muonoutus (vonls)	187		Total tax rate (% of profit)	60.5		Parabina incohonas (sont)	119
	Registering property (rank) DTF score for registering property (0–100)	0.00		Postfiling index (0–100)	NOT APPLICABLE		Resolving insolvency (rank) DTF score for resolving insolvency (0–100)	37.65
	Procedures (number)	NO PRACTICE					Time (years)	5.3
	Time (days) Cost (% of property value)	NO PRACTICE					Cost (% of estate) Recovery rate (cents on the dollar)	38.0 3.2
	Quality of land administration index (0–30)	NO PRACTICE NO PRACTICE					Strength of insolvency framework index (0–16)	11.5
	MOLDOVA			Europe & Central Asia			GNI per capita (US\$)	2,220
	Ease of doing business rank (1–190)	44		Overall distance to frontier (DTF) score (0–100)	72.75		Population	3,554,150
×	Starting a business (rank)	44		Getting credit (rank)	32		Trading across borders (rank)	34
	DTF score for starting a business (0–100)	91.96 5		DTF score for getting credit (0–100) Strength of legal rights index (0–12)	70.00		DTF score for trading across borders (0–100) Time to export	92.32
	Procedures (number) Time (days)	6		Depth of credit information index (0–12)	8		Documentary compliance (hours)	48
	Cost (% of income per capita)	6.2		Credit bureau coverage (% of adults)	11.4		Border compliance (hours)	3
	Minimum capital (% of income per capita)	0.0		Credit registry coverage (% of adults)	0.0		Cost to export Documentary compliance (US\$)	44
	Dealing with construction permits (rank)	165		Protecting minority investors (rank)	42		Border compliance (US\$)	76
	DTF score for dealing with construction permits (0–100)			DTF score for protecting minority investors (0–100)	63.33		Time to import	2
	Procedures (number) Time (days)	27 276		Extent of disclosure index (0–10) Extent of director liability index (0–10)	7 4		Documentary compliance (hours) Border compliance (hours)	2
	Cost (% of warehouse value)	0.7		Ease of shareholder suits index (0-10)	8		Cost to import	
	Building quality control index (0–15)	12.0		Extent of shareholder rights index (0–10) Extent of ownership and control index (0–10)	7 5		Documentary compliance (US\$) Border compliance (US\$)	41 83
V	Getting electricity (rank)	73		Extent of corporate transparency index (0–10)	7			
	DTF score for getting electricity (0–100) Procedures (number)	74.60 6	V	Paying taxes (rank)	31	~	Enforcing contracts (rank) DTF score for enforcing contracts (0–100)	62 60.87
	Time (days)	87		DTF score for paying taxes (0–100)	84.76		Time (days)	585
	Cost (% of income per capita)	720.4		Decima anta (accinale accinana)			Cost (% of claim)	
		738.4		Payments (number per year)	10			28.6
	Reliability of supply and transparency of tariffs index (0–8			Time (hours per year)	10 181		Quality of judicial processes index (0–18)	28.6 9.5
	Registering property (rank)	3) 7			10		Quality of judicial processes index (0–18) Resolving insolvency (rank)	9.5
	Registering property (rank) DTF score for registering property (0–100)	21 82.92		Time (hours per year) Total tax rate (% of profit)	10 181 40.4		Quality of judicial processes index (0–18) Resolving insolvency (rank) DTF score for resolving insolvency (0–100)	9.5 60 52.61
	Registering property (rank) DTF score for registering property (0–100) Procedures (number) Time (days)	3) 7		Time (hours per year) Total tax rate (% of profit)	10 181 40.4		Quality of judicial processes index (0–18) Resolving insolvency (rank)	9.5
	Registering property (rank) DTF score for registering property (0–100) Procedures (number) Time (days) Cost (% of property value)	3) 7 21 82.92 5 5.5 0.9		Time (hours per year) Total tax rate (% of profit)	10 181 40.4		Quality of judicial processes index (0–18) Resolving insolvency (rank) DTF score for resolving insolvency (0–100) Time (years) Cost (% of estate) Recovery rate (cents on the dollar)	9.5 60 52.61 2.8 15.0 28.1
	Registering property (rank) DTF score for registering property (0–100) Procedures (number) Time (days) Cost (% of property value) Quality of land administration index (0–30)	21 82.92 5 5.5		Time (hours per year) Total tax rate (% of profit) Postfiling index (0—100)	10 181 40.4		Quality of judicial processes index (0–18) Resolving insolvency (rank) DTF score for resolving insolvency (0–100) Time (years) Cost (% of estate) Recovery rate (cents on the dollar) Strength of insolvency framework index (0–16)	9.5 60 52.61 2.8 15.0 28.1 12.0
	Registering property (rank) DTF score for registering property (0–100) Procedures (number) Time (days) Cost (% of property value) Quality of land administration index (0–30) MONGOLIA	21 82.92 5 5.5 0.9 22.0		Time (hours per year) Total tax rate (% of profit) Postfiling index (0–100) East Asia & Pacific	10 181 40.4 91.36		Quality of judicial processes index (0–18) Resolving insolvency (rank) DTF score for resolving insolvency (0–100) Time (years) Cost (% of estate) Recovery rate (cents on the dollar) Strength of insolvency framework index (0–16) GNI per capita (US\$)	9.5 60 52.61 2.8 15.0 28.1 12.0 3,830
	Registering property (rank) DTF score for registering property (0–100) Procedures (number) Time (days) Cost (% of property value) Quality of land administration index (0–30) MONGOLIA Ease of doing business rank (1–190)	3) 7 21 82.92 5 5.5 0.9 22.0		Time (hours per year) Total tax rate (% of profit) Postfiling index (0–100) East Asia & Pacific Overall distance to frontier (DTF) score (0–100)	10 181 40.4 91.36		Quality of judicial processes index (0–18) Resolving insolvency (rank) DTF score for resolving insolvency (0–100) Time (years) Cost (% of estate) Recovery rate (cents on the dollar) Strength of insolvency framework index (0–16) GNI per capita (US\$) Population	9.5 60 52.61 2.8 15.0 28.1 12.0 3,830 2,959,134
	Registering property (rank) DTF score for registering property (0–100) Procedures (number) Time (days) Cost (% of property value) Quality of land administration index (0–30) MONGOLIA	21 82.92 5 5.5 0.9 22.0		Time (hours per year) Total tax rate (% of profit) Postfiling index (0–100) East Asia & Pacific	10 181 40.4 91.36		Quality of judicial processes index (0–18) Resolving insolvency (rank) DTF score for resolving insolvency (0–100) Time (years) Cost (% of estate) Recovery rate (cents on the dollar) Strength of insolvency framework index (0–16) GNI per capita (US\$)	9.5 60 52.61 2.8 15.0 28.1 12.0 3,830
	Registering property (rank) DTF score for registering property (0–100) Procedures (number) Time (days) Cost (% of property value) Quality of land administration index (0–30) MONGOLIA Ease of doing business rank (1–190) Starting a business (rank) DTF score for starting a business (0–100) Procedures (number)	38) 7 21 82.92 5 5.5 0.9 22.0 64 36 92.55 5		Time (hours per year) Total tax rate (% of profit) Postfiling index (0–100) East Asia & Pacific Overall distance to frontier (DTF) score (0–100) Getting credit (rank) DTF score for getting credit (0–100) Strength of legal rights index (0–12)	10 181 40.4 91.36) 68.15 62 60.00 5	_	Quality of judicial processes index (0–18) Resolving insolvency (rank) DTF score for resolving insolvency (0–100) Time (years) Cost (% of estate) Recovery rate (cents on the dollar) Strength of insolvency framework index (0–16) GNI per capita (USS) Population Trading across borders (rank) DTF score for trading across borders (0–100) Time to export	9.5 60 52.61 2.8 15.0 28.1 12.0 3,830 2,959,134 103 66.89
•	Registering property (rank) DTF score for registering property (0–100) Procedures (number) Time (days) Cost (% of property value) Quality of land administration index (0–30) MONGOLIA Ease of doing business rank (1–190) Starting a business (rank) DTF score for starting a business (0–100) Procedures (number) Time (days)	3) 7 21 82.92 5 5.5 5.5 0.9 22.0 64 92.55 5 6		Time (hours per year) Total tax rate (% of profit) Postfiling index (0–100) East Asia & Pacific Overall distance to frontier (DTF) score (0–100) Getting credit (rank) DTF score for getting credit (0–100) Strength of legal rights index (0–12) Depth of credit information index (0–8)	10 181 40.4 91.36) 68.15 62 60.00 5		Quality of judicial processes index (0–18) Resolving insolvency (rank) DTF score for resolving insolvency (0–100) Time (years) Cost (% of estate) Recovery rate (cents on the dollar) Strength of insolvency framework index (0–16) GNI per capita (US\$) Population Trading across borders (rank) DTF score for trading across borders (0–100) Time to export Documentary compliance (hours)	9.5 60 52.61 2.8 15.0 28.1 12.0 3,830 2,959,134 103 66.89
	Registering property (rank) DTF score for registering property (0–100) Procedures (number) Time (days) Cost (% of property value) Quality of land administration index (0–30) MONGOLIA Ease of doing business rank (1–190) Starting a business (rank) DTF score for starting a business (0–100) Procedures (number)	38) 7 21 82.92 5 5.5 0.9 22.0 64 36 92.55 5		Time (hours per year) Total tax rate (% of profit) Postfiling index (0–100) East Asia & Pacific Overall distance to frontier (DTF) score (0–100) Getting credit (rank) DTF score for getting credit (0–100) Strength of legal rights index (0–12)	10 181 40.4 91.36) 68.15 62 60.00 5	_	Quality of judicial processes index (0–18) Resolving insolvency (rank) DTF score for resolving insolvency (0–100) Time (years) Cost (% of estate) Recovery rate (cents on the dollar) Strength of insolvency framework index (0–16) GNI per capita (USS) Population Trading across borders (rank) DTF score for trading across borders (0–100) Time to export Documentary compliance (hours) Border compliance (hours) Cost to export	9.5 60 52.61 2.8 15.0 28.1 12.0 3,830 2,959,134 103 66.89
	Registering property (rank) DTF score for registering property (0–100) Procedures (number) Time (days) Cost (% of property value) Quality of land administration index (0–30) MONGOLIA Ease of doing business rank (1–190) Starting a business (rank) DTF score for starting a business (0–100) Procedures (number) Time (days) Cost (% of income per capita) Minimum capital (% of income per capita)	38) 7 21 82.92 5 5.5 0.9 22.0 64 36 92.55 6 1.5 0.0	_	Time (hours per year) Total tax rate (% of profit) Postfiling index (0–100) East Asia & Pacific Overall distance to frontier (DTF) score (0–100) Getting credit (rank) DTF score for getting credit (0–100) Strength of legal rights index (0–12) Depth of credit information index (0–8) Credit bureau coverage (% of adults) Credit registry coverage (% of adults)	10 181 40.4 91.36) 68.15 62 60.00 5 7 0.0 42.2	-	Quality of judicial processes index (0–18) Resolving insolvency (rank) DTF score for resolving insolvency (0–100) Time (years) Cost (% of estate) Recovery rate (cents on the dollar) Strength of insolvency framework index (0–16) GNI per capita (USS) Population Trading across borders (rank) DTF score for trading across borders (0–100) Time to export Documentary compliance (hours) Border compliance (hours) Cost to export Documentary compliance (USS)	9.5 60 52.61 2.8 15.0 28.1 12.0 3,830 2,959,134 103 66.89 168 62
	Registering property (rank) DTF score for registering property (0–100) Procedures (number) Time (days) Cost (% of property value) Quality of land administration index (0–30) MONGOLIA Ease of doing business rank (1–190) Starting a business (rank) DTF score for starting a business (0–100) Procedures (number) Time (days) Cost (% of income per capita) Minimum capital (% of income per capita) Dealing with construction permits (rank) DTF score for dealing with construction permits (0–100)	3) 7 21 82.92 5 5.5 5.5 0.9 22.0 64 36 92.55 5 6 1.5 0.0		Time (hours per year) Total tax rate (% of profit) Postfiling index (0–100) East Asia & Pacific Overall distance to frontier (DTF) score (0–100) Getting credit (rank) DTF score for getting credit (0–100) Strength of legal rights index (0–12) Depth of credit information index (0–8) Credit bureau coverage (% of adults)	10 181 40.4 91.36 68.15 62 60.00 5 7		Quality of judicial processes index (0–18) Resolving insolvency (rank) DTF score for resolving insolvency (0–100) Time (years) Cost (% of estate) Recovery rate (cents on the dollar) Strength of insolvency framework index (0–16) GNI per capita (USS) Population Trading across borders (rank) DTF score for trading across borders (0–100) Time to export Documentary compliance (hours) Border compliance (hours) Cost to export	9.5 60 52.61 2.8 15.0 28.1 12.0 3,830 2,959,134 103 66.89
	Registering property (rank) DTF score for registering property (0–100) Procedures (number) Time (days) Cost (% of property value) Quality of land administration index (0–30) MONGOLIA Ease of doing business rank (1–190) Starting a business (rank) DTF score for starting a business (0–100) Procedures (number) Time (days) Cost (% of income per capita) Minimum capital (% of income per capita) Dealing with construction permits (rank) DTF score for dealing with construction permits (0–100) Procedures (number)	36 92.55 5.5 0.9 22.0 64 36 92.55 5 6 1.5 0.0 78.19		Time (hours per year) Total tax rate (% of profit) Postfiling index (0–100) East Asia & Pacific Overall distance to frontier (DTF) score (0–100) Getting credit (rank) DTF score for getting credit (0–100) Strength of legal rights index (0–12) Depth of credit information index (0–8) Credit bureau coverage (% of adults) Credit registry coverage (% of adults) Protecting minority investors (rank) DTF score for protecting minority investors (0–100) Extent of disclosure index (0–10)	10 181 40.4 91.36) 68.15 62 60.00 5 7 0.00 42.2 26 68.33 6		Quality of judicial processes index (0–18) Resolving insolvency (rank) DTF score for resolving insolvency (0–100) Time (years) Cost (% of estate) Recovery rate (cents on the dollar) Strength of insolvency framework index (0–16) GNI per capita (USS) Population Trading across borders (rank) DTF score for trading across borders (0–100) Time to export Documentary compliance (hours) Border compliance (hours) Cost to export Documentary compliance (USS) Border compliance (USS) Time to import Documentary compliance (hours)	9.5 60 52.61 2.8 15.0 28.1 12.0 3.830 2,959,134 66.89 168 62 64 191
•	Registering property (rank) DTF score for registering property (0–100) Procedures (number) Time (days) Cost (% of property value) Quality of land administration index (0–30) MONGOLIA Ease of doing business rank (1–190) Starting a business (rank) DTF score for starting a business (0–100) Procedures (number) Time (days) Cost (% of income per capita) Minimum capital (% of income per capita) Dealing with construction permits (rank) DTF score for dealing with construction permits (0–100)	38) 7 21 82.92 5 5.5 6.9 22.0 64 36 92.55 6 1.5 0.0		Time (hours per year) Total tax rate (% of profit) Postfiling index (0–100) East Asia & Pacific Overall distance to frontier (DTF) score (0–100) Getting credit (rank) DTF score for getting credit (0–100) Strength of legal rights index (0–12) Depth of credit information index (0–8) Credit bureau coverage (% of adults) Credit registry coverage (% of adults) Protecting minority investors (rank) DTF score for protecting minority investors (0–100)	10 181 40.4 91.36 68.15 62 60.00 5 7 0.0 42.2	_	Quality of judicial processes index (0–18) Resolving insolvency (rank) DTF score for resolving insolvency (0–100) Time (years) Cost (% of estate) Recovery rate (cents on the dollar) Strength of insolvency framework index (0–16) GNI per capita (USS) Population Trading across borders (rank) DTF score for trading across borders (0–100) Time to export Documentary compliance (hours) Border compliance (hours) Cost to export Documentary compliance (USS) Border compliance (USS) Border compliance (USS) Time to import	9.5 60 52.61 2.8 15.0 28.1 12.0 3.830 2,959,134 103 66.89 168 62 64 191
•	Registering property (rank) DTF score for registering property (0–100) Procedures (number) Time (days) Cost (% of property value) Quality of land administration index (0–30) MONGOLIA Ease of doing business rank (1–190) Starting a business (rank) DTF score for starting a business (0–100) Procedures (number) Time (days) Cost (% of income per capita) Minimum capital (% of income per capita) Dealing with construction permits (rank) DTF score for dealing with construction permits (0–100) Procedures (number) Time (days)	38) 7 21 82.92 5 5.5 5.5 0.9 22.0 64 36 92.55 6 1.5 0.0 29) 78.19 17	_	Time (hours per year) Total tax rate (% of profit) Postfiling index (0–100) East Asia & Pacific Overall distance to frontier (DTF) score (0–100) Getting credit (rank) DTF score for getting credit (0–100) Strength of legal rights index (0–12) Depth of credit information index (0–8) Credit bureau coverage (% of adults) Credit registry coverage (% of adults) Protecting minority investors (rank) DTF score for protecting minority investors (0–100) Extent of disclosure index (0–10) Extent of shareholder suits index (0–10) Extent of shareholder suits index (0–10) Extent of shareholder rights index (0–10)	10 181 40.4 91.36) 68.15 62 60.00 5 7 0.00 42.2 26 68.33 6 8 8 7		Quality of judicial processes index (0–18) Resolving insolvency (rank) DTF score for resolving insolvency (0–100) Time (years) Cost (% of estate) Recovery rate (cents on the dollar) Strength of insolvency framework index (0–16) GNI per capita (USS) Population Trading across borders (rank) DTF score for trading across borders (0–100) Time to export Documentary compliance (hours) Border compliance (hours) Cost to export Documentary compliance (USS) Time to import Documentary compliance (hours) Border compliance (hours) Cost to import Documentary compliance (hours) Border compliance (hours) Cost to import Documentary compliance (hours)	9.5 60 52.61 2.8 15.0 28.1 12.0 3,830 2,959,134 103 66.89 168 62 64 191 115 48
•	Registering property (rank) DTF score for registering property (0–100) Procedures (number) Time (days) Cost (% of property value) Quality of land administration index (0–30) MONGOLIA Ease of doing business rank (1–190) Starting a business (rank) DTF score for starting a business (0–100) Procedures (number) Time (days) Cost (% of income per capita) Minimum capital (% of income per capita) Dealing with construction permits (rank) DTF score for dealing with construction permits (0–100) Procedures (number) Time (days) Cost (% of warehouse value)	38) 7 21 82.92 5 5.5 0.9 22.0 64 36 92.55 6 1.5 0.0 29) 78.19 17 137 0.1		Time (hours per year) Total tax rate (% of profit) Postfiling index (0–100) East Asia & Pacific Overall distance to frontier (DTF) score (0–100) Getting credit (rank) DTF score for getting credit (0–100) Strength of legal rights index (0–12) Depth of credit information index (0–8) Credit bureau coverage (% of adults) Credit registry coverage (% of adults) Protecting minority investors (rank) DTF score for protecting minority investors (0–100) Extent of disclosure index (0–10) Extent of director liability index (0–10) Ease of shareholder suits index (0–10)	10 181 40.4 91.36 68.15 62 60.00 5 7 0.0 42.2 26 68.33 6 8 7		Quality of judicial processes index (0–18) Resolving insolvency (rank) DTF score for resolving insolvency (0–100) Time (years) Cost (% of estate) Recovery rate (cents on the dollar) Strength of insolvency framework index (0–16) GNI per capita (US\$) Population Trading across borders (rank) DTF score for trading across borders (0–100) Time to export Documentary compliance (hours) Border compliance (US\$) Border compliance (US\$) Time to import Documentary compliance (hours) Border compliance (US\$) Time to import Documentary compliance (hours) Border compliance (hours)	9.5 60 52.61 2.8 15.0 28.1 12.0 3,830 2,959,134 103 66.89 168 62 64 191 115 48
	Registering property (rank) DTF score for registering property (0–100) Procedures (number) Time (days) Cost (% of property value) Quality of land administration index (0–30) MONGOLIA Ease of doing business rank (1–190) Starting a business (rank) DTF score for starting a business (0–100) Procedures (number) Time (days) Cost (% of income per capita) Minimum capital (% of income per capita) Dealing with construction permits (rank) DTF score for dealing with construction permits (0–100) Procedures (number) Time (days) Cost (% of warehouse value) Building quality control index (0–15) Getting electricity (rank) DTF score for getting electricity (0–100)	38) 7 21 82.92 5 5.5 6.9 22.0 64 36 92.55 6 1.5 0.0 29) 78.19 17 137 0.1 14.0		Time (hours per year) Total tax rate (% of profit) Postfiling index (0–100) East Asia & Pacific Overall distance to frontier (DTF) score (0–100) Getting credit (rank) DTF score for getting credit (0–100) Strength of legal rights index (0–12) Depth of credit information index (0–8) Credit bureau coverage (% of adults) Credit registry coverage (% of adults) Protecting minority investors (rank) DTF score for protecting minority investors (0–100) Extent of director liability index (0–10) Ease of shareholder suits index (0–10) Extent of shareholder rights index (0–10) Extent of ovenership and control index (0–10) Extent of corporate transparency index (0–10)	10 181 40.4 91.36 68.15 62 60.00 5 7 0.0 42.2 26 68.33 6 8 7 4 8 8		Quality of judicial processes index (0–18) Resolving insolvency (rank) DTF score for resolving insolvency (0–100) Time (years) Cost (% of estate) Recovery rate (cents on the dollar) Strength of insolvency framework index (0–16) GNI per capita (US\$) Population Trading across borders (rank) DTF score for trading across borders (0–100) Time to export Documentary compliance (hours) Border compliance (hours) Cost to export Documentary compliance (US\$) Border compliance (US\$) Time to import Documentary compliance (hours) Cost to import Documentary compliance (US\$) Border compliance (US\$)	9.5 60 52.61 2.8 15.0 28.1 12.0 3,830 2,959,134 103 66.89 64 191 115 48 83 210
•	Registering property (rank) DTF score for registering property (0–100) Procedures (number) Time (days) Cost (% of property value) Quality of land administration index (0–30) MONGOLIA Ease of doing business rank (1–190) Starting a business (rank) DTF score for starting a business (0–100) Procedures (number) Time (days) Cost (% of income per capita) Minimum capital (% of income per capita) Dealing with construction permits (rank) DTF score for dealing with construction permits (0–100) Procedures (number) Time (days) Cost (% of warehouse value) Building quality control index (0–15) Getting electricity (rank) DTF score for getting electricity (0–100) Procedures (number)	36 92.55 5 6 6 1.5 0.0 78.19 17 137 0.1 14.0 137 55.12 8	~	Time (hours per year) Total tax rate (% of profit) Postfiling index (0–100) East Asia & Pacific Overall distance to frontier (DTF) score (0–100) Getting credit (rank) DTF score for getting credit (0–100) Strength of legal rights index (0–12) Depth of credit information index (0–8) Credit bureau coverage (% of adults) Credit registry coverage (% of adults) Protecting minority investors (rank) DTF score for protecting minority investors (0–100) Extent of disclosure index (0–10) Extent of director liability index (0–10) Extent of shareholder rights index (0–10) Extent of ownership and control index (0–10) Extent of corporate transparency index (0–10) Paying taxes (rank)	10 181 40.4 91.36) 68.15 62 60.00 5 7 0.00 42.2 26 68.33 6 8 8 7 7 4 8 8 8		Quality of judicial processes index (0–18) Resolving insolvency (rank) DTF score for resolving insolvency (0–100) Time (years) Cost (% of estate) Recovery rate (cents on the dollar) Strength of insolvency framework index (0–16) GNI per capita (USS) Population Trading across borders (rank) DTF score for trading across borders (0–100) Time to export Documentary compliance (hours) Border compliance (ISS) Border compliance (USS) Time to import Documentary compliance (hours) Border compliance (hours) Cost to import Documentary compliance (hours) Border compliance (USS)	9.5 60 52.61 2.8 15.0 28.1 12.0 3,830 2,959,134 103 66.89 168 62 64 191 115 48 83 210
	Registering property (rank) DTF score for registering property (0–100) Procedures (number) Time (days) Cost (% of property value) Quality of land administration index (0–30) MONGOLIA Ease of doing business rank (1–190) Starting a business (rank) DTF score for starting a business (0–100) Procedures (number) Time (days) Cost (% of income per capita) Minimum capital (% of income per capita) Dealing with construction permits (rank) DTF score for dealing with construction permits (0–100) Procedures (number) Time (days) Cost (% of warehouse value) Building quality control index (0–15) Getting electricity (rank) DTF score for getting electricity (0–100) Procedures (number) Time (days) Cost (% of income per capita)	38) 7 21 82.92 5 5.5 0.9 22.0 64 36 92.55 6 1.5 0.0 29) 78.19 17 13.7 0.1 14.0 137 55.12 8 79 579.1	~	Time (hours per year) Total tax rate (% of profit) Postfiling index (0–100) East Asia & Pacific Overall distance to frontier (DTF) score (0–100) Getting credit (rank) DTF score for getting credit (0–100) Strength of legal rights index (0–12) Depth of credit information index (0–8) Credit bureau coverage (% of adults) Credit registry coverage (% of adults) Protecting minority investors (rank) DTF score for protecting minority investors (0–100) Extent of disclosure index (0–10) Extent of director liability index (0–10) Extent of shareholder suits index (0–10) Extent of ownership and control index (0–10) Extent of ownership and control index (0–10) Extent of ownership and control index (0–10) Extent of corporate transparency index (0–10) Paying taxes (rank) DTF score for paying taxes (0–100) Payments (number per year)	10 181 40.4 91.36 0 68.15 62 60.00 5 7 0.0 42.2 26 68.33 6 8 7 4 4 8 8 8		Quality of judicial processes index (0–18) Resolving insolvency (rank) DTF score for resolving insolvency (0–100) Time (years) Cost (% of estate) Recovery rate (cents on the dollar) Strength of insolvency framework index (0–16) GNI per capita (US\$) Population Trading across borders (rank) DTF score for trading across borders (0–100) Time to export Documentary compliance (hours) Border compliance (US\$) Border compliance (US\$) Border compliance (US\$) Time to import Documentary compliance (hours) Cost to import Documentary compliance (US\$) Border compliance (US\$)	9.5 60 52.61 2.8 15.0 28.1 12.0 3,830 2,959,134 103 66.89 168 62 64 191 115 48 83 210 85 58.48 374 30.6
	Registering property (rank) DTF score for registering property (0–100) Procedures (number) Time (days) Cost (% of property value) Quality of land administration index (0–30) MONGOLIA Ease of doing business rank (1–190) Starting a business (rank) DTF score for starting a business (0–100) Procedures (number) Time (days) Cost (% of income per capita) Minimum capital (% of income per capita) DTF score for dealing with construction permits (rank) DTF score for dealing with construction permits (0–100) Procedures (number) Time (days) Cost (% of warehouse value) Building quality control index (0–15) Getting electricity (rank) DTF score for getting electricity (0–100) Procedures (number) Time (days)	38) 7 21 82.92 5 5.5 0.9 22.0 64 36 92.55 6 1.5 0.0 29) 78.19 17 13.7 0.1 14.0 137 55.12 8 79 579.1	~	Time (hours per year) Total tax rate (% of profit) Postfiling index (0–100) East Asia & Pacific Overall distance to frontier (DTF) score (0–100) Getting credit (rank) DTF score for getting credit (0–100) Strength of legal rights index (0–12) Depth of credit information index (0–8) Credit bureau coverage (% of adults) Credit pureau coverage (% of adults) Protecting minority investors (rank) DTF score for protecting minority investors (0–100) Extent of director liability index (0–10) Extent of director liability index (0–10) Extent of ownership and control index (0–10) Extent of corporate transparency index (0–10) Extent of corporate transparency index (0–10) Paying taxes (rank) DTF score for paying taxes (0–100) Payments (number per year) Time (hours per year)	10 181 40.4 91.36) 68.15 62 60.00 5 7 0.00 42.2 26 68.33 6 8 8 7 4 4 8 8 8 8		Quality of judicial processes index (0–18) Resolving insolvency (rank) DTF score for resolving insolvency (0–100) Time (years) Cost (% of estate) Recovery rate (cents on the dollar) Strength of insolvency framework index (0–16) GNI per capita (US\$) Population Trading across borders (rank) DTF score for trading across borders (0–100) Time to export Documentary compliance (hours) Border compliance (lours) Cost to export Documentary compliance (US\$) Border compliance (US\$) Time to import Documentary compliance (hours) Border compliance (hours) Cost to import Documentary compliance (S\$) Border compliance (US\$)	9.5 60 52.61 2.8 15.0 28.1 12.0 3,830 2,959,134 103 66.89 168 62 64 191 115 48 83 210 85 58.48
	Registering property (rank) DTF score for registering property (0–100) Procedures (number) Time (days) Cost (% of property value) Quality of land administration index (0–30) MONGOLIA Ease of doing business rank (1–190) Starting a business (rank) DTF score for starting a business (0–100) Procedures (number) Time (days) Cost (% of income per capita) Minimum capital (% of income per capita) Dealing with construction permits (rank) DTF score for dealing with construction permits (0–100) Procedures (number) Time (days) Cost (% of warehouse value) Building quality control index (0–15) Getting electricity (rank) DTF score for getting electricity (0–100) Procedures (number) Time (days) Cost (% of income per capita)	38) 7 21 82.92 5 5.5 0.9 22.0 64 36 92.55 6 1.5 0.0 29) 78.19 17 13.7 0.1 14.0 137 55.12 8 79 579.1	~	Time (hours per year) Total tax rate (% of profit) Postfiling index (0–100) East Asia & Pacific Overall distance to frontier (DTF) score (0–100) Getting credit (rank) DTF score for getting credit (0–100) Strength of legal rights index (0–12) Depth of credit information index (0–8) Credit bureau coverage (% of adults) Credit registry coverage (% of adults) Protecting minority investors (rank) DTF score for protecting minority investors (0–100) Extent of disclosure index (0–10) Extent of director liability index (0–10) Extent of shareholder suits index (0–10) Extent of ownership and control index (0–10) Extent of ownership and control index (0–10) Extent of ownership and control index (0–10) Extent of corporate transparency index (0–10) Paying taxes (rank) DTF score for paying taxes (0–100) Payments (number per year)	10 181 40.4 91.36 0 68.15 62 60.00 5 7 0.0 42.2 26 68.33 6 8 7 4 4 8 8 8		Quality of judicial processes index (0–18) Resolving insolvency (rank) DTF score for resolving insolvency (0–100) Time (years) Cost (% of estate) Recovery rate (cents on the dollar) Strength of insolvency framework index (0–16) GNI per capita (US\$) Population Trading across borders (rank) DTF score for trading across borders (0–100) Time to export Documentary compliance (hours) Border compliance (US\$) Border compliance (US\$) Border compliance (US\$) Time to import Documentary compliance (hours) Cost to import Documentary compliance (US\$) Border compliance (US\$)	9.5 60 52.61 2.8 15.0 28.1 12.0 3,830 2,959,134 103 66.89 168 62 64 191 115 48 83 210 85 58.48 374 30.6
	Registering property (rank) DTF score for registering property (0–100) Procedures (number) Time (days) Cost (% of property value) Quality of land administration index (0–30) MONGOLIA Ease of doing business rank (1–190) Starting a business (rank) DTF score for starting a business (0–100) Procedures (number) Time (days) Cost (% of income per capita) Minimum capital (% of income per capita) Dealing with construction permits (rank) DTF score for dealing with construction permits (0–100) Procedures (number) Time (days) Cost (% of warehouse value) Building quality control index (0–15) Getting electricity (rank) DTF score for getting electricity (0–100) Procedures (number) Time (days) Cost (% of income per capita) Reliability of supply and transparency of tariffs index (0–8) Registering property (rank) DTF score for registering property (0–100)	38) 7 21 82.92 5 5.5 6.9 22.0 64 36 92.55 6 1.5 0.0 29) 78.19 17 13.7 13.7 14.0 137 55.12 8 79 579.1 33) 3	~	Time (hours per year) Total tax rate (% of profit) Postfiling index (0–100) East Asia & Pacific Overall distance to frontier (DTF) score (0–100) Getting credit (rank) DTF score for getting credit (0–100) Strength of legal rights index (0–12) Depth of credit information index (0–8) Credit bureau coverage (% of adults) Credit registry coverage (% of adults) Protecting minority investors (rank) DTF score for protecting minority investors (0–100) Extent of disclosure index (0–10) Extent of disclosure index (0–10) Extent of shareholder rights index (0–10) Extent of shareholder rights index (0–10) Extent of covporate transparency index (0–10) Paying taxes (rank) DTF score for paying taxes (0–100) Payments (number per year) Time (hours per year) Total tax rate (% of profit)	10 181 40.4 91.36) 68.15 62 60.00 42.2 26 68.33 6 8 7 4 4 8 8 8 7 19 19 19 148 24.7		Quality of judicial processes index (0–18) Resolving insolvency (rank) DTF score for resolving insolvency (0–100) Time (years) Cost (% of estate) Recovery rate (cents on the dollar) Strength of insolvency framework index (0–16) GNI per capita (US\$) Population Trading across borders (rank) DTF score for trading across borders (0–100) Time to export Documentary compliance (hours) Border compliance (hours) Cost to export Documentary compliance (US\$) Border compliance (US\$) Time to import Documentary compliance (hours) Cost to import Documentary compliance (US\$) Border compliance (US\$)	9.5 60 52.61 2.8 15.0 28.1 12.0 3,830 2,959,134 103 66.89 168 62 64 191 115 48 83 210 85 58.48 374 30.6 5.5
-	Registering property (rank) DTF score for registering property (0–100) Procedures (number) Time (days) Cost (% of property value) Quality of land administration index (0–30) MONGOLIA Ease of doing business rank (1–190) Starting a business (rank) DTF score for starting a business (0–100) Procedures (number) Time (days) Cost (% of income per capita) Minimum capital (% of income per capita) Dealing with construction permits (rank) DTF score for dealing with construction permits (0–100) Procedures (number) Time (days) Cost (% of warehouse value) Building quality control index (0–15) Getting electricity (rank) DTF score for getting electricity (0–100) Procedures (number) Time (days) Cost (% of income per capita) Reliability of supply and transparency of tariffs index (0–8) Registering property (rank)	38) 7 21 82.92 5 5.5 5.5 0.9 22.0 64 36 92.55 6 1.5 0.0 29) 78.19 17 13.7 0.1 14.0 137 55.12 8 79 579.1 3) 3	~	Time (hours per year) Total tax rate (% of profit) Postfiling index (0–100) East Asia & Pacific Overall distance to frontier (DTF) score (0–100) Getting credit (rank) DTF score for getting credit (0–100) Strength of legal rights index (0–12) Depth of credit information index (0–8) Credit bureau coverage (% of adults) Credit registry coverage (% of adults) Protecting minority investors (rank) DTF score for protecting minority investors (0–100) Extent of disclosure index (0–10) Extent of disclosure index (0–10) Extent of shareholder rights index (0–10) Extent of shareholder rights index (0–10) Extent of covporate transparency index (0–10) Paying taxes (rank) DTF score for paying taxes (0–100) Payments (number per year) Time (hours per year) Total tax rate (% of profit)	10 181 40.4 91.36) 68.15 62 60.00 42.2 26 68.33 6 8 7 4 4 8 8 8 7 19 19 19 148 24.7		Quality of judicial processes index (0–18) Resolving insolvency (rank) DTF score for resolving insolvency (0–100) Time (years) Cost (% of estate) Recovery rate (cents on the dollar) Strength of insolvency framework index (0–16) GNI per capita (US\$) Population Trading across borders (rank) DTF score for trading across borders (0–100) Time to export Documentary compliance (hours) Border compliance (hours) Cost to export Documentary compliance (US\$) Border compliance (US\$) Time to import Documentary compliance (hours) Cost to import Documentary compliance (US\$) Border compliance (US\$) Fine to import Documentary compliance (US\$) Border compliance (US\$)	9.5 60 52.61 2.8 15.0 28.1 12.0 3,830 2,959,134 103 66.89 168 62 64 191 115 48 83 210 85 58.48 374 30.6 5.5
	Registering property (rank) DTF score for registering property (0–100) Procedures (number) Time (days) Cost (% of property value) Quality of land administration index (0–30) MONGOLIA Ease of doing business rank (1–190) Starting a business (rank) DTF score for starting a business (0–100) Procedures (number) Time (days) Cost (% of income per capita) Minimum capital (% of income per capita) Dealing with construction permits (rank) DTF score for dealing with construction permits (0–100) Procedures (number) Time (days) Cost (% of warehouse value) Building quality control index (0–15) Getting electricity (rank) DTF score for getting electricity (0–100) Procedures (number) Time (days) Cost (% of income per capita) Reliability of supply and transparency of tariffs index (0–8) Registering property (rank) DTF score for registering property (0–100) Procedures (number)	38) 7 21 82.92 5 5.5 5.5 6 92.55 6 1.5 0.0 78.19 17 137 0.1 14.0 137 55.12 8 79 579.1 3 3 46 74.18		Time (hours per year) Total tax rate (% of profit) Postfiling index (0–100) East Asia & Pacific Overall distance to frontier (DTF) score (0–100) Getting credit (rank) DTF score for getting credit (0–100) Strength of legal rights index (0–12) Depth of credit information index (0–8) Credit bureau coverage (% of adults) Credit registry coverage (% of adults) Protecting minority investors (rank) DTF score for protecting minority investors (0–100) Extent of disclosure index (0–10) Extent of disclosure index (0–10) Extent of shareholder rights index (0–10) Extent of shareholder rights index (0–10) Extent of covporate transparency index (0–10) Paying taxes (rank) DTF score for paying taxes (0–100) Payments (number per year) Time (hours per year) Total tax rate (% of profit)	10 181 40.4 91.36) 68.15 62 60.00 42.2 26 68.33 6 8 7 4 4 8 8 8 7 19 19 19 148 24.7		Quality of judicial processes index (0–18) Resolving insolvency (rank) DTF score for resolving insolvency (0–100) Time (years) Cost (% of estate) Recovery rate (cents on the dollar) Strength of insolvency framework index (0–16) GNI per capita (USS) Population Trading across borders (rank) DTF score for trading across borders (0–100) Time to export Documentary compliance (hours) Border compliance (IOSS) Border compliance (USS) Time to import Documentary compliance (hours) Cost to export Documentary compliance (hours) Border compliance (USS) Time to import Documentary compliance (USS) Border compliance (DSS) Border compliance (DSSS) Border compliance (DSSSS) Border compliance (DSSSSS) Border compliance (DSSSSSS) Border compliance (9.5 60 52.61 2.8 15.0 28.1 12.0 3.830 2,959,134 103 66.89 168 62 64 191 115 48 83 210 85 58.48 374 30.6 5.5

	MONTENEGRO			Europe & Central Asia	i illakiliy it ea	GNI per capita (US\$)	7,240
	Ease of doing business rank (1–190)	51		Overall distance to frontier (DTF) score (0–100)	72.08	Population	622,388
	Starting a business (rank)	58		Getting credit (rank)	7	Trading across borders (rank)	43
	DTF score for starting a business (0–100)	90.07		DTF score for getting credit (0–100)	85.00	DTF score for trading across borders (0–100)	88.75
	Procedures (number) Time (days)	6 10		Strength of legal rights index (0–12) Depth of credit information index (0–8)	12 5	Time to export Documentary compliance (hours)	5
	Cost (% of income per capita)	1.5		Credit bureau coverage (% of adults)	0.0	Border compliance (hours)	8
	Minimum capital (% of income per capita)	0.0		Credit registry coverage (% of adults)	30.8	Cost to export	67
	Dealing with construction permits (rank)	93		Protecting minority investors (rank)	42	Documentary compliance (US\$) Border compliance (US\$)	67 158
	DTF score for dealing with construction permits (0–100)	68.82		DTF score for protecting minority investors (0–100)	63.33	Time to import	150
	Procedures (number)	8		Extent of disclosure index (0–10)	5	Documentary compliance (hours)	10
	Time (days) Cost (% of warehouse value)	152 11.3		Extent of director liability index (0–10) Ease of shareholder suits index (0–10)	8 6	Border compliance (hours) Cost to import	23
	Building quality control index (0–15)	12.0		Extent of shareholder rights index (0–10)	6	Documentary compliance (US\$)	100
				Extent of ownership and control index (0-10)	4	Border compliance (US\$)	306
	Getting electricity (rank) DTF score for getting electricity (0–100)	167 43.50		Extent of corporate transparency index (0–10)	9	Fufavoing continues (van)	41
	Procedures (number)	43.30	V	Paying taxes (rank)	57	Enforcing contracts (rank) DTF score for enforcing contracts (0–100)	66.75
	Time (days)	142		DTF score for paying taxes (0–100)	80.42	Time (days)	545
	Cost (% of income per capita)	440.5		Payments (number per year)	18	Cost (% of claim)	25.7
	Reliability of supply and transparency of tariffs index (0–8)	0		Time (hours per year) Total tax rate (% of profit)	300 22.2	Quality of judicial processes index (0–18)	11.5
	Registering property (rank)	78		Postfiling index (0–100)	85.48	Resolving insolvency (rank)	40
	DTF score for registering property (0–100)	65.82		-		DTF score for resolving insolvency (0–100)	68.37
	Procedures (number)	6				Time (years)	1.4
	Time (days) Cost (% of property value)	69 3.1				Cost (% of estate) Recovery rate (cents on the dollar)	8.0 48.6
	Quality of land administration index (0–30)	17.5				Strength of insolvency framework index (0–16)	13.5
	MOROCCO			Middle East & North Africa		GNI per capita (US\$)	3,040
	Ease of doing business rank (1–190)	68		Overall distance to frontier (DTF) score (0–100)	67.50	Population	34,377,511
J	Starting a business (rank)	40	7	Getting credit (rank)	101	✓ Trading across borders (rank)	63
Ĭ	DTF score for starting a business (0–100)	92.34	ľ	DTF score for getting credit (0–100)	45.00	DTF score for trading across borders (0–100)	81.12
	Procedures (number)	4		Strength of legal rights index (0–12)	2	Time to export	
	Time (days)	9.5 7.9		Depth of credit information index (0–8) Credit bureau coverage (% of adults)	7	Documentary compliance (hours) Border compliance (hours)	26 19
	Cost (% of income per capita) Minimum capital (% of income per capita)	0.0		Credit bureau coverage (% of adults) Credit registry coverage (% of adults)	24.6 0.0	Cost to export	19
				,		Documentary compliance (US\$)	107
	Dealing with construction permits (rank)	18	~		87	Border compliance (US\$)	156
	DTF score for dealing with construction permits (0–100) Procedures (number)	79.77 13		DTF score for protecting minority investors (0–100) Extent of disclosure index (0–10)	53.33 9	Time to import Documentary compliance (hours)	26
	Time (days)	88.5		Extent of disclosure index (0 10) Extent of director liability index (0–10)	2	Border compliance (hours)	106
	Cost (% of warehouse value)	3.5		Ease of shareholder suits index (0–10)	6	Cost to import	
	Building quality control index (0–15)	13.0		Extent of shareholder rights index (0–10) Extent of ownership and control index (0–10)	5 4	Documentary compliance (US\$) Border compliance (US\$)	116 228
	Getting electricity (rank)	57		Extent of corporate transparency index (0–10)	6	Border compliance (03\$)	220
	DTF score for getting electricity (0–100)	79.71				Enforcing contracts (rank)	57
	Procedures (number)	5		Paying taxes (rank)	41	DTF score for enforcing contracts (0–100)	62.34
	Time (days) Cost (% of income per capita)	49 1,770.2		DTF score for paying taxes (0–100) Payments (number per year)	83.51	Time (days) Cost (% of claim)	510 25.2
	Reliability of supply and transparency of tariffs index (0–8)	7		Time (hours per year)	211	Quality of judicial processes index (0–18)	8.5
		0.7		Total tax rate (% of profit)	49.3		424
~	Registering property (rank) DTF score for registering property (0–100)	87 63.94		Postfiling index (0–100)	97.71	Resolving insolvency (rank) DTF score for resolving insolvency (0–100)	131 33.89
	Procedures (number)	6				Time (years)	3.5
	Time (days)	22				Cost (% of estate)	18.0
	Cost (% of property value)	5.9				Recovery rate (cents on the dollar)	28.1
	Quality of land administration index (0–30)	14.0				Strength of insolvency framework index (0–16)	6.0
	MOZAMBIQUE Ease of doing business rank (1–190)	137		Sub-Saharan Africa Overall distance to frontier (DTF) score (0–100)	53.78	GNI per capita (US\$) Population	580 27,977,863
	. ,					•	
×	Starting a business (rank) DTF score for starting a business (0–100)	134 79.86	V	Getting credit (rank) DTF score for getting credit (0–100)	157 25.00	Trading across borders (rank) DTF score for trading across borders (0–100)	106 66.31
	Procedures (number)	10		Strength of legal rights index (0–12)	1	Time to export	00.51
	Time (days)	19		Depth of credit information index (0–8)	4	Documentary compliance (hours)	70
	Cost (% of income per capita) Minimum capital (% of income per capita)	18.0 0.0		Credit bureau coverage (% of adults) Credit registry coverage (% of adults)	0.0 5.3	Border compliance (hours) Cost to export	78
	minimum capital (70 of income per capita)	0.0		create registry coverage (70 or adults)	ر.ر	Documentary compliance (US\$)	220
	Dealing with construction permits (rank)	30		Protecting minority investors (rank)	132	Border compliance (US\$)	602
	DTF score for dealing with construction permits (0–100)	77.85		DTF score for protecting minority investors (0–100) Extent of disclosure index (0–10)	43.33	Time to import	2.4
	Procedures (number) Time (davs)	10 111		Extent of disclosure index (0–10) Extent of director liability index (0–10)	5 4	Documentary compliance (hours) Border compliance (hours)	24 14
	Cost (% of warehouse value)	3.5		Ease of shareholder suits index (0–10)	7	Cost to import	
	Building quality control index (0–15)	11.0		Extent of shareholder rights index (0–10)	6	Documentary compliance (US\$)	171
	Getting electricity (rank)	168		Extent of ownership and control index (0–10) Extent of corporate transparency index (0–10)	3 1	Border compliance (US\$)	354
	DTF score for getting electricity (0–100)	42.65				Enforcing contracts (rank)	185
	Procedures (number)	7		Paying taxes (rank)	112	DTF score for enforcing contracts (0–100)	27.32
	Time (days) Cost (% of income per capita)	91 2,509.0		DTF score for paying taxes (0–100) Payments (number per year)	67.11 37	Time (days) Cost (% of claim)	950 119.0
	Reliability of supply and transparency of tariffs index (0–8)	2,309.0		Time (hours per year)	200	Quality of judicial processes index (0–18)	9.0
				Total tax rate (% of profit)	36.1		
		107		Postfiling index (0–100)	62.49	Resolving insolvency (rank)	49.61
	Registering property (rank)						
	DTF score for registering property (0–100)	58.76				DTF score for resolving insolvency (0–100) Time (years)	
	DTF score for registering property (0–100) Procedures (number) Time (days)	58.76 6 40				Time (years) Cost (% of estate)	1.5 20.5
	DTF score for registering property (0–100) Procedures (number)	58.76 6				Time (years)	1.5

✗ Change making it more difficult to do business

Secretary Control Co	AVANDAD			m making it e	asier to do business	
	MYANMAR Ease of doing business rank (1–190)	170	East Asia & Pacific Overall distance to frontier (DTF) score (0–100)	44.56	GNI per capita (US\$) Population	1,293 53,897,154
Section for recurring beamens (#) 1000 1	✓ Starting a business (rank)	146	✓ Getting credit (rank)	175		159
The days 1 2 2 2 2 2 2 2 2 2			DTF score for getting credit (0–100)			47.40
Decision particularity in particular parti	Time (days)	13	Depth of credit information index (0-8)	0	Documentary compliance (hours)	
Description	Cost (% of income per capita)		Credit bureau coverage (% of adults)		Border compliance (hours)	144
Dealing with construction permits (seek) 179 170	wiiiimum capitai (% of income per capita)		Creuit registry coverage (% of adults)			140
Processing strates 14					Border compliance (US\$)	432
Fire days						48
The content of the	Time (days)	95	Extent of director liability index (0-10)	0	Border compliance (hours)	232
Exercise description 1948 1949						210
Bit Seek for genting electricity (0-100) 2-2.77	31 ,		Extent of ownership and control index (0-10)	3		
Productic fourment 6 Position passes (mail) 119 115 score for explaining tasks (1-10) 12-10 score for explaining procepty (Lank) 12-10 score for explaining pro			Extent of corporate transparency index (0–10)	3	Enforcing contracts (rank)	188
Cost Sed in access per cognits Cost Sed in access per cognits Cost Sed in access per cognits Sed S	Procedures (number)	6			DTF score for enforcing contracts (0–100)	24.53
Belieblory (supply and transparency (per lot state) and transparency (per lot) 43 15 15 15 15 15 15 15 1						
Registring property (anity) 138 Producting proteins (0-100) 4.5 15 15 15 15 15 15 15			Time (hours per year)			3.0
Diff soor for registering property (1-100) 9.32	Domintovina numeratu (soule)	1.42			Paralying incolvenay (yould	164
Processes (sumber) 6 17th (asked) 5 5 5 5 5 5 5 5 5			Postilling index (0–100)	40.10		
Coct (% of property value) Coct (% of property value) 4.0	Procedures (number)	6			Time (years)	5.0
NAMIBIA Sub-sharm Africa S						
Secreting personners (1-190) 108 Overall distance to fromter (DT) score (0-100) 58.82 Population 2,458,830						4.0
Starting a business (rank)						5,210
Diff score for starting a business (0-100) 68.87 Diff score for getting retet (0-10) 5 recept for getting retet (0-12) 5 recept for getting retes (0-12) 7 recept	Ease of doing business rank (1–190)	108	Overall distance to frontier (DTF) score (0–100)	58.82	Population	2,458,830
Procedures (number) 10 Stempth of legal rights in the (0-12) 5 Time to export 1 1 1 1 1 1 1 1 1						
Time (days)						61.47
Minimum capital (% of income per capita)	Time (days)	66	Depth of credit information index (0-8)	7	Documentary compliance (hours)	90
Dealing with construction permits (rank) 67 72 22 22 23 24 24 25 25 25 24 25 25						120
Diff score for dealing with construction permits (0-100) 2.2.22 Time (days) 137 Extent of director ideality index (0-10) 5 Border compliance (hours) 6 Cost (% of warehouse value) 0.5 Exact of director ideality index (0-10) 7 Cost (% of warehouse value) 0.5 Extent of director ideality index (0-10) 7 Cost (% of warehouse value) 0.5 Extent of director ideality index (0-10) 7 Cost (% of warehouse value) 0.5 Extent of director ideality index (0-10) 7 Cost (% of compliance (hours) 1.5 Extent of director ideality index (0-10) 3 Border compliance (hours) 1.5 Cost (% of property (rank) 1.5 Cost (% of property (rank) 1.5 Cost (% of property (hours) 1.5 Cost (% of hours)	willimidili capital (76 of income per capita)	0.0	Credit registry coverage (/o or addits/	0.0		348
Procedures (number) 10						745
Time (days 137						3
Building quality control index (0-15) 6.5 Extent of shareholder rights index (0-10) 5 Boundariary compliance (USS) 63 64 64 64 64 64 64 64	Time (days)		Extent of director liability index (0-10)		Border compliance (hours)	6
Setting electricity (rank) 124 Extent of compensing and control index (0-10) 8 3 Border compliance (USS) 145						63
Dif Store for petting electricity (0-100) 59.36 Paying taxes (rank) 74 75 75 75 75 75 75 75			Extent of ownership and control index (0–10)	3		145
Procedures (number) 6 Paying taxes (rank) 74 97 Time (days) 4600			Extent of corporate transparency index (0–10)	8	Enforcing contracts (rank)	98
Cost (% of income per capita) Assamble	Procedures (number)	6			DTF score for enforcing contracts (0–100)	56.03
Redistring property (rank) 174						
Registering property (nank) 174 Postfiling index (0−100) 78.99 Resolving insolvency (nank) 97 DIF score for resolving insolvency (0−100) 38.35 Procedures (number) 5.2 Cost (% of property value) 13.8 Cost (% of income per capita) 17 Cost (% of income per capita) 17 Cost (% of income per capita) 26.1 Credit bureau coverage (% of adults) 18.8 Cost (% of income per capita) 19.0 Cost (% of of income per capita) 10.0 Cost (% of of income per capita) 13.2 Cost (% of of income per capita) 13.2 Cost (% of of income per capita) 13.2 Cost (% of of oregeting cent (oregeting ce			Time (hours per year)			6.5
DIF score for registering property (0−100) 88.5 Time (clays) 5.2	Podistovina proporty (ropk)	174			Possibiling insolvensy (rank)	07
Procedures (number) S Cost (% of property value) 5.2 Cost (% of property value) 3.3 S Cost (% of property value) 3.5 Cost (% of property			rostilling index (0=100)	70.99		41.96
Cost (% of property value) 13.8 Quality of land administration index (0=30) 8.5	Procedures (number)	8			Time (years)	2.5
Quality of land administration index (0–30) 8.5 Strength of insolvency framework index (0–16) 7.5						
Starting a business (rank) 109 Getting credit (rank) 139 Forecer (rank) 130						7.5
Starting a business (rank) 109 Getting credit (rank) 139						730
DTF score for statring a business (0−100) 83.77 Procedures (number) 7 Strength of legal rights index (0−12) 6 Time to export			• • • • • • • • • • • • • • • • • • • •		•	
Procedures (number) 7 Strength of legal rights index (0−12) 6 Time to export Time (days) 17 Depth of credit information index (0−8) 0 Documentary compliance (hours) 19 Cost (% of income per capita) 26.1 Credit breau coverage (% of adults) 1.8 Border compliance (hours) 56 Minimum capital (% of income per capita) 0.0 Credit registry coverage (% of adults) 0.0 Cost to export Documentary compliance (US\$) 28 b DIF score for dealing with construction permits (rank) 123 Protecting minority investors (rank) 63 Border compliance (US\$) 28 DIF score for dealing with construction permits (rank) 123 Protecting minority investors (rank) 63 Border compliance (US\$) 28 DIF score for dealing with construction permits (rank) 10 Extent of disclosure index (0−10) 6 Documentary compliance (US\$) 28 DIF score for dealing with construction permits (rank) 13.2 Ease of shareholder suits index (0−10) 6 Documentary compliance (Hours) 48 Time (days) 13.2 Ease of shareholder suits index (0−10) 8 Doc						79.75
Cost (% of income per capita) Minimum capital (% of income per capita) Decimentary compliance (hours) Decimentary compliance (hours) Decimentary compliance (US\$) Separation of dealing with construction permits (rank) DTF score for dealing with construction permits (0—100) 64.18 DTF score for dealing with construction permits (0—100) 64.18 DTF score for dealing with construction permits (0—100) 64.18 DTF score for dealing with construction permits (0—100) 64.18 DTF score for dealing with construction permits (0—100) 64.18 DTF score for dealing with construction permits (0—100) 64.18 DTF score for dealing with construction permits (0—100) 64.18 DTF score for dealing with construction permits (0—100) 64.18 DTF score for dealing with construction permits (0—100) 64.18 DTF score for dealing with construction permits (0—100) 65.33 Time to import Border compliance (hours) 48 Documentary compliance (hours) 58 Borter compliance (hours) 60 Cost (% of various (hours) 50 Extent of disclosur index (0—10) 50 Extent of disclosur index (0—10) 50 Extent of disclosur index						19.15
Minimum capital (% of income per capita) Dealing with construction permits (rank) DTF score for dealing with construction permits (0–100) Procedures (number) Time (days) Postering electricity (rank) DTF score for getting electricity (0–100) Procedures (number) Time (days) Procedures (number) Time (hours per year) Total tax rate (% of profit) Postfiling index (0–100) Time (hours per year) Total tax rate (% of profit) Total tax rate (% of profit) Time (days) Time (days) Time (days) DTF score for registering property (nank) Procedures (number) Time (days) Time (days) Time (days) Time (hours per year) Total tax rate (% of profit) Time (days) Tim						19
Documentary compliance (US\$) 85 Eact of discourse index (0-10) 9 Cost (index						50
DTF score for dealing with construction permits (0–100) 64.18 Procedures (number) 10 Extent of disclosure index (0–10) 6 Cost (% of warehouse value) 13.2 Building quality control index (0–15) 9.0 Extent of director liability index (0–10) 9 Extent of shareholder rights index (0–10) 8 Documentary compliance (hours) 61 Cost (% of warehouse value) 13.2 Ease of shareholder rights index (0–10) 8 Extent of shareholder rights index (0–10) 6 Extent of ownership and control index (0–10) 6 Extent of ownership and control index (0–10) 6 Extent of ownership and control index (0–10) 5 Procedures (number) 5 Time (days) 70 Cost (% of income per capita) 1,042.1 Reliability of supply and transparency of tariffs index (0–8) 0 Time (hours per year) 334 DTF score for registering property (rank) 72 DTF score for registering property (rank) 72 DTF score for registering property (rank) 73 Time (days) 74 DTF score for registering property (rank) 75 DTF score for registering property (0–100) 67.00 Registering property (nank) 75 Time (days) 75 Cost (% of property value) 4.8 DTF score for postetting minority investors (0–100) 79 Cost (% of property value) 78 DX Time to import 7 DX Documentary compliance (hours) 48 Dx Documentary compliance (hours) 48 Dx Cost to import 7 Dx Cost (nank) 19 Dx Cost (nank) 152 Dx Dx Cost (nank) 1					Documentary compliance (US\$)	85
Procedures (number) Ine (days) Registering property (rank) Registering property (rank) Registering property (rank) DIF score for registering property (rank) Procedures (number) Registering property (rank) DIF score for registering property (rank) DIF score for registering property (rank) DIF score for registering property (number) Registering days) Cost (% of property value) Procedures (number) Registering property value) Procedures (number) Reference of warehouse value) Recovery value) Reserved of director liabcility index (0–10) Extent of director liabcility index (0–10) Extent of director liabcility index (0–10) Extent of shareholder rights index (0–10) Extent of ownership and control index (0–10) Extent of corporate transparency index (0–10) Extent of ownership and control index (0–10) Extent of ownersh						288
Cost (% of warehouse value) Building quality control index (0–15) 9.0 Extent of shareholder rights index (0–10) By Extent of ownership and control index (0–10) Extent of coverage transparency index (0–10) 5.7.80 Procedures (number) Cost (% of income per capita) Reliability of supply and transparency of tariffs index (0–8) Time (days) Registering property (rank) DTF score for registering property (rank) DTF score for registering property (rank) DTF score for paying taxes (0–100) Registering property (rank) DTF score for paying taxes (0–100) Registering property (rank) DTF score for paying taxes (0–100) Registering property (rank) DTF score for paying taxes (0–100) Registering property (rank) DTF score for paying taxes (0–100) Registering property (rank) DTF score for paying taxes (0–100) Registering property (rank) DTF score for paying taxes (0–100) Registering property (rank) DTF score for registering property (rank) Postfilling index (0–10) Sauge Tender compliance (US\$) Extent of shareholder rights index (0–10) Extent of ownership and control index (0–10) Extent of ownership and control index (0–10) Source transparency index (0–10) S Extent of ownership and control index (0–10) S Extent of ownership and	Procedures (number)	10	Extent of disclosure index (0-10)	6	Documentary compliance (hours)	48
Building quality control index (0–15) Getting electricity (rank) DTF score for getting electricity (0–100) Procedures (number) Time (days) Reliability of supply and transparency of tariffs index (0–8) DTF score for registering property (rank) DTF score for registering property (rank) DTF score for registering property (rank) DTF score for registering property (0–100) Registering property (mink) Porcedures (number) Registering property (rank) DTF score for registering property (0–100) STREED Registering property (rank) Procedures (number) ARE (100						61
Extent of corporate transparency index (0-10) 5 5 5			Extent of shareholder rights index (0-10)	8	Documentary compliance (US\$)	80
DTF score for getting electricity (0-100) 57.80 Procedures (number) 5 Time (days) 70 Cost (% of income per capita) 1,042.1 Reliability of supply and transparency of tariffs index (0-8) 0 Time (hours per year) 334 DTF score for registering property (rank) 72 DTF score for paying taxes (0-100) 58.05 Time (days) 339 Quality of judicial processes index (0-18) 5.5 Registering property (rank) 72 DTF score for registering property (0-100) 67.00 Procedures (number) 3 Time (days) 5 Time (days) 67.00 Procedures (number) 4.8 Time (days) 67.00 Cost (% of property value) 4.8 Time (days) 67.00 Cost (% of property value) 4.8 Time (days) 67.00 Cost (% of property value) 4.8 Time (days) 7.8 Tim	Getting electricity (rank)	131			Border compliance (US\$)	190
Time (days) 70 DTF score for paying taxes (0–100) 58.05 Time (days) 910 Cost (% of income per capita) 1,042.1 Payments (number per year) 34 Cost (% of claim) 26.8 Reliability of supply and transparency of tariffs index (0–8) 0 Time (hours per year) 339 Quality of judicial processes index (0–18) 5.5 Total tax rate (% of profit) 29.5 Postfiling index (0–100) 33.48 Resolving insolvency (rank) 89 DTF score for registering property (0–100) 67.00 DTF score for registering property (0–100) 33 Time (days) 5.5 Time (days) 6.5 Tim	DTF score for getting electricity (0–100)	57.80				152
Cost (% of income per capita) Reliability of supply and transparency of tariffs index (0–8) Registering property (rank) Postfiling index (0–100) Time (days) Cost (% of property value) Payments (number per year) Time (number per year) Total tax rate (% of profit) Postfiling index (0–100) Total tax rate (% of profit) Postfiling index (0–100) Total tax rate (% of profit) Postfiling index (0–100) Total tax rate (% of profit) Postfiling index (0–100) Time (plays) Time (plays) Total tax rate (% of profit) Postfiling index (0–100) Time (plays) Total tax rate (% of profit) Time (plays) Time (plays) Total tax rate (% of profit) Total tax rate (% of						45.26 910
Reliability of supply and transparency of tariffs index (0–8) 0 Time (hours per year) 339 Quality of judicial processes index (0–18) 5.5 Registering property (rank) 72 Postfiling index (0–100) 33.48 Resolving insolvency (rank) 89 DTF score for registering property (0–100) 67.00 Time (days) 5 Time (days) 5 Cost (% of property value) 4.8				34	Cost (% of claim)	26.8
Registering property (rank)72Postfilling index (0-100)33.48Resolving insolvency (rank)89DTF score for registering property (0-100)67.00DTF score for resolving insolvency (0-100)44.64Procedures (number)3Time (years)2.0Time (days)5Cost (% of estate)9.0Cost (% of property value)4.8Recovery rate (cents on the dollar)42.3			Time (hours per year)	339		5.5
DTF score for registering property (0–100) 67.00 DTF score for resolving insolvency (0–100) 44.64 Procedures (number) 3 Time (years) 2.0 Time (days) 5 Cost (% of estate) 9.0 Cost (% of property value) 4.8 Recovery rate (cents on the dollar) 42.3	Registering property (rank)	72			Resolving insolvency (rank)	89
Time (days) 5 Cost (% of estate) 9.0 Cost (% of property value) 4.8 Recovery rate (cents on the dollar) 42.3	DTF score for registering property (0–100)	67.00			DTF score for resolving insolvency (0–100)	44.64
Cost (% of property value) 4.8 Recovery rate (cents on the dollar) 42.3						2.0 9.0
Quality or land administration index (0–30) 5.5 Strength of insolvency framework index (0–16) 7.0	Cost (% of property value)	4.8			Recovery rate (cents on the dollar)	42.3
	Quality of land administration index (0–30)	5.5			Strength of insolvency framework index (0–16)	7.0

NETHERLANDS		OECD high income		GNI per capita (US\$)	48,940
Ease of doing business rank (1–190)	28	Overall distance to frontier (DTF) score (0–100)	76.38	Population	16,936,520
Starting a business (rank)	22	Getting credit (rank)	82	Trading across borders (rank)	1
DTF score for starting a business (0–100) Procedures (number)	94.15 4	DTF score for getting credit (0–100) Strength of legal rights index (0–12)	50.00	DTF score for trading across borders (0–100) Time to export	100.00
Time (days)	4	Depth of credit information index (0–8)	7	Documentary compliance (hours)	1
Cost (% of income per capita)	4.5	Credit bureau coverage (% of adults)	75.7	Border compliance (hours)	0
Minimum capital (% of income per capita)	0.0	Credit registry coverage (% of adults)	0.0	Cost to export Documentary compliance (US\$)	0
Dealing with construction permits (rank)	87	Protecting minority investors (rank)	70	Border compliance (US\$)	0
DTF score for dealing with construction permits (0–100)	69.33	DTF score for protecting minority investors (0–100)	56.67	Time to import	
Procedures (number) Time (days)	13 161	Extent of disclosure index (0–10) Extent of director liability index (0–10)	4 4	Documentary compliance (hours) Border compliance (hours)	1 0
Cost (% of warehouse value)	3.7	Ease of shareholder suits index (0–10)	6	Cost to import	Ü
Building quality control index (0—15)	10.0	Extent of shareholder rights index (0–10)	7	Documentary compliance (US\$)	0
Getting electricity (rank)	45	Extent of ownership and control index (0–10) Extent of corporate transparency index (0–10)	6 7	Border compliance (US\$)	0
DTF score for getting electricity (0–100)	81.57			Enforcing contracts (rank)	71
Procedures (number) Time (days)	5 110	✓ Paying taxes (rank) DTF score for paying taxes (0–100)	20 88.07	DTF score for enforcing contracts (0–100) Time (days)	59.94 514
Cost (% of income per capita)	29.9	Payments (number per year)	9	Cost (% of claim)	23.9
Reliability of supply and transparency of tariffs index (0-8)	8	Time (hours per year)	119	Quality of judicial processes index (0–18)	7.0
Registering property (rank)	29	Total tax rate (% of profit) Postfiling index (0–100)	40.4 93.40	Resolving insolvency (rank)	11
DTF score for registering property (0–100)	80.04	rostilling index (0=100)	93.40	DTF score for resolving insolvency (0–100)	84.00
Procedures (number)	5			Time (years)	1.1
Time (days)	2.5			Cost (% of estate)	3.5
Cost (% of property value) Quality of land administration index (0–30)	6.1 28.5			Recovery rate (cents on the dollar) Strength of insolvency framework index (0–16)	89.3 11.5
NEW ZEALAND	20.5	OECD high income		GNI per capita (US\$)	40,080
Ease of doing business rank (1–190)	1	Overall distance to frontier (DTF) score (0–100)	87.01	Population	4,595,700
Starting a business (rank)	1	Getting credit (rank)	1	Trading across borders (rank)	55
DTF score for starting a business (0–100)	99.96	DTF score for getting credit (0–100)	100.00	DTF score for trading across borders (0–100)	84.55
Procedures (number)	1	Strength of legal rights index (0–12)	12	Time to export	
Time (days)	0.5	Depth of credit information index (0–8)	100.0	Documentary compliance (hours)	3
Cost (% of income per capita) Minimum capital (% of income per capita)	0.3	Credit bureau coverage (% of adults) Credit registry coverage (% of adults)	100.0 0.0	Border compliance (hours) Cost to export	38
				Documentary compliance (US\$)	67
Dealing with construction permits (rank)	1	Protecting minority investors (rank)	1	Border compliance (US\$)	337
DTF score for dealing with construction permits (0–100) Procedures (number)	87.40 10	DTF score for protecting minority investors (0–100) Extent of disclosure index (0–10)	83.33 10	Time to import Documentary compliance (hours)	1
Time (days)	93	Extent of director liability index (0-10)	9	Border compliance (hours)	25
Cost (% of warehouse value)	2.2	Ease of shareholder suits index (0–10)	9	Cost to import	00
Building quality control index (0–15)	15.0	Extent of shareholder rights index (0–10) Extent of ownership and control index (0–10)	8 7	Documentary compliance (US\$) Border compliance (US\$)	80 367
Getting electricity (rank)	34	Extent of corporate transparency index (0–10)	7		
DTF score for getting electricity (0–100) Procedures (number)	83.96 5	✓ Paving taxes (rank)	11	Enforcing contracts (rank) DTF score for enforcing contracts (0–100)	74.25
Time (days)	58	✓ Paying taxes (rank) DTF score for paying taxes (0–100)	90.71	Time (days)	216
Cost (% of income per capita)	76.0	Payments (number per year)	7	Cost (% of claim)	27.2
Reliability of supply and transparency of tariffs index (0–8)	7	Time (hours per year)	152	Quality of judicial processes index (0–18)	11.0
Registering property (rank)	1	Total tax rate (% of profit) Postfiling index (0–100)	34.3 96.90	Resolving insolvency (rank)	34
DTF score for registering property (0–100)	94.46	rossiming macrito rooy	30.30	DTF score for resolving insolvency (0–100)	71.43
Procedures (number)	2			Time (years)	1.3
Time (days) Cost (% of property value)	0.1			Cost (% of estate) Recovery rate (cents on the dollar)	3.5 83.4
Quality of land administration index (0–30)	26.0			Strength of insolvency framework index (0–16)	8.5
NICARAGUA		Latin America & Caribbean		GNI per capita (US\$)	1,940
Ease of doing business rank (1–190)	127	Overall distance to frontier (DTF) score (0–100)	55.75	Population	6,082,032
Starting a business (rank)	128	Getting credit (rank)	101	X Trading across borders (rank)	73
DTF score for starting a business (0–100)	81.00	DTF score for getting credit (0–100)	45.00	DTF score for trading across borders (0–100)	78.99
Procedures (number) Time (days)	6 13	Strength of legal rights index (0–12) Depth of credit information index (0–8)	1 8	Time to export Documentary compliance (hours)	48
Cost (% of income per capita)	68.0	Credit bureau coverage (% of adults)	53.9	Border compliance (hours)	60
Minimum capital (% of income per capita)	0.0	Credit registry coverage (% of adults)	17.9	Cost to export	
Dealing with construction permits (rank)	168	Protecting minority investors (rank)	145	Documentary compliance (US\$) Border compliance (US\$)	47 150
DTF score for dealing with construction permits (0–100)	52.97	DTF score for protecting minority investors (0–100)	40.00	Time to import	1 30
Procedures (number)	16	Extent of disclosure index (0-10)	1	Documentary compliance (hours)	16
Time (days) Cost (% of warehouse value)	207 3.1	Extent of director liability index (0–10) Ease of shareholder suits index (0–10)	5 6	Border compliance (hours) Cost to import	72
Building quality control index (0–15)	3.5	Extent of shareholder rights index (0–10)	6	Documentary compliance (US\$)	86
		Extent of ownership and control index (0-10)	2	Border compliance (US\$)	400
Getting electricity (rank) DTF score for getting electricity (0–100)	99 68.19	Extent of corporate transparency index (0–10)	4	Enforcing contracts (rank)	83
Procedures (number)	6	Paying taxes (rank)	176	DTF score for enforcing contracts (0–100)	58.58
Time (days)	55	DTF score for paying taxes (0–100)	43.29	Time (days)	490
Cost (% of income per capita) Reliability of supply and transparency of tariffs index (0–8)	904.2 4	Payments (number per year) Time (hours per year)	42 201	Cost (% of claim) Quality of judicial processes index (0–18)	26.8 6.5
nenability of supply and datispatericy of tariffs index (0–8)	4	Total tax rate (% of profit)	60.8	Quanty of Judicial processes fildex (0–16)	0.5
Registering property (rank)	146	Postfiling index (0–100)	13.62	Resolving insolvency (rank)	103
DTF score for registering property (0–100)	48.86 9			DTF score for resolving insolvency (0–100) Time (years)	40.66
	9				
Procedures (number) Time (days)	56			Cost (% of estate)	14.5
	56 5.0 6.5			Cost (% of estate) Recovery rate (cents on the dollar) Strength of insolvency framework index (0–16)	14.5 34.9 7.0

✗ Change making it more difficult to do business

NIGER Ease of doing business rank (1–190)	150	Sub-Saharan Africa Overall distance to frontier (DTF) score (0–100)	49.57	GNI per capita (US\$) Population	390 19,899,120
				·	132
✓ Starting a business (rank) DTF score for starting a business (0–100)	86.16	✓ Getting credit (rank) DTF score for getting credit (0−100)	30.00	✓ Trading across borders (rank) DTF score for trading across borders (0−100)	60.48
Procedures (number)	4	Strength of legal rights index (0–12)	6	Time to export	55.15
Time (days)	10	Depth of credit information index (0-8)	0	Documentary compliance (hours)	51
Cost (% of income per capita)	32.4	Credit bureau coverage (% of adults)	0.0	Border compliance (hours)	48
Minimum capital (% of income per capita)	48.0	Credit registry coverage (% of adults)	0.3	Cost to export Documentary compliance (US\$)	39
Dealing with construction permits (rank)	179	✓ Protecting minority investors (rank)	145	Border compliance (US\$)	543
DTF score for dealing with construction permits (0–100)	46.40	DTF score for protecting minority investors (0–100)	40.00	Time to import	545
Procedures (number)	15	Extent of disclosure index (0-10)	7	Documentary compliance (hours)	156
Time (days)	112	Extent of director liability index (0–10)	1	Border compliance (hours)	78
Cost (% of warehouse value)	16.6	Ease of shareholder suits index (0–10)	5	Cost to import	457
Building quality control index (0–15)	5.0	Extent of shareholder rights index (0–10) Extent of ownership and control index (0–10)	5 4	Documentary compliance (US\$) Border compliance (US\$)	457 462
Getting electricity (rank)	166	Extent of corporate transparency index (0–10)	2	border compilance (054)	402
DTF score for getting electricity (0–100)	43.54			✓ Enforcing contracts (rank)	150
Procedures (number)	4	Paying taxes (rank)	165	DTF score for enforcing contracts (0–100)	45.55
Time (days)	115	DTF score for paying taxes (0–100)	50.19	Time (days)	545
Cost (% of income per capita)	5,426.8	Payments (number per year)	41	Cost (% of claim)	52.6
Reliability of supply and transparency of tariffs index (0–8)	0	Time (hours per year) Total tax rate (% of profit)	270 48.2	Quality of judicial processes index (0–18)	5.5
Registering property (rank)	125	Postfiling index (0–100)	30.16	✓ Resolving insolvency (rank)	105
DTF score for registering property (0–100)	52.98	rostilling mack (o roo)	50.10	DTF score for resolving insolvency (0–100)	40.36
Procedures (number)	4			Time (years)	5.0
Time (days)	35			Cost (% of estate)	18.0
Cost (% of property value)	9.0			Recovery rate (cents on the dollar)	22.7
Quality of land administration index (0–30)	4.0			Strength of insolvency framework index (0-16)	9.0
NIGERIA		Sub-Saharan Africa		GNI per capita (US\$)	2,820
Ease of doing business rank (1–190)	169	Overall distance to frontier (DTF) score (0–100)	44.63	Population	182,201,962
Starting a husiness (rank)	138	Gotting gradit (rank)	44	Trading across borders (rank)	181
✓ Starting a business (rank) DTF score for starting a business (0–100)	78.62	✓ Getting credit (rank) DTF score for getting credit (0–100)	65.00	Trading across borders (rank) DTF score for trading across borders (0–100)	19.93
Procedures (number)	8.7	Strength of legal rights index (0–12)	7	Time to export	15.55
Time (days)	25.2	Depth of credit information index (0–8)	6	Documentary compliance (hours)	131.4
Cost (% of income per capita)	31.0	Credit bureau coverage (% of adults)	7.7	Border compliance (hours)	135.4
Minimum capital (% of income per capita)	0.0	Credit registry coverage (% of adults)	0.1	Cost to export	
				Documentary compliance (US\$)	250
Dealing with construction permits (rank)	174	Protecting minority investors (rank)	32	Border compliance (US\$)	785.7
DTF score for dealing with construction permits (0–100)	49.63	DTF score for protecting minority investors (0–100)	65.00 7	Time to import	172.7
Procedures (number) Time (days)	16.1 106.3	Extent of disclosure index (0–10) Extent of director liability index (0–10)	7	Documentary compliance (hours) Border compliance (hours)	283.7
Cost (% of warehouse value)	23.6	Ease of shareholder suits index (0–10)	7	Cost to import	203.7
Building quality control index (0–15)	6.8	Extent of shareholder rights index (0–10)	6	Documentary compliance (US\$)	564.3
		Extent of ownership and control index (0-10)	5	Border compliance (US\$)	1,076.8
Getting electricity (rank)	180	Extent of corporate transparency index (0-10)	7		
DTF score for getting electricity (0–100)	29.43	D : (1)	400	Enforcing contracts (rank)	139
Procedures (number)	9 195.2	Paying taxes (rank) DTF score for paying taxes (0–100)	182 28.09	DTF score for enforcing contracts (0–100)	48.59 509.8
Time (days) Cost (% of income per capita)	422.8	Payments (number per year)	59	Time (days) Cost (% of claim)	57.7
Reliability of supply and transparency of tariffs index (0–8)	0	Time (hours per year)	907.9	Quality of judicial processes index (0–18)	7.7
, , , , , , , , , , , , , , , , , , ,		Total tax rate (% of profit)	34.3	(, , , , , , , , , , , , , , , , , , ,	
Registering property (rank)	182	Postfiling index (0–100)	17.19	Resolving insolvency (rank)	140
DTF score for registering property (0–100)	31.44			DTF score for resolving insolvency (0–100)	30.60
Procedures (number)	12.1			Time (years)	2.0
Time (days)	69.6			Cost (% of estate)	22.0
Cost (% of property value) Quality of land administration index (0–30)	10.5 6.3			Recovery rate (cents on the dollar) Strength of insolvency framework index (0–16)	27.8 5.0
·	0.5				
NORWAY Ease of doing business rank (1–190)	6	OECD high income Overall distance to frontier (DTF) score (0–100)	82.82	GNI per capita (US\$) Population	93,820 5,195,921
-	0	Overall distance to frontier (DTF) score (0–100)	02.02	ropulation	3,133,321
Starting a business (rank)	21	Getting credit (rank)	75	Trading across borders (rank)	22
DTF score for starting a business (0–100)	94.30	DTF score for getting credit (0–100)	55.00	DTF score for trading across borders (0–100)	96.97
Procedures (number)	4	Strength of legal rights index (0–12)	5	Time to export	2
Time (days) Cost (% of income per capita)	4 0.9	Depth of credit information index (0–8) Credit bureau coverage (% of adults)	6 100.0	Documentary compliance (hours) Border compliance (hours)	2 2
Minimum capital (% of income per capita)	4.7	Credit registry coverage (% of adults)	0.0	Cost to export	2
minimum capital (70 of income per capita)		create registry coverage (70 or addits)	0.0	Documentary compliance (US\$)	0
Dealing with construction permits (rank)	43	Protecting minority investors (rank)	9	Border compliance (US\$)	125
DTF score for dealing with construction permits (0–100)	75.52	DTF score for protecting minority investors (0–100)	75.00	Time to import	
Procedures (number)		Entered of displacements down (O. 10)	7	Documentary compliance (hours)	2
	11	Extent of disclosure index (0–10)		B I P 7 3	2
Time (days)	110.5	Extent of director liability index (0-10)	5	Border compliance (hours)	2
Time (days) Cost (% of warehouse value)	110.5 0.6	Extent of director liability index (0–10) Ease of shareholder suits index (0–10)	5 8	Cost to import	
Time (days)	110.5	Extent of director liability index (0–10) Ease of shareholder suits index (0–10) Extent of shareholder rights index (0–10)	5	Cost to import Documentary compliance (US\$)	0
Time (days) Cost (% of warehouse value)	110.5 0.6	Extent of director liability index (0–10) Ease of shareholder suits index (0–10)	5 8 8	Cost to import	
Time (days) Cost (% of warehouse value) Building quality control index (0—15)	110.5 0.6 8.0	Extent of director liability index (0–10) Ease of shareholder suits index (0–10) Extent of shareholder rights index (0–10) Extent of ownership and control index (0–10)	5 8 8	Cost to import Documentary compliance (US\$)	0
Time (days) Cost (% of warehouse value) Building quality control index (0–15) Getting electricity (rank) DTF score for getting electricity (0–100) Procedures (number)	110.5 0.6 8.0 12 90.58 4	Extent of director liability index (0–10) Ease of shareholder suits index (0–10) Extent of shareholder rights index (0–10) Extent of ownership and control index (0–10) Extent of corporate transparency index (0–10) Paying taxes (rank)	5 8 8 8 9	Cost to import Documentary compliance (US\$) Border compliance (US\$) Enforcing contracts (rank) DTF score for enforcing contracts (0–100)	0 125 4 78.99
Time (days) Cost (% of warehouse value) Building quality control index (0–15) Getting electricity (rank) DTF score for getting electricity (0–100) Procedures (number) Time (days)	110.5 0.6 8.0 12 90.58 4 66	Extent of director liability index (0–10) Ease of shareholder suits index (0–10) Extent of shareholder rights index (0–10) Extent of ownership and control index (0–10) Extent of corporate transparency index (0–10) Paying taxes (rank) DTF score for paying taxes (0–100)	5 8 8 8 9 26 85.53	Cost to import Documentary compliance (US\$) Border compliance (US\$) Enforcing contracts (rank) DTF score for enforcing contracts (0–100) Time (days)	0 125 4 78.99 280
Time (days) Cost (% of warehouse value) Building quality control index (0–15) Getting electricity (rank) DTF score for getting electricity (0–100) Procedures (number) Time (days) Cost (% of income per capita)	110.5 0.6 8.0 12 90.58 4 66 11.3	Extent of director liability index (0–10) Ease of shareholder suits index (0–10) Extent of shareholder rights index (0–10) Extent of ownership and control index (0–10) Extent of corporate transparency index (0–10) Paying taxes (rank) DTF score for paying taxes (0–100) Payments (number per year)	5 8 8 8 9 26 85.53 4	Cost to import Documentary compliance (US\$) Border compliance (US\$) Enforcing contracts (rank) DTF score for enforcing contracts (0–100) Time (days) Cost (% of claim)	0 125 4 78.99 280 9.9
Time (days) Cost (% of warehouse value) Building quality control index (0–15) Getting electricity (rank) DTF score for getting electricity (0–100) Procedures (number) Time (days)	110.5 0.6 8.0 12 90.58 4 66	Extent of director liability index (0–10) Ease of shareholder suits index (0–10) Extent of shareholder rights index (0–10) Extent of ownership and control index (0–10) Extent of corporate transparency index (0–10) Paying taxes (rank) DTF score for paying taxes (0–100) Payments (number per year) Time (hours per year)	5 8 8 8 9 26 85.53 4 83	Cost to import Documentary compliance (US\$) Border compliance (US\$) Enforcing contracts (rank) DTF score for enforcing contracts (0–100) Time (days)	0 125 4 78.99 280
Time (days) Cost (% of warehouse value) Building quality control index (0–15) Getting electricity (rank) DTF score for getting electricity (0–100) Procedures (number) Time (days) Cost (% of income per capita) Reliability of supply and transparency of tariffs index (0–8)	110.5 0.6 8.0 12 90.58 4 66 11.3 8	Extent of director liability index (0–10) Ease of shareholder suits index (0–10) Extent of shareholder rights index (0–10) Extent of ownership and control index (0–10) Extent of corporate transparency index (0–10) Paying taxes (rank) DTF score for paying taxes (0–100) Payments (number per year) Time (hours per year) Total tax rate (% of profit)	5 8 8 8 9 26 85.53 4 83 39.5	Cost to import Documentary compliance (US\$) Border compliance (US\$) Fiforcing contracts (rank) DTF score for enforcing contracts (0–100) Time (days) Cost (% of claim) Quality of judicial processes index (0–18)	0 125 4 78.99 280 9.9 11.0
Time (days) Cost (% of warehouse value) Building quality control index (0–15) Getting electricity (rank) DTF score for getting electricity (0–100) Procedures (number) Time (days) Cost (% of income per capita) Reliability of supply and transparency of tariffs index (0–8) Registering property (rank)	110.5 0.6 8.0 12 90.58 4 66 11.3 8	Extent of director liability index (0–10) Ease of shareholder suits index (0–10) Extent of shareholder rights index (0–10) Extent of ownership and control index (0–10) Extent of corporate transparency index (0–10) Paying taxes (rank) DTF score for paying taxes (0–100) Payments (number per year) Time (hours per year)	5 8 8 8 9 26 85.53 4 83	Cost to import Documentary compliance (US\$) Border compliance (US\$) Enforcing contracts (rank) DTF score for enforcing contracts (0–100) Time (days) Cost (% of claim) Quality of judicial processes index (0–18) Resolving insolvency (rank)	0 125 4 78.99 280 9.9 11.0
Time (days) Cost (% of warehouse value) Building quality control index (0–15) Getting electricity (rank) DTF score for getting electricity (0–100) Procedures (number) Time (days) Cost (% of income per capita) Reliability of supply and transparency of tariffs index (0–8)	110.5 0.6 8.0 12 90.58 4 66 11.3 8	Extent of director liability index (0–10) Ease of shareholder suits index (0–10) Extent of shareholder rights index (0–10) Extent of ownership and control index (0–10) Extent of corporate transparency index (0–10) Paying taxes (rank) DTF score for paying taxes (0–100) Payments (number per year) Time (hours per year) Total tax rate (% of profit)	5 8 8 8 9 26 85.53 4 83 39.5	Cost to import Documentary compliance (US\$) Border compliance (US\$) Fiforcing contracts (rank) DTF score for enforcing contracts (0–100) Time (days) Cost (% of claim) Quality of judicial processes index (0–18)	0 125 4 78.99 280 9.9 11.0
Time (days) Cost (% of warehouse value) Building quality control index (0–15) Getting electricity (rank) DTF score for getting electricity (0–100) Procedures (number) Time (days) Cost (% of income per capita) Reliability of supply and transparency of tariffs index (0–8) Registering property (rank) DTF score for registering property (0–100) Procedures (number) Time (days)	110.5 0.6 8.0 12 90.58 4 66 11.3 8 14 87.26	Extent of director liability index (0–10) Ease of shareholder suits index (0–10) Extent of shareholder rights index (0–10) Extent of ownership and control index (0–10) Extent of corporate transparency index (0–10) Paying taxes (rank) DTF score for paying taxes (0–100) Payments (number per year) Time (hours per year) Total tax rate (% of profit)	5 8 8 8 9 26 85.53 4 83 39.5	Cost to import Documentary compliance (US\$) Border compliance (US\$) Enforcing contracts (rank) DTF score for enforcing contracts (0–100) Time (days) Cost (% of claim) Quality of judicial processes index (0–18) Resolving insolvency (rank) DTF score for resolving insolvency (0–100) Time (years) Cost (% of estate)	0 125 4 78.99 280 9.9 11.0 6 89.06 0.9
Time (days) Cost (% of warehouse value) Building quality control index (0–15) Getting electricity (rank) DTF score for getting electricity (0–100) Procedures (number) Time (days) Cost (% of income per capita) Reliability of supply and transparency of tariffs index (0–8) Registering property (rank) DTF score for registering property (0–100) Procedures (number)	110.5 0.6 8.0 12 90.58 4 66 11.3 8	Extent of director liability index (0–10) Ease of shareholder suits index (0–10) Extent of shareholder rights index (0–10) Extent of ownership and control index (0–10) Extent of corporate transparency index (0–10) Paying taxes (rank) DTF score for paying taxes (0–100) Payments (number per year) Time (hours per year) Total tax rate (% of profit)	5 8 8 8 9 26 85.53 4 83 39.5	Cost to import Documentary compliance (US\$) Border compliance (US\$) Enforcing contracts (rank) DTF score for enforcing contracts (0–100) Time (days) Cost (% of claim) Quality of judicial processes index (0–18) Resolving insolvency (rank) DTF score for resolving insolvency (0–100) Time (years)	0 125 4 78.99 280 9.9 11.0 6 89.06 0.9

OMAN		Middle East & North Africa	Reform making it eas	sier to do business	icult to do business 16,920
Ease of doing business rank (1–190)	66	Overall distance to frontier (DTF) score (0–100)	67.73	Population	4,490,541
Starting a business (rank)	32	Getting credit (rank)		Trading across borders (rank)	67 80.17
DTF score for starting a business (0–100) Procedures (number)	92.85 4.5	DTF score for getting credit (0–100) Strength of legal rights index (0–12)	35.00 1	DTF score for trading across borders (0–100) Time to export	80.17
Time (days) Cost (% of income per capita)	6.5 4.0	Depth of credit information index (0–8) Credit bureau coverage (% of adults)	6 0.0	Documentary compliance (hours) Border compliance (hours)	22 52
Minimum capital (% of income per capita)	0.0	Credit bureau coverage (% of adults) Credit registry coverage (% of adults)	22.7	Cost to export	
Dealing with construction permits (rank)	52	Protecting minority investors (rank)	118	Documentary compliance (US\$) Border compliance (US\$)	107 223
DTF score for dealing with construction permits (0–100)	74.64	DTF score for protecting minority investors (0–100)	46.67	Time to import	
Procedures (number) Time (days)	12 157	Extent of disclosure index (0–10) Extent of director liability index (0–10)	8 5	Documentary compliance (hours) Border compliance (hours)	23 70
Cost (% of warehouse value)	1.1	Ease of shareholder suits index (0–10)	3	Cost to import	
Building quality control index (0–15)	10.5	Extent of shareholder rights index (0–10) Extent of ownership and control index (0–10)	4 4	Documentary compliance (US\$) Border compliance (US\$)	20 354
Getting electricity (rank)	69	Extent of corporate transparency index (0–10)	4		
DTF score for getting electricity (0–100) Procedures (number)	76.22 6	Paying taxes (rank)	12	Enforcing contracts (rank) DTF score for enforcing contracts (0–100)	60 61.55
Time (days)	62	DTF score for paying taxes (0–100)	90.60	Time (days)	598
Cost (% of income per capita) Reliability of supply and transparency of tariffs index (0–8)	80.7 6	Payments (number per year) Time (hours per year)	15 68	Cost (% of claim) Quality of judicial processes index (0–18)	13.5 7.0
		Total tax rate (% of profit)	23.9		
Registering property (rank) DTF score for registering property (0–100)	76.95	Postfiling index (0–100)	85.32	Resolving insolvency (rank) DTF score for resolving insolvency (0–100)	94 42.65
Procedures (number)	70.93			Time (years)	42.03
Time (days)	16 3.0			Cost (% of estate)	3.5 38.6
Cost (% of property value) Quality of land administration index (0–30)	13.0			Recovery rate (cents on the dollar) Strength of insolvency framework index (0–16)	7.0
PAKISTAN		South Asia		GNI per capita (US\$)	1,440
Ease of doing business rank (1–190)	144	Overall distance to frontier (DTF) score (0–100)	51.77	Population	188,924,874
Starting a business (rank)		Getting credit (rank)	82	Trading across borders (rank)	172
DTF score for starting a business (0–100) Procedures (number)	77.88 12	DTF score for getting credit (0–100) Strength of legal rights index (0–12)	50.00	DTF score for trading across borders (0–100) Time to export	39.41
Time (days)	18	Depth of credit information index (0-8)	7	Documentary compliance (hours)	59
Cost (% of income per capita) Minimum capital (% of income per capita)	12.4 0.0	Credit bureau coverage (% of adults) Credit registry coverage (% of adults)	5.8 9.4	Border compliance (hours) Cost to export	75
				Documentary compliance (US\$)	307.1
Dealing with construction permits (rank) DTF score for dealing with construction permits (0–100)	150 59.07	Protecting minority investors (rank) DTF score for protecting minority investors (0–100)	27 66.67	Border compliance (US\$) Time to import	426.4
Procedures (number)	15	Extent of disclosure index (0-10)	6	Documentary compliance (hours)	147
Time (days) Cost (% of warehouse value)	264.2 7.0	Extent of director liability index (0–10) Ease of shareholder suits index (0–10)	6 6	Border compliance (hours) Cost to import	129.3
Building quality control index (0–15)	12.0	Extent of shareholder rights index (0-10)	8	Documentary compliance (US\$)	785.7
Getting electricity (rank)	170	Extent of ownership and control index (0–10) Extent of corporate transparency index (0–10)	9 5	Border compliance (US\$)	957.1
DTF score for getting electricity (0–100)	42.05			Enforcing contracts (rank)	157
Procedures (number) Time (days)	5.4 180.7	Paying taxes (rank) DTF score for paying taxes (0–100)	156 53.40	DTF score for enforcing contracts (0–100) Time (days)	43.49 1,071.2
Cost (% of income per capita)	1,771.9	Payments (number per year)	47	Cost (% of claim)	20.5
Reliability of supply and transparency of tariffs index (0–8)	0	Time (hours per year) Total tax rate (% of profit)	311.5 33.3	Quality of judicial processes index (0–18)	5.7
✓ Registering property (rank)	169	Postfiling index (0–100)	37.61	Resolving insolvency (rank)	85
DTF score for registering property (0–100) Procedures (number)	40.70 7.7			DTF score for resolving insolvency (0–100) Time (years)	45.01 2.6
Time (days)	154.8			Cost (% of estate)	4.0
Cost (% of property value) Quality of land administration index (0–30)	4.6 6.8			Recovery rate (cents on the dollar) Strength of insolvency framework index (0–16)	43.0 7.0
PALAU	0.0	East Asia & Pacific		GNI per capita (US\$)	12,180
Ease of doing business rank (1–190)	136	Overall distance to frontier (DTF) score (0–100)	53.81	Population	21,291
Starting a business (rank)	120	Getting credit (rank)	82	Trading across borders (rank)	163
DTF score for starting a business (0–100)	81.95	DTF score for getting credit (0–100)	50.00	DTF score for trading across borders (0–100) Time to export	46.22
Procedures (number) Time (days)	8 28	Strength of legal rights index (0–12) Depth of credit information index (0–8)	10 0	Documentary compliance (hours)	168
Cost (% of income per capita)	2.9	Credit bureau coverage (% of adults)	0.0	Border compliance (hours)	102
Minimum capital (% of income per capita)	7.7	Credit registry coverage (% of adults)	0.0	Cost to export Documentary compliance (US\$)	200
Dealing with construction permits (rank)	98	Protecting minority investors (rank)	179	Border compliance (US\$)	505
DTF score for dealing with construction permits (0–100) Procedures (number)	68.38 19	DTF score for protecting minority investors (0–100) Extent of disclosure index (0–10)	28.33	Time to import Documentary compliance (hours)	168
Time (days)	72	Extent of director liability index (0-10)	0	Border compliance (hours)	84
Cost (% of warehouse value) Building quality control index (0—15)	0.8 7.0	Ease of shareholder suits index (0–10) Extent of shareholder rights index (0–10)	7 5	Cost to import Documentary compliance (US\$)	143
Getting electricity (rank)	138	Extent of ownership and control index (0–10) Extent of corporate transparency index (0–10)	3 2	Border compliance (US\$)	605
DTF score for getting electricity (0—100)	54.84		∠	Enforcing contracts (rank)	126
Procedures (number) Time (days)	5	Paying taxes (rank)	118	DTF score for enforcing contracts (0–100)	52.21
Cost (% of income per capita)	125 65.2	DTF score for paying taxes (0–100) Payments (number per year)	64.65 11	Time (days) Cost (% of claim)	810 35.3
Reliability of supply and transparency of tariffs index (0–8)	0	Time (hours per year) Total tax rate (% of profit)	142 75.4	Quality of judicial processes index (0–18)	9.5
Registering property (rank)	44	Postfiling index (0—100)	75.4 NOT APPLICABLE	Resolving insolvency (rank)	166
DTF score for registering property (0–100) Procedures (number)	75.16			DTF score for resolving insolvency (0–100)	16.38
Time (days)	5 14			Time (years) Cost (% of estate)	2.0 22.5
Cost (% of property value) Quality of land administration index (0–30)	0.2 12.5			Recovery rate (cents on the dollar) Strength of insolvency framework index (0–16)	30.4 0.0

✗ Change making it more difficult to do business

DANAMA			n making it ea	sisier to do business	
PANAMA Ease of doing business rank (1–190)	70	Latin America & Caribbean Overall distance to frontier (DTF) score (0–100)	66.19	GNI per capita (US\$) Population	12,050 3,929,141
Starting a business (rank)	43	Getting credit (rank)	20	Trading across borders (rank)	53
DTF score for starting a business (0–100)	92.01	DTF score for getting credit (0–100)	75.00	DTF score for trading across borders (0–100)	85.47
Procedures (number) Time (days)	5 6	Strength of legal rights index (0–12) Depth of credit information index (0–8)	7 8	Time to export Documentary compliance (hours)	6
Cost (% of income per capita)	5.8	Credit bureau coverage (% of adults)	58.1	Border compliance (hours)	24
Minimum capital (% of income per capita)	0.0	Credit registry coverage (% of adults)	0.0	Cost to export	60
Dealing with construction permits (rank)	73	Protecting minority investors (rank)	70	Documentary compliance (US\$) Border compliance (US\$)	270
DTF score for dealing with construction permits (0–100)	71.31	DTF score for protecting minority investors (0–100)	56.67	Time to import	
Procedures (number) Time (days)	16 98	Extent of disclosure index (0–10) Extent of director liability index (0–10)	4 4	Documentary compliance (hours) Border compliance (hours)	6 24
Cost (% of warehouse value)	2.0	Ease of shareholder suits index (0–10)	8	Cost to import	24
Building quality control index (0–15)	9.0	Extent of shareholder rights index (0-10)	10	Documentary compliance (US\$)	50
Getting electricity (rank)	23	Extent of ownership and control index (0–10) Extent of corporate transparency index (0–10)	2 6	Border compliance (US\$)	490
DTF score for getting electricity (0–100)	86.67	Extent of corporate transparency index (o 10)	Ü	Enforcing contracts (rank)	145
Procedures (number)	5	Paying taxes (rank)	170	DTF score for enforcing contracts (0–100)	48.10
Time (days) Cost (% of income per capita)	35 8.9	DTF score for paying taxes (0–100) Payments (number per year)	48.09 52	Time (days) Cost (% of claim)	686 38.0
Reliability of supply and transparency of tariffs index (0–8)	7	Time (hours per year)	417	Quality of judicial processes index (0–18)	6.0
D	0.4	Total tax rate (% of profit)	37.2	5 1:	422
Registering property (rank) DTF score for registering property (0–100)	84 65.17	Postfiling index (0–100)	46.56	Resolving insolvency (rank) DTF score for resolving insolvency (0–100)	133 33.36
Procedures (number)	7			Time (years)	2.5
Time (days)	22.5			Cost (% of estate)	25.0
Cost (% of property value)	2.4			Recovery rate (cents on the dollar)	27.2
Quality of land administration index (0–30)	11.0			Strength of insolvency framework index (0–16)	6.0
PAPUA NEW GUINEA Ease of doing business rank (1–190)	119	East Asia & Pacific Overall distance to frontier (DTF) score (0–100)	57.29	GNI per capita (US\$) Population	2,112 7,619,321
				•	
✓ Starting a business (rank) DTF score for starting a business (0−100)	130 80.53	✓ Getting credit (rank) DTF score for getting credit (0−100)	70.00	Trading across borders (rank) DTF score for trading across borders (0–100)	164 44.64
Procedures (number)	6	Strength of legal rights index (0–12)	70.00	Time to export	44.04
Time (days)	41	Depth of credit information index (0-8)	5	Documentary compliance (hours)	96
Cost (% of income per capita)	15.6	Credit bureau coverage (% of adults)	6.1	Border compliance (hours)	42
Minimum capital (% of income per capita)	0.0	Credit registry coverage (% of adults)	0.0	Cost to export Documentary compliance (US\$)	375
Dealing with construction permits (rank)	126	Protecting minority investors (rank)	87	Border compliance (US\$)	675
DTF score for dealing with construction permits (0–100)	63.89	DTF score for protecting minority investors (0–100)	53.33	Time to import	120
Procedures (number) Time (days)	17 217	Extent of disclosure index (0–10) Extent of director liability index (0–10)	4 5	Documentary compliance (hours) Border compliance (hours)	120 72
Cost (% of warehouse value)	1.6	Ease of shareholder suits index (0–10)	9	Cost to import	72
Building quality control index (0–15)	10.0	Extent of shareholder rights index (0–10)	7	Documentary compliance (US\$)	425
Getting electricity (rank)	103	Extent of ownership and control index (0–10) Extent of corporate transparency index (0–10)	4	Border compliance (US\$)	810
DTF score for getting electricity (0–100)	65.50	Extent of corporate transparency index (o 10)	3	Enforcing contracts (rank)	170
Procedures (number)	4	Paying taxes (rank)	94	DTF score for enforcing contracts (0–100)	36.21
Time (days) Cost (% of income per capita)	66 38.0	DTF score for paying taxes (0–100) Payments (number per year)	71.40 32	Time (days) Cost (% of claim)	591 110.3
Reliability of supply and transparency of tariffs index (0–8)	0	Time (hours per year)	207	Quality of judicial processes index (0–18)	8.5
		Total tax rate (% of profit)	39.3		
Registering property (rank) DTF score for registering property (0–100)	119 55.27	Postfiling index (0–100)	77.12	Resolving insolvency (rank) DTF score for resolving insolvency (0–100)	137 32.15
Procedures (number)	4			Time (years)	3.0
Time (days)	72			Cost (% of estate)	23.0
Cost (% of property value) Quality of land administration index (0–30)	5.2 4.5			Recovery rate (cents on the dollar) Strength of insolvency framework index (0–16)	24.9 6.0
	4.5			<u> </u>	
PARAGUAY Ease of doing business rank (1–190)	106	Latin America & Caribbean Overall distance to frontier (DTF) score (0-100)	59.03	GNI per capita (US\$) Population	4,220 6,639,123
Starting a business (rank)	143	X Getting credit (rank)	101	✓ Trading across borders (rank)	116
DTF score for starting a business (0–100)	77.53	DTF score for getting credit (0–100)	45.00	DTF score for trading across borders (0–100)	64.03
Procedures (number)	7	Strength of legal rights index (0–12)	2	Time to export	
Time (days)	35	Depth of credit information index (0–8)	7	Documentary compliance (hours)	24
Cost (% of income per capita) Minimum capital (% of income per capita)	39.8 0.0	Credit bureau coverage (% of adults) Credit registry coverage (% of adults)	45.3 24.4	Border compliance (hours) Cost to export	120
				Documentary compliance (US\$)	120
Dealing with construction permits (rank)	56	Protecting minority investors (rank)	137	Border compliance (US\$)	815
DTF score for dealing with construction permits (0–100) Procedures (number)	73.70 12	DTF score for protecting minority investors (0–100) Extent of disclosure index (0–10)	41.67 6	Time to import Documentary compliance (hours)	36
Time (days)	120	Extent of director liability index (0-10)	5	Border compliance (hours)	48
Cost (% of warehouse value)	0.7	Ease of shareholder suits index (0–10)	6	Cost to import	125
Building quality control index (0–15)	8.0	Extent of shareholder rights index (0–10) Extent of ownership and control index (0–10)	3 3	Documentary compliance (US\$) Border compliance (US\$)	135 500
Getting electricity (rank)	102	Extent of comporate transparency index (0–10)	2		
DTF score for getting electricity (0–100)	67.12	Paving taxos (rapk)	152	Enforcing contracts (rank)	74 50 77
Procedures (number) Time (days)	5 67	Paying taxes (rank) DTF score for paying taxes (0–100)	153 54.64	DTF score for enforcing contracts (0–100) Time (days)	59.77 606
Cost (% of income per capita)	152.3	Payments (number per year)	20	Cost (% of claim)	30.0
Reliability of supply and transparency of tariffs index (0–8)	2	Time (hours per year)	378	Quality of judicial processes index (0–18)	9.5
Registering property (rank)	76	Total tax rate (% of profit) Postfiling index (0–100)	35.0 10.22	Resolving insolvency (rank)	102
DTF score for registering property (0–100)	66.12			DTF score for resolving insolvency (0–100)	40.70
Procedures (number)	6			Time (years)	3.9
Time (days) Cost (% of property value)	46 1.9			Cost (% of estate) Recovery rate (cents on the dollar)	9.0 20.5
Quality of land administration index (0–30)	12.0			Strength of insolvency framework index (0–16)	9.5

					n making it ea	asier to do business	
	PERU Ease of doing business rank (1–190)	54		Latin America & Caribbean Overall distance to frontier (DTF) score (0–100)	70.25	GNI per capita (US\$) Population	6,200 31,376,670
	Starting a business (rank)	103		Getting credit (rank)	16	Trading across borders (rank)	86
	DTF score for starting a business (0–100)	85.01		DTF score for getting credit (0–100)	80.00	DTF score for trading across borders (0–100)	71.45
	Procedures (number) Time (days)	6 26		Strength of legal rights index (0–12) Depth of credit information index (0–8)	8 8	Time to export Documentary compliance (hours)	48
	Cost (% of income per capita)	9.9		Credit bureau coverage (% of adults)	100.0	Border compliance (hours)	48
	Minimum capital (% of income per capita)	0.0		Credit registry coverage (% of adults)	37.4	Cost to export Documentary compliance (US\$)	50
	Dealing with construction permits (rank)	51		Protecting minority investors (rank)	53	Border compliance (US\$)	460
	DTF score for dealing with construction permits (0–100)	74.70		DTF score for protecting minority investors (0–100)	60.00	Time to import	70
	Procedures (number) Time (days)	14 174		Extent of disclosure index (0–10) Extent of director liability index (0–10)	9 6	Documentary compliance (hours) Border compliance (hours)	72 72
	Cost (% of warehouse value)	0.5		Ease of shareholder suits index (0–10)	6	Cost to import	
	Building quality control index (0–15)	12.0		Extent of shareholder rights index (0–10)	9	Documentary compliance (US\$) Border compliance (US\$)	80 583
	Getting electricity (rank)	62		Extent of ownership and control index (0–10) Extent of corporate transparency index (0–10)	3	Border compliance (05\$)	203
	DTF score for getting electricity (0–100)	79.06				Enforcing contracts (rank)	63
	Procedures (number) Time (days)	5 67	~	Paying taxes (rank) DTF score for paying taxes (0–100)	105 69.04	DTF score for enforcing contracts (0–100) Time (days)	60.70 426
	Cost (% of income per capita)	335.5		Payments (number per year)	9	Cost (% of claim)	35.7
	Reliability of supply and transparency of tariffs index (0–8)	6		Time (hours per year)	260	Quality of judicial processes index (0–18)	8.5
	Registering property (rank)	37		Total tax rate (% of profit) Postfiling index (0–100)	35.6 32.17	Resolving insolvency (rank)	79
	DTF score for registering property (0–100)	76.69		rossiming mack (or ross)	32	DTF score for resolving insolvency (0–100)	45.85
	Procedures (number)	4				Time (years)	3.1
	Time (days) Cost (% of property value)	6.5 3.3				Cost (% of estate) Recovery rate (cents on the dollar)	7.0 30.0
	Quality of land administration index (0–30)	17.0				Strength of insolvency framework index (0–16)	9.5
	PHILIPPINES			East Asia & Pacific		GNI per capita (US\$)	3,540
	Ease of doing business rank (1–190)	99		Overall distance to frontier (DTF) score (0–100)	60.40	Population	100,699,395
	Starting a business (rank)	171		Getting credit (rank)	118	Trading across borders (rank)	95
	DTF score for starting a business (0–100)	68.86		DTF score for getting credit (0–100)	40.00	DTF score for trading across borders (0–100)	69.39
	Procedures (number) Time (days)	16 28		Strength of legal rights index (0–12) Depth of credit information index (0–8)	3 5	Time to export Documentary compliance (hours)	72
	Cost (% of income per capita)	15.8		Credit bureau coverage (% of adults)	10.2	Border compliance (hours)	42
	Minimum capital (% of income per capita)	3.1		Credit registry coverage (% of adults)	0.0	Cost to export	
	Dealing with construction permits (rank)	85		Protecting minority investors (rank)	137	Documentary compliance (US\$) Border compliance (US\$)	53 456
~	DTF score for dealing with construction permits (0–100)	69.45		DTF score for protecting minority investors (0–100)	41.67	Time to import	430
	Procedures (number)	24		Extent of disclosure index (0-10)	2	Documentary compliance (hours)	96
	Time (days) Cost (% of warehouse value)	98 1.1		Extent of director liability index (0–10) Ease of shareholder suits index (0–10)	3 7	Border compliance (hours) Cost to import	72
	Building quality control index (0–15)	12.0		Extent of shareholder rights index (0–10)	1	Documentary compliance (US\$)	50
	Catting all attitudes (mails)	22		Extent of ownership and control index (0–10)	5 7	Border compliance (US\$)	580
	DTF score for getting electricity (0–100)	86.90		Extent of corporate transparency index (0–10)	/	Enforcing contracts (rank)	136
	Procedures (number)	4	~		115	DTF score for enforcing contracts (0–100)	49.24
	Time (days) Cost (% of income per capita)	42 25.7		DTF score for paying taxes (0–100) Payments (number per year)	65.74 28	Time (days) Cost (% of claim)	842 31.0
	Reliability of supply and transparency of tariffs index (0–8)	6		Time (hours per year)	185.6	Quality of judicial processes index (0–18)	7.5
	D	112		Total tax rate (% of profit)	42.9	Description in the second of the second	FC
	Registering property (rank) DTF score for registering property (0–100)	112 57.54		Postfiling index (0–100)	49.77	Resolving insolvency (rank) DTF score for resolving insolvency (0–100)	56 55.24
	Procedures (number)	9				Time (years)	2.7
	Time (days) Cost (% of property value)	35 4.3				Cost (% of estate) Recovery rate (cents on the dollar)	32.0 21.3
	Quality of land administration index (0–30)	12.5				Strength of insolvency framework index (0–16)	14.0
	POLAND			OECD high income		GNI per capita (US\$)	13,370
	Ease of doing business rank (1–190)	24		Overall distance to frontier (DTF) score (0–100)	77.81	Population	37,999,494
	Starting a business (rank)	107		Getting credit (rank)	20	Trading across borders (rank)	1
	DTF score for starting a business (0–100)	84.22		DTF score for getting credit (0–100)	75.00	DTF score for trading across borders (0–100)	100.00
	Procedures (number)	4		Strength of legal rights index (0–12)	7	Time to export	4
	Time (days) Cost (% of income per capita)	37 12.1		Depth of credit information index (0–8) Credit bureau coverage (% of adults)	8 92.5	Documentary compliance (hours) Border compliance (hours)	1 0
	Minimum capital (% of income per capita)	10.9		Credit registry coverage (% of adults)	0.0	Cost to export	
	Dealing with construction permits (rank)	46		Protecting minority investors (rank)	42	Documentary compliance (US\$) Border compliance (US\$)	0
•	DTF score for dealing with construction permits (0–100)	75.15		DTF score for protecting minority investors (0–100)	63.33	Time to import	Ü
	Procedures (number)	12		Extent of disclosure index (0–10)	7	Documentary compliance (hours)	1
	Time (days) Cost (% of warehouse value)	153 0.3		Extent of director liability index (0–10) Ease of shareholder suits index (0–10)	2 9	Border compliance (hours) Cost to import	0
	Building quality control index (0–15)	10.0		Extent of shareholder rights index (0-10)	8	Documentary compliance (US\$)	0
	Cotting electricity (real)	46		Extent of ownership and control index (0–10)	5	Border compliance (US\$)	0
~	Getting electricity (rank) DTF score for getting electricity (0–100)	46 81.35		Extent of corporate transparency index (0–10)	7	Enforcing contracts (rank)	55
	Procedures (number)	4		Paying taxes (rank)	47	DTF score for enforcing contracts (0–100)	63.44
	Time (days)	122 19.0		DTF score for paying taxes (0–100)	82.73	Time (days) Cost (% of claim)	685 19.4
	Cost (% of income per capita) Reliability of supply and transparency of tariffs index (0–8)	19.0		Payments (number per year) Time (hours per year)	7 271	Quality of judicial processes index (0–18)	19.4
				Total tax rate (% of profit)	40.4		
	Registering property (rank) DTF score for registering property (0–100)	38 76.49		Postfiling index (0–100)	92.18	✓ Resolving insolvency (rank) DTF score for resolving insolvency (0–100)	27 76.37
	Procedures (number)	6				Time (years)	3.0
							15.0
	Time (days)	33				Cost (% of estate)	
	Time (days) Cost (% of property value) Quality of land administration index (0–30)	33 0.3 19.5				Recovery rate (cents on the dollar) Strength of insolvency framework index (0–16)	60.6 14.0

✗ Change making it more difficult to do business

	PORTUGAL				Reform making it eas		
	PORTUGAL Ease of doing business rank (1–190)	25		OECD high income Overall distance to frontier (DTF) score (0–100)	77.40	GNI per capita (US\$) Population	20,530 10,348,648
	Starting a business (rank)	32		Getting credit (rank)	101	Trading across borders (rank)	1
	DTF score for starting a business (0–100) Procedures (number)	92.85 5		DTF score for getting credit (0–100) Strength of legal rights index (0–12)	45.00 2	DTF score for trading across borders (0–100) Time to export	100.00
	Time (days)	4.5		Depth of credit information index (0-8)	7	Documentary compliance (hours)	1
	Cost (% of income per capita) Minimum capital (% of income per capita)	2.1		Credit bureau coverage (% of adults) Credit registry coverage (% of adults)	7.8 100.0	Border compliance (hours) Cost to export	0
				, , , , , , , , , , , , , , , , , , ,		Documentary compliance (US\$)	0
	Dealing with construction permits (rank) DTF score for dealing with construction permits (0–100)	35 76.47		Protecting minority investors (rank) DTF score for protecting minority investors (0–100)	70 56.67	Border compliance (US\$)	0
	Procedures (number)	14		Extent of disclosure index (0–10)	6	Time to import Documentary compliance (hours)	1
	Time (days)	113		Extent of director liability index (0–10)	5	Border compliance (hours)	0
	Cost (% of warehouse value) Building quality control index (0–15)	1.3 11.0		Ease of shareholder suits index (0–10) Extent of shareholder rights index (0–10)	7 4	Cost to import Documentary compliance (US\$)	0
	, , ,			Extent of ownership and control index (0-10)	6	Border compliance (US\$)	0
~	Getting electricity (rank) DTF score for getting electricity (0–100)	50 80.72		Extent of corporate transparency index (0–10)	6	Enforcing contracts (rank)	19
	Procedures (number)	7	V		38	DTF score for enforcing contracts (0–100)	73.01
	Time (days) Cost (% of income per capita)	41 37.3		DTF score for paying taxes (0–100) Payments (number per year)	83.75 8	Time (days) Cost (% of claim)	547 13.8
	Reliability of supply and transparency of tariffs index (0–8)	8		Time (hours per year)	243	Quality of judicial processes index (0–18)	12.5
	Registering property (rank)	27		Total tax rate (% of profit) Postfiling index (0–100)	39.8 92.71	Resolving insolvency (rank)	7
	DTF score for registering property (0–100)	80.26		rostilling index (0–100)	92.71	DTF score for resolving insolvency (0–100)	85.24
	Procedures (number)	1				Time (years)	2.0
	Time (days) Cost (% of property value)	7.3				Cost (% of estate) Recovery rate (cents on the dollar)	9.0 74.2
	Quality of land administration index (0–30)	21.0				Strength of insolvency framework index (0–16)	14.5
	PUERTO RICO (U.S.)			Latin America & Caribbean		GNI per capita (US\$)	19,149
	Ease of doing business rank (1–190)	55		Overall distance to frontier (DTF) score (0–100)	69.82	Population	3,474,182
	Starting a business (rank)	51		Getting credit (rank)	7	Trading across borders (rank)	62
	DTF score for starting a business (0–100) Procedures (number)	91.23		DTF score for getting credit (0–100) Strength of legal rights index (0–12)	85.00 10	DTF score for trading across borders (0–100) Time to export	81.86
	Time (days)	5.5		Depth of credit information index (0–12)	7	Documentary compliance (hours)	2
	Cost (% of income per capita)	1.3		Credit bureau coverage (% of adults)	100.0	Border compliance (hours)	48
	Minimum capital (% of income per capita)	0.0		Credit registry coverage (% of adults)	0.0	Cost to export Documentary compliance (US\$)	75
	Dealing with construction permits (rank)	131		Protecting minority investors (rank)	87	Border compliance (US\$)	386
	DTF score for dealing with construction permits (0–100) Procedures (number)	62.17 20		DTF score for protecting minority investors (0–100) Extent of disclosure index (0–10)	53.33 7	Time to import Documentary compliance (hours)	2
	Time (days)	165		Extent of director liability index (0–10)	6	Border compliance (hours)	48
	Cost (% of warehouse value)	6.2 12.0		Ease of shareholder suits index (0–10)	8	Cost to import	75
	Building quality control index (0–15)	12.0		Extent of shareholder rights index (0–10) Extent of ownership and control index (0–10)	2	Documentary compliance (US\$) Border compliance (US\$)	386
	Getting electricity (rank)	65		Extent of corporate transparency index (0–10)	6		0.7
	DTF score for getting electricity (0–100) Procedures (number)	76.55 5	V	Paying taxes (rank)	135	Enforcing contracts (rank) DTF score for enforcing contracts (0–100)	97 56.13
	Time (days)	32		DTF score for paying taxes (0–100)	59.82	Time (days)	630
	Cost (% of income per capita) Reliability of supply and transparency of tariffs index (0–8)	354.1 4		Payments (number per year) Time (hours per year)	16 218	Cost (% of claim) Quality of judicial processes index (0–18)	25.6 7.0
				Total tax rate (% of profit)	62.3		
~	Registering property (rank) DTF score for registering property (0–100)	153 47.29		Postfiling index (0–100)	41.42	Resolving insolvency (rank) DTF score for resolving insolvency (0–100)	9 84.84
	Procedures (number)	8				Time (years)	2.5
	Time (days)	191				Cost (% of estate)	11.0
	Cost (% of property value) Quality of land administration index (0–30)	1.2 14.0				Recovery rate (cents on the dollar) Strength of insolvency framework index (0–16)	70.5 15.0
	QATAR			Middle East & North Africa		GNI per capita (US\$)	85,430
	Ease of doing business rank (1–190)	83		Overall distance to frontier (DTF) score (0–100)	63.66	Population	2,235,355
V	Starting a business (rank)	91		Getting credit (rank)	139	Trading across borders (rank)	128
	DTF score for starting a business (0–100) Procedures (number)	86.06 8.5		DTF score for getting credit (0–100) Strength of legal rights index (0–12)	30.00 1	DTF score for trading across borders (0–100) Time to export	61.41
	Time (days)	8.5		Depth of credit information index (0-8)	5	Documentary compliance (hours)	10
	Cost (% of income per capita)	6.2		Credit bureau coverage (% of adults)	0.0	Border compliance (hours)	30
	Minimum capital (% of income per capita)	0.0		Credit registry coverage (% of adults)	30.5	Cost to export Documentary compliance (US\$)	150
	Dealing with construction permits (rank)	21	X		183	Border compliance (US\$)	382
	DTF score for dealing with construction permits (0–100) Procedures (number)	79.16 16		DTF score for protecting minority investors (0–100) Extent of disclosure index (0–10)	26.67 2	Time to import Documentary compliance (hours)	72
	Time (days)	58		Extent of director liability index (0-10)	2	Border compliance (hours)	88
	Cost (% of warehouse value) Building quality control index (0–15)	2.0 12.0		Ease of shareholder suits index (0–10) Extent of shareholder rights index (0–10)	2 4	Cost to import Documentary compliance (US\$)	617
	balloning quality control fluex (0-13)			Extent of snareholder rights index (0–10) Extent of ownership and control index (0–10)	2	Border compliance (US\$)	754
	Getting electricity (rank)	44 81.72		Extent of corporate transparency index (0–10)	4	Enforcing contracts (rank)	120
	DTF score for getting electricity (0–100) Procedures (number)	81.72		Paying taxes (rank)	1	DTF score for enforcing contracts (0–100)	120 52.79
	Time (days)	90		DTF score for paying taxes (0–100)	99.44	Time (days)	570
	Cost (% of income per capita) Reliability of supply and transparency of tariffs index (0–8)	10.8 6		Payments (number per year) Time (hours per year)	4 41	Cost (% of claim) Quality of judicial processes index (0–18)	21.6 3.5
				Total tax rate (% of profit)	11.3		
~	Registering property (rank) DTF score for registering property (0–100)	26 81.06		Postfiling index (0–100)	NOT APPLICABLE	Resolving insolvency (rank) DTF score for resolving insolvency (0–100)	116 38.23
	Procedures (number)	81.06				Time (years)	2.8
	Time (days)	13				Cost (% of estate)	22.0
	Cost (% of property value) Quality of land administration index (0–30)	0.3 24.5				Recovery rate (cents on the dollar) Strength of insolvency framework index (0–16)	30.4 7.0

	ROMANIA		Europe & Central Asia		GNI per capita (US\$)	9,500
	Ease of doing business rank (1–190)	36	Overall distance to frontier (DTF) score (0–100)	74.26	Population	19,832,389
X	Starting a business (rank)	62	Getting credit (rank)	7	Trading across borders (rank)	1
	DTF score for starting a business (0–100) Procedures (number)	89.48 6	DTF score for getting credit (0–100) Strength of legal rights index (0–12)	85.00 10	DTF score for trading across borders (0–100) Time to export	100.00
	Time (days)	12	Depth of credit information index (0–12)	7	Documentary compliance (hours)	1
	Cost (% of income per capita)	2.0	Credit bureau coverage (% of adults)	51.1	Border compliance (hours)	0
	Minimum capital (% of income per capita)	0.6	Credit registry coverage (% of adults)	16.8	Cost to export	
	Dealing with construction permits (rank)	95	Protecting minority investors (rank)	53	Documentary compliance (US\$) Border compliance (US\$)	0
	DTF score for dealing with construction permits (0–100)	68.67	DTF score for protecting minority investors (0–100)	60.00	Time to import	· ·
	Procedures (number)	20	Extent of disclosure index (0-10)	9	Documentary compliance (hours)	1
	Time (days)	171	Extent of director liability index (0–10) Ease of shareholder suits index (0–10)	4 5	Border compliance (hours) Cost to import	0
	Cost (% of warehouse value) Building quality control index (0–15)	2.0 13.0	Extent of shareholder rights index (0–10)	6	Documentary compliance (US\$)	0
	bunding quality control mack (b. 15)	15.0	Extent of ownership and control index (0–10)	5	Border compliance (US\$)	0
	Getting electricity (rank)	134	Extent of corporate transparency index (0–10)	7		
	DTF score for getting electricity (0–100) Procedures (number)	56.48 8	Paying taxes (rank)	50	Enforcing contracts (rank) DTF score for enforcing contracts (0–100)	71.08
	Time (days)	182	DTF score for paying taxes (0–100)	81.64	Time (days)	512
	Cost (% of income per capita)	561.1	Payments (number per year)	14	Cost (% of claim)	28.9
	Reliability of supply and transparency of tariffs index (0–8)	7	Time (hours per year)	161	Quality of judicial processes index (0–18)	14.0
	Registering property (rank)	57	Total tax rate (% of profit) Postfiling index (0–100)	38.4 79.62	Resolving insolvency (rank)	49
	DTF score for registering property (0–100)	71.11	rostning mack to 1007	73.02	DTF score for resolving insolvency (0–100)	59.16
	Procedures (number)	7			Time (years)	3.3
	Time (days)	21			Cost (% of estate)	10.5
	Cost (% of property value)	1.4			Recovery rate (cents on the dollar)	34.4
	Quality of land administration index (0–30)	16.0			Strength of insolvency framework index (0–16)	13.0
	RUSSIAN FEDERATION		Europe & Central Asia		GNI per capita (US\$)	11,400
	Ease of doing business rank (1–190)	40	Overall distance to frontier (DTF) score (0–100)	73.19	Population	144,096,812
	Starting a business (rank)	26	Getting credit (rank)	44	Trading across borders (rank)	140
	DTF score for starting a business (0–100)	93.57	DTF score for getting credit (0–100)	65.00	DTF score for trading across borders (0–100)	57.96
	Procedures (number) Time (days)	3.7 9.8	Strength of legal rights index (0–12) Depth of credit information index (0–8)	6 7	Time to export Documentary compliance (hours)	25.4
	Cost (% of income per capita)	1.0	Credit bureau coverage (% of adults)	77.2	Border compliance (hours)	23.4 96
	Minimum capital (% of income per capita)	0.0	Credit registry coverage (% of adults)	0.0	Cost to export	30
					Documentary compliance (US\$)	92
~	Dealing with construction permits (rank)	115	Protecting minority investors (rank)	53	Border compliance (US\$)	765
	DTF score for dealing with construction permits (0–100) Procedures (number)	65.86 13.7	DTF score for protecting minority investors (0–100) Extent of disclosure index (0–10)	60.00	Time to import Documentary compliance (hours)	42.5
	Time (days)	239.3	Extent of director liability index (0–10)	2	Border compliance (hours)	96
	Cost (% of warehouse value)	1.4	Ease of shareholder suits index (0–10)	7	Cost to import	
	Building quality control index (0–15)	10.0	Extent of shareholder rights index (0–10)	8	Documentary compliance (US\$)	152.5
	Getting electricity (rank)	30	Extent of ownership and control index (0–10) Extent of corporate transparency index (0–10)	5 8	Border compliance (US\$)	1,125
	DTF score for getting electricity (0–100)	84.37	Extent of corporate transparency mack to 107	0	✗ Enforcing contracts (rank)	12
	Procedures (number)	3	Paying taxes (rank)	45	DTF score for enforcing contracts (0–100)	74.96
	Time (days)	160.5	DTF score for paying taxes (0–100)	82.96	Time (days)	337
	Cost (% of income per capita) Reliability of supply and transparency of tariffs index (0–8)	44.1 8	Payments (number per year) Time (hours per year)	7 168	Cost (% of claim) Quality of judicial processes index (0–18)	16.5 11.0
	reliability of supply and datisparency of tarins mack (o o)	O	Total tax rate (% of profit)	47.4	quality of Judicial processes mack (or 10)	11.0
	Registering property (rank)	9	Postfiling index (0–100)	87.59	Resolving insolvency (rank)	51
	DTF score for registering property (0–100)	90.55			DTF score for resolving insolvency (0–100)	56.69
	Procedures (number) Time (days)	3 15			Time (years) Cost (% of estate)	2.0 9.0
	Cost (% of property value)	0.2			Recovery rate (cents on the dollar)	38.6
	Quality of land administration index (0-30)	26			Strength of insolvency framework index (0-16)	11.5
	RWANDA		Sub-Saharan Africa		GNI per capita (US\$)	700
	Ease of doing business rank (1–190)	56	Overall distance to frontier (DTF) score (0–100)	69.81	Population	11,609,666
V	Starting a business (rank)	76	Getting credit (rank)	2	✓ Trading across borders (rank)	87
	DTF score for starting a business (0–100)	87.17	DTF score for getting credit (0–100)	95.00	DTF score for trading across borders (0–100)	71.19
	Procedures (number)	5	Strength of legal rights index (0–12)	11	Time to export	
	Time (days) Cost (% of income per capita)	4	Depth of credit information index (0–8) Credit bureau coverage (% of adults)	16.6	Documentary compliance (hours)	42
	Minimum capital (% of income per capita)	48.5 0.0	Credit bureau coverage (% of adults) Credit registry coverage (% of adults)	16.6 7.4	Border compliance (hours) Cost to export	97
	William Capital (70 of income per capita)	0.0	create registry coverage (70 or addits)	71	Documentary compliance (US\$)	110
x	Dealing with construction permits (rank)	158	Protecting minority investors (rank)	102	Border compliance (US\$)	183
	DTF score for dealing with construction permits (0–100)	55.40	DTF score for protecting minority investors (0–100)	51.67	Time to import	72
	Procedures (number) Time (days)	15 113	Extent of disclosure index (0–10) Extent of director liability index (0–10)	7 9	Documentary compliance (hours) Border compliance (hours)	72 86
	Cost (% of warehouse value)	42.4	Ease of shareholder suits index (0–10)	3	Cost to import	80
	Building quality control index (0-15)	13.0	Extent of shareholder rights index (0-10)	6	Documentary compliance (US\$)	121
	Cotting electricity (real)	117	Extent of ownership and control index (0–10)	2	Border compliance (US\$)	282
	Getting electricity (rank) DTF score for getting electricity (0–100)	117 60.69	Extent of corporate transparency index (0–10)	4	✓ Enforcing contracts (rank)	95
	Procedures (number)		X Paying taxes (rank)	59	DTF score for enforcing contracts (0–100)	56.76
	Time (days)	34	DTF score for paying taxes (0–100)	79.69	Time (days)	230
	Cost (% of income per capita)	2,722.6	Payments (number per year)	29	Cost (% of claim)	82.7
	Reliability of supply and transparency of tariffs index (0–8)	0	Time (hours per year) Total tax rate (% of profit)	124 33.0	Quality of judicial processes index (0–18)	13.0
٠.	Registering property (rank)	4	Postfiling index (0–100)	83.29	Resolving insolvency (rank)	73
~	DTF score for registering property (0–100)	92.67	•		DTF score for resolving insolvency (0–100)	47.85
-					Time (years)	2.5
•	Procedures (number)	3				
•	Procedures (number) Time (days)	12			Cost (% of estate)	29.0
•	Procedures (number)					

✗ Change making it more difficult to do business

SAMOA East Asía & Pacific GNI per capita (USS) Base of doing business rank (1–190) 89 Overall distance to frontier (DTF) score (0–100) 62.17 Population Starting a business (rank) 37 Getting credit (rank) 37 DTF score for starting a business (0–100) 92.49 Procedures (number) 4 Strength of legal rights index (0–12) 5 Time to export Time (days) 9 Depth of credit information index (0–8) 0 Documentary compliance (Documentary compliance (Industry) Minimum capital (% of income per capita) 7.7 Credit bureau coverage (% of adults) 0.0 Credit registry coverage (% of adults) 0.0 Credit registry coverage (% of adults) 0.0 Dealing with construction permits (rank) 96 Procedures (number) 18 East Asía & Pacific GNI per capita (USS) Population Froaling across borders Credit (nank) 0.15 Trading across borders 0.15 Time to darons 0.15 To export 0.15 Documentary compliance (USS) 0.15 Documentary compliance (USS) 0.15 Time to import 0.15 To compliance (USS) 0.15 Time to import 0.15 Ti	s borders (0–100) 57.81
DTF score for starting a business (0–100) Procedures (number) 4 Strength of legal rights index (0–12) 5 Time to export Time (days) Cost (% of income per capita) 7.7 Credit bureau coverage (% of adults) Minimum capital (% of income per capita) Dealing with construction permits (rank) DTF score for feeting credit (0–100) 92.49 DTF score for getting credit (0–100) 5 Time to export Credit bureau coverage (% of adults) 0.0 Border compliance (hours) Cost to export Documentary compliance (Dealing with construction permits (rank) Protecting minority investors (rank) DTF score for dealing with construction permits (0–100) 68.63 DTF score for protecting minority investors (0–100) 58.33 Time to import	s borders (0–100) 57.81
Procedures (number) 4 Strength of legal rights index (0-12) 5 Time to export Time (days) 9 Depth of credit information index (0-8) 0 Documentary compliance (Cost (% of income per capita) 7.7 Credit bureau coverage (% of adults) 0.0 Border compliance (hours) Minimum capital (% of income per capita) 0.0 Credit registry coverage (% of adults) 0.0 Cost to export Dealing with construction permits (rank) 96 Protecting minority investors (rank) 63 Border compliance (US\$) DTF score for dealing with construction permits (0-100) 68.63 DTF score for protecting minority investors (0-100) 58.33 Time to import	
Time (days) Cost (% of income per capita) Minimum capital (% of income per capita) Dealing with construction permits (rank) DTF score for dealing with construction permits (0–100) Popth of credit information index (0–8) Credit perior credit information index (0–8) Credit perior credit information index (0–8) Credit perior coverage (% of adults) Credit registry coverage (% of adults) Credit registry coverage (% of adults) Documentary compliance (bours) Cost to export Documentary compliance (source) Documentary	nours) 24
Minimum capital (% of income per capita) O.0 Credit registry coverage (% of adults) O.0 Cost to export Documentary compliance (Dealing with construction permits (rank) DIF score for dealing with construction permits (0–100) Minimum capital (% of income per capita) O.0 Cost to export Documentary compliance (US\$) DIF score for dealing with construction permits (0–100) Minimum capital (% of income per capita) O.0 Cost to export Documentary compliance (US\$) Time to import	
Dealing with construction permits (rank) Protecting minority investors (rank) DTF score for dealing with construction permits (0–100) DTF score for protecting minority investors (0–100) DTF score for protecting minority investors (0–100) Documentary compliance (US\$) DTF score for protecting minority investors (0–100) 58.33 Time to import	51
DTF score for dealing with construction permits (0–100) 68.63 DTF score for protecting minority investors (0–100) 58.33 Time to import	US\$) 180
	1,400
. To each of the first of the f	hours) 25
Time (days) 58 Extent of director liability index (0–10) 6 Border compliance (hours)	84
Cost (% of warehouse value) 0.9 Ease of shareholder suits index (0-10) 9 Cost to import Building quality control index (0-15) 6.0 Extent of shareholder rights index (0-10) 8 Documentary compliance	US\$) 230
Extent of ownership and control index (0–10) 4 Border compliance (US\$)	900
Getting electricity (rank) 59 Extent of corporate transparency index (0-10) 3 DTF score for getting electricity (0-100) 79.61 Enforcing contracts (ran	k) 67
DTF score for getting electricity (0–100) 79.61 Procedures (number) 4 Paying taxes (rank) 71 DTF score for enforcing co	
Time (days) 34 DTF score for paying taxes (0–100) 76.93 Time (days)	455
Cost (% of income per capita) 641.9 Payments (number per year) 37 Cost (% of claim) Reliability of supply and transparency of tariffs index (0–8) 4 Time (hours per year) 224 Quality of judicial processe	24.4 s index (0–18) 6.5
Total tax rate (% of profit) 18.5	
Registering property (rank) 64 Postfiling index (0–100) 91.42 Resolving insolvency (r	
DTF score for registering property (0–100) 69.12 Procedures (number) 5 Time (years)	olvency (0–100) 33.33 2.0
Time (days) 15 Cost (% of estate)	38.0
Cost (% of property value) 3.8 Recovery rate (cents on the	
Quality of land administration index (0–30) 12.5 Strength of insolvency fran	. ,
SAN MARINO Europe & Central Asia GNI per capita (USS) Ease of doing business rank (1–190) 79 Overall distance to frontier (DTF) score (0–100) 64.11 Population	48,162 31,781
Starting a business (rank) 98 Getting credit (rank) 181 Trading across borders DTF score for starting a business (0–100) 85.46 DTF score for getting credit (0–100) 5.00 DTF score for trading across	
Procedures (number) 7 Strength of legal rights index (0–12) 1 Time to export	
Time (days) 11.5 Depth of credit information index (0–8) 0 Documentary compliance (Cost (% of income per capita) 9.0 Credit bureau coverage (% of adults) 0.0 Border compliance (hours)	hours) 1
Cost (% of income per capita) 3.0 Clear bureau coverage (% of adults) 0.0 Botter comparate (wilds) Minimum capital (% of income per capita) 29.4 Credit registry coverage (% of adults) 0.0 Cost to export	0
Documentary compliance (
 ✓ Dealing with construction permits (rank) DTF score for dealing with construction permits (0−100) T1.43 TF score for protecting minority investors (0−100) Time to import 	0
Procedures (number) 15 Extent of disclosure index (0-10) 3 Documentary compliance in	hours) 3
Time (days) 145.5 Extent of director liability index (0–10) 2 Border compliance (hours)	4
Cost (% of warehouse value) 5.3 Ease of shareholder suits index (0–10) 8 Cost to import Building quality control index (0–15) 13.0 Extent of shareholder rights index (0–10) 7 Documentary compliance	US\$) 100
Extent of ownership and control index (0–10) 2 Border compliance (US\$)	50
Getting electricity (rank) 11 Extent of corporate transparency index (0-10) DTF score for getting electricity (0-100) 90.63 Enforcing contracts (ran	k) 78
Procedures (number) 3 Paying taxes (rank) 14 DTF score for enforcing contacts (rank)	
Time (days) 45 DTF score for paying taxes (0–100) 90.02 Time (days)	575
Cost (% of income per capita) 58.8 Payments (number per year) 18 Cost (% of claim) Reliability of supply and transparency of tariffs index (0–8) 6 Time (hours per year) 52 Quality of judicial processe	13.9 s index (0–18) 5.5
Total tax rate (% of profit) 35.4	
Registering property (rank) 80 Postfiling index (0–100) 98.62 Resolving insolvency (r DTF score for registering property (0–100) 65.66 DTF score for resolving ins	
Procedures (number) 9 Time (years)	2.3
Time (days) 42.5 Cost (% of estate)	5.0
Cost (% of property value) 4.1 Recovery rate (cents on the Quality of land administration index (0–30) 23.0 Strength of insolvency fran	
SÃO TOMÉ AND PRÍNCIPE Sub-Saharan Africa GNI per capita (USS)	1,534
Ease of doing business rank (1–190) 162 Overall distance to frontier (DTF) score (0–100) 46.75 Population	190,344
Starting a business (rank) 35 Getting credit (rank) 185 Trading across borders	(rank) 122
DTF score for starting a business (0–100) 92.56 DTF score for getting credit (0–100) 0.00 DTF score for trading across	
Procedures (number) 4 Strength of legal rights index (0–12) 0 Time to export Time (days) 5 Depth of credit information index (0–8) 0 Documentary compliance	hours) 46
Time (days) 5 Depth of credit information index (0–8) 0 Documentary compliance (Cost (% of income per capita) 15.2 Credit bureau coverage (% of adults) 0.0 Border compliance (hours)	nours) 46 121
Minimum capital (% of income per capita) 0.0 Credit registry coverage (% of adults) 0.0 Cost to export	
Dealing with construction permits (rank) 121 Protecting minority investors (rank) 183 Border compliance (US\$)	US\$) 194 426
DTF score for dealing with construction permits (0–100) 64.53 DTF score for protecting minority investors (0–100) 26.67 Time to import	.20
Procedures (number) 15 Extent of disclosure index (0–10) 3 Documentary compliance	
Time (days) 104 Extent of director liability index (0–10) 1 Border compliance (hours) Cost (% of warehouse value) 2.5 Ease of shareholder suits index (0–10) 6 Cost to import	156
Building quality control index (0–15) 5.0 Extent of shareholder rights index (0–10) 3 Documentary compliance	
Extent of ownership and control index (0–10) 2 Border compliance (US\$) Getting electricity (rank) 119 Extent of corporate transparency index (0–10) 1	406
DTF score for getting electricity (0–100) 60.56 Enforcing contracts (rai	
Procedures (number) 4 Paying taxes (rank) 127 DTF score for enforcing co Time (days) 89 DTF score for paying taxes (0–100) 61.22 Time (days)	
Time (days) 89 DTF score for paying taxes (0–100) 61.22 Time (days) Cost (% of income per capita) 827.2 Payments (number per year) 46 Cost (% of claim)	1,065 50.5
Reliability of supply and transparency of tariffs index (0–8) 0 Time (hours per year) 424 Quality of judicial processe	ank) 158
Reliability of supply and transparency of tariffs index (0–8) 0 Time (hours per year) 424 Quality of judicial processe Total tax rate (% of profit) 37.4	
Reliability of supply and transparency of tariffs index (0–8) 0 Time (hours per year) 424 Quality of judicial processe Total tax rate (% of profit) 37.4 Registering property (rank) 161 Postfiling index (0–100) 90.3 Resolving insolvency (r DTF score for registering property (0–100) 44.04	olvency (0–100) 23.98
Reliability of supply and transparency of tariffs index (0–8) Registering property (rank) DTF score for registering property (0–100) Procedures (number) Time (hours per year) Total tax rate (% of profit) Postfiling index (0–100) 44.04 Procedures (number) 424 Quality of judicial processes Resolving insolvency (r DTF score for registering property (0–100) 44.04 Procedures (number) Time (years)	olvency (0–100) 23.98 6.2
Reliability of supply and transparency of tariffs index (0–8) 0 Time (hours per year) 424 Quality of judicial processe Total tax rate (% of profit) 37.4 Registering property (rank) 161 Postfiling index (0–100) 90.3 Resolving insolvency (r DTF score for registering property (0–100) 44.04	olvency (0–100) 23.98 6.2 22.0

					m making it ea	sier to do business	
	SAUDI ARABIA Ease of doing business rank (1–190)	94		Middle East & North Africa Overall distance to frontier (DTF) score (0–100)	61.11	GNI per capita (US\$) Population	23,550 31,540,372
~	Starting a business (rank)	147		Getting credit (rank)	82	Trading across borders (rank)	158
Ť	DTF score for starting a business (0–100)	77.09		DTF score for getting credit (0–100)	50.00	DTF score for trading across borders (0–100)	49.62
	Procedures (number) Time (days)	13.5 16.5		Strength of legal rights index (0–12) Depth of credit information index (0–8)	2 8	Time to export Documentary compliance (hours)	90
	Cost (% of income per capita)	4.1		Credit bureau coverage (% of adults)	48.3	Border compliance (hours)	69
	Minimum capital (% of income per capita)	0.0		Credit registry coverage (% of adults)	0.0	Cost to export	405
	Dealing with construction permits (rank)	15	,	Protecting minority investors (rank)	63	Documentary compliance (US\$) Border compliance (US\$)	105 264
	DTF score for dealing with construction permits (0–100)	80.66	Ī	DTF score for protecting minority investors (0–100)	58.33	Time to import	
	Procedures (number) Time (days)	13 106		Extent of disclosure index (0–10) Extent of director liability index (0–10)	8 8	Documentary compliance (hours) Border compliance (hours)	131 228
	Cost (% of warehouse value)	0.5		Ease of shareholder suits index (0–10)	4	Cost to import	220
	Building quality control index (0–15)	12.0		Extent of shareholder rights index (0–10)	4	Documentary compliance (US\$)	390
	Getting electricity (rank)	28		Extent of ownership and control index (0–10) Extent of corporate transparency index (0–10)	4 7	Border compliance (US\$)	779
	DTF score for getting electricity (0–100)	84.81		Extent of corporate transparency index (or 10)	,	Enforcing contracts (rank)	105
	Procedures (number)	4	X	Paying taxes (rank)	69	DTF score for enforcing contracts (0–100)	55.07
	Time (days) Cost (% of income per capita)	61 31.4		DTF score for paying taxes (0–100) Payments (number per year)	77.04 3	Time (days) Cost (% of claim)	575 27.5
	Reliability of supply and transparency of tariffs index (0–8)	6		Time (hours per year)	67	Quality of judicial processes index (0–18)	6.0
	Registering property (rank)	32		Total tax rate (% of profit) Postfiling index (0–100)	15.7 10.94	Resolving insolvency (rank)	169
	DTF score for registering property (0–100)	78.51		rostilling index (0=100)	10.94	DTF score for resolving insolvency (0–100)	0.00
	Procedures (number)	3				Time (years)	NO PRACTICE
	Time (days)	3				Cost (% of estate)	NO PRACTICE
	Cost (% of property value) Quality of land administration index (0–30)	0.0 9.5				Recovery rate (cents on the dollar) Strength of insolvency framework index (0–16)	0.0 0.0
	SENEGAL			Sub-Saharan Africa		GNI per capita (US\$)	1,000
	Ease of doing business rank (1–190)	147		Overall distance to frontier (DTF) score (0–100)	50.68	Population	15,129,273
	Starting a business (rank)	90	,	Getting credit (rank)	139	Trading across borders (rank)	130
	DTF score for starting a business (0–100)	86.07		DTF score for getting credit (0–100)	30.00	DTF score for trading across borders (0–100)	60.85
	Procedures (number)	4		Strength of legal rights index (0–12)	6	Time to export	
	Time (days) Cost (% of income per capita)	6 62.7		Depth of credit information index (0–8) Credit bureau coverage (% of adults)	0 0.6	Documentary compliance (hours) Border compliance (hours)	26 61
	Minimum capital (% of income per capita)	4.7		Credit bureau coverage (% of adults) Credit registry coverage (% of adults)	0.6	Cost to export	01
						Documentary compliance (US\$)	96
	Dealing with construction permits (rank)	139		Protecting minority investors (rank)	137	Border compliance (US\$)	547
	DTF score for dealing with construction permits (0–100) Procedures (number)	61.47 13		DTF score for protecting minority investors (0–100) Extent of disclosure index (0–10)	41.67 7	Time to import Documentary compliance (hours)	72
	Time (days)	202		Extent of director liability index (0-10)	1	Border compliance (hours)	53
	Cost (% of warehouse value) Building quality control index (0–15)	7.6 10.0		Ease of shareholder suits index (0–10) Extent of shareholder rights index (0–10)	6 5	Cost to import Documentary compliance (US\$)	545
	Building quality control index (0–13)	10.0		Extent of shareholder rights index (0–10) Extent of ownership and control index (0–10)	4	Border compliance (US\$)	702
	Getting electricity (rank)	162		Extent of corporate transparency index (0–10)	2		
	DTF score for getting electricity (0–100) Procedures (number)	44.51	~	Paying taxes (rank)	174	Enforcing contracts (rank) DTF score for enforcing contracts (0–100)	144 48.15
	Time (days)	75		DTF score for paying taxes (0–100)	43.70	Time (days)	740
	Cost (% of income per capita)	3,822.3		Payments (number per year)	58	Cost (% of claim)	36.4
	Reliability of supply and transparency of tariffs index (0–8)	0		Time (hours per year) Total tax rate (% of profit)	441 45.1	Quality of judicial processes index (0–18)	6.5
V	Registering property (rank)	142		Postfiling index (0–100)	54.32	✓ Resolving insolvency (rank)	101
	DTF score for registering property (0–100)	49.60				DTF score for resolving insolvency (0–100)	40.74
	Procedures (number) Time (days)	5 71				Time (years) Cost (% of estate)	3.0 20.0
	Cost (% of property value)	10.2				Recovery rate (cents on the dollar)	23.4
	Quality of land administration index (0–30)	10.0				Strength of insolvency framework index (0–16)	9.0
	SERBIA	47		Europe & Central Asia	72.20	GNI per capita (US\$)	5,500
	Ease of doing business rank (1–190)	47		Overall distance to frontier (DTF) score (0–100)	72.29	Population	7,098,247
~	Starting a business (rank)	47		Getting credit (rank)	44	Trading across borders (rank)	23
	DTF score for starting a business (0–100) Procedures (number)	91.67 5		DTF score for getting credit (0–100) Strength of legal rights index (0–12)	65.00 6	DTF score for trading across borders (0–100) Time to export	96.64
	Time (days)	7		Depth of credit information index (0–8)	7	Documentary compliance (hours)	2
	Cost (% of income per capita)	6.5		Credit bureau coverage (% of adults)	100.0	Border compliance (hours) Cost to export	4
	Minimum capital (% of income per capita)	0.0		Credit registry coverage (% of adults)	0.0	Documentary compliance (US\$)	35
V	Dealing with construction permits (rank)	36		Protecting minority investors (rank)	70	Border compliance (US\$)	47
	DTF score for dealing with construction permits (0–100) Procedures (number)	76.30 12		DTF score for protecting minority investors (0–100) Extent of disclosure index (0–10)	56.67 4	Time to import Documentary compliance (hours)	3
	Time (days)	156		Extent of disclosure index (0—10) Extent of director liability index (0—10)	6	Border compliance (hours)	4
	Cost (% of warehouse value)	3.2		Ease of shareholder suits index (0–10)	5	Cost to import	
	Building quality control index (0–15)	13.0		Extent of shareholder rights index (0–10) Extent of ownership and control index (0–10)	6 7	Documentary compliance (US\$) Border compliance (US\$)	35 52
	Getting electricity (rank)	92		Extent of corporate transparency index (0–10)	6	porter compliance (054)	32
	DTF score for getting electricity (0–100)	69.93				Enforcing contracts (rank)	61
	Procedures (number) Time (days)	5 125		Paying taxes (rank) DTF score for paying taxes (0–100)	78 74.36	DTF score for enforcing contracts (0–100) Time (days)	61.41 635
	Cost (% of income per capita)	235.8		Payments (number per year)	33	Cost (% of claim)	40.8
	Reliability of supply and transparency of tariffs index (0–8)	5		Time (hours per year)	225.5	Quality of judicial processes index (0–18)	13.0
	Registering property (rank)	56		Total tax rate (% of profit) Postfiling index (0–100)	39.7 94.00	Resolving insolvency (rank)	47
•	DTF score for registering property (0–100)	71.31		gac.x (0 100)	5 7.00	DTF score for resolving insolvency (0–100)	59.66
	Procedures (number)	6				Time (years)	2.0
	Time (days) Cost (% of property value)	21 2.8				Cost (% of estate) Recovery rate (cents on the dollar)	20.0 32.5
	Quality of land administration index (0–30)	16.5				Strength of insolvency framework index (0–16)	13.5
						<u> </u>	

✗ Change making it more difficult to do business

CENCUELLEC			m making it ea	sier to do business	
SEYCHELLES Ease of doing business rank (1–190)	93	Sub-Saharan Africa Overall distance to frontier (DTF) score (0–100)	61.21	GNI per capita (US\$) Population	14,760 92,900
Starting a business (rank)	137	Getting credit (rank)	118	Trading across borders (rank)	84
DTF score for starting a business (0–100)	78.64	DTF score for getting credit (0–100)	40.00	DTF score for trading across borders (0–100)	71.79
Procedures (number)	9 32	Strength of legal rights index (0–12)	2	Time to export	44
Time (days) Cost (% of income per capita)	13.4	Depth of credit information index (0–8) Credit bureau coverage (% of adults)	6 0.0	Documentary compliance (hours) Border compliance (hours)	44 82
Minimum capital (% of income per capita)	0.0	Credit registry coverage (% of adults)	100.0	Cost to export	02
				Documentary compliance (US\$)	115
Dealing with construction permits (rank) DTF score for dealing with construction permits (0–100)	146	Protecting minority investors (rank) DTF score for protecting minority investors (0–100)	106 50.00	Border compliance (US\$)	332
Procedures (number)	60.22 17	Extent of disclosure index (0–10)	30.00	Time to import Documentary compliance (hours)	33
Time (days)	151	Extent of director liability index (0–10)	8	Border compliance (hours)	97
Cost (% of warehouse value)	0.4	Ease of shareholder suits index (0–10)	5	Cost to import	
Building quality control index (0–15)	4.0	Extent of shareholder rights index (0–10) Extent of ownership and control index (0–10)	4 5	Documentary compliance (US\$) Border compliance (US\$)	93 341
Getting electricity (rank)	140	Extent of corporate transparency index (0—10)	4	Border compliance (03\$)	341
DTF score for getting electricity (0–100)	54.69			Enforcing contracts (rank)	129
Procedures (number)	6	Paying taxes (rank)	32	DTF score for enforcing contracts (0–100)	51.25
Time (days) Cost (% of income per capita)	137 364.9	DTF score for paying taxes (0–100) Payments (number per year)	84.66 29	Time (days) Cost (% of claim)	915 15.4
Reliability of supply and transparency of tariffs index (0–8)	2	Time (hours per year)	85	Quality of judicial processes index (0–18)	6.5
		Total tax rate (% of profit)	30.1		
Registering property (rank)	66	Postfiling index (0–100)	93.19	Resolving insolvency (rank)	62
DTF score for registering property (0–100)	68.67			DTF score for resolving insolvency (0–100)	52.14
Procedures (number) Time (days)	4 33			Time (years) Cost (% of estate)	2.0 11.0
Cost (% of property value)	7.0			Recovery rate (cents on the dollar)	38.8
Quality of land administration index (0-30)	18.5			Strength of insolvency framework index (0-16)	10.0
SIERRA LEONE		Sub-Saharan Africa		GNI per capita (US\$)	630
Ease of doing business rank (1–190)	148	Overall distance to frontier (DTF) score (0–100)	50.23	Population	6,453,184
✓ Starting a business (rank)	87	Getting credit (rank)	157	Trading across borders (rank)	169
DTF score for starting a business (0–100)	86.48	DTF score for getting credit (0–100)	25.00	DTF score for trading across borders (0–100)	42.07
Procedures (number)	6	Strength of legal rights index (0–12)	5	Time to export	124
Time (days) Cost (% of income per capita)	10 30.3	Depth of credit information index (0–8) Credit bureau coverage (% of adults)	0 0.0	Documentary compliance (hours) Border compliance (hours)	134 55
Minimum capital (% of income per capita)	0.0	Credit bureau coverage (% of adults) Credit registry coverage (% of adults)	1.6	Cost to export	33
				Documentary compliance (US\$)	227
Dealing with construction permits (rank)	132	Protecting minority investors (rank)	87	Border compliance (US\$)	552
DTF score for dealing with construction permits (0–100) Procedures (number)	62.06 16	DTF score for protecting minority investors (0–100) Extent of disclosure index (0–10)	53.33 6	Time to import	137
Time (days)	166	Extent of disclosure index (0–10) Extent of director liability index (0–10)	8	Documentary compliance (hours) Border compliance (hours)	182
Cost (% of warehouse value)	2.8	Ease of shareholder suits index (0–10)	6	Cost to import	102
Building quality control index (0–15)	7.0	Extent of shareholder rights index (0–10)	5	Documentary compliance (US\$)	387
Getting electricity (rank)	176	Extent of ownership and control index (0–10) Extent of corporate transparency index (0–10)	2 5	Border compliance (US\$)	782
DTF score for getting electricity (0–100)	33.58	extent of corporate transparency index (0–10)	J	Enforcing contracts (rank)	100
Procedures (number)	8	Paying taxes (rank)	87	DTF score for enforcing contracts (0–100)	55.92
Time (days)	82	DTF score for paying taxes (0–100)	72.63	Time (days)	515
Cost (% of income per capita) Reliability of supply and transparency of tariffs index (0–8)	4,417.3 0	Payments (number per year) Time (hours per year)	34 343	Cost (% of claim) Quality of judicial processes index (0–18)	39.5 8.0
reliability of supply and dansparency of tarms mack (o 'o'	O	Total tax rate (% of profit)	31.0	Quality of Judicial processes mack (o 10)	0.0
Registering property (rank)	163	Postfiling index (0–100)	94.50	Resolving insolvency (rank)	148
DTF score for registering property (0–100)	43.47			DTF score for resolving insolvency (0–100)	27.76
Procedures (number) Time (days)	7 56			Time (years) Cost (% of estate)	2.3 42.0
Cost (% of property value)	10.7			Recovery rate (cents on the dollar)	10.9
Quality of land administration index (0–30)	6.5			Strength of insolvency framework index (0–16)	7.0
SINGAPORE		East Asia & Pacific		GNI per capita (US\$)	52,090
Ease of doing business rank (1–190)	2	Overall distance to frontier (DTF) score (0–100)	85.05	Population	5,535,002
Starting a business (rank)	6	Getting credit (rank)	20	Trading across borders (rank)	41
DTF score for starting a business (0–100)	96.49	DTF score for getting credit (0–100)	75.00	DTF score for trading across borders (0–100)	89.30
Procedures (number)	3	Strength of legal rights index (0–12)	8	Time to export	
Time (days) Cost (% of income per capita)	2.5 0.6	Depth of credit information index (0–8) Credit bureau coverage (% of adults)	7 65.7	Documentary compliance (hours) Border compliance (hours)	2 12
Minimum capital (% of income per capita)	0.0	Credit bureau coverage (% of adults) Credit registry coverage (% of adults)	0.0	Cost to export	12
minimum capital (70 of meome per capita)	0.0	create registry coverage (70 or addits)	0.0	Documentary compliance (US\$)	37
✓ Dealing with construction permits (rank)	10	Protecting minority investors (rank)	1	Border compliance (US\$)	335
DTF score for dealing with construction permits (0–100)	81.75	DTF score for protecting minority investors (0–100) Extent of disclosure index (0–10)	83.33	Time to import	2
Procedures (number) Time (days)	9 48	Extent of disclosure index (U=10) Extent of director liability index (0=10)	10 9	Documentary compliance (hours) Border compliance (hours)	3 35
Cost (% of warehouse value)	6.1	Ease of shareholder suits index (0–10)	9	Cost to import	33
Building quality control index (0–15)	12.0	Extent of shareholder rights index (0-10)	8	Documentary compliance (US\$)	40
Getting electricity (rank)	10	Extent of ownership and control index (0–10) Extent of corporate transparency index (0–10)	6 8	Border compliance (US\$)	220
DTF score for getting electricity (0–100)	91.32	extent of corporate transparency much (o 10)		Enforcing contracts (rank)	2
Procedures (number)	4	✓ Paying taxes (rank)	8	DTF score for enforcing contracts (0–100)	83.61
Time (days)	30	DTF score for paying taxes (0–100)	91.85	Time (days)	164
Cost (% of income per capita) Reliability of supply and transparency of tariffs index (0–8)	25.8 7	Payments (number per year) Time (hours per year)	5 66.5	Cost (% of claim) Quality of judicial processes index (0–18)	25.8 15.0
remarking or supply and datispateticy of tailins lines (0-6)	,	Total tax rate (% of profit)	19.1	Quality of Judicial processes filldex (0-10)	15.0
✓ Registering property (rank)	19	Postfiling index (0–100)	73.43	Resolving insolvency (rank)	29
DTF score for registering property (0–100)	83.58			DTF score for resolving insolvency (0–100)	74.31
Procedures (number) Time (days)	6 4.5			Time (years) Cost (% of estate)	0.8 4.0
Cost (% of property value)	2.9			Recovery rate (cents on the dollar)	88.7
Quality of land administration index (0–30)	29.0			Strength of insolvency framework index (0–16)	8.5

SLOVAK REPUBLIC			n making it ea	sier to do business X Change making it more diffi	
SLOVAK REPUBLIC Ease of doing business rank (1–190)	33	OECD high income Overall distance to frontier (DTF) score (0–100)	75.61	GNI per capita (US\$) Population	17,310 5,424,050
Starting a business (rank)	68	Getting credit (rank)	44	Trading across borders (rank)	1
DTF score for starting a business (0–100)	88.62	DTF score for getting credit (0–100)	65.00	DTF score for trading across borders (0–100)	100.00
Procedures (number) Time (days)	6 11.5	Strength of legal rights index (0–12) Depth of credit information index (0–8)	7 6	Time to export Documentary compliance (hours)	1
Cost (% of income per capita)	1.2	Credit bureau coverage (% of adults)	76.4	Border compliance (hours)	0
Minimum capital (% of income per capita)	17.8	Credit registry coverage (% of adults)	3.1	Cost to export	
Dealing with construction permits (rank)	103	Protecting minority investors (rank)	87	Documentary compliance (US\$) Border compliance (US\$)	0
DTF score for dealing with construction permits (0–100)	67.82	DTF score for protecting minority investors (0–100)	53.33	Time to import	
Procedures (number) Time (days)	10 286	Extent of disclosure index (0–10) Extent of director liability index (0–10)	3 4	Documentary compliance (hours) Border compliance (hours)	1 0
Cost (% of warehouse value)	0.1	Ease of shareholder suits index (0–10)	7	Cost to import	U
Building quality control index (0-15)	10.0	Extent of shareholder rights index (0–10)	6	Documentary compliance (US\$)	0
Getting electricity (rank)	53	Extent of ownership and control index (0–10) Extent of corporate transparency index (0–10)	6 6	Border compliance (US\$)	0
DTF score for getting electricity (0–100)	80.31	Extent of corporate transparency mack (o 10)	Ü	Enforcing contracts (rank)	82
Procedures (number)		Paying taxes (rank)	56	DTF score for enforcing contracts (0–100)	58.92
Time (days) Cost (% of income per capita)	121 52.6	DTF score for paying taxes (0–100) Payments (number per year)	80.57 8	Time (days) Cost (% of claim)	705 30.0
Reliability of supply and transparency of tariffs index (0–8)	8	Time (hours per year)	192	Quality of judicial processes index (0–18)	10.5
Demisteries and the family	7	Total tax rate (% of profit)	51.6	Paralaina instalaina (mala)	٦٢
Registering property (rank) DTF score for registering property (0–100)	91.00	Postfiling index (0–100)	89.91	Resolving insolvency (rank) DTF score for resolving insolvency (0–100)	70.53
Procedures (number)	31.00			Time (years)	4.0
Time (days)	16.5			Cost (% of estate)	18.0
Cost (% of property value)	0.0			Recovery rate (cents on the dollar)	55.6
Quality of land administration index (0–30)	26.5			Strength of insolvency framework index (0–16)	13.0
SLOVENIA Ease of doing business rank (1–190)	30	OECD high income Overall distance to frontier (DTF) score (0–100)	76.14	GNI per capita (US\$) Population	22,610 2,063,768
				·	2,003,700
Starting a business (rank)	49	Getting credit (rank)	133	Trading across borders (rank)	100.00
DTF score for starting a business (0–100) Procedures (number)	91.42 4	DTF score for getting credit (0–100) Strength of legal rights index (0–12)	35.00 3	DTF score for trading across borders (0–100) Time to export	100.00
Time (days)	7	Depth of credit information index (0–8)	4	Documentary compliance (hours)	1
Cost (% of income per capita)	0.0	Credit bureau coverage (% of adults)	100.0	Border compliance (hours)	0
Minimum capital (% of income per capita)	40.6	Credit registry coverage (% of adults)	3.1	Cost to export Documentary compliance (US\$)	0
Dealing with construction permits (rank)	80	Protecting minority investors (rank)	9	Border compliance (US\$)	0
DTF score for dealing with construction permits (0–100)	70.32	DTF score for protecting minority investors (0–100)	75.00	Time to import	
Procedures (number)	12	Extent of disclosure index (0–10)	5 9	Documentary compliance (hours)	1 0
Time (days) Cost (% of warehouse value)	224.5 2.7	Extent of director liability index (0–10) Ease of shareholder suits index (0–10)	8	Border compliance (hours) Cost to import	U
Building quality control index (0–15)	12.0	Extent of shareholder rights index (0-10)	9	Documentary compliance (US\$)	0
Casting all states (south)	10	Extent of ownership and control index (0–10)	8	Border compliance (US\$)	0
Open Getting electricity (rank) DTF score for getting electricity (0—100)	16 89.15	Extent of corporate transparency index (0–10)	6	Enforcing contracts (rank)	119
Procedures (number)	5	Paying taxes (rank)	24	DTF score for enforcing contracts (0–100)	52.97
Time (days)	38	DTF score for paying taxes (0–100)	86.55	Time (days)	1,160
Cost (% of income per capita) Reliability of supply and transparency of tariffs index (0–8)	109.8 8	Payments (number per year) Time (hours per year)	10 245	Cost (% of claim) Quality of judicial processes index (0–18)	12.7 10.5
remaining or supply and damsparency or dams mack to by		Total tax rate (% of profit)	31.0	quanty or judicial processes much (o 10)	.0.5
Registering property (rank)	34	Postfiling index (0–100)	95.03	Resolving insolvency (rank)	12
DTF score for registering property (0–100) Procedures (number)	77.05 5			DTF score for resolving insolvency (0–100) Time (years)	83.97 0.8
Time (days)	49.5			Cost (% of estate)	4.0
Cost (% of property value)	2.0			Recovery rate (cents on the dollar)	89.2
Quality of land administration index (0–30)	23.5			Strength of insolvency framework index (0–16)	11.5
SOLOMON ISLANDS Ease of doing business rank (1–190)	104	East Asia & Pacific Overall distance to frontier (DTF) score (0–100)	59.17	GNI per capita (US\$) Population	1,940
` '				•	583,591
Starting a business (rank)	97	Getting credit (rank)	82	Trading across borders (rank)	151
DTF score for starting a business (0–100) Procedures (number)	85.48 7	DTF score for getting credit (0–100) Strength of legal rights index (0–12)	50.00 10	DTF score for trading across borders (0–100) Time to export	53.45
Time (days)	9	Depth of credit information index (0–8)	0	Documentary compliance (hours)	60
Cost (% of income per capita)	28.5	Credit bureau coverage (% of adults)	1.1	Border compliance (hours)	110
Minimum capital (% of income per capita)	0.0	Credit registry coverage (% of adults)	0.0	Cost to export Documentary compliance (US\$)	257
Dealing with construction permits (rank)	63	Protecting minority investors (rank)	106	Border compliance (US\$)	630
DTF score for dealing with construction permits (0–100)	72.76	DTF score for protecting minority investors (0–100)	50.00	Time to import	
Procedures (number)	13	Extent of disclosure index (0–10) Extent of director liability index (0–10)	3 7	Documentary compliance (hours) Border compliance (hours)	37
Time (days) Cost (% of warehouse value)	98 1.2	Ease of shareholder suits index (0–10)	9	Cost to import	108
Building quality control index (0–15)	7.5	Extent of shareholder rights index (0-10)	6	Documentary compliance (US\$)	215
Getting electricity (rank)	80	Extent of ownership and control index (0-10) Extent of corporate transparency index (0-10)	4 1	Border compliance (US\$)	740
DTF score for getting electricity (0–100)	72.53	Extent of corporate transparency flues (0-10)	1	Enforcing contracts (rank)	153
Procedures (number)	4	Paying taxes (rank)	39	DTF score for enforcing contracts (0–100)	44.63
Time (days)	53	DTF score for paying taxes (0–100)	83.58	Time (days)	455
Cost (% of income per capita) Reliability of supply and transparency of tariffs index (0–8)	1,253.7 3	Payments (number per year) Time (hours per year)	34 80	Cost (% of claim) Quality of judicial processes index (0–18)	78.9 9.0
		Total tax rate (% of profit)	32.0		
Registering property (rank)	152	Postfiling index (0–100)	99.08	Resolving insolvency (rank)	138
DTF score for registering property (0–100) Procedures (number)	47.38 10			DTF score for resolving insolvency (0–100) Time (years)	31.90 1.0
	10				
Time (days)	86.5			Cost (% of estate)	38.0
	86.5 4.7 11.0			Cost (% of estate) Recovery rate (cents on the dollar) Strength of insolvency framework index (0—16)	24.4 6.0

✗ Change making it more difficult to do business

				form making it easi	3 3	ficult to do business
	SOMALIA Ease of doing business rank (1–190)	190	Sub-Saharan Africa Overall distance to frontier (DTF) score (0–100)	20.29	GNI per capita (US\$) Population	510 10,787,104
	Starting a business (rank)	184	Getting credit (rank)	185	Trading across borders (rank)	156
	DTF score for starting a business (0–100)	48.71	DTF score for getting credit (0–100)	0.00	DTF score for trading across borders (0–100)	51.60
	Procedures (number) Time (days)	9 70	Strength of legal rights index (0–12) Depth of credit information index (0–8)	0	Time to export Documentary compliance (hours)	73
	Cost (% of income per capita)	176.5	Credit bureau coverage (% of adults)	0.0	Border compliance (hours)	44
	Minimum capital (% of income per capita)	0.0	Credit registry coverage (% of adults)	0.0	Cost to export Documentary compliance (US\$)	350
	Dealing with construction permits (rank)	187	Protecting minority investors (rank)	190	Border compliance (US\$)	495
	DTF score for dealing with construction permits (0–100) Procedures (number)	0.00 NO PRACTICE	DTF score for protecting minority investors (0–100) Extent of disclosure index (0–10)	0.00	Time to import Documentary compliance (hours)	76
	Time (days)	NO PRACTICE	Extent of disclosure index (0–10) Extent of director liability index (0–10)	0	Border compliance (hours)	85
	Cost (% of warehouse value)	NO PRACTICE	Ease of shareholder suits index (0–10)	0	Cost to import	200
	Building quality control index (0–15)	0.0	Extent of shareholder rights index (0–10) Extent of ownership and control index (0–10)	0	Documentary compliance (US\$) Border compliance (US\$)	300 952
	Getting electricity (rank)	188	Extent of corporate transparency index (0–10)	0		
	DTF score for getting electricity (0–100) Procedures (number)	0.00 NO PRACTICE	Paying taxes (rank)	190	Enforcing contracts (rank) DTF score for enforcing contracts (0–100)	109 54.58
	Time (days)	NO PRACTICE	DTF score for paying taxes (0–100)	0.00	Time (days)	575
	Cost (% of income per capita)	NO PRACTICE 0	Payments (number per year)	NO PRACTICE NO PRACTICE	Cost (% of claim)	21.4
	Reliability of supply and transparency of tariffs index (0–8)) 0	Time (hours per year) Total tax rate (% of profit)	NO PRACTICE	Quality of judicial processes index (0–18)	4.5
	Registering property (rank)	148	Postfiling index (0–100)	NO PRACTICE	Resolving insolvency (rank)	169
	DTF score for registering property (0–100)	47.97 5			DTF score for resolving insolvency (0–100)	0.00 NO PRACTICE
	Procedures (number) Time (days)	188			Time (years) Cost (% of estate)	NO PRACTICE
	Cost (% of property value)	1.5			Recovery rate (cents on the dollar)	0.0
	Quality of land administration index (0–30)	7.5			Strength of insolvency framework index (0–16)	0.0
	SOUTH AFRICA Ease of doing business rank (1–190)	74	Sub-Saharan Africa Overall distance to frontier (DTF) score (0–100)	65.20	GNI per capita (US\$) Population	6,050 54,956,920
	` '				·	
~	Starting a business (rank) DTF score for starting a business (0–100)	131 80.47	Getting credit (rank) DTF score for getting credit (0–100)	60.00	Trading across borders (rank) DTF score for trading across borders (0–100)	139 58.01
	Procedures (number)	7	Strength of legal rights index (0–10)	5	Time to export	36.01
	Time (days)	43	Depth of credit information index (0–8)	7	Documentary compliance (hours)	68
	Cost (% of income per capita) Minimum capital (% of income per capita)	0.2 0.0	Credit bureau coverage (% of adults) Credit registry coverage (% of adults)	63.7 0.0	Border compliance (hours) Cost to export	100
					Documentary compliance (US\$)	170
	Dealing with construction permits (rank) DTF score for dealing with construction permits (0–100)	99 68.21	Protecting minority investors (rank) DTF score for protecting minority investors (0–100)	70.00	Border compliance (US\$) Time to import	428
	Procedures (number)	19	Extent of disclosure index (0–10)	8	Documentary compliance (hours)	36
	Time (days)	141	Extent of director liability index (0–10)	8	Border compliance (hours)	144
	Cost (% of warehouse value) Building quality control index (0–15)	0.9 10.0	Ease of shareholder suits index (0–10) Extent of shareholder rights index (0–10)	8	Cost to import Documentary compliance (US\$)	213
			Extent of ownership and control index (0–10)	6	Border compliance (US\$)	657
	OTF score for getting electricity (0–100)	111 63.18	Extent of corporate transparency index (0–10)	4	Enforcing contracts (rank)	113
	Procedures (number)	4	X Paying taxes (rank)	51	DTF score for enforcing contracts (0–100)	54.10
	Time (days) Cost (% of income per capita)	156.1	DTF score for paying taxes (0–100) Payments (number per year)	81.09 7	Time (days) Cost (% of claim)	600
	Reliability of supply and transparency of tariffs index (0–8)	156.1) 0	Time (hours per year)	203	Quality of judicial processes index (0–18)	33.2 7.0
		105	Total tax rate (% of profit)	28.8		50
X	Registering property (rank) DTF score for registering property (0–100)	105 59.03	Postfiling index (0–100)	58.61	Resolving insolvency (rank) DTF score for resolving insolvency (0–100)	50 57.94
	Procedures (number)	7			Time (years)	2.0
	Time (days) Cost (% of property value)	23 7.3			Cost (% of estate) Recovery rate (cents on the dollar)	18.0 35.1
	Quality of land administration index (0–30)	13.5			Strength of insolvency framework index (0–16)	12.5
	SOUTH SUDAN		Sub-Saharan Africa		GNI per capita (US\$)	790
	Ease of doing business rank (1–190)	186	Overall distance to frontier (DTF) score (0-100)	33.48	Population	12,339,812
	Starting a business (rank)	181	Getting credit (rank)	175	Trading across borders (rank)	177
	DTF score for starting a business (0–100)	53.96	DTF score for getting credit (0–100)	10.00	DTF score for trading across borders (0–100)	26.19
	Procedures (number) Time (days)	13 14	Strength of legal rights index (0–12) Depth of credit information index (0–8)	2	Time to export Documentary compliance (hours)	192
	Cost (% of income per capita)	422.4	Credit bureau coverage (% of adults)	0.0	Border compliance (hours)	146
	Minimum capital (% of income per capita)	0.0	Credit registry coverage (% of adults)	0.0	Cost to export	194
	Dealing with construction permits (rank)	178	Protecting minority investors (rank)	179	Documentary compliance (US\$) Border compliance (US\$)	763
	DTF score for dealing with construction permits (0–100)	47.68	DTF score for protecting minority investors (0–100)	28.33	Time to import	260
	Procedures (number) Time (days)	23 124	Extent of disclosure index (0–10) Extent of director liability index (0–10)	2 1	Documentary compliance (hours) Border compliance (hours)	360 179
	Cost (% of warehouse value)	11.1	Ease of shareholder suits index (0–10)	5	Cost to import	
	Building quality control index (0–15)	7.0	Extent of shareholder rights index (0–10) Extent of ownership and control index (0–10)	3	Documentary compliance (US\$) Border compliance (US\$)	350 781
	Getting electricity (rank)	188	Extent of ownership and control index (0–10) Extent of corporate transparency index (0–10)	3		
	DTF score for getting electricity (0–100)	0.00	Paying tayes (rank)	68	Enforcing contracts (rank)	73 F0.01
	Procedures (number) Time (days)	NO PRACTICE NO PRACTICE	Paying taxes (rank) DTF score for paying taxes (0–100)	77.09	DTF score for enforcing contracts (0–100) Time (days)	59.91 228
	Title (days)		Payments (number per year)	37	Cost (% of claim)	30.0
	Cost (% of income per capita)	NO PRACTICE	- 0		(Augustus et indicial processes index (O. 10)	4.0
			Time (hours per year) Total tax rate (% of profit)	210 29.1	Quality of judicial processes index (0–18)	
	Cost (% of income per capita) Reliability of supply and transparency of tariffs index (0–8) Registering property (rank)) 0	Time (hours per year) Total tax rate (% of profit) Postfiling index (0—100)	210 29.1 94.04	Resolving insolvency (rank)	169
	Cost (% of income per capita) Reliability of supply and transparency of tariffs index (0–8) Registering property (rank) DTF score for registering property (0–100)	181 31.64	Total tax rate (% of profit)	29.1	Resolving insolvency (rank) DTF score for resolving insolvency (0–100)	169 0.00
	Cost (% of income per capita) Reliability of supply and transparency of tariffs index (0–8) Registering property (rank) DTF score for registering property (0–100) Procedures (number) Time (days)) 0	Total tax rate (% of profit)	29.1	Resolving insolvency (rank) DTF score for resolving insolvency (0–100) Time (years) Cost (% of estate)	169
	Cost (% of income per capita) Reliability of supply and transparency of tariffs index (0–8) Registering property (rank) DTF score for registering property (0–100) Procedures (number)	181 31.64 9	Total tax rate (% of profit)	29.1	Resolving insolvency (rank) DTF score for resolving insolvency (0–100) Time (years)	169 0.00 NO PRACTICE

SPAIN Ease of doing business rank (1–190)	32	OECD high income Overall distance to frontier (DTF) score (0–100)	75.73	GNI per capita (US\$) Population	28,520 46,418,269
Starting a business (rank)	85	Getting credit (rank)	62	Trading across borders (rank)	1
DTF score for starting a business (0–100)	86.61	DTF score for getting credit (0–100)	60.00	DTF score for trading across borders (0–100)	100.00
Procedures (number)	7	Strength of legal rights index (0–12)	5	Time to export	
Time (days) Cost (% of income per capita)	13 5.0	Depth of credit information index (0–8)	7	Documentary compliance (hours)	1 0
Minimum capital (% of income per capita)	12.9	Credit bureau coverage (% of adults) Credit registry coverage (% of adults)	17.9 49.6	Border compliance (hours) Cost to export	0
William Capital (76 of income per capita)	12.3	Credit registry coverage (70 or addits)	43.0	Documentary compliance (US\$)	0
Dealing with construction permits (rank)	113	Protecting minority investors (rank)	32	Border compliance (US\$)	0
DTF score for dealing with construction permits (0–100)	65.95	DTF score for protecting minority investors (0–100)	65.00	Time to import	
Procedures (number)	13	Extent of disclosure index (0–10)	5	Documentary compliance (hours)	1
Time (days) Cost (% of warehouse value)	205 5.2	Extent of director liability index (0–10) Ease of shareholder suits index (0–10)	6 6	Border compliance (hours)	0
Building quality control index (0–15)	11.0	Extent of shareholder rights index (0–10)	10	Cost to import Documentary compliance (US\$)	0
building quality control index (6-13)	11.0	Extent of ownership and control index (0–10)	4	Border compliance (US\$)	0
Getting electricity (rank)	78	Extent of corporate transparency index (0-10)	8	r (,	
DTF score for getting electricity (0–100)	72.99			✓ Enforcing contracts (rank)	29
Procedures (number)		Paying taxes (rank)	37	DTF score for enforcing contracts (0–100)	69.48
Time (days) Cost (% of income per capita)	107 216.1	DTF score for paying taxes (0–100) Payments (number per year)	83.80	Time (days) Cost (% of claim)	510 18.5
Reliability of supply and transparency of tariffs index (0–8)	8	Time (hours per year)	152	Quality of judicial processes index (0–18)	11.0
reliability of supply and dansparency of tarms index (o o)	o	Total tax rate (% of profit)	49.0	quality of judicial processes mack (o 10)	11.0
Registering property (rank)	50	Postfiling index (0–100)	92.55	Resolving insolvency (rank)	18
DTF score for registering property (0–100)	73.88			DTF score for resolving insolvency (0–100)	79.62
Procedures (number)	5			Time (years)	1.5
Time (days)	12.5			Cost (% of estate)	11.0
Cost (% of property value)	6.1			Recovery rate (cents on the dollar)	78.3
Quality of land administration index (0–30)	22.5			Strength of insolvency framework index (0–16)	12.0
SRI LANKA		South Asia		GNI per capita (US\$)	3,800
Ease of doing business rank (1–190)	110	Overall distance to frontier (DTF) score (0–100)	58.79	Population	20,966,000
Starting a business (rank)	74	Getting credit (rank)	118	Trading across borders (rank)	90
DTF score for starting a business (0–100)	87.52	DTF score for getting credit (0–100)	40.00	DTF score for trading across borders (0–100)	70.70
Procedures (number)	7	Strength of legal rights index (0–12)	2	Time to export	
Time (days)	9	Depth of credit information index (0–8)	6	Documentary compliance (hours)	76
Cost (% of income per capita)	12.2	Credit bureau coverage (% of adults)	57.2	Border compliance (hours)	43
Minimum capital (% of income per capita)	0.0	Credit registry coverage (% of adults)	0.0	Cost to export	50
Dealing with construction permits (rank)	88	✓ Protecting minority investors (rank)	42	Documentary compliance (US\$) Border compliance (US\$)	58 366
DTF score for dealing with construction permits (0–100)	69.31	DTF score for protecting minority investors (0–100)	63.33	Time to import	300
Procedures (number)	13	Extent of disclosure index (0–10)	8	Documentary compliance (hours)	58
Time (days)	115	Extent of director liability index (0-10)	5	Border compliance (hours)	72
Cost (% of warehouse value)	0.4	Ease of shareholder suits index (0–10)	7	Cost to import	
Building quality control index (0–15)	5.5	Extent of shareholder rights index (0–10)	6	Documentary compliance (US\$)	283
Getting electricity (rank)	86	Extent of ownership and control index (0–10) Extent of corporate transparency index (0–10)	6 6	Border compliance (US\$)	300
DTF score for getting electricity (0–100)	71.12	Extent of corporate transparency index (0–10)	0	Enforcing contracts (rank)	163
Procedures (number)	5	Paying taxes (rank)	158	DTF score for enforcing contracts (0–100)	39.31
Time (days)	100	DTF score for paying taxes (0–100)	53.16	Time (days)	1,318
Cost (% of income per capita)	732.1	Payments (number per year)	47	Cost (% of claim)	22.8
Reliability of supply and transparency of tariffs index (0–8)	5	Time (hours per year)	179	Quality of judicial processes index (0–18)	7.5
Paristaving property (reals)	155	Total tax rate (% of profit)	55.2	Peraluing insolvengy (yearly)	75
Registering property (rank) DTF score for registering property (0–100)	46.76	Postfiling index (0–100)	48.85	Resolving insolvency (rank) DTF score for resolving insolvency (0–100)	46.73
Procedures (number)	9			Time (years)	1.7
Time (days)	51			Cost (% of estate)	10.0
Cost (% of property value)	5.1			Recovery rate (cents on the dollar)	46.2
Quality of land administration index (0–30)	3.5			Strength of insolvency framework index (0–16)	7.0
ST. KITTS AND NEVIS		Latin America & Caribbean		GNI per capita (US\$)	15,560
Ease of doing business rank (1–190)	134	Overall distance to frontier (DTF) score (0-100)	53.96	Population	55,572
Starting a business (rank)	92	Getting credit (rank)	157	Trading across borders (rank)	72
DTF score for starting a business (0–100)	85.75	DTF score for getting credit (0–100)	25.00	DTF score for trading across borders (0–100)	79.26
Procedures (number)	7	Strength of legal rights index (0–12)	5	Time to export	
Time (days)	18.5	Depth of credit information index (0–8)	0	Documentary compliance (hours)	48
Cost (% of income per capita)	7.2	Credit bureau coverage (% of adults)	0.0	Border compliance (hours)	27
Minimum capital (% of income per capita)	0.0	Credit registry coverage (% of adults)	0.0	Cost to export	100
Dealing with construction permits (rank)	41	Protecting minority investors (rank)	102	Documentary compliance (US\$) Border compliance (US\$)	100 335
DTF score for dealing with construction permits (0–100)	75.68	DTF score for protecting minority investors (0–100)	51.67	Time to import	333
Procedures (number)	10	Extent of disclosure index (0–10)	4	Documentary compliance (hours)	33
Time (days)	104	Extent of director liability index (0-10)	8	Border compliance (hours)	37
Cost (% of warehouse value)	0.3	Ease of shareholder suits index (0–10)	8	Cost to import	
Building quality control index (0–15)	7.0	Extent of shareholder rights index (0–10)	4	Documentary compliance (US\$)	90
Getting electricity (rank)	90	Extent of ownership and control index (0–10) Extent of corporate transparency index (0–10)	1 6	Border compliance (US\$)	311
DTF score for getting electricity (10–100)	70.09	Extent of corporate transparency index (0-10)	U	Enforcing contracts (rank)	46
Procedures (number)	4	Paying taxes (rank)	143	DTF score for enforcing contracts (0–100)	65.51
Time (days)	18	DTF score for paying taxes (0–100)	57.86	Time (days)	578
Cost (% of income per capita)	241.0	Payments (number per year)	39	Cost (% of claim)	26.6
Reliability of supply and transparency of tariffs index (0–8)	0	Time (hours per year)	203	Quality of judicial processes index (0–18)	11.5
	104	Total tax rate (% of profit)	49.7	Posolving insolvency (renk)	160
Domistavina manauty (von)	184	Postfiling index (0–100)	49.54	Resolving insolvency (rank) DTF score for resolving insolvency (0–100)	169 0.00
Registering property (rank)	28 70				().()()
DTF score for registering property (0–100)	28.79				
	28.79 6 224			Time (years) Cost (% of estate)	NO PRACTICE NO PRACTICE
DTF score for registering property (0–100) Procedures (number)	6			Time (years)	NO PRACTICE

✗ Change making it more difficult to do business

Secret development sent 1-190 Secret Sec	ST. LUCIA		Latin America & Caribbean		GNI per capita (US\$)	7,390
Diffusion for classified Diffusion See See Diffusion S	Ease of doing business rank (1–190)	86		63.13		184,999
Secretary of registering process (F-100) 1.5	Starting a business (rank)					81
The classys of property of the control of co						73.87
Minimum counts for income processing 0.00 Control registery counts 0.00 Control registery	Time (days)					19
Protecting ministry (new tone (1976) 7.52 7.5	Cost (% of income per capita)		Credit bureau coverage (% of adults)			27
Position principal contraction permits (parts) 525 Position principal (parts) 575 Position principal (parts)	Minimum capital (% of income per capita)	0.0	Credit registry coverage (% of adults)	0.0		
Difficulty for Surface Surfa	Dealing with construction permits (rank)	54	Protecting minority investors (rank)	87		
Time (day)						710
Card (%) of none-floore value)						
Billion Continue						27
Ferritar of convention plane description of control inches (6-10) 5 6 6 6 7 7 7 7 7 7 7						9.9
Dit society in general personal processor (1997) Programs (199	banang quanty control mack (c 15)			5		
Proceedings Francisco Section			Extent of corporate transparency index (0–10)	3	- ()	
Time (days)			Paving taxes (rank)	65		
File Processor						
Registering property (only) 31.7						
Segistering property (parks) 914 Parameter (parks) 92 92 93 94 94 94 94 94 94 94	Reliability of supply and transparency of tariffs index (0–8)	6			Quality of judicial processes index (0–18)	11.5
Dif Some for registering prosperty (0-100) 59.16	Registering property (rank)	104			Resolving insolvency (rank)	114
Time (span) 17 17 18 18 18 18 18 18			rostilling mack (or roo)	07.24		
Secretary in the celebrate make (0-30) 15.5						
Starting a business (ank) Carlo (1990) 1.25 Carlo (1990)						
Starting a business rank (1-190) 125 Overall distance to formize (DF) score (0-100) 55.91 Population 126 Overall distance to formize (DF) score (0-100) 55.91 Population 126 Overall distance to formize (DF) score (0-100) 55.91 Population 126 Overall distance to formize (DF) score (0-100) 55.91 Population 126 Populati						
1.5						
Starting a business (ank) 88 Sir is scanning a business (b-100) 86.78 Sir is scanning a business (b-100) 86.78 Sir is scanning a business (b-100) 15 Sir is scanning a business (b-1				55.91		
Diff score for starting a business (0-100) 86.78 Diff score for patting and business (0-100) 7.108 Diff score for patting patting (0-100) 7.108 Diff score for patting patting (0-100) 7.108 Diff score for patting patting (0-100) 1.08 Diff score for patting (0-100) Discorrentary compliance (flours) 7.108 Diff score for patting (0-100) Discorrentary compliance (flours) 7.108 Diff score for patting (0-100) Discorrentary compliance (flours) Discorrentary compliance (flours) Diff score for fleeling with construction permits (0-100) 7.4.4 Diff score for fleeling with construction permits (0-100) 7.4.4 Diff score for fleeling with construction permits (0-100) 7.4.4 Diff score for fleeling with construction permits (0-100) 7.4.4 Diff score for patting deleting (0-100) 8.					•	
Procedures (number) 7 Strength of legal ingits index (0-12) 5 Jime to export					DTE score for trading across borders (0–100)	
Time (days)						/1.00
Minimum capital (% of Income per capital) 0.0 Cedit registry coverage (% of adults) 0.0 Cest to export						72
Dealing with construction permits (cank) 55 Protecting minority investors (rank) 87 80 87 80 87 80 87 87	Cost (% of income per capita)				Border compliance (hours)	28
Pote Protecting minority investors (ank) 55 Protecting minority investors (ank) 52 Protecting minority investors (and protecting minority	Minimum capital (% of income per capita)	0.0	Credit registry coverage (% of adults)	0.0		
Dif score for faeling with construction permits (b-100) 74.42	Dealing with construction normity (vanly)		Duatastian minarity investors (ronk)	0.7		
Precedures (number) 14 Extent of disclosure index (0-10) 4 Documentary compliance (hours) 24						425
Extent of director liability index (0-10) 8 8 8 8 8 8 8 8 8						24
Extent of shareholder rights index (0-10)					Border compliance (hours)	48
Extent of ownership and control index (0-10) 5 Border compliance (US5) 872 DTF score for getting electricity (inah) 85 Entor of ownership and control index (0-10) 3 2 2 2 2 2 2 2 2 2						0.0
Section Sect	Building quality control index (0–15)	8.0				
Diff score for getting electricity (0-100)	Getting electricity (rank)	85			Border compilance (03\$)	0/3
Time (days 5.00	DTF score for getting electricity (0–100)		,			53
Cost (% of income per capita) So. 6 Payments (number per year) 36 Cost (% of claim) 30.3						
Reliability of supply and transparency of tariffs index (0-18) 1 1.5 Time (bours per year) 108 3.3 1.5 1						
Registering property (rank) DTF score for registering property (0-100) 43.10 Postfilling index (0-100) 65.07 Resolving insolvency (rank) DTF score for registering property (0-100) 43.10 Time (days) A7 Postfilling index (0-100) 65.07 Resolving insolvency (rank) DTF score for resolving insolvency (0-100) DTF score for resolving insolvency (0-100) 0.00 Time (days) DTF score for resolving insolvency (rank) DTF score for resolving insolvency (1-100) 0.00 DTF score for resolving insolvency (1-100) 0.00 DTF score for resolving insolvency (rank) DTF score for resolving insolven						
Dif score for registering property (0-100) 43.10 7 7 7 7	remaining or supply and dansparency or tarms mack (or o)	ŭ			quanty or judicial processes mack (o 10)	
Procedures (number) 7			Postfiling index (0–100)	65.07		
Time (days)	DTF score for registering property (0–100)					
Sub-Saharan Africa Sub-Sah						
Sub-Saharan Africa Sub-Sah						0.0
Starting a business (rank) 156 Getting credit (rank) 170 Trading across borders (rank) 180		7.0				0.0
Starting a business (rank) 156 Getting credit (rank) 170 Trading across borders (rank) 184	SUDAN		Sub-Saharan Africa		GNI per capita (US\$)	1.840
DTF score for starting a business (0-100) 73.78 DTF score for getting credit (0-100) 15.00 DTF score for trading across borders (0-100) 19.16 Procedures (number) 10.5 Strength of legal rights index (0-12) 3 Time to export 19.16 Cost (% of income per capita) 25.6 Credit bureau coverage (% of adults) 2.1 Border compliance (hours) 19.16 Minimum capital (% of income per capita) 0.0 Credit registry coverage (% of adults) 0.0 Cost to export Deciminately (construction permits (rank) 145 X Protecting minority investors (rank) 187 Border compliance (US\$) 95.0 DTF score for protecting minority investors (rank) 187 Border compliance (US\$) 95.0 DTF score for protecting minority investors (0-100) 1 Documentary compliance (US\$) 95.0 DTF score for protecting minority investors (0-100) 1 Documentary compliance (hours) 13.7 Documentary compliance	Fase of doing business rank (1–190)					
Procedures (number) 10.5 Strength of legal rights index (0-12) 3 Time to export	Labe of doing Dabiness faint (1 150)	168	Overall distance to frontier (DTF) score (0–100)	44.76	Population	
Time (days) 36.5 Depth of credit information index (0-8) Cost (% of income per capita) 25.6 Credit bureau coverage (% of adults) 25.7 Dealing with construction permits (rank) 25.8 Protecting minority investors (rank) 25.9 DIF score for protecting minority investors (0-100) 25.6 Time (days) 27.0 Extent of disclosure index (0-10) 28.1 Border compliance (IUS\$) 27.0 Extent of disclosure index (0-10) 28.2 Extent of disclosure index (0-10) 29.3 Documentary compliance (US\$) 27.0 Extent of director liability index (0-10) 29.4 Extent of director liability index (0-10) 20.4 Extent of wornership and control index (0-10) 20.4 Extent of ownership and control index (0-10) 21.6 Extent of ownership and control index (0-10) 22. Extent of ownership and control index (0-10) 23. Documentary compliance (US\$) 25. Cost to import 26. Extent of director liability investors (0-100) 26. Extent of ownership and control index (0-10) 27. Extent of ownership and control index (0-10) 28. Extent of overeship and control index (0-10) 29. Extent of corporate transparency index (0-10) 20. Extent of corporate transparency index (0-10) 20. Extent of corporate transparency index (0-10) 21. Extent of corporate transparency index (0-10) 22. Extent of corporate transparency index (0-10) 23. Documentary compliance (US\$) 29. Documentary compliance (US\$) 20. Soft or import 20. Soft in i			Getting credit (rank)		Trading across borders (rank)	40,234,882
Cost (% of income per capita) Cost (% of income per capita) Dealing with construction permits (rank) Dealing with construction permits (rank) Dealing with construction permits (bull to struction permits (bu	Starting a business (rank) DTF score for starting a business (0–100)	156 73.78	Getting credit (rank) DTF score for getting credit (0–100)	170 15.00	Trading across borders (rank) DTF score for trading across borders (0–100)	40,234,88 2
Minimum capital (% of income per capita) Dealing with construction permits (rank) Dealing with construction permits (rank) DTF score for dealing with construction permits (0–100) 15 DTF score for dealing with construction permits (0–100) 15 DTF score for protecting minority investors (rank) DTF score for protecting minority investors (0–100) 15 Extent of disclosure index (0–10) 1 Documentary compliance (bours) 13 Extent of disclosure index (0–10) 1 Documentary compliance (hours) 13 Border compliance (hours) 13 Border compliance (hours) 13 Border compliance (hours) 13 Border compliance (hours) 14 Cost to import 15 Extent of disclosure index (0–10) 1 Border compliance (hours) 1	Starting a business (rank) DTF score for starting a business (0–100) Procedures (number)	156 73.78 10.5	Getting credit (rank) DTF score for getting credit (0–100) Strength of legal rights index (0–12)	170 15.00 3	Trading across borders (rank) DTF score for trading across borders (0–100) Time to export	40,234,882 18 ⁴ 19.16
Dealing with construction permits (rank) 145 DTF score for dealing with construction permits (0-100) 60.52 DTF score for protecting minority investors (rank) DTF score for dealing with construction permits (0-100) 60.52 DTF score for protecting minority investors (0-100) 15 Extent of disclosure index (0-10) 1 Documentary compliance (US\$) 956 DTF score for protecting minority investors (0-100) 1 Documentary compliance (hours) 133 Documentary compliance (US\$) 956 DTF score for protecting minority investors (0-100) 1 Documentary compliance (hours) 133 Documentary compliance (US\$) 956 DTF score for protecting minority investors (0-100) 1 Documentary compliance (hours) 134 Documentary compliance (US\$) 144 Documentary compliance (US\$) 145 Documentary compliance (US\$) 15 Extent of disclosure index (0-10) 1 Border compliance (hours) 144 Documentary compliance (US\$) 145 Documentary compliance (US\$) 15 Cost to import 144 Documentary compliance (US\$) 15 Documentary compliance (US\$) 15 Cost to import 144 Documentary compliance (US\$) 15 Cost to import 144 Documentary compliance (US\$) 15 Documentary compliance (US\$) 15 Cost to import 15 Documentary compliance (US\$) 15 Documentary compliance (U	Starting a business (rank) DTF score for starting a business (0–100) Procedures (number) Time (days)	156 73.78 10.5 36.5	Getting credit (rank) DTF score for getting credit (0–100) Strength of legal rights index (0–12) Depth of credit information index (0–8)	170 15.00 3 0	Trading across borders (rank) DTF score for trading across borders (0–100) Time to export Documentary compliance (hours)	40,234,882 184 19.16
DTF score for dealing with construction permits (0–100) 60.52 DTF score for protecting minority investors (0–100) 21.67 Procedures (number) 15 Extent of disclosure index (0–10) 1 Documentary compliance (hours) 133 Time (days) 270 Extent of director liability index (0–10) 1 Border compliance (hours) 144 Cost (% of warehouse value) 2.2 Building quality control index (0–15) 9.5 Extent of shareholder suits index (0–10) 3 Documentary compliance (US\$) 420 Extent of ownership and control index (0–10) 2 Border compliance (US\$) 1,093 Getting electricity (rank) 113 Extent of corporate transparency index (0–10) 1 Forcedures (number) 5 Paying taxes (rank) 141 DTF score for getting electricity (0–100) 58.39 Time (days) 170 Cost (% of income per capita) 2,686.8 Reliability of supply and transparency of tariffs index (0–8) 3 Time (hours per year) 180 Total tax rate (% of profit) 45.4 Registering property (rank) 89 DTF score for registering property (0–100) 63.61 Procedures (number) 6 Time (days) 11 Cost (% of property value) 2.6 Resolving insolvency (rank) 15 DTF score for registering insolvency (rank) 15 DTF score for registering property (0–100) 63.61 Time (days) 15 DTF score for registering property (0–100) 63.61 Time (days) 15 DTF score for registering property (0–100) 63.61 Time (days) 15 DTF score for registering property (0–100) 63.61 Time (days) 15 DTF score for registering property (0–100) 63.61 Time (days) 15 DTF score for registering property (0–100) 63.61 Time (days) 15 DTF score for registering property (0–100) 63.61 Time (days) 15 DTF score for registering property (0–100) 63.61 Time (days) 15 DTF score for registering property (0–100) 63.61 Time (days) 15 DTF score for registering property (0–100) 63.61 Time (days) 15 DTF score for registering property (0–100) 26.42 Time (0–100) 26.43 Tim	Starting a business (rank) DTF score for starting a business (0–100) Procedures (number) Time (days) Cost (% of income per capita)	156 73.78 10.5 36.5 25.6	Getting credit (rank) DTF score for getting credit (0–100) Strength of legal rights index (0–12) Depth of credit information index (0–8) Credit bureau coverage (% of adults)	170 15.00 3 0 2.1	Trading across borders (rank) DTF score for trading across borders (0–100) Time to export Documentary compliance (hours) Border compliance (hours)	40,234,882 184 19.16
Procedures (number) 15 Extent of disclosure index (0-10) 1 Documentary compliance (hours) 13: Time (days) 270 Extent of director liability index (0-10) 1 Border compliance (hours) 14: Cost (% of warehouse value) 2.2 Ease of shareholder suits index (0-10) 5 Cost to import Extent of shareholder rights index (0-10) 5 Cost to import Extent of shareholder rights index (0-10) 2 Border compliance (US\$) 42: Ease of shareholder rights index (0-10) 5 Cost to import Extent of ownership and control index (0-10) 1 Extent of corporate transparency index (0-10) 1 Extent of corporate transparency index (0-10) 1 DTF score for getting electricity (ank) 1 DTF score for paying taxes (rank) 1 DTF score for enforcing contracts (rank) 1 DTF score for enforcing contracts (0-100) 1 DTF score for paying taxes (0-100) 1 DTF score for paying taxes (0-100) 1 DTF score for paying taxes (0-100) 1 DTF score for enforcing contracts (0-100) 1 DTF score for paying taxes (0-100) 1 DTF score for enforcing contracts (0-100) 1 DTF	Starting a business (rank) DTF score for starting a business (0–100) Procedures (number) Time (days) Cost (% of income per capita) Minimum capital (% of income per capita)	156 73.78 10.5 36.5 25.6 0.0	Getting credit (rank) DTF score for getting credit (0–100) Strength of legal rights index (0–12) Depth of credit information index (0–8) Credit bureau coverage (% of adults) Credit registry coverage (% of adults)	170 15.00 3 0 2.1 0.0	Trading across borders (rank) DTF score for trading across borders (0–100) Time to export Documentary compliance (hours) Border compliance (hours) Cost to export Documentary compliance (US\$)	40,234,883 184 19.10 19.10 428
Time (days) Cost (% of warehouse value) 2.2 Ease of shareholder suits index (0-10) 2.5 Extent of warehouse value) 8uilding quality control index (0-15) 8uilding quality control index (0-15) 8uilding quality control index (0-10) 8uilding quality control index (Starting a business (rank) DTF score for starting a business (0–100) Procedures (number) Time (days) Cost (% of income per capita) Minimum capital (% of income per capita) Dealing with construction permits (rank)	156 73.78 10.5 36.5 25.6 0.0	Getting credit (rank) DTF score for getting credit (0–100) Strength of legal rights index (0–12) Depth of credit information index (0–8) Credit bureau coverage (% of adults) Credit registry coverage (% of adults)	170 15.00 3 0 2.1 0.0	Trading across borders (rank) DTF score for trading across borders (0–100) Time to export Documentary compliance (hours) Border compliance (hours) Cost to export Documentary compliance (US\$) Border compliance (US\$)	40,234,882 184 19.16 190 162 428
Cost (% of warehouse value) Building quality control index (0–15) Building quality control index (0–15) Building quality control index (0–15) Extent of shareholder rights index (0–10) Extent of comership and control index (0–10) Extent of corporate transparency index (0–10) Extent of corporate transparency index (0–10) DTF score for getting electricity (0–100) Extent of convership and control index (0–10) Extent of corporate transparency index (0–10) Extent of shareholder rights index (0–10) Extent of conversity and corporate transparency index (0–10) Enforcing contracts (rank) 144 DIF score for reforcing contracts (0–100) 46.99 Time (days) Time (days) Time (days) Time (hours per year) Total tax rate (% of profit) Enforcing contracts (rank) Enforcing contracts (rank) 145 Enforcing contracts (rank) 147 Enforcing contracts (rank) 144 DIF score for reforcing contracts (0–100) 46.99 Time (days) Time (day	Starting a business (rank) DTF score for starting a business (0–100) Procedures (number) Time (days) Cost (% of income per capita) Minimum capital (% of income per capita) Dealing with construction permits (rank) DTF score for dealing with construction permits (0–100)	156 73.78 10.5 36.5 25.6 0.0	Getting credit (rank) DTF score for getting credit (0–100) Strength of legal rights index (0–12) Depth of credit information index (0–8) Credit bureau coverage (% of adults) Credit registry coverage (% of adults) X Protecting minority investors (rank) DTF score for protecting minority investors (0–100)	170 15.00 3 0 2.1 0.0	Trading across borders (rank) DTF score for trading across borders (0–100) Time to export Documentary compliance (hours) Border compliance (hours) Cost to export Documentary compliance (US\$) Border compliance (US\$) Time to import	40,234,882 184 19.16 190 162 428 950
Extent of ownership and control index (0–10) 2 Border compliance (US\$) 1,093 Getting electricity (rank) 113 Extent of corporate transparency index (0–10) 1 Procedures (number) 5 Paying taxes (rank) 141 DTF score for enforcing contracts (rank) 145 Cost (% of income per capita) 2,686.8 Payments (number per year) 42 Cost (% of claim) 19.8 Payments (number per year) 180 Quality of judicial processes index (0–18) 3.5 Registering property (rank) 89 Postfiling index (0–100) 46.56 Resolving insolvency (rank) 155 Procedures (number) 6 6 Time (days) 2.6 Cost (% of property value) 2.6 Extent of ownership and control index (0–10) 1 Extent of corporate transparency index (0–100) 46.99 Forecedures (rank) 141 DTF score for renforcing contracts (0–100) 46.99 Time (days) 3.5 Cost (% of claim) 19.8 Quality of judicial processes index (0–18) 3.5 Postfiling index (0–100) 46.99 DTF score for registering property (rank) 155 DTF score for resolving insolvency (rank) 155 DTF score for resolving insolvency (0–100) 26.44 Time (days) 2.6 Cost (% of estate) 2.0 Cost (% of property value) 2.6	Starting a business (rank) DTF score for starting a business (0–100) Procedures (number) Time (days) Cost (% of income per capita) Minimum capital (% of income per capita) Dealing with construction permits (rank) DTF score for dealing with construction permits (0–100) Procedures (number)	156 73.78 10.5 36.5 25.6 0.0	Getting credit (rank) DTF score for getting credit (0–100) Strength of legal rights index (0–12) Depth of credit information index (0–8) Credit bureau coverage (% of adults) Credit registry coverage (% of adults) **Protecting minority investors (rank) DTF score for protecting minority investors (0–100) Extent of disclosure index (0–10)	170 15.00 3 0 2.1 0.0 187 21.67	Trading across borders (rank) DTF score for trading across borders (0–100) Time to export Documentary compliance (hours) Border compliance (hours) Cost to export Documentary compliance (US\$) Border compliance (US\$) Time to import Documentary compliance (hours)	40,234,882 184 19.16 190 160 428 950
Getting electricity (rank) DTF score for getting electricity (0–100) 62.10 Procedures (number) 5 Paying taxes (rank) 141 DTF score for paying taxes (rank) 141 DTF score for endiring contracts (rank) 142 DTF score for enforcing contracts (0–100) 46.9° Reliability of supply and transparency of tariffs index (0–8) Registering property (rank) 89 Registering property (rank) 89 Postfling index (0–100) 45.4 Postfling index (0–100) 46.56 Resolving insolvency (rank) 155 DTF score for registering property (0–100) 63.61 Postfling index (0–100) 63.61 Cost (% of property value) 2.6 Cost (% of property value) 31.7 Extent of corporate transparency index (0–10) 15 Enforcing contracts (rank) 144. DTF score for reforcing contracts (0–100) 46.95 Cost (% of claim) 19.8 Cost (% of claim) 19.8 Cost (% of claim) 19.8 Cost (% of property (o–100) 46.56 Resolving insolvency (rank) 155 DTF score for resolving insolvency (rank) 155 DTF score for resolving insolvency (0–100) 26.49 Time (days) 2.6 Cost (% of estate) 2.0 Cost (% of est	Starting a business (rank) DTF score for starting a business (0–100) Procedures (number) Time (days) Cost (% of income per capita) Minimum capital (% of income per capita) Dealing with construction permits (rank) DTF score for dealing with construction permits (0–100) Procedures (number) Time (days) Cost (% of warehouse value)	156 73.78 10.5 36.5 25.6 0.0 145 60.52 15 270 2.2	Getting credit (rank) DTF score for getting credit (0–100) Strength of legal rights index (0–12) Depth of credit information index (0–8) Credit bureau coverage (% of adults) Credit registry coverage (% of adults) X Protecting minority investors (rank) DTF score for protecting minority investors (0–100) Extent of director liability index (0–10) Ease of shareholder suits index (0–10)	170 15.00 3 0 2.1 0.0 187 21.67 1 5	Trading across borders (rank) DTF score for trading across borders (0–100) Time to export Documentary compliance (hours) Border compliance (hours) Cost to export Documentary compliance (US\$) Border compliance (US\$) Time to import Documentary compliance (hours) Border compliance (hours) Cost to import	40,234,882 184 19.16 199 166 428 950 133
Paying taxes (rank) 141 20 20 20 20 20 20 20 2	Starting a business (rank) DTF score for starting a business (0–100) Procedures (number) Time (days) Cost (% of income per capita) Minimum capital (% of income per capita) Dealing with construction permits (rank) DTF score for dealing with construction permits (0–100) Procedures (number) Time (days) Cost (% of warehouse value)	156 73.78 10.5 36.5 25.6 0.0 145 60.52 15 270 2.2	Getting credit (rank) DTF score for getting credit (0–100) Strength of legal rights index (0–12) Depth of credit information index (0–8) Credit bureau coverage (% of adults) Credit registry coverage (% of adults) X Protecting minority investors (rank) DTF score for protecting minority investors (0–100) Extent of disclosure index (0–10) Extent of director liability index (0–10) Extent of shareholder suits index (0–10) Extent of shareholder rights index (0–10)	170 15.00 3 0 2.1 0.0 187 21.67 1 1 5 3	Trading across borders (rank) DTF score for trading across borders (0–100) Time to export Documentary compliance (hours) Border compliance (hours) Cost to export Documentary compliance (US\$) Border compliance (US\$) Time to import Documentary compliance (hours) Border compliance (hours) Cost to import Documentary compliance (hours) Cost to import Documentary compliance (US\$)	40,234,88: 18. 19.16 190 16: 42: 950 13: 14:
Procedures (number) 5 Paying taxes (rank) 141 DTF score for enforcing contracts (0–100) 46.9° Time (days) 70 DTF score for paying taxes (0–100) 58.39 Time (days) 810 Cost (% of income per capita) 2,686.8 Payments (number per year) 42 Cost (% of claim) 19.8 Regliability of supply and transparency of tariffs index (0–8) 3 Time (hours per year) 180 Quality of judicial processes index (0–18) 3.5 Time (hours per year) 45.4 Postfiling index (0–100) 46.56 Resolving insolvency (rank) 150 DTF score for registering property (0–100) 63.61 Procedures (number) 6 Time (days) 11 Cost (% of property value) 2.6 Cost (% of estate) 20.0 Cost (% of property value) 2.6 Recovery rate (cents on the dollar) 31.3	Starting a business (rank) DTF score for starting a business (0–100) Procedures (number) Time (days) Cost (% of income per capita) Minimum capital (% of income per capita) Dealing with construction permits (rank) DTF score for dealing with construction permits (0–100) Procedures (number) Time (days) Cost (% of warehouse value) Building quality control index (0–15)	156 73.78 10.5 36.5 25.6 0.0 145 60.52 15 270 2.2 9.5	Getting credit (rank) DTF score for getting credit (0–100) Strength of legal rights index (0–12) Depth of credit information index (0–8) Credit bureau coverage (% of adults) Credit registry coverage (% of adults) X Protecting minority investors (rank) DTF score for protecting minority investors (0–100) Extent of disclosure index (0–10) Extent of director liability index (0–10) Extent of shareholder suits index (0–10) Extent of ownership and control index (0–10) Extent of ownership and control index (0–10)	170 15.00 3 0 2.1 0.0 187 21.67 1 1 5 3 2	Trading across borders (rank) DTF score for trading across borders (0–100) Time to export Documentary compliance (hours) Border compliance (hours) Cost to export Documentary compliance (US\$) Border compliance (US\$) Time to import Documentary compliance (hours) Border compliance (hours) Cost to import Documentary compliance (hours) Cost to import Documentary compliance (US\$)	40,234,882 184 19.16 190 162 428 950 132 144
Cost (% of income per capita) 2,686.8 Payments (number per year) 180 Quality of judicial processes index (0–18) 180 Quality of judicial processes index (0–18) 3.5 Registering property (rank) 89 Postfiling index (0–100) 45.4 Postfiling index (0–100) 45.5 DTF score for registering property (0–100) 63.61 Procedures (number) 6 Filmine (days) 11 Cost (% of property value) 42 Cost (% of claim) 42 Quality of judicial processes index (0–18) 3.5 Resolving insolvency (rank) 15 DTF score for resolving insolvency (rank) 15 DTF score for resolving insolvency (0–100) 26.4 Time (days) 11 Cost (% of property value) 3.5 Recolving insolvency (rank) 2.6 Cost (% of estate) 2.0 Cost (% of claim) 3.5 Recolving insolvency (rank) 3.5 Cost (% of claim) 4.5.4 Cost (% of claim)	Starting a business (rank) DTF score for starting a business (0–100) Procedures (number) Time (days) Cost (% of income per capita) Minimum capital (% of income per capita) Dealing with construction permits (rank) DTF score for dealing with construction permits (0–100) Procedures (number) Time (days) Cost (% of warehouse value) Building quality control index (0–15) Getting electricity (rank)	156 73.78 10.5 36.5 25.6 0.0 145 60.52 15 270 2.2 9.5	Getting credit (rank) DTF score for getting credit (0–100) Strength of legal rights index (0–12) Depth of credit information index (0–8) Credit bureau coverage (% of adults) Credit registry coverage (% of adults) X Protecting minority investors (rank) DTF score for protecting minority investors (0–100) Extent of disclosure index (0–10) Extent of director liability index (0–10) Extent of shareholder suits index (0–10) Extent of ownership and control index (0–10) Extent of ownership and control index (0–10)	170 15.00 3 0 2.1 0.0 187 21.67 1 1 5 3 2	Trading across borders (rank) DTF score for trading across borders (0–100) Time to export Documentary compliance (hours) Border compliance (hours) Cost to export Documentary compliance (US\$) Border compliance (US\$) Time to import Documentary compliance (hours) Border compliance (hours) Cost to import Documentary compliance (US\$) Border compliance (US\$)	40,234,882 184 19.16 19(16) 428 95(133) 144 42(1,093)
Reliability of supply and transparency of tariffs index (0–8) Time (hours per year) Total tax rate (% of profit) Postfiling index (0–100) A 5.61 Procedures (number) Gas (3.18 Resolving insolvency (rank) DTF score for registering property (0–100) A 6.56 Resolving insolvency (rank) DTF score for resolving insolvency (0–100) A 6.56 Time (years) Cost (% of property value) A 6.56 Resolving insolvency (rank) DTF score for resolving insolvency (0–100) Cost (% of estate) Recovery rate (cents on the dollar) 3.3 A 7.50 A 8.50 A 6.56 A 8.50 A 6.56 A 8.50 A 6.56 A 8.50 A 6.56 A 6.56 A 6.56 A 7.50 A 6.56 A 7.50 A 6.56 A 7.50 A 7.5	Starting a business (rank) DTF score for starting a business (0–100) Procedures (number) Time (days) Cost (% of income per capita) Minimum capital (% of income per capita) Dealing with construction permits (rank) DTF score for dealing with construction permits (0–100) Procedures (number) Time (days) Cost (% of warehouse value) Building quality control index (0–15) Getting electricity (rank) DTF score for getting electricity (0–100) Procedures (number)	156 73.78 10.5 36.5 25.6 0.0 145 60.52 15 270 2.2 9.5	Getting credit (rank) DTF score for getting credit (0–100) Strength of legal rights index (0–12) Depth of credit information index (0–8) Credit bureau coverage (% of adults) Credit registry coverage (% of adults) X Protecting minority investors (rank) DTF score for protecting minority investors (0–100) Extent of disclosure index (0–10) Extent of director liability index (0–10) Exace of shareholder suits index (0–10) Extent of ownership and control index (0–10) Extent of corporate transparency index (0–10) Paying taxes (rank)	170 15.00 3 0 2.1 0.0 187 21.67 1 1 5 3 2 1	Trading across borders (rank) DTF score for trading across borders (0–100) Time to export Documentary compliance (hours) Border compliance (hours) Cost to export Documentary compliance (US\$) Border compliance (US\$) Time to import Documentary compliance (hours) Border compliance (hours) Cost to import Documentary compliance (bours) Enforcing contracts (rank) DTF score for enforcing contracts (0–100)	40,234,88: 18. 19.16 190 16: 42: 950 13: 14: 420 1,09: 14' 46.9
Total tax rate (% of profit) 45.4	Starting a business (rank) DTF score for starting a business (0–100) Procedures (number) Time (days) Cost (% of income per capita) Minimum capital (% of income per capita) Dealing with construction permits (rank) DTF score for dealing with construction permits (0–100) Procedures (number) Time (days) Cost (% of warehouse value) Building quality control index (0–15) Getting electricity (rank) DTF score for getting electricity (0–100) Procedures (number) Time (days)	156 73.78 10.5 36.5 25.6 0.0 145 60.52 15 270 2.2 9.5 113 62.10 5	Getting credit (rank) DTF score for getting credit (0–100) Strength of legal rights index (0–12) Depth of credit information index (0–8) Credit bureau coverage (% of adults) Credit registry coverage (% of adults) X Protecting minority investors (rank) DTF score for protecting minority investors (0–100) Extent of disclosure index (0–10) Extent of director liability index (0–10) Extent of shareholder suits index (0–10) Extent of ownership and control index (0–10) Extent of corporate transparency index (0–10) Paying taxes (rank) DTF score for paying taxes (0–100)	170 15.00 3 0 2.1 0.0 187 21.67 1 1 5 3 2 1	Trading across borders (rank) DTF score for trading across borders (0–100) Time to export Documentary compliance (hours) Border compliance (hours) Cost to export Documentary compliance (US\$) Border compliance (US\$) Time to import Documentary compliance (hours) Border compliance (hours) Cost to import Documentary compliance (US\$) Border compliance (US\$)	40,234,88: 18. 19.16 190 16: 42: 95: 13: 14- 42: 1,09: 14: 46.9 81:
Registering property (rank) 89 Postfiling index (0-100) 46.56 Resolving insolvency (rank) 155 DTF score for registering property (0-100) 63.61 DTF score for registering property (0-100) 63.61 Time (valve) 2.6 Time (days) 11 Cost (% of property value) 2.6 Cost (% of estate) 20.0 Recovery rate (cents on the dollar) 31.7	Starting a business (rank) DTF score for starting a business (0–100) Procedures (number) Time (days) Cost (% of income per capita) Minimum capital (% of income per capita) Dealing with construction permits (rank) DTF score for dealing with construction permits (0–100) Procedures (number) Time (days) Cost (% of warehouse value) Building quality control index (0–15) Getting electricity (rank) DTF score for getting electricity (0–100) Procedures (number) Time (days) Cost (% of income per capita)	156 73.78 10.5 36.5 25.6 0.0 145 60.52 15 270 2.2 9.5 113 62.10 5 70 2,686.8	Getting credit (rank) DTF score for getting credit (0–100) Strength of legal rights index (0–12) Depth of credit information index (0–8) Credit bureau coverage (% of adults) Credit registry coverage (% of adults) X Protecting minority investors (rank) DTF score for protecting minority investors (0–100) Extent of disclosure index (0–10) Extent of director liability index (0–10) Extent of shareholder suits index (0–10) Extent of ownership and control index (0–10) Extent of corporate transparency index (0–10) Paying taxes (rank) DTF score for paying taxes (0–100) Payments (number per year)	170 15.00 3 0 2.1 0.0 187 21.67 1 1 5 3 2 1	Trading across borders (rank) DTF score for trading across borders (0–100) Time to export Documentary compliance (hours) Border compliance (hours) Cost to export Documentary compliance (US\$) Border compliance (US\$) Time to import Documentary compliance (hours) Border compliance (hours) Cost to import Documentary compliance (US\$) Border compliance (US\$) Border compliance (US\$) Border compliance (US\$) Cost (% of claim)	40,234,882 19.16 19.16 428 950 132 144 420 1,093 147 46.91 811 19.8
DTF score for registering property (0–100) 63.61 DTF score for resolving insolvency (0–100) 26.41 Procedures (number) 6 Time (years) 2.1 Inine (days) 11 Cost (% of estate) 20. Cost (% of property value) 2.6 Recovery rate (cents on the dollar) 31.	Starting a business (rank) DTF score for starting a business (0–100) Procedures (number) Time (days) Cost (% of income per capita) Minimum capital (% of income per capita) Dealing with construction permits (rank) DTF score for dealing with construction permits (0–100) Procedures (number) Time (days) Cost (% of warehouse value) Building quality control index (0–15) Getting electricity (rank) DTF score for getting electricity (0–100) Procedures (number) Time (days) Cost (% of income per capita)	156 73.78 10.5 36.5 25.6 0.0 145 60.52 15 270 2.2 9.5 113 62.10 5 70 2,686.8	Getting credit (rank) DTF score for getting credit (0–100) Strength of legal rights index (0–12) Depth of credit information index (0–8) Credit bureau coverage (% of adults) Credit registry coverage (% of adults) X Protecting minority investors (rank) DTF score for protecting minority investors (0–100) Extent of disclosure index (0–10) Ease of shareholder suits index (0–10) Extent of shareholder suits index (0–10) Extent of ownership and control index (0–10) Extent of corporate transparency index (0–10) Paying taxes (rank) DTF score for paying taxes (0–100) Payments (number per year) Time (hours per year)	170 15.00 3 0 2.1 0.0 187 21.67 1 1 5 3 2 1 141 58.39 42 180	Trading across borders (rank) DTF score for trading across borders (0–100) Time to export Documentary compliance (hours) Border compliance (hours) Cost to export Documentary compliance (US\$) Border compliance (US\$) Time to import Documentary compliance (hours) Border compliance (hours) Cost to import Documentary compliance (US\$) Border compliance (US\$) Border compliance (US\$) Border compliance (US\$) Cost (% of claim)	40,234,88: 18. 19.16 19(16: 420 95(13: 14: 420 1,099: 14: 46.9 81(19:4)
Time (days) 11 Cost (% of estate) 20.6 Cost (% of property value) 2.6 Recovery rate (cents on the dollar) 31.7	Starting a business (rank) DTF score for starting a business (0–100) Procedures (number) Time (days) Cost (% of income per capita) Minimum capital (% of income per capita) Dealing with construction permits (rank) DTF score for dealing with construction permits (0–100) Procedures (number) Time (days) Cost (% of warehouse value) Building quality control index (0–15) Getting electricity (rank) DTF score for getting electricity (0–100) Procedures (number) Time (days) Cost (% of income per capita) Reliability of supply and transparency of tariffs index (0–8)	156 73.78 10.5 36.5 25.6 0.0 145 60.52 15 270 2.2 9.5 70 2,686.8 3	Getting credit (rank) DTF score for getting credit (0–100) Strength of legal rights index (0–12) Depth of credit information index (0–8) Credit bureau coverage (% of adults) Credit registry coverage (% of adults) X Protecting minority investors (rank) DTF score for protecting minority investors (0–100) Extent of disclosure index (0–10) Extent of director liability index (0–10) Extent of shareholder suits index (0–10) Extent of ownership and control index (0–10) Extent of corporate transparency index (0–10) Paying taxes (rank) DTF score for paying taxes (0–100) Payments (number per year) Time (hours per year) Total tax rate (% of profit)	170 15.00 3 0 2.1 0.0 187 21.67 1 1 5 3 2 1 141 58.39 42 180 45.4	Trading across borders (rank) DTF score for trading across borders (0–100) Time to export Documentary compliance (hours) Border compliance (hours) Border compliance (US\$) Border compliance (US\$) Border compliance (hours) Border compliance (hours) Cost to import Documentary compliance (hours) Cost to import Documentary compliance (US\$) Border compliance (US\$) Border compliance (US\$) Enforcing contracts (rank) DTF score for enforcing contracts (0–100) Time (days) Cost (% of claim) Quality of judicial processes index (0–18)	40,234,882 184 19.16 190 162 428 950 132 144 420 1,093 810 19.8 3.5
Cost (% of property value) 2.6 Recovery rate (cents on the dollar) 31.7	Starting a business (rank) DTF score for starting a business (0–100) Procedures (number) Time (days) Cost (% of income per capita) Minimum capital (% of income per capita) Dealing with construction permits (rank) DTF score for dealing with construction permits (0–100) Procedures (number) Time (days) Cost (% of warehouse value) Building quality control index (0–15) Getting electricity (rank) DTF score for getting electricity (0–100) Procedures (number) Time (days) Cost (% of income per capita) Reliability of supply and transparency of tariffs index (0–8) Registering property (rank) DTF score for registering property (0–100)	156 73.78 10.5 36.5 25.6 0.0 145 60.52 15 270 2.2 9.5 113 62.10 5 70 2,686.8 3	Getting credit (rank) DTF score for getting credit (0–100) Strength of legal rights index (0–12) Depth of credit information index (0–8) Credit bureau coverage (% of adults) Credit registry coverage (% of adults) X Protecting minority investors (rank) DTF score for protecting minority investors (0–100) Extent of disclosure index (0–10) Extent of director liability index (0–10) Extent of shareholder suits index (0–10) Extent of ownership and control index (0–10) Extent of corporate transparency index (0–10) Paying taxes (rank) DTF score for paying taxes (0–100) Payments (number per year) Time (hours per year) Total tax rate (% of profit)	170 15.00 3 0 2.1 0.0 187 21.67 1 1 5 3 2 1 141 58.39 42 180 45.4	Trading across borders (rank) DTF score for trading across borders (0–100) Time to export Documentary compliance (hours) Border compliance (hours) Cost to export Documentary compliance (US\$) Border compliance (US\$) Time to import Documentary compliance (hours) Border compliance (hours) Cost to import Documentary compliance (US\$) Border compliance (US\$) Enforcing contracts (rank) DTF score for enforcing contracts (0–100) Time (days) Cost (% of claim) Quality of judicial processes index (0–18) Resolving insolvency (rank) DTF score for resolving insolvency (0–100)	40,234,882 184 19.16 190 162 428 950 132 144 420 1,093 147 46.91 810 19.8 3.5 153 26.45
	Starting a business (rank) DTF score for starting a business (0–100) Procedures (number) Time (days) Cost (% of income per capita) Minimum capital (% of income per capita) Dealing with construction permits (rank) DTF score for dealing with construction permits (0–100) Procedures (number) Time (days) Cost (% of warehouse value) Building quality control index (0–15) Getting electricity (rank) DTF score for getting electricity (0–100) Procedures (number) Time (days) Cost (% of income per capita) Reliability of supply and transparency of tariffs index (0–8) Registering property (rank) DTF score for registering property (0–100) Procedures (number)	156 73.78 10.5 36.5 25.6 0.0 145 60.52 15 270 2.2 9.5 113 62.10 5 70 2,686.8 3	Getting credit (rank) DTF score for getting credit (0–100) Strength of legal rights index (0–12) Depth of credit information index (0–8) Credit bureau coverage (% of adults) Credit registry coverage (% of adults) X Protecting minority investors (rank) DTF score for protecting minority investors (0–100) Extent of disclosure index (0–10) Extent of director liability index (0–10) Extent of shareholder suits index (0–10) Extent of ownership and control index (0–10) Extent of corporate transparency index (0–10) Paying taxes (rank) DTF score for paying taxes (0–100) Payments (number per year) Time (hours per year) Total tax rate (% of profit)	170 15.00 3 0 2.1 0.0 187 21.67 1 1 5 3 2 1 141 58.39 42 180 45.4	Trading across borders (rank) DTF score for trading across borders (0–100) Time to export Documentary compliance (hours) Border compliance (hours) Cost to export Documentary compliance (US\$) Border compliance (US\$) Time to import Documentary compliance (hours) Border compliance (hours) Cost to import Documentary compliance (US\$) Border compliance (US\$) Border compliance (US\$) Border compliance (US\$) Enforcing contracts (rank) DTF score for enforcing contracts (0–100) Time (days) Cost (% of claim) Quality of judicial processes index (0–18) Resolving insolvency (rank) DTF score for resolving insolvency (0–100) Time (years)	40,234,882 184 19.16 190 162 428 950 132 144 420 1,093 147 46.91 810 19.8 3.5 26.45 2.0
	Starting a business (rank) DTF score for starting a business (0–100) Procedures (number) Time (days) Cost (% of income per capita) Minimum capital (% of income per capita) Dealing with construction permits (rank) DTF score for dealing with construction permits (0–100) Procedures (number) Time (days) Cost (% of warehouse value) Building quality control index (0–15) Getting electricity (rank) DTF score for getting electricity (0–100) Procedures (number) Time (days) Cost (% of income per capita) Reliability of supply and transparency of tariffs index (0–8) Registering property (rank) DTF score for registering property (0–100) Procedures (number) Time (days)	156 73.78 10.5 36.5 25.6 0.0 145 60.52 15 270 2.2 9.5 70 2,686.8 3 89 63.61 6	Getting credit (rank) DTF score for getting credit (0–100) Strength of legal rights index (0–12) Depth of credit information index (0–8) Credit bureau coverage (% of adults) Credit registry coverage (% of adults) X Protecting minority investors (rank) DTF score for protecting minority investors (0–100) Extent of disclosure index (0–10) Extent of director liability index (0–10) Extent of shareholder suits index (0–10) Extent of ownership and control index (0–10) Extent of corporate transparency index (0–10) Paying taxes (rank) DTF score for paying taxes (0–100) Payments (number per year) Time (hours per year) Total tax rate (% of profit)	170 15.00 3 0 2.1 0.0 187 21.67 1 1 5 3 2 1 141 58.39 42 180 45.4	Trading across borders (rank) DTF score for trading across borders (0–100) Time to export Documentary compliance (hours) Border compliance (hours) Cost to export Documentary compliance (US\$) Border compliance (US\$) Time to import Documentary compliance (hours) Border compliance (hours) Cost to import Documentary compliance (US\$) Border compliance (US\$) Border compliance (US\$) Border compliance (US\$) Enforcing contracts (rank) DTF score for enforcing contracts (0–100) Time (days) Cost (% of claim) Quality of judicial processes index (0–18) Resolving insolvency (rank) DTF score for resolving insolvency (0–100) Time (years) Cost (% of estate)	40,234,882 19.16 19.16 428 955 132 144 420 1,093 147 46.91 810 19.8 3.5 26.44 2.0 2.0

Latin America & Garibbean Latin America & Garibbean South Computer Latin America & Garibbean Latin Ameri	9,300 542,975 78 75.02 12 84 40 468 24 48 40 658 187 25.94 1,715 37.1 3.5 129 34.14 5.0 30.0 8.3 9.5 3,230 1,286,970
DIF score for starting a business (0-100) 1000	75.02 12 84 40 468 24 48 40 658 187 25.94 1,715 37.1 3.5 129 34.14 5.0 30.0 8.3 9.5 3,230 1,286,970 31 92.68
DIF score for starting a business (0-100) 1000	75.02 12 84 40 468 24 48 40 658 187 25.94 1,715 37.1 3.5 129 34.14 5.0 30.0 8.3 3,230 1,286,970 31 92.68
Time (days)	84 40 468 24 48 40 658 187 25.94 1,715 37.1 3.5 129 34.14 5.0 30.0 8.3 9.5 3,230 1,286,970 31 92.68
Cost (% of income per capita)	84 40 468 24 48 40 658 187 25.94 1,715 37.1 3.5 129 34.14 5.0 30.0 8.3 9.5 3,230 1,286,970 31 92.68
Dealing with construction permits (ank) 112 Diff score for dealing with construction permits (ank) 112 Diff score for protecting minority investors (ank) 165 Border compliance (US) Time (days) Cost (% of warehouse value) Cost (% of property value) Cost (% of warehouse value) Cost (% of	40 468 24 48 40 658 187 25.94 1,715 37.1 3.5 129 34.14 5.0 30.0 8.3 9.55 3,230 1,286,970
Description	468 24 48 40 658 187 25,94 1,715 37.1 3.5 129 34.14 5.0 30.0 8.3 9.5 3,230 1,286,970
DF score for dealing with construction permits (0-100)	24 48 40 658 187 25,94 1,715 37.1 3.5 129 34.14 5.0 30.0 8.3 9.5 3,230 1,286,970
Procedures (number) Time (days) 223 Extent of disclosure index (0-10) Cost (% of warehouse value) 02 Ease of shareholder suits index (0-10) 64 Building quality control index (0-15) 65.5 Extent of sincholder inghis index (0-10) 64 Building quality control index (0-15) 65.5 Extent of shareholder suits index (0-10) 64 Building quality control index (0-10) 65.4 Building quality control index (0-10) 71.51 Procedures (number) 71.52 Registering property (rank) 71.53 Registering property (rank) 71.54 Registering property (rank) 71.55 Registering property (rank) 71.56 DIF score for registering property (0-100) 71.57 Registering property (nank) 71.56 DIF score for registering property (0-100) 71.57 Registering property (nank) 71.56 DIF score for registering property (0-100) 71.57 Registering property (nank) 71.56 DIF score for registering property (0-100) 71.57 Registering property (nank) 71.56 DIF score for registering property (0-100) 71.57 Registering property (nank) 71.56 DIF score for registering property (0-100) 71.57 Registering property (nank) 71.56 DIF score for registering property (0-100) 71.57 Registering property (0-	48 40 658 187 25,94 1,715 37.1 3.5 129 34.14 5.0 30.0 8.3 9.5 3,230 1,286,970 31 92.68
Cost (% of warehouse value) Building quality control index (0-15) 6.5 Extent of Shareholder sints index (0-10) 8.8 Documentary compliance (USS) Extent of ownership and control index (0-10) 8.7 Extent of ownership and control index (0-10) 9.7 Extent of ownership and control index (0-10) 9.7 Extent of oxnership and control index (0-10) 9.7 Extent of oxnership and control index (0-10) 9.7 Extent of oxnership and control index (0-10) 9.7 Extent of corporate transparency index (0-10) 9.7 Extent of oxnership and control index	40 658 187 25,94 1,715 37.1 3.5 129 34.14 5.0 30.0 8.3 9.5 3,230 1,286,970
Building quality control index (0-15) 6.5 Extent of Shareholder rights index (0-10) 8	658 187 25.94 1,715 37.1 3.5 129 34.14 5.0 30.0 8.3 9.5 3,230 1,286,970 31 92.68
Getting electricity (ank) 84 DIF score for getting electricity (0-100) 71.51 Procedures (number) 4 Imine (days) 113 Cost (% of income per capita) 113 Registering property (ank) 176 DIF score for registering property (ank) 176 DIF score for registering property (benown and the context of the	658 187 25.94 1,715 37.1 3.5 129 34.14 5.0 30.0 8.3 9.5 3,230 1,286,970 31 92.68
DIF score for getting electricity (0–100) 7.1.5.1 Procedures (number) 4 Paying taxes (cank) 103 DIF score for paying taxes (0–100) 69.44 Time (days) 113 DIF score for paying taxes (0–100) 69.44 Time (days) 113 DIF score for paying taxes (0–100) 69.44 Time (days) 199 Registering property (rank) 176 DIF score for registering property (rank) 176 Postfiling index (0–100) 48.39 Procedures (number) 6 DIF score for registering property (rank) 106 Cost (% of property value) 13.7 Cost (% of property value) 13.7 Cost (% of property value) 13.7 Starting a business rank (1–190) 111 Overall distance to frontier (DIF) score (0–100) 58.34 Procedures (number) 12 Starting a business (0–100) 74.32 DIF score for stating a business (0–100) 74.32 DIF score for stating a business (0–100) 74.32 DIF score for stating a busines (0–100) 74.33 Diff score for stating a busines (0–100) 74.33 Diff score for dealing with construction permits (0–100) 68.96 Dealing with construction permits (0–100) 68.96 DIF score for dealing with construction permits (0–100) 68.96 DIF score for stating a busines (0–100) 74.55 DIF score for getting minority investors (1–100) 74.55 DIF score for getting electricity (0–100) 75.99 DIF score	25.94 1,715 37.1 3.5 129 34.14 5.0 30.0 8.3 9.5 3,230 1,286,970 31 92.68
Procedures (number) Ilme (days) Cost (% of income per capita) Cost (% of property (rank) Cost (% of property (rank) Cost (% of property (ank) Cost (% of property value) Cost (% of varehouse value) Cost (% of varehouse) Cost (% of varehou	25.94 1,715 37.1 3.5 129 34.14 5.0 30.0 8.3 9.5 3,230 1,286,970 31
Time (days) Cost (% of income per capita) Reliability of supply and transparency of tariffs index (0–8) Registering property (rank) DIF score for registering property (number) Time (days) Registering property (rank) DIF score for registering property (number) Time (days) Cost (% of property value) Time (days) Time (days) Cost (% of property value) Time (days) Time (days	1,715 37.1 3.5 129 34.14 5.0 30.0 8.3 9.5 3,230 1,286,970
Registering property (rank) DIF score for registering property (0–100) 37.52 Time (days) Cost (% of property value) Quality of judicial processes index (0–18) Postfiling index (0–100) Time (days) Cost (% of property value) Quality of judicial processes index (0–18) DIF score for resolving insolvency (rank) DIF score for resolving insolvency (0–100) Time (yars) Cost (% of property value) Quality of judicial processes index (0–10) DIF score for resolving insolvency (rank) DIF score for resolving insolvency (0–100) Time (yars) Cost (% of estate) Recovery rate (cents on the dollar) Strength of insolvency framework index (0–16) Strating a business rank (1–190) 111 Overall distance to frontier (DTF) score (0–100) Strength of legal rights index (0–12) Time (days) Cost (% of income per capita) DIF score for eabiling with construction permits (rank) DIF score for dealing with construction permits (0–100) Bailding quality of judicial processes index (0–18) Time (hours peryear) Time (days) Cost (% of warehouse value) Building quality of judicial processes index (0–10) Time (was) Time (days) Cost (% of warehouse value) Building quality of judicial processes index (0–10) Time (was) Time (days) Cost (% of warehouse value) Building quality of judicial processes index (0–10) Time (days) Time (days) Cost (% of warehouse value) Sub-Saharan Africa Sub-Sahar	3.5 129 34.14 5.0 30.0 8.3 9.5 3,230 1,286,970 31 92.68
Registering property (rank) DIF score for registering property (0-100) 37.52 Procedures (number) Time (days) Cost (% of property value) Quality of land administration index (0-30) 110. SUP-Saharan Africa Ease of doing business rank (1-190) 111 Overall distance to frontier (DTF) score (0-100) Starting a business (rank) DIF score for starting a business (0-100) Procedures (number) 112 Strength of insolvency framework index (0-16) Strength of insolvency framework index (0-16) Strength of insolvency framework index (0-16) Starting a business (rank) DIF score for starting a business (0-100) Procedures (number) 12 Strength of legal rights index (0-12) 4 Time (days) Cost (% of income per capita) 16.6 Credit bureau coverage (% of adults) Credit registry coverage (% of adults) DIF score for dealing with construction permits (rank) DIF score for dealing with construction permits (ank) DIF score for dealing with construction permits (0-100) Bealing with construction permits (0-100) Building quality control index (0-15) Time (days) 137 DIF score for getting electricity (0-100) 130 DIF score for getting electricity (0-100) 147.28 DIF score for getting lectricity (0-100) 157 DIF score for getting lectricity (1-100) 157 DIF score	34.14 5.0 30.0 8.3 9.5 3,230 1,286,970
Registering property (rank) DTF score for registering property (0–100) 37.52 Procedures (number) Time (days) Quality of land administration index (0–30) 10.0 SWAZILAND Ease of doing business rank (1–190) 111 Overall distance to frontier (DTF) score (0–100) Procedures (number) Trading a business (rank) DTF score for starting rank DTF score fo	34.14 5.0 30.0 8.3 9.5 3,230 1,286,970
Procedures (number) Firme (days) Time (days) Time (days) Time (days) Time (days) Tools (% of property value) Quality of land administration index (0–30) Tools (% of property value) Quality of land administration index (0–30) Tools (% of property value) Tools (% of p	5.0 30.0 8.3 9.5 3,230 1,286,970 31 92.68
Time (days) 106 Cost (% of property value) 13.7 Cost (% of warehouse value) 13.7 Cost (% of varehouse value) 13.7 Cost (% of income per capita) 13.7 Cost (% of income per capita) 13.7 Cost (% of of satite) 13.7 Cost (% of of seatite) 13.7 Cost (% of varehouse value) 2.6 Ease of shareholder suits index (0–10) 2.5 Cost (% of warehouse value) 2.6 Ease of shareholder suits index (0–10) 3.7 Cost (% of income per capita) 13.7 Cost (% of income per capita) 13.7 Cost (% of of satite) 13.7 Cost (% of of seatite) 13.7 Cost (% of of income per capita) 13.7 Cost (% of of income per capita) 13.7 Cost (% of of warehouse value) 2.6 Ease of shareholder suits index (0–10) 3.7 Extent of disclosure index (0–10) 4.2 Extent of disclosure index (0–10) 4.2 Extent of corporate transparency index (0–10) 5.0 Cost (% of claim) Cost (% of claim	30.0 8.3 9.5 3,230 1,286,970
Cost (% of property value) Quality of land administration index (0–30) SWAZILAND Ease of doing business rank (1–190) 111 Overall distance to frontier (DTF) score (0–100) Satisting a business (rank) DTF score for starting a business (0–100) Procedures (number) 12 Stength of legal rights index (0–12) Minimum capital (% of income per capita) DTF score for dealing with construction permits (0–100) Boding with construction permits (rank) DTF score for dealing with construction permits (0–100) Frocedures (number) Dealing with construction permits (0–100) Cost (% of warehouse value) DEF score for dealing with construction permits (0–100) DES score for dealing with construction permits (0–15) Time (days) Cost (% of warehouse value) Cost (% of war	8.3 9.5 3,230 1,286,970 31 92.68
Quality of land administration index (0–30) SWAZILAND Ease of doing business rank (1–190) 111 Overall distance to frontier (DTF) score (0–100) Starting a business (rank) DTF score for starting a business (rank) DTF score for starting a business (0–100) 74.32 DTF score for getting credit (10–100) Store (0–100) Time (days) Cost (% of income per capita) DEBUTE score for getting with construction permits (rank) DTF score for dealing with construction permits (rank) DTF score for perticing minority investors (rank) DTF score for dealing with construction permits (0–100) Time (days) DEBUTE score for dealing with construction permits (0–100) Time (days) DEBUTE score for dealing with construction permits (0–100) DESUTE score for protecting minority investors (cnlk) DTF score for protecting minority investors (cnlc) DESUTE score for protecting minority investors (0–100) Time (days) DESUTE score for protecting minority investors (0–100) Time (days) DESUTE SCORE (0–100) DE	9.5 3,230 1,286,970 31 92.68
Starting a business (rank) 154 Getting credit (rank) 82 Trading across borders (rank) DTF score for starting a business (0–100) 74.32 DTF score for getting credit (0–100) 50.00 DTF score for trading across borders (0–100) Procedures (number) 12 Strength of legal rights index (0–12) 4 Time to export Time (days) 30 Depth of credit information index (0–8) 6 Documentary compliance (hours) Credit ingular coverage (% of adults) 46.1 Border compliance (hours) Minimum capital (% of income per capita) 0.3 Credit registry coverage (% of adults) 0.0 Cost to export Documentary compliance (US\$) DTF score for dealing with construction permits (rank) 91 Protecting minority investors (rank) 132 Border compliance (US\$) DTF score for dealing with construction permits (0–100) 68.96 DTF score for protecting minority investors (rank) 132 Border compliance (US\$) DTF score for dealing with construction permits (0–100) 68.96 DTF score for protecting minority investors (0–100) 43.33 Time to import Documentary compliance (US\$) DTF score for dealing with construction permits (0–100) 68.96 DTF score for protecting minority investors (0–100) 43.33 Time to import Documentary compliance (hours)	1,286,970 31 92.68
Starting a business (rank) DTF score for starting a business (0-100) Procedures (number) Time (days) Cost (% of income per capita) DEF score for dealing with construction permits (ank) DTF score for protecting minority investors (rank) DTF score for protecting minority investors (0-100) Extent of disclosure index (0-10) Building quality control index (0-15) Cost (% of warehouse value) Building quality control index (0-15) Time (days) Cost (% of income per capita) 13 DFF score for paying taxes (rank) DTF score for getting electricity (0-100) 50.00 Time (days) Trading across borders (rank) DTF score for tealing across borders (0-100) Time (0ays) Cost (% of income per capita) Time to import Documentary compliance (bours) Cost to export Documentary compliance (US\$) DTF score for protecting minority investors (rank) DTF score for protecting minority investors (0-100) Extent of disclosure index (0-10) Building quality control index (0-15) Time (days) Cost (% of ricome per capita) Time (days) Cost (% of income per capita) Time (days) Cost (% of income per capita) Time (days) Cost (% of income per capita) Time (days) Time (da	31 92.68
DTF score for starting a business (0–100) 74.32 DTF score for getting credit (0–100) 50.00 Procedures (number) 12 Strength of legal rights index (0–12) 4 Time to export Time (days) 30 Depth of credit information index (0–8) 6 Documentary compliance (hours) (Cost (% of income per capita) 16.6 Credit bureau coverage (% of adults) 46.1 Border compliance (hours) (Cost to export Documentary compliance (hours) (Cost to export Documentary compliance (US\$) DTF score for dealing with construction permits (rank) 91 DTF score for dealing with construction permits (0–100) 68.96 DTF score for protecting minority investors (rank) 132 Border compliance (US\$) DTF score for dealing with construction permits (0–100) 68.96 DTF score for protecting minority investors (0–100) 2 Documentary compliance (Hours) (Cost (% of warehouse value) 2.6 Ease of shareholder suits index (0–10) 5 Border compliance (hours) (Cost (% of warehouse value) 2.6 Ease of shareholder suits index (0–10) 6 Cost (% of warehouse value) 157 Extent of shareholder rights index (0–10) 6 Documentary compliance (US\$) (Cost to import Documentary compliance (Hours) (Cost to import Documentary compliance (hours) (Cost (% of warehouse value) (Documentary compliance (hours) (Cost (% of warehouse value) (Documentary compliance (hours) (Cost (% of warehouse value) (Documentary compliance (hours) (Cost to import (Documentary compliance (Hours) (Do	92.68
Procedures (number) 12 Strength of legal rights index (0-12) 4 Time to export Time (days) 30 Depth of credit information index (0-8) 6 Documentary compliance (hours) Cost (% of income per capita) 16.6 Credit bureau coverage (% of adults) 46.1 Border compliance (hours) Minimum capital (% of income per capita) 0.3 Credit registry coverage (% of adults) 0.0 Cost to export Dealing with construction permits (rank) 91 DTF score for dealing with construction permits (0-100) 68.96 Procedures (number) 13 Extent of disclosure index (0-10) 2 Documentary compliance (US\$) Time (days) 116 Extent of director liability index (0-10) 5 Border compliance (hours) Cost (% of warehouse value) 2.6 Ease of shareholder rights index (0-10) 6 Cost to import Building quality control index (0-15) 7.0 Extent of shareholder rights index (0-10) 6 Documentary compliance (Hours) Extent of ownership and control index (0-10) 6 Documentary compliance (hours) Extent of ownership and control index (0-10) 6 Documentary compliance (Hours) Extent of ownership and control index (0-10) 6 Documentary compliance (US\$) Border compliance (Hours) Cost (% of rights index (0-10) 6 Documentary compliance (Hours) Extent of ownership and control index (0-10) 6 Documentary compliance (Hours) Extent of ownership and control index (0-10) 6 Documentary compliance (US\$) Border compliance (US\$) Extent of ownership and control index (0-10) 4 Border compliance (US\$) Border compliance (US\$) Enforcing contracts (rank) DTF score for getting electricity (10-100) 74.65 Time (days) 73.9 Payments (number per year) 33 Cost (% of claim) Reliability of supply and transparency of tariffs index (0-8) 0 Time (hours per year) 122 Quality of judicial processes index (0-18)	
Time (days) Cost (% of income per capita) Minimum capital (% of income per capita) Dealing with construction permits (rank) Procedures (number) Time (days) Dething electricity (rank) DTF score for getting electricity (0–100) Building quality control index (0–15) DTF score for getting electricity (0–100) DTF score for getting electricity (0–100) Accepting minority investors (rank) DTF score for getting electricity (0–100) Accepting minority investors (rank) DTF score for getting electricity (0–100) Accepting minority investors (vank) DTF score for getting electricity (0–100) Accepting minority investors (vank) DTF score for protecting minority investors (vank) DV Documentary compliance (vors) Cost (w of warehouse value) Extent of disclosure index (value) Extent of shareholder suits index (value) Extent of shareh	,
Cost (% of income per capita) Minimum capital (% of income per capita) Dealing with construction permits (rank) DTF score for dealing with construction permits (0–100) Procedures (number) Time (days) Cost (% of warehouse value) Building quality control index (0–15) Cetting electricity (rank) DTF score for getting electricity (0–100) At 7.28 Procedures (number) Time (days) Cost (% of income per capita) At 7.28 Procedures (number) Time (days) DTF score for paying taxes (rank) DTF score for paying taxes (0–100) DTF score for paying taxes (0–100) DTF score for paying taxes (0–100) DTF score for getting electricity (rank) DTF score for getting electricity (nank) Time (days) Cost (% of income per capita) At 7.28 Procedures (number) Time (days) Cost (% of income per capita) At 7.29 Payments (number per year) Time (hours) Cost (% of adults) At 6.1 Border compliance (hours) Cost to export Documentary compliance (hours) Time to import Documentary compliance (hours) Cost to import Documentary compliance (hours) Extent of shareholder rights index (0–10) Extent of ownership and control index (0–10) Extent of ownership and control index (0–10) Extent of ownership and control index (0–10) Extent of ownership and control index (0–10) Extent of ownership and control index (0–10) Extent of ownership and control index (0–10) Extent of ownership and control index (0–10) Extent of ownership and control index (0–10) Extent of ownership and control index (0–10) Extent of ownership and control index (0–10) Extent of ownership and control index (0–10) Extent of ownership and control index (0–10) Extent of ownership and control index (0–10) Extent of ownership and control index (0–10) Extent of ownership and control index (0–10) Extent of ownership and control index (0–10) Extent of ownership and control index (0–10) Extent	4
Minimum capital (% of income per capita) Dealing with construction permits (rank) DTF score for dealing with construction permits (0–100) Procedures (number) Time (days) DG warehouse value) Getting electricity (rank) DTF score for getting electricity (0–100) Time (days) DTF score for getting electricity (0–100) Time (days) Cost (% of income per capita) Cost (% of sexport Documentary compliance (US\$) DTF score for protecting minority investors (0–100) 43.33 Time to import Documentary compliance (hours) Documentary compliance (hours) Extent of director liability index (0–10) Extent of shareholder suits index (0–10) Extent of shareholder rights index (0–10) Extent of ownership and control index (0–10) Extent of corporate transparency index (0–10) Extent of corporate transparency index (0–10) Time (days) Cost (% of income per capita) Time (days) Cost (% of claim) Procedures (number per capita) Time (flours) Payments (number per year) Time (hours) Cost (% of claim) DOCUMENTATION DOCUMENTAT	3
Dealing with construction permits (rank) DTF score for dealing with construction permits (0–100) 68.96 Procedures (number) Time (days) Cost (% of warehouse value) Building quality control index (0–15) Total petricity (rank) DTF score for getting electricity (rank) Procedures (number) Time (days) Time (days) Time (ays) Time (ays) Time (ays) Time (ays) DTF score for potecting minority investors (0–100) Extent of disclosure index (0–10) Extent of disclosure index (0–10) Extent of disclosure index (0–10) Extent of director liability index (0–10) Extent of shareholder suits index (0–10) Extent of shareholder rights index (0–10) Extent of ownership and control index (0–10) Extent of ownership and control index (0–10) Extent of ownership and control index (0–10) Extent of oreporate transparency index (0–10) Extent of oreporate transparency index (0–10) Time (days) Total part of the import Time (days) Total part of with construction permits (uS\$) Time (days) Time (days) Total part of with construction permits (uS\$) Time (hours per year) Procedures (number) Time (hours per year) Time (hours per year) DTF score for poundinace (US\$) Documentary compliance (hours) Cost (% of claim) Time (days) Time (days) Cost (% of claim) Quality of judicial processes index (0–18)	
DTF score for dealing with construction permits (0–100) 68.96 Procedures (number) 13 Extent of disclosure index (0–10) 2 Documentary compliance (hours) Time (days) 116 Extent of director liability index (0–10) 5 Border compliance (hours) Cost (% of warehouse value) 2.6 Ease of shareholder suits index (0–10) 6 Cost to import Building quality control index (0–15) 7.0 Extent of shareholder rights index (0–10) 6 Documentary compliance (US\$) Getting electricity (rank) 157 DTF score for getting electricity (0–100) 47.28 Procedures (number) 6 Paying taxes (rank) 78.9 Payments (number per year) 33 Cost (% of claim) Reliability of supply and transparency of tariffs index (0–8) 0 Time (hours per year) 122 Quality of judicial processes index (0–18)	76
Procedures (number) Time (days) 13 Extent of disclosure index (0-10) 2 Documentary compliance (hours) 116 Extent of director liability index (0-10) 5 Border compliance (hours) Cost (% of warehouse value) 2.6 Ease of shareholder suits index (0-10) Extent of shareholder suits index (0-10) Extent of shareholder rights index (0-10) Extent of swareship and control index (0-10) Extent of ownership and control index (0-10) Extent of corporate transparency index (0-10) 4 Border compliance (US\$) Border compliance (US\$) Border compliance (US\$) Enforcing contracts (rank) DTF score for getting electricity (0-100) 47.28 Procedures (number) 6 Paying taxes (rank) DTF score for paying taxes (rank) Time (days) Cost (% of income per capita) Reliability of supply and transparency of tariffs index (0-8) 0 Time (hours) 2 Documentary compliance (hours) 5 Border compliance (US\$) Enforcing contracts (rank) DTF score for paying taxes (rank) Time (hours) 2 Documentary compliance (hours)	134
Cost (% of warehouse value) Building quality control index (0–15) To Extent of shareholder rights index (0–10) Extent of ownership and control index (0–10) Getting electricity (rank) DTF score for getting electricity (0–100) Procedures (number) Time (days) Cost (% of income per capita) Reliability of supply and transparency of tariffs index (0–8) Ease of shareholder suits index (0–10) Extent of cownership and control index (0–10) Extent of ownership and control index (0–10) Extent of corporate transparency index (0–10) Time (days) Cost (% of income per capita) Reliability of supply and transparency of tariffs index (0–8) Time (hours per year) 122 Quality of judicial processes index (0–18)	4
Building quality control index (0–15) 7.0 Extent of shareholder rights index (0–10) 4 Border compliance (US\$) Enforcing contracts (rank) DTF score for getting electricity (0–100) Fine (days) Cost (% of income per capita) Reliability of supply and transparency of tariffs index (0–8) Time (hours per year) Enforcing contracts (rank) DTF score for enforcing contracts (0–100) Time (hours per year) Time (hours per year) 122 Quality of judicial processes index (0–18)	5
Extent of ownership and control index (0-10) 4 Border compliance (US\$) DTF score for getting electricity (0-100) 47.28 Procedures (number) 6 Paying taxes (rank) 76 Time (days) 137 DTF score for paying taxes (0-100) 74.65 Cost (% of income per capita) 73.9 Payments (number per year) 33 Cost (% of claim) Reliability of supply and transparency of tariffs index (0-8) 0 Time (hours per year) 122 Quality of judicial processes index (0-18)	76
DTF score for getting electricity (0–100) 47.28 Procedures (number) 6 Paying taxes (rank) 76 DTF score for enforcing contracts (0–100) 71.65 Time (days) 73.9 Payments (number per year) 33 Cost (% of claim) Reliability of supply and transparency of tariffs index (0–8) 0 Time (hours per year) 122 Quality of judicial processes index (0–18)	134
Procedures (number) 6 Paying taxes (rank) 76 DTF score for enforcing contracts (0–100) Time (days) 137 DTF score for paying taxes (0–100) 74.65 Time (days) Cost (% of income per capita) 739.9 Payments (number per year) 33 Cost (% of claim) Reliability of supply and transparency of tariffs index (0–8) 0 Time (hours per year) 122 Quality of judicial processes index (0–18)	475
Time (days) Cost (% of income per capita) Reliability of supply and transparency of tariffs index (0–8) 137 DTF score for paying taxes (0–100) 74.65 Time (days) Cost (% of claim) Time (hours per year) 133 Cost (% of claim) Quality of judicial processes index (0–18)	175 33.94
Reliability of supply and transparency of tariffs index (0–8) 0 Time (hours per year) 122 Quality of judicial processes index (0–18)	956
	56.1
Total tax rate (% of profit) 35.1	6.0
Registering property (rank) 117 Postfiling index (0–100) 72.54 Resolving insolvency (rank)	95
DTF score for registering property (0–100) 55.73 DTF score for resolving insolvency (0–100)	42.47
Procedures (number) 9 Time (years) Time (days) 21 Cost (% of estate)	2.0 14.5
Cost (% of property value) 7.1 Recovery rate (cents on the dollar)	38.3
Quality of land administration index (0–30) 14.0 Strength of insolvency framework index (0–16)	7.0
SWEDEN OECD high income GNI per capita (USS)	57,810
Ease of doing business rank (1–190) 9 Overall distance to frontier (DTF) score (0–100) 82.13 Population	9,798,871
Starting a business (rank) 15 Getting credit (rank) 75 Trading across borders (rank)	18
DTF score for starting a business (0–100) 94.64 DTF score for getting credit (0–100) 55.00 DTF score for trading across borders (0–100) Strength of legal rights index (0–12) 6 Time to export	98.04
Procedures (number) 3 Strength of legal rights index (0–12) 6 Time to export Time (days) 7 Depth of credit information index (0–8) 5 Documentary compliance (hours)	1
Cost (% of income per capita) 0.5 Credit bureau coverage (% of adults) 100.0 Border compliance (hours)	2
Minimum capital (% of income per capita) 11.5 Credit registry coverage (% of adults) 0.0 Cost to export	40
Documentary compliance (US\$) Dealing with construction permits (rank) 25 Protecting minority investors (rank) 19 Border compliance (US\$)	40 55
DTF score for dealing with construction permits (0–100) 78.85 DTF score for protecting minority investors (0–100) 71.67 Time to import	33
Procedures (number) 7 Extent of disclosure index (0-10) 8 Documentary compliance (hours)	1
Time (days) 116 Extent of director liability index (0–10) 4 Border compliance (hours) Cost (% of warehouse value) 2.1 Ease of shareholder suits index (0–10) 7 Cost to import	0
Building quality control index (0–15) 9.0 Extent of shareholder rights index (0–10) 9 Documentary compliance (US\$)	0
Extent of ownership and control index (0–10) 8 Border compliance (US\$)	0
Getting electricity (rank) 6 Extent of corporate transparency index (0–10) 7 DTF score for getting electricity (0–100) 96.20 Enforcing contracts (rank)	22
Procedures (number) 3 Paying taxes (rank) 28 DTF score for enforcing contracts (0–100)	72.04
Time (days) 52 DTF score for paying taxes (0–100) 85.28 Time (days)	321
Cost (% of income per capita) Reliability of supply and transparency of tariffs index (0–8) 8 Time (hours per year) 122 Quality of judicial processes index (0–18)	
Total tax rate (% of profit) 49.1	30.4
✓ Registering property (rank) 10 Postfilling index (0–100) 90.75 Resolving insolvency (rank)	
DTF score for registering property (0–100) 90.11 Procedures (number) 1 DTF score for resolving insolvency (0–100) Time (years)	30.4 12.0
Time (days) 7 Cost (% of estate)	30.4 12.0 19 79.44
Cost (% of property value) 4.3 Recovery rate (cents on the dollar)	30.4 12.0
Quality of land administration index (0–30) 27.5 Strength of insolvency framework index (0–16)	30.4 12.0 19 79.44 2.0

✗ Change making it more difficult to do business

CIMITZERI AND			m making it ea	sier to do business	
SWITZERLAND Ease of doing business rank (1–190)	31	OECD high income Overall distance to frontier (DTF) score (0–100)	76.06	GNI per capita (US\$) Population	84,180 8,286,976
Starting a business (rank)	71	Getting credit (rank)	62	Trading across borders (rank)	37
DTF score for starting a business (0–100)	88.39	DTF score for getting credit (0–100)	60.00	DTF score for trading across borders (0–100)	91.79
Procedures (number) Time (days)	6 10	Strength of legal rights index (0–12) Depth of credit information index (0–8)	6 6	Time to export Documentary compliance (hours)	2
Cost (% of income per capita)	2.3	Credit bureau coverage (% of adults)	25.8	Border compliance (hours)	1
Minimum capital (% of income per capita)	25.3	Credit registry coverage (% of adults)	0.0	Cost to export	
Dealing with construction normits (sould)	60	Ductosting minority investors (sould)	106	Documentary compliance (US\$)	75
Dealing with construction permits (rank) DTF score for dealing with construction permits (0–100)	71.74	Protecting minority investors (rank) DTF score for protecting minority investors (0–100)	106 50.00	Border compliance (US\$) Time to import	201
Procedures (number)	13	Extent of disclosure index (0–10)	0	Documentary compliance (hours)	2
Time (days)	156	Extent of director liability index (0–10)	5	Border compliance (hours)	1
Cost (% of warehouse value) Building quality control index (0–15)	0.7 9.0	Ease of shareholder suits index (0–10) Extent of shareholder rights index (0–10)	5 8	Cost to import Documentary compliance (US\$)	75
building quality control index (0–13)	3.0	Extent of smareholder rights index (0–10) Extent of ownership and control index (0–10)	6	Border compliance (US\$)	201
Getting electricity (rank)	7	Extent of corporate transparency index (0-10)	6		
DTF score for getting electricity (0–100)	94.41	Design of Assess (week)	10	Enforcing contracts (rank)	39
Procedures (number) Time (days)	3 39	Paying taxes (rank) DTF score for paying taxes (0–100)	18 88.49	DTF score for enforcing contracts (0–100) Time (days)	67.10 420
Cost (% of income per capita)	58.9	Payments (number per year)	19	Cost (% of claim)	24.0
Reliability of supply and transparency of tariffs index (0–8)	7	Time (hours per year)	63	Quality of judicial processes index (0–18)	9.5
Registering property (rank)	16	Total tax rate (% of profit) Postfiling index (0–100)	28.8 86.56	Resolving insolvency (rank)	45
DTF score for registering property (0–100)	86.12	rostilling index (0=100)	00.50	DTF score for resolving insolvency (0–100)	62.61
Procedures (number)	4			Time (years)	3.0
Time (days)	16			Cost (% of estate)	4.5
Cost (% of property value)	0.3			Recovery rate (cents on the dollar)	46.6
Quality of land administration index (0–30)	23.5			Strength of insolvency framework index (0–16)	12.0
SYRIAN ARAB REPUBLIC Ease of doing business rank (1–190)	173	Middle East & North Africa Overall distance to frontier (DTF) score (0–100)	41.43	GNI per capita (US\$) Population	1,270 18,502,413
` '				•	
X Starting a business (rank) DTF score for starting a business (0–100)	136 78.93	Getting credit (rank) DTF score for getting credit (0—100)	170 15.00	Trading across borders (rank) DTF score for trading across borders (0–100)	176 29.83
Procedures (number)	7.5	Strength of legal rights index (0–12)	13.00	Time to export	29.03
Time (days)	15.5	Depth of credit information index (0-8)	2	Documentary compliance (hours)	48
Cost (% of income per capita)	8.9	Credit bureau coverage (% of adults)	0.0	Border compliance (hours)	84
Minimum capital (% of income per capita)	106.0	Credit registry coverage (% of adults)	7.2	Cost to export Documentary compliance (US\$)	725
Dealing with construction permits (rank)	187	Protecting minority investors (rank)	87	Border compliance (US\$)	1,113
DTF score for dealing with construction permits (0–100)	0.00	DTF score for protecting minority investors (0–100)	53.33	Time to import	
	D PRACTICE D PRACTICE	Extent of disclosure index (0–10) Extent of director liability index (0–10)	7 5	Documentary compliance (hours) Border compliance (hours)	149 141
	O PRACTICE	Ease of shareholder suits index (0–10)	3	Cost to import	141
Building quality control index (0–15)	0.0	Extent of shareholder rights index (0-10)	6	Documentary compliance (US\$)	742
Catting all attitudes (see 1)	151	Extent of ownership and control index (0–10)	5 6	Border compliance (US\$)	828
Getting electricity (rank) DTF score for getting electricity (0–100)	151 51.79	Extent of corporate transparency index (0–10)	-	✓ Enforcing contracts (rank)	159
Procedures (number)	5	Paying taxes (rank)	81	DTF score for enforcing contracts (0–100)	42.58
Time (days)	146	DTF score for paying taxes (0–100)	73.51	Time (days)	872
Cost (% of income per capita) Reliability of supply and transparency of tariffs index (0–8)	312.4 0	Payments (number per year) Time (hours per year)	20 336	Cost (% of claim) Quality of judicial processes index (0–18)	29.3 4.0
heliability of supply and transparency of tariffs index (0-0)	U	Total tax rate (% of profit)	42.7	Quality of Judicial processes fildex (0-10)	4.0
★ Registering property (rank)	154	Postfiling index (0–100)	90.37	Resolving insolvency (rank)	161
DTF score for registering property (0–100)	46.88			DTF score for resolving insolvency (0–100)	22.44
Procedures (number) Time (days)	4 48			Time (years) Cost (% of estate)	4.1 16.0
Cost (% of property value)	27.9			Recovery rate (cents on the dollar)	12.7
Quality of land administration index (0–30)	10.5			Strength of insolvency framework index (0–16)	5.0
TAIWAN, CHINA		East Asia & Pacific		GNI per capita (US\$)	22,267
Ease of doing business rank (1–190)	11	Overall distance to frontier (DTF) score (0–100)	81.09	Population	23,492,074
Starting a business (rank)	19	Getting credit (rank)	62	Trading across borders (rank)	68
DTF score for starting a business (0–100)	94.42	DTF score for getting credit (0–100)	60.00	DTF score for trading across borders (0–100)	80.11
Procedures (number)	3	Strength of legal rights index (0–12)	4	Time to export	21
Time (days) Cost (% of income per capita)	10 2.1	Depth of credit information index (0–8) Credit bureau coverage (% of adults)	8 97.1	Documentary compliance (hours) Border compliance (hours)	31 17
Minimum capital (% of income per capita)	0.0	Credit registry coverage (% of adults)	0.0	Cost to export	
5 II			0.0	Documentary compliance (US\$)	84
Dealing with construction permits (rank) DTF score for dealing with construction permits (0–100)	86.30	Protecting minority investors (rank) DTF score for protecting minority investors (0–100)	70.00	Border compliance (US\$) Time to import	335
Procedures (number)	10	Extent of disclosure index (0–10)	9	Documentary compliance (hours)	41
Time (days)	93	Extent of director liability index (0-10)	5	Border compliance (hours)	47
Cost (% of warehouse value)	0.4	Ease of shareholder suits index (0–10)	6	Cost to import	00
Building quality control index (0–15)	13.0	Extent of shareholder rights index (0–10) Extent of ownership and control index (0–10)	7 6	Documentary compliance (US\$) Border compliance (US\$)	90 389
Getting electricity (rank)	2	Extent of corporate transparency index (0–10)	9	25.4cr compliance (034)	303
DTF score for getting electricity (0–100)	99.44			Enforcing contracts (rank)	14
Procedures (number)	3	Paying taxes (rank)	30	DTF score for enforcing contracts (0–100)	73.49
Time (days) Cost (% of income per capita)	22 41.3	DTF score for paying taxes (0–100) Payments (number per year)	84.78 11	Time (days) Cost (% of claim)	510 17.7
Reliability of supply and transparency of tariffs index (0–8)	8	Time (hours per year)	221	Quality of judicial processes index (0–18)	13.0
Description was a few later		Total tax rate (% of profit)	34.5	December 1 (1)	2.2
Registering property (rank) DTF score for registering property (0–100)	17 83.89	Postfiling index (0–100)	90.82	Resolving insolvency (rank) DTF score for resolving insolvency (0–100)	78.46
Procedures (number)	3			Time (years)	1.9
Time (days)	4			Cost (% of estate)	4.0
Cost (% of property value) Quality of land administration index (0–30)	6.2 28.5			Recovery rate (cents on the dollar) Strength of insolvency framework index (0–16)	81.9 11.0

				m making it e	asier to do business X Change making it more diffic	
TAJIKISTAN Ease of doing business rank (1–190)	128		Europe & Central Asia Overall distance to frontier (DTF) score (0–100)	55.34	GNI per capita (US\$) Population	1,240 8,481,855
X Starting a business (rank)	85		Getting credit (rank)	118	Trading across borders (rank)	144
DTF score for starting a business (0–100)	86.61		DTF score for getting credit (0–100)	40.00	DTF score for trading across borders (0–100)	57.05
Procedures (number) Time (days)	5 22		Strength of legal rights index (0–12) Depth of credit information index (0–8)	1 7	Time to export Documentary compliance (hours)	66
Cost (% of income per capita)	16.8		Credit bureau coverage (% of adults)	35.8	Border compliance (hours)	75
Minimum capital (% of income per capita)	0.0		Credit registry coverage (% of adults)	0.0	Cost to export Documentary compliance (US\$)	330
Dealing with construction permits (rank)	162		Protecting minority investors (rank)	27	Border compliance (US\$)	313
DTF score for dealing with construction permits (0–100) Procedures (number)	54.84 27		DTF score for protecting minority investors (0–100) Extent of disclosure index (0–10)	66.67 8	Time to import Documentary compliance (hours)	126
Time (days)	242		Extent of director liability index (0–10)	6	Border compliance (hours)	108
Cost (% of warehouse value) Building quality control index (0—15)	2.1 12.0		Ease of shareholder suits index (0–10) Extent of shareholder rights index (0–10)	6 9	Cost to import Documentary compliance (US\$)	260
	12.0		Extent of shareholder rights findex (0–10) Extent of ownership and control index (0–10)	4	Border compliance (US\$)	223
Getting electricity (rank)	173		Extent of corporate transparency index (0–10)	7	Enforcing contracts (ronk)	E A
DTF score for getting electricity (0–100) Procedures (number)	35.21 9	V	Paying taxes (rank)	140	Enforcing contracts (rank) DTF score for enforcing contracts (0–100)	54 63.49
Time (days)	133		DTF score for paying taxes (0–100)	58.79	Time (days)	430
Cost (% of income per capita) Reliability of supply and transparency of tariffs index (0–8)	742.5 0		Payments (number per year) Time (hours per year)	12 258	Cost (% of claim) Quality of judicial processes index (0–18)	25.5 8.0
			Total tax rate (% of profit)	65.2		
Registering property (rank) DTF score for registering property (0–100)	97 62.00		Postfiling index (0–100)	41.75	Resolving insolvency (rank) DTF score for resolving insolvency (0–100)	144 28.70
Procedures (number)	6				Time (years)	1.7
Time (days)	37				Cost (% of estate)	9.0
Cost (% of property value) Quality of land administration index (0–30)	2.7 7.5				Recovery rate (cents on the dollar) Strength of insolvency framework index (0–16)	35.9 3.0
TANZANIA			Sub-Saharan Africa		GNI per capita (US\$)	910
Ease of doing business rank (1–190)	132		Overall distance to frontier (DTF) score (0–100)	54.48	Population	53,470,420
Starting a business (rank)	135	V	Getting credit (rank)	44	Trading across borders (rank)	180
DTF score for starting a business (0–100)	79.14		DTF score for getting credit (0–100)	65.00	DTF score for trading across borders (0–100)	20.21
Procedures (number) Time (days)	9 26		Strength of legal rights index (0–12) Depth of credit information index (0–8)	5 8	Time to export Documentary compliance (hours)	96
Cost (% of income per capita)	21.5		Credit bureau coverage (% of adults)	6.5	Border compliance (hours)	96
Minimum capital (% of income per capita)	0.0		Credit registry coverage (% of adults)	0.0	Cost to export Documentary compliance (US\$)	275
Dealing with construction permits (rank)	136		Protecting minority investors (rank)	145	Border compliance (US\$)	1,160
DTF score for dealing with construction permits (0–100)	61.69		DTF score for protecting minority investors (0–100)	40.00	Time to import	240
Procedures (number) Time (days)	18 205		Extent of disclosure index (0–10) Extent of director liability index (0–10)	2 6	Documentary compliance (hours) Border compliance (hours)	240 402
Cost (% of warehouse value)	5.3		Ease of shareholder suits index (0–10)	8	Cost to import	
Building quality control index (0–15)	11.5		Extent of shareholder rights index (0–10) Extent of ownership and control index (0–10)	4 2	Documentary compliance (US\$) Border compliance (US\$)	375 1,350
Getting electricity (rank)	87		Extent of corporate transparency index (0–10)	2	border compilance (054)	1,550
DTF score for getting electricity (0–100) Procedures (number)	70.52 4	J	Paying taxes (rank)	154	Enforcing contracts (rank)	59 61.66
Time (days)	109	^	DTF score for paying taxes (0–100)	54.13	DTF score for enforcing contracts (0–100) Time (days)	515
Cost (% of income per capita)	948.0		Payments (number per year)	53	Cost (% of claim)	14.3
Reliability of supply and transparency of tariffs index (0–8)	4		Time (hours per year) Total tax rate (% of profit)	195 43.9	Quality of judicial processes index (0–18)	6.0
Registering property (rank)	132		Postfiling index (0–100)	47.94	Resolving insolvency (rank)	100
DTF score for registering property (0–100) Procedures (number)	51.37 8				DTF score for resolving insolvency (0–100) Time (years)	41.04 3.0
Time (days)	67				Cost (% of estate)	22.0
Cost (% of property value)	4.4 7.5				Recovery rate (cents on the dollar) Strength of insolvency framework index (0–16)	21.1 9.5
Quality of land administration index (0–30)	7.3		Foot Asia & Posifia		· · · · · · · · · · · · · · · · · · ·	
THAILAND Ease of doing business rank (1–190)	46		East Asia & Pacific Overall distance to frontier (DTF) score (0–100)	72.53	GNI per capita (US\$) Population	5,620 67,959,359
✓ Starting a business (rank)	78	_	Getting credit (rank)	82	Trading across borders (rank)	56
DTF score for starting a business (0–100)	87.01		DTF score for getting credit (0–100)	50.00	DTF score for trading across borders (0–100)	84.10
Procedures (number)	5		Strength of legal rights index (0–12)	3 7	Time to export	11
Time (days) Cost (% of income per capita)	25.5 6.6		Depth of credit information index (0–8) Credit bureau coverage (% of adults)	53.0	Documentary compliance (hours) Border compliance (hours)	11 51
Minimum capital (% of income per capita)	0.0		Credit registry coverage (% of adults)	0.0	Cost to export	
Dealing with construction permits (rank)	42		Protecting minority investors (rank)	27	Documentary compliance (US\$) Border compliance (US\$)	97 223
DTF score for dealing with construction permits (0–100)	75.65		DTF score for protecting minority investors (0–100)	66.67	Time to import	
Procedures (number) Time (days)	17 103		Extent of disclosure index (0–10) Extent of director liability index (0–10)	10 7	Documentary compliance (hours) Border compliance (hours)	4 50
Cost (% of warehouse value)	0.1		Ease of shareholder suits index (0–10)	7	Cost to import	0.0
Building quality control index (0–15)	11.0		Extent of shareholder rights index (0–10) Extent of ownership and control index (0–10)	4 5	Documentary compliance (US\$)	43
Getting electricity (rank)	37		Extent of ownership and control index (0–10) Extent of corporate transparency index (0–10)	5 7	Border compliance (US\$)	233
DTF score for getting electricity (0–100)	83.22				Enforcing contracts (rank)	51
Procedures (number) Time (days)	5 37		Paying taxes (rank) DTF score for paying taxes (0–100)	109 68.68	DTF score for enforcing contracts (0–100) Time (days)	64.54 440
Cost (% of income per capita)	42.5		Payments (number per year)	21	Cost (% of claim)	19.5
Reliability of supply and transparency of tariffs index (0–8)	6		Time (hours per year) Total tax rate (% of profit)	266 32.6	Quality of judicial processes index (0–18)	7.5
Registering property (rank)	68		Postfiling index (0–100)	47.32	✓ Resolving insolvency (rank)	23
DTF score for registering property (0–100) Procedures (number)	68.34 4				DTF score for resolving insolvency (0–100) Time (years)	77.08 1.5
Time (days)	6				Cost (% of estate)	18.0
5 (0) (7.4				Recovery rate (cents on the dollar)	67.7
Cost (% of property value) Quality of land administration index (0–30)	15.0				Strength of insolvency framework index (0–16)	13.0

✗ Change making it more difficult to do business

TIMOR-LESTE		East Asia & Pacific	m making it ea	sier to do business	icult to do business 1,920
Ease of doing business rank (1–190)	175	Overall distance to frontier (DTF) score (0–100)	40.88	Population (033)	1,245,015
Starting a business (rank)	145	Getting credit (rank)	167	Trading across borders (rank)	94
DTF score for starting a business (0–100) Procedures (number)	77.13 4	DTF score for getting credit (0–100) Strength of legal rights index (0–12)	20.00	DTF score for trading across borders (0–100) Time to export	69.90
Time (days)	9	Depth of credit information index (0–8)	4	Documentary compliance (hours)	33
Cost (% of income per capita)	0.5	Credit bureau coverage (% of adults)	0.0	Border compliance (hours)	96
Minimum capital (% of income per capita)	260.1	Credit registry coverage (% of adults)	5.6	Cost to export Documentary compliance (US\$)	100
Dealing with construction permits (rank)	159	Protecting minority investors (rank)	70	Border compliance (US\$)	350
DTF score for dealing with construction permits (0–100)	55.31	DTF score for protecting minority investors (0–100)	56.67	Time to import	
Procedures (number) Time (days)	16 207	Extent of disclosure index (0–10) Extent of director liability index (0–10)	5 4	Documentary compliance (hours) Border compliance (hours)	44 100
Cost (% of warehouse value)	0.5	Ease of shareholder suits index (0-10)	5	Cost to import	
Building quality control index (0–15)	3.0	Extent of shareholder rights index (0–10)	8 7	Documentary compliance (US\$)	115 410
Getting electricity (rank)	112	Extent of ownership and control index (0–10) Extent of corporate transparency index (0–10)	5	Border compliance (US\$)	410
DTF score for getting electricity (0–100)	63.09			Enforcing contracts (rank)	190
Procedures (number) Time (days)	3 93	Paying taxes (rank) DTF score for paying taxes (0–100)	130 60.55	DTF score for enforcing contracts (0–100) Time (days)	6.13 1,285
Cost (% of income per capita)	1,218.0	Payments (number per year)	18	Cost (% of claim)	163.2
Reliability of supply and transparency of tariffs index (0–8)	0	Time (hours per year)	276	Quality of judicial processes index (0–18)	2.5
Registering property (rank)	187	Total tax rate (% of profit) Postfiling index (0–100)	11.2 2.29	Resolving insolvency (rank)	169
DTF score for registering property (0–100)	0.00	rostilling index (0=100)	2.23	DTF score for resolving insolvency (0–100)	0.00
Procedures (number)	NO PRACTICE			Time (years)	NO PRACTICE
	NO PRACTICE			Cost (% of estate)	NO PRACTICE
	NO PRACTICE NO PRACTICE			Recovery rate (cents on the dollar) Strength of insolvency framework index (0–16)	0.0 0.0
	NOTIVACIAL	Sub Calanna Africa		* * * * * * * * * * * * * * * * * * * *	
TOGO Ease of doing business rank (1–190)	154	Sub-Saharan Africa Overall distance to frontier (DTF) score (0–100)	48.57	GNI per capita (US\$) Population	540 7,304,578
Starting a business (rank)	123	✓ Getting credit (rank)	139	✓ Trading across borders (rank)	117
DTF score for starting a business (0–100)	81.71	DTF score for getting credit (0–100)	30.00	DTF score for trading across borders (0–100)	63.66
Procedures (number)	5	Strength of legal rights index (0–12)	6	Time to export	
Time (days)	6 71.2	Depth of credit information index (0–8) Credit bureau coverage (% of adults)	0	Documentary compliance (hours)	11
Cost (% of income per capita) Minimum capital (% of income per capita)	71.2 34.0	Credit bureau coverage (% of adults) Credit registry coverage (% of adults)	0.0 0.5	Border compliance (hours) Cost to export	67
				Documentary compliance (US\$)	25
Dealing with construction permits (rank)	180	Protecting minority investors (rank)	145	Border compliance (US\$)	163
DTF score for dealing with construction permits (0–100) Procedures (number)	45.09 11	DTF score for protecting minority investors (0–100) Extent of disclosure index (0–10)	40.00 7	Time to import Documentary compliance (hours)	180
Time (days)	163	Extent of director liability index (0–10)	1	Border compliance (hours)	168
Cost (% of warehouse value)	14.6	Ease of shareholder suits index (0–10)	5	Cost to import	252
Building quality control index (0–15)	2.5	Extent of shareholder rights index (0–10) Extent of ownership and control index (0–10)	5 4	Documentary compliance (US\$) Border compliance (US\$)	252 612
Getting electricity (rank)	147	Extent of corporate transparency index (0–10)	2	border compilance (054)	012
DTF score for getting electricity (0–100)	52.78	Project According	160	Enforcing contracts (rank)	145
Procedures (number) Time (days)	3 66	✓ Paying taxes (rank) DTF score for paying taxes (0–100)	169 48.22	DTF score for enforcing contracts (0–100) Time (days)	48.10 488
Cost (% of income per capita)	5,508.3	Payments (number per year)	49	Cost (% of claim)	47.5
Reliability of supply and transparency of tariffs index (0–8)	0	Time (hours per year)	216	Quality of judicial processes index (0–18)	5.0
Registering property (rank)	183	Total tax rate (% of profit) Postfiling index (0–100)	48.5 27.79	Resolving insolvency (rank)	87
DTF score for registering property (0–100)	31.40	rostning mack to rooy	27.75	DTF score for resolving insolvency (0–100)	44.69
Procedures (number)	5			Time (years)	3.0
Time (days) Cost (% of property value)	283 9.2			Cost (% of estate) Recovery rate (cents on the dollar)	15.0 30.8
Quality of land administration index (0–30)	6.0			Strength of insolvency framework index (0–16)	9.0
TONGA		East Asia & Pacific		GNI per capita (US\$)	4,067
Ease of doing business rank (1–190)	85	Overall distance to frontier (DTF) score (0–100)	63.58	Population	106,170
Starting a business (rank)	55	Getting credit (rank)	44	Trading across borders (rank)	100
DTF score for starting a business (0–100)	90.85	DTF score for getting credit (0–100)	65.00	DTF score for trading across borders (0–100)	68.20
Procedures (number) Time (days)	4 16	Strength of legal rights index (0–12) Depth of credit information index (0–8)	10 3	Time to export Documentary compliance (hours)	168
Cost (% of income per capita)	6.8	Credit bureau coverage (% of adults)	17.3	Border compliance (hours)	52
Minimum capital (% of income per capita)	0.0	Credit registry coverage (% of adults)	0.0	Cost to export	
★ Dealing with construction permits (rank)	14	Protecting minority investors (rank)	123	Documentary compliance (US\$) Border compliance (US\$)	70 201
DTF score for dealing with construction permits (0–100)	80.96	DTF score for protecting minority investors (0–100)	45.00	Time to import	201
Procedures (number)	13	Extent of disclosure index (0-10)	3	Documentary compliance (hours)	72
Time (days) Cost (% of warehouse value)	77 1.9	Extent of director liability index (0–10) Ease of shareholder suits index (0–10)	3 9	Border compliance (hours) Cost to import	26
Building quality control index (0–15)	12.0	Extent of shareholder rights index (0–10)	2	Documentary compliance (US\$)	148
		Extent of ownership and control index (0-10)	3	Border compliance (US\$)	330
Getting electricity (rank) DTF score for getting electricity (0—100)	67 76.29	Extent of corporate transparency index (0–10)	7	Enforcing contracts (rank)	92
Procedures (number)	70.29	Paying taxes (rank)	80	DTF score for enforcing contracts (0–100)	57.32
Time (days)	42	DTF score for paying taxes (0–100)	73.76	Time (days)	350
Cost (% of income per capita) Reliability of supply and transparency of tariffs index (0–8)	85.9 4	Payments (number per year) Time (hours per year)	30 200	Cost (% of claim) Quality of judicial processes index (0–18)	30.5 4.5
reliability of supply and dansparency of latins index (0–8)	4	Total tax rate (% of profit)	30.1	Quality of Judicial processes findex (0–16)	4.3
Registering property (rank)	158	Postfiling index (0–100)	68.90	Resolving insolvency (rank)	132
DTF score for registering property (0–100) Procedures (number)	44.64			DTF score for resolving insolvency (0–100)	33.82
Time (days)	4 112			Time (years) Cost (% of estate)	2.7 22.0
Cost (% of property value) Quality of land administration index (0–30)	15.1 17.0			Recovery rate (cents on the dollar) Strength of insolvency framework index (0–16)	28.0 6.0

			m making it ea	sier to do business	
TRINIDAD AND TOBAGO Ease of doing business rank (1–190)	96	Latin America & Caribbean Overall distance to frontier (DTF) score (0–100)	60.99	GNI per capita (US\$) Population	18,600 1,360,088
Starting a business (rank)	69	Getting credit (rank)	44	Trading across borders (rank)	123
DTF score for starting a business (0–100)	88.59	DTF score for getting credit (0–100)	65.00	DTF score for trading across borders (0–100)	62.60
Procedures (number)	7	Strength of legal rights index (0–12)	7	Time to export	22
Time (days) Cost (% of income per capita)	10.5 0.6	Depth of credit information index (0–8) Credit bureau coverage (% of adults)	6 72.3	Documentary compliance (hours) Border compliance (hours)	32 60
Minimum capital (% of income per capita)	0.0	Credit registry coverage (% of adults)	0.0	Cost to export	
Dealing with construction normits (reals)	149	Ducto sting minority investors (reals)	53	Documentary compliance (US\$)	250 499
Dealing with construction permits (rank) DTF score for dealing with construction permits (0–100)	59.21	Protecting minority investors (rank) DTF score for protecting minority investors (0–100)	60.00	Border compliance (US\$) Time to import	499
Procedures (number)	16	Extent of disclosure index (0-10)	4	Documentary compliance (hours)	44
Time (days) Cost (% of warehouse value)	253 0.1	Extent of director liability index (0–10) Ease of shareholder suits index (0–10)	9	Border compliance (hours) Cost to import	78
Building quality control index (0–15)	7.0	Extent of shareholder rights index (0–10)	7	Documentary compliance (US\$)	250
	24	Extent of ownership and control index (0-10)	6	Border compliance (US\$)	635
Getting electricity (rank) DTF score for getting electricity (0—100)	31 84.36	Extent of corporate transparency index (0–10)	2	Enforcing contracts (rank)	168
Procedures (number)	4	Paying taxes (rank)	145	DTF score for enforcing contracts (0–100)	36.55
Time (days)	61	DTF score for paying taxes (0–100)	57.33	Time (days)	1,340
Cost (% of income per capita) Reliability of supply and transparency of tariffs index (0–8)	177.4 6	Payments (number per year) Time (hours per year)	39 210	Cost (% of claim) Quality of judicial processes index (0–18)	33.5 8.5
netrability of supply and darisparency of tarins index (o o)		Total tax rate (% of profit)	32.2	quality of judicial processes mack (o 10)	
Registering property (rank)	150	Postfiling index (0–100)	22.67	Resolving insolvency (rank)	70
DTF score for registering property (0–100) Procedures (number)	47.51 9			DTF score for resolving insolvency (0–100) Time (years)	48.74 2.5
Time (days)	77			Cost (% of estate)	25.0
Cost (% of property value)	7.0			Recovery rate (cents on the dollar)	26.7
Quality of land administration index (0–30)	12.0			Strength of insolvency framework index (0–16)	11.0
TUNISIA	77	Middle East & North Africa	64.00	GNI per capita (US\$)	3,970
Ease of doing business rank (1–190)	77	Overall distance to frontier (DTF) score (0–100)	64.89	Population	11,107,800
Starting a business (rank)		Getting credit (rank)	101	Trading across borders (rank)	92
DTF score for starting a business (0–100) Procedures (number)	85.01 9	DTF score for getting credit (0–100) Strength of legal rights index (0–12)	45.00 3	DTF score for trading across borders (0–100) Time to export	70.50
Time (days)	11	Depth of credit information index (0–8)	6	Documentary compliance (hours)	3
Cost (% of income per capita)	4.7	Credit bureau coverage (% of adults)	0.0	Border compliance (hours)	50
Minimum capital (% of income per capita)	0.0	Credit registry coverage (% of adults)	27.5	Cost to export Documentary compliance (US\$)	200
Dealing with construction permits (rank)	59	Protecting minority investors (rank)	118	Border compliance (US\$)	469
DTF score for dealing with construction permits (0–100)	73.34	DTF score for protecting minority investors (0–100)	46.67	Time to import	
Procedures (number) Time (days)	17 93	Extent of disclosure index (0–10) Extent of director liability index (0–10)	4 7	Documentary compliance (hours) Border compliance (hours)	27 80
Cost (% of warehouse value)	2.5	Ease of shareholder suits index (0–10)	5	Cost to import	00
Building quality control index (0–15)	11.0	Extent of shareholder rights index (0-10)	3	Documentary compliance (US\$)	144
Cotting electricity (reply)	40	Extent of ownership and control index (0–10) Extent of corporate transparency index (0–10)	3 6	Border compliance (US\$)	596
Getting electricity (rank) DTF score for getting electricity (0–100)	82.32	extent of corporate transparency index (0–10)	U	Enforcing contracts (rank)	76
Procedures (number)	4	Paying taxes (rank)	106	DTF score for enforcing contracts (0–100)	59.33
Time (days) Cost (% of income per capita)	65 696.6	DTF score for paying taxes (0–100) Payments (number per year)	68.96 8	Time (days) Cost (% of claim)	565 21.8
Reliability of supply and transparency of tariffs index (0–8)	6	Time (hours per year)	144	Quality of judicial processes index (0–18)	7.0
, , , , , , , , , , , , , , , , , , , ,		Total tax rate (% of profit)	60.2		
Registering property (rank) DTF score for registering property (0–100)	92 63.22	Postfiling index (0–100)	49.77	Resolving insolvency (rank)	58 54.53
Procedures (number)	4			DTF score for resolving insolvency (0–100) Time (years)	1.3
Time (days)	39			Cost (% of estate)	7.0
Cost (% of property value) Quality of land administration index (0–30)	6.1 11.0			Recovery rate (cents on the dollar) Strength of insolvency framework index (0–16)	52.0 8.5
·	11.0	Firm and O. Combined Assis			
TURKEY Ease of doing business rank (1–190)	69	Europe & Central Asia Overall distance to frontier (DTF) score (0–100)	67.19	GNI per capita (US\$) Population	9,950 78,665,830
✓ Starting a business (rank)	79	Getting credit (rank)	82	Trading across borders (rank)	70
DTF score for starting a business (0–100)	86.98	DTF score for getting credit (0–100)	50.00	DTF score for trading across borders (0–100)	79.71
Procedures (number)	7	Strength of legal rights index (0–12)	3	Time to export	
Time (days) Cost (% of income per capita)	6.5 16.4	Depth of credit information index (0–8) Credit bureau coverage (% of adults)	7 0.0	Documentary compliance (hours) Border compliance (hours)	5 16
Minimum capital (% of income per capita)	10.4	Credit bureau coverage (% of adults) Credit registry coverage (% of adults)	76.6	Cost to export	10
				Documentary compliance (US\$)	87
Dealing with construction permits (rank)	102	Protecting minority investors (rank)	22	Border compliance (US\$)	376
DTF score for dealing with construction permits (0–100) Procedures (number)	67.86 18	DTF score for protecting minority investors (0–100) Extent of disclosure index (0–10)	70.00 9	Time to import Documentary compliance (hours)	11
Time (days)	103	Extent of director liability index (0-10)	5	Border compliance (hours)	41
Cost (% of warehouse value) Building quality control index (0—15)	3.5 9.5	Ease of shareholder suits index (0–10) Extent of shareholder rights index (0–10)	6 8	Cost to import Documentary compliance (US\$)	142
balluling quality collitor liness (0–15)	5.5	Extent of snareholder rights index (0–10) Extent of ownership and control index (0–10)	8 7	Border compliance (US\$)	655
Getting electricity (rank)	58	Extent of corporate transparency index (0–10)	7		
DTF score for getting electricity (0–100) Procedures (number)	79.66 4	✓ Paying taxes (rank)	128	Enforcing contracts (rank) DTF score for enforcing contracts (0–100)	68.87
Time (days)	63	DTF score for paying taxes (0–100)	60.83	Time (days)	580
Cost (% of income per capita)	617.3	Payments (number per year)	11	Cost (% of claim)	24.9
Reliability of supply and transparency of tariffs index (0–8)	5	Time (hours per year) Total tax rate (% of profit)	216.5 41.1	Quality of judicial processes index (0–18)	13.0
Registering property (rank)	54	Postfiling index (0–100)	3.90	Resolving insolvency (rank)	126
DTF score for registering property (0–100)	73.01	•		DTF score for resolving insolvency (0–100)	34.98
Procedures (number) Time (days)	7 7			Time (years)	4.5 14.5
Cost (% of property value)	4.0			Cost (% of estate) Recovery rate (cents on the dollar)	18.5
Quality of land administration index (0-30)	21.5			Strength of insolvency framework index (0–16)	8.0
,	25				0.

X Change making it more difficult to do business

	UGANDA			Sub-Saharan Africa	Reform making it eas	sier to do business X Change making it more diffi GNI per capita (US\$)	cult to do business
	Ease of doing business rank (1–190)	115		Overall distance to frontier (DTF) score (0–100)	57.77	Population	39,032,383
~	Starting a business (rank)	165		Getting credit (rank)	44 65.00		136 58.90
	DTF score for starting a business (0–100) Procedures (number)	71.30 13		DTF score for getting credit (0–100) Strength of legal rights index (0–12)	6	DTF score for trading across borders (0–100) Time to export	
	Time (days) Cost (% of income per capita)	26 37.1		Depth of credit information index (0–8) Credit bureau coverage (% of adults)	7 6.6	Documentary compliance (hours) Border compliance (hours)	64 71
	Minimum capital (% of income per capita)	0.0		Credit registry coverage (% of adults)	0.0	Cost to export	
	Dealing with construction permits (rank)	151		Protecting minority investors (rank)	106	Documentary compliance (US\$) Border compliance (US\$)	102 287
	DTF score for dealing with construction permits (0–100) Procedures (number)	57.19 18		DTF score for protecting minority investors (0–100) Extent of disclosure index (0–10)	50.00 3	Time to import Documentary compliance (hours)	138
	Time (days)	122		Extent of director liability index (0-10)	5	Border compliance (hours)	154
	Cost (% of warehouse value) Building quality control index (0–15)	9.0 8.0		Ease of shareholder suits index (0–10) Extent of shareholder rights index (0–10)	7 5	Cost to import Documentary compliance (US\$)	296
				Extent of ownership and control index (0-10)	5	Border compliance (US\$)	489
	Getting electricity (rank) DTF score for getting electricity (0–100)	161 44.78		Extent of corporate transparency index (0–10)	5	Enforcing contracts (rank)	64
	Procedures (number) Time (days)	6 66	~	Paying taxes (rank) DTF score for paying taxes (0–100)	75 74.71	DTF score for enforcing contracts (0–100) Time (days)	60.60 490
	Cost (% of income per capita)	8,449.0		Payments (number per year)	31	Cost (% of claim)	31.3
	Reliability of supply and transparency of tariffs index (0–8)	4		Time (hours per year) Total tax rate (% of profit)	195 33.5	Quality of judicial processes index (0–18)	8.5
	Registering property (rank)	116		Postfiling index (0–100)	78.44	Resolving insolvency (rank)	111
	DTF score for registering property (0–100) Procedures (number)	55.81 10				DTF score for resolving insolvency (0–100) Time (years)	39.40 2.2
	Time (days)	42				Cost (% of estate)	29.5
	Cost (% of property value) Quality of land administration index (0–30)	2.6 10.5				Recovery rate (cents on the dollar) Strength of insolvency framework index (0–16)	38.4 6.0
	UKRAINE	10.5		Europe & Central Asia		GNI per capita (US\$)	2,620
	Ease of doing business rank (1–190)	80		Overall distance to frontier (DTF) score (0–100)	63.90	Population	45,198,200
	Starting a business (rank)	20		Getting credit (rank)	20	Trading across borders (rank)	115
	DTF score for starting a business (0–100) Procedures (number)	94.40 4		DTF score for getting credit (0–100) Strength of legal rights index (0–12)	75.00 8	DTF score for trading across borders (0–100) Time to export	64.26
	Time (days)	5		Depth of credit information index (0–8) Credit bureau coverage (% of adults)	7	Documentary compliance (hours)	96
	Cost (% of income per capita) Minimum capital (% of income per capita)	0.5 0.0		Credit bureau coverage (% of adults) Credit registry coverage (% of adults)	40.0 0.0	Border compliance (hours) Cost to export	26
	Dealing with construction permits (rank)	140	,	Protecting minority investors (rank)	70	Documentary compliance (US\$) Border compliance (US\$)	292 75
	DTF score for dealing with construction permits (0–100)	61.42		DTF score for protecting minority investors (0–100)	56.67	Time to import	
	Procedures (number) Time (days)	10 67		Extent of disclosure index (0–10) Extent of director liability index (0–10)	6 2	Documentary compliance (hours) Border compliance (hours)	168 72
	Cost (% of warehouse value)	15.2		Ease of shareholder suits index (0-10)	6	Cost to import	
	Building quality control index (0–15)	8.0		Extent of shareholder rights index (0–10) Extent of ownership and control index (0–10)	6 5	Documentary compliance (US\$) Border compliance (US\$)	212 100
	Getting electricity (rank) DTF score for getting electricity (0–100)	130 58.45		Extent of corporate transparency index (0–10)	9	Fufaveine contracts (reply)	81
	Procedures (number)	5		Paying taxes (rank)	84	✓ Enforcing contracts (rank) DTF score for enforcing contracts (0—100)	58.96
	Time (days) Cost (% of income per capita)	281 637.6		DTF score for paying taxes (0–100) Payments (number per year)	72.72 5	Time (days) Cost (% of claim)	378 46.3
	Reliability of supply and transparency of tariffs index (0–8)	6		Time (hours per year)	355.5	Quality of judicial processes index (0–18)	9.0
	Registering property (rank)	63		Total tax rate (% of profit) Postfiling index (0–100)	51.9 79.26	Resolving insolvency (rank)	150
	DTF score for registering property (0–100)	69.61 7				DTF score for resolving insolvency (0–100)	27.50 2.9
	Procedures (number) Time (days)	23				Time (years) Cost (% of estate)	42.0
	Cost (% of property value) Quality of land administration index (0–30)	1.9 15.5				Recovery rate (cents on the dollar) Strength of insolvency framework index (0–16)	7.5 7.5
	UNITED ARAB EMIRATES	15.5		Middle East & North Africa		GNI per capita (US\$)	43,170
	Ease of doing business rank (1–190)	26		Overall distance to frontier (DTF) score (0–100)	76.89	Population	9,156,963
~	Starting a business (rank)	53		Getting credit (rank)	101	Trading across borders (rank)	85
	DTF score for starting a business (0–100) Procedures (number)	91.21 4.5		DTF score for getting credit (0–100) Strength of legal rights index (0–12)	45.00 2	DTF score for trading across borders (0–100) Time to export	71.50
	Time (days)	8.5		Depth of credit information index (0-8)	7	Documentary compliance (hours)	6
	Cost (% of income per capita) Minimum capital (% of income per capita)	13.0 0.0		Credit bureau coverage (% of adults) Credit registry coverage (% of adults)	53.8 8.9	Border compliance (hours) Cost to export	27
	Dealing with construction permits (rank)	4		Protecting minority investors (rank)	9	Documentary compliance (US\$) Border compliance (US\$)	178 462
-	DTF score for dealing with construction permits (0–100)	86.15	•	DTF score for protecting minority investors (0–100)	75.00	Time to import	402
	Procedures (number) Time (days)	11 49		Extent of disclosure index (0–10) Extent of director liability index (0–10)	10 9	Documentary compliance (hours) Border compliance (hours)	12 54
	Cost (% of warehouse value)	2.3		Ease of shareholder suits index (0–10)	4	Cost to import	
	Building quality control index (0–15)	13.0		Extent of shareholder rights index (0–10) Extent of ownership and control index (0–10)	6 9	Documentary compliance (US\$) Border compliance (US\$)	283 678
~	Getting electricity (rank) DTF score for getting electricity (0—100)	98 84		Extent of corporate transparency index (0–10)	7	Enforcing contracts (rank)	
	Procedures (number)	98.84		Paying taxes (rank)	1	DTF score for enforcing contracts (0–100)	25 71.14
	Time (days) Cost (% of income per capita)	28 24.7		DTF score for paying taxes (0–100) Payments (number per year)	99.44 4	Time (days) Cost (% of claim)	495 20.1
	Reliability of supply and transparency of tariffs index (0–8)	8		Time (hours per year)	12	Quality of judicial processes index (0–18)	12.0
J	Registering property (rank)	11		Total tax rate (% of profit) Postfiling index (0–100)	15.9 NOT APPLICABLE	Resolving insolvency (rank)	104
	DTF score for registering property (0–100)	90.04		• • • • • • • • • • • • • • • • • • • •		DTF score for resolving insolvency (0–100)	40.61
	Procedures (number) Time (days)	2 1.5				Time (years) Cost (% of estate)	3.2 20.0
	Cost (% of property value) Quality of land administration index (0–30)	0.2 21.0				Recovery rate (cents on the dollar) Strength of insolvency framework index (0–16)	29.0 8.0
	Quanty of faria autimistration muck (U=30)	∠1.∪				sacingar or insorvency namework muck (0-10)	0.0

✔ Reform making it easier to do business
★ Change making it more difficult to do business

UNITED KINCDOM		✓ Reform	ii iiiakiiig it ea		icult to do busines
UNITED KINGDOM Ease of doing business rank (1–190)	7	OECD high income Overall distance to frontier (DTF) score (0–100)	82.74	GNI per capita (US\$) Population	65,138,232
Starting a business (rank)	16	Getting credit (rank)	20	Trading across borders (rank)	28
DTF score for starting a business (0–100)	94.58	DTF score for getting credit (0–100)	75.00	DTF score for trading across borders (0–100)	93.76
Procedures (number) Time (days)	4 4.5	Strength of legal rights index (0–12) Depth of credit information index (0–8)	7 8	Time to export Documentary compliance (hours)	4
Cost (% of income per capita)	0.1	Credit bureau coverage (% of adults)	100.0	Border compliance (hours)	24
Minimum capital (% of income per capita)	0.0	Credit registry coverage (% of adults)	0.0	Cost to export	
B !: '!!	47	D	C	Documentary compliance (US\$)	25
Dealing with construction permits (rank) DTF score for dealing with construction permits (0–100)	17 80.34	Protecting minority investors (rank) DTF score for protecting minority investors (0–100)	78.33	Border compliance (US\$) Time to import	280
Procedures (number)	9	Extent of disclosure index (0–10)	10	Documentary compliance (hours)	2
Time (days)	86	Extent of director liability index (0-10)	7	Border compliance (hours)	3
Cost (% of warehouse value)	1.1	Ease of shareholder suits index (0–10)	8 8	Cost to import	0
Building quality control index (0–15)	9.0	Extent of shareholder rights index (0–10) Extent of ownership and control index (0–10)	6	Documentary compliance (US\$) Border compliance (US\$)	0
Getting electricity (rank)	17	Extent of corporate transparency index (0–10)	8		_
DTF score for getting electricity (0–100)	89.12			Enforcing contracts (rank)	31
Procedures (number) Time (days)	4 79	Paying taxes (rank) DTF score for paying taxes (0—100)	10 90.74	DTF score for enforcing contracts (0–100) Time (days)	69.36 437
Cost (% of income per capita)	25.8	Payments (number per year)	8	Cost (% of claim)	43.9
Reliability of supply and transparency of tariffs index (0-8)	8	Time (hours per year)	110	Quality of judicial processes index (0-18)	15.0
Desistaving property (reals)	47	Total tax rate (% of profit)	30.9	Paralying incolvengy (yearly)	12
Registering property (rank) DTF score for registering property (0–100)	74.11	Postfiling index (0–100)	87.44	Resolving insolvency (rank) DTF score for resolving insolvency (0–100)	13 82.04
Procedures (number)	6			Time (years)	1.0
Time (days)	21.5			Cost (% of estate)	6.0
Cost (% of property value)	4.8			Recovery rate (cents on the dollar)	88.6
Quality of land administration index (0–30)	24.0			Strength of insolvency framework index (0–16)	11.0
UNITED STATES		OECD high income		GNI per capita (US\$)	54,960
Ease of doing business rank (1–190)	8	Overall distance to frontier (DTF) score (0–100)	82.45	Population	321,418,820
Starting a business (rank)	51	Getting credit (rank)	2	Trading across borders (rank)	35
DTF score for starting a business (0–100)	91.23	DTF score for getting credit (0–100)	95.00	DTF score for trading across borders (0–100)	92.01
Procedures (number) Time (days)	6 5.6	Strength of legal rights index (0–12) Depth of credit information index (0–8)	11 8	Time to export Documentary compliance (hours)	1.5
Cost (% of income per capita)	1.1	Credit bureau coverage (% of adults)	100.0	Border compliance (hours)	1.5
Minimum capital (% of income per capita)	0.0	Credit registry coverage (% of adults)	0.0	Cost to export	
				Documentary compliance (US\$)	60
Dealing with construction permits (rank) DTF score for dealing with construction permits (0–100)	39 75.74	Protecting minority investors (rank) DTF score for protecting minority investors (0–100)	41 64.67	Border compliance (US\$) Time to import	175
Procedures (number)	15.8	Extent of disclosure index (0–10)	7.4	Documentary compliance (hours)	7.5
Time (days)	80.6	Extent of director liability index (0–10)	8.6	Border compliance (hours)	1.5
Cost (% of warehouse value)	1.0	Ease of shareholder suits index (0–10)	9	Cost to import	
Building quality control index (0–15)	10.0	Extent of shareholder rights index (0–10)	4	Documentary compliance (US\$)	100
Getting electricity (rank)	36	Extent of ownership and control index (0–10) Extent of corporate transparency index (0–10)	4.4 5.4	Border compliance (US\$)	175
DTF score for getting electricity (0–100)	83.39	Extent of corporate transparency mack to 10,	5.4	Enforcing contracts (rank)	20
Procedures (number)	4.8	Paying taxes (rank)	36	DTF score for enforcing contracts (0–100)	72.61
Time (days)	89.6	DTF score for paying taxes (0–100)	83.85	Time (days) Cost (% of claim)	420 30.5
Cost (% of income per capita) Reliability of supply and transparency of tariffs index (0–8)	24.4 7.6	Payments (number per year) Time (hours per year)	10.6 175	Quality of judicial processes index (0–18)	13.8
nenability of supply and dansparency of dams mack to by	7.0	Total tax rate (% of profit)	44.0	quanty or judicial processes mask (o 10)	13.0
Registering property (rank)	36	Postfiling index (0–100)	93.12	Resolving insolvency (rank)	5
DTF score for registering property (0–100)	76.80			DTF score for resolving insolvency (0–100)	89.19
Procedures (number) Time (days)	4.4 15.2			Time (years) Cost (% of estate)	1.5 10.0
Cost (% of property value)	2.4			Recovery rate (cents on the dollar)	78.6
Quality of land administration index (0–30)	17.6			Strength of insolvency framework index (0-16)	15.0
URUGUAY		Latin America & Caribbean		GNI per capita (US\$)	15,720
Ease of doing business rank (1–190)	90	Overall distance to frontier (DTF) score (0–100)	61.85	Population	3,431,555
Starting a business (rank)	60	Getting credit (rank)	62	Trading across borders (rank)	146
DTF score for starting a business (0–100)	89.79	DTF score for getting credit (0–100)	60.00	DTF score for trading across borders (0–100)	55.98
Procedures (number) Time (days)	5 6.5	Strength of legal rights index (0–12) Depth of credit information index (0–8)	4 8	Time to export Documentary compliance (hours)	24
Cost (% of income per capita)	22.5	Credit bureau coverage (% of adults)	100.0	Border compliance (hours)	120
Minimum capital (% of income per capita)	0.0	Credit registry coverage (% of adults)	100.0	Cost to export	
				Documentary compliance (US\$)	231
Dealing with construction permits (rank)	163	Protecting minority investors (rank)	123	Border compliance (US\$)	1,095
Dealing with construction permits (rank) DTF score for dealing with construction permits (0–100)	54.79	DTF score for protecting minority investors (0–100)	45.00	Border compliance (US\$) Time to import	1,095
Dealing with construction permits (rank)				Border compliance (US\$)	
Dealing with construction permits (rank) DTF score for dealing with construction permits (0–100) Procedures (number) Time (days) Cost (% of warehouse value)	54.79 21 251 1.1	DTF score for protecting minority investors (0–100) Extent of disclosure index (0–10) Extent of director liability index (0–10) Ease of shareholder suits index (0–10)	45.00 3 4 8	Border compliance (US\$) Time to import Documentary compliance (hours) Border compliance (hours) Cost to import	1,095 72 13
Dealing with construction permits (rank) DTF score for dealing with construction permits (0–100) Procedures (number) Time (days)	54.79 21 251	DTF score for protecting minority investors (0–100) Extent of disclosure index (0–10) Extent of director liability index (0–10) Ease of shareholder suits index (0–10) Extent of shareholder rights index (0–10)	45.00 3 4 8 5	Border compliance (US\$) Time to import Documentary compliance (hours) Border compliance (hours) Cost to import Documentary compliance (US\$)	1,095 72 13 285
Dealing with construction permits (rank) DTF score for dealing with construction permits (0–100) Procedures (number) Time (days) Cost (% of warehouse value) Building quality control index (0–15)	54.79 21 251 1.1 8.0	DTF score for protecting minority investors (0–100) Extent of disclosure index (0–10) Extent of director liability index (0–10) Ease of shareholder suits index (0–10) Extent of shareholder rights index (0–10) Extent of ownership and control index (0–10)	45.00 3 4 8	Border compliance (US\$) Time to import Documentary compliance (hours) Border compliance (hours) Cost to import	1,095 72 13
Dealing with construction permits (rank) DTF score for dealing with construction permits (0–100) Procedures (number) Time (days) Cost (% of warehouse value)	54.79 21 251 1.1	DTF score for protecting minority investors (0–100) Extent of disclosure index (0–10) Extent of director liability index (0–10) Ease of shareholder suits index (0–10) Extent of shareholder rights index (0–10)	45.00 3 4 8 5 6	Border compliance (US\$) Time to import Documentary compliance (hours) Border compliance (hours) Cost to import Documentary compliance (US\$)	1,095 72 13 285
Dealing with construction permits (rank) DTF score for dealing with construction permits (0–100) Procedures (number) Time (days) Cost (% of warehouse value) Building quality control index (0–15) Getting electricity (rank) DTF score for getting electricity (0–100) Procedures (number)	54.79 21 251 1.1 8.0 43 82.12	DTF score for protecting minority investors (0–100) Extent of disclosure index (0–10) Extent of director liability index (0–10) Ease of shareholder suits index (0–10) Extent of shareholder rights index (0–10) Extent of ownership and control index (0–10) Extent of corporate transparency index (0–10) Paying taxes (rank)	45.00 3 4 8 5 6 1	Border compliance (US\$) Time to import Documentary compliance (hours) Border compliance (hours) Cost to import Documentary compliance (US\$) Border compliance (US\$) Enforcing contracts (rank) DTF score for enforcing contracts (0–100)	1,095 72 13 285 375 111 54.44
Dealing with construction permits (rank) DTF score for dealing with construction permits (0–100) Procedures (number) Time (days) Cost (% of warehouse value) Building quality control index (0–15) Getting electricity (rank) DTF score for getting electricity (0–100) Procedures (number) Time (days)	54.79 21 251 1.1 8.0 43 82.12 5 48	DTF score for protecting minority investors (0–100) Extent of disclosure index (0–10) Extent of director liability index (0–10) Ease of shareholder suits index (0–10) Extent of shareholder rights index (0–10) Extent of ownership and control index (0–10) Extent of corporate transparency index (0–10) Paying taxes (rank) DTF score for paying taxes (0–100)	45.00 3 4 8 5 6 1	Border compliance (US\$) Time to import Documentary compliance (hours) Border compliance (hours) Cost to import Documentary compliance (US\$) Border compliance (US\$) Border compliance (US\$) Border compliance (US\$) Enforcing contracts (rank) DTF score for enforcing contracts (0–100) Time (days)	1,095 72 13 285 375 111 54.44 725
Dealing with construction permits (rank) DTF score for dealing with construction permits (0–100) Procedures (number) Time (days) Cost (% of warehouse value) Building quality control index (0–15) Getting electricity (rank) DTF score for getting electricity (0–100) Procedures (number) Time (days) Cost (% of income per capita)	54.79 21 251 1.1 8.0 43 82.12 5 48 12.5	DTF score for protecting minority investors (0–100) Extent of disclosure index (0–10) Extent of director liability index (0–10) Ease of shareholder suits index (0–10) Extent of shareholder rights index (0–10) Extent of ownership and control index (0–10) Extent of corporate transparency index (0–10) Paying taxes (rank) DTF score for paying taxes (0–100) Payments (number per year)	45.00 3 4 8 5 6 1 113 66.08 20	Border compliance (US\$) Time to import Documentary compliance (hours) Border compliance (hours) Cost to import Documentary compliance (US\$) Border compliance (US\$) Border compliance (US\$) Border compliance (US\$) Enforcing contracts (rank) DTF score for enforcing contracts (0–100) Time (days) Cost (% of claim)	1,095 72 13 285 375 111 54,44 725 23.2
Dealing with construction permits (rank) DTF score for dealing with construction permits (0–100) Procedures (number) Time (days) Cost (% of warehouse value) Building quality control index (0–15) Getting electricity (rank) DTF score for getting electricity (0–100) Procedures (number) Time (days)	54.79 21 251 1.1 8.0 43 82.12 5 48	DTF score for protecting minority investors (0−100) Extent of disclosure index (0−10) Extent of director liability index (0−10) Ease of shareholder suits index (0−10) Extent of shareholder rights index (0−10) Extent of ownership and control index (0−10) Extent of corporate transparency index (0−10) ✓ Paying taxes (rank) DTF score for paying taxes (0−100) Payments (number per year) Time (hours per year)	45.00 3 4 8 5 6 1 113 66.08 20 271	Border compliance (US\$) Time to import Documentary compliance (hours) Border compliance (hours) Cost to import Documentary compliance (US\$) Border compliance (US\$) Border compliance (US\$) Border compliance (US\$) Enforcing contracts (rank) DTF score for enforcing contracts (0–100) Time (days)	1,095 72 13 285 375 111 54.44
Dealing with construction permits (rank) DTF score for dealing with construction permits (0–100) Procedures (number) Time (days) Cost (% of warehouse value) Building quality control index (0–15) Getting electricity (rank) DTF score for getting electricity (0–100) Procedures (number) Time (days) Cost (% of income per capita)	54.79 21 251 1.1 8.0 43 82.12 5 48 12.5	DTF score for protecting minority investors (0–100) Extent of disclosure index (0–10) Extent of director liability index (0–10) Ease of shareholder suits index (0–10) Extent of shareholder rights index (0–10) Extent of ownership and control index (0–10) Extent of corporate transparency index (0–10) Paying taxes (rank) DTF score for paying taxes (0–100) Payments (number per year)	45.00 3 4 8 5 6 1 113 66.08 20	Border compliance (US\$) Time to import Documentary compliance (hours) Border compliance (hours) Cost to import Documentary compliance (US\$) Border compliance (US\$) Border compliance (US\$) Border compliance (US\$) Enforcing contracts (rank) DTF score for enforcing contracts (0–100) Time (days) Cost (% of claim)	1,095 72 13 285 375 111 54.44 725 23.2
Dealing with construction permits (rank) DTF score for dealing with construction permits (0–100) Procedures (number) Time (days) Cost (% of warehouse value) Building quality control index (0–15) Getting electricity (rank) DTF score for getting electricity (0–100) Procedures (number) Time (days) Cost (% of income per capita) Reliability of supply and transparency of tariffs index (0–8) Registering property (rank) DTF score for registering property (0–100)	54.79 21 251 1.1 8.0 43 82.12 5 48 12.5 6	DTF score for protecting minority investors (0–100) Extent of disclosure index (0–10) Extent of director liability index (0–10) Ease of shareholder suits index (0–10) Extent of shareholder rights index (0–10) Extent of ownership and control index (0–10) Extent of corporate transparency index (0–10) Paying taxes (rank) DTF score for paying taxes (0–100) Payments (number per year) Time (hours per year) Total tax rate (% of profit)	45.00 3 4 8 5 6 1 113 66.08 20 271 41.8	Border compliance (US\$) Time to import Documentary compliance (hours) Border compliance (hours) Cost to import Documentary compliance (US\$) Border compliance (US\$) Border compliance (US\$) Border compliance (US\$) Enforcing contracts (rank) DTF score for enforcing contracts (0–100) Time (days) Cost (% of claim) Quality of judicial processes index (0–18) Resolving insolvency (rank) DTF score for resolving insolvency (0–100)	1,095 72 13 285 375 111 54,44 725 23.2 7.0 61 52.26
Dealing with construction permits (rank) DTF score for dealing with construction permits (0–100) Procedures (number) Time (days) Cost (% of warehouse value) Building quality control index (0–15) Getting electricity (rank) DTF score for getting electricity (0–100) Procedures (number) Time (days) Cost (% of income per capita) Reliability of supply and transparency of tariffs index (0–8) Registering property (rank) DTF score for registering property (0–100) Procedures (number)	54.79 21 251 1.1 8.0 43 82.12 5 48 12.5 6	DTF score for protecting minority investors (0–100) Extent of disclosure index (0–10) Extent of director liability index (0–10) Ease of shareholder suits index (0–10) Extent of shareholder rights index (0–10) Extent of ownership and control index (0–10) Extent of corporate transparency index (0–10) Paying taxes (rank) DTF score for paying taxes (0–100) Payments (number per year) Time (hours per year) Total tax rate (% of profit)	45.00 3 4 8 5 6 1 113 66.08 20 271 41.8	Border compliance (US\$) Time to import Documentary compliance (hours) Border compliance (hours) Cost to import Documentary compliance (US\$) Border compliance (US\$) Enforcing contracts (rank) DTF score for enforcing contracts (0–100) Time (days) Cost (% of claim) Quality of judicial processes index (0–18) Resolving insolvency (rank) DTF score for resolving insolvency (0–100) Time (years)	1,095 72 13 285 375 111 54.44 725 23.2 7.0 61 52.26 1.8
Dealing with construction permits (rank) DTF score for dealing with construction permits (0–100) Procedures (number) Time (days) Cost (% of warehouse value) Building quality control index (0–15) Getting electricity (rank) DTF score for getting electricity (0–100) Procedures (number) Time (days) Cost (% of income per capita) Reliability of supply and transparency of tariffs index (0–8) Registering property (rank) DTF score for registering property (0–100)	54.79 21 251 1.1 8.0 43 82.12 5 48 12.5 6	DTF score for protecting minority investors (0–100) Extent of disclosure index (0–10) Extent of director liability index (0–10) Ease of shareholder suits index (0–10) Extent of shareholder rights index (0–10) Extent of ownership and control index (0–10) Extent of corporate transparency index (0–10) Paying taxes (rank) DTF score for paying taxes (0–100) Payments (number per year) Time (hours per year) Total tax rate (% of profit)	45.00 3 4 8 5 6 1 113 66.08 20 271 41.8	Border compliance (US\$) Time to import Documentary compliance (hours) Border compliance (hours) Cost to import Documentary compliance (US\$) Border compliance (US\$) Border compliance (US\$) Border compliance (US\$) Enforcing contracts (rank) DTF score for enforcing contracts (0–100) Time (days) Cost (% of claim) Quality of judicial processes index (0–18) Resolving insolvency (rank) DTF score for resolving insolvency (0–100)	1,095 72 13 285 375 111 54,44 725 23.2 7.0 61 52.26

✗ Change making it more difficult to do business

	UZBEKISTAN			Europe & Central Asia		GNI per capita (US\$)	cult to do business 2,150
	Ease of doing business rank (1–190)	87		Overall distance to frontier (DTF) score (0–100)	63.03	Population	31,299,500
	Starting a business (rank)	25		Getting credit (rank)	44	Trading across borders (rank)	165
	DTF score for starting a business (0–100) Procedures (number)	93.93		DTF score for getting credit (0–100) Strength of legal rights index (0–12)	65.00 6	DTF score for trading across borders (0–100) Time to export	44.31
	Time (days)	5.5		Depth of credit information index (0–12)	7	Documentary compliance (hours)	174
	Cost (% of income per capita)	3.2		Credit bureau coverage (% of adults)	27.8	Border compliance (hours)	112
	Minimum capital (% of income per capita)	0.0		Credit registry coverage (% of adults)	0.0	Cost to export Documentary compliance (US\$)	292
	Dealing with construction permits (rank)	147	~	Protecting minority investors (rank)	70	Border compliance (US\$)	278
	DTF score for dealing with construction permits (0–100) Procedures (number)	59.79 23		DTF score for protecting minority investors (0–100) Extent of disclosure index (0–10)	56.67 8	Time to import Documentary compliance (hours)	174
	Time (days)	176		Extent of director liability index (0–10)	3	Border compliance (hours)	111
	Cost (% of warehouse value)	3.8		Ease of shareholder suits index (0–10)	7	Cost to import	202
	Building quality control index (0–15)	11.0		Extent of shareholder rights index (0–10) Extent of ownership and control index (0–10)	6 5	Documentary compliance (US\$) Border compliance (US\$)	292 278
	Getting electricity (rank)	83		Extent of corporate transparency index (0–10)	5		
	DTF score for getting electricity (0–100) Procedures (number)	71.81 7	~	Paying taxes (rank)	138	Enforcing contracts (rank) DTF score for enforcing contracts (0–100)	38 67.26
	Time (days)	89		DTF score for paying taxes (0–100)	59.06	Time (days)	225
	Cost (% of income per capita)	1,232.5		Payments (number per year)	46	Cost (% of claim)	20.5
	Reliability of supply and transparency of tariffs index (0–8)	8		Time (hours per year) Total tax rate (% of profit)	192.5 38.1	Quality of judicial processes index (0–18)	6.0
~	Registering property (rank)	75		Postfiling index (0–100)	47.02	Resolving insolvency (rank)	77
	DTF score for registering property (0–100)	66.23				DTF score for resolving insolvency (0–100)	46.29
	Procedures (number) Time (days)	9 46				Time (years) Cost (% of estate)	2.0 10.0
	Cost (% of property value)	1.3				Recovery rate (cents on the dollar)	39.5
	Quality of land administration index (0-30)	18.5				Strength of insolvency framework index (0–16)	8.0
	VANUATU			East Asia & Pacific	42.44	GNI per capita (US\$)	2,873
	Ease of doing business rank (1–190)	83		Overall distance to frontier (DTF) score (0–100)	63.66	Population	264,652
	Starting a business (rank)	126	~	Getting credit (rank)	20	Trading across borders (rank)	145
	DTF score for starting a business (0–100) Procedures (number)	81.24 7		DTF score for getting credit (0–100) Strength of legal rights index (0–12)	75.00 11	DTF score for trading across borders (0–100) Time to export	56.27
	Time (days)	18		Depth of credit information index (0-8)	4	Documentary compliance (hours)	72
	Cost (% of income per capita) Minimum capital (% of income per capita)	44.3 0.0		Credit bureau coverage (% of adults) Credit registry coverage (% of adults)	9.6 0.0	Border compliance (hours) Cost to export	38
	ivilinimum capital (70 of income per capita)	0.0		Credit registry coverage (70 or addits)	0.0	Documentary compliance (US\$)	282
	Dealing with construction permits (rank)	134	~		106	Border compliance (US\$)	709
	DTF score for dealing with construction permits (0–100) Procedures (number)	61.91 14		DTF score for protecting minority investors (0–100) Extent of disclosure index (0–10)	50.00	Time to import Documentary compliance (hours)	48
	Time (days)	64		Extent of director liability index (0–10)	6	Border compliance (hours)	126
	Cost (% of warehouse value)	7.8		Ease of shareholder suits index (0–10)	5	Cost to import	102
	Building quality control index (0–15)	5.0		Extent of shareholder rights index (0–10) Extent of ownership and control index (0–10)	6 3	Documentary compliance (US\$) Border compliance (US\$)	183 681
	Getting electricity (rank)	81		Extent of corporate transparency index (0–10)	5		
	DTF score for getting electricity (0–100) Procedures (number)	72.00 4		Paying taxes (rank)	54	Enforcing contracts (rank) DTF score for enforcing contracts (0–100)	130 51.13
	Time (days)	120		DTF score for paying taxes (0–100)	80.60	Time (days)	430
	Cost (% of income per capita) Reliability of supply and transparency of tariffs index (0–8)	1,091.0		Payments (number per year)	31	Cost (% of claim)	56.0
	reliability of supply and transparency of tarins index (0–8)	5		Time (hours per year) Total tax rate (% of profit)	120 8.5	Quality of judicial processes index (0–18)	7.5
	Registering property (rank)	81		Postfiling index (0–100)	80.04	Resolving insolvency (rank)	93
	DTF score for registering property (0–100) Procedures (number)	65.63 4				DTF score for resolving insolvency (0–100) Time (years)	42.85 2.6
	Time (days)	58				Cost (% of estate)	38.0
	Cost (% of property value)	7.0				Recovery rate (cents on the dollar)	44.8
	Quality of land administration index (0–30)	18.5				Strength of insolvency framework index (0–16)	6.0
	VENEZUELA, RB Ease of doing business rank (1–190)	187		Latin America & Caribbean Overall distance to frontier (DTF) score (0–100)	33.37	GNI per capita (US\$) Population	12,082 31,108,083
						·	
	Starting a business (rank) DTF score for starting a business (0–100)	189 32.94		Getting credit (rank) DTF score for getting credit (0–100)	118 40.00	Trading across borders (rank) DTF score for trading across borders (0–100)	187 7.93
	Procedures (number)	20		Strength of legal rights index (0–12)	1	Time to export	
	Time (days) Cost (% of income per capita)	230 136.4		Depth of credit information index (0–8) Credit bureau coverage (% of adults)	7 27.9	Documentary compliance (hours) Border compliance (hours)	528 288
	Minimum capital (% of income per capita)	0.0		Credit registry coverage (% of adults)	0.0	Cost to export	200
		407			475	Documentary compliance (US\$)	375
	Dealing with construction permits (rank) DTF score for dealing with construction permits (0–100)	137 61.65		Protecting minority investors (rank) DTF score for protecting minority investors (0–100)	175 31.67	Border compliance (US\$) Time to import	1,250
	Procedures (number)	9		Extent of disclosure index (0-10)	3	Documentary compliance (hours)	1,090
	Time (days) Cost (% of warehouse value)	434 1.5		Extent of director liability index (0–10) Ease of shareholder suits index (0–10)	2 3	Border compliance (hours) Cost to import	240
	Building quality control index (0–15)	10.5		Extent of shareholder rights index (0—10)	4	Documentary compliance (US\$)	400
				Extent of ownership and control index (0-10)	4	Border compliance (US\$)	1,500
	Getting electricity (rank) DTF score for getting electricity (0–100)	186 16.85		Extent of corporate transparency index (0–10)	3	Enforcing contracts (rank)	137
	Procedures (number)	6		Paying taxes (rank)	185	DTF score for enforcing contracts (0–100)	48.97
	Time (days)	208		DTF score for paying taxes (0–100) Payments (number per year)	22.49 70	Time (days) Cost (% of claim)	610 43.7
		18 867 2		ravinento tiluttiper per vear/	/ U		
	Cost (% of income per capita) Reliability of supply and transparency of tariffs index (0–8)	18,867.2 0		Time (hours per year)	792	Quality of judicial processes index (0–18)	6.5
	Cost (% of income per capita) Reliability of supply and transparency of tariffs index (0–8)	0		Time (hours per year) Total tax rate (% of profit)	64.7		
	Cost (% of income per capita) Reliability of supply and transparency of tariffs index (0–8) Registering property (rank)	129		Time (hours per year)		Resolving insolvency (rank)	165
	Cost (% of income per capita) Reliability of supply and transparency of tariffs index (0–8) Registering property (rank) DTF score for registering property (0–100) Procedures (number)	129 52.36 9		Time (hours per year) Total tax rate (% of profit)	64.7	Resolving insolvency (rank) DTF score for resolving insolvency (0–100) Time (years)	165 18.80 4.0
	Cost (% of income per capita) Reliability of supply and transparency of tariffs index (0–8) Registering property (rank) DTF score for registering property (0–100)	129 52.36		Time (hours per year) Total tax rate (% of profit)	64.7	Resolving insolvency (rank) DTF score for resolving insolvency (0–100)	165 18.80

			m making it ea	sier to do business X Change making it more diff	
VIETNAM Ease of doing business rank (1–190)	82	East Asia & Pacific Overall distance to frontier (DTF) score (0–100)	63.83	GNI per capita (US\$) Population	1,980 91,703,800
X Starting a business (rank)	121	Getting credit (rank)	32	✓ Trading across borders (rank)	93
DTF score for starting a business (0–100)	81.76	DTF score for getting credit (0–100)	70.00	DTF score for trading across borders (0–100)	69.92
Procedures (number) Time (days)	9 24	Strength of legal rights index (0–12) Depth of credit information index (0–8)	7 7	Time to export Documentary compliance (hours)	50
Cost (% of income per capita)	4.6	Credit bureau coverage (% of adults)	14.8	Border compliance (hours)	58
Minimum capital (% of income per capita)	0.0	Credit registry coverage (% of adults)	41.8	Cost to export Documentary compliance (US\$)	139
Dealing with construction permits (rank)	24	✓ Protecting minority investors (rank)	87	Border compliance (US\$)	309
DTF score for dealing with construction permits (0–100)	78.89	DTF score for protecting minority investors (0–100)	53.33	Time to import	
Procedures (number) Time (days)	10 166	Extent of disclosure index (0–10) Extent of director liability index (0–10)	7 4	Documentary compliance (hours) Border compliance (hours)	76 62
Cost (% of warehouse value)	0.8	Ease of shareholder suits index (0–10)	2	Cost to import	02
Building quality control index (0—15)	12.0	Extent of shareholder rights index (0–10)	7 5	Documentary compliance (US\$)	183
Getting electricity (rank)	96	Extent of ownership and control index (0–10) Extent of corporate transparency index (0–10)	5 7	Border compliance (US\$)	392
DTF score for getting electricity (0–100)	69.11			Enforcing contracts (rank)	69
Procedures (number) Time (days)	5 46	✓ Paying taxes (rank) DTF score for paying taxes (0−100)	167 49.39	DTF score for enforcing contracts (0–100) Time (days)	60.22 400
Cost (% of income per capita)	1,261.3	Payments (number per year)	31	Cost (% of claim)	29.0
Reliability of supply and transparency of tariffs index (0–8)	3	Time (hours per year)	540	Quality of judicial processes index (0–18)	6.5
Registering property (rank)	59	Total tax rate (% of profit) Postfiling index (0–100)	39.4 38.94	Resolving insolvency (rank)	125
DTF score for registering property (0–100)	70.61	restaming mack (or roo)	30.31	DTF score for resolving insolvency (0–100)	35.08
Procedures (number)	_ 5			Time (years)	5.0
Time (days) Cost (% of property value)	57.5 0.6			Cost (% of estate) Recovery rate (cents on the dollar)	14.5 21.6
Quality of land administration index (0–30)	14.0			Strength of insolvency framework index (0–16)	7.5
WEST BANK AND GAZA		Middle East & North Africa		GNI per capita (US\$)	3,105
Ease of doing business rank (1–190)	140	Overall distance to frontier (DTF) score (0–100)	53.21	Population	4,422,143
Starting a business (rank)	169	Getting credit (rank)	118	Trading across borders (rank)	99
DTF score for starting a business (0–100)	69.36	DTF score for getting credit (0–100)	40.00	DTF score for trading across borders (0–100)	68.21
Procedures (number) Time (days)	10.5 43.5	Strength of legal rights index (0–12) Depth of credit information index (0–8)	0 8	Time to export Documentary compliance (hours)	120
Cost (% of income per capita)	46.9	Credit bureau coverage (% of adults)	0.0	Border compliance (hours)	74
Minimum capital (% of income per capita)	0.0	Credit registry coverage (% of adults)	17.2	Cost to export	200
Dealing with construction permits (rank)	157	Protecting minority investors (rank)	158	Documentary compliance (US\$) Border compliance (US\$)	288 196
DTF score for dealing with construction permits (0–100)	55.98	DTF score for protecting minority investors (0–100)	38.33	Time to import	
Procedures (number) Time (days)	20 108	Extent of disclosure index (0–10) Extent of director liability index (0–10)	6 5	Documentary compliance (hours) Border compliance (hours)	45 2
Cost (% of warehouse value)	14.5	Ease of shareholder suits index (0–10)	6	Cost to import	2
Building quality control index (0–15)	12.0	Extent of shareholder rights index (0–10)	2	Documentary compliance (US\$)	200
Getting electricity (rank)	70	Extent of ownership and control index (0–10) Extent of corporate transparency index (0–10)	1	Border compliance (US\$)	0
DTF score for getting electricity (0–100)	75.25			Enforcing contracts (rank)	122
Procedures (number) Time (days)	5 47	Paying taxes (rank) DTF score for paying taxes (0–100)	101 69.71	DTF score for enforcing contracts (0–100) Time (days)	52.51 540
Cost (% of income per capita)	1,259.3	Payments (number per year)	28	Cost (% of claim)	27.0
Reliability of supply and transparency of tariffs index (0–8)	5	Time (hours per year)	162	Quality of judicial processes index (0–18)	4.0
Registering property (rank)	93	Total tax rate (% of profit) Postfiling index (0–100)	15.3 37.99	Resolving insolvency (rank)	169
DTF score for registering property (0–100)	62.71			DTF score for resolving insolvency (0–100)	0.00
Procedures (number) Time (days)	7 51			Time (years) Cost (% of estate)	NO PRACTICE NO PRACTICE
Cost (% of property value)	3.0			Recovery rate (cents on the dollar)	0.0
Quality of land administration index (0–30)	13.5			Strength of insolvency framework index (0-16)	0.0
YEMEN, REP.		Middle East & North Africa		GNI per capita (US\$)	1,143
Ease of doing business rank (1–190)	179	Overall distance to frontier (DTF) score (0–100)	39.57	Population	26,832,215
Starting a business (rank)	161	Getting credit (rank)	185	Trading across borders (rank)	189
DTF score for starting a business (0–100) Procedures (number)	71.59 6.5	DTF score for getting credit (0–100) Strength of legal rights index (0–12)	0.00	DTF score for trading across borders (0–100) Time to export	0.00
Time (days)	40.5	Depth of credit information index (0-8)	0	Documentary compliance (hours)	NO PRACTICE
Cost (% of income per capita)	82.2	Credit bureau coverage (% of adults)	0.0	Border compliance (hours)	NO PRACTICE
Minimum capital (% of income per capita)	0.0	Credit registry coverage (% of adults)	1.3	Cost to export Documentary compliance (US\$)	NO PRACTICE
Dealing with construction permits (rank)	94	Protecting minority investors (rank)	132	Border compliance (US\$)	NO PRACTICE
DTF score for dealing with construction permits (0–100) Procedures (number)	68.79 11	DTF score for protecting minority investors (0–100) Extent of disclosure index (0–10)	43.33	Time to import Documentary compliance (hours)	NO PRACTICE
Time (days)	184	Extent of disclosule fildex (0–10) Extent of director liability index (0–10)	4	Border compliance (hours)	NO PRACTICE
Cost (% of warehouse value)	1.1	Ease of shareholder suits index (0–10)	3	Cost to import	
Building quality control index (0–15)	7.5	Extent of shareholder rights index (0–10) Extent of ownership and control index (0–10)	5 4	Documentary compliance (US\$) Border compliance (US\$)	NO PRACTICE NO PRACTICE
Getting electricity (rank)	188	Extent of corporate transparency index (0–10)	4		
DTF score for getting electricity (0–100) Procedures (number) N	0.00 IO PRACTICE	Paying taxes (rank)	92	Enforcing contracts (rank) DTF score for enforcing contracts (0–100)	142 48.52
	O PRACTICE	DTF score for paying taxes (0–100)	71.64	Time (days)	48.52 645
Cost (% of income per capita)	O PRACTICE	Payments (number per year)	44	Cost (% of claim)	30.0
Reliability of supply and transparency of tariffs index (0–8)	0	Time (hours per year) Total tax rate (% of profit)	248 33.1	Quality of judicial processes index (0–18)	4.0
			١ . ١		
Registering property (rank)	83	Postfiling index (0–100)	95.42	Resolving insolvency (rank)	152
DTF score for registering property (0–100)	65.20		95.42	DTF score for resolving insolvency (0–100)	26.65
			95.42		
DTF score for registering property (0–100) Procedures (number)	65.20 6		95.42	DTF score for resolving insolvency (0–100) Time (years)	26.65 3.0

✗ Change making it more difficult to do business

ZAMBIA		Sub-Saharan Africa		GNI per capita (US\$)	1,490
Ease of doing business rank (1–190)	98	Overall distance to frontier (DTF) score (0–100)	60.54	Population	16,211,767
Starting a business (rank)	105	Getting credit (rank)	20	Trading across borders (rank)	161
DTF score for starting a business (0–100)	84.95	DTF score for getting credit (0–100)	75.00	DTF score for trading across borders (0–100)	46.99
Procedures (number)	7	Strength of legal rights index (0-12)	7	Time to export	
Time (days)	8.5	Depth of credit information index (0-8)	8	Documentary compliance (hours)	130
Cost (% of income per capita)	33.7	Credit bureau coverage (% of adults)	16.8	Border compliance (hours)	148
Minimum capital (% of income per capita)	0.0	Credit registry coverage (% of adults)	0.0	Cost to export	
B !: ::	70	D	0.7	Documentary compliance (US\$)	200
★ Dealing with construction permits (rank) DTF score for dealing with construction permits (0-100) Output Dealing with construction permits (10-100) DTF score for dealing with const	78	Protecting minority investors (rank) DTF score for protecting minority investors (0–100)	87	Border compliance (US\$)	370
Procedures (number)	70.85 10	Extent of disclosure index (0–10)	53.33	Time to import Documentary compliance (hours)	134
Time (days)	189	Extent of disclosure index (0–10) Extent of director liability index (0–10)	6	Border compliance (hours)	163
Cost (% of warehouse value)	3.3	Ease of shareholder suits index (0–10)	7	Cost to import	103
Building quality control index (0–15)	10.0	Extent of shareholder rights index (0–10)	6	Documentary compliance (US\$)	175
		Extent of ownership and control index (0–10)	5	Border compliance (US\$)	380
Getting electricity (rank)	153	Extent of corporate transparency index (0-10)	4		
DTF score for getting electricity (0–100)	49.86			Enforcing contracts (rank)	135
Procedures (number)	6	Paying taxes (rank)	58	DTF score for enforcing contracts (0–100)	49.89
Time (days)	117	DTF score for paying taxes (0–100)	80.16	Time (days)	611
Cost (% of income per capita)	609.6	Payments (number per year)	26	Cost (% of claim)	38.7
Reliability of supply and transparency of tariffs index (0–8)	0	Time (hours per year) Total tax rate (% of profit)	185.5 18.6	Quality of judicial processes index (0–18)	6.0
✓ Registering property (rank)	145	Postfiling index (0–100)	80.06	Resolving insolvency (rank)	83
DTF score for registering property (0–100)	49.00	Tostilling Index (0=100)	80.00	DTF score for resolving insolvency (0–100)	45.36
Procedures (number)	49.00			Time (years)	45.30
Time (days)	45			Cost (% of estate)	9.0
Cost (% of property value)	9.9			Recovery rate (cents on the dollar)	49.4
Quality of land administration index (0–30)	7.5			Strength of insolvency framework index (0–16)	6.0
7IMRARWE		Sub-Saharan Africa		GNI per capita (US\$)	850
ZIMBABWE Ease of doing business rank (1–190)	161	Sub-Saharan Africa Overall distance to frontier (DTF) score (0–100)	47.10	GNI per capita (US\$) Population	850 15,602,751
Ease of doing business rank (1–190)		Overall distance to frontier (DTF) score (0–100)		Population	15,602,751
Ease of doing business rank (1–190) Starting a business (rank)	183	Overall distance to frontier (DTF) score (0–100) Getting credit (rank)	82	Population X Trading across borders (rank)	148
Ease of doing business rank (1–190) Starting a business (rank) DTF score for starting a business (0–100)	183 49.13	Overall distance to frontier (DTF) score (0–100) ✓ Getting credit (rank) DTF score for getting credit (0–100)	82 50.00	X Trading across borders (rank) DTF score for trading across borders (0–100)	15,602,751
Ease of doing business rank (1–190) Starting a business (rank) DTF score for starting a business (0–100) Procedures (number)	183 49.13 10	Overall distance to frontier (DTF) score (0–100) Getting credit (rank) DTF score for getting credit (0–100) Strength of legal rights index (0–12)	82 50.00 5	Population X Trading across borders (rank) DTF score for trading across borders (0–100) Time to export	15,602,751 148 55.65
Ease of doing business rank (1–190) Starting a business (rank) DTF score for starting a business (0–100) Procedures (number) Time (days)	183 49.13 10 91	Overall distance to frontier (DTF) score (0–100) Getting credit (rank) DTF score for getting credit (0–100) Strength of legal rights index (0–12) Depth of credit information index (0–8)	82 50.00 5 5	Population X Trading across borders (rank) DTF score for trading across borders (0–100) Time to export Documentary compliance (hours)	15,602,751 148 55.65
Ease of doing business rank (1–190) Starting a business (rank) DTF score for starting a business (0–100) Procedures (number) Time (days) Cost (% of income per capita)	183 49.13 10	Overall distance to frontier (DTF) score (0–100) ✓ Getting credit (rank) DTF score for getting credit (0–100) Strength of legal rights index (0–12) Depth of credit information index (0–8) Credit bureau coverage (% of adults)	82 50.00 5	Population X Trading across borders (rank) DTF score for trading across borders (0–100) Time to export Documentary compliance (hours) Border compliance (hours)	15,602,751 148 55.65
Ease of doing business rank (1–190) Starting a business (rank) DTF score for starting a business (0–100) Procedures (number) Time (days)	183 49.13 10 91 119.2	Overall distance to frontier (DTF) score (0–100) Getting credit (rank) DTF score for getting credit (0–100) Strength of legal rights index (0–12) Depth of credit information index (0–8)	82 50.00 5 5 31.4	Population X Trading across borders (rank) D1F score for trading across borders (0–100) Time to export Documentary compliance (hours) Border compliance (hours) Cost to export Documentary compliance (US\$)	15,602,751 148 55.65
Ease of doing business rank (1–190) Starting a business (rank) DTF score for starting a business (0–100) Procedures (number) Time (days) Cost (% of income per capita)	183 49.13 10 91 119.2	Overall distance to frontier (DTF) score (0–100) ✓ Getting credit (rank) DTF score for getting credit (0–100) Strength of legal rights index (0–12) Depth of credit information index (0–8) Credit bureau coverage (% of adults)	82 50.00 5 5 31.4	Population X Trading across borders (rank) DTF score for trading across borders (0–100) Time to export Documentary compliance (hours) Border compliance (hours) Cost to export	15,602,751 148 55.65 99 72
Ease of doing business rank (1–190) Starting a business (rank) DTF score for starting a business (0–100) Procedures (number) Time (days) Cost (% of income per capita) Minimum capital (% of income per capita) Pealing with construction permits (rank) DTF score for dealing with construction permits (0–100)	183 49.13 10 91 119.2 0.0 181 44.73	Overall distance to frontier (DTF) score (0–100) Getting credit (rank) DTF score for getting credit (0–100) Strength of legal rights index (0–12) Depth of credit information index (0–8) Credit bureau coverage (% of adults) Credit registry coverage (% of adults) Protecting minority investors (rank) DTF score for protecting minority investors (0–100)	82 50.00 5 5 31.4 0.0	Population X Trading across borders (rank) DTF score for trading across borders (0–100) Time to export Documentary compliance (hours) Border compliance (hours) Cost to export Documentary compliance (US\$) Border compliance (US\$) Time to import	15,602,751 148 55.65 99 72 170 285
Ease of doing business rank (1–190) Starting a business (rank) DTF score for starting a business (0–100) Procedures (number) Time (days) Cost (% of income per capita) Minimum capital (% of income per capita) Dealing with construction permits (rank) DTF score for dealing with construction permits (0–100) Procedures (number)	183 49.13 10 91 119.2 0.0 181 44.73 10	Overall distance to frontier (DTF) score (0–100) ✓ Getting credit (rank) DTF score for getting credit (0–100) Strength of legal rights index (0–12) Depth of credit information index (0–8) Credit bureau coverage (% of adults) Credit registry coverage (% of adults) Protecting minority investors (rank) DTF score for protecting minority investors (0–100) Extent of disclosure index (0–10)	82 50.00 5 5 31.4 0.0 102 51.67 8	Population X Trading across borders (rank) DTF score for trading across borders (0–100) Time to export Documentary compliance (hours) Border compliance (hours) Cost to export Documentary compliance (US\$) Border compliance (US\$) Time to import Documentary compliance (hours)	15,602,751 148 55.65 99 72 170 285
Ease of doing business rank (1–190) Starting a business (rank) DTF score for starting a business (0–100) Procedures (number) Time (days) Cost (% of income per capita) Minimum capital (% of income per capita) Pelaling with construction permits (rank) DTF score for dealing with construction permits (0–100) Procedures (number) Time (days)	183 49.13 10 91 119.2 0.0 181 44.73 10 238	Overall distance to frontier (DTF) score (0–100) ✓ Getting credit (rank) DTF score for getting credit (0–100) Strength of legal rights index (0–12) Depth of credit information index (0–8) Credit bureau coverage (% of adults) Credit registry coverage (% of adults) Protecting minority investors (rank) DTF score for protecting minority investors (0–100) Extent of disclosure index (0–10) Extent of director liability index (0–10)	50.00 5 5 31.4 0.0 102 51.67 8 2	Population X Trading across borders (rank) D1F score for trading across borders (0–100) Time to export Documentary compliance (hours) Border compliance (hours) Cost to export Documentary compliance (US\$) Border compliance (US\$) Time to import Documentary compliance (hours) Border compliance (hours)	15,602,751 148 55.65 99 72 170 285
Ease of doing business rank (1–190) Starting a business (rank) DTF score for starting a business (0–100) Procedures (number) Time (days) Cost (% of income per capita) Minimum capital (% of income per capita) Poealing with construction permits (rank) DTF score for dealing with construction permits (0–100) Procedures (number) Time (days) Cost (% of warehouse value)	183 49.13 10 91 119.2 0.0 181 44.73 10 238 25.4	Overall distance to frontier (DTF) score (0–100) Getting credit (rank) DTF score for getting credit (0–100) Strength of legal rights index (0–12) Depth of credit information index (0–8) Credit bureau coverage (% of adults) Credit registry coverage (% of adults) Protecting minority investors (rank) DTF score for protecting minority investors (0–100) Extent of disclosure index (0–10) Extent of director liability index (0–10) Ease of shareholder suits index (0–10)	50.00 5 5 31.4 0.0 102 51.67 8 2	Population X Trading across borders (rank) DTF score for trading across borders (0–100) Time to export Documentary compliance (hours) Border compliance (hours) Cost to export Documentary compliance (US\$) Border compliance (US\$) Time to import Documentary compliance (hours) Border compliance (hours) Cost to import Cost to import	15,602,751 148 55.65 99 72 170 285 81 228
Ease of doing business rank (1–190) Starting a business (rank) DTF score for starting a business (0–100) Procedures (number) Time (days) Cost (% of income per capita) Minimum capital (% of income per capita) Pelaling with construction permits (rank) DTF score for dealing with construction permits (0–100) Procedures (number) Time (days)	183 49.13 10 91 119.2 0.0 181 44.73 10 238	Overall distance to frontier (DTF) score (0–100) ✓ Getting credit (rank) DTF score for getting credit (0–100) Strength of legal rights index (0–12) Depth of credit information index (0–8) Credit bureau coverage (% of adults) Credit registry coverage (% of adults) Protecting minority investors (rank) DTF score for protecting minority investors (0–100) Extent of director liability index (0–10) Ease of shareholder suits index (0–10) Extent of shareholder slights index (0–10) Extent of shareholder rights index (0–10)	50.00 5 5 31.4 0.0 102 51.67 8 2 5 7	Population X Trading across borders (rank) DTF score for trading across borders (0–100) Time to export Documentary compliance (hours) Border compliance (hours) Cost to export Documentary compliance (US\$) Border compliance (US\$) Time to import Documentary compliance (hours) Border compliance (hours) Cost to import Documentary compliance (US\$)	15,602,751 148 55.65 99 72 170 285 81 228 150
Ease of doing business rank (1–190) Starting a business (rank) DTF score for starting a business (0–100) Procedures (number) Time (days) Cost (% of income per capita) Minimum capital (% of income per capita) Dealing with construction permits (rank) DTF score for dealing with construction permits (0–100) Procedures (number) Time (days) Cost (% of warehouse value) Building quality control index (0–15)	183 49.13 10 91 119.2 0.0 181 44.73 10 238 25.4 9.0	Overall distance to frontier (DTF) score (0–100) ✓ Getting credit (rank) DTF score for getting credit (0–100) Strength of legal rights index (0–12) Depth of credit information index (0–8) Credit bureau coverage (% of adults) Credit registry coverage (% of adults) Protecting minority investors (rank) DTF score for protecting minority investors (0–100) Extent of disclosure index (0–10) Extent of director liability index (0–10) Extent of shareholder suits index (0–10) Extent of shareholder rights index (0–10) Extent of ownership and control index (0–10)	82 50.00 5 5 31.4 0.0 102 51.67 8 2 5 7	Population X Trading across borders (rank) DTF score for trading across borders (0–100) Time to export Documentary compliance (hours) Border compliance (hours) Cost to export Documentary compliance (US\$) Border compliance (US\$) Time to import Documentary compliance (hours) Border compliance (hours) Cost to import Cost to import	15,602,751 148 55.65 99 72 170 285 81 228
Ease of doing business rank (1–190) Starting a business (rank) DTF score for starting a business (0–100) Procedures (number) Time (days) Cost (% of income per capita) Minimum capital (% of income per capita) Pealing with construction permits (rank) DTF score for dealing with construction permits (0–100) Procedures (number) Time (days) Cost (% of warehouse value) Building quality control index (0–15) Getting electricity (rank)	183 49.13 10 91 119.2 0.0 181 44.73 10 238 25.4 9.0	Overall distance to frontier (DTF) score (0–100) ✓ Getting credit (rank) DTF score for getting credit (0–100) Strength of legal rights index (0–12) Depth of credit information index (0–8) Credit bureau coverage (% of adults) Credit registry coverage (% of adults) Protecting minority investors (rank) DTF score for protecting minority investors (0–100) Extent of director liability index (0–10) Ease of shareholder suits index (0–10) Extent of shareholder slights index (0–10) Extent of shareholder rights index (0–10)	50.00 5 5 31.4 0.0 102 51.67 8 2 5 7	Population X Trading across borders (rank) DTF score for trading across borders (0–100) Time to export Documentary compliance (hours) Border compliance (hours) Cost to export Documentary compliance (US\$) Border compliance (US\$) Time to import Documentary compliance (hours) Border compliance (hours) Cost to import Documentary compliance (US\$) Border compliance (US\$) Border compliance (US\$)	15,602,751 148 55.65 99 72 170 285 81 228 150 562
Ease of doing business rank (1–190) Starting a business (rank) DTF score for starting a business (0–100) Procedures (number) Time (days) Cost (% of income per capita) Minimum capital (% of income per capita) Dealing with construction permits (rank) DTF score for dealing with construction permits (0–100) Procedures (number) Time (days) Cost (% of warehouse value) Building quality control index (0–15)	183 49.13 10 91 119.2 0.0 181 44.73 10 238 25.4 9.0	Overall distance to frontier (DTF) score (0–100) ✓ Getting credit (rank) DTF score for getting credit (0–100) Strength of legal rights index (0–12) Depth of credit information index (0–8) Credit bureau coverage (% of adults) Credit registry coverage (% of adults) Protecting minority investors (rank) DTF score for protecting minority investors (0–100) Extent of disclosure index (0–10) Extent of director liability index (0–10) Extent of shareholder suits index (0–10) Extent of shareholder rights index (0–10) Extent of ownership and control index (0–10)	82 50.00 5 5 31.4 0.0 102 51.67 8 2 5 7	Population X Trading across borders (rank) DTF score for trading across borders (0–100) Time to export Documentary compliance (hours) Border compliance (hours) Cost to export Documentary compliance (US\$) Border compliance (US\$) Time to import Documentary compliance (hours) Border compliance (hours) Cost to import Documentary compliance (US\$)	15,602,751 148 55.65 99 72 170 285 81 228 150
Ease of doing business rank (1–190) Starting a business (rank) DTF score for starting a business (0–100) Procedures (number) Time (days) Cost (% of income per capita) Minimum capital (% of income per capita) Pealing with construction permits (rank) DTF score for dealing with construction permits (0–100) Procedures (number) Time (days) Cost (% of warehouse value) Building quality control index (0–15) Getting electricity (rank) DTF score for getting electricity (0–100)	183 49.13 10 91 119.2 0.0 181 44.73 10 238 25.4 9.0	Overall distance to frontier (DTF) score (0–100) Getting credit (rank) DTF score for getting credit (0–100) Strength of legal rights index (0–12) Depth of credit information index (0–8) Credit bureau coverage (% of adults) Credit registry coverage (% of adults) Protecting minority investors (rank) DTF score for protecting minority investors (0–100) Extent of disclosure index (0–10) Extent of director liability index (0–10) Extent of shareholder suits index (0–10) Extent of ownership and control index (0–10) Extent of corporate transparency index (0–10)	82 50.00 5 5 31.4 0.0 102 51.67 8 2 5 7	Population X Trading across borders (rank) DTF score for trading across borders (0–100) Time to export Documentary compliance (hours) Border compliance (hours) Cost to export Documentary compliance (US\$) Border compliance (US\$) Time to import Documentary compliance (hours) Border compliance (hours) Cost to import Documentary compliance (US\$) Border compliance (US\$) Border compliance (US\$) Border compliance (US\$)	15,602,751 148 55.65 99 72 170 285 81 228 150 562
Ease of doing business rank (1–190) Starting a business (rank) DTF score for starting a business (0–100) Procedures (number) Time (days) Cost (% of income per capita) Minimum capital (% of income per capita) Pealing with construction permits (rank) DTF score for dealing with construction permits (0–100) Procedures (number) Time (days) Cost (% of warehouse value) Building quality control index (0–15) Getting electricity (rank) DTF score for getting electricity (0–100) Procedures (number) Time (days) Cost (% of income per capita)	183 49.13 10 91 119.2 0.0 181 44.73 10 238 25.4 9.0 165 43.81 6 106 2,957.9	Overall distance to frontier (DTF) score (0–100) Getting credit (rank) DTF score for getting credit (0–100) Strength of legal rights index (0–12) Depth of credit information index (0–8) Credit bureau coverage (% of adults) Credit registry coverage (% of adults) Protecting minority investors (rank) DTF score for protecting minority investors (0–100) Extent of disclosure index (0–10) Extent of director liability index (0–10) Extent of shareholder rights index (0–10) Extent of ownership and control index (0–10) Extent of corporate transparency index (0–10) Paying taxes (rank) DTF score for paying taxes (0–100) Payments (number per year)	50.00 5 5 5 31.4 0.0 102 51.67 8 2 5 7 5 4 164 51.15 51	Population X Trading across borders (rank) DTF score for trading across borders (0–100) Time to export Documentary compliance (hours) Border compliance (hours) Cost to export Documentary compliance (US\$) Border compliance (US\$) Time to import Documentary compliance (hours) Border compliance (hours) Border compliance (hours) Border compliance (hours) Cost to import Documentary compliance (US\$) Border compliance (US\$) Enforcing contracts (rank) DTF score for enforcing contracts (0–100) Time (days) Cost (% of claim)	15,602,751 148 55.65 99 72 170 285 81 228 150 562 165 38.73 410 83.1
Ease of doing business rank (1–190) Starting a business (rank) DTF score for starting a business (0–100) Procedures (number) Time (days) Cost (% of income per capita) Minimum capital (% of income per capita) Dealing with construction permits (rank) DTF score for dealing with construction permits (0–100) Procedures (number) Time (days) Cost (% of warehouse value) Building quality control index (0–15) Getting electricity (rank) DTF score for getting electricity (0–100) Procedures (number) Time (days)	183 49.13 10 91 119.2 0.0 181 44.73 10 238 25.4 9.0 165 43.81 6 6	Overall distance to frontier (DTF) score (0–100) ** Getting credit (rank) DTF score for getting credit (0–100) Strength of legal rights index (0–12) Depth of credit information index (0–8) Credit bureau coverage (% of adults) Credit registry coverage (% of adults) Protecting minority investors (rank) DTF score for protecting minority investors (0–100) Extent of disclosure index (0–10) Ease of shareholder suits index (0–10) Extent of shareholder rights index (0–10) Extent of ownership and control index (0–10) Extent of corporate transparency index (0–10) Paying taxes (rank) DTF score for paying taxes (0–100) Payments (number per year) Time (hours per year)	82 50.00 5 5 31.4 0.0 102 51.67 8 2 5 7 5 4 164 51.15 51 242	Population X Trading across borders (rank) DTF score for trading across borders (0–100) Time to export Documentary compliance (hours) Border compliance (hours) Cost to export Documentary compliance (US\$) Border compliance (US\$) Time to import Documentary compliance (hours) Border compliance (hours) Cost to import Documentary compliance (US\$) Border compliance (US\$) Border compliance (US\$) Border compliance (US\$) Border compliance (US\$) Tocumentary compliance (US\$) Border compliance (US\$)	15,602,751 148 55,65 99 72 170 285 81 228 150 562 165 38.73 410
Ease of doing business rank (1–190) Starting a business (rank) DTF score for starting a business (0–100) Procedures (number) Time (days) Cost (% of income per capita) Minimum capital (% of income per capita) Pealing with construction permits (rank) DTF score for dealing with construction permits (0–100) Procedures (number) Time (days) Cost (% of warehouse value) Building quality control index (0–15) Getting electricity (rank) DTF score for getting electricity (0–100) Procedures (number) Time (days) Cost (% of income per capita) Reliability of supply and transparency of tariffs index (0–8)	183 49.13 10 91 119.2 0.0 181 44.73 10 238 25.4 9.0 165 43.81 6 106 2,957.9	Overall distance to frontier (DTF) score (0–100) Getting credit (rank) DTF score for getting credit (0–100) Strength of legal rights index (0–12) Depth of credit information index (0–8) Credit bureau coverage (% of adults) Credit registry coverage (% of adults) Protecting minority investors (rank) DTF score for protecting minority investors (0–100) Extent of disclosure index (0–10) Extent of director liability index (0–10) Extent of shareholder suits index (0–10) Extent of ownership and control index (0–10) Extent of corporate transparency index (0–10) Paying taxes (rank) DTF score for paying taxes (0–100) Payments (number per year) Time (hours per year) Total tax rate (% of profit)	82 50.00 5 5 31.4 0.0 102 51.67 8 2 5 7 5 4 164 51.15 51 242 32.8	Population X Trading across borders (rank) DTF score for trading across borders (0–100) Time to export Documentary compliance (hours) Border compliance (hours) Cost to export Documentary compliance (US\$) Border compliance (US\$) Time to import Documentary compliance (hours) Border compliance (hours) Cost to import Documentary compliance (US\$) Border compliance (US\$) Border compliance (US\$) Border compliance (US\$) Cost to import Documentary compliance (US\$) Border compliance (US\$) Cost (% of claim) Quality of judicial processes index (0–18)	15,602,751 148 55.65 99 72 170 285 81 228 150 562 165 38.73 410 83.1 6.0
Ease of doing business rank (1–190) Starting a business (rank) DTF score for starting a business (0–100) Procedures (number) Time (days) Cost (% of income per capita) Minimum capital (% of income per capita) Poealing with construction permits (rank) DTF score for dealing with construction permits (0–100) Procedures (number) Time (days) Cost (% of warehouse value) Building quality control index (0–15) Getting electricity (rank) DTF score for getting electricity (0–100) Procedures (number) Time (days) Cost (% of income per capita) Reliability of supply and transparency of tariffs index (0–8) Registering property (rank)	183 49.13 10 91 119.2 0.0 181 44.73 10 238 25.4 9.0 165 43.81 6 6 106 2,957.9 0	Overall distance to frontier (DTF) score (0–100) ** Getting credit (rank) DTF score for getting credit (0–100) Strength of legal rights index (0–12) Depth of credit information index (0–8) Credit bureau coverage (% of adults) Credit registry coverage (% of adults) Protecting minority investors (rank) DTF score for protecting minority investors (0–100) Extent of disclosure index (0–10) Ease of shareholder suits index (0–10) Extent of shareholder rights index (0–10) Extent of ownership and control index (0–10) Extent of corporate transparency index (0–10) Paying taxes (rank) DTF score for paying taxes (0–100) Payments (number per year) Time (hours per year)	82 50.00 5 5 31.4 0.0 102 51.67 8 2 5 7 5 4 164 51.15 51 242	Population X Trading across borders (rank) DTF score for trading across borders (0–100) Time to export Documentary compliance (hours) Border compliance (hours) Cost to export Documentary compliance (US\$) Border compliance (US\$) Time to import Documentary compliance (hours) Border compliance (hours) Cost to import Documentary compliance (hours) Border compliance (hours) Cost to import Documentary compliance (US\$) Border compliance (US\$) Border compliance (US\$) Border compliance (US\$) Cost to import Documentary compliance (US\$) Border compliance (US\$) Cost (% of claim) Quality of judicial processes index (0–18) Resolving insolvency (rank)	15,602,751 148 55.65 99 72 170 285 81 228 150 562 165 38.73 410 83.1 6.0
Ease of doing business rank (1–190) Starting a business (rank) DTF score for starting a business (0–100) Procedures (number) Time (days) Cost (% of income per capita) Minimum capital (% of income per capita) Dealing with construction permits (rank) DTF score for dealing with construction permits (0–100) Procedures (number) Time (days) Cost (% of warehouse value) Building quality control index (0–15) Getting electricity (rank) DTF score for getting electricity (0–100) Procedures (number) Time (days) Cost (% of income per capita) Reliability of supply and transparency of tariffs index (0–8) Registering property (rank) DTF score for registering property (0–100)	183 49.13 10 91 119.2 0.0 181 44.73 10 238 25.4 9.0 165 43.81 6 106 2,957.9 0	Overall distance to frontier (DTF) score (0–100) Getting credit (rank) DTF score for getting credit (0–100) Strength of legal rights index (0–12) Depth of credit information index (0–8) Credit bureau coverage (% of adults) Credit registry coverage (% of adults) Protecting minority investors (rank) DTF score for protecting minority investors (0–100) Extent of disclosure index (0–10) Extent of director liability index (0–10) Extent of shareholder suits index (0–10) Extent of ownership and control index (0–10) Extent of corporate transparency index (0–10) Paying taxes (rank) DTF score for paying taxes (0–100) Payments (number per year) Time (hours per year) Total tax rate (% of profit)	82 50.00 5 5 31.4 0.0 102 51.67 8 2 5 7 5 4 164 51.15 51 242 32.8	Population X Trading across borders (rank) DTF score for trading across borders (0–100) Time to export Documentary compliance (hours) Border compliance (hours) Cost to export Documentary compliance (US\$) Border compliance (US\$) Time to import Documentary compliance (hours) Border compliance (hours) Cost to import Documentary compliance (US\$) Border compliance (US\$) Enforcing contracts (rank) DTF score for enforcing contracts (0–100) Time (days) Cost (% of claim) Quality of judicial processes index (0–18) Resolving insolvency (rank) DTF score for resolving insolvency (0–100)	15,602,751 148 55.65 99 72 170 285 81 228 150 562 165 38.73 410 83.1 6.0
Ease of doing business rank (1–190) Starting a business (rank) DTF score for starting a business (0–100) Procedures (number) Time (days) Cost (% of income per capita) Minimum capital (% of income per capita) V Dealing with construction permits (rank) DTF score for dealing with construction permits (0–100) Procedures (number) Time (days) Cost (% of warehouse value) Building quality control index (0–15) Getting electricity (rank) DTF score for getting electricity (0–100) Procedures (number) Time (days) Cost (% of income per capita) Reliability of supply and transparency of tariffs index (0–8) Registering property (rank) DTF score for registering property (0–100) Procedures (number)	183 49.13 10 91 119.2 0.0 181 44.73 10 238 25.4 9.0 165 43.81 6 106 2,957.9 0	Overall distance to frontier (DTF) score (0–100) Getting credit (rank) DTF score for getting credit (0–100) Strength of legal rights index (0–12) Depth of credit information index (0–8) Credit bureau coverage (% of adults) Credit registry coverage (% of adults) Protecting minority investors (rank) DTF score for protecting minority investors (0–100) Extent of disclosure index (0–10) Extent of director liability index (0–10) Extent of shareholder suits index (0–10) Extent of ownership and control index (0–10) Extent of corporate transparency index (0–10) Paying taxes (rank) DTF score for paying taxes (0–100) Payments (number per year) Time (hours per year) Total tax rate (% of profit)	82 50.00 5 5 31.4 0.0 102 51.67 8 2 5 7 5 4 164 51.15 51 242 32.8	Population X Trading across borders (rank) DTF score for trading across borders (0–100) Time to export Documentary compliance (hours) Cost to export Documentary compliance (US\$) Border compliance (US\$) Time to import Documentary compliance (hours) Border compliance (hours) Cost to import Documentary compliance (US\$) Border compliance (Hours) Cost to import Documentary compliance (US\$) Border compliance (US\$) Border compliance (US\$) Enforcing contracts (rank) DTF score for enforcing contracts (0–100) Time (days) Cost (% of claim) Quality of judicial processes index (0–18) Resolving insolvency (rank) DTF score for resolving insolvency (0–100) Time (years)	15,602,751 148 55.65 99 72 170 285 81 228 150 562 165 38.73 410 83.1 6.0 145 28.46 3.3
Ease of doing business rank (1–190) Starting a business (rank) DTF score for starting a business (0–100) Procedures (number) Time (days) Cost (% of income per capita) Minimum capital (% of income per capita) Pealing with construction permits (rank) DTF score for dealing with construction permits (0–100) Procedures (number) Time (days) Cost (% of warehouse value) Building quality control index (0–15) Getting electricity (rank) DTF score for getting electricity (0–100) Procedures (number) Time (days) Cost (% of income per capita) Reliability of supply and transparency of tariffs index (0–8) Registering property (rank) DTF score for registering property (0–100) Procedures (number) Time (days) Time (days)	183 49.13 10 91 119.2 0.0 181 44.73 10 238 25.4 9.0 165 43.81 6 106 2,957.9 0	Overall distance to frontier (DTF) score (0–100) Getting credit (rank) DTF score for getting credit (0–100) Strength of legal rights index (0–12) Depth of credit information index (0–8) Credit bureau coverage (% of adults) Credit registry coverage (% of adults) Protecting minority investors (rank) DTF score for protecting minority investors (0–100) Extent of disclosure index (0–10) Extent of director liability index (0–10) Extent of shareholder suits index (0–10) Extent of ownership and control index (0–10) Extent of corporate transparency index (0–10) Paying taxes (rank) DTF score for paying taxes (0–100) Payments (number per year) Time (hours per year) Total tax rate (% of profit)	82 50.00 5 5 31.4 0.0 102 51.67 8 2 5 7 5 4 164 51.15 51 242 32.8	Population X Trading across borders (rank) DTF score for trading across borders (0–100) Time to export Documentary compliance (hours) Border compliance (hours) Cost to export Documentary compliance (US\$) Border compliance (US\$) Time to import Documentary compliance (hours) Border compliance (hours) Cost to import Documentary compliance (US\$) Border compliance (hours) Border compliance (US\$)	15,602,751 148 55.65 99 72 170 285 81 228 150 562 165 38.73 410 83.1 6.0 145 28.46 3.3 22.0
Ease of doing business rank (1–190) Starting a business (rank) DTF score for starting a business (0–100) Procedures (number) Time (days) Cost (% of income per capita) Minimum capital (% of income per capita) V Dealing with construction permits (rank) DTF score for dealing with construction permits (0–100) Procedures (number) Time (days) Cost (% of warehouse value) Building quality control index (0–15) Getting electricity (rank) DTF score for getting electricity (0–100) Procedures (number) Time (days) Cost (% of income per capita) Reliability of supply and transparency of tariffs index (0–8) Registering property (rank) DTF score for registering property (0–100) Procedures (number)	183 49.13 10 91 119.2 0.0 181 44.73 10 238 25.4 9.0 165 43.81 6 106 2,957.9 0	Overall distance to frontier (DTF) score (0–100) Getting credit (rank) DTF score for getting credit (0–100) Strength of legal rights index (0–12) Depth of credit information index (0–8) Credit bureau coverage (% of adults) Credit registry coverage (% of adults) Protecting minority investors (rank) DTF score for protecting minority investors (0–100) Extent of disclosure index (0–10) Extent of director liability index (0–10) Extent of shareholder suits index (0–10) Extent of ownership and control index (0–10) Extent of corporate transparency index (0–10) Paying taxes (rank) DTF score for paying taxes (0–100) Payments (number per year) Time (hours per year) Total tax rate (% of profit)	82 50.00 5 5 31.4 0.0 102 51.67 8 2 5 7 5 4 164 51.15 51 242 32.8	Population X Trading across borders (rank) DTF score for trading across borders (0–100) Time to export Documentary compliance (hours) Cost to export Documentary compliance (US\$) Border compliance (US\$) Time to import Documentary compliance (hours) Border compliance (hours) Cost to import Documentary compliance (US\$) Border compliance (Hours) Cost to import Documentary compliance (US\$) Border compliance (US\$) Border compliance (US\$) Enforcing contracts (rank) DTF score for enforcing contracts (0–100) Time (days) Cost (% of claim) Quality of judicial processes index (0–18) Resolving insolvency (rank) DTF score for resolving insolvency (0–100) Time (years)	15,602,751 148 55.65 99 72 170 285 81 228 150 562 165 38.73 410 83.1 6.0 145 28.46 3.3

Labor Market Regulation Data

LABOR MARKET REGULATION	DATA												
		Hi	iring		Working hours								
Economy	Fixed-term contracts prohibited for permanent tasks?	Maximum length of fixed-term contracts (months) ³	Minimum wage for a full-time worker (US\$/month) ^b	Ratio of minimum wage to value added per worker	Maximum number of working days per week	Premium for night work (% of hourly pay)	Premium for work on weekly rest day (% of hourly pay)	Premium for overtime work (% of hourly pay)	Restrictions on night work?	Nonpregnant and nonnursing women permitted to work same night hours as men?*	Restrictions on weekly holiday work?	Restrictions on overtime work?	Paid annual leave (working days) ^c
Afghanistan	No	No limit	0.00	0.00	6	25	50	25	Yes	No	No	Yes	20.0
Albania	Yes	No limit	191.60	0.37	5.5	50	25	25	Yes	Yes	No	No	20.0
Algeria	Yes	No limit	212.65	0.34	6	0	0	50	Yes	No	No	No	22.0
Angola	No	120	217.90	0.31	6	10	75	20	Yes	No	Yes	No	22.0
Antigua and Barbuda	No	No limit	618.72	0.38	6	0	0	50	No	Yes	No	No	12.0
Argentina	Yes	60	1,424.20	0.75	5.5	13	100	50	No	Yes	No	No	18.0
Armenia	Yes	No limit	122.88	0.27	6	30	100	50	No	Yes	No	No	20.0
Australia	No	No limit	2,266.32	0.30	6	25	100	50	No	Yes	No	No	20.0
Austria	No	No limit	1,674.51	0.29	5.5	67	100	50	Yes	Yes	No	No	25.0
Azerbaijan	No	60	126.66	0.17	6	40	150	100	Yes	No	No	No	17.0
Bahamas, The	No	No limit	878.85	0.35	5	0	0	50	No	Yes	No	No	11.7
Bahrain	No	60	0.00	0.00	6	50	50	38	No	No	No	No	30.0
Bangladesh (Chittagong)	No	No limit	0.00	0.00	5.5	0	0	100	No	Yes	No	No	17.0
Bangladesh (Dhaka)	No	No limit	0.00	0.00	5.5	0	0	100	No	Yes	No	No	17.0
Barbados	No	No limit	522.88	0.28	5	0	0	50	No	Yes	No	No	20.3
Belarus	No	No limit	170.35	0.22	6	20	100	100	No	Yes	No	No	18.0
Belgium	No	No limit	2,420.23	0.42	6	0	0	50	Yes	Yes	Yes	No	20.0
Belize	No	No limit	376.93	0.65	6	0	50	50	No	Yes	No	Yes	10.0
Benin	No	48	74.95	0.57	6	0	0	12	No	Yes	No	No	24.0

			R	edunda	ncy rule:	s			Redun co	•				Job quality					
Maximum length of probationary period (months) ^d	Dismissal due to redundancy allowed by law?	Third-party notification if one worker is dismissed?	Third-party approval if one worker is dismissed?	Third-party notification if nine workers are dismissed?	Third-party approval if nine workers are dismissed?	Retraining or reassignment compulsory before redundancy?	Priority rules for redundancies?	Priority rules for reemployment?	Notice period for redundancy dismissal (weeks of salary) ^c	Severance pay for redundancy dismissal (weeks of salary) ^c	Equal remuneration for work of equal value?*	Gender nondiscrimination in hiring?*	Paid or unpaid maternity leave mandated by law?**	Minimum length of maternity leave (calendar days)**	Receive 100% of wages on maternity leave? *	Five fully paid days of sick leave a year?	Unemployment protection after one year of employment?	Minimum contribution period for unemployment protection (months) ⁹	
6.0	Yes	Yes	No	Yes	Yes	No	No	Yes	4.3	17.3	No	No	Yes	90	Yes	Yes	No	n.a.	
3.0	Yes	No	No	No	No	No	No	Yes	10.1	10.7	No	Yes	Yes	365	No	No	Yes	12	
6.0	Yes	Yes	No	Yes	No	Yes	Yes	No	4.3	13.0	Yes	No	Yes	98	Yes	No	No	36	
3.0	Yes	Yes	Yes	Yes	Yes	No	No	Yes	4.3	13.6	Yes	No	Yes	90	Yes	No	No	n.a	
3.0	Yes	No	No	No	No	Yes	Yes	No	3.4	12.8	No	Yes	Yes	91	No	Yes	No	n.a.	
3.0	Yes	No	No	No	No	No	No	No	7.2	23.1	Yes	Yes	Yes	90	Yes	Yes	Yes	6	
3.0	Yes	No	No	No	No	Yes	No	No	6.0	5.0	Yes	No	Yes	140	Yes	No	No	n.a	
6.0	Yes	No	No	No	No	Yes	No	No	3.3	8.7	Yes	Yes	Yes	126	No	Yes	Yes	0	
1.0	Yes	Yes	No	Yes	No	No	Yes	Yes	2.0	0.0	Yes	No	Yes	112	Yes	Yes	Yes	12	
3.0	Yes	No	No	No	No	No	Yes	No	8.7	13.0	Yes	Yes	Yes	126	Yes	Yes	Yes	6	
6.0	Yes	Yes	No	Yes	No	No	No	No	2.0	10.7	No	Yes	Yes	91	Yes	Yes	Yes	3	
3.0	Yes	Yes	No	Yes	No	No	No	No	4.3	2.4	No	No	Yes	60	Yes	Yes	Yes	0	
3.0	Yes	Yes	No	Yes	No	No	Yes	Yes	4.3	26.7	Yes	No	Yes	112	Yes	Yes	No	n.a.	
3.0	Yes	Yes	No	Yes	No	No	Yes	Yes	4.3	26.7	Yes	No	Yes	112	Yes	Yes	No	n.a.	
n.a.	Yes	No	No	No	No	No	No	Yes	2.7	13.3	No	No	Yes	84	Yes	Yes	Yes	12	
3.0	Yes	No	No	No	No	Yes	Yes	No	8.7	13.0	Yes	No	Yes	126	Yes	Yes	Yes	0	
0.0	Yes	No	No	No	No	No	No	No	19.7	0.0	Yes	Yes	Yes	105	No	Yes	No	14.4	
2.0	Yes	Yes	No	Yes	No	No	No	No	4.7	8.3	No	No	Yes	98	No	Yes	No	n.a.	
2.0	Yes	Yes	No	Yes	No	No	Yes	Yes	4.3	7.3	No	Yes	Yes	98	Yes	Yes	No	n.a.	

LABOR MARKET REGULATION													
		Hi	ring					Wo	rking ho	ours			
Economy	Fixed-term contracts prohibited for permanent tasks?	Maximum length of fixed-term contracts (months) ^a	Minimum wage for a full-time worker (US\$/month) ^b	Ratio of minimum wage to value added per worker	Maximum number of working days per week	Premium for night work (% of hourly pay)	Premium for work on weekly rest day (% of hourly pay)	Premium for overtime work (% of hourly pay)	Restrictions on night work?	Nonpregnant and nonnursing women permitted to work same night hours as men?*	Restrictions on weekly holiday work?	Restrictions on overtime work?	Paid annual leave (working days) ^c
Bhutan	No	No limit	58.17	0.20	6	0	0	0	No	Yes	No	No	15.0
Bolivia ^h	Yes	24	239.85	0.57	6	25	100	100	No	No	No	No	21.7
Bosnia and Herzegovina	No	24	353.60	0.64	6	30	20	30	No	Yes	No	No	18.0
Botswana	No	No limit	100.58	0.12	6	0	100	50	No	Yes	No	No	15.0
Brazil (Rio de Janeiro)	Yes	24	418.98	0.35	6	20	100	50	Yes	Yes	No	No	26.0
Brazil (São Paulo)	Yes	24	383.99	0.32	6	20	100	50	Yes	Yes	No	No	26.0
Brunei Darussalam	No	No limit	0.00	0.00	6	0	50	50	No	Yes	No	No	13.3
Bulgaria	No	36	262.92	0.29	6	3	0	50	Yes	Yes	No	Yes	20.0
Burkina Faso	No	No limit	98.95	0.94	6	0	0	15	No	Yes	Yes	No	22.0
Burundi	No	No limit	2.40	0.06	6	35	0	35	No	Yes	No	No	21.0
Cabo Verde	Yes	60	121.69	0.29	6	25	100	50	No	Yes	No	No	22.0
Cambodia	No	24	0.00	0.00	6	130	0	50	No	Yes	No	No	19.3
Cameroon	No	48	66.36	0.32	6	0	0	20	No	Yes	No	No	25.0
Canada	No	No limit	1,687.14	0.29	6	0	0	50	No	Yes	No	Yes	10.0
Central African Republic	Yes	24	83.08	1.78	6	0	50		No	Yes	Yes	No	25.3
Chad	No	48	118.22	0.80	6	0	100	10	Yes	No	No	No	24.7
Chile	No	12	412.29	0.24	6	0	0	50	No	Yes	No	No	15.0
China (Beijing)	No	No limit	274.07	0.31	6	0	100	50	No	Yes	No	No	6.7
China (Shanghai)	No	No limit	348.96	0.39	6	34	100	50	No	Yes	No	No	6.7
Colombia	No	No limit	302.43	0.35	6	35	75	25	No	Yes	No	No	15.0
Comoros	No	36	0.00	0.00	6	28	0	25	No	Yes	Yes	No	22.0
Congo, Dem. Rep.	Yes	48	65.00	0.00	5	25	0	38	Yes	Yes	No	No	13.0

			R	edunda	ncy rules	5				Redundancy cost Job quality									
Maximum length of probationary period (months) ^d	Dismissal due to redundancy allowed by law?	Third-party notification if one worker is dismissed?	Third-party approval if one worker is dismissed?	Third-party notification if nine workers are dismissed?	Third-party approval if nine workers are dismissed?	Retraining or reassignment compulsory before redundancy?	Priority rules for redundancies?	Priority rules for reemployment?	Notice period for redundancy dismissal (weeks of salary) ^c	Severance pay for redundancy dismissal (weeks of salary) ^c	Equal remuneration for work of equal value?*	Gender nondiscrimination in hiring?*	Paid or unpaid maternity leave mandated by law?**	Minimum length of maternity leave (calendar days)**	Receive 100% of wages on maternity leave?*	Five fully paid days of sick leave a year?	Unemployment protection after one year of employment?	Minimum contribution period for unemployment protection (months) ⁹	
6.0	Yes	Yes	No	Yes	No	No	No	No	8.3	0.0	No	No	Yes	56	Yes	Yes	No	n.a.	
3.0	No	n.a.	n.a.	n.a.	n.a.	n.a.	n.a.	n.a.	n.a.	n.a.	Yes	No	Yes	90	Yes	Yes	No	n.a.	
6.0	Yes	No	No	Yes	No	Yes	No	Yes	2.0	7.2	Yes	Yes	Yes	365	No	Yes	Yes	8	
3.0	Yes	Yes	No	Yes	No	No	Yes	Yes	4.9	16.8	No	No	Yes	84	No	Yes	No	n.a.	
3.0	Yes	No	No	No	No	No	No	No	6.6	8.9	No	Yes	Yes	120	Yes	Yes	Yes	12	
3.0	Yes	No	No	No	No	No	No	No	6.6	8.9	No	Yes	Yes	120	Yes	Yes	Yes	12	
n.a.	Yes	No	No	No	No	No	No	No	3.0	0.0	No	No	Yes	91	Yes	Yes	No	n.a.	
6.0	Yes	No	No	No	No	No	No	No	4.3	4.3	Yes	Yes	Yes	410	No	Yes	Yes	9	
2.0	Yes	No	No	Yes	No	No	Yes	Yes	4.3	6.1	No	No	Yes	98	Yes	Yes	No	n.a.	
6.0	Yes	No	No	Yes	No	No	Yes	Yes	8.7	7.2	No	No	Yes	84	Yes		No	n.a.	
2.0	Yes	Yes	Yes	Yes	Yes	Yes	Yes	No	6.4	23.1	No	No	Yes	60	Yes	Yes	Yes	6	
1.0	Yes	No	No	Yes	No	No	Yes	Yes	7.9	11.4	Yes	Yes	Yes	90	No	No	No	n.a.	
2.0	Yes	Yes	Yes	Yes	Yes	No	Yes	Yes	11.6	8.3	No	No	Yes	98	Yes	Yes	No	n.a.	
3.0	Yes	No	No	No	No	No	No	No	5.0	5.0	Yes	No	Yes	105	No	No	Yes	3.6	
2.0	Yes	Yes	No	Yes	Yes	No	Yes	Yes	4.3	17.3	No	No	Yes	98	No	Yes	No	n.a.	
3.0	Yes	Yes	No	Yes	No	No	Yes	Yes	7.2	5.8	Yes	Yes	Yes	98	No	Yes	No	n.a.	
n.a.	Yes	Yes	No	Yes	No	No	No	No	4.3	23.1	No	No	Yes	126	Yes	No	Yes	12	
6.0	Yes	Yes	No	Yes	No	Yes	Yes	Yes	4.3	23.1	No	Yes	Yes	98	Yes	Yes	Yes	12	
6.0	Yes	Yes	No	Yes	No	Yes	Yes	Yes	4.3	23.1	No	Yes	Yes	128	Yes	Yes	Yes	12	
2.0	Yes	No	No	No	No	No	No	No	0.0	16.7	Yes	No	Yes	98	Yes	Yes	Yes	12	
6.0	Yes	Yes	No	Yes	No	No	Yes	Yes	8.7	5.0	Yes	Yes	Yes	98	Yes		No	n.a.	
1.0	Yes	Yes	Yes	Yes	Yes	No	Yes	Yes	10.3	0.0	No	Yes	Yes	98	No	No	No	n.a.	

LABOR MARKET REGULATION													
		Hi	ring					Wo	rking ho	ours			
Economy	Fixed-term contracts prohibited for permanent tasks?	Maximum length of fixed-term contracts (months) ^a	Minimum wage for a full-time worker (US\$/month) ^b	Ratio of minimum wage to value added per worker	Maximum number of working days per week	Premium for night work (% of hourly pay)	Premium for work on weekly rest day (% of hourly pay)	Premium for overtime work (% of hourly pay)	Restrictions on night work?	Nonpregnant and nonnursing women permitted to work same night hours as men?*	Restrictions on weekly holiday work?	Restrictions on overtime work?	Paid annual leave (working days) ^c
Congo, Rep.	Yes	24	231.81	0.59	6	0	0	14	No	Yes	Yes	Yes	29.7
Costa Rica	Yes	12	605.46	0.49	6	0	100	50	Yes	No	No	No	12.0
Côte d'Ivoire	No	24	110.51	0.51	6	38	0	24	No	Yes	No	No	27.4
Croatia	Yes	No limit	503.96	0.32	6	10	35	50	Yes	Yes	Yes	No	20.0
Cyprus	No	30	1,153.63	0.38	5.5	0	100	100	No	Yes	No	No	20.0
Czech Republic	No	108	545.05	0.24	6	10	10	25	No	Yes	No	No	20.0
Denmark	No	No limit	0.00	0.00	6	0	0	0	No	Yes	No	No	25.0
Djibouti	Yes	24	0.00	0.00	6	0	0	0	No	Yes	No	Yes	30.0
Dominica	No	No limit	349.02	0.42	6	0	100	50	No	Yes	No	No	13.3
Dominican Republic	Yes	No limit	311.87	0.39	5.5	0	100	35	No	Yes	Yes	No	16.7
Ecuador	Yes	No limit	418.09	0.54	5	25	100	50	No	Yes	No	Yes	12.0
Egypt, Arab Rep.	No	No limit	0.00	0.00	6	0	0	35	No	Yes	No	No	24.0
El Salvador	Yes	No limit	213.00	0.42	6	25	100	125	Yes	Yes	Yes	No	11.0
Equatorial Guinea	Yes	24	812.30	0.72	6	25	50	25	No	Yes	Yes	No	22.0
Eritrea	Yes	No limit	0.00	0.00	6	0	0	25	No	Yes	No	No	19.0
Estonia	Yes	120	520.44	0.22	5	25	0	50	Yes	Yes	No	No	24.0
Ethiopia	Yes	No limit	0.00	0.00	6	0	0	25	No	Yes	No	No	18.3
Fiji	No	No Limit	311.97	0.51	6	4	0	50	No	Yes	No	No	10.0
Finland	Yes	60	2,169.37	0.35	6	16	100	50	No	Yes	No	No	30.0
France	Yes	18	1,866.90	0.34	6	20	20	25	Yes	Yes	Yes	No	30.3
Gabon	No	48	299.00	0.23	6	0	0	10	No	Yes	No	No	24.0
Gambia, The	No	No limit	0.00	0.00	5	0	0	0	No	Yes	No	No	21.0

			R	edunda	ncy rule:	s			Redun co					Job	quality			
Maximum length of probationary period (months) ⁴	Dismissal due to redundancy allowed by law?	Third-party notification if one worker is dismissed?	Third-party approval if one worker is dismissed?	Third-party notification if nine workers are dismissed?	Third-party approval if nine workers are dismissed?	Retraining or reassignment compulsory before redundancy?	Priority rules for redundancies?	Priority rules for reemployment?	Notice period for redundancy dismissal (weeks of salary) ^c	Severance pay for redundancy dismissal (weeks of salary) ^c	Equal remuneration for work of equal value?*	Gender nondiscrimination in hiring?*	Paid or unpaid maternity leave mandated by law?**	Minimum length of maternity leave (calendar days)**	Receive 100% of wages on maternity leave? *	Five fully paid days of sick leave a year?	Unemployment protection after one year of employment?	Minimum contribution period for unemployment protection (months) ⁹
4.0	Yes	Yes	Yes	Yes	Yes	No	Yes	Yes	8.7	6.9	No	No	Yes	105	Yes	Yes	No	n.a.
3.0	Yes	No	No	No	No	No	No	No	4.3	14.4	No	No	Yes	120	Yes	Yes	No	n.a.
2.0	Yes	No	No	Yes	No	No	No	Yes	5.8	7.3	Yes	Yes	Yes	98	Yes	Yes	No	n.a.
6.0	Yes	Yes	No	Yes	No	No	Yes	Yes	7.9	7.2	Yes	No	Yes	208	Yes	Yes	Yes	9
24.0	Yes	Yes	No	Yes	No	Yes	No	Yes	5.7	0.0	Yes	Yes	Yes	126	No	No	Yes	6
3.0	Yes	No	No	No	No	No	No	No	8.7	11.6	Yes	Yes	Yes	196	No	No	Yes	12
3.0	Yes	No	No	No	No	No	No	No	0.0	0.0	Yes	No	Yes	126	No	Yes	Yes	12
2.0	Yes	Yes	No	Yes	No	No	No	Yes	4.3	0.0	Yes	Yes	Yes	98	Yes	Yes	No	n.a.
6.0	Yes	No	No	No	No	No	Yes	Yes	5.8	9.3	No	No	Yes	84	No	No	No	n.a.
3.0	Yes	No	No	No	No	No	No	No	4.0	22.2	No	No	Yes	84	Yes	No	No	n.a.
3.0	Yes	Yes	No	Yes	No	No	No	No	0.0	31.8	Yes	No	Yes	84	Yes	No	No	n.a.
3.0	Yes	Yes	Yes	Yes	Yes	No	Yes	No	10.1	26.7	No	No	Yes	90	Yes	No	Yes	6
1.0	Yes	No	No	No	No	No	No	No	0.0	22.9	No	No	Yes	112	Yes	No	No	n.a.
1.0	Yes	Yes	Yes	Yes	Yes	No	Yes	Yes	4.3	34.3	Yes	No	Yes	84	No	Yes	No	n.a
3.0	Yes	No	No	No	No	No	No	No	3.1	12.3	No	No	Yes	60	Yes	Yes	No	n.a.
4.0	Yes	No	No	No	No	Yes	Yes	No	8.6	4.3	No	Yes	Yes	140	Yes	No	Yes	12
1.5	Yes	No	No	Yes	No	Yes	Yes	No	8.7	10.5	No	No	Yes	90	Yes	Yes	No	n.a.
3.0	Yes	Yes	No	Yes	No	No	No	No	4.3	5.3	Yes	No	Yes	84	Yes	Yes	No	n.a.
6.0	Yes	Yes	No	Yes	No	Yes	No	Yes	10.1	0.0	Yes	Yes	Yes	105	No	Yes	Yes	6
2.0	Yes	No	No	Yes	No	Yes	Yes	Yes	7.2	4.6	Yes	Yes	Yes	112	No	No	Yes	4
6.0	Yes	Yes	Yes	Yes	Yes	No	Yes	Yes	14.4	4.3	No	No	Yes	98	Yes	Yes	No	n.a.
12.0	Yes	Yes	No	Yes	No	No	Yes	Yes	26.0	0.0	No	No	Yes	180	Yes	Yes	No	n.a.

LABOR MARKET REGULATION	DATA												
		Hi	ring					Wo	rking ho	ours			
Economy	Fixed-term contracts prohibited for permanent tasks?	Maximum length of fixed-term contracts (months) ^a	Minimum wage for a full-time worker (US\$/month) ^b	Ratio of minimum wage to value added per worker	Maximum number of working days per week	Premium for night work (% of hourly pay)	Premium for work on weekly rest day (% of hourly pay)	Premium for overtime work (% of hourly pay)	Restrictions on night work?	Nonpregnant and nonnursing women permitted to work same night hours as men?*	Restrictions on weekly holiday work?	Restrictions on overtime work?	Paid annual leave (working days) ^c
Georgia	No	30	19.86	0.04	7	0	0	0	No	Yes	No	No	24.0
Germany	No	No limit	1,777.63	0.31	6	0	0	0	No	Yes	No	No	24.0
Ghana	No	No limit	51.86	0.24	5	0	0	0	No	Yes	No	No	15.0
Greece	Yes	No limit	740.67	0.28	6	25	75	28	No	Yes	Yes	No	22.3
Grenada	Yes	No limit	247.31	0.23	6	0	0	50	No	Yes	No	No	13.3
Guatemala	Yes	No limit	394.84	0.77	6	0	50	50	Yes	Yes	Yes	Yes	15.0
Guinea	No	24	56.43	0.78	6	20	0	30	No	Yes	Yes	No	30.0
Guinea-Bissau	Yes	12	0.00	0.00	6	25	50	0	No	No	No	No	21.0
Guyana	No	No limit	167.72	0.33	7	0	100	50	No	Yes	No	No	12.0
Haiti	No	No limit	137.23	1.24	6	50	50	50	No	Yes	No	No	13.0
Honduras	Yes	24	453.73	1.52	6	25	100	38	Yes	Yes	No	No	16.7
Hong Kong SAR, China	No	No limit	829.13	0.18	6	0	0	0	No	Yes	No	No	10.3
Hungary	No	60	437.42	0.27	5	15	50	50	No	Yes	No	No	21.3
Iceland	No	24	1,958.82	0.31	6	1	1	1	No	Yes	No	No	24.0
India (Delhi)	No	No limit	180.65	0.89	6	0	0	100	Yes	No	Yes	Yes	15.0
India (Mumbai)	No	No limit	136.06	0.67	6	0	0	100	Yes	No	Yes	Yes	21.0
Indonesia (Jakarta)	Yes	36	262.64	0.62	6	0	0	75	No	Yes	No	No	12.0
Indonesia (Surabaya)	Yes	36	241.91	0.57	6	0	0	75	No	Yes	No	No	12.0
Iran, Islamic Rep.	No	No limit	279.95	0.40	6	35	40	40	No	Yes	No	No	24.0
Iraq	Yes	No limit	123.55	0.15	6	0	50	50	Yes	No	No	No	22.0
Ireland	No	No limit	1,697.67	0.28	6	1	0	0	No	Yes	No	No	20.0
Israel	No	No limit	1,216.95	0.25	5.5	0	50	25	No	Yes	Yes	No	18.0

			R	edunda	ncy rules	5			Redun co					Job	quality			
Maximum length of probationary period (months) ^d	Dismissal due to redundancy allowed by law?	Third-party notification if one worker is dismissed?	Third-party approval if one worker is dismissed?	Third-party notification if nine workers are dismissed?	Third-party approval if nine workers are dismissed?	Retraining or reassignment compulsory before redundancy?	Priority rules for redundancies?	Priority rules for reemployment?	Notice period for redundancy dismissal (weeks of salary) ^c	Severance pay for redundancy dismissal (weeks of salary) ^c	Equal remuneration for work of equal value?*	Gender nondiscrimination in hiring?*	Paid or unpaid maternity leave mandated by law?**	Minimum length of maternity leave (calendar days)**	Receive 100% of wages on maternity leave? *	Five fully paid days of sick leave a year?	Unemployment protection after one year of employment?	Minimum contribution period for unemployment protection (months) ⁹
6.0	Yes	No	No	No	No	No	No	No	4.3	4.3	No	No	Yes	183	Yes	Yes	No	n.a.
6.0	Yes	Yes	No	Yes	No	Yes	Yes	No	10.0	11.6	No	No	Yes	98	Yes	Yes	Yes	12
6.0	Yes	Yes	Yes	Yes	Yes	No	No	No	3.6	46.2	No	No	Yes	84	Yes	No	No	n.a.
12.0	Yes	No	No	Yes	Yes	No	Yes	No	0.0	15.9	Yes	No	Yes	119	Yes	No	Yes	4
1.0	Yes	No	No	No	No	No	No	No	7.2	5.3	Yes	No	Yes	90	No	Yes	No	n.a.
2.0	Yes	No	No	No	No	No	No	No	0.0	27.0	No	No	Yes	84	Yes	Yes	No	n.a.
1.0	Yes	Yes	No	Yes	No	No	No	No	4.3	5.8	Yes	Yes	Yes	98	Yes	No	No	n.a.
3.0	Yes	Yes	Yes	Yes	Yes	No	Yes	Yes	0.0	26.0	No	No	Yes	60	Yes	Yes	No	n.a.
3.0	Yes	Yes	No	Yes	No	No	No	No	4.3	12.3	Yes	Yes	Yes	91	Yes	Yes	No	n.a.
0.0	Yes	No	No	No	No	No	No	No	10.1	0.0	No	No	Yes	42	Yes	Yes	No	n.a.
2.0	Yes	Yes	Yes	Yes	Yes	No	Yes	No	7.2	23.1	No	Yes	Yes	84	Yes	Yes	No	n.a.
1.0	Yes	No	No	No	No	No	No	No	4.3	1.4	No	Yes	Yes	70	No	No	Yes	0
3.0	Yes	No	No	No	No	No	No	No	6.2	7.2	Yes	Yes	Yes	168	No	Yes	Yes	12
3.0	Yes	No	No	No	No	No	No	No	13.0	0.0	Yes	Yes	Yes	90	No	Yes	Yes	3
3.0	Yes	Yes	No	Yes	No	No	Yes	Yes	4.3	11.4	No	Yes	Yes	84	Yes	No	No	n.a.
3.0	Yes	Yes	No	Yes	No	No	Yes	Yes	4.3	11.4	No	Yes	Yes	84	Yes	No	No	n.a.
3.0	Yes	Yes	Yes	Yes	Yes	Yes	No	No	0.0	57.8	No	No	Yes	90	Yes	Yes	No	n.a.
3.0	Yes	Yes	Yes	Yes	Yes	Yes	No	No	0.0	57.8	No	No	Yes	90	Yes	Yes	No	n.a.
1.0	Yes	Yes	Yes	Yes	Yes	No	No	No	0.0	23.1	No	No	Yes	180	No	No	Yes	6
3.0	Yes	Yes	No	Yes	No	No	No	No	0.0	0.0	No	No	Yes	72	Yes	Yes		
12.0	Yes	No	No	Yes	No	No	No	No	3.7	10.7	Yes	Yes	Yes	182	No	No	No	24
n.a.	Yes	No	No	No	No	No	No	No	4.3	23.1	Yes	Yes	Yes	98	Yes	No	Yes	12

LABOR MARKET REGULATION	DATA												
		Hi	ring					Wo	rking ho	ours			
Economy	Fixed-term contracts prohibited for permanent tasks?	Maximum length of fixed-term contracts (months) ^a	Minimum wage for a full-time worker (US\$/month) ^b	Ratio of minimum wage to value added per worker	Maximum number of working days per week	Premium for night work (% of hourly pay)	Premium for work on weekly rest day (% of hourly pay)	Premium for overtime work (% of hourly pay)	Restrictions on night work?	Nonpregnant and nonnursing women permitted to work same night hours as men?*	Restrictions on weekly holiday work?	Restrictions on overtime work?	Paid annual leave (working days) ^c
Italy	No	36	2,083.94	0.49	6	15	30	15	No	Yes	No	No	26.0
Jamaica	No	No limit	229.40	0.37	6	0	100	0	No	Yes	No	No	11.7
Japan (Osaka)	No	No limit	1,332.36	0.27	6	25	35	25	No	Yes	No	Yes	15.3
Japan (Tokyo)	No	No limit	1,408.45	0.28	6	25	35	25	No	Yes	No	Yes	15.3
Jordan	No	No limit	256.83	0.40	6	0	50	25	Yes	No	No	Yes	18.7
Kazakhstan	No	No limit	121.21	0.08	6	50	100	50	No	Yes	No	No	18.0
Kenya	No	No limit	247.26	1.22	6	0	0	50	No	Yes	No	No	21.0
Kiribati	No	No limit	0.00	0.00	7	0	0	50	No	No	No	No	0.0
Korea, Rep.	No	24	927.49	0.30	6	50	50	50	No	Yes	No	No	17.0
Kosovo	No	No limit	158.32	0.33	6	30	50	30	No	Yes	No	No	21.0
Kuwait	No	No limit	251.08	0.06	6	0	50	25	No	No	Yes	Yes	30.0
Kyrgyz Republic	Yes	60	18.14	0.12	6	50	100	50	No	Yes	No	No	20.0
Lao PDR	No	36	111.10	0.47	6	15	150	50	No	Yes	No	No	15.0
Latvia	Yes	60	448.83	0.24	5.5	50	0	100	No	Yes	No	No	20.0
Lebanon	No	24	435.22	0.45	6	0	50	50	No	Yes	No	Yes	15.0
Lesotho	No	No limit	150.09	0.89	6	0	100	25	Yes	Yes	No	No	12.0
Liberia	No	No limit	141.44	0.03	5.5	0	0	50	No	Yes	No	Yes	16.5
Libya	No	48	392.86	0.51	6	0	0	50	Yes	Yes	No	No	30.0
Lithuania	No	60	427.34	0.23	5.5	50	100	50	No	Yes	No	No	20.7
Luxembourg	Yes	24	2,798.24	0.30	5.5	0	70	40	No	Yes	Yes	No	25.0
Macedonia, FYR	No	60	287.46	0.47	6	35	50	35	Yes	Yes	No	No	20
Madagascar	Yes	24	58.03	0.92	6	30	40	30	No	Yes	No	No	24.0

			R	edunda	ncy rule:	5			Redun co					Job	quality			
Maximum length of probationary period (months) ^d	Dismissal due to redundancy allowed by law?	Third-party notification if one worker is dismissed?	Third-party approval if one worker is dismissed?	Third-party notification if nine workers are dismissed?	Third-party approval if nine workers are dismissed?	Retraining or reassignment compulsory before redundancy?	Priority rules for redundancies?	Priority rules for reemployment?	Notice period for redundancy dismissal (weeks of salary) ^c	Severance pay for redundancy dismissal (weeks of salary) ^c	Equal remuneration for work of equal value?*	Gender nondiscrimination in hiring?*	Paid or unpaid maternity leave mandated by law?**	Minimum length of maternity leave (calendar days)**	Receive 100% of wages on maternity leave?*	Five fully paid days of sick leave a year?	Unemployment protection after one year of employment?	Minimum contribution period for unemployment protection (months) ⁹
2.0	Yes	Yes	No	Yes	No	Yes	Yes	Yes	4.5	0.0	Yes	No	Yes	150	No	No	Yes	3
3.0	Yes	No	No	No	No	No	No	No	4.0	10.0	No	No	Yes	56	Yes	Yes	No	n.a.
n.a.	Yes	No	No	No	No	Yes	No	No	4.3	0.0	No	Yes	Yes	98	No	No	Yes	12
n.a.	Yes	No	No	No	No	Yes	No	No	4.3	0.0	No	Yes	Yes	98	No	No	Yes	12
3.0	Yes	Yes	Yes	Yes	Yes	No	No	Yes	4.3	0.0	No	No	Yes	70	Yes	Yes	No	36
3.0	Yes	Yes	No	Yes	No	No	No	No	4.3	4.3	No	Yes	Yes	126	Yes	Yes	Yes	0
12.0	Yes	Yes	No	Yes	No	No	Yes	No	4.3	2.1	Yes	No	Yes	90	Yes	Yes	No	n.a.
n.a.	Yes	Yes	Yes	Yes	Yes	No	No	No	4.3	0.0	Yes	No	Yes	84	No		No	n.a.
3.0	Yes	Yes	No	Yes	No	No	No	Yes	4.3	23.1	No	Yes	Yes	90	Yes	No	Yes	6
6.0	Yes	No	No	No	No	Yes	Yes	Yes	4.3	7.2	Yes	Yes	Yes	270	No	Yes	No	n.a.
3.0	Yes	No	No	No	No	No	No	No	13.0	15.1	No	No	Yes	70	Yes	Yes	No	n.a.
3.0	Yes	No	No	No	No	No	No	No	4.3	13.0	No	No	Yes	126	No	No	Yes	12
2.0	Yes	Yes	No	Yes	No	No	No	No	6.4	27.7	No	No	Yes	105	Yes	Yes	No	n.a.
3.0	Yes	No	No	No	No	Yes	Yes	No	4.3	8.7	Yes	No	Yes	112	No	No	Yes	9
3.0	Yes	Yes	No	Yes	No	No	Yes	Yes	8.7	0.0	No	No	Yes	70	Yes	Yes	No	n.a.
4.0	Yes	No	No	No	No	No	No	No	4.3	10.7	Yes	No	Yes	84	Yes	Yes	No	n.a.
3.0	Yes	Yes	No	Yes	No	No	Yes	Yes	4.3	21.3	Yes	No	Yes	98	Yes	Yes	No	n.a.
1.0	Yes	Yes	No	Yes	No	No	No	No	4.3	15.2	Yes	No	Yes	98	Yes	Yes	No	n.a.
3.0	Yes	No	No	No	No	Yes	Yes	No	8.7	15.9	Yes	No	Yes	126	Yes	Yes	No	18
6.0	Yes	Yes	No	Yes	No	No	No	Yes	17.3	4.3	Yes	No	Yes	112	Yes	Yes	Yes	6
6.0	Yes	No	No	No	No	No	No	No	4.3	8.7	No	Yes	Yes	270	Yes	Yes	Yes	12
3.0	Yes	No	No	Yes	Yes	No	Yes	Yes	5.8	8.9	No	No	Yes	98	Yes	Yes	No	n.a.

LABOR MARKET REGULATION	DATA												
		Hi	iring					Wo	rking ho	ours			
Economy	Fixed-term contracts prohibited for permanent tasks?	Maximum length of fixed-term contracts (months) ^a	Minimum wage for a full-time worker (US\$/month) ^b	Ratio of minimum wage to value added per worker	Maximum number of working days per week	Premium for night work (% of hourly pay)	Premium for work on weekly rest day (% of hourly pay)	Premium for overtime work (% of hourly pay)	Restrictions on night work?	Nonpregnant and nonnursing women permitted to work same night hours as men?*	Restrictions on weekly holiday work?	Restrictions on overtime work?	Paid annual leave (working days) ^c
Malawi	Yes	No limit	34.47	0.61	6	0	100	50	No	Yes	No	No	18.0
Malaysia	No	No limit	256.61	0.20	6	0	100	50	No	Yes	No	No	13.3
Maldives	No	24	0.00	0.00	6	0	50	25	No	Yes	No	No	30.0
Mali	Yes	72	74.17	0.56	6	0	0	10	No	Yes	No	No	22.0
Malta	No	48	813.07	0.33	6	0	0	50	No	Yes	No	No	24.0
Marshall Islands	No	No limit	416.00	0.66	7	0	0	0	No	Yes	No	No	0.0
Mauritania	No	24	99.50	0.56	6	0	0	15	No	Yes	No	No	18.0
Mauritius	No	24	292.99	0.26	6	0	100	50	No	Yes	No	No	17.0
Mexico (Mexico City)	Yes	No limit	168.32	0.14	6	0	25	100	No	Yes	No	Yes	12.0
Mexico (Monterrey)	Yes	No limit	168.32	0.14	6	0	25	100	No	Yes	No	Yes	12.0
Micronesia, Fed. Sts.	No	No limit	364.00	0.84	7	0	0	50	No	Yes	No	No	0.0
Moldova	Yes	No limit	115.81	0.47	6	50	100	50	Yes	No	Yes	No	20.0
Mongolia	No	No limit	103.47	0.22	5	0	50	50	No	No	No	Yes	16.0
Montenegro	No	24	235.36	0.26	6	40	0	40	No	Yes	No	No	21.0
Morocco	Yes	12	282.93	0.74	6	0	0	25	No	Yes	Yes	No	19.5
Mozambique	Yes	72	132.21	1.40	6	25	100	50	No	Yes	Yes	No	24.0
Myanmar	No	No limit	73.80	0.46	6	0	100	100	Yes	Yes	No	No	10.0
Namibia	No	No limit	0.00	0.00	5.5	6	100	50	No	Yes	No	No	20.0
Nepal	Yes	No limit	93.46	0.95	6	0	50	50	No	No	No	No	18.0
Netherlands	No	24	978.75	0.16	5.5	0	0	0	No	Yes	No	No	20.0
New Zealand	No	No limit	2,025.35	0.39	7	0	0	0	No	Yes	No	No	20.0
Nicaragua	No	No limit	214.50	0.86	6	0	100	100	Yes	Yes	Yes	No	30.0

			R	edunda	ncy rule:	5			Redun co					Job	quality			
Maximum length of probationary period (months) ^d	Dismissal due to redundancy allowed by law?	Third-party notification if one worker is dismissed?	Third-party approval if one worker is dismissed?	Third-party notification if nine workers are dismissed?	Third-party approval if nine workers are dismissed?	Retraining or reassignment compulsory before redundancy?	Priority rules for redundancies?	Priority rules for reemployment?	Notice period for redundancy dismissal (weeks of salary) ^c	Severance pay for redundancy dismissal (weeks of salary) ^c	Equal remuneration for work of equal value?*	Gender nondiscrimination in hiring?*	Paid or unpaid maternity leave mandated by law? **	Minimum length of maternity leave (calendar days)**	Receive 100% of wages on maternity leave? *	Five fully paid days of sick leave a year?	Unemployment protection after one year of employment?	Minimum contribution period for unemployment protection (months) ⁹
12.0	Yes	No	No	No	No	No	No	No	4.3	12.3	Yes	No	Yes	56	Yes	Yes	No	n.a.
n.a.	Yes	No	No	Yes	No	No	No	No	6.7	22.8	No	No	Yes	60	Yes	Yes	No	n.a.
3.0	Yes	No	No	No	No	No	No	No	7.2	0.0	No	Yes	Yes	60	Yes	Yes	No	n.a.
6.0	Yes	Yes	No	Yes	No	No	Yes	Yes	4.3	9.3	No	No	Yes	98	Yes	Yes	No	n.a.
6.0	Yes	No	No	No	No	No	Yes	Yes	7.3	0.0	Yes	Yes	Yes	126	No	Yes	Yes	6
n.a.	Yes	No	No	No	No	No	No	No	0.0	0.0	No	No	No	n.a.	n.a.	No	No	n.a.
1.0	Yes	Yes	No	Yes	No	No	Yes	Yes	4.3	6.1	No	Yes	Yes	98	Yes	Yes	No	n.a.
No limit	Yes	Yes	No	Yes	No	No	No	No	4.3	6.3	Yes	Yes	Yes	98	Yes	Yes	Yes	6
1.0	Yes	Yes	Yes	Yes	Yes	No	Yes	Yes	0.0	22.0	No	Yes	Yes	84	Yes	No	No	n.a.
1.0	Yes	Yes	Yes	Yes	Yes	No	Yes	Yes	0.0	22.0	No	Yes	Yes	84	Yes	No	No	n.a.
n.a.	Yes	No	No	No	No	No	No	No	0.0	0.0	No	No	No	n.a.	n.a.	No	No	n.a.
0.5	Yes	Yes	No	Yes	No	Yes	Yes	No	8.7	13.9	No	Yes	Yes	126	Yes	Yes	Yes	9
6.0	Yes	No	No	No	No	No	No	No	4.3	4.3	No	No	Yes	120	Yes	Yes	Yes	9
6.0	Yes	No	No	No	No	Yes	Yes	No	4.3	6.9	Yes	Yes	Yes	365	Yes	Yes	Yes	12
1.5	Yes	No	No	Yes	Yes	Yes	Yes	Yes	7.2	13.5	Yes	Yes	Yes	98	No	No	No	36
3.0	Yes	Yes	No	Yes	No	No	No	No	4.3	33.2	No	No	Yes	60	Yes	No	No	n.a.
n.a.	Yes	No	No	No	No	No	No	No	4.3	18.8	No	No	Yes	98	No	Yes	No	36
n.a.	Yes	Yes	No	Yes	No	No	No	No	4.3	5.3	Yes	Yes	Yes	84	Yes	Yes	No	n.a.
12.0	Yes	Yes	Yes	Yes	Yes	No	Yes	Yes	4.3	22.9	No	No	Yes	52	Yes	No	No	n.a.
2.0	Yes	Yes	Yes	Yes	Yes	Yes	Yes	No	8.7	7.2	Yes	Yes	Yes	112	Yes	No	Yes	6
3.0	Yes	No	No	No	No	Yes	No	No	0.0	0.0	No	Yes	Yes	112	No	Yes	No	n.a.
1.0	Yes	No	No	No	No	No	No	No	0.0	14.9	No	No	Yes	84	Yes	No	No	n.a.

LABOR MARKET REGULATION	DATA												
		Hi	ring					Wo	rking ho	ours			
Economy	Fixed-term contracts prohibited for permanent tasks?	Maximum length of fixed-term contracts (months) ^a	Minimum wage for a full-time worker (US\$/month) ^b	Ratio of minimum wage to value added per worker	Maximum number of working days per week	Premium for night work (% of hourly pay)	Premium for work on weekly rest day (% of hourly pay)	Premium for overtime work (% of hourly pay)	Restrictions on night work?	Nonpregnant and nonnursing women permitted to work same night hours as men?*	Restrictions on weekly holiday work?	Restrictions on overtime work?	Paid annual leave (working days) ^c
Niger	Yes	48	56.19	0.81	6	38	0	10	No	Yes	No	No	22.0
Nigeria (Kano)	No	No limit	100.47	0.23	6	0	0	0	No	Yes	No	No	6.0
Nigeria (Lagos)	No	No limit	100.47	0.23	6	0	0	0	No	Yes	No	No	6.0
Norway	No	48	3,582.00	0.30	6	0	0	40	Yes	Yes	Yes	No	21.0
Oman ^h	No	No limit	935.77	0.51	5	50	100	25	Yes	No	No	Yes	22.0
Pakistan (Karachi)	Yes	9	121.94	0.61	6	0	100	100	Yes	Yes	Yes	No	14.0
Pakistan (Lahore)	Yes	9	121.94	0.61	6	0	100	100	Yes	Yes	Yes	No	14.0
Palau	No	No limit	634.54	0.46	7	0	0	0	No	Yes	No	No	0.0
Panama	Yes	12	558.72	0.36	6	13	50	50	No	Yes	Yes	Yes	22.0
Papua New Guinea	No	No limit	231.41	0.79	6	0	0	50	No	No	No	No	11.0
Paraguay	Yes	No limit	376.81	0.68	6	30	100	50	Yes	Yes	No	Yes	20.0
Peru	Yes	60	280.28	0.35	6	35	100	25	No	Yes	No	No	13.0
Philippines	No	No limit	301.08	0.65	6	10	30	25	No	Yes	No	No	5.0
Poland	No	33	540.66	0.34	5.5	20	100	50	No	Yes	No	No	22.0
Portugal	Yes	36	748.46	0.29	6	25	50	31	No	Yes	Yes	No	22.0
Puerto Rico (U.S.)	No	No limit	1,256.67	0.52	7	0	100	100	No	Yes	No	No	15.0
Qatar	No	No limit	0.00	0.00	6	0	0	25	Yes	Yes	No	Yes	22.0
Romania	Yes	60	338.23	0.29	5	25	100	75	No	Yes	No	No	20.0
Russian Federation (Moscow)	Yes	60	367.24	0.27	6	20	100	50	No	Yes	Yes	No	22.0
Russian Federation (St. Petersburg)	Yes	60	248.36	0.18	6	20	100	50	No	Yes	Yes	No	22.0
Rwanda	No	No limit	0.00	0.00	6	0	0	0	No	Yes	No	No	19.3
Samoa	No	No limit	209.65	0.37	6	0	100	50	No	Yes	Yes	No	10.0

			R	edunda	ncy rules	5			Redun co					Job	quality			
Maximum length of probationary period (months) ^d	Dismissal due to redundancy allowed by law?	Third-party notification if one worker is dismissed?	Third-party approval if one worker is dismissed?	Third-party notification if nine workers are dismissed?	Third-party approval if nine workers are dismissed?	Retraining or reassignment compulsory before redundancy?	Priority rules for redundancies?	Priority rules for reemployment?	Notice period for redundancy dismissal (weeks of salary) ^c	Severance pay for redundancy dismissal (weeks of salary) ^c	Equal remuneration for work of equal value?*	Gender nondiscrimination in hiring?*	Paid or unpaid maternity leave mandated by law?**	Minimum length of maternity leave (calendar days)**	Receive 100% of wages on maternity leave? *	Five fully paid days of sick leave a year?	Unemployment protection after one year of employment?	Minimum contribution period for unemployment protection (months) ⁹
6.0	Yes	Yes	No	Yes	No	Yes	Yes	Yes	4.3	9.7	Yes	Yes	Yes	98	Yes	Yes	No	n.a.
3.0	Yes	No	No	Yes	No	No	Yes	No	3.2	0.0	No	No	Yes	84	No	Yes	No	n.a.
3.0	Yes	No	No	Yes	No	No	Yes	No	3.2	0.0	No	No	Yes	84	No	Yes	No	n.a.
6.0	Yes	No	No	No	No	Yes	Yes	Yes	8.7	0.0	Yes	Yes	Yes	343	Yes	Yes	Yes	0
3.0	No	n.a.	n.a.	n.a.	n.a.	n.a.	n.a.	n.a.	n.a.	n.a.	No	No	Yes	50	Yes	Yes	No	n.a.
3.0	Yes	No	No	No	No	Yes	Yes	Yes	4.3	22.9	No	No	Yes	84	Yes	Yes	No	n.a.
3.0	Yes	No	No	No	No	Yes	Yes	Yes	4.3	22.9	No	No	Yes	84	Yes	Yes	No	n.a.
n.a.	Yes	No	No	No	No	No	No	No	0.0	0.0	No	No	No	n.a.	n.a.	No	No	n.a.
3.0	Yes	Yes	Yes	Yes	Yes	No	Yes	No	0.0	18.1	No	No	Yes	98	Yes	Yes	No	n.a.
n.a.	Yes	No	No	No	No	No	No	No	3.3	9.2	No	No	Yes	0	n.a.	Yes	No	n.a.
1.0	Yes	Yes	Yes	Yes	Yes	No	No	Yes	10.8	18.6	Yes	No	Yes	98	No	Yes	No	n.a.
3.0	Yes	Yes	Yes	Yes	Yes	No	No	Yes	0.0	11.4	Yes	No	Yes	98	Yes	Yes	No	n.a.
6.0	Yes	Yes	No	Yes	No	No	Yes	No	4.3	23.1	Yes	No	Yes	60	Yes	No	No	n.a.
3.0	Yes	No	No	No	No	No	Yes	Yes	10.1	8.7	Yes	No	Yes	182	Yes	No	Yes	12
3.0	Yes	Yes	No	Yes	No	Yes	No	Yes	7.9	9.1	Yes	Yes	Yes	120	Yes	No	Yes	12
3.0	Yes	No	No	No	No	No	Yes	Yes	0.0	0.0	No	Yes	Yes	56	Yes	Yes	Yes	6
6.0	Yes	No	No	No	No	No	No	No	7.2	16.0	No	No	Yes	50	Yes	Yes	No	n.a.
3.0	Yes	No	No	No	No	No	Yes	Yes	4.0	0.0	Yes	Yes	Yes	126	No	Yes	Yes	12
3.0	Yes	Yes	No	Yes	No	Yes	Yes	No	8.7	8.7	No	No	Yes	140	Yes	Yes	Yes	0
3.0	Yes	Yes	No	Yes	No	Yes	Yes	No	8.7	8.7	No	No	Yes	140	Yes	Yes	Yes	0
6.0	Yes	Yes	No	Yes	No	No	Yes	No	4.3	8.7	No	No	Yes	84	No	Yes	No	n.a.
3.0	Yes	No	No	No	No	No	No	No	3.3	0.0	Yes	No	Yes	28	Yes	Yes	No	n.a.

LABOR MARKET REGULATION	DATA												
		Hi	iring					Wo	rking ho	ours			
Economy	Fixed-term contracts prohibited for permanent tasks?	Maximum length of fixed-term contracts (months) ^a	Minimum wage for a full-time worker (US\$/month) ^b	Ratio of minimum wage to value added per worker	Maximum number of working days per week	Premium for night work (% of hourly pay)	Premium for work on weekly rest day (% of hourly pay)	Premium for overtime work (% of hourly pay)	Restrictions on night work?	Nonpregnant and nonnursing women permitted to work same night hours as men?*	Restrictions on weekly holiday work?	Restrictions on overtime work?	Paid annual leave (working days) ^c
San Marino	Yes	18	2,369.93	0.40	6	35	0	26	No	Yes	No	No	26.0
São Tomé and Príncipe	Yes	36	72.43	0.31	6	25	100	38	No	No	Yes	No	26.0
Saudi Arabia	No	No limit	0.00	0.00	6	0	50	50	No	No	Yes	No	23.3
Senegal	Yes	24	175.04	1.12	6	38	0	10	No	Yes	Yes	Yes	24.3
Serbia	Yes	24	216.87	0.32	6	26	26	26	No	Yes	No	No	20.0
Seychelles	Yes	No limit	420.62	0.24	6	0	100	50	No	Yes	No	No	21.0
Sierra Leone	Yes	No limit	90.79	0.95	5.5	15	100	50	No	No	No	No	23.0
Singapore	No	No limit	0.00	0.00	6	0	100	50	No	Yes	No	No	10.7
Slovak Republic	No	24	498.83	0.25	6	20	0	25	No	Yes	No	No	25.0
Slovenia	Yes	24	966.65	0.35	6	75	100	30	No	Yes	No	No	22.0
Solomon Islands	No	No limit	116.23	0.41	6	0	0	50	No	No	No	No	15.0
Somalia	No	No limit	0.00	0.00	6	0	0	0	No	No	No	No	15.0
South Africa	Yes	No limit	287.39	0.37	6	0	100	50	Yes	Yes	No	No	18.33
South Sudan	No	48	0.00	0.00	6	0	0	50	No	No	No	No	23.3
Spain	Yes	48	1,054.47	0.29	5.5	7	0	0	No	Yes	No	No	22.0
Sri Lanka	No	No limit	78.53	0.16	5.5	0	0	50	Yes	Yes	No	No	14.0
St. Kitts and Nevis	No	No limit	557.23	0.31	7	0	0	50	No	Yes	No	No	14.0
St. Lucia	No	24	0.00	0.00	6	0	100	50	No	Yes	No	No	21.0
St. Vincent and the Grenadines	No	No limit	234.49	0.29	6	0	0	50	No	Yes	No	No	18.7
Sudan	No	48	63.70	0.23	6	0	0	50	No	No	No	No	23.3
Suriname	No	No limit	363.66	0.31	6	0	100	50	No	Yes	No	No	16.0
Swaziland	No	No limit	140.91	0.31	5.5	0	0	50	No	Yes	No	No	11.0

			R	edunda	ncy rules	5			Redun co					Job	quality			
Maximum length of probationary period (months) ^d	Dismissal due to redundancy allowed by law?	Third-party notification if one worker is dismissed?	Third-party approval if one worker is dismissed?	Third-party notification if nine workers are dismissed?	Third-party approval if nine workers are dismissed?	Retraining or reassignment compulsory before redundancy?	Priority rules for redundancies?	Priority rules for reemployment?	Notice period for redundancy dismissal (weeks of salary) ^c	Severance pay for redundancy dismissal (weeks of salary) ^c	Equal remuneration for work of equal value?*	Gender nondiscrimination in hiring?*	Paid or unpaid maternity leave mandated by law?**	Minimum length of maternity leave (calendar days)**	Receive 100% of wages on maternity leave?*	Five fully paid days of sick leave a year?	Unemployment protection after one year of employment?	Minimum contribution period for unemployment protection (months) ⁹
1.6	Yes	Yes	Yes	Yes	Yes	No	Yes	Yes	0.0	0.0	No	No	Yes	150	Yes	Yes	Yes	
1.0	Yes	Yes	Yes	Yes	Yes	No	No	Yes	4.3	26.0	No	No	Yes	90	Yes	No	No	n.a.
3.0	Yes	No	No	No	No	No	No	No	8.6	15.2	No	No	Yes	70	Yes	Yes	Yes	12
2.0	Yes	Yes	No	Yes	No	No	Yes	Yes	4.3	10.5	No	No	Yes	98	Yes	Yes	No	n.a.
6.0	Yes	No	No	No	No	Yes	No	Yes	0.0	7.7	No	Yes	Yes	135	Yes	No	Yes	12
6.0	Yes	Yes	Yes	Yes	Yes	No	No	No	4.3	7.6	No	No	Yes	98	Yes	Yes	No	n.a.
6.0	Yes	Yes	No	Yes	No	Yes	Yes	Yes	13.0	62.5	No	No	Yes	84	Yes	Yes	No	n.a.
6.0	Yes	No	No	No	No	No	No	No	3.0	0.0	No	No	Yes	105	Yes	Yes	No	n.a.
3.0	Yes	Yes	No	Yes	No	Yes	No	No	11.6	7.2	Yes	Yes	Yes	238	No	No	No	24
6.0	Yes	No	No	No	No	No	Yes	No	5.3	5.3	Yes	Yes	Yes	105	Yes	Yes	Yes	9
n.a.	Yes	Yes	No	Yes	No	No	No	No	4.3	10.7	No	No	Yes	42	No	Yes	No	n.a.
n.a	Yes	No	No	No	No	No	No	No	4.3	23.1	No	No	Yes	98	No	Yes	No	n.a
n.a.	Yes	Yes	No	Yes	No	Yes	No	No	4.0	5.3	Yes	No	Yes	120	No	Yes	Yes	0
3.0	Yes	Yes	Yes	Yes	Yes	No	No	No	4.3	21.7	No	No	Yes	56	Yes	Yes	No	n.a.
6.0	Yes	Yes	No	Yes	No	No	No	No	2.1	15.2	Yes	Yes	Yes	112	Yes	Yes	Yes	12
n.a.	Yes	Yes	Yes	Yes	Yes	No	Yes	No	4.3	54.2	No	No	Yes	84	Yes	Yes	No	n.a.
n.a.	Yes	No	No	No	No	No	No	Yes	8.7	0.0	No	No	Yes	91	No	No	No	n.a.
3.0	Yes	Yes	No	Yes	No	No	No	No	3.7	9.3	Yes	Yes	Yes	91	No	Yes	No	n.a.
6.0	Yes	No	No	Yes	No	No	No	Yes	4.0	10.0	No	No	Yes	91	No	Yes	No	n.a.
3.0	Yes	Yes	Yes	Yes	Yes	No	No	No	4.3	21.7	No	No	Yes	56	Yes	Yes	No	n.a.
2.0	Yes	Yes	Yes	Yes	Yes	No	No	No	0.0	8.8	No	No	No	n.a.	n.a.	No	No	n.a.
3.0	Yes	No	No	Yes	No	No	Yes	No	5.9	8.7	No	No	Yes	14	Yes	Yes	No	n.a.

LABOR MARKET REGULATION	DATA												
		Hi	ring					Wo	rking ho	ours			
Economy	Fixed-term contracts prohibited for permanent tasks?	Maximum length of fixed-term contracts (months) ^a	Minimum wage for a full-time worker (US\$/month) ^b	Ratio of minimum wage to value added per worker	Maximum number of working days per week	Premium for night work (% of hourly pay)	Premium for work on weekly rest day (% of hourly pay)	Premium for overtime work (% of hourly pay)	Restrictions on night work?	Nonpregnant and nonnursing women permitted to work same night hours as men?*	Restrictions on weekly holiday work?	Restrictions on overtime work?	Paid annual leave (working days) ^c
Sweden	No	24	0.00	0.00	5.5	0	0	50	No	Yes	Yes	No	25.0
Switzerland	No	120	0.00	0.00	6	25	50	25	Yes	Yes	Yes	No	20.0
Syrian Arab Republic	No	60	54.46	0.30	6	0	100	38	No	No	Yes	No	21.7
Taiwan, China	Yes	12	627.01	0.25	6	0	100	33	No	Yes	No	No	12.0
Tajikistan	Yes	No limit	45.37	0.27	6	50	100	100	Yes	No	No	No	23.3
Tanzania	Yes	No limit	61.94	0.42	6	5	100	50	No	Yes	No	No	20.0
Thailand	Yes	No limit	235.68	0.36	6	0	0	50	No	Yes	No	No	6.0
Timor-Leste	Yes	36	114.85	0.37	6	25	100	50	No	Yes	Yes	No	12.0
Togo	Yes	48	99.18	1.21	6	0	0	20	No	Yes	No	No	30.0
Tonga	No	No limit	0.00	0.00	6	0	0	0	No	Yes	Yes	No	0.0
Trinidad and Tobago	No	No limit	408.04	0.18	6	0	100	50	No	Yes	No	No	10.0
Tunisia	No	48	256.82	0.54	6	0	100	25	No	No	No	No	19.0
Turkey	Yes	No limit	669.00	0.54	6	0	100	50	Yes	No	No	No	18.0
Uganda	No	No limit	2.16	0.02	6	0	0	50	No	Yes	No	No	21.0
Ukraine	Yes	No limit	83.46	0.27	5.5	20	100	100	No	No	Yes	Yes	18.0
United Arab Emirates	No	No limit	0.00	0.00	6	0	50	25	No	No	Yes	No	26.0
United Kingdom	No	No limit	1,417.39	0.25	6	0	0	0	No	Yes	No	No	28.0
United States (Los Angeles)	No	No limit	1,687.97	0.24	6	0	0	50	No	Yes	No	No	0.0
United States (New York City)	No	No limit	1,519.17	0.22	6	0	0	50	No	Yes	No	No	0.0
Uruguay	Yes	No limit	579.80	0.28	6	0	100	100	No	Yes	No	No	21.0
Uzbekistan	Yes	60	124.41	0.46	6	50	100	100	Yes	Yes	No	No	15.0
Vanuatu	No	No limit	276.94	0.69	6	0	50	25	No	No	No	No	17.0

Redundancy rules										dancy st	Job quality							
Maximum length of probationary period (months) ^d	Dismissal due to redundancy allowed by law?	Third-party notification if one worker is dismissed?	Third-party approval if one worker is dismissed?	Third-party notification if nine workers are dismissed?	Third-party approval if nine workers are dismissed?	Retraining or reassignment compulsory before redundancy?	Priority rules for redundancies?	Priority rules for reemployment?	Notice period for redundancy dismissal (weeks of salary) ^c	Severance pay for redundancy dismissal (weeks of salary) ^c	Equal remuneration for work of equal value?*	Gender nondiscrimination in hiring?*	Paid or unpaid maternity leave mandated by law?**	Minimum length of maternity leave (calendar days)**	Receive 100% of wages on maternity leave?*	Five fully paid days of sick leave a year?	Unemployment protection after one year of employment?	Minimum contribution period for unemployment protection (months)9
6.0	Yes	No	No	Yes	No	Yes	Yes	Yes	14.4	0.0	No	Yes	Yes	480	No	No	Yes	6
3.0	Yes	No	No	No	No	No	No	No	10.1	0.0	Yes	Yes	Yes	98	No	Yes	Yes	12
3.0	Yes	Yes	Yes	Yes	Yes	No	No	No	8.7	0.0	No	No	Yes	120	Yes	No	No	n.a.
n.a.	Yes	Yes	No	Yes	No	Yes	No	Yes	3.8	18.8	Yes	Yes	Yes	56	Yes	No	Yes	12
3.0	Yes	Yes	No	Yes	No	Yes	Yes	No	8.7	6.9	Yes	Yes	Yes	140	Yes	No	No	18
6.0	Yes	Yes	Yes	Yes	Yes	No	No	Yes	4.0	5.3	Yes	Yes	Yes	84	Yes	Yes	No	n.a.
4.0	Yes	No	No	No	No	No	No	No	4.3	31.7	No	No	Yes	90	Yes	Yes	Yes	6
1.0	Yes	Yes	No	Yes	No	No	No	No	3.6	0.0	No	Yes	Yes	84	Yes	Yes	No	n.a.
2.0	Yes	Yes	No	Yes	No	No	Yes	Yes	4.3	8.8	Yes	No	Yes	98	Yes	Yes	No	n.a.
n.a.	Yes	No	No	No	No	No	No	No	0.0	0.0	No	No	No	n.a.	n.a.	No	No	n.a.
n.a.	Yes	No	No	Yes	No	No	Yes	No	6.4	14.1	No	Yes	Yes	98	No	Yes	No	n.a.
6.0	Yes	Yes	Yes	Yes	Yes	Yes	Yes	Yes	4.3	17.2	No	No	Yes	30	No	Yes	No	n.a.
2.0	Yes	No	No	No	No	No	No	Yes	6.7	23.1	Yes	No	Yes	112	No	Yes	Yes	6
12.0	Yes	No	No	No	No	No	No	No	8.7	0.0	Yes	No	Yes	84	Yes	Yes	No	n.a.
3.0	Yes	No	No	No	No	Yes	Yes	Yes	8.7	4.3	No	Yes	Yes	126	Yes	Yes	Yes	6
6.0	Yes	No	No	No	No	No	No	No	4.3	0.0	No	No	Yes	45	Yes	Yes	No	n.a.
6.0	Yes	No	No	No	No	No	No	No	5.3	4.0	Yes	Yes	Yes	14	No	No	Yes	0
n.a.	Yes	No	No	No	No	No	No	No	0.0	0.0	No	Yes	Yes	0	n.a.	No	Yes	12
n.a.	Yes	No	No	No	No	No	No	No	0.0	0.0	No	Yes	Yes	0	n.a.	Yes	Yes	6
3.0	Yes	No	No	No	No	No	No	No	0.0	20.8	No	Yes	Yes	98	Yes	No	Yes	6
3.0	Yes	No	No	Yes	No	Yes	Yes	No	8.7	8.7	No	No	Yes	126	Yes	Yes	Yes	0
6.0	Yes	No	No	No	No	No	No	No	9.3	23.1	No	No	Yes	84	No	Yes	No	n.a.

LABOR MARKET REGULATION DATA													
		Hi	Working hours										
Economy	Fixed-term contracts prohibited for permanent tasks?	Maximum length of fixed-term contracts (months) ^a	Minimum wage for a full-time worker (US\$/month) ^b	Ratio of minimum wage to value added per worker	Maximum number of working days per week	Premium for night work (% of hourly pay)	Premium for work on weekly rest day (% of hourly pay)	Premium for overtime work (% of hourly pay)	Restrictions on night work?	Nonpregnant and nonnursing women permitted to work same night hours as men?*	Restrictions on weekly holiday work?	Restrictions on overtime work?	Paid annual leave (working days) ^c
Venezuela, RB ^h	Yes	24	1,842.43	1.20	5	30	50	50	Yes	Yes	Yes	No	19.3
Vietnam	No	72	160.68	0.68	6	30	0	50	No	Yes	No	No	13.0
West Bank and Gaza	No	24	373.06	0.82	6	0	150	50	Yes	No	Yes	No	12.0
Yemen, Rep.	No	No limit	93.07	0.56	6	15	100	50	No	No	No	No	30.0
Zambia	Yes	No limit	211.71	0.87	6	4	100	50	No	Yes	No	No	24.0
Zimbabwe	No	No limit	261.75	2.05	6	0	0	50	No	Yes	No	No	22.0

Source: Doing Business database.

- .. No *Doing Business* data available.
- * Data were collected jointly with the World Bank Group's Women, Business and the Law team.
- a. Including renewals.
- b. Refers to the worker in the *Doing Business* case study: a cashier, age 19, with one year of work experience. Economies for which 0.0 is shown have no minimum wage in the private sector.
- c. Average for workers with 1, 5 and 10 years of tenure.
- d. Not applicable (n.a.) for economies with no statutory provision for a probationary period.
- e. If no maternity leave is mandated by law, parental leave is measured if applicable.
- f. The minimum number of days that legally have to be paid by the government, the employer or both.
- g. Not applicable (n.a.) for economies with no unemployment protection scheme.
- h. Some answers are not applicable (n.a.) for economies where dismissal due to redundancy is disallowed.

Redundancy rules										dancy st	Job quality							
Maximum length of probationary period (months)⁴	Dismissal due to redundancy allowed by law?	Third-party notification if one worker is dismissed?	Third-party approval if one worker is dismissed?	Third-party notification if nine workers are dismissed?	Third-party approval if nine workers are dismissed?	Retraining or reassignment compulsory before redundancy?	Priority rules for redundancies?	Priority rules for reemployment?	Notice period for redundancy dismissal (weeks of salary) ^c	Severance pay for redundancy dismissal (weeks of salary) ^c	Equal remuneration for work of equal value?*	Gender nondiscrimination in hiring?*	Paid or unpaid maternity leave mandated by law? **	Minimum length of maternity leave (calendar days) [†] *	Receive 100% of wages on maternity leave? *	Five fully paid days of sick leave a year?	Unemployment protection after one year of employment?	Minimum contribution period for unemployment protection (months) ⁹
1.0	No	n.a.	n.a.	n.a.	n.a.	n.a.	n.a.	n.a.	n.a.	n.a.	No	Yes	Yes	182	Yes	Yes	Yes	12
1.0	Yes	No	No	Yes	Yes	Yes	No	No	0.0	24.6	Yes	Yes	Yes	180	Yes	Yes	Yes	12
6.0	Yes	Yes	No	Yes	No	No	No	No	4.3	23.1	No	No	Yes	84	Yes	Yes	No	n.a.
6.0	Yes	Yes	No	Yes	No	No	No	Yes	4.3	23.1	No	No	Yes	70	Yes	Yes	No	n.a.
n.a.	Yes	Yes	No	Yes	No	No	No	No	4.3	46.2	No	No	Yes	84	Yes	Yes	No	n.a.
3.0	Yes	Yes	Yes	Yes	Yes	Yes	No	No	13.0	12.3	Yes	Yes	Yes	98	Yes	Yes	No	n.a.

Doing Business 2017



Acknowledgments

ata collection and analysis for Doing Business 2017 were conducted by a team led by Rita Ramalho (Manager, Doing Business) under the general direction of Augusto Lopez-Claros (Director, Global Indicators Group, Development Economics). Overall guidance for the preparation of the report was provided by Kaushik Basu, Senior Vice President and Chief Economist of the World Bank. The project was managed with the support of Santiago Croci Downes, Carolin Geginat, Adrian Gonzalez and Hulya Ulku. Other team members included Nadine Abi Chakra, Jean Arlet, Yuriy Valentinovich Avramov, Rodrigo Sarmento de Beires, Erica Bosio, Emily Bourke, Edgar Chavez Sanchez, Maria Magdalena Chiquier, Selima Daadouche Crum, Baria Nabil Daye, Marcio Augusto De La Cruz Gómez, Christian De la Medina Soto, Marie Lily Delion, Laura Diniz, Varun Eknath, Faiza El Fezzazi El Maziani, Cécile Ferro, Felipe Abel Flores Meregote, Albina Gasanbekova, Dorina Georgieva, Anushavan Hambardzumyan, Volha Hrytskevich, Maksym Iavorskyi, Joyce Antoine Ibrahim, Nan Jiang, Hervé Kaddoura, Klaus Koch Saldarriaga, Olena Koltko, Magdalini Konidari, Khrystyna Kushnir, Mathilde Lugger, Frédéric Meunier, Haya Mortada, Joanna Nasr, Marie-Jeanne Ndiaye, Albert Nogués i Comas, Nadia Novik, Tigran Parvanyan, María Antonia Quesada Gámez, Parvina Rakhimova, Morgann Courtney Reeves, Anna Reva, Margarida Rodrigues, Julie Ryan, Valentina Saltane, Jayashree Srinivasan, Mihaela Stangu, Shraddha Suresh, Brandon Thompson, Erick Tjong, Camille Henri Vaillon, Yelizaveta Yanovich,

Marilyne Youbi, Inés Zabalbeitia Múgica and Yasmin Zand. Thuraiya Alhashmi, Ahmad Famm AlKhuzam, Noimot Olaide Bakare, Kate Aoife Brolley, Ana Paula Cañedo Guichard, Imani Cherry, Adelaida Correa Miranda, Flavio Cesar Cultrera Munoz, Bidisha Das, Diane Davoine, Stephanie Desjardins, Imane Fahli, Emma Valentina Fernandez Diaz, Leo Forder, McSwain Pello Forkoh, Juan David Garcia Vidal, Albe Gjonbalaj, Baya Hariche, Dimitra Christina Heliotis, Fjolla Kondirolli, Gbogbo Nina Marie-Laure Kouadio, Margaux Veronica Roussel, Roxanne Moin-Safa, Aurelio Nascimento de Amaral, Albert D. Nyuangar Jr., Madwa-Nika Phanord-Cadet, Renaud Poizat, Lourdes Sabina Poma Canazaca, Katerina Louisa Roumeliotis, Tetyana Sydorenko, Alessandra Volpe Martinez, Yaxin Yan and Ana Maria Zárate Moreno assisted in the months before publication.

The *Doing Business* Advisory Board, which includes leading academics, corporate leaders and policy makers, provides guidance and advice on broader strategic opportunities for *Doing Business* and on areas for expansion and improvement. Its members are: Timothy Besley, Robert D. Cooter, Eleni Gabre-Madhin, Aart Kraay, Felipe Larraín Bascuñán, Ann-Marie Leroy, Anand Mahindra and Dani Rodrik.

The selling to the government data was collected by Elisabeth Danon, Natalia Del Valle Catoni, Maria Paula Gutierrez Casadiego, Raquel Mayer Cuesta, Sophie Pouget and Dima Rbeiz. The team was supervised by Tania Ghossein and Federica Saliola.

The online service of the *Doing Business* database is managed by Andres Baquero Franco, Varun Doiphode, Fengsheng Huang, Arun Chakravarthi Nageswaran, Kunal Patel, Jiawen Peng, Kamalesh Sengaonkar, Bishal Raj Thakuri and Hashim Zia. The *Doing Business 2017* outreach strategy is managed by Indira Chand, under the general direction of Phillip Jeremy Hay with support from World Bank Group communications colleagues around the world.

The team is grateful for the valuable comments provided by colleagues in the World Bank Group (both on the draft report and on the changes in the methodology) and outside the World Bank Group (on the changes in the methodology) and for the guidance provided by World Bank Group Executive Directors. The team would especially like to acknowledge the comments and guidance of Gabi Afram, Ahmad Ahsan, Ratchada Anantavrasilpa, Pedro Antmann, Leah April, Elmas Arisoy, Rajul Awasthi, Katherine Baer, Svetlana Bagaudinova, Amina A. Bajwa, Jennifer Barsky, Amjad Bashir, David Bridgman, Abel L. Caamano, James A. Brumby, Rodrigo Chaves, Simon Chirwa, Tamoya Christie, Anna Y. Chytla, Julian Clarke, Richard Damania, Thomas

Dane, Arsala Deane, Jorge Familiar Calderon, Marianne Fay, Elsa Felipe, Ana Margarida Fernandes, Achim Fock, Vivien Foster, Charles Fox, Fabrizio Fraboni, Ernesto Franco-Temple, Indermit Gill, Anabel Gonzalez, Caren Grown, Eva Gutierrez, Faris Hadad-Zervos, Lucia Hanmer, Antony Bryan Hazeldon Lythgoe, Caroline Heider, Vivian Y.N. Hon, Mombert Hoppe, Neville Howlett, Yoichiro Ishihara, Melissa Johns, Michael Keen, Saida Khamidova, Arthur Kochnakyan, Aphichoke (Andy) Kotikula, Arvo Kuddo, Keith E. Hansen, Peter Ladegaard, John Litwack, Jean Michel Lobet, Gladys Lopez-Acevedo, Elaine MacEachern, Oscar Madeddu, Sanja Madzarevic-Sujster, William F. Maloney, Susan Maslen, Shabih Ali Mohib, Fredesvinda F. Montes Herraiz, Alejandro Moreno, Rafael Moreno, Khampao Nanthavong, Andrew Kazora Okello, Maria Beatriz Orlando, Victoria Perry, Carlos Pinerua, Alban Pruthi, Alvaro Quijandría, Martin Rama, Colin Ewell Wesley Raymond, Alberto Rodriguez, Luz Maria Salamina, Shalini Sankaranarayanan, Inka Schomer, Sudhir Shetty, Vannara Sok, Richard Spencer, Murat Sultanov, Laura Tuck, Joel A. Turkewitz, Aman Ullah, Mahesh Uttamchandani, Robert Utz, Jos Verbeek, Marijn Verhoeven and Justin O.S. Zake.

The paying taxes project was conducted in collaboration with PwC, led by Stef van Weeghel.

Bronwen Brown edited the manuscript. Corporate Visions, Inc. designed the report and the graphs.

Doing Business would not be possible without the expertise and generous input of a network of more than 12,500 local partners, including legal experts, business consultants, accountants, freight forwarders, government officials and other professionals routinely administering or advising on the relevant legal and regulatory requirements in the 190 economies covered. Contact details for local partners are available on the *Doing Business* website at http://www.doingbusiness.org.

The names of the local partners wishing to be acknowledged individually are listed below. The global and regional contributors listed are firms that have completed multiple questionnaires in their various offices around the world.

GLOBAL CONTRIBUTORS

ADVOCATES FOR INTERNATIONAL DEVELOPMENT

AMERICAN BAR ASSOCIATION, SECTION OF INTERNATIONAL LAW

BAKER & MCKENZIE

BDO

COLIBRI LAW FIRM

DELOITTE

DENTONS

DLA PIPER

ERNST & YOUNG

FIABCI, THE INTERNATIONAL REAL ESTATE FEDERATION

GRATA LAW FIRM

IUS LABORIS - ALLIANCE OF LABOR, EMPLOYMENT,

BENEFITS AND PENSIONS LAW FIRMS

KPMG

LAW SOCIETY OF ENGLAND AND WALES

LEX MUNDI, ASSOCIATION OF INDEPENDENT LAW FIRMS

PANAI PINA

PwC1

Russell Bedford International

SDV INTERNATIONAL LOGISTICS

REGIONAL CONTRIBUTORS

A.P. MOLLER - MAERSK GROUP

ARIAS & MUÑOZ

ASHURST LLP

ASSOCIATION OF CONSUMER CREDIT INFORMATION SUPPLIERS (ACCIS)

BOGA & ASSOCIATES

DFDL

GARCÍA & BODÁN

GARRIGUES

GIDE LOYRETTE NOUEL, MEMBER OF LEX MUNDI

GRANT THORNTON

MAYER BROWN

JOHN W. FFOOKS & CO., MEMBER OF BOWMAN GILFILLAN AFRICA GROUP

MIRANDA & ASSOCIADOS

NORTON ROSE FULBRIGHT

SORAINEN

TALAL ABU-GHAZALEH LEGAL (TAG-LEGAL)

TRANSUNION INTERNATIONAL

WHITE & CASE

ALBANIA

WOLF THEISS

Iris *Авкоns* Marsida Agolli

ABKONS

Anjola Aliaj OPTIMA LEGAL AND FINANCIAL

Ermelinda Alimeri Abkons

Enkelejda Alite Enkelejda Alite Accountant

TONUCCI & PARTNERS
Ditjon Baboci
URBAN PLANNING AND
INFRASTRUCTURE

Redjan Basha

Artur Asllani

Boiken Bendo

BENDO LAW, ADVOCATES &

LEGAL CONSULTANTS
Jona Bica
ERNST & YOUNG

Arben Bicoku

ALBANIAN ASSOCIATION

OF ARCHITECTS

Armando Bode

BOGA & ASSOCIATES

Genc Boga
Boga & Associates

Artan Bozo

BOZO & ASSOCIATES LAW FIRM

Njazuela Braholli GJIKA & ASSOCIATES Jori Bregasi HOXHA, MEMI & HOXHA

HOXHA, IVIEMI & HOXHA

Ledian Bregasi
ALBANIAN UNION OF ARCHITECTS

Denada Breshanaj ABKONS

Irma Cacaj
BOGA & ASSOCIATES
Megi Caushi

AVANNTIVE CONSULTING SH.P.K

Ilir Daci

OPTIMA LEGAL AND FINANCIAL

Deniz Deralla
BANK OF ALBANIA
Eniana Dupi
AECO CONSULTING
Ana Dylgjeri
BANK OF ALBANIA
Sokol Elmazaj
BOGA & ASSOCIATES

Jonida Gaba

MINISTRY OF URBAN DEVELOPMENT

Lorena Gega

PRICEWATERHOUSECOOPERS AUDIT SH.P.K.

Aurela Gjokutaj AL-TAX CENTER Ermira Gjoncaj KUEHNE + NAGEL LTD. Valbona Gjonçari BOGA & ASSOCIATES Shirli Gorenca

KALO & ASSOCIATES

Florian Hasko
TASHKO PUSTINA - ATTORNEYS

Maksim R. Haxhia Haxhia & Haidari Enis Hoxha Immovable Property Registration Office Shpati Hoxha Hoxha, Mem & Hoxha

Elona Hoxhaj BOGA & ASSOCIATES Jolita Hoxholli

TASHKO PUSTINA - ATTORNEYS

Elira Hroni Kalo & Associates Eris Hysi HAXHIA & HAIDARI

[&]quot;"." "PWC" refers to the network of member firms of PricewaterhouseCoopers International Limited (PwCIL), or, as the context requires, individual member firms of the PwC network. Each member firm is a separate legal entity and does not act as agent of PwCIL or any other member firm. PwCIL does not provide any services to clients. PwCIL is not responsible or liable for the acts or omissions of any of its member firms nor can it control the exercise of their professional judgment or bind them in any way. No member firm is responsible or liable for the acts or omissions of any other member firm nor can it control the exercise of another member firm's professional judgment or bind another member firm or PwCIL in any way.

Brunilda Jegeni REGISTRY OF SECURITY PLEDGES

llir Johollari Hoxha, Memi & Hoxha

Neritan Kallfa Tonucci & Partners Miranda Kapllani Benimpex & Co.

Olta Kaziaj AVANNTIVE CONSULTING SH.P.K

Aliel Kika KIKA SH.P.K. Avenir Kika KIKA SH.P.K. Merita Kola

REGISTRY OF SECURITY PLEDGES

Evelina Koldashi MCL sh.p.k. (MANAGEMENT CONSULTING & LAW)

Dionis Kolila
KALO & ASSOCIATES

Ilir Korbi Boga & Associates

Rudi Laze
Bozo & Associates Law Firm

Renata Leka

Arbër Lloshi OPTIMA LEGAL AND FINANCIAL

Ari Luarasi OSHEE (OPERATORI I SHPERNDARJES SE ENERGJISE ELEKTRIKE) Emirjon Marku

Emirjon Marku

Boga & Associates

Rezarta Matai

TIRANA DISTRICT COURT Arbjan Mazniku

MUNICIPALITY OF TIRANA

Andi Memi *Нохна, Мемі* & *Нохна*

Eglon Metalia ERNST & YOUNG

Bora Muzhaqi
PRICEWATERHOUSECOOPERS
AUDIT SH.P.K.

Drini Nushi *Авконs*

Albulen Pano PRICEWATERHOUSECOOPERS AUDIT SH.P.K.

Loreta Peci PRICEWATERHOUSECOOPERS AUDIT SH.P.K.

Ilda Perdhiku ENKO Studio Kontabiliteti

Florian Piperi

OPTIMA LEGAL AND FINANCIAL

Floran Pustina TASHKO PUSTINA - ATTORNEYS

Krisela Qirushi GJIKA & ASSOCIATES

Loriana Robo
KALO & ASSOCIATES

Jonida Skendaj Boga & Associates

Ardjana Shehi Kalo & Associates

Flonia Tashko-Borici Tashko Pustina - Attorneys

Besa Tauzi Boga & Associates Ketrin Topçiu Bozo & Associates Law Firm

Oltion Toro GJIKA & ASSOCIATES

Fioralba Trebicka Нохна, Мемі & Нохна

Alketa Uruçi BOGA & ASSOCIATES Gerhard Velaj

BOGA & ASSOCIATES

Vasilika Vjero

TIRANA MUNICIPALITY

REGISTRATION Flavia Xhafo

KALO & ASSOCIATES
Elona Xhepa

Boga & Associates

Enida Zeneli Bozo & Associates Law Firm

Lareda Zenuna
GJIKA & ASSOCIATES

ALGERIA

Amel Aiad

Mohamed Nadir Aissani

Salima Aloui
LAW FIRM GOUSSANEM & ALOUI

Arab Aoudj CACC - Cabinet d'Audit et de Contrôle des Comptes SARL

Djelloul Aouidette Union Nationale DES TRANSITAIRES ET COMMISSIONNAIRES ALGÉRIENS (UNTCA)

Farid Arzani
Ministère des Finances Direction Générale du
Domaine National

Mohamed Atbi
ETUDE NOTARIALE MOHAMED ATBI

Hassan Djamel Belloula

Nabil Belloula
CABINET BELLOULA
Tayeb Belloula
CABINET BELLOULA
Farid Beloui

STUDIO A

Mohammed Tahar Benabid

CABINET MOHAMMED

TAHAR BENABID
Abdelouahab Benali

TRANSIT MOUHOUB KAMAL Amina Bencharif

Mohamed Salah Benhammou ACCOUNTANT

Adnane Bouchaib Bouchaib Law Firm

Mohamed Boudaoud
SARL GCELEC

Hamid Boughenou BECOME SCP

BECOME SCP Rachida Boughenou

BECOME SCP

Hafida Bounefrat

ACCOUNTANT

Merouane Chabane Société Distribution de L'ELECTRICITÉ ET DU GAZ D'ALGER (SDA) Mohand Larbi Ikram Chikhi

BANQUE D'ALGÉRIE
Ahmed Djouadi
LAW FIRM HADJ-HAMOU &
DJOUADI - ASSOCIATE
OFFICE OF DENTONS

Mourad El Besseghi CABINET EL BESSEGHI

Brahim Embouazza
MCD Consulting

Hamil Faidi Studio A

Said Dib

Khaled Goussanem Law Firm Goussanem & Aloui

Mohamed El-Amine Haddad
CABINET DE MAÎTRE
AMINE HADDAD

Sakina Haddad Crédit Populaire d'Algérie

Ali Hamadache Conservation Foncière d'Alger

Samir Hamouda Cabinet d'Avocats Samir Hamouda

Issaad M. Hand Ministère des Finances -Direction Générale des Impôts

Halim Karabadji Société Distribution de L'ELECTRICITÉ ET DU GAZ D'ALGER (SDA)

Yamina Kebir LAW OFFICE OF YAMINA KEBIR

Abdelmalek Kherbachene Bouchemla Lanouar & Associés

Bachir Khodja SNC KHODJA ET CIE Farouk Lakli

LAKELEC
Samira Lalig
GLOBAL ASSISTANCE

Mohamed Lanouar BOUCHEMLA LANOUAR & ASSOCIÉS

Vincent Lunel DS Avocats Harous Madjid

PWC ALGERIA

Mohamed Mokrane
Ministère des Finances Direction Générale du
Domaine National

Hamid Ould Hocine

Malika Redouani PwC ALGERIA

Lazhar Sahbani PwC Algeria

Mourad Seghir BENNANI & ASSOCIÉS LLP

Leila Sellali CABINET ARCHITECTE SELLALI

Rabah Tafighoult CABINET TAFIGHOULT Nourredine Yahi

CABINET YAHI
Hachemi Yanat

Amine Zerhouni

ANGOLA

Luís Andrade PwC Angola Filipa Faustino Arenga ADCA LAW FIRM

Augusto Balaso

Guilherme Carreira EDIFER ANGOLA

Luis Filipe Carvalho ADCA LAW FIRM

Ricardo Cassenda ENDE-EP

Irineu Chingala LOURDES CAPOSSO FERNANDES & ASSOCIADOS (LCF)

Marie-Laurence Ciccarone SDV Logistics

Nelson Couto-Cabral 3C International

Inês Cunha PwC Portugal

Miguel de Avillez Pereira

Alexandre Fernandes

AFBS PARTNERS

Lourdes Caposso Fernandes Lourdes Caposso Fernandes & Associados

Arnold Ferreira
FBL Advogados

Beatriz Ferreira de Andrade dos Santos BANCO NACIONAL DE ANGOLA

Luís Fraústo Varona Abreu Advogados

Mafalda Granjo PwC Portugal

José Helder da Conceição Instituto de Planeamento e GESTÃO URBANA DO GOVERNO PROVINCIAL DE LUANDA

Guiomar Lopes FBL ADVOGADOS

António Manuel da Silva Instituto Regulador dos Serviços de Electricidade E ÁGUAS (IRSEA)

Arcelio Matias Arcélio Inácio de Almeida Matias – Ardja-Prestação de Serviços e Consultoria, Lda

Marcos Neto
BANCO NACIONAL DE ANGOLA

Luis Miguel Nunes AVM ADVOGADOS

Júlio Pascoal ENDE-EP

Alexandre Pegado
ALEXANDRE PEGADO ESCRITÓRIO DE ADVOGADOS

Joaquim Piedade

Laurinda Prazeres Cardoso

José Quarta Instituto Regulador dos Serviços de Electricidade e Águas (IRSEA)

Maurilson Ramos
GABINETE LEGAL ANGOLA
– ADVOGADOS

Gonçalo Antunes Rita BANCO NACIONAL DE ANGOLA

João Robles F. Castelo Branco & Associados Sandra Saraiva

GABINETE LEGAL ANGOLA

- ADVOGADOS

Maikel Steve

CENTER FOR ENTREPRENEURSHIP

Renata Valenti GABINETE LEGAL ANGOLA – ADVOGADOS

M.C. Vasnani Consolidated Shipping Agencies Limited

Patrícia Viana

Antônio Vicente Marques

AVM ADVOGADOS

Amaury Vrignaud BOLLORÉ AFRICA LOGISTICS ANGOLA

ANTIGUA AND BARBUDA

Antigua & Barbuda Intellectual Property & Commerce Office (ABIPCO)

MINISTRY OF LABOR

ROBERTS & CO.

Nicola Alleyne CaribTrans

Neil Coates GRANT THORNTON

Nicolette Doherty
NICOLETTE M. DOHERTY
ATTORNEY-AT-LAW AND
NOTARY PUBLIC

Terence Dornellas
Consolidated Maritime Services

Gilbert Findlay

ANTIGUA PUBLIC UTILITY

AUTHORITY

Ann Henry

HENRY & BURNETTE

HENRY & E

lan Lewis Antigua Public Utilities Authority (APUA)

Lisa M. John Weste THOMAS, JOHN & Co.

Hugh C. Marshall Marshall & Co.

Gloria Martin
FRANCIS TRADING AGENCY LIMITED

Jason Peters
ANTIGUA PUBLIC UTILITY
AUTHORITY

Girvan Pigott Antigua Public Utility Authority

Jermaine C. Rhudd RHUDD & ASSOCIATES
Septimus A. Rhudd

RHUDD & ASSOCIATES
Andrea Roberts

Safiya Roberts ROBERTS & Co. Ivan Rodrigues

ANTIGUA PUBLIC UTILITIES AUTHORITY (APUA) Sharon Simmons

LAND REGISTRY
Eleanor R. Solomon

CLARKE & CLARKE
Frederick Southwell
DEVELOPMENT CONTROL
AUTHORITY

Arthur Thomas THOMAS, JOHN & Co.

Marietta Warren INTERFREIGHT LTD.

ARGENTINA

PETROBRAS

Martinica Abal Gallardon
Wiener Soto Caparrós

Ignacio Acedo Gonzalez & Ferraro Mila

Sebastian Alvarez
Brons & Salas Abogados

Natalia Artmann ALFARO ABOGADOS

Alejo Baca Castex G. Breuer

Vanesa Balda VITALE, MANOFF & FEILBOGEN

Gonzalo Carlos Ballester

I.P. O'FARREII ABOGADOS

Néstor J. Belgrano M. & M. BOMCHIL

Fiorella Belsito SEVERGNINI, ROBIOLA, GRINBERG & TOMBEUR

Pilar Etcheverry Boneo Marval, O'Farrell & Mairal, MEMBER OF LEX MUNDI

Ignacio Fernández Borzese Luna Requena & Fernández Borzese Tax Law Firm

Nicolás Bühler HOPE, DUGGAN & SILVA

Adriana Paola Caballero Wiener Soto Caparrós

Federico Carenzo LEONHARDT & DIETL

Gabriela Carissimo ALFARO ABOGADOS

Mariano E. Carricart

BADENI, CANTILO,

LAPLACETTE & CARRICART

Luciano Cativa Luna Requena & Fernández Borzese Tax Law Firm

Agustín Comastri G. Breuer

Roberto H. Crouzel ESTUDIO BECCAR VARELA

Valeria D'Alessandro Marval, O'Farrell & Mairal, MEMBER OF LEX MUNDI

Nicolás Debernardi HOPE, DUGGAN & SILVA

Carola Del Rio SEVERGNINI, ROBIOLA, GRINBERG & TOMBEUR

Oscar Alberto del Río CENTRAL BANK OF ARGENTINA

Noelia Aldana Di Stefano J.P. O'FARRELL ABOGADOS Andrés Edelstein

PwC Argentina
Joaquín Eppens Echague

FIORITO MURRAY & DIAZ CORDERO
Pablo Ferraro Mila

GONZALEZ & FERRARO MILA Diego M. Fissore

G. Breuer

Arq. Eduardo Galleazzi Architect

Martín Gastaldi Estudio Beccar Varela Javier M. Gattó Bicain CANDIOTI GATTO BICAIN & OCANTOS

Giselle Rita Geuna ALFARO ABOGADOS

Juan Jose Glusman PwC Argentina

Matías Grinberg SEVERGNINI, ROBIOLA, GRINBERG & TOMBEUR

Gonzalo Maria Gros

J.P. O'FARRELL ABOGADOS

José Guarracino Hope, Duggan & Silva

Federico Guillermo G. Breuer

Federico Guillermo Absi G. Breuer

Gabriela Hidalgo GABRIELA HIDALGO

RUSSELL BEDFORD ARGENTINA MEMBER OF RUSSELL
BEDFORD INTERNATIONAL

Andrea Junquera CANDIOTI GATTO BICAIN & OCANTOS

Federico Leonhardt LEONHARDT, DIETL, GRAF & VON DER FECHT

Pilar Lodewyckx Hardy ESTUDIO BECCAR VARELA

Tomás M. Fiorito
FIORITO MURRAY & DIAZ CORDERO

Juan Manuel Magadan PwC Argentina

Julian Melis
CANDIOTI GATTO
BICAIN & OCANTOS

Maria Fernanda Mierez
ESTUDIO BECCAR VARELA

José Oscar Mira CENTRAL BANK OF ARGENTINA

Jorge Miranda CLIPPERS SA

Miguel P. Murray Murray, Anguillesi, Guyot, Rossi & Sirito de Zavalía

Pablo Murray FIORITO MURRAY & DIAZ CORDERO

Pedro Nicholson ESTUDIO BECCAR VARELA

Luciano Jose Nístico
J.P. O'FARRELL ABOGADOS

Alfredo Miguel O'Farrell Marval, O'Farrell & Mairal, MEMBER OF LEX MUNDI

Gabriela E. Orsini SENTIDO COMÚN

Federico Jorge Panero INTERNATIONAL NOTARY OF ARGENTINA Javier M. Petrantonio

M. & M. Вомсніг Alejandro Poletto

ESTUDIO BECCAR VARELA María Clara Pujol

WIENER SOTO CAPARRÓS Federico José Reibestein REIBESTEIN & ASOCIADOS

Sebastián Rodrigo

ALFARO ABOGADOS

Teodoro Rodríguez Cáceres G. Breuer

Juan Ignacio Ruiz ALFARO ABOGADOS

Luz María Salomón J.P. O'FARRELL ABOGADOS

Ramiro Santurio LEONHARDT, DIETL, GRAF & VON DER FECHT

Enrique Schinelli LEONHARDT, DIETL, GRAF & VON DER FECHT

Liliana Cecilia Segade LAPRIDA, GOÑI MORENO & GONZÁLEZ URROZ

Carolina Serra ESTUDIO BECCAR VARELA

Federíco Sosa ESTUDIO BECCAR VARELA

Maria Florencia Sota Vazquez ALFARO ABOGADOS

Pablo Staszewski Staszewski & Associates

Javier Tarasido Severgnini, Robiola, Grinberg & Tombeur

Ricardo Tavieres PwC Argentina

Adolfo Tombolini Russell Bedford Argentina -MEMBER OF RUSSELL BEDFORD INTERNATIONAL

Marcos Torassa Torassa & O'Donnel

Martín Torres Girotti M. & M. Вомсніг

María Paola Trigiani ALFARO ABOGADOS

Emilio Beccar Varela
ESTUDIO BECCAR VARELA

Abraham Viera
PLANOSNET. COM
CONSULTORIA MUNICIPAL

Roberto Wiman Green Ingeniería

Joaquín Emilio Zappa J.P. O'FARRELL ABOGADOS

ARMENIA

THE STATE COMMITTEE OF REAL PROPERTY CADASTRE OF THE GOVERNMENT OF THE REPUBLIC OF ARMENIA

URBAN LOGISTIC SERVICES

Sergey Aghinyan
PUBLIC SERVICES REGULATORY
COMMISSION OF ARMENIA

Ani Alaverdyan

AVENUE CONSULTING GROUP

Amalia Artemyan Paradigma Armenia CJSC

Zaruhi Arzuamnyan LEGELATA

Hayk Asatryan *Yerevan City Municipality*

Narek Ashughatoyan LEGAL LAB

Ella Atoyan PwC Armenia

Sergey Avetisyan
MINISTRY OF ECONOMY

Aram Ayvazyan *Yerevan Municipality* Albert Babayan

MINISTRY OF ECONOMY

Karapet Badalyan
PRUDENCE LEGAL CJSC

Sayad Badalyan
INVESTMENT LAW GROUP LLC

Anush Baghdasaryan
AVENUE CONSULTING GROUP

Vahagn Balyan
AVENUE CONSULTING GROUP

Irina Belubekyan Union of Manufacturers AND BUSINESSMEN (EMPLOYERS) OF ARMENIA

Vartan Bezhanyan Law Faculty, Yerevan State University

Aharon Chilingaryan PARADIGMA ARMENIA CJSC

Azat Dunamalyan ARSHINBANK CJSC

Ani Galstyan
MINISTRY OF JUSTICE

Avetis Gevorgyan
PUBLIC ADMINISTRATION ACADEMY
OF THE REPUBLIC OF ARMENIA

Shoghik Gharibyan KPMG

Arsen Ghazaryan Union of Manufacturers AND BUSINESSMEN (EMPLOYERS) OF ARMENIA

Mihran Grigoryan

AVENUE CONSULTING GROUP

Sargis Grigoryan

Tigran Grigoryan Avenue Consulting Group

Alla Hakhnazaryan LEGELATA

Anahit Hakhumyan MINISTRY OF URBAN DEVELOPMENT

Artak Hovakimyan Big Energo LLC

Izabela Hovhannisyan
EBRD BUSINESS SUPPORT OFFICE

Mariam Hovsepyan Ter-Tachatyan Legal and Business Consulting

Angela Hovshannisyan TER-TACHATYAN LEGAL AND BUSINESS CONSULTING

Diana Javadyan

Vahram Jotyan Gosselin

Vahe G. Kakoyan

Investment Law Group LLC
Arshak Karapetyan

Investment Law Group LLC
Andranik Kasaryan

YEREVAN MUNICIPALITY
Georgi Khachatryan
AVENUE CONSULTING GROUP

Rafik Khachatryan KPMG

Vigen Khachatryan AVENUE CONSULTING GROUP

Stepan Khzrtian *LEGAL LAB* Nelli Kirakosyan

CENTRAL BANK OF ARMENIA
Arayik Kurdyan
YEREVAN MUNICIPALITY

Hayk Mamajanyan ARLEX INTERNATIONAL CJSC Sargis Manukyan *Yerevan City Municipality*

Nshan Martirosyan MINISTRY OF URBAN DEVELOPMENT

Lilit Matevosyan *PwC Armenia* Vahagn Mikayelyan

HSBČ BANK

Vahe Movsisyan
INVESTMENT LAW GROUP LLC

Rajiv Nagri GLOBALINK LOGISTICS GROUP

Narine Nersisyan PWC ARMENIA Nerses Nersisyan

PWC ARMENIA
Satenik Nubaryan

LEGAL LAB

Karen Petrosyan INVESTMENT LAW GROUP LLC

Naira Petrosyan
PARADIGMA ARMENIA CJSC

Sarhat Petrosyan URBANLAB YEREVAN

Suren Petrosyan SP Consulting LLC

Hayk Pogosyan Arsarqtex LLC Nare Sahakyan

ARSHINBANK CJSC
Thomas Samuelian
ARLEX INTERNATIONAL CJSC

Gor Shahbazyan PwC Armenia

Ruben Shakhmuradyan COMFORT R&V

Hakob Tadevosyan GRANT THORNTON LLP

Mikael Vardgesyan HSBC BANK

Tserun Voskanyan
ELECTRIC NETWORKS OF ARMENIA

Emilia Yeghiazaryan CENTRAL BANK OF ARMENIA

Arman Yesayan ALFA SYSTEM TECHNOLOGIES Liana Yordanyan TER-TACHATYAN LEGAL AND

Business Consulting Aram Zakaryan ACRA CREDIT BUREAU

AUSTRALIA

ATTORNEY-GENERAL'S DEPARTMENT
AUSGRID

Lynda Brumm PwC Australia

Mark Dalby

Harold Bolitho

Amanda Coneyworth
FERRIER HODGSON LIMITED

OFFICE OF STATE REVENUE,

KING & WOOD MALLESONS

NSW TREASURY
Stephen Davis

Nexia Australia

Kristy Dixon

Marque Lawyers

Ali Dogan M+K Lawyers

Steven Dowsley

Dowsley Electrical

Mike Gooley
McKenzie Group

Philip Harvey
KING & WOOD MALLESONS

Owen Hayford CLAYTON UTZ, MEMBER OF LEX MUNDI

Ian Humphreys
ASHURST LLP

Jennifer Ingram CLAYTON UTZ, MEMBER OF LEX MUNDI

Eric Janssens VEDA (AN EQUIFAX COMPANY)

Stephen Jauncey HENRY DAVIS YORK

James Johnston ASHURST LLP Onkar Kale

PWC AUSTRALIA

John Karantonis

CLAYTON UTZ, MEMBER
OF LEX MUNDI

Morgan Kelly FERRIER HODGSON LIMITED

Felicia Lal Marque Lawyers

Peter Leonard GILBERT + TOBIN LAWYERS

Angus Luffman VEDA (AN EQUIFAX COMPANY)

John Martin
THOMSON GEER
Nicholas Mavrakis
CLAYTON UTZ, MEMBER

OF LEX MUNDI Mark Maxwell

FUSION INDUSTRIES PTY LTD.
Denis McCarthy
PWC AUSTRALIA

Aaron McKenzie
Marque Lawyers

Des Mooney Department of Finance, Services & Innovation

Patricia Muscat PwC Australia Garry Pritchard

EMIL FORD LAWYERS
Mitchell Robertson

ASHURST LLP

Cameron Robinson

TREASURY OF AUSTRALIA

Dean Schiller

FAYMAN INTERNATIONAL PTY. LTD.

Ruwan Senanayake Damian Sturzaker MARQUE LAWYERS

Simon Truskett CLAYTON UTZ, MEMBER OF LEX MUNDI

Dilini Waidyanatha

AUSTRIA

MINISTRY FOR SCIENCE, RESEARCH AND ECONOMY

Thomas Bareder
OESTERREICHISCHE NATIONAL BANK

Constantin Benes SCHOENHERR

Nicole Bergsleitner SCWP SCHINDHELM AUSTRIA Georg Brandstetter
Brandstetter, Baurecht, Pritz &
Partner Rechtsanwälte KG

Manfred Buric
FEDERAL MINISTRY OF JUSTICE

Marta Chalupa REVISIONSTREUHAND - MEMBER OF RUSSELL BEDFORD INTERNATIONAL

Thomas Deutinger
ERESHEILDS BRUCKHAUS DERINGER

Martin Eckel TaylorWessing e|n|w|c Natlacen Walderdorff Cancola Rechtsanwälte GmbH

Agnes Eigner Brandstetter, Baurecht, Pritz & Partner Rechtsanwälte KG

Julius Ernst BFV

Tibor Fabian BINDER GRÖSSWANG RECHTSANWÄLTE GMBH

Julian Feichtinger CHSH CERHA HEMPEL SPIEGELFELD HLAWATI, MEMBER OF LEX MUNDI

Leopold Ferch Graf & Pitkowitz RECHTSANWÄLTE GMBH

Martin Foerster GRAF & PITKOWITZ RECHTSANWÄLTE GMBH

Ferdinand Graf Graf & PITKOWITZ RECHTSANWÄLTE GMBH

Andreas Hable BINDER GRÖSSWANG RECHTSANWÄLTE GMBH

Sebastian Haensse Graf & PITKOWITZ RECHTSANWÄLTE GMBH

Herbert Herzig

Austrian Chamber of Commerce

Verena Hitzinger PwC Austria Alexander Hofmann

RA Dr. ALEXANDER
HOFMANN, LL.M.
Armin Immervoll

MINISTRY OF FINANCE
Alexander Isola
GRAF & PITKOWITZ

RECHTSANWÄLTE GMBH
Rudolf Kaindl
KAINDL DUERR SCHULLERKOEHLER ANTENREITER &

PARTNER CIVIL LAW NOTARIES
Birgit Kettlgruber
FRESHFIELDS BRUCKHAUS DERINGER

Alexander Klauser Brauneis Klauser Prändl RECHTSANWÄLTE GMBH

Christian Köttl MINISTRY OF FINANCE Rudolf Krickl

Rudolf Krickl PwC Austria

Michaela Krist CHSH CERHA HEMPEL SPIEGELFELD HLAWATI, MEMBER OF LEX MUNDI

Peter Madl SCHOENHERR

Mario Maier Orrick, Herrington & Sutcliffe LLP

Gerald Mitteregger
International Logistic Gateway

Johannes Mrazek Austrian Regulatory Authority

Gerhard Muggenhuber BEV - FEDERAL OFFICE OF METROLOGY & SURVEYING

Thomas Müller FRESHFIELDS BRUCKHAUS DERINGER

Elke Napokoj BPV HÜGEL RECHTSANWÄLTE OG

Nikolaus Neubauer PwC Austria

Felix Neuwirther Freshfields Bruckhaus Deringer

Martin Österreicher Graf & PITKOWITZ RECHTSANWÄLTE GMBH

Christopher Peitsch CHSH CERHA HEMPEL SPIEGELFELD HLAWATI, MEMBER OF LEX MUNDI

Angelika Prichystal KSV 1870

Moritz Salzgeber BINDER GRÖSSWANG RECHTSANWÄLTE GMBH

Johannes Samaan Freshfields Bruckhaus Deringer

Edwin Scharf SCWP SCHINDHELM AUSTRIA

Georg Schima Kunz Schima Wallentin RECHTSANWÄLTE OG, MEMBER OF IUS LABORIS

Stephan Schmalzl Graf & PITKOWITZ RECHTSANWÄLTE GMBH

Ernst Schmidt HALPERN & PRINZ

Alexander Schultmeyer DLA Piper Weiss-Tessbach Rechtsanwälte GmbH

Helmut Sprongl Austrian Regulatory Authority

Thomas Strassner Orrick, Herrington & SUTCLIFFE LLP

Thomas Trettnak CHSH CERHA HEMPEL SPIEGELFELD HLAWATI, MEMBER OF LEX MUNDI

Eugen Velicu STRABAG SE

Birgit Vogt-Majarek Kunz Schima Wallentin RECHTSANWÄLTE OG, MEMBER OF IUS LABORIS

Matthias Wach GRAF & PITKOWITZ RECHTSANWÄLTE GMBH

Gerhard Wagner KSV 1870

Lukas A. Weber Brauneis Klauser Prändl Rechtsanwälte GmbH

Arno Weigand ÖFFENTLICHER NOTAR MMAG. Dr. ARNO WEIGAND

Markus Winkler CHSH CERHA HEMPEL SPIEGELFELD HLAWATI, MEMBER OF LEX MUNDI

Natalia Wolfschwenger SCHOENHERR

Elisabeth Zehetner-Piewald Austrian Chamber of Commerce

Anton Zeilinger
MINISTRY OF FINANCE

Kathrin Zeller Freshfields Bruckhaus Deringer

Jasna Zwitter-Tehovnik DLA PIPER WEISS-TESSBACH RECHTSANWÄLTE GMBH

AZERBAIJAN

Aygun Abasova MICHAEL WILSON & PARTNERS LTD.

Ophelia Abdulaeva Dentons

Parviz Abdullayev PwC Azerbaijan

Husniyye Abdullayeva MINISTRY OF TAXES

Chingiz Agarzaev Chiza Architectural Bureau

Hamid Aghahuseynov ERNST & YOUNG Ilham Ahmedov BAKU ADMINISTRATIVE-

ECONOMICAL COURT NO. 1 Nigar Aimova MINISTRY OF TAXES

Eldar Abuzarovich Aliev STATE AGENCY FOR THE CONTROL OF CONSTRUCTION SAFETY

Jamil Alizada
BAKER & MCKENZIE - CIS, LIMITED

Farid Amirov
Ministry of Economy
AND INDUSTRY

Aykhan Asadov
BM Morrison Partners
Law Firm

Ismail Askerov MGB Law Offices Iftixar Axundov MINISTRY OF TAXES

Kamran Babayev
STATE COMMITTEE FOR SECURITIES

Jamal Baghirov

BM Morrison Partners

LAW FIRM

Shahin Bagirov
AZERBAIJAN CUSTOMS COMMITTEE

Farid Bakhshiyev GRATA LAW FIRM Erik Cahangir ASNAF GROUP

Parviz Ilham Gasanov EVRASCON

Arif Guliyev PwC Azerbaijan Konul Guliyeva

PwC Azerbaijan
Fatima Gurbanova
PwC Azerbaijan

Elchin Habibov Central Bank of Azerbaijan

Arzu Hajiyeva ERNST & YOUNG Kamala Hajiyeva ERNST & YOUNG

Nigar Hajiyeva BAKER & MCKENZIE - CIS, LIMITED

Shamkhal Hasanov BAKER & MCKENZIE - CIS, LIMITED

Qalib Hemidov AZERISHIQ Farid Huseynov EKVITA Zumrud Ibrahim
BAKER & MCKENZIE - CIS, LIMITED

Elchin Ibrahimov MINISTRY OF ECONOMY AND INDUSTRY

Mehti Ilgar *Ekvita*

Alakbar Ismayilzada CENTRAL BANK OF AZERBAIJAN

Ummi Jalilova GRATA LAW FIRM Elshad Khanalibayli

THE STATE COMMITTEE ON PROPERTY ISSUES Umit Konyar AZERSUN

Elena Lee MICHAEL WILSON & PARTNERS LTD.

Elnur Mammadov PwC AZERBAIJAN Elshad Mammadov

THE STATE COMMITTEE ON PROPERTY ISSUES

Sahib Mammadov CITIZENS' LABOUR RIGHTS PROTECTION LEAGUE Zaur Mammadov

ERNST & YOUNG

Kamal Mammadzada Dentons

Safar Mehdiyev Azerbaijan Customs Committee

Gumru Mehdiyeva BHM BAKU LAW CENTRE LLC

Rauf Memmedov Azerbaijan Customs Committee

Telman Memmedov MINISTRY OF TAXES Farhad Mirzayev BM MORRISON PARTNERS

LAW FIRM
Ruslan Mukhtarov
BM Morrison Partners

Law Firm
Farida Musayeva
Ministry of Justice

Altay Mustafayev BAKER & MCKENZIE - CIS, LIMITED

Turkan Mustafayeva
BHM BAKU LAW CENTRE I.I.C.

Vusal Novruzov Azerbaijan Customs Committee

Sabina Orujova DENTONS Ramiz Rustamov SIN RRG MMC

Leyla Safarova BAKER & MCKENZIE - CIS, LIMITED

Mustafa Salamov BM Morrison Partners Law Firm

Elchin Shirinov Azerbaijan Customs Committee

Sona Taghiyeva DENTONS

Anar A. Umudov Alibi Professional Legal & Consulting Services

Ilkin Veliyev
MINISTRY OF TAXES
Michael Wilson
MICHAEL WILSON &

PARTNERS I TO

Aygun Zeynalova MGB Law Offices

Ulvia Zeynalova-Bockin

BAHAMAS, THE

APD LIMITED

Bryan A. Glinton

GLINTON | SWEETING | O'BRIEN

Kevin Basden
BAHAMAS ELECTRICITY
CORPORATION

Gowon Bowe

Sonia Brown Graphite Engineering Ltd.

Dayrrl Butler
Moore Stephens Butler &
Taylor Chartered Accountants
AND BUSINESS Advisors

Jeremy Cafferata FREEPORT SHIPPING SERVICES

Anastasia Campbell Graham, Thompson & Co.

Surinder Deal HIGGS & JOHNSON

Craig G. Delancy
MINISTRY OF WORKS & TRANSPORT

Amos J. Ferguson Jr.
FERGUSON ASSOCIATES &
PLANNERS

Wendy Forsythe
IMPORT EXPORT BROKERS LTD.

Amanda John LENNOX PATON

Kenneth L. Lightbourne
GRAHAM THOMPSON ATTORNEYS

Ja'Ann Major Higgs & Joнnson

Simone Morgan-Gomez *CALLENDERS & Co.*

Lester J. Mortimer Jr. CALLENDERS & Co.

Michael Moss
MINISTRY OF FINANCE

Andrea Moultrie HIGGS & JOHNSON

Portia Nicholson HIGGS & JOHNSON

Andrew G.S. O'Brien II
GLINTON | SWEETING | O'BRIEN

Courtney Pearce-Hanna CALLENDERS & Co.

Lindsy Pinders
PINDERS CUSTOMS BROKERAGE

Kamala Richardson

GLINTON | SWEETING | O'BRIEN

Chad D. Roberts CALLENDERS & Co.

Alvan Rolle ALVAN K. ROLLE & ASSOCIATES CO. LTD.

Sophie Rolle

Castino D. Sands LENNOX PATON

Rochelle Sealy PwC Bahamas

Giahna Soles Graham Thompson Attorneys

Merrit A. Storr
CHANCELLOR CHAMBERS

Burlington Strachan BAHAMAS ELECTRICITY CORPORATION

Roy Sweeting GLINTON | SWEETING | O'BRIEN

Jody Wells LENNOX PATON

Dwayne Whylly LENNOX PATON

Nadia A. Wright
CHANCELLOR CHAMBERS

BAHRAIN

ERNST & YOUNG

KEYPOINT BUSINESS SERVICES W.L.L.

MINISTRY OF INDUSTRY & COMMERCE & TOURISM

Rana Abdulghaffar Al Alawi Zu'bi & Partners Attorneys & Legal Consultants

Ahmed Abdullah Ministry of Works, Municipalities and Urban Planning

Savio Aguiar
PANALPINA WORLD TRANSPORT LLP

Amel Al Aseeri
ZEENAT AL MANSOORI &
ASSOCIATES

Mahmood Al Asheeri
THE BENEFIT COMPANY

Zeenat Al Mansoori ZEENAT AL MANSOORI & ASSOCIATES

Salem Al Quti MINISTRY OF WORKS, MUNICIPALITIES AND URBAN PLANNING

Reem Al Rayes

ZEENAT AL MANSOORI &

ASSOCIATES

Waleed Al Sabbagh BAHRAIN CUSTOMS

Noor Al Taraif Zu'bi & Partners Attorneys & Legal Consultants

Raju Alagarsamy HASSAN RADHI & ASSOCIATES

Hazar Al-Sayed
Ministry of Works,
Municipalities and
Lirban Planning

Sana Amin Amın Law Fırm

Nada Azmi BAHRAIN ECONOMIC DEVELOPMENT BOARD

Steven Brown

ASAR – AL RUWAYEH &
PARTNERS

Yousif Bubshait PORTS AND MARITIME AFFAIRS -MINISTRY OF TRANSPORTATION

Samir Can'an Gulf House Engineering S.P.C.

Laith Damer TALAL ABU-GHAZALEH LEGAL (TAG-LEGAL)

Qays H. Zu'bi Zu'bi & Partners Attorneys & Legal Consultants

Najma Hassan Ministry of Works, Municipalities and Urran Planning Ken Healy *PwC Bahrain*

Brian Howard
TROWERS & HAMLINS

Hessa Hussain
THE BENEFIT COMPANY

Noora Janahi Hassan Radhi & Associates

Jawad Habib Jawad BDO

Sara Jawahery
ELHAM ALI HASSAN & ASSOCIATES

Ronald Langat HAYA RASHED AL KHALIFA

Saifuddin Mahmood Hassan Radhi & Associates

Omar Manassaki Zu'bi & Partners Attorneys & Legal Consultants

Hadeel Mohammed TALAL ABU-GHAZALEH LEGAL (TAG-LEGAL)

Eman Omar Zu'bi & Partners Attorneys & Legal Consultants

Hassan Ali Radhi Hassan Radhi & Associates

Najib F. Saade ASAR – AL RUWAYEH & PARTNERS

Naji Sabt Survey and Land REGISTRATION BUREAU

Oleg Shmal PwC Bahrain

Esmond Hugh Stokes
ZU'BI & PARTNERS ATTORNEYS &
LEGAL CONSULTANTS

Baiju Thomas
AGILITY LOGISTICS

Aseel Zimmo Supreme Judicial Council

BANGLADESH

CHITTAGONG WATER SUPPLY AND SEWERAGE AUTHORITY

DHAKA ELECTRICITY SUPPLY COMPANY LTD. (DESCO)

OFFICE OF THE REGISTRAR OF JOINT STOCK COMPANIES AND FIRMS

RAHMAN'S CHAMBERS

Mohammed Abu Sayed ASSURANCE MARITIME BANGLADESH LIMITED

Sumaiya Ifrit Binte Ahmed Vertex CHAMBERS

Shammi Ahsan VERTEX CHAMBERS

Sayeed Abdullah Al Mamun

A.S. & Associates

Intekhab-Ul Alam A.S. & Associates

K. M. Tanjib-ul Alam Tanjib Alam and Associates

Shajib Mahmood Alam Counsels Law Partners CLP

M.D. Nurul Amin DEVELOPMENT CONSTRUCTIONS LTD.

Mehedy Amin
DEVELOPMENT
CONSTRUCTIONS LTD.

Saady Amin
DEVELOPMENT
CONSTRUCTIONS LTD.

Imran Anwar
TANJIB ALAM AND ASSOCIATES

Mohammed Asaduzzaman SYED ISHTIAQ AHMED & ASSOCIATES

A.S.A. Bari A.S. & Associates

Avijit Barua Grihayan Limited

Kapil Basu

PRICEWATERHOUSECOOPERS

PVT. LTD.

Sushmita Basu

PRICEWATERHOUSECOOPERS

PVT. LTD.

Md. Halim Bepari
HAFIZ AND HAOUE SOLICITORS

Gouranga Chakraborty BANGLADESH BANK

Paavan Chhabra

Jamilur Reza Choudhury
UNIVERSITY OF ASIA PACIFIC

Abu Naser Chowdhury *UNIVERSITY OF ASIA PACIFIC* Arif Moinuddin Chowdhury

Md. Liaquat H. Chowdhury M.L.H. CHOWDHURY & Co.

Prajna Roy Chowdhury KARIM & Co.

MUNIM & ASSOCIATES

Junayed A. Chowdury VERTEX CHAMBERS

Md Khademul Islam Choyon RAHMAN'S CHAMBERS

Monjur Elahi S.A. Khan & Associates

Dewan Faisal
A.S. & Associates
Sheikh Faisal Ziad

TANJIB ALAM AND ASSOCIATES
Imitaz Farooq
AHMED AND FAROOQ LP

Abdullah Faruque
FACULTY OF LAW, UNIVERSITY
OF CHITTAGONG

Osman Goni OGR LEGAL

Simon Guidecoq HEALY CONSULTANTS

M. Rezwanul Hague

Rafinur Haque Counsels Law Partners CLP

Rashedul Haque

Mirza Quamrul Hasan Adviser's Legal Alliance Firm

Muhammad Tanvir Hashem Munim Munim & Associates

Anam Hossain FM Associates Farhana Hossain

FM ASSOCIATES
Faria Huq
A.S. & ASSOCIATES

Ashiq Imran

Md Aminul Islam
CITY APPAREL-TEX CO.

Rafiqul Islam
AMS & Associates

Aminul Islam Nazir Assurance Maritime Bangladesh Limited

Abdul Jabbar
A.S. & Associates
Karishma Jahan

THE LEGAL CIRCLE
Md. Kamruzzaman

Adnan M. L. Karim KARIM & Co. Abdul Khaleque FIALKA

A. R. M. Ahsanul Haq Khan *The Legal Circle*

Abdul Monem Khan VERTEX CHAMBERS

Farhana Islam Khan SYED ISHTIAQ AHMED &

Hafizur Rahaman Khan Counsels Law Partners CLP

Mashfiqul Haque Khan

Narita Khan The Legal Circle

Sarjean Rahman Lian FM Associates Kazi Mahboob

A. WAHAB & Co.
Mohammad Moniruzzaman

THE LAW COUNSEL

Mehran Morshed

HUO AND CO

Sayedul Munim KARIM & Co.

Noushad Parvez

Counsels Law Partners CLP Fahad Qader Counsels Law Partners CLP

Tanvir Quader Vertex Chambers

Md. Faysal Rahaman KPMG Al Amin Rahman

FM ASSOCIATES
Anita Ghazi Rahman
THE LEGAL CIRCLE

Akther Rezvi

Ridi Rubaiyat Tanjib Alam and Associates

S M Golam Sahria
KARIM & Co.

Toufiq Seraj SHELTECH (PVT.) LTD.

Mohd. Shariful Islam Shaheen BANGLADESH ENERGY REGULATORY COMMISSION

Sohail Shakoor

Imran Siddiq The Law Counsel

Shakhawat Sumon SHODESH SHIPPING & LOGISTIC COMPANY

Khander Tahmid Tishad A.S. & Associates Mahbuh Uddin

MAHBUB & COMPANY

Rashid ul Haque Sheltech (Pvt.) Ltd.

Ammatul Uzma A.S. & Associates

Abdul Wahab А. Waнaв & Co.

Nurul Wahab

A. WAHAB & CO

Sabrina Zarin
FM Associates

BARBADOS

CLARKE GITTENS FARMER

PWC BARBADOS

Alicia Archer Artemis Law

Patricia Boyce EVERSON R. ELCOCK & Co. LTD.

Andrew F. Brathwaite KPMG BARBADOS

Kevin Burke
ROTHERLEY CONSTRUCTION INC.

Vincent Burnett
Ministry of Labor and
Social Security and Human
Resource Development

Rosalind Bynoe BCF ATTORNEYS-AT-LAW

Trevor A. Carmichael CHANCERY CHAMBERS

Adrian Carter
THE BARBADOS LIGHT AND
POWER COMPANY LTD.

Berkeley Clark
BJS Customs Service Inc.

Andrew Cox MINISTRY OF LABOR AND SOCIAL SECURITY AND HUMAN RESOURCE DEVELOPMENT

Adrian M. Elcock EVERSON R. ELCOCK & Co. LTD.

Antonio Elcock

EVERSON R. ELCOCK & Co. LTD.
Marcel El-Daher

Daher & Associates
Andrew C. Ferreira
Chancery Chambers

CHANCERY CHAMBER.
Mark Franklin

Sharalee Gittens
CHANCERY CHAMBERS

Anice C.N. Granville LEX CARIBBEAN

Liza A. Harridyal-Sodha HARRIDYAL-SODHA & ASSOCIATES

Jomo Crowther McGlinne Hope *Artemis Law*

Keisha N Hyde Porchetta HARRIDYAL-SODHA & ASSOCIATES

Ruan C. Martinez BCF ATTORNEYS-AT-LAW

Jennivieve Maynard

Noel M. Nurse The Booth Steamship Co. Barbados Ltd.

Karen Perreira InterCaribbean Legal

Tony Selby SRM ARCHITECTS LTD.

Heather Tull David King & Co., ATTORNEYS AT LAW Stephen Worme
THE BARBADOS LIGHT AND
POWER COMPANY LTD.

REI ARIIS

RUP BELENERGOSETPROEKT SORAINEN BELARUS

Anastasia Akulich Borovtsov & Salei Legal Services

Natalia Aleksandrovna Vysotskaya ASSOCIATION OF INTERNATIONAL ROAD CARRIERS (BAMAP)

Aliaksandr Anisovich PROMAUDIT

Dzmitry Barouka Arzinger & Partners International Law Firm

Vladimir G. Biruk CAPITAL GROUP

Kiril Bizunok Osipova, Koltunovich and Partners

Denis Bogdanov REVERA CONSULTING GROUP

Dmitry Bokhan Verkhovodko & Partners LLC

Alexander Botian BOROVTSOV & SALEI LEGAL SERVICES

Diana Bovdey
GRANT THORNTON

Eugenia Chetverikova PwC BELARUS

Sergey Chistyakov STEPANOVSKI, PAPAKUL AND PARTNERS LTD.

Aliaksandr Danilevich

DANILEVICH & VOLOZHINETS

Alexey Daryin
REVERA CONSULTING GROUP

Tatsiana Fadzeyeva BNT LEGAL & TAX

Aliaksei Fidzek PwC BELARUS

Valentin Galich SB-GLOBAL

Nikolai Gorelik Arzinger & Partners International Law Firm

Elena Hmeleva VERKHOVODKO & PARTNERS LLC

Olga Vladimirovna Kakovka Supreme Court of the Republic of Belarus

Ulyana Kavalionak BNT LEGAL & TAX

Yurij Kazakevitch RÖDL & PARTNER, BELARUS

Dmitry Khalimonchyk SOFTCLUB LLC

Vitaly Khmelnitsky
ALLFORD MORISSON

Alexandre Khrapoutski Sysouev, Bondar, Khrapoutski SBH Law Office

Sergey Khromov Verkhovodko & Partners LLC

Siarhei Khvastovich

LEGAL COMPANY ANTICRISIS

CONSULTING LTD

Alexander Kirienko AGENCY OF TURNAROUND TECHNOLOGIES Tatsiana Klochko

ALIANCE OF INDEPENDENT

LEGAL ADVISERS

Nina Knyazeva Verkhovodko & Partners LLC

Nadezhda Koroleva Sysouev, Bondar, Khrapoutski SBH Law Office

Alexander Korsak Arzinger & Partners International Law Firm

Mikhail E. Kostyukov *ATTORNEY-AT-LAW* Dmitry Kovalchik

STEPANOVSKI, PAPAKUL AND PARTNERS LTD. Iryna Kozikava BOROVTSOV & SALEI

LEGAL SERVICES
Inna Leus
MINISTRY OF JUSTICE

Yulya Liashenko VLASOVA MIKHEL & PARTNERS

Alexander Ließem BNT LEGAL & TAX

Valery Lovtsov Lovtsov Klochko & Partners

Natalya Mahanek GRANT THORNTON

Sergei Makarchuk CHSH CERHA HEMPEL SPIEGELFELD HLAWATI

Sergey Mashonsky Arzinger & Partners International Law Firm

Yuliya Matsiuk Arzinger & Partners International Law Firm

Aleksandr Mironichenko MINISTRY OF ECONOMY

Valentina Neizvestnaya RSM BEL AUDIT

Sergey Odintsov SCHNEIDER GROUP

Elena Orda NATIONAL BANK OF THE REPUBLIC OF BELARUS

Ekaterina Pedo REVERA CONSULTING GROUP

Dzina Pinchuk PwC Belarus

Victor Pleonkin NATIONAL BANK OF THE REPUBLIC OF BELARUS

Tatyana Pozdneeva VLASOVA MIKHEL & PARTNERS

Pavel Pravdikov JurZnak Law Firm LLC

Raman Ramanau MINSK CABLE (ELECTRICAL)

Aleksey Reneyskiy FBK-BEL LLC - MEMBER OF PKF

Olga Rybakovskaya Ministry of Energy

Illia Salei Borovtsov & Salei Legal Services

Vassili I. Salei Borovtsov & Salei LEGAL SERVICES

Elena Sapego STEPANOVSKI, PAPAKUL AND PARTNERS LTD. Marianna Schimanowitsch RÖDL & PARTNER, BELARUS

Dmitriy Igorevich Semenkevich MINISTRY OF ARCHITECTURE AND CONSTRUCTION

Vadzim Senkin MINSK CABLE (ELECTRICAL) NETWORK

Liubov Sergeevna Boris

Yuliya Shuba Borovtsov & Salei Legal Services

Natalia Shulzhenko SCHNEIDER GROUP Valentina Silina GRANT THORNTON

Anna Skorodulina

Maksim Slepitch
ARZINGER & PARTNERS
INTERNATIONAL LAW FIRM

Vitaliy Sorokin
NATIONAL BANK OF THE
REPUBLIC OF BELARUS
Klim Stashevsky
ARZINGER & PARTNERS
INTERNATIONAL LAW FIRM

Uladzimir Sukalo

Alla Sundukova
Ministry of Taxes and Duties

Elena Svirid
SOFTWARE APPLIED
SYSTEM INSTITUTE
Dmitry Tihno

PWC BELARUS

Nikita Tolkanitsa CHSH CERHA HEMPEL SPIEGELFELD HLAWATI

Andrey Tolochko
REVERA CONSULTING GROUP

Elizaveta Trakhalina Arzinger & Partners International Law Firm

Nikita Nikolayevich Trosko VLASOVA MIKHEL & PARTNERS

Dennis Turovets
EGOROV PUGISNKY AFANASIEV
AND PARTNERS (EPA&P)

Alena Usenia Arzinger & Partners International Law Firm

Irina Veremeichuk

VERKHOVODKO & PARTNERS LLC

Igor Verkhovodko Verkhovodko & Partners LLC

Dmitry Viltovsky Arzinger & Partners International Law Firm

Ekaterina Zabello VLASOVA MIKHEL & PARTNERS

Vadzim Zakreuski

Olga Zdobnova VLASOVA MIKHEL & PARTNERS

Dmitri Zikratski
PETERKA & PARTNERS
Ekaterina Zheltonoga
VERDICT LAW OFFICE

Maksim Zhukov Sysouev, Bondar, Khrapoutski SBH Law Office

Maksim Znak Borovtsov & Salei Legal Services

BELGIUM

SPF FINANCES | DOCUMENTATION PATRIMONIALE | INSPECTION GÉNÉRALE

Hubert André-Dumont McGuireWoods LLP

Jan Bael Notariskantoor Jan

BAEL - ILSE DE BRAUWERE Herlinde Baert NOTARISKANTOOR JAN BAEL - ILSE DE BRAUWERE

Quentin Baudrihaye

Dennis Beyers PwC BELGIUM

Thierry Bosly

Hakim Boularbah LIEDEKERKE WOLTERS WAELBROECK KIRKPATRICK, MEMBER OF LEX MUNDI

Stan Brijs

Laura Charlier *Ѕтівве*

Karolien Coenen PwC BELGIUM

Adriaan Dauwe

Martijn De Meulemeester

Kris De Schutter
LOYENS & LOEFF

Didier De Vliegher

Vincent Dieudonné

SIBELGA Eric Dirix COUR DE CASSATION

Camille Dümm

NATIONAL BANK OF BELGIUM

Jürgen Egger

Danaïs Fol LOYENS & LOEFF Alex Franchimont

CROWELL & MORING

Alain François

FURFULIS ATTORNEYS

Pierre-Yves Gillet
CABINET D'ARCHITECTE

Conny Grenson

EUBELIUS ATTORNEYS

Sophie Jacmain

NAUTADUTILH

An Jacobs LIEDEKERKE WOLTERS WAELBROECK KIRKPATRICK, MEMBER OF LEX MUNDI

Evelien Jamaels
CROWELL & MORING

Stéphanie Kervyn de Meerendré *Deminor International SCRL*

Laurent Lantonnois White & Case

Marianne Laruelle Conseil International DU NOTARIAT BELGE

Stephan Legein
FEDERAL PUBLIC SERVICE FINANCE

Axel Maeterlinck SIMONT BRAUN Allan Magerotte *Eubelius Attorneys*

Philippe Massart SIBELGA

Pascale Moreau PwC BELGIUM

Sabrina Otten PwC Belgium

Leo Peeters
PEETERS ADVOCATEN-AVOCATS

Emmanuel Plasschaert CROWELL & MORING

Johan Poedts SIBELGA

Julie Salteur NautaDutilh

Eric Schmitz
PwC Belgium

Axel Smits PwC BELGIUM

Frédéric Souchon PwC Belgium

Timothy Speelman McGuireWoods LLP

Bernard Thuysbaert

DEMINOR INTERNATIONAL SCRL

Hans Van Bavel

Jan Van Celst DLA PIPER UK LLP

Gill Van Damme PwC Belgium

Bart Van Rossum B.T.V.

Grégory Vandenbussche AREN ARCHITECTS AND ENGINEERS SPRL

Robert Vermetten
TRANSPORT & PROJECT LOGISTICS

Ivan Verougstraete
Cour de Cassation

Bart Volders Stibbe

Katrien Vorlat

Bram Vuylsteke Notary Bram Vuylsteke

Tom Wallyn PwC Belgium

Luc Weyts Conseil International DU NOTARIAT BELGE

Dirk Wouters
Wouters, Van Merode &
Co. Bedrijfsrevisoren
BVBA - MEMBER OF RUSSELL
BEDFORD INTERNATIONAL

BELIZE

W.H. COURTENAY & CO.

Emil Arguelles
ARGUELLES & COMPANY LLC

Jenny Armstrong BELIZE COMPANIES AND CORPORATE AFFAIRS REGISTRY

Harry Bradley
HARRY BRADLEY CUSTOMS
BROKERAGE

Herbert Bradley
HERBERT BRADLEY CUSTOM
HOUSE BROKERS

Christopher Coye
COURTENAY COYE LLP

Ana Maria Espat
STRUKTURE ARCHITECTS

Fred Lumor & Co.

Tania Moody
BARROW & WILLIAMS

Aldo Reyes REYES RETREAGE LLP

Wilfred Rhaburn
W. RHABURN CONSULTING

Patricia Rodriguez
BELIZE COMPANIES AND
CORPORATE AFFAIRS REGISTRY

Giacomo Sanchez GRANT THORNTON LLP

Llewelyn Usher International Financial Services Commission

Saidi Vaccaro

ARGUELLES & COMPANY LLC

Darlene Margaret Vernon VERNON & LOCHAN

Lisa Zayden Horwath Belize LLP

BENIN

AGBANTOU LAW FIRM

BCFAO

CABINET D'HUISSIER DE JUSTICE

Société Nationale des Eaux du Bénin

Eric Fadhil Adamon Notaire Adamon

Abdou Kabir Adoumbou Cabinet Maître Sakariyaou Nouro-Guiwa

Désiré H. Aïhou FADESP/UAC

Rodolphe Kadoukpe Akoto CBCT SARL

Sybel Akuesson FIDUCIAIRE CONSEIL ET ASSISTANCE (FCA)

Rafikou Agnila Alabi CABINET MAÎTRE RAFIKOU ALABI

Aum Rockas Amoussouvi CABINET RAFIKOU A. ALABI

Zachari Baba Body CABINET SPA BABA BODY, OUENUM ET SAMBAOU

Charles Badou
CABINET D'AVOCATS
CHARLES BADOU

Is-Dine Bouraima AGENCE DE PROMOTION DES IMPORTATIONS ET DES EXPORTATIONS (APIEX)

Sètondji Pierre Codjia Cabinet d'Avocats Charles Badou

Johannès Dagnon Groupe Helios Afrique

Bonaventure Dansou

Africa Handling and Logistics

Magloire Daoudou CABINET DES EXPERTS ASSOCIÉS - CEA SARL

Nadine Dossou Sakponou Cabinet Robert M. Dossou

Rodrigue Dossou-Togbe

Franck Wilfried Fakeye AGENCE DE PROMOTION DES IMPORTATIONS ET DES EXPORTATIONS (APIEX) Djakaridja Fofana PwC Côte d'Ivoire

Nadege Honvo ETUDE DE NADEGE HONVO

Cyprien Hounsounou Société Béninoise D'Energie Electrique

Noel Kelembho SDV Logistics

William Kodjoh-Kpakpassou Tribunal de Première Instance de Cotonou

Monique Kotchofa ETUDE MAÎTRE KOTCHOFA

Alain René Kpetehoto CABINET ARTECH

Adeline Messou Couassi-Blé PwC Côte D'Ivoire

Sakariyaou Nourou-Guiwa Cabinet Maître Sakariyaou Nouro-Guiwa

Arouna Oloulade Société Béninoise D'Energie Electrique

Alexandrine Falilatou Saizonou-Bedie CABINET D'AVOCATS ALEXANDRINE F. SAIZONOU-BEDIE

Adegbindin Saliou CABINET DES EXPERTS ASSOCIÉS - CEA SARL

Hermann Senou Entreprise Générale De Construction Mackho

Nelly Tagnon Gambor FIDUCIAIRE CONSEIL ET ASSISTANCE (FCA)

Brice Allassane Tamba

La Mairie de Cotonou - Service

DES AFFAIRES DOMANIALES

Dominique Taty
PwC Côte d'Ivoire

Gilles Togan MAERSK BENIN SA

Fousséni Traoré PwC Côte d'Ivoire

Adjété Fabrice O. Wilson Cabinet Maître Rafikou Alabi

Victorin Yehouenou CABINET DES EXPERTS ASSOCIÉS - CEA SARL

BHUTAN

BHUTAN POWER CORPORATION LTD.

Royal Monetary Authority of Bhutan

Sonam Chophel CREDIT INFORMATION BUREAU OF BHUTAN

Mukesh Dave DRUK PNB BANK

Bhim Dhungel
ZORIG CONSULTANCY PVT LTD.

Tashi Dorji Judiciary of Bhutan

N.B. Gurung

GLOBAL LOGISTICS
Tashi Penjor
MINISTRY OF ECONOMIC AFFAIRS

Dorji Phuntsho ROYAL SECURITIES EXCHANGE OF BHUTAN LTD.

Shrowan Pradhan
NICHE FINANCIAL SERVICES

Tenzin Rabgay
ROYAL SECURITIES EXCHANGE
OF BHUTAN LTD.

Jamyang Sherab

GARUDA LEGAL SERVICES

Karma Tshewang

Kinley Wangdi CREDIT INFORMATION BUREAU OF BHUTAN LTD.

Karma Yeshey
MINISTRY OF ECONOMIC AFFAIRS

BOLIVIA

PRIME TECHNOLOGIES

PWC BOLIVIA

Fernando Aguirre
BUFETE AGUIRRE SOC. CIV.

Carolina Aguirre Urioste
BUFETE AGUIRRE SOC. CIV.

René Alcázar Autoridad de Supervisión del Sistema Financiero

Richard Cesar Alcócer Garnica Autoridad de Fiscalización y Control Social de ELECTRICIDAD (AE)

Christian Amestegui Asesores Legales CP

Daniela Aragones Cortez SANJINÉS & ASOCIADOS - ABOGADOS

Johnny Arteaga Chavez Dirección General de Tierras de Santa Cruz

Pedro Asturizaga Autoridad de Supervisión DEL SISTEMA FINANCIERO

Sergio Avendaño RIGOBERTO PAREDES & ASSOCIATES

Rigoberto Paredes Ayllón
RIGOBERTO PAREDES & ASSOCIATES

Leonardo Azurduy Saunero Quintanilla, Soria & Nishizawa Soc. Civ.

Raúl A. Baldivia
BALDIVIA UNZAGA & ASOCIADOS

Mauricio Becerra de la Roca Donoso BECERRA DE LA ROCA DONOSO & ASOCIADOS

Hugo Berthin

BDO BERTHIN AMENGUAL &

Andrea Bollmann-Duarte
SALAZAR SALAZAR & ASOCIADOS

Estefani Cabrera WBC ABOGADOS SRL

Walter B. Calla Cardenas COLEGIO DEPARTAMENTAL DE ARQUITECTOS DE LA PAZ

Grisset Carrasco C.R. & F. ROJAS ABOGADOS, MEMBER OF LEX MUNDI

Ibling Chavarria
BECERRA DE LA ROCA
DONOSO & ASOCIADOS

Asdruval Columba Jofre AC Consultores Legales

Carla De la Barra RIGOBERTO PAREDES & ASSOCIATES

Jose Luis Diaz Romero SERVICIOS GENERALES EN ELECTRICIDAD Y CONSTRUCCIÓN (SGEC) Ivar Fernando Zabaleta Rioja SOCIEDAD DE INGENIEROS DE BOLIVIA

Alejandra Guevara Guevara & Gutiérrez SC

Primitivo Gutiérrez GUEVARA & GUTIÉRREZ SC Jorge Luis Inchauste

GUEVARA & GUTIÉRREZ SC Jaime M. Jiménez Alvarez COLEGIO DE INGENIEROS ELECTRICISTAS Y

Rodrigo Jimenez-Cusicanqui SALAZAR SALAZAR & ASOCIADOS

Paola Justiniano Arias Sanjinés & Asociados - Abogados

ELECTRÓNICOS LA PAZ

Julio César Landívar Castro GUEVARA & GUTIÉRREZ SC

Omar Martinez Velasquez Autoridad de Fiscalización Y Control Social de Electricidad (AE)

Alejandra Bernal Mercado C.R. & F. ROJAS ABOGADOS, MEMBER OF LEX MUNDI

Ariel Morales Vasquez C.R. & F. ROJAS ABOGADOS, MEMBER OF LEX MUNDI

Ana Carola Muñoz Añez INDACOCHEA & ASOCIADOS

Rocio Plata
RIGOBERTO PAREDES & ASSOCIATES

Oscar Antonio Plaza Ponte Sosa Buro de Información Infocenter SA

Gerardo Quelca Autoridad de Supervisión DEL SISTEMA FINANCIERO

Joaquin Rodriguez Autoridad de Fiscalización y Control Social de Electricidad (AE)

Patricio Rojas C.R. & F. ROJAS ABOGADOS, MEMBER OF LEX MUNDI

Mariela Rojas de Hamel Buro de Información Infocenter SA

Sergio Salazar-Arce SALAZAR SALAZAR & ASOCIADOS Sergio Salazar-Machicado

SALAZAR SALAZAR & ASOCIADOS Sandra Salinas C.R. & F. ROJAS ABOGADOS,

MEMBER OF LEX MUNDI Raúl Sanjinés Elizagoyen SANJINÉS & ASOCIADOS - ABOGADOS

Claudio Sejas BERATERS Rosa Serrano

BERATERS
Jorge N. Serrate
Würth BEDOYA COSTA

DU RELS ABOGADOS

Diego Tamayo

WÜRTH BEDOYA COSTA

DU RELS ABOGADOS

A. Mauricio Torrico Galindo Quintanilla, Soria & Nishizawa Soc. Civ. Ramiro Velasco Colegio de Ingenieros Electricistas y Electrónicos La Paz

Vanessa Villarroel BALDIVIA UNZAGA & ASOCIADOS

BOSNIA AND HERZEGOVINA

Tajana Batlak Marić & Co. Law Firm

Jesenko Behlilovic Advokatsko društvo Spaho d.o.o. Sarajevo

Jasmin Bešo FERK (REGULATORY COMMISSION FOR ELECTRICITY IN THE FEDERATION OF BOSNIA AND HERZEGOVINA)

Bojana Bošnjak-London Marić & Co. Law Firm

Mubera Brkovic PwC Bosnia and Herzegovina

Femil Čurt

LAW OFFICE FEMIL CURT - PART

OF DLA PIPER GROUP

Naida Čustović Law Office Custovic IN ASSOCIATION WITH WOLF THEISS

Mia Delić Spaho Law office

Đorðe Dimitrijevic Stevan Dimitrijevic

Višnja Dizdarević Marić & Co. Law Firm

Amina Djugum Marić & Co. Law Firm

Feða Dupovac Advokatsko društvo Spaho d.o.o. Sarajevo

Samra Hadžović Wolf Theiss

Zijad Hasović Komora Revizora FBiH

Lajla Hastor Wolf Theiss

Ahmet Hukic
FERK (REGULATORY COMMISSION
FOR ELECTRICITY IN THE FEDERATION
OF BOSNIA AND HERZEGOVINA)

Amir Husić LAGERMAX AED BOSNA I HERZEGOWINA D.O.O.

Nusmir Huskić Huskic Law Office

Emir Ibisevic

DELOITTE ADVISORY

SERVICES D.O.O.

Arela Jusufbasić-Goloman Lawyers Office Tkalcic-Dulic, Prebanic, Rizvic & Jusufbasic-Goloman

Admir Jusufbegovic Advokatsko društvo Spaho d.o.o. Sarajevo

Harun Kahvedžić

University in Zenica

Selma Kahvedžić

Nedžada Kapidžić

Ilma Kasumagić LAW OFFICE CUSTOVIC IN ASSOCIATION WITH WOLF THEISS

Sejda Krušćica-Fejzić JP ELEKTROPRIVREDA BIH PODRUŽNICA ELEKTRODISTRIBUCIJA SARAJEVO Emil Kučković LRC CREDIT BUREAU

Saša Lemez Central Bank of Bosnia AND HERZEGOVINA

Muamer Mahmutovic CHAMBER OF COMMERCE OF CANTON SARAJEVO -LEGAL DEPARTMENT

Branko Marić Marić & Co. Law Firm

Davorin Marinković Adnan Mataradžija MERFI D.O.O.

Mejrima Memić-Drino PUBLIC EMPLOYMENT OFFICE OF ZENICA-DOBOJ CANTON

Kristijan Meršpah LRC CREDIT BUREAU

Emir Naimkadić

JP ELEKTROPRIVREDA

BIH PODRUŽNICA

ELEKTRODISTRIBLICIJA SARAJEVO

Monija Nogulic FERK (REGULATORY COMMISSION FOR ELECTRICITY IN THE FEDERATION OF BOSNIA AND HERZEGOVINA)

Mehmed Omeragić Čovjek i Prostor

Leila Popara

Olodar Prebanić LAWYERS OFFICE TKALCIC-DULIC, PREBANIC, RIZVIC & JUSUFBASIC-GOLOMAN

Đorđe Racković CENTRAL BANK OF BOSNIA AND HERZEGOVINA

Predrag Radovanović Marić & Co. Law Firm

Branka Rajicic

PRICEWATERHOUSE COOPERS

CONSULTING D.O.O.

Nedzida Salihović-Whalen CMS REICH-ROHRWIG HAINZ D.O.O.

Hasib Salkić Jump Logistics D.O.O.

Lana Sarajlic

Adnan Sarajlić Law Office Durakovic in ASSOCIATION WITH WOLF THEISS

Jasmin Saric LAW OFFICE ŠARIĆ IN COOPERATION WITH WOLF THEISS

Arjana Selimić JP Elektroprivreda BIH Podružnica Elektrodistribucija Sarajevo

Nihad Sijerčić

Ivona Soce FERK (REGULATORY COMMISSION FOR ELECTRICITY IN THE FEDERATION OF BOSNIA AND HERZEGOVINA)

Mehmed Spaho Advokatsko društvo Spaho d.o.o. Sarajevo

Bojana Tkalčić-Djulić LAWYERS OFFICE TKALCIC-DULIC, PREBANIC, RIZVIC & JUSUEBASIC-GOLOMAN

Edin Zametica

DERK (STATE ELECTRICITY

REGULATORY COMMISSION)

BOTSWANA

BOTSWANA UNIFIED REVENUE SERVICE (BURS)

PIYUSH SHARMA ATTORNEYS TRANSUNION ITC (PTY) LTD.

John Carr-Hartley
ARMSTRONGS ATTORNEYS

Alice Chiusiwa

One Damane Modimo & Associates

Nigel Dixon-Warren

Edward W. Fasholé-Luke II Luke & Associates

Vasie Hager

Julius Mwaniki Kanja Chibanda, Makgalemele & Co.

Queen Letshabo

Bokani Machinya COLLINS NEWMAN & Co.

City Mafa TECTURA INTERNATIONAL BOTSWANA

Spokes Makabo Botswana Power Corporation

Mercia Bonzo Makgalemele
CHIBANDA, MAKGALEMELE & CO.

Jonathan Maphepa GABORONE CITY COUNCIL

Kgaotsang Matthews Moribame Matthews

Finola McMahon Osei-Ofei Swabi & Co.

Rebecca M. Mgadla Botswana Power Corporation

Neo Thelma Moatlhodi

Abel Walter Modimo Modimo & Associates

Justice Moilwa ZISMO ENGINEERING (PTY.) LTD.

Mmatshipi Motsepe MANICA AFRICA PTY. LTD.

Robert Mpabanga TransUnion Botswana (Pty) Ltd.

Walter Mushi
COLLINS NEWMAN & Co.

Godfrey N. Nthomiwa

ADMINISTRATION OF JUSTICE HIGH COURT OF BOTSWANA

Benjamin Olebile ZERO DESIGN CONSULTING ENGINEERS LTD.

Kwadwo Osei-Ofei Osei-Ofei Swabi & Co.

Butler Phirie
PWC BOTSWANA

Jacob Raleru

Botswana Power Corporation

Moemedi J. Tafa

ARMSTRONGS ATTORNEYS

Nilusha Weeraratne PwC Botswana

BRAZI

STIL - SOCIEDADE TÉCNICA DE INSTALAÇÕES L'IDA Eduardo Abrantes Souza, Cescon, Barrieu & FLESCH ADVOGADOS

Marina Agueda
DE LUCA, DERENUSSON,
SCHUTTOFF E AZEVEDO
ADVOGADOS

Antônio Aires DEMAREST ADVOGADOS

Cleusa Almeida

LEFOSSE ADVOGADOS

Pedro Almeida Souza, Cescon, Barrieu & FLESCH ADVOGADOS

Guilherme Almeida de Oliveira VELLA PUGLIESE BUOSI GUIDONI

Maria Lúcia Almeida Prado e Silva DEMAREST ADVOGADOS

Pedro Almeida Sampaio Lima

Vella Pugliese Buosi Guidoni

Franklin Alves de Oliveira Gomes Filho Lobo & DE RIZZO ADVOGADOS

Ivana Amorim de Coelho Bomfim MACHADO, MEYER, SENDACZ E OPICE ADVOGADOS

Isabela Amorim Lobo
MACHADO, MEYER, SENDACZ
E OPICE ADVOGADOS

Edinilson Apolinário

Gianvito Ardito
PINHEIRO NETO ADVOGADOS

Amanda Arêas Souza, Cescon, Barrieu & FLESCH ADVOGADOS

Matheus Azevedo Bastos de Oliveira

DEMAREST ADVOGADOS Josef Azulay BARBOSA, MÜSSNICH & ARAGÃO ADVOGADOS

Bruno Balduccini
PINHEIRO NETO ADVOGADOS

Armando Balteiro
VITOR COSTA ADVOGADOS

Rafael Baptista Baleroni Souza, Cescon, Barrieu & FLESCH ADVOGADOS

Priscyla Barbosa

VEIRANO ADVOGADOS

Marcus Phelipe Barbosa de Souza GASPARINI, DE CRESCI E NOGUEIRA DE LIMA ADVOGADOS

Matheus Barcelos
BARBOSA, MÜSSNICH &
ARAGÃO ADVOGADOS

Fernanda Bastos
Souza, Cescon, Barrieu &
FLESCH ADVOGADOS

Leonardo Bastos Carvalho
LETECH ENGENHARIA

Júlio Henrique Batista Guerra e Batista Advogados

Gilberto Belleza
BELLEZA & BATALHA C. DO
LAGO AROUITETOS ASSOCIADOS

David Benoliel

Marcello Bernardes
PINHEIRO NETO ADVOGADOS

Camila Biral Vieira da Cunha Martins

DEMAREST ADVOGADOS

Amir Bocayuva Cunha
BARBOSA, MÜSSNICH &
ARAGÃO ADVOGADOS

Joana Bontempo
PINHEIRO NETO ADVOGADOS

Adriano Borges De Vivo, Whitaker e Castro Advogados

Pedro Pio Borges MACHADO, MEYER, SENDACZ E OPICE ADVOGADOS

Carlos Braga Souza, Cescon, Barrieu & FLESCH ADVOGADOS

Natalia Brasil Correa da Silva

Sergio Bronstein
VEIRANO ADVOGADOS

João Henrique Brum Dominges E. Pinho Contadores

Marcus Brumano

Ana Flávia Buck PINHEIRO GUIMARÃES ADVOGADOS

Frederico Buosi VELLA PUGLIESE BUOSI GUIDONI

Fernanda Camarinha
Souza, Cescon, Barrieu &
FLESCH ADVOGADOS

Raíssa Campelo
PINHEIRO NETO ADVOGADOS

Renato Canizares

DEMAREST ADVOGADOS

Luiz Henrique Capeli

BRAZILIAN ELECTRICITY

REGULATORY AGENCY (ANEEL)

Paula Carlini
DE Luca, DERENUSSON,
SCHUTTOFF E AZEVEDO

ADVOGADOS Angela Carvalho SOUZA, CESCON, BARRIEU & FLESCH ADVOGADOS

David Carvalho
KRAFT ADVOGADOS ASSOCIADOS

Marcos Carvalho *LEFOSSE ADVOGADOS*Thiago Carvalho Stob

NORONHA ADVOGADOS Mariana Castro DE LUCA, DERENUSSON, SCHUTTOFF E AZEVEDO

Anvoganos

Roberto Castro

MACHADO, MEYER, SENDACZ

F OPICE ADVOGADOS

Eduardo Chaves
RAYES & FAGUNDES ADVOGADOS

Ricardo E. Vieira Coelho PINHEIRO NETO ADVOGADOS

Roberta Coelho de Souza Batalha

DEMAREST ADVOGADOS

Vivian Coelho dos Santos
Breder

ULHÓA CANTO, REZENDE E

GUERRA-ADVOGADOS

Jarbas Contin

PwC BRAZIL

Caroline Cordeiro Costa e Tavares Paes Sociedade de Advogados Luiz Felipe Cordeiro CHEDIAK, LOPES DA COSTA, CRISTOFARO, MENEZES CÔRTES, RENNÓ E ARAGÃO ADVOGADOS

Marcel Cordeiro
PwC BRAZIL

Frederico Costa Macedo & Costa Avaliações e Consultoria Técnica Ltda

Pedro Costa BARBOSA, MÜSSNICH & ARAGÃO ADVOGADOS

Bruno Henrique Coutinho de Aguiar RAYES & FAGUNDES ADVOGADOS

Maria Cibele Crepaldi Affonso

dos Santos Costa e Tavares Paes Sociedade de Advogados

Juliana Cristina Ramos de Carvalho SOUZA, CESCON, BARRIEU & FLESCH ADVOGADOS

Camilla Cunha
BARBOSA, MÜSSNICH &
ARAGÃO ADVOGADOS

Nathalia Cunha ERNST & YOUNG SERVIÇOS TRIBUTÁRIOS SS

Gabriel da Câmara de Queiroz DEMAREST ADVOGADOS

Carlos da Costa e Silva Filho Vieira, Rezende, Barbosa e Guerreiro Advogados

Gisela da Silva Freire

Adriana Daiuto

João Luis Ribeiro de Almeida DEMAREST ADVOGADOS

Ana Beatriz de Almeida Lobo VEIRANO ADVOGADOS

Rodrigo de Castro VEIRANO ADVOGADOS

Aldo de Cresci Neto Gasparini, De Cresci e Nogueira de Lima Advogados

João Claudio De Luca Junior De Luca, Derenusson, SCHUTTOFF E AZEVEDO ADVOGADOS

Pedro Ivo de Menezes Cavalcante Noronha Advogados

Beatriz Gross Bueno de Moraes Gomes de Sá DE VIVO, WHITAKER E CASTRO ADVOGADOS

Dennis Christofer de Paula Silva COMPANHIA DOCAS DO ESTADO DE SÃO PAULO

Daniela de Pontes Andrade Lobo & De Rizzo Advogados

Gabriela Dell Agnolo de Carvalho ZEIGLER E MENDONÇA DE BARROS SOCIEDADE DE ADVOGADOS (ZMB)

Eduardo Depassier LOESER E PORTELA ADVOGADOS

Claudia Derenusson Riedel De Luca, Derenusson, SCHUTTOFF E AZEVEDO ADVOGADOS

Heloisa Bonciani Nader di Cunto Duarte Garcia, Caselli Guimarães e Terra Advogados Renata Dias Souza, Cescon, Barrieu & FLESCH ADVOGADOS

Rodrigo Yves Dias PINHEIRO NETO ADVOGADOS

Antonio Luiz Diniz Diniz Instalações Elétricas E Hidráulicas Ltda

Wagner Douglas Dockhorn

José Ricardo dos Santos Luz Júnior

Duarte Garcia, Caselli Guimarães e Terra Advogados

Brigida Melo e Cruz Gama Filho PINHEIRO NETO ADVOGADOS

Marcelo Flias

PINHEIRO GUIMARÃES ADVOGADOS

João Paulo F.A. Fagundes RAYES & FAGUNDES ADVOGADOS

Fabio Falkenburger MACHADO, MEYER, SENDACZ E OPICE ADVOGADOS

Thomas Benes Felsberg FELSBERG ADVOGADOS

lara Ferfoglia Gomes Dias Vilardi MACHADO, MEYER, SENDACZ E OPICE ADVOGADOS

Alexsander Fernandes de Andrade Duarte Garcia, Caselli

GUIMARÃES E TERRA ADVOGADOS João Guilherme Ferreira NORONHA ADVOGADOS

Marcelo Ferreira ERNST & YOUNG SERVIÇOS TRIBUTÁRIOS SS

Marilia Ferreira de Miranda TABELIÁ DE NOTAS E PROTESTO DE SANTA BRANCA/SP

Gabriella Ferreira do Nascimento

Tatiane Ferreti LEFOSSE ADVOGADOS

Guilherme Filardi De Luca, Derenusson, SCHUTTOFF E AZEVEDO ADVOGADOS

Silvia Rajsfeld Fiszman

Gabriel Fiuza CHEDIAK, LOPES DA COSTA, CRISTOFARO, MENEZES CÔRTES, RENNÓ E ARAGÃO ADVOGADOS

Paulo Roberto Fogarolli Filho Duarte Garcia, Caselli Guimarăes e Terra Advogados

Leandro Amorim C. Fonseca Costa e Tavares Paes Sociedade de Advogados

Alessandra Fonseca de Morais PINHEIRO NETO ADVOGADOS

Julian Fonseca Peña Chediak CHEDIAK, LOPES DA COSTA, CRISTOFARO, MENEZES CÔRTES, RENNÓ E ARAGÃO ADVOGADOS

Renato G.R. Maggio MACHADO, MEYER, SENDACZ E OPICE ADVOGADOS

Rafael Gagliardi
DEMAREST ADVOGADOS

Rodrigo Garcia da Fonseca Fonseca e Salles Lima Advogados Associados

João Genesca NCM Serviços Aduaneiros Ltda Rafaella Gentil Gervaerd CHEDIAK, LOPES DA COSTA, CRISTOFARO, MENEZES CÔRTES, RENNÓ E ARAGÃO ADVOGADOS

Murilo Germiniani MACHADO, MEYER, SENDACZ E OPICE ADVOGADOS

Luiz Marcelo Gois BARBOSA, MÜSSNICH & ARAGÃO ADVOGADOS

Rodrigo Gomes Maia Noronha Advogados Diógenes Goncalves

PINHEIRO NETO ADVOGADOS

Renata Gonçalves
HALLIBURTON PRODUTOS LTDA
Maria Eduarda Goston Tisi

Ferraz Machado, Meyer, Sendacz e Opice Advogados

Gustavo Guedes PINHEIRO GUIMARÃES ADVOGADOS

Eduardo Ferraz Guerra Guerra e Batista Advogados

António Carlos Guidoni Filho VELLA PUGLIESE BUOSI GUIDONI

Ubiratan Pereira Guimarães Colegio Notarial do Brasil-Conselho Federal

Bruno Habib Negreiros Barbosa *VEIRANO ADVOGADOS*

Felipe Hanszmann Vieira, Rezende, Barbosa e Guerreiro Advogados

Alexandre Herlin CHEDIAK, LOPES DA COSTA, CRISTOFARO, MENEZES CÔRTES, RENNÓ E ARAGÃO ADVOGADOS

Luis Hiar LEFOSSE ADVOGADOS

Jaili Isabel Santos Quinta Cunha *PINHEIRO GUIMARÃES ADVOGADOS*

llie Jardim Vieira, Rezende, Barbosa e Guerreiro Advogados

Rogério Jorge AES ELETROPAULO

Breno Kingma Vieira, Rezende, Barbosa e Guerreiro Advogados

Dan Kraft Kraft Advogados Associados

Everaldo Lacerda Cartorio Maritimo

José Paulo Lago Alves Pequeno Noronha Advogados

Daniel Lago Rodrigues REGISTRO DE IMÓVEIS DE TABOÃO DA SERRA

Thomás Lampster
PINHEIRO NETO ADVOGADOS

Juliano Lazzarini Moretti Lazzarini Moretti Advogados

José Augusto Leal Castro, Barros, Sobral, Gomes Advogados

Ana Flavia Leandro Lazzarini Moretti Advogados

Alexandre Leite Souza, Cescon, Barrieu & FLESCH ADVOGADOS Rodrigo Leite Moreira VIEIRA, REZENDE, BARBOSA E GUERREIRO ADVOGADOS

Alexandre Leite Ribeiro do

VM&L SOCIEDADE DE ADVOGADOS

Karina Lerner BARBOSA, MÜSSNICH & ARAGÃO ADVOGADOS

Paloma Valeria Lima Martins MACHADO, MEYER, SENDACZ E OPICE ADVOGADOS

Maury Lobo de Athayde CHAVES, GELMAN, MACHADO, GILBERTO E BARBOZA

Fernando Loeser LOESER E PORTELA ADVOGADOS

Marcelo Lopes
VEIRANO ADVOGADOS

Maria Emilia Lopes ERNST & YOUNG ASSESSORIA EMPRESARIAL LTDA.

Tiago Lopes Souza, Cescon, Barrieu & FLESCH ADVOGADOS

José Andrés Lopes da Costa Cruz CHEDIAK, LOPES DA COSTA, CRISTOFARO, MENEZES CÔRTES, RENNÓ E ARAGÃO ADVOGADOS

Zora Lyra Vieira, Rezende, Barbosa e Guerreiro Advogados

Marina Maccabelli
DEMAREST ADVOGADOS

Henrique Macedo Macedo & Costa Avaliações E Consultoria Técnica Ltda

Pedro Maciel
LEFOSSE ADVOGADOS

Lucilena Madaleno ERNST & YOUNG SERVIÇOS TRIBUTÁRIOS SS

Alceu Maitino Junior Companhia Docas do Estado de São Paulo

José Guilherme do Nascimento Malheiro Souza, Cescon, Barrieu & FLESCH ADVOGADOS

Estêvão Mallet MALLET E ADVOGADOS ASSOCIADOS

Camila Mansur Haddad O. Santos *LAZZARINI MORETTI ADVOGADOS*

Stephanie Manzi Lopes Schiavinato Souza, Cescon, Barrieu & FLESCH ADVOGADOS

Glaucia Mara Coelho Machado, Meyer, Sendacz E Opice Advogados

Johnatan Maranhao PINHEIRO NETO ADVOGADOS

Juliana Marteli LOESER E PORTELA ADVOGADOS

Stefania Martignago De Luca, Derenusson, SCHUTTOFF E AZEVEDO ADVOGADOS

Aldo Martinez Souza, Cescon, Barrieu & Flesch Advogados

Vinicius Martins Souza, Cescon, Barrieu & FLESCH ADVOGADOS Renata Martins de Oliveira Machado, Meyer, Sendacz E Opice Advogados

Roberta R. Matheus LEFOSSE ADVOGADOS

Eduardo Augusto Mattar PINHEIRO GUIMARÃES ADVOGADOS

Gustavo Mattos Vella Pugliese Buosi Guidoni

Marcelo Mattos
VEIRANO ADVOGADOS

Felipe Oliveira Mavignier GASPARINI, DE CRESCI E NOGUEIRA DE LIMA ADVOGADOS

Thiago Medaglia
FELSBERG ADVOGADOS

Davi Medina Vilela Vieira, Rezende, Barbosa e Guerreiro Advogados

Aloysio Meirelles de Miranda ULHÔA CANTO, REZENDE E GUERRA-ADVOGADOS

Camila Mendes Vianna Cardoso KINCAID | MENDES VIANNA ADVOGADOS

Marianne Mendes Webber Souza, Cescon, Barrieu & FLESCH ADVOGADOS

Mônica Missaka Noronha Advogados

Maria Eduarda Moog Rodrigues da Cunha CASTRO, BARROS, SOBRAL, GOMES ADVOGADOS

Renata M. Moreira Lima LAZZARINI MORETTI ADVOGADOS

Gustavo Morel
VEIRANO ADVOGADOS

Vladimir Mucury Cardoso CHEDIAK, LOPES DA COSTA, CRISTOFARO, MENEZES CÔRTES, RENNÓ E ARAGÃO ADVOGADOS

Ian Muniz

Ana Carolina Musa Vieira, Rezende, Barbosa e Guerreiro Advogados

Cássio S. Namur Souza, Cescon, Barrieu & FLESCH ADVOGADOS

Jorge Nemr Leite, Tosto e Barros

Flavio Nicoletti Siqueira STTAS Walter Nimir

Sociedade de Advogados (ZMB) Sergio Niskier

Flavio Nunes

Michael O'Connor
GUERRA E BATISTA ADVOGADOS

ZEIGLER E MENDONCA DE BARROS

Daniel Oliveira SOUZA, CESCON, BARRIEU & FLESCH ADVOGADOS

Evany Oliveira

Lidia Amalia Oliveira Ferranti VM&L SOCIEDADE DE ADVOGADOS

Eduardo Ono Terashima
DEMAREST ADVOGADOS

Gyedre Palma Carneiro de Oliveira SOUZA, CESCON, BARRIEU & FLESCH ADVOGADOS

Luis Filipe Pedro

Rogério Rabelo Peixoto BANCO CENTRAL DO BRASIL

Gabrielle Pelegrini VIEIRA, REZENDE, BARBOSA E GUERREIRO ADVOGADOS

Nivio Perez dos Santos NEW-LINK COM. EXT. LTDA

Leila Pigozzi Alves DE Luca, Derenusson, SCHUTTOFF E AZEVEDO ADVOGADOS

Antonio Claudio Pinto da Fonseca CONSTRUTORA MG LTDA

Nelson Pires Neltek Elétrica

Cássia Pizzotti DEMAREST ADVOGADOS

Raphael Polito
RAYES & FAGUNDES ADVOGADOS

Renato Poltronieri

DEMAREST ADVOGADOS

Durval Araulo Portela Filho

Marcos Prado Souza, Cescon, Barrieu & Flesch Advogados

Antonio Celso Pugliese VELLA PUGLIESE BUOSI GUIDONI

Marcelo Pupo
FELSBERG ADVOGADOS

João Ramos Souza, Cescon, Barrieu & FLESCH ADVOGADOS

Carlos Alberto Ramos de Vasconcelos DEMAREST ADVOGADOS

Ronaldo Rayes Rayes & Fagundes Advogados

Gabriella Reao ULHÔA CANTO, REZENDE E GUERRA-ADVOGADOS

Marília Rennó CHEDIAK, LOPES DA COSTA, CRISTOFARO, MENEZES CÔRTES, RENNÓ E ARAGÃO ADVOGADOS

Bruna Rey VEIRANO ADVOGADOS

Elisa Rezende VEIRANO ADVOGADOS

Eliane Ribeiro Gago Duarte Garcia, Caselli Guimarães e Terra Advogados

Laura Ribeiro Vissotto 1º Cartório de Notas de São José dos Campos

Luis Fernando Riskalla Leite, Tosto e Barros

Beatriz Roditi Lilenbaum Noronha Advogados

Carolina Rodrigues
MACHADO, MEYER, SENDACZ
E OPICE ADVOGADOS

Mariana Rodrigues Souza, Cescon, Barrieu & FLESCH ADVOGADOS

Viviane Rodrigues Souza, Cescon, Barrieu & FLESCH ADVOGADOS Vitor Rogério da Costa VITOR COSTA ADVOGADOS

Suzanna Romero Vieira, Rezende, Barbosa e Guerreiro Advogados

José Luiz Rossi Serasa S.A.

Lia Roston
Rayes & Fagundes Advogados

Luis Augusto Roux Azevedo De Luca, Derenusson, Schuttoff e Azevedo Advogados

Marcelo Saciotto
RAYES & FAGUNDES ADVOGADOS

Leandro Santos Atos Soluções Técnicas

Thiago Santos Barroca Noronha Advogados

Priscilla Saraiva Ulhôa Canto, Rezende e Guerra-Advogados

Carolina Guerra Sarti Costa e Tavares Paes Sociedade de Advogados

Anelise Maria Jircik Sasson AES ELETROPAULO

Julia Schulz Rotenberg DEMAREST ADVOGADOS

Sabine Schuttoff
DE LUCA, DERENUSSON,
SCHUTTOFF E AZEVEDO
ADVOGADOS

Lucas Seabra MACHADO, MEYER, SENDACZ E OPICE ADVOGADOS

Fernando Semerdjian
LOBO & DE RIZZO ADVOGADOS

Erik Sernik

VELLA PUGLIESE BUOSI GUIDONI

Rafael Setoguti Julio Pereira GASPARINI, DE CRESCI E NOGUEIRA DE LIMA ADVOGADOS

Donizetti Antonio Silva DAS Consultoria

Sydney Simonaggio AES ELETROPAULO

Michel Siqueira Batista VIEIRA, REZENDE, BARBOSA E GUERREIRO ADVOGADOS

Isaque Soares Ribeiro Colegio Notarial do Brasil-Conselho Federal

Livia Sousa Borges Leal DEMAREST ADVOGADOS

Beatriz Souza Souza, Cescon, Barrieu & FLESCH ADVOGADOS

Guilherme Spinacé

DEMAREST ADVOGADOS

Walter Stuber Walter Stuber Consultoria Jurídica

Daniel Szyfman MACHADO, MEYER, SENDACZ E OPICE ADVOGADOS

Marcos Tabatschnic

Rodrigo Takano Machado, Meyer, Sendacz E Opice Advogados

Bruno Tanus Job e Meira Souza, Cescon, Barrieu & FLESCH ADVOGADOS Celina Teixeira 18º Oficio de Notas

Rodrigo Teixeira

LOBO & DE RIZZO ADVOGADOS

Maurício Teixeira dos Santos Souza, Cescon, Barrieu & FLESCH ADVOGADOS

Milena Tesser
RAYES & FAGUNDES ADVOGADOS

Carlos Augusto Texeira da

Gisele Trindade VELLA PUGLIESE BUOSI GUIDONI

Oswaldo Cesar Trunci de

MACHADO, MEYER, SENDACZ E OPICE ADVOGADOS

Suslei Tufaniuk AES ELETROPAULO

Bruno Valente PwC BRAZIL

Luiz Fernando Valente De Paiva

PINHEIRO NETO ADVOGADOS

Guilherme Vaz PINHEIRO GUIMARĂES ADVOGADOS

Ronaldo C. Veirano VEIRANO ADVOGADOS

Anna Carolina Venturini
PINHEIRO NETO ADVOGADOS

Ademilson Viana

DEMAREST ADVOGADOS

Marcelo Viegas Mar & Mar Engenharia

Ana Cecilia Viegas Madasi PINHEIRO NETO ADVOGADOS

Eric Visini
FELSBERG ADVOGADOS

Rafael Vitelli Depieri 1º Cartório de Notas de São José dos Campos

José Carlos Wahle Veirano Advogados

Eduardo Guimarães Wanderley VEIRANO ADVOGADOS

Thiago Wscieklica Souza, Cescon, Barrieu & FLESCH ADVOGADOS

Karin Yamauti Hatanaka Souza, Cescon, Barrieu & FLESCH ADVOGADOS

Natalia Yazbek Veirano Advogados

BRUNEI DARUSSALAM

C H WILLIAMS TALHAR & WONG SDN BHD

CCW PARTNERSHIP

ECO BUMI ARKITEK

LEDGERPLUS SERVICES

PENGGERAK, PRIME MINISTER'S OFFICE

Zainon Abang LANDS DEPARTMENT, MINISTRY OF DEVELOPMENT

Rena Azlina Abd Aziz

Nur Shahreena Abdullah

Khairul Bariah Ahmad Royal Customs and Excise Department Erma Ali Rahman REGISTRY OF COMPANIES & BUSINESS NAMES

Najibah Aziz ROYAL CUSTOMS AND EXCISE DEPARTMENT

Khalid Bin HJ Awg Sirat KHA ARKITEK

Mahri Bin Hj Latif

GEMILANG LATIF ASSOCIATES

HJ Abd Ghani Bin HJ Mohamed A.G.A-ABDUL GHANI ARKITEK

Siti Norzainah Binti Azharan Autoriti Monetari Brunei Darussalam

Jonathan Cheok
CHEOK ADVOCATES & SOLICITORS

Hajah Norajimah Haji Aji Department of Labor, Ministry of Home Affairs

Mohammad Faizal Haji Ali
BRUNFI METHANOI COMPANY

Amal Hayati Haji Suhaili TABUNG AMANAH PEKERJA

Khalid Halim ROYAL CUSTOMS AND EXCISE DEPARTMENT

Hj Abdullah Hj Ahmad Abdullah Ahmad Architects

Norizzah Hazirah Husin Department of Labor, Ministry of Home Affairs

H. Jamin BELAIT SHIPPING CO. (B) SDN BHD

Mohammed Roaizan bin Haji Johari *Autoriti Monetari Brunei Darussalam*

Awangku Mohd Fikry Hardinie bin Pengiran Kassim PRIME MINISTER'S OFFICE

Zuleana Kassim LEE CORPORATEHOUSE ASSOCIATES

Farah Kong Autoriti Monetari Brunfi Darussai am

Cynthia Kong Bit Min WKA & Associates

Susan Law
D'Sunlit Son Bhd

Kin Chee Lee Lee Corporatehouse Associates

Simon Leong
KR KAMARULZAMAN &
ASSOCIATES

Muhammad Billy Lim Abdul Aziz

Arkitek Rekajaya Will Meikle Arkitek Ibrahim

Hajah Naimah Ali REGISTRY OF COMPANIES & BUSINESS NAMES

Harold Ng CCW PARTNERSHIP

Ahmad Norhayati SEPAKAT SETIA PERUNDING ENGINEERING CONSULTANT

Awangku Aziz Pengiran Ali Hassan ENERGY AND INDUSTRY DEPARTMENT

Amin Nuddin Mat Saruddin BELAIT SHIPPING CO. (B) SDN BHD

Wong Shu Ah
BMS Engineering &
Partners Son Bhd

Shran Singh
GLAMCO AVIATION SDN

Karthigeyan Srinivasan AUTORITI MONETARI BRUNEI DARUSSALAM

Shazali Sulaiman KPMG

Aidah Suleiman Autoriti Monetari Brunei Darussalam

Wario Tacbad *Arkitek Haza*

Bernard Tan Thiam Swee

Ting Tiu Pheng *Arkitek Ting*

Cecilia Wong TRICOR (B) SDN BHD

Johnny Wong
BMS ENGINEERING &
PARTNERS SDN BHD

Lucy Wong & Associates

Mahmoud Syaheer Yusoff TABUNG AMANAH PEKERJA

Zulina Zainal Abidin ROYAL CUSTOMS AND EXCISE DEPARTMENT

BULGARIA

BULGARIAN NATIONAL BANK

Svetlin Adrianov
PENKOV, MARKOV & PARTNERS

Leni Andonova SCHOENHERR

Stefan Angelov V Consulting Bulgaria

Rusalena Angelova Djingov, Gouginski, Kyutchukov & Velichkov

Ina Bankovska Kinkin & Partners

Ganka Belcheva BELCHEVA & KARADJOVA LLP

Svilena Bogdantchova Orbit

Marina Borisova
KINKIN & PARTNERS

Christopher Christov PENEV LLP

Ralitza Damyanova DELCHEV & PARTNERS Maria Danailova DANAILOVA, TODOROV AND

PARTNERS LAW FIRM Emil Delchev

DELCHEV & PARTNERS

Kostadinka Deleva
GUGUSHEV & PARTNERS

Valeria Dieva

Irina Dilkinska PENEV LLP

George Dimitrov

DIMITROV, PETROV & Co.

Tzvetelina Dimitrova GEORGIEV, TODOROV & CO.

Nataliya Dimova CEZ DISTRIBUTION BULGARIA AD, MEMBER OF CEZ GROUP Ina Dobriyanova CEZ DISTRIBUTION BULGARIA AD, MEMBER OF CEZ GROUP

Vasilena Goranova
PENKOV, MARKOV & PARTNERS

Ralitsa Gougleva DJINGOV, GOUGINSKI, KYUTCHUKOV & VELICHKOV

Kristina Gouneva

Dobrev & Lyutskanov

Katerina Gramatikova Dobrev & Lyutskanov

Hristian Gueorguiev

DINOVA RUSEV & PARTNERS

Stefan Gugushev
GUGUSHEV & PARTNERS

Nadia Hadjov Spasov & Bratanov Lawyers' Partnership

Vassil Hadjov Spasov & Bratanov Lawyers' Partnership

Yassen Hristev

Hristina Hristova DHL EXPRESS BULGARIA

Velyana Hristova PENKOV, MARKOV & PARTNERS

Krasimira Ignatova PwC Bulgaria

Iliya Iliev Primorska Audit Company - Member of Russell Bedford International

Ginka Iskrova PwC Bulgaria

Vesela Kabatliyska DINOVA RUSEV & PARTNERS

Angel Kalaidjiev Kalaidjiev & Georgiev

Vladi Kalinov Sofia Municipality - Town Hall

Niya Kehayova CEZ Distribution Bulgaria AD, MEMBER OF CEZ GROUP

Stoina Kirazova

Hristina Kirilova

KAMBOUROV & PARTNERS

Violeta Kirova Boyanov & Co.

Donko Kolev Address Real Estate JSCo

Ilya Komarevski Tsvetkova Bebov Komarevski

Yavor Kostov Arsov, Nachev, Ganeva

Yordan Kostov LEGALEX LAW OFFICE

Zisis Kotsias

Svetlin Krastanov PwC Bui GARIA

Tsvetan Krumov SCHOENHERR

Stephan Kyutchukov Diingov, Gouginski, Kyutchukov & Velichkov

Nina Lazarova REGISTRY AGENCY OF BULGARIA

Ivan Linev Spasov & Bratanov Lawyers' Partnership Todor Manev

Dobrev & Lyutskanov

Ivan Marinov

DELCHEV & PARTNERS

Dimitrinka Metodieva Gugushev & Partners

Slavi Mikinski LEGALEX LAW OFFICE

Yordanka Mravkova REGISTRY AGENCY OF BULGARIA

Vladimir Natchev Arsov, Nachev, Ganeva Yordan Navdenov

BOYANOV & Co.
Alexander Nikolov

Orbit Elitsa Nikolova-Dimitrova

Orbit Maria Pashalieva

PENKOV, MARKOV & PARTNERS Mariya Pendeva

Georgiev, Todorov & Co. Sergey Penev

PENEV LLP
Ilian Petkov

Vladimir Popov SANORA

Teodora Popova PENEV LLP

Bozkho Poryazov Delchev & Partners

Maria Pramatarova Sofia Municipality - Town Hall

Ina Raikova Spasov & Bratanov Lawyers' Partnership

Konstantin Rizov Gyurov & Rizov Law Office

Milen Rusev
DINOVA RUSEV & PARTNERS

Aneta Sarafova DANAILOVA, TODOROV AND PARTNERS LAW FIRM

Kalina Savova PENKOV, MARKOV & PARTNERS

Boiko Sekiranov Sofia Municipality - Town Hall

Gergana Shinikova KINKIN & PARTNERS
Vanya Shubelieva

DANAILOVA, TODOROV AND PARTNERS LAW FIRM

Georgi Slanchev

DOKOVSKA, ATANASOV &
PARTNERS LAW FIRM

Dimitar Slavchev
PENKOV, MARKOV & PARTNERS

Julian Spassov McGregor & Partners

MCGREGOR & PARTNER
Krum Stanchev
ELIA PLC.

Teodor Stefanov RUTEX

Nina Stoeva LEGALEX LAW OFFICE

Tsvetelina Stoilova-Valkanova

KINKIN & PARTNERS
Roman Stoyanov
PENKOV, MARKOV & PARTNERS

Vessela Tcherneva-Yankova V Consulting Bulgaria Yordan Terziev Arsov, Nachev, Ganeva

Alexandrina Terziyska Gugushev & Partners

Kaloyan Todorov Danailova, Todorov and Partners Law Firm

Svilen Todorov Todorov & Doykova Law Firm

Lyubomira Todorova KINKIN & PARTNERS

Georgi Tsonchev SCHOENHERR

Irina Tsvetkova PwC Bulgaria

Georgi Tzvetkov Djingov, Gouginski, Kyutchukov & Velichkov

Miroslav Varnaliev
UNIMASTERS LOGISTICS PLC.

Siyana Veleva
KINKIN & PARTNERS

Mariana Velichkova
TSVETKOVA BEBOV KOMAREVSKI

Nedyalka Vylcheva DELCHEV & PARTNERS

Monika Yaneva KALAIDJIEV & GEORGIEV

Iliyana Zhoteva REGISTRY AGENCY OF BULGARIA

BURKINA FASO

RCFAO

CABINET KAM ET SOME

GIFA SARI

JOHN W. FFOOKS & CO., MEMBER OF BOWMAN GILFILLAN AFRICA GROUP

Pierre Abadie Cabinet Pierre Abadie

Fortune Bicaba ETUDE DE MAÎTRE FORTUNE BICABA

Dieudonne Bonkoungou SCPA THEMIS-B

Roland Patrick Bouda SCPA Consilium

Ilboudo Clovice MAISON DE L'ENTREPRISE

Bobson Coulibaly CABINET D'AVOCATS BARTHÉLEMY KERE

Denis Dawende OFFICE NOTARIAL ME JEAN CELESTIN ZOURE

Sylvie Dembelé SCPA Consilium

Paul Gnaleko PwC Côte d'Ivoire

Pascal Hema SONABEL

Brice Marie Valentin Ilboudo MAISON DE L'ENTREPRISE DU BURKINA FASO

Willermine Laurence Edwige Kabore

CABINET PIERRE ABADIE
Olé Alain Kam

DEMBS ASSOCIATES SARL

Sansan Césaire Kambou CABINET D'ARCHITECTURE AGORA BURKINA

Alain Gilbert Koala
ORDRE DES ARCHITECTES
DU BURKINA

Vincent Armand Kobiané

ARDI – ARCHITECTES CONSEILS

Moumouny Kopiho
CABINET D'AVOCATS
MOUMOUNY KOPIHO

Armand Kpoda SCPA THEMIS-B

Colette Lefebvre INSPECTION DU TRAVAIL

Abraham Liadan
PwC Côte d'Ivoire

Adeline Messou Couassi-Blé PwC Côte d'Ivoire

Ali Neya CABINET D'AVOCATS ALI NEYA

Sayouba Neya CABINET D'AVOCATS ALI NEYA

Karim Ouedraogo MINISTERE DES FINANCES ET DU BUDGET

Madina Ouedraogo Bureau d'Assistance à la Construction (BAC) SARL

Oumarou Ouedraogo CABINET OUEDRAOGO

Ousmane Honore Ouedraogo Maison de L'Entreprise du Burkina Faso

Roger Omer Ouédraogo Association Professionnelle des Transitaires & Commissionnaires EN DOUANE AGRÉES

Assana Pare CABINET D'AVOCATS MOUMOUNY KOPIHO

Jean Georges Sanogoh Movis Burkina Faso SA

Hermann Lambert Sanon GROUPE HAGE

Emile Sawadogo SONABEL

Moussa Ousmane Sawadogo Direction Générale des Impôts

Dominique Taty

Alassane Tiemtore Autorité de Régulation du Sous-secteur de L'Electricité (ARSE)

Fousséni Traoré PwC Côte d'Ivoire

Yacouba Traoré Commune de Ouagadougou

Bouba Yaguibou SCPA YAGUIBOU & ASSOCIÉS

Raïssa Yo Cabinet d'Avocats Ali Neya

Albert Zoma
CABINET D'AVOCATS ALI NEYA

BURUNDI

AGENCE DE PROMOTION DES INVESTISSEMENTS

BANQUE DE LA RÉPUBLIQUE DU BURUNDI

MINISTÈRE DES FINANCES

OBR PSD

> Gahama Alain FINABANK SA

Jean Marie Barambona Université du Burundi

Cyprien Bigirimana Ministère de la Justice Remy Bigirimana GUICHET UNIQUE DE BURUNDI

Joseph Gitonyotsi

Emmanuel Hakizimana CABINET D'AVOCATS-CONSEILS

Ange-Dorine Irakoze
RUBEYA & Co ADVOCATES

Arnold Issa FREIGHT IN TIME RWANDA

Jean-Marie Karitunze BUJUMBURA ASSOCIATED AND PROFESSIONAL ADVOCATES (BAPA)

Gloria Kubwimana
Kıyuku & Co. Advocates

Augustin Mabushi A & JN Mabushi Cabinet d'Avocats

René-Claude Madebari LEGAL SOLUTION CHAMBERS

Rodrigue Majambere BNM & Co. Advocates

Stanislas Makoroka Université du Burundi

Anatole Nahayo *Université du Burundi*Horace Ncutiyumuheto

NCUTI LAW FIRM & CONSULTANCY Charles Nihangaza

CONSULTANT CHARLES NIHANGAZA Mireille Niyongabo RUBEYA & Co. ADVOCATES

Prosper Niyoyankana CABINET D'AVOCAT PROSPER NIYOYANKANA

Janvier Nsengiyumva

REGIDESO

Jocelyne Ntibangana

CABINET DE MAÎTRE NTIBANGANA

Happy Ntwari LEGAL SOLUTION CHAMBERS

Gilbert L.P. Nyatanyi
ENSAFRICA BURUNDI LIMITED

Déogratias Nzemba Avocat à la Cour

Willy Rubeya RUBEYA & Co. ADVOCATES

Fabien Segatwa
ETUDE ME SEGATWA
Jérôme Vejuru
TRANSPORT AND TRADING
COMPANY, AGENT OF DSV
GLOBAL TRANSPORT AND LOGISTICS

CABO VERDE

SAMP - SOCIEDADES DE ADVOGADOS

Tiago Albuquerque Dias

José Manuel Andrade Núcleo Operacional da Sociedade de Informação

Luís Filipe Bernardo

Constantino Cabral MTCV CABO VERDE

Nádia Cardoso BTOC - CABO VERDE

Associados Lda

Vasco Carvalho Oliveira Ramos ENGIC ENGENHEIROS

João Manuel Chantre Câmara de Comércio Portugal Caro Verde Eurico Correia Monteiro

Advogados & Jurisconsultos

Geraldo da Cruz Almeida Advogados e Consultores Associados

Dúnia Delgado PwC Portugal

Jorge Lima Delgado Lopes Núcleo Operacional da Sociedade de Informação

Vanda Evoara

Advogados & Jurisconsultos

Sofia Fonseca

Advogados & Jurisconsultos Tomás Garcia Vasconcelos

António Gonçalves

CV LEXIS ADVOGADOS

Teresa Livramento Monteiro DULCE LOPES, SOLANGE LISBOA RAMOS, TERESA LIVRAMENTO MONTEIRO-SOCIEDADE DE ADVOGADOS

Ana Cristina Lopes Semedo BANCO DE CABO VERDE

Julio Martins Junior RAPOSO BERNARDO & ASSOCIADOS

Fernando Aguiar Monteiro Advogados Associados

João Pereira FPS

Eurico Pinto Monteiro Advogados & Jurisconsultos

José Manuel Pinto Monteiro ADVOGADOS & JURISCONSULTOS

Angela Rodrigues
TIBA GROUP

José Rui de Sena Agência de Despacho Aduaneiro Ferreira e Sena Lda

Leida Santos Advogados & Jurisconsultos

Tito Lívio Santos Oliveira

Ramos ENGIC ENGENHEIROS ASSOCIADOS LDA

Arnaldo Silva

ARNALDO SILVA & ASSOCIADOS

Armindo Sousa

José Spinola FPS

Salvador Varela Advocacia Consultoria Jurídica

Liza Helena Vaz PwC Portugal Leendert Verschoor PwC Portugal

CAMBODIA

Credit Bureau (Cambodia) Co. Ltd.

Trois S (Cambodge) Logistics Solution

Borany Bon Arbitration Council Foundation

Lam Bui MAERSK LINE CAMBODIA

Seng Bun Huy MAR Associates Buth Bunsayha

ACLEDA BANK PLC.
Sreypeou Chaing

CSP & Associates Law Firm

Huot Channa Koki Engineering Co., Ltd.

Chanthearith Chea

Phanin Cheam Municipality of Phnom Penh Bureau of Urban Affairs

Rithy Chey BNG LEGAL

Heng Chhay R&T Sok & HENG LAW OFFICE

Chea Chhaynora HBS Law

Ouk Chittra ELECTRICITÉ DU CAMBODGE (EDC)

Om Dararith
MINISTRY OF COMMERCE

Kun Dirang
MINISTRY OF COMMERCE

Pha Eng Veng GENERAL DEPARTMENT OF CUSTOMS AND EXCISE OF CAMBODIA

Bradley J. Gordon EDENBRIDGE ASIA

Viren Hak DFDL MEKONG (CAMBODIA) Co., LTD.

Darwin Hem BNG LEGAL Sreysros Heng PwC CAMBODIA

Charles Ngoc-Khoi Hoang HBS Law

Sotheary Hout
R&T SOK & HENG LAW OFFICE

Seng Vuoch Hun

Asia Cambodia Law Group
Sujeet Karkala

BNG LEGAL Sophorne Kheang DFDL MEKONG (CAMBODIA) CO., LTD.

Taingpor Kheng

ARBITRATION COUNCIL FOUNDATION

Robert M. King

Sieng Komira Secured Transactions FILING OFFICE

Alex Larkin DFDL MEKONG (CAMBODIA) CO., LTD.

Vicheka Lay ASIA CENTURY LAW OFFICE

Sok Leaksmy GENERAL DEPARTMENT OF CUSTOMS AND EXCISE OF CAMBODIA

Kang Leap HML Law FIRM & CONSULTANTS

Chanmakara Ly DFDL MEKONG (CAMBODIA) CO., LTD.

Tayseng Ly HBS Law

Nimmith Men
ARBITRATION COUNCIL FOUNDATION

Tom Mizukoshi Forval Cambodia

Eng Monyrith
HML Law Firm & Consultants

Koy Neam
KN LEGAL CONSULTING

Sovannith Nget P&A Asıa Law Firm

Vandeth Nguon PwC CAMBODIA Daniel Noonan

Clint O'Connell DFDL MEKONG (CAMBODIA) Co., LTD.

Heng Pagnawat P&A Asia Law Firm

Navy Pat
ARBITRATION COUNCIL FOUNDATION

BNG LEGAL Keo Penta

Piseth Path

GENERAL DEPARTMENT OF TAXATION

Ham Phea
THE GLORY LEGAL
Ham Pheamarina
THE GLORY LEGAL
Porchhay Phoung

SCIARONI & ASSOCIATES

Blake Theo Porter
R&T Sok & Heng Law Office

Robert Porter VDB Loi

Allen Prak P&A Asia Law Firm

Vann Puthipol

GENERAL DEPARTMENT
OF TAXATION

Borapyn Py DFDL MEKONG (CAMBODIA) Co., LTD.

Sok Rattana General Department of Customs and Excise of Cambodia

Paul Redfern RED FURNESSE CO. LTD.

Chris Robinson DFDL MEKONG (CAMBODIA) Co., LTD.

Kunthy Roy KN LEGAL CONSULTING

Somarith Sam ELECTRICITÉ DU CAMBODGE (EDC)

Mar Samborana MAR Associates

Sokla San

Kiri San *R&T Sok & Heng Law Office*

P&A ASIA LAW FIRM Vathana Sar DFDL MEKONG

(CAMBODIA) Co., LTD. Kem Saroeung

SECURED TRANSACTIONS
FILING OFFICE

Piseth Sea PAT PROFESSIONAL LIMITED

Neak Seakirin NEAK LAW OFFICE

Prum Sear Komnit Design Dave L. Seibert

EDENBRIDGE ASIA
Leung Seng
KCP CAMBODIA LTD.

Leung Seng
PYT & Associates

Vannak Seng Municipality of Phnom Penh Burfau of Urban Affairs

Patrick Smith
SCIARONI & ASSOCIATES

San Socheata
HBS LAW FIRM & CONSULTANTS

SOK XING & HWANG
Phany Sok

HBS LAW
Sin Sokanha
Bun & Associates

Sum Sokhamphou
Sim Sokheng
Ministry of Commerce

Pheang Sokvirak

PWC CAMBODIA
Suon Sopha
MINISTRY OF LAND
MANAGEMENT, URBAN
PLANNING AND CONSTRUCTION

H.E. Sok Sopheak
MINISTRY OF COMMERCE

Leng Sopheap GENERAL DEPARTMENT OF CUSTOMS AND EXCISE OF CAMBODIA

Tiv Sophonnora R&T Sok & Heng Law Office

Samnangvathana Sor DFDL MEKONG (CAMBODIA) Co., LTD.

Bou Sothearith GENERAL DEPARTMENT OF CUSTOMS AND EXCISE OF CAMBODIA

Tep Sotheavy
THE FLAG ATTORNEYS &
COUNSELORS AT LAW

Nika Sour

Vannaroth Sovann BNG LEGAL Phin Sovath

Bun & Associates
Sochivy Suona

PAT PROFESSIONAL LIMITED

Chesda Teng

ARBITRATION COUNCIL FOUNDATION

Mom Thana
MINISTRY OF COMMERCE

Heng Thy
PWC CAMBODIA
Thavsothaly Tok
BNG LEGAL

Hem Tola

HR INC. (CAMBODIA) Co., LTD.
Reangsey Darith Touch

Vichan Nadeth Uy R&T SOK & HENG LAW OFFICE

Bun Youdy
Bun & Associates
Potim Yun
VDB Loi

ERNST & YOUNG

CAMEROON

ETUDE ME ETOKE
Stanley Abane
THE ABENG LAW FIRM
Armelle Silvana Abel

MOJUFISC Monde Juridique et Fiscal Roland Abeng THE ABENG LAW FIRM

Tocke Adrien
DGI CAMEROON (DIRECTION
GÉNÉRALE DES IMPOTS
DU CAMEROUN)

Oscar Alebga The Abeng Law Firm

Rosine Pauline Amboa MOJUFISC MONDE JURIDIQUE ET FISCAL

Abel Piskopanis Armelle Silvana MOJUFISC MONDE JURIDIQUE ET FISCAL

Queenta Asibong
THE ABENG LAW FIRM

Cyrano Atoka CABINET FRANCINE NYOBE

Lolita Bakala Mpessa SCPA NGALLE-MIANO Thomas Didier Remy

Batoumbouck CADIRE

Jean-Marie Bendégué IG/MINDCAF

Pierre Bertin Simbafo BICEC

Lilie Betsama Eloundou CABINET FRANCINE NYOBE

Xavier Martial Biwoli Ayissi CABINET FRANCINE NYOBE Nah Christabel Achu

BARMI-NJOH CHAMBERS
Paul Marie Djamen
MOBILE TELEPHONE NETWORKS

CAMEROON (MTN)

Aurélien Djengue Kotte

CABINET EKOBO

Joseph Djeuga
SOTRAFIC

Etienne Donfack

GIEA

Laurent Dongmo

ING & PARTNERS

Narcisse Ekome Essake

Simon Ekotto Ndemba VILLE DE DOUALA COMMUNAUTÉ URBAINE DE DOUALA

Ebot Elias Arrey
ARC CONSULTANTS LTD.

Philippe Claude Elimbi Elokan Marie Marceline Enganalim ETUDE ME ENGANALIM MARCELINE

Etchu Epey Begona LEGAL POWER LAW FIRM

Joseph Evagle Dime Conseil National du Crédit

THE ABENG LAW FIRM
Hyacinthe Clément Fansi

SCP NGASSAM NJIKE & ASSOCIES
Berlise Fimeni Djieya

ATANGA LAW OFFICE

Isabelle Fomukong

CABINET D'AVOCATS FOMUKONG

Georges Fopa

Elvis Eyong

Carine Danielle Fossey MOJUFISC MONDE JURIDIQUE ET FISCAL Philippe Fouda Fouda BEAC CAMEROON

Bertrand Gieangnitchoke GIFA

Nicaise Ibohn The Abeng Law Firm

Samuel lyug lyug GROUPEMENT DES ENTREPRISES DE FRÊT ET MESSAGERIE DU CAMEROUN (GEFMCAM)

Paul T. Jing JING & PARTNERS

Thérese Joumessi ATANGA LAW OFFICE

Christian Kamdoum PwC CAMEROUN

Denis Kengni Transimex SA

Jean-Aime Kounga THE ABENG LAW FIRM

Merlin Arsene Kouogang SociÉTÉ QUIFEUROU

Serge Madola

Tchande Magloire PwC CAMEROUN

Augustin Yves Mbock Keked CADIRE

Charles Melchior Moudouthe Union de Consignataires et Armateurs du Cameroun

Danielle Moukouri

D. MOUKOURI & PARTNERS

Arielle Christiane Marthe Mpeck

ATANGA LAW OFFICE

Joan Landry Wilfried Mpeck ATANGA LAW OFFICE

Marie Agathe Ndeme CADIRE

Bernard Ngaibe THE ABENG LAW FIRM

Ntah Charlote Ngara ATANGA LAW OFFICE

Virgile Ngassam Njiké SCP Ngassam Njike & Associes

Dieu le Fit Nguiyan Université de Douala

Urbain Nini Teunda CAMEROON CUSTOMS

Moliki Nitua Tabot LEGAL POWER LAW FIRM

Francine Nyobe CABINET FRANCINE NYOBE

Jacob Oben
Jing & Partners

Ilias Poskipanis MOJUFISC Monde Juridique et Fiscal

Paul-Gérard Pougoue

Olivier Priso VILLE DE DOUALA COMMUNAUTÉ URBAINE DE DOUALA

Bolleri Pym
UNIVERSITÉ DE DOUALA
Claude Simo
CL AUDIT ET CONSEI

Linda Tatabod Amuteng

Hélène Florette Tchidjip Kapnang ATANGA LAW OFFICE Emmanuel Tchiffo

Emmanuel Tchiffo

ATANGA LAW OFFICE

Pierre Morgant Tchuikwa CADIRF

Nadine Tinen Tchadgoum PRICEWATERHOUSECOOPERS TAX & LEGAL SARL

Chrétien Toudjui

AFRIQUE AUDIT CONSEIL

BAKER TILLY

Tamfu Ngarka Tristel Richard TAMFU & Co. LAW FIRM

Bergerele Reine Tsafack Dongmo MOJUFISC MONDE JURIDIQUE ET FISCAL

Tanwie Walson Emmanuel UNICS PLC

Aghen Yannick Encho LEGAL POWER LAW FIRM

Philippe Zouna PwC CAMEROUN

CANADA

DINEEN CONSTRUCTION CORPORATION

TRANSUNION CANADA

Jon A. Levin FASKEN MARTINEAU DUMOULIN LLP

Bekhzod Abdurazzakov Borden Ladner Gervais LLP

David Bish Torys LLP

Paul Boshyk
MCMILLAN LLP
Richard Cantin

NERO BOUTIQUE LAW FIRM

John Craig Fasken Martineau DuMoulin LLP

Rod Davidge
OSLER, HOSKIN & HARCOURT LLP

Audrey Diamant PwC CANADA

Abe Dube

AMERINDE LAW GROUP

Esmat El-Bacha

PwC Canada Michael Elder Blake, Cassels & Graydon,

MEMBER OF LEX MUNDI

Isabelle Foley
Corporations Canada

Paul Gasparatto
Ontario Energy Board

Attila Gaspardy
PwC CANADA

Rachel April Giguère McMillan LLP

Christopher Gillespsie GILLESPIE-MUNRO INC.

Yoine Goldstein McMillan LLP

Talia Gordner
BLANEY MCMURTRY, LLP

Mary Grozdanis Fogler Rubinoff

Andrew Kent McMillan LLP

Jordan Knowles BLAKE, CASSELS & GRAYDON, MEMBER OF LEX MUNDI

Joshua Kochath

Comage Container Lines

Adam Kurnik PwC Canada

Catherine MacInnis

Alfred Page Borden Ladner Gervais LLP

Meaghan Parry BLAKE, CASSELS & GRAYDON, MEMBER OF LEX MUNDI

Yonatan Petel

Martin Pinard

CORPORATIONS CANADA

Zac Resnick
BLAKE, CASSELS & GRAYDON,
MEMBER OF LEX MUNDI

Gautam Rishi PwC CANADA

Jim Robson BLAKE, CASSELS & GRAYDON, MEMBER OF LEX MUNDI

Gaynor Roger Shibley Righton LLP

Harris M. Rosen FOGLER RUBINOFF

John Tobin Torys LLP

Shane Todd
FASKEN MARTINEAU
DUMOULIN LLP

Sharon Vogel Borden Ladner Gervais LLP

George Waggot McMillan LLP

CENTRAL AFRICAN REPUBLIC

GUICHET UNIQUE DE FORMALITÉS DES ENTREPRISES (GUFE)

Nirilala Antsa Andriantsoa John W. FFOOKS & CO., MEMBER OF BOWMAN GILFILLAN AFRICA GROUP

Jean Christophe Bakossa L'Ordre Centrafricain DES Architectes

Jean-Noël Bangue Cour de Cassation de Bangui

Blaise Banguitoumba ENERCA (ENERGIE CENTRAFRICAINE)

Thierry Chaou Sofia Credit

Maurice Dibert- Dollet Ministère de la Justice

Emile Doraz-Serefessenet Cabinet Notaire Doraz-Serefessenet

Jacques Eboule SDV Logistics

Philippe Fouda Fouda BEAC CAMEROON

Cyr Gregbanda BAMELEC

Marious Guibaut Metongo BOLLORÉ AFRICA LOGISTICS EN RÉPUBLIQUE CENTRAFRICAINE

Laurent Hankoff ENERCA (ENERGIE CENTRAFRICAINE)

Théodore Lawson AUDIT & REVISION COMPTABLE CABINET LAWSON & ASSOCIES

Jean Paul Maradas Nado *Ministère de L'Urbanisme* Serge Médard Missamou CLUB OHADA RÉPUBLIQUE CENTRAFRICAINE

Richard Moulet SUTTER & PEARCE (RCA) LTD.

Jacob Ngaya Ministère des Finances -Direction Générale des Impôts et des Domaines

Rigo-Beyah Parse CABINET PARSE

Ghislain Samba Mokamanede BAMELEC

Bruno Sambia Agence Centrafricaine pour LA FORMATION PROFESSIONNELLE ET L'EMPLOI (A.C.F.P.E.)

Bandiba Max Symphorien CLUB OHADA RÉPUBLIQUE CENTRAFRICAINE

CHAD

3ACE COMMERCE ENERGIE ET ETUDE

Ordre National des Architectes du Tchad

Dana Abdelkader Waya CABINET NOTARIAL BONGORO

Abdelkerim Ahmat Bolloré Logistics et Transport

Nirilala Antsa Andriantsoa JOHN W. FFOOKS & CO., MEMBER OF BOWMAN GILFILLAN AFRICA GROUP

Théophile B. Bongoro CABINET NOTARIAL BONGORO

Oscar d'Estaing Deffosso Thomas Dingamgoto CABINET THOMAS DINGAMGOTO

Philippe Fouda Fouda BEAC CAMEROON

Francis Kadjilembaye
CABINET THOMAS DINGAMGOTO

Prosper Kemayou TRANSIMEX TCHAD SA

Mahamat Kikigne Abakar Adam Nassour

STMT (GROUPE SNER)
Hayatte N'Djiaye
PROFESSION LIBÉRALE

Guy Emmanuel Ngankam PRICEWATERHOUSECOOPERS TAX & LEGAL SARL

Abba Oumar Ngarbyo
CABINET NOTARIAL BONGORO

Issa Ngarmbassa Etude Me Issa Ngar mbassa

Joseph Pagop Noupoué ERNST & YOUNG JURIDIQUE ET FISCAL TCHAD

Jean Bernard Padare CABINET PADARE

Tchouafiene Pandare CABINET NOTARIAL BONGORO

Anselme Patipéwé Njiakin ERNST & YOUNG JURIDIQUE ET FISCAL TCHAD

Claudia Randrianavory JOHN W. FFOOKS & CO., MEMBER OF BOWMAN GILFILLAN AFRICA GROUP

Nastasja Schnorfeil-Pauthe Nadine Tinen Tchadgoum PRICEWATERHOUSECOOPERS TAX & LEGAL SARL Massiel Toudjoum Melyoel

Masrangue Trahogra
CABINET D'AVOCATS ASSOCIÉS

Sobdibé Zoua

CABINET SOBDIBÉ ZOUA

CHILE

BOLETÍN DE INFORMACIONES

Leticia Acosta Aguirre REDLINES GROUP

Paula Aguilera URENDA, RENCORET, ORREGO Y DÖRR

Sergio Andreu Colegio de Arquitectos de Chile

Jonathan Arendt

ALBAGU ZALIASNIK ABOGADOS

Jorge Arredondo

ALBAGLI ZALIASNIK ABOGADOS

Luis Avello

Angeles Barría PHILIPPI, PRIETOCARRIZOSA FERRERO DU & URÍA

María José Bernal PHILIPPI, PRIETOCARRIZOSA FERRERO DU & URÍA

Mario Bezanilla
ALCAÍNO ABOGADOS

Rodrigo Cabrera Ortiz

Raimundo Camus Varas YRARRÁZAVAL, RUIZ-TAGLE, GOLDENBERG, LAGOS & SILVA

Miguel Capo Valdes BESALCO SA

Héctor Carrasco Superintendencia de Bancos y Instituciones Financieras Chile

Javier Carrasco Nuñez Muñoz Verdugo & Cía Ltda Abogados

Isaac Cea ICEA Proyectos e Instalaciones Electricas

Andrés Chirgwin CHIRGWIN LARRETA PEÑAFIEL

Nury Clavería BESALCO SA

Manuel Concha Oyaneder
Colegio de Arquitectos de Chile

María Alejandra Corvalán Yrarrázaval, Ruiz-Tagle, Goldenberg, Lagos & Silva

Gracia Curtze URENDA, RENCORET, ORREGO Y DÖRR

Andrés Dighero
ALESSANDRI ABOGADOS

PWC CHILE

Gonzalo Errázuriz

URENDA, RENCORET,

ORREGO Y DÖRR

Gloria Drogett

Maira Esteban URENDA, RENCORET, ORREGO Y DÖRR

Peter Faille URENDA, RENCORET, ORREGO Y DÖRR

Raquel Frattini CHIRGWIN LARRETA PEÑAFIEL Cristobal Giogoux
NUÑEZ MUÑOZ VERDUGO &
CÍA LTDA ABOGADOS

Felipe González Urenda, Rencoret, Orrego y Dörr

Maureen Grob GUERRERO, OLIVOS, NOVOA & ERRÁZURIZ ABOGADOS

Sofía Haupt ALESSANDRI ABOGADOS

Cristian Hermansen Rebolledo ACTIC CONSULTORES

Jorge Hirmas ALBAGLI ZALIASNIK ABOGADOS

Daniela Hirsch
ALBAGLI ZALIASNIK ABOGADOS

Javier Hurtado Cámara Chilena de La Construcción

Fernando Jamarne ALESSANDRI ABOGADOS

Rodrigo Jeria Selaive CARIOLA DIEZ PEREZ-COTAPOS & CIA

José Ignacio Jiménez Guerrero, Olivos, Novoa & Errázuriz Abogados

Ignacio Larraín PHILIPPI, PRIETOCARRIZOSA FERRERO DU & URÍA

Juan Ignacio León Lira REYMOND & FLEISCHMANN ABOGADOS

Jose Luis Letelier Cariola Diez Perez-Cotapos & Cia

Nicole Lüer Urenda, Rencoret, Orrego y Dörr

Nicolás Maillard

Maillard & Celis Abogados

Juan Pablo Matus Cariola Diez Perez-Cotapos & Cia

Sebastian Melero PHILIPPI, PRIETOCARRIZOSA FERRERO DU & URÍA

Nicolás Miranda Larraguibel ALESSANDRI ABOGADOS

Rodrigo Muñoz Nuñez Muñoz Verdugo & Cía Ltda Abogados

Fenanda Nash Nuñez Muñoz Verdugo & Cía Ltda Abogados

Juan Pablo Navarrete Carey y Cía Ltda

Sebastián Nieme URENDA, RENCORET, ORREGO Y DÖRR

Nicolás Ocampo Carey y Cía Ltda

Alberto Oltra DHL GLOBAL FORWARDING

Sergio Orrego URENDA, RENCORET, ORREGO Y DÖRR

Gerardo Ovalle Mahns Yrarrázaval, Ruiz-Tagle, Goldenberg, Lagos & Silva

Pablo Oyarce Nuñez Muñoz Verdugo & CÍA LTDA ABOGADOS

Orlando Palominos Morales, Besa & Cía. LTDA Luis Parada Hoyl

BAHAMONDEZ, ALVAREZ & ZEGERS

Daniela Peña Fergadiott BARROS & ERRÁZURIZ

Andrés Pennycook Castro SUPERINTENDENCIA DE INSOLVENCIA Y REEMPRENDIMIENTO

Alberto Pulido A.
PHILIPPI, PRIETOCARRIZOSA
FERRERO DU & URÍA

Nina Radovic Fanta BESALCO SA

Gianfranco Raglianti CAREY Y CÍA LTDA Felipe Rencoret

URENDA, RENCORET, ORREGO Y DÖRR Gonzalo Rencoret

URENDA, RENCORET, ORREGO Y DÖRR

Alfonso Reymond Larrain REYMOND & FLEISCHMANN ABOGADOS

Ricardo Riesco Philippi, Prietocarrizosa Ferrero DU & Uría

Constanza Rodriguez Philippi, Prietocarrizosa Ferrero DU & Uría

Nelson Contador Rosales NELSON CONTADOR Y CIA. ABOGADOS

Alvaro Rosenblut Albagli Zaliasnik Abogados

Bernardita Saez ALESSANDRI ABOGADOS Hugo Salinas

PWC CHILE

Jaime Salinas

PHILIPPI, PRIETOCARRIZOSA

FERRERO DU & URÍA
Andrés Sanfuentes
PHILIPPI, PRIETOCARRIZOSA

FERRERO DU & URÍA

Martín Santa María O.
GUERRERO, OLIVOS, NOVOA &
FRRÁZURIZ AROGADOS

Bernardita Schmidt *URENDA, RENCORET, ORREGO Y DÖRR*

Francisco Selamé

Marcela Silva PHILIPPI, PRIETOCARRIZOSA FERRERO DU & URÍA

Luis Fernando Silva Ibañez Yrarrázaval, Ruiz-Tagle, Goldenberg, Lagos & Silva

Alan Smith Smith y Cia

Consuelo Tarud Urenda, Rencoret, Orrego y Dörr

Victor Tavera CHILECTRA

Jorge Timmermann Bahamondez, Alvarez & Zegers

Ricardo Tisi L.

CARIOLA DIEZ PEREZCOTAPOS & CIA

Carlos Torres

REDLINES GROUP

Javier Ugarte Undurraga YRARRÁZAVAL, RUIZ-TAGLE, GOLDENBERG, LAGOS & SILVA Víctor Hugo Valenzuela Millán

Felipe Valle Cariola Diez Perez-Cotapos & Cia

Nicolás Velasco Jenschke SUPERINTENDENCIA DE INSOLVENCIA Y REEMPRENDIMIENTO

Santiago Verdugo URENDA, RENCORET, ORREGO Y DÖRR

Liliana Vergara Colegio de Arquitectos de Chile

Javiera Vicuña URENDA, RENCORET, ORREGO Y DÖRR

Gonzalo Villazon Nuñez Muñoz Verdugo & Cía Ltda Abogados

Kenneth Werner Agencia de Aduana Jorge Vio y Cía Ltda

Sergio Yávar GUERRERO, OLIVOS, NOVOA & ERRÁZURIZ ABOGADOS

Arturo Yrarrázaval Covarrubias Yrarrázaval, Ruiz-Tagle, Goldenberg, Lagos & Silva

Jean Paul Zalaquett CHILECTRA

Matías Zegers
BAHAMONDEZ, ALVAREZ & ZEGERS

Barbara Zlatar Ayuso Cariola Diez Perez-Cotapos & Cia

CHINA

King & Wood Mallesons Lawyers

Jacob Blacklock *Leнмan, Lee & Xu*

Russell Brown LehmanBrown

Elliott Youchun Chen JunZeJun Law Offices

Jie Chen Jun He Law Office, MEMBER OF LEX MUNDI

Mingqing Chen Jun He Law Office, MEMBER OF LEX MUNDI

Samuel Chen BYC

Tao Chen Jun He Law Office, MEMBER OF LEX MUNDI

Xinping Chen ZHONG LUN LAW FIRM

Michael Diaz Jr. *DIAZ, REUS* & *TARG, LLP*

Zhitong Ding Credit Reference Center of PEOPLE'S BANK OF CHINA

Tina Dong LEHMAN, LEE & XU

Lijing Du Jun He Law Office, MEMBER OF LEX MUNDI

Helen Feng ANGELA WANG & Co. Christopher Fung

LEHMAN, LEE & XU

AEROSPACE CONSTRUCTION
COMPANY OF CHINA

Grace Geng ZHONG LUN LAW FIRM

Zichen Guo Kunlun Law Firm

Huizhong Hu
Beijing Huanzhong & Partners

Sherry Hu
HOGAN LOVELLS
Ziyan Huang
JUN HE LAW OFFICE,
MEMBER OF LEX MUNDI

Wilson Huo ZHONG LUN LAW FIRM

Shan Jin KING & WOOD MALLESONS LAWYERS

Yiru lin

PUDONG GARMENTS IMPORT &
EXPORT CO. LTD. OIE

Jiang Junlu
KING & WOOD MALLESONS

Edward E. Lehman LEHMAN, LEE & XU

Jack Kai Lei Kuntun Law Firm

lan Lewis MAYER BROWN JSM

Audry Li Zhong Lun Law Firm

Qing Li Jun He Law Office, MEMBER OF LEX MUNDI

Ellen Liu Mayer Brown JSM

Grace Liu
RUSSELL BEDFORD HUA-ANDER
CPAS - MEMBER OF RUSSELL
BEDFORD INTERNATIONAL

Jingjing Liu
BEIJING HUANZHONG & PARTNERS

Ning Liu Jun He Law Office, MEMBER OF LEX MUNDI

Sherry Liu
NORONHA ADVOGADOS
Tony Liu

KUNLUN LAW FIRM
Yanyan Liu
KUNLUN LAW FIRM

Kuan Lu CHANCE & BRIDGE PARTNERS

Xiaomin Luo PENGYUAN CREDIT SERVICES CO. LTD.

Hongli Ma Jun He Law Office, MEMBER OF LEX MUNDI

Jonathan Mok

ANGELA WANG & Co.

Matthew Mui

Matthew Murphy MMLC GROUP

Winnie Nie Hogan Lovells

PWC CHINA

Lei Niu *Zhong Lun Law Firm* Peng Pan

KING & WOOD MALLESONS
Giovanni Pisacane
GWA GREATWAY ADVISORY

Lori Qi *BYC* Long Rao Jun He Law Office, MEMBER OF LEX MUNDI

Chen Rumeng FUJIAN SOUTH PHARMACEUTICAL CO. LTD.

Tina Shi Mayer Brown JSM

Peng Tan
FANGDA PARTNERS
John Thompson
JONES LANG LASALLE

MAYER BROWN JSM

Angela Wang

ANGELA WANG & Co.

Terence Tung

Ariel Wang
CHANCE & BRIDGE PARTNERS

Eileen Wang MAYER BROWN JSM

Guoqi Wang Russell Bedford Hua-Ander CPAs - Member of Russell Bedford International

Jinghua Wang Jun He Law Office, MEMBER OF LEX MUNDI

Lihua Wang Jun He Law Office, MEMBER OF LEX MUNDI

Thomas Wang Shanghai Boss & Young

Xiaolei Wang CREDIT REFERENCE CENTER OF PEOPLE'S BANK OF CHINA

Xuehua Wang
BEIJING HUANZHONG & PARTNERS

Yu Wang
LEHMAN, LEE & XU
Kent Woo
GUANGDA LAW FIRM
Vincent Wu

MAYER BROWN JSM Xiaohong Xiong PENGYUAN CREDIT SERVICES CO. LTD.

Di Xu JunZeJun Law Offices Sunny Xu LEHMAN, LEE & XU

Wenliang Xu
SUMAVISION
Qing (Christine) Yang
KUNLUN LAW FIRM

Tiecheng Yang CLIFFORD CHANCE

Andy Yeo
MAYER BROWN JSM
Nancy Yu
MAYER BROWN JSM

Natalie Yu Shanghai Li Yan Law Firm

Xia Yu
MMLC GROUP

Jianan Yuan

JUN HE LAW OFFICE,

MEMBER OF LEX MUNDI

Bonnie Zhang LEHMAN, LEE & XU

Sarah Zhang HOGAN LOVELLS

Xin Zhang GLOBAL LAW OFFICE George Zhao
King & Wood Mallesons

Xingjian Zhao DIAZ, REUS & TARG, LLP

Crys Zheng LEHMAN, LEE & XU

Fei Zheng Jun He Law Office, MEMBER OF LEX MUNDI

Jianying Zheng Jun He Law Office, MEMBER OF LEX MUNDI

Jiong Zhu

Ning Zhu
CHANCE & BRIDGE PARTNERS

Simon Zhu Simmons & Simmons

Roy Zou Hogan Lovells

COLOMBIA

BIMBO

PWC COLOMBIA

Enrique Alvarez

José Lloreda Camacho & Co.

Alexandra Arbeláez Cardona Russell Bedford Colombia -MEMBER OF RUSSELL BEDFORD INTERNATIONAL

María Alejandra Arboleda Posse Herrera Ruiz

Felipe Aristizabal NIETO & CHALELA

Patricia Arrázola-Bustillo Gómez-Pinzón Zuleta Abogados SA

Cesar Barajas PARRA RODRÍGUEZ ABOGADOS SAS

Luis Alfredo Barragán BRIGARD & URRUTIA, MEMBER OF LEX MUNDI

Aurora Barroso PARRA RODRÍGUEZ ABOGADOS SAS

Claudia Benavides Galvis BAKER & MCKENZIE

Fernando Bermúdez Durana Muñoz Tamayo & Asociados

Juan Pablo Bonilla Posse Herrera Ruiz

Joe Ignacio Bonilla Gálvez Muñoz Tamayo & Asociados

Jimmy Buenaventura José Lloreda Camacho & Co.

Carolina Camacho Posse Herrera Ruiz

Samuel Cano José Lloreda Camacho & Co.

Darío Cárdenas Cárdenas & Cárdenas

Natalia Caroprese José Lloreda Camacho & Co.

Carlos Carvajal José Lloreda Camacho & Co.

Luis Miguel Carvajal CODENSA SA ESP

Fernando Castañeda Organización Corona

Alejandro Castilla PARRA RODRÍGUEZ ABOGADOS SAS

Ernesto Jorge Clavijo Sierra Curaduria Urbana 1 Juan Pablo Concha Delgado BAKER & MCKENZIE

Felipe Cuberos PHILIPPI PRIETOCARRIZOSA FERRERO DU & URÍA

Lyana De Luca BRIGARD & URRUTIA, MEMBER OF LEX MUNDI

Juan Carlos Diaz GENELEC DE COLOMBIA SAS

Maria Fernanda Diaz Chacon BAKER & MCKENZIE

Maria Lucia Echandia Posse Herrera Ruiz

Juan Camilo Fandiño-Bravo CÁRDENAS & CÁRDENAS

Lina María Fernández PARRA RODRÍGUEZ ABOGADOS SAS

Jairo Flechas

GENELEC DE COLOMBIA SAS

Carlos Fradique-Méndez BRIGARD & URRUTIA, MEMBER OF LEX MUNDI

Luis Hernando Gallo Medina Gallo Medina Abogados Asociados

Wilman Garzón CODENSA SA ESP

Julianna Giorgi Posse Herrera Ruiz

Carlos Gómez Guzmán PARRA RODRÍGUEZ ABOGADOS SAS

Sandra Liliana Gutiérrez Russell Bedford Colombia -MEMBER OF RUSSELL BEDFORD INTERNATIONAL

Santiago Gutiérrez José Lloreda Camacho & Co.

William Rene Gutierrez Oregon INSTITUTO COLOMBIANO AGROPECUARIO

Edwar Hernandez GENELEC DE COLOMBIA SAS

Susana Hidvegi BRIGARD & URRUTIA, MEMBER OF LEX MUNDI

Ana María Iregui PHILIPPI PRIETOCARRIZOSA FERRERO DU & URÍA

Jhovanna Jiménez Brigard & Urrutia, MEMBER OF LEX MUNDI

Juan Camilo Jiménez Cárdenas & Cárdenas

Nubia Lamprea CODENSA SA ESP

Jorge Lara-Urbaneja Arciniegas Lara Briceño Plana

Federico Lewin

LEWIN & WILLS ABOGADOS

Alejandro Linares-Cantillo Gómez-Pinzón Zuleta Abogados SA

William Marin PRODUCTOS FAMILIA

Miguel Martinez GENELEC DE COLOMBIA SAS

Christoph Möller PARRA RODRÍGUEZ ABOGADOS SAS Luis Gabriel Morcillo-Méndez Brigard & Urrutia, MEMBER OF LEX MUNDI

Francisco Javier Morón López PARRA RODRÍGUEZ ABOGADOS SAS

Luis E. Nieto Nieto & Chalela

Caterine Noriega Cardenas Gestión Legal Colombia

Juan Sebastian Noriega Cardenas GESTIÓN LEGAL COLOMBIA

Adriana Carolina Ospina Jiménez BRIGARD & URRUTIA, MEMBER OF LEX MUNDI

Juan Guillermo Otero Gonzalez BAKER & MCKENZIE

Juan Andres Palacios LEWIN & WILLS ABOGADOS

Alvaro Parra
Parra Rodríguez
Abogados SAS

Santiago Parra Salazar PARRA RODRÍGUEZ ABOGADOS SAS

Carlos Felipe Pinilla Acevedo PINILLA GONZÁLEZ & PRIETO ABOGADOS

Estefanía Ponce Durán Posse Herrera Ruiz

Carolina Posada Posse Herrera Ruiz Daniel Posse

Posse Herrera Ruiz Natalia Eugenia Quijano Uribe Codensa SA ESP

Santiago Renjifo Ortega

Luisa Rico Sierra LEYVA ONTIER

Andrés Rincón Cárdenas & Cárdenas

Irma Isabel Rivera BRIGARD & URRUTIA, MEMBER OF LEX MUNDI

Luis Carlos Robayo Higuera Russell Bedford Colombia -MEMBER OF RUSSELL BEDFORD INTERNATIONAL

Adrián Rodríguez LEWIN & WILLS ABOGADOS

Mauricio Rodriguez Gallego CONFECAMARAS

Bernardo Rodriguez Ossa PARRA RODRÍGUEZ ABOGADOS SAS

Sonia Elizabeth Rojas Izaquita GALLO MEDINA ABOGADOS ASOCIADOS

Katherine Romero Hinestrosa PARRA RODRÍGUEZ ABOGADOS SAS

Paula Samper Salazar Gómez-Pinzón Zuleta Abogados SA

Diego Sastoque PARRA RODRÍGUEZ ABOGADOS SAS

Cristina Stiefken LEWIN & WILLS ABOGADOS

Juan Reinaldo Suarez Curaduria Urbana 1 Raúl Alberto Suárez Arcila Suárez Arcila & Abogados Asociados

Diego Munoz Tamayo Muñoz Tamayo & Asociados

Gustavo Tamayo Arango José Lloreda Camacho & Co.

Olga Viviana Tapias Russell Bedford Colombia -MEMBER OF RUSSELL BEDFORD INTERNATIONAL

Faunier David Toro Heredia CODENSA SA ESP

Jose Alejandro Torres Posse Herrera Ruiz

Natalia Tovar Ibagos *EXPERIAN - DATACRÉDITO* Juan Uribe-Holguin Borda

PARRA RODRÍGUEZ
ABOGADOS SAS

Daniel Vargas Umaña EXPERIAN - DATACRÉDITO

Diana Vaughan
LEWIN & WILLS ABOGADOS

Frank Velandia TECLOGIC LTDA

Patricia Vergara-Gomez Gómez-Pinzón Zuleta Abogados SA

Lilalba Vinasco Instituto Colombiano Agropecuario

Alirio Virviescas Notaría 41 de Bogotá

Adriana Zapata CAVELIER ABOGADOS Alberto Zuleta

CÁRDENAS & CÁRDENAS Natalia Zuleta CÁRDENAS & CÁRDENAS

COMOROS

BANQUE CENTRALE DES COMORES

Mohamed Abdallah Halifa GROUPE HASSANATI SOILIHI - GROUPE HASOIL

Hilmy Aboudsaid Comores Cargo International

Zainoudine Ahamada Ministère de l'Économie et du Commerce

Bahassani Ahmed CABINET D'AVOCAT BAHASSANI

Aida Ahmed Yahaia I2A Societe Immobiliere DES COMORES

Moissi Ali Energie Comoros

Feissoili Ali Oubeidi CABINET FEISSOILI Omar Said Allaoui

ECDI
Mouzaoui Amroine
Commission Nationale de

PRÉVENTION ET DE LUTTE CONTRE

LA CORRUPTION (CNPLC)
Said Ali Said Athouman
UNION OF THE CHAMBER
OF COMMERCE

Youssoub Ibn Ismael Aticki
BARREAU DE MORONI

Daoud Saidali Toihiri

Haroussi Idrissa TRIBUNAL DE PREMIERE INSTANCE DE MORONI

Madiane Mohamed Issa
CABINET D'AVOCAT BAHASSANI

Said Bacar Kaab Préfecture Moroni

Faouzi Mohamed Lakj TRIBUNAL DE COMMERCE COMOROS

Mohamed Maoulida

Audit Conseil-International

Abdoulbastoi Moudjahidi CABINET D'AVOCATS SAÏD IBRAHIM Farahati Moussa

MOUVEMENT DES ENTREPRENEURS COMORIENS (MODEC)

Azad Mze CABINET D'AVOCATS MZE

Ibrahim A. Mzimba Cabinet Mzimba Avocats

Halidi Ali Omar Ministère de l'Économie et du Commerce

Marco Raymond

Salimou Yahaya TRIBUNAL DE PREMIERE INSTANCE DE MORONI

CONGO, DEM. REP.

Albert-Blaise Akoka DELOITTE RDC

Salavatrice Bahindwa Bahati
ETUDE KABINDA - CABINET
D'AVOCATS

Boniface Baluti

Nathalie Banza SDV Logistics

Romain Battajon

Billy Batunzy

CABINET BATUNZY

Jean Timothée Bisimwa

Hugo Bolanshi
YAV & ASSOCIATES

Deo Bukayafwa MBM Conseil

Nicaise Chikuru Munyiogwarha CHIKURU & ASSOCIÉS

Siegfried Dibong
PWC CONGO (DEMOCRATIC
REPUBLIC OF)

Prosper Djuma Bilali *Cabinet Masamba* Holly Embonga Tomboli

CHIKURU & ASSOCIÉS

Jose Engbanda Mananga
GUICHET UNIQUE DE
CREATION D'ENTREPRISE

Irénée Falanka Cabinet Irénée Falanka

Safari Habibu CABINET D'AVOCATS

Amisi Herady GUICHET UNIQUE DE CREATION D'ENTREPRISE

Patou Ikoko Tangamu BANQUE CENTRALE DU CONGO

Parfait-Didier Kabongo Mukadi NTN & PARTNERS SCRL Cedrick Kala Konga EGEC

Rene Kala Konga

Vincent Kangulumba Mbambi ANDRÉ & VINCENT AVOCATS ASSOCIÉS

Benoit Kapila SDV Logistics

Clément Mukendi Kashingi SociÉTÉ NATIONALE D'ELECTRICITÉ (SNEL)

Gracia Kavumvula Ministère des Affaires Foncières

Pixii Kazyumba CABINET MASAMBA

Dieu Donné Kfuma CABINET KHUMA ET BEKOMBE

Arly Khuty Cabinet Emery Mukendi Wafwana & Associés

Dolores Sonia Kimpwene
ETUDE KABINDA - CABINET
D'AVOCATS

Baby Kitoko
EXPERTS FREIGHT - RDC

Marc Kongomayi Mulumba Société Nationale D'ELECTRICITÉ (SNEL)

Phistian Kubangusu Makiese

Christ Kuty Cabinet Emery Mukendi Wafwana & Associés

Fénelon Kyangaluka Société de Techniques Spéciales (STS)

Jean-Marie Lepriya Molenge CABINET NGALIEMA

Desiré Likolo EGEC

Ilan Liongi Ilankaka Cabinet Masamba

Jules Wemby Lofudu Ministère de l'Enseignement Supérieur, Institut Supérieur d'Architecture et d'Urbanisme

Jean-Pierre Kevin Lofumbwa DELOITTE RDC

Francis Lugunda Lubamba
CABINET LUKOMBE & LES AVOCATS

Carol Lutaladio
DIRECTION GÉNÉRALE DES
DOUANES ET ACCISES

Brigitte Luyambuladio

Aubin Mabanza KLAM & PARTNERS AVOCATS

Béatrice Mabanza
KLAM & PARTNERS AVOCATS

Yves Madre
DELOITE RDC

Jimmy Mafamvula CABINET EMERY MUKENDI WAFWANA & ASSOCIÉS

Robert Majambo

Andre Malangu Muabila CABINET FAMILLE

Noel Mangala CABINET CERTAC Serge Mangungu

DHL GLOBAL

CABINET EMERY MUKENDI WAFWANA & ASSOCIÉS Rigobert Nzundu Mawunga

Steve Manuana

Rigobert Nzundu Mawunga EMERY MUKENDI WAFWANA & ASSOCIATES

Aristide Mbayo Makyata DIRECTION GÉNÉRALE DES DOUANES ET ACCISES

Gérard Mosolo MBM Conseil

Christine Mpunga Tshim
BANQUE CENTRALE DU CONGO

Fabrice Muabila Mutamba CABINET AVOCATS ASSOCIES ANDRE ET VINCENT

Tarin Muhongo PwC Congo (Democratic REPUBLIC OF)

Céléstine Mukalay Kionde Société Nationale D'ELECTRICITÉ (SNEL)

Emery Mukendi Wafwana CABINET EMERY MUKENDI WAFWANA & ASSOCIÉS

Eliance Muloji Wa Mbuyi CABINET NGALIEMA

Jacques Munday CABINET NTOTO

Yannick Muwawa BANQUE CENTRALE DU CONGO

Jean-Pierre Muyaya
EMERY MUKENDI
WAFWANA & ASSOCIATES

Philippe Mvita Kabasele BANQUE CENTRALE DU CONGO

Jean-Paul Mvuni Malanda CABINET NGALIEMA

Gabriel Mwepu Numbi DIRECTION GÉNÉRALE DES DOUANES ET ACCISES

Nicaise Navanga SDV Logistics

Eric Ngabo Kalesh NTN & PARTNERS SCRL

Emmanuel Ngalamulume

NTN & PARTNERS SCRL

Placide Nkala Basadilua GUICHET UNIQUE DE CREATION D'ENTREPRISE

Bernard Nsimba Bilandu CABINET MASAMBA

Marcel Ntoto CABINET NTOTO

Jean-Bienvenu Ntwali Byavulwa ETUDE KABINDA - CABINET D'AVOCATS

Marlyne Nzailu PwC Congo (Democratic REPUBLIC OF)

Léon Nzimbi PwC Congo (Democratic REPUBLIC OF)

Destin Pelete LA GENERALE DE SERVICES LA FONTAINE

Gérard Pointe KPMG

Freddy Mulamba Senene Mulamba & Associates Law Firm

Christie Madudu Sulubika CABINET MADUDU SULUBIKA Moise Tangala CABINET IRÉNÉE FALANKA

Mamie Gisèle Tshibalabala Banga

Christian Tshibanda Mulunda NTN & PARTNERS SCRL

Antoine Tshibuabua Mbuyi Société Nationale D'ELECTRICITÉ (SNEL)

Seraphin Umba YAV & ASSOCIATES

Ngaliema Zephyrin CABINET NGALIEMA

CONGO, REP.

Patrice Bazolo

Prosper Bizitou PwC

Alexis Debi PwC

Mathias Essereke CABINET D'AVOCATS MATHIAS ESSEREKE

Philippe Fouda Fouda BEAC CAMEROON

Joe Pépin Foundoux PwC

Gaston Gapo
ATELIER D'ARCHITECTURE
ET D'URBANISME

Dieudonné Patrice Kitoto

Moïse Kokolo

Jay Makoundou

Ado Patricia Marlene Matissa Cabinet Notariai Matissa

Benic Mbanwie Sarr

Françoise Mbongo
CABINET MBONGO

Fortuné Mbouma Peya

Firmin Moukengue CABINET MOUKENGUE

Prospèr K. Nzengue Ministère de la Construction, de l'Urbanisme et Habitat

Aimé Pambou Bolloré Africa Logistics Congo

Andre François Quenum CABINET ANDRE FRANÇOIS OUENUM

Sariaka Randrianarisoa JOHN W. FFOOKS & CO., MEMBER OF BOWMAN GILFILLAN AFRICA GROUP

Jean Jacques Youlou Ministère de la Construction, de l'Urbanisme et Habitat

Alpha Zinga Moko

COSTA RICA

BATALLA SALTO LUNA SERVICIOS ELÉCTRICOS DEL SUR SA

TRANSUNION

Luis Acuna Asesores Legales en Propiedad Industrial

Aisha Acuña LEXINCORP COSTA RICA Gloriana Alvarado

Rocio Amador Arias & Muñoz

ΡΑĆΗΕCΟ CΟΤΟ

Arnoldo André LEXINCORP COSTA RICA Alejandro Antillon

Carlos Araya CENTRAL LAW - QUIROS

Daniel Araya Arıas & Muñoz

Luis Diego Barahona PwC Costa RICA

Alejandro Bettoni Traube Doninelli & Doninelli -Asesores Jurídicos Asociados

Eduardo Calderón-Odio BLP Aboganos

Giorginella Carranza
G LOGISTICS COSTA RICA, SA
Monica Castillo Quesada
CÁMARA COSTARRICENSE
DE LA CONSTRUCCIÓN

Adriana Castro
BLP ABOGADOS

Leonardo Castro OLLER ABOGADOS

Silvia Chacon SOLEY, SABORIO & ASOCIADOS

Margot Chinchilla

Alejandra Dobles PROYECTOS ICC SA

Andrey Dorado Arias & Muñoz

Roberto Esquivel

Dieter Gallop Fernandez G LOGISTICS COSTA RICA, SA

Randall Zamora Hidalgo

Henry Lang
LANG & ASOCIADOS

Vicente Lines

ARIAS & MUÑOZ

Andres Mercado

OLLER ABOGADOS

Jaime Molina

PROYECTOS ICC SA

Jorge Montenegro SCGMT ARQUITECTURA Y DISEÑO

Eduardo Montoya Solano SUPERINTENDENCIA GENERAL DE ENTIDADES FINANCIERAS

Ana Cristina Mora
EXPERTIS GHP ABOGADOS

Magda Morales LANG & ASOCIADOS Ricardo Murillo

Cecilia Naranjo LEX Counsel

SOCIACO

Pedro Oller OLLER ABOGADOS

Mauricio Paris
EXPERTIS GHP ABOGADOS

Sergio Pérez LEXINCORP Roger Petersen P LAW GROUP Donato Rivas ARIAS & MUÑOZ

Ricardo Rodriguez CENTRAL LAW - QUIROS ABOGADOS

Oscar Rodríguez IPRA-CINDER Manrique Rojas

LEXINCORP

Mauricio Salas
BI P AROGADOS

Jose Luis Salinas GRUPO INMOBILIARIO DEL PARQUE

Luis Sánchez FACIO & CAÑAS, MEMBER OF LEX MUNDI

Adriana Segura PwC Costa RICA

Ronny Michel Valverde Mena

Tracy Varela Calderón ARIAS & MUÑOZ Marianela Vargas PWC COSTA RICA

Diego Villalobos Jonathan Villegas Alvarado

SOCIACO

Jafet Zúñiga Salas

SUPERINTENDENCIA GENERAL
DE ENTIDADES FINANCIERAS

CÔTE D'IVOIRE

AUTORITÉ NATIONALE DE RÉGULATION DU SECTEUR DE L'ELECTRICITÉ

BCFAO

CABINET EXPERTISES

Société Civile Professionnelle d'Avocats (SCPA)

IMBOUA-KOUAO-TELLA
(IKT) & ASSOCIÉS

Narcisse Aka
Cour Commune de
Justice et d'Arbitrage
(CCJA) de L'OHADA

Patricia Akpangni FDKA

Claude Aman Bolloré Africa Logistics

Nirilala Antsa Andriantsoa John W. FFOOKS & Co., MEMBER OF BOWMAN GILFILLAN AFRICA GROUP

Simplice Anougba CIE Oumar Bane

JURIFIS CONSULT
Altiné Amadou Belko

CREDITINFO VOLO
Abou Berte
TIFRI

Binde Binde Africa Trans-Logistics International

Michel Kizito Brizoua-Bi BILE-AKA, BRIZOUA-BI & ASSOCIÉS

Lassiney Kathann Camara CLK AVOCATS

Thierry Court *Tieri*

Arsène Dablé SCPA Dogué-Abbé YAO & Associés Zirignon Constant Delbe MINISTÈRE DE L'AGRICULTURE ET DU DÉVELOPPEMENT RURAL

Issa Diabaté

KOFFI & DIABATÉ

Lynn Diagou

SCPA DOGUÉ-ABBÉ

YAO & ASSOCIÉS

Aboubakar-Sidiki Diarrassouba

Cheick Diop CABINET DU DOCTEUR CHEICK DIOP AVOCATS

Aly Djiohou

IJF Conseils Juridiques

Marius Doh

Yannick Dossongui ASSOCIATION DES CABINETS D'AVOCATS D'AFFARIES AFRICAINS

Yolande Doukoure Séhinabou DSY ARCHITECTE

Dorothée K. Dreesen ETUDE MAÎTRE DREESEN

Stéphane Eholie SIMAT

Ramatou Fall Guichet Unique de L'Investissement en Côte d'Ivoire - CEPICI

Joseph Gbegnon CREDITINFO VOLO

Koupo Gnoleba MINISTÈRE DE LA CONSTRUCTION, DU LOGEMENT, DE L'ASSAINISSEMENT ET DE L'IRBANISME

Fares Goli Egei

Claude-Andrée Groga Cabinet Jean-François Chauveau

Nanette Kaba Ackah Bolloré Africa Logistics

Barnabe Kabore NOVELEC SARL

Colette Kacoutié FDKA

Charles Kakou Kande ENERGIE ET TÉLÉCOMUNICATION DE CÔTE D'IVOIRE (ETEL-CL)

Kitifolo Kignaman- Soro Webb Fontaine Côte d'Ivoire

Noël Koffi CABINET NOËL Y. KOFFI Raymonf Koffi

SIMAT

François Komoin
TRIBUNAL DE COMMERCE

Antoine Kona Yoha DSY ARCHITECTE

Grace Yocoli Konan SCPA Dogué-Abbé YAO & Associés

Fatoumata Konate Toure-B. ETUDE DE ME KONATE TOURE-B. FATOUMATA

Marc Arthur Kouacou Mazars Cl

Blaise Kouadio Blaise SIELD

Guillaume Kouame
BOLLORÉ AFRICA LOGISTICS

Gilles Kouamé PwC Côte d'Ivoire Sylvere Koyo SABKA

Sidibé Lancina Guichet Unique du Permis de Construire

Claude Lath
Universal Service Company

Marie Leonard Webb Fontaine Côte d'Ivoire

Faty Balla Lo CREDITINFO VOLO

Cisse Mamadou
TRIBUNAL DE COMMERCE

Christian Marmignon
C C M - AUDIT & CONSEIL

Desire Racine M'Bengue ATELIER M-RAUD

Roger M'Bengue ATELIER M-RAUD

Adeline Messou Couassi-Blé PwC Côte d'Ivoire

Sylla Mory CIE

Xavier Edouard N'cho MINISTÈRE DE L'AGRICULTURE ET DU DÉVELOPPEMENT RURAL

Jean-Charles N'Dri SIMAT

Georges N'Goan CABINET N'GOAN, ASMAN & ASSOCIÉS

Isabelle Niamkey CLK Avocats

Odette N'zi CAP TRANSIT INTERNATIONAL

Madou Ouattara *Tieri*

Nanakan Ouattara Ministère de L'Agriculture ET DU DÉVELOPPEMENT RURAL

Paul-Gérard Pougoue

Sariaka Randrianarisoa JOHN W. FFOOKS & Co., MEMBER OF BOWMAN GILFILLAN AFRICA GROUP

Athanase Raux
CABINET RAUX, AMIEN & ASSOCIÉS

Felix Sally
Universal Service Company

Adamou Sambaré

CREDITINFO VOLO

Idrissa Seynou MINISTÈRE DE L'AGRICULTURE ET DU DÉVELOPPEMENT RURAL

Fatoumata Sidibe-Diarra FSD Consells Law FIRM

Serge Kouassy Siekouo CREDITINFO VOLO

Isabelle Sokolo-Boni BILE-AKA, BRIZOUA-BI & ASSOCIÉS

Mamadou Sylla LABORATOIRE DU BATIMENT ET DES TRAVAUX PUBLICS

ET DES TRAVAUX PUBLICS
Souleymane Sylla
CREDITINFO VOLO

Dominique Taty
PwC Côte d'Ivoire

Sandrine Tegnan Guichet Unique de L'Investissement en Côte d'Ivoire - CEPICI

Gwénaelle Teruin CABINET JEAN-FRANÇOIS CHAUVEAU Mahamadou Traore

Fousséni Traoré PwC Côte d'Ivoire

Pauline Traoré SIMAT

Flora Vabry SCPA Dogué-Abbé YAO & Associés

Eloi Kouakou Yao CLK Avocats

Koffi Noël Yao CABINET YZAS BAKER TILLY

Didier Yao Koffi Kan AITM

Seydou Zerbo SCPA Dogué-Abbé YAO & Associés

Tiede Robert Zizonhi Ministère de l'Agriculture et du Développement Rural

CROATIA

HEP DISTRIBUTION SYSTEM OPERATOR LTD.

PWC CROATIA

Gordana Adamović Odvjetničko društvo Leko i Partneri

Sara Al Hamad Divjak, Topić & Bahtijarević

Andrea August Agency for Investments AND COMPETITIVENESS

Milan Bandić CENTRAL CITY ADMINISTRATION OF ZAGREB

Hrvoje Bardek CMS LEGAL

Marija Bartoluci LEKO I PARTNERI ATTORNEYS-AT-LAW

Nera Beroš Odvjetničko društvo Leko i Partneri

Karmen Boban Jerolimov GLINSKA & MIŠKOVIĆ LTD.

Zoran Bohaček
CROATIAN BANKING ASSOCIATION

Maja Zadravec Boloban Eugen Zadravec Law Firm

Ivana Bos Zagreb Stock Exchange

Željka Bregeš Commercial Court

Mijo Brković HROK D.O.O.

Rajka Bunjevac CROATIAN CHAMBER OF ARCHITECTS

Belinda Čačić Čačić & Partners Law Firm

Vanja Caratan Krenedić Law Office Vanja Caratan Krenedić

Vlatka Cikac Law Office Cikac

Lucija Colak Žurić i Partneri d.o.o.

lva Crnogorac Divjak, Topić & Bahtijarević

lvan Ćuk *Vukmir & Asociates* Ivana Delalić Božić and Partners

Saša Divjak Divjak, Topić & Bahtijarević

Mladen Dragičević

Law Firm Dragičević & Partners

Renata Duka Ministry of Justice

Mirta Dusparić CROATIAN BANK FOR RECONSTRUCTION AND DEVELOPMENT

Bozidar Feldman Matic, Feldman & Herman Law Firm

Tomislav Fridrich CARGO-PARTNER D.O.O. Tomislava Furčić LAW OFFICE FURCIC

Tonka Gjoić GLINSKA & MIŠKOVIĆ LTD.

Ivan Gjurgjan Gjurgjan & Šribar Radić Law Firm

Krešimir Golubiž GOLMAX D.O.O. Lidija Hanžek

HROK D.O.O.
Sonja Herceg
CROATIAN BANK FOR
RECONSTRUCTION AND
DEVELOPMENT

Branimir Ivekoviž Iveković Law Office

Tina Jakupak Commercial Court

Vinka Jelavić Agency for Investments AND COMPETITIVENESS

Irina Jelčić HANŽEKOVIĆ & PARTNERS LTD., MEMBER OF LEX MUNDI

Saša Jovičić Wolf Theiss Josipa Jurčić

PRALJAK & SVIĆ
Petra Jurković Mutabžija
CROATIAN BANK FOR
RECONSTRUCTION AND
DEVELOPMENT

Andrijana Kastelan Žurić i Partneri p. o. o.

Filip Kocis
AGENCY FOR INVESTMENTS
AND COMPETITIVENESS

Iva Kemec Kokot ZAGREB CIVIL LAW NOTARY

Vesna Kadić Komadina Customs Directorate OF Croatia

Linda Križić DIVJAK, TOPIĆ & BAHTIJAREVIĆ

Anita Krizmanić

Mačešić & Partners Ltd.

Dinko Lauš

LAURA D.O.O. Sandra Lauš

Ivan Ljubic Croatian Chamber of Architects

Marko Lovrić Divjak, Topić & Bahtijarević

Miran Mačešić

Mačešić & Partners Ltd.

Josip Madirazza
Madirazza & Partners

Mihaela Malenica VIDAN ATTORNEYS-AT-LAW

Ivana Manovelo Mačešić & Partners Ltd.

Josip Martinić Wolf Theiss Iva Masten

VIDAN ATTORNEYS-AT-LAW
Tin Matić

TIN MATIĆ LAW OFFICE

KORPER & PARTNERI LAW FIRM

Zeljana Muslim FINANCIAL AGENCY -HITRO.HR CENTER

Harun Omerbasic
CENTRAL CITY ADMINISTRATION
OF ZAGREB

Jadranka Orešković Čačić & Partners Law Firm

Jelena Orlic WOLF THEISS Nataša Owens OWENS AND HOUŠKA

Ana Padjen Mačešić & Partners Ltd.

Andrea Pavlek GJURGJAN & ŠRIBAR RADIĆ LAW FIRM Tomislav Pedišić

VUKMIR & ASOCIATES

Igor Periša

HIGH COMMERCIAL COURT OF

THE REPUBLIC OF CROATIA Miroslav Plašćar ŽURIĆ I PARTNERI D.O.O.

Snježana Premus Baltić LAW FIRM DRAGIČEVIĆ & PARTNERS

Hrvoje Radić Gjurgjan & Šribar Radić Law Firm

Iva Rašić MINISTRY OF JUSTICE Anća Redžić MINISTRY OF FINANCE, TAX ADMINISTRATION

Hana Renić Heni *Divjak, Topić & Bahtijarević* Sanja Rodek

ODVJETNIČKO DRUŠTVO LEKO I PARTNERI Boris Šavorić Šavorić & Partners

Slaven Šego

ŠEGO LAW OFFICE Dino Simonoski Bukovski ŽURIĆ I PARTNERI D.O.O.

Dušanka Šimunović CROATIAN CHAMBER OF ARCHITECTS

Andrej Skočić
MERVIS D.O.O. CORRESPONDENT OF RUSSELL
REDFORD INTERNATIONAL

Vladimir Skočić MERVIS D.O.O. -CORRESPONDENT OF RUSSELL BEDFORD INTERNATIONAL

Ana-Marija Skoko CMS LEGAL

Alan Soric

ALAN SORIC & ALEKSAN

Alan Soric & Aleksandra Tomekovic Dunda Law Office Morena Šoštarić GJURGJAN & ŠRIBAR RADIĆ LAW FIRM

Irena Šribar Radić GJURGJAN & ŠRIBAR RADIĆ LAW FIRM

Marko Stilinović Čačić & Partners Law Firm

Silva Stipić Kobali CROATIAN CHAMBER OF ECONOMY

Vatroslav Subotic MINISTRY OF LABOUR AND PENSION SYSTEM

Goranka Šumonja Laktić LAKTIC & PARTNERS LAW FIRM LTD.

Marin Svić Praljak & Svić

Branka Tabak Parascic CENTRAL CITY ADMINISTRATION OF ZAGREB

Zoran Tasió CMS LEGAL

Tin Teżak Madirazza & Partners

Marko Topiż Croatian Bank for RECONSTRUCTION AND DEVELOPMENT

Aleksander Topol

CARGO-PARTNER D.O.O.

Jan Torjanac Korper & Partneri Law Firm

Ana Udiljak *Praljak & Svi*ć

Hrvoje Vidan *VIDAN ATTORNEYS-AT-LAW*

Igor Vidra
MINISTRY OF JUSTICE

Laurenz Vuchetich Vuchetich Law Office IN COOPERATION WITH SPECHT & PARTNER

Mario Vukelić HIGH COMMERCIAL COURT OF THE REPUBLIC OF CROATIA

Eugen Zadravec Eugen Zadravec Law Firm

Boris Zelenika Ministry of Justice

Inga Zic MINISTRY OF LABOUR AND PENSION SYSTEM

Petar Živković Divjak, Topić & Bahtijarević

Jelena Zjacic Mačešić & Partners Ltd.

Bosiljko Zlopaša Customs Directorate of Croatia

Andrej Žmikić Divjak, Topić & BahtijareviĆ Law Firm

Ivan Zornada Wolf Theiss

CYPRUS

Olga Adamidou Antis Triantafyllides & Sons LLC

Alexandros Alexandrou Tornaritis Law Firm

Achilleas Amvrosiou Artemis Bank Information Systems Ltd. Andreas Anagnostou Harris Kyriakides LLC

Irene Anastasiou

Anaxagoras Anaxagora Demos Anaxagoras Ltd. ELECTRICAL CONTRACTORS

Marios Andreou PwC Cyprus

Chryso Antoniou
ALEXANDROS ECONOMOU LLC

Ioannis Antoniou
TMA REAL ESTATE LTD.

loanna Apostolidou Ministry of Finance, Tax Department

Katia Argyridou PwC Cyprus

Pavlos Aristodemou HARNEYS ARISTODEMOU LOIZIDES YIOLITIS LLC

Anita Boyadjian INFOCREDIT GROUP LTD.

Antonis Charalambous

LIMASSOL MUNICIPALITY

Charalambos Charalambous

MINISTRY OF INTERIOR

Harry S. Charalambous *KPMG*

Antonis Christodoulides PwC CYPRUS

Kypros Chrysostomides Dr. K. CHRYSOSTOMIDES & Co. LLC

Chrysostomos Chrysostomou Town Planning and Housing Department

Achilleas Demetriades LELLOS P. DEMETRIADES LAW OFFICE LLC

Eleni Droussioti Dr. K. CHRYSOSTOMIDES & Co. LLC

Alexandros Economou ALEXANDROS ECONOMOU LLC

Lefteris S. Eleftheriou CYPRUS INVESTMENT PROMOTION AGENCY

Elikkos Elia Department of Lands and Surveys

Elena Frixou Artemis Bank Information Systems Ltd.

Charis Georgakis
ELECTRICITY AUTHORITY OF CYPRUS

Demetris Georgiades HARNEYS ARISTODEMOU LOIZIDES YIOLITIS LLC

Phedra Gregoriou MINISTRY OF JUSTICE AND PUBLIC ORDER

Froso Gypsioti Tornaritis Law Firm

Marios Hadjigavriel ANTIS TRIANTAFYLLIDES & SONS LLC

Costas Hadjimarcou LEPTOS ESTATES

Andreas Ioannides
ELECTRICITY AUTHORITY OF CYPRUS

Georgia Karamalli HARRIS KYRIAKIDES LLC Georgios Karrotsakis Insolvency Service, Department of Registrar of Companies AND OFFICIAL RECEIVER

Maria Katsikidou ALEXANDROS ECONOMOU LLC

Eleni Kitrou Social Insurance Services, Ministry of Labour, Welfare

AND SOCIAL INSURANCE
Spyros G. Kokkinos
DEPARTMENT OF REGISTRAR OF
COMPANIES AND OFFICIAL RECEIVER

lacovos Kounnamas Ministry of Finance

Kyriacos Kouros Ministry of Interior -Technical Services

Theodoros Kringou First Cyprus Credit Bureau

Nicholas Ktenas Andreas Neocleous & Co. Legal Consultants

Michalis Kyriakides HARRIS KYRIAKIDES LLC

Olga Lambrou Mouaimis & Mouaimis LLC

Andreas Lelekis CHRYSSES DEMETRIADES & Co. LLC

Margarita Liasi KPMG

Stella Livadiotou
MINISTRY OF FINANCE

Antonis Loizou & Associates

Michalis Marcou
ELECTRICITY AUTHORITY OF CYPRUS

George V. Markides KPMG

Pieris M. Markou *Dειοιπε*

Joseph Merhi AGC Contractors

Michalis Mouaimis Mouaimis & Mouaimis LLC

Panayotis Mouaimis Mouaimis & Mouaimis LLC

Loukia Mouskou Ministry of Finance

Kyriaki Myrianthopoulou DEPARTMENT OF CUSTOMS & EXCISE

Demetris Nicolaou HARNEYS ARISTODEMOU LOIZIDES YIOLITIS LLC

Varnavas Nicolaou PwC Cyprus

Andry Panteli P.G. Economides & Co LIMITED - MEMBER OF RUSSELL BEDFORD INTERNATIONAL

Christos Papamarkides DeLoitte

Mikaella Papanicolaou PRESIDENCY OF THE REPUBLIC OF CYPRUS

Andriana Patsalosavvi MINISTRY OF INTERIOR -TECHNICAL SERVICES

Marilou Pavlou
Antis Triantafyllides &
Sons LLC

Chrysilios Pelekanos PwC Cyprus Costas Petrou
ELECTRICITY AUTHORITY OF CYPRUS

Ioanna Petrou PwC Cyprus

Maria Petsa Cyprus Stock Exchange

Chryso Pitsilli - Dekatris Dr. K. Chrysostomides & Co. LLC

Haris Satsias LELLOS P. DEMETRIADES LAW OFFICE LLC

Andreas Sokratous MINISTRY OF INTERIOR

Rafaella Sordini HARRIS KYRIAKIDES LLC George Soteriou

Cyprus Ports Authority

Costas Stasopoulos
ELECTRICITY AUTHORITY OF CYPRUS

CYPRUS STOCK EXCHANGE
Athina Stephanou
MINISTRY OF FINANCE,
TAX DEPARTMENT

Eliza Stasopoulou

Anna Stylianou ARTEMIS BANK INFORMATION SYSTEMS LTD.

Stelios Stylianou
ELECTRICITY AUTHORITY OF CYPRUS

Nayia Symeonidou Ministry of Finance, Tax Department

Georgia Theodorou PwC Cyprus

Criton Tornaritis
TORNARITIS LAW FIRM

Stelios Triantafyllides Antis Triantafyllides & Sons LLC

Alexandros Tsirides
Costas Tsirides & Co. LLC

Christiana Vassiliou Miliou Antis Triantafyllides & Sons LLC

CZECH REPUBLIC

Ondrej Antoš Squire Sanders v.o.s. Advokátní Kancelář

Denisa Assefová Schoenherr

Lukáš Balada Municipality of Prague 1, Trade Licensing Department

Libor Basl BAKER & MCKENZIE

Tomáš Běhounek BNT Attorneys-at-Law s.r.o.

Rudolf Bicek SCHOENHERR

Simona Bradáčová METROPOLITAN COURT OF PRAGUE

Tomas Brozek BAKER & MCKENZIE

David Bujgl SQUIRE SANDERS V.O.S. ADVOKÁTNÍ KANCELÁŘ

ERNST & YOUNG

Petra Cechova

PwC CZECH REPUBLIC

Jan Capek

Ivan Chalupa Squire Sanders v.o.s. Advokátní Kancelář Peter Chrenko
PwC Czech Republic

Pavel Cirek ENERGY REGULATOR OFFICE CZECH REPUBLIC

Vladimír Čížek Schoenherr

Martin Dančišin GLATZOVÁ & Co. Kamila Dankova WHITE & CASE

Svatava Dokoupilova CZECH OFFICE FOR SURVEYING, MAPPING AND CADASTRE

Dagmar Dubecka Kocián Šolc Balaštík, ADVOKÁTNÍ KANCELÁŘ, S.R.O.

Jiří Dvořák TH Energo

Tereza Erényi PRK Partners s.r.o. advokátní Kanceláři. member of Lex Mundi

Jindřich Fuka GLATZOVÁ & Co.

Michal Hanko Bubnik, Myslil & Partners

Marie Hasíková Schoenherr

Martin Hofman CRIF - CZECH CREDIT BUREAU AS

Vít Horáček LEGALITÉ ADVOKÁTNÍ KANCELÁŘ S.R.O.

Ondřej Hromádko Municipality of Prague 1, Trade Licensing Department

Lukáš Hron BAKER & MCKENZIE

Lucie Janouskova
CZECH ASSOCIATION OF
ENERGY SECTOR EMPLOYERS

Veronika Jašová KPMG ČESKÁ REPUBLIKA, S.R.O.

Jan Klas Czech Association of

ENERGY SECTOR EMPLOYERS Martina Kneiflová ERNST & YOUNG

Filip Košťál Wolf Theiss Rechtsanwälte GMBH & Co.

Jan Krampera Dvořák Hager & Partners

Petr Kucera CRIF - CZECH CREDIT BUREAU AS Bohumil Kunc

NOTARY CHAMBER, CZECH REPUBLIC Petr Kusy MINISTRY OF FINANCE

Lukas Lejcek
BDP-WAKESTONE S.R.O.

Jakub Lichnovský PRK Partners s.r.o. advokátní KANCELÁŘ, MEMBER OF LEX MUNDI

Ondrej Lukas Machala ATTORNEY

Daniela Machova Notarial Chamber of THE CZECH REPUBLIC

Peter Maysenhölder BNT ATTORNEYS-AT-LAW S.R.O.

Petr Měšťánek Kinstellar David Musil PwC Czech Republic

Tereza Naučová Kinstellar

Veronika Odrobinova Dvořák Hager & Partners

Jakub Porod Kocián Šolc Balařtík, ADVOKÁTNÍ KANCELÁŠ, S.R.O.

Tomáš Procházka Dvořák Hager & Partners

Štěpán Radkovský Czech National Bank

Michal Rohacek
FINANCNI SPRAVA - GENERAL
FINANCIAL DIRECTORATE

Barbora Rovenská White & Case

Mike Silin

DHL CZECH REPUBLIC

Ivo Skolil GLATZOVÁ & CO.

Dana Sládečková Czech National Bank

Kristýna Solomonová Municipality of Prague 1, Trade Licensing Department

Pavel Srb Wolf Theiss Rechtsanwälte GMBH & Co.

Jana Stavjanova

Tomas Strelecek
MINISTRY OF JUSTICE

Petra Stupkova PRK Partners s.r.o. ADVOKÁTNÍ KANCELÁŘ, MEMBER OF LEX MUNDI

Marek Švehlík Švehlí & Mikuláš Advokáti s.r.o.

Sarka Tlaskova Notarial Chamber of The Czech Republic

Růžena Trojánková

Lenka Valesova VEJMELKA & WÜNSCH, S.R.O.

Zuzana Valoušková Kinstellar

Daniel Vejsada PRK Partners S.R.O. ADVOKÁTNÍ KANCELÁŘ, MEMBER OF LEX MUNDI

Aneta Vermachová Ministry of Justice

Jiri Vlastnik VEJMELKA & WÜNSCH, S.R.O.

Tomáš Volejník BNT Attorneys-at-Law s.r.o.

Stanislav Votruba PREDISTRIBUCE

Luděk Vrána Vrána & Partners

DENMARK

JUMBO TRANSPORT A/S

Elsebeth Aaes-Jørgensen Norrbom Vinding, MEMBER OF IUS LABORIS

Peter Bang PLESNER

Thomas Bang LETT LAW FIRM

Ole Borch
BECH-BRUUN LAW FIRM

Frants Dalgaard-Knudsen *PLESNER*

Sonny Gaarslev Kromann Reumert, MEMBER OF LEX MUNDI

Anne Birgitte Gammeljord GAMMELJORD ADVOKATER

Line Geisler Havelund KROMANN REUMERT, MEMBER OF LEX MUNDI

Henrik Groos ACCURA ADVOKATPARTNERSELSKAB

Thomas Hansen PLESNER

Silan Harmankaya PwC DENMARK

Jens Steen Jensen

Kromann Reumert,

MEMBER OF LEX MUNDI

Jacob C. Jørgensen

Lars Kjaer BECH-BRUUN LAW FIRM

Troels Kjersgaard

Christian Kjølbye PLESNER

Ida Kjølbye Bruun & HJEJLE Michael Krath

KILTING AIS

Mikkel Stig Larsen KROMANN REUMERT, MEMBER OF LEX MUNDI

Susanne Schjølin Larsen Kromann Reumert, MEMBER OF LEX MUNDI

Lise Lauridsen BECH-BRUUN LAW FIRM

Kasper Lykkegaard Sorensen SPEDMAN GLOBAL LOGISTICS AB

Robert Mikelsons NJORD LAW FIRM

Morten Bang Mikkelsen PwC DENMARK

Jesper Mortensen

Andreas Nielsen Bruun & HJEJLE

Michael Vilhelm Nielsen PLESNER

Susanne Norgaard PwC DENMARK

Jim Øksnebjerg Advokatpartnerselskabet Horten

Carsten Pedersen
BECH-BRUUN LAW FIRM

Lars Lindencrone Petersen BECH-BRUUN LAW FIRM

Sofie Precht Poulse BECH-BRUUN LAW FIRM

Tina Reissmann PLESNER

Tessa Maria Rosenberg BECH-BRUUN LAW FIRM

Christian Sander

Louise Krarup Simonsen Kromann Reumert, MEMBER OF LEX MUNDI

Thomas Christian Thune BECH-BRUUN LAW FIRM

Jens Zilstorff
PLESNER

DJIBOUTI

DIRECTION DE L'HABITAT ET DE L'URBANISME

Mohamed Abayazid Houmed

Ouloufa Ismail Abdo Office Diiboutien de la Propriété Industrielle et Commerciale (ODPIC)

Ahmed Abdourahman Cheik

Iwad Ali Mohamed

Idriss Assoweh

Loubna Bawazir BANK OF AFRICA MER ROUGE

Sofia Currad

Ali Dini Avocat à la Cour

Félix Emok N'Dolo GROUPE CHD

Mourad Farah ETUDE MAÎTRE MOURAD FARAH

Fahmi Fouad

Tolmone A. Haid GOBAD ARCHITECTS

Ramiss Houmed ALEPHE-CONSULTING

Zeinab Kamil Ali CABINET ZK

Ismael Mahamoud Université de Djibouti

Oubah Mohamed BARAKA TRANSIT & TRANSPORT SERVICE

Alsane Mohamed Elmi CABINET ZK Ibrahim Mohamed Omar

CABINET CECA
Abdallah Mohammed Kamil
ETUDE MAÎTRE MOHAMMED KAMIL

Ayman Said

Ayman Said Law Firm

Aicha Youssouf Abdi

DOMINICA

Kertist Augustus
WATERFRONT AND ALLIED
WORKERS UNION

Jo-Anne Commodore
Supreme Court Registry

Gina Dyer Dyer & Dyer

Evelina E-M. Baptiste Magistrate Court

Marvlyn Estrado KPB CHARTERED ACCOUNTANTS

Nathaniel George DOMLEC

F. Adler Hamlet REALCO COMPANY LIMITED

Rhoda Joseph Invest Dominica Authority

Justinn Kase INDEPENDENT REGULATORY COMMISSION

Noelize Knight Didier HARRIS & HARRIS

Frankie Lowe DOMLEC Michelle Matthew
NATIONAL CO-OPERATIVE
CREDIT UNION LIMITED

Bertilia Mckenzie DOMLEC

Eric Mendes House of Assembly

Richard Peterkin GRANT THORNTON

Joan K.R. Prevost PREVOST & ROBERTS

Eugene G. Royer Eugene G. Royer Chartered Architect

Anya Trim GRANT THORNTON

Pearl Williams
SUPREME COURT REGISTRY

Dawn Yearwood
YEARWOOD CHAMBERS

DOMINICAN REPUBLIC

Maria Teresa Acta Morales HEADRICK RIZIK ALVAREZ & FERNÁNDEZ

Juan Alcalde OMG

Melba Alcántara HEADRICK RIZIK ALVAREZ & FERNÁNDEZ

Merielin Almonte ASOCIACION DOMINICANA DE CONSTRUCTORES Y PROMOTORES DE VIVIENDA (ACOPROVI)

Merielin Almonte
Merielin Almonte Estudio Legal

Patricia Alvarez MEDINA GARRIGÓ ABOGADOS

Larry Azcona SCHAD CONSULTING

Lissette Balbuena STEWART TITLE DOMINICANA, SA

Jennifer Beauchamps JIMÉNEZ CRUZ PEÑA

Luis Eduardo Bernard GONZALEZ TAPIA ABOGADOS AND COISCOU & ASOCIADOS

Laura Bobea Medina Garrigó Abogados

Hector Breton

ASOCIACION DOMINICANA DE

CONSTRUCTORES Y PROMOTORES
DE VIVIENDA (ACOPROVI)

Ana Isabel Caceres
TRONCOSO Y CACERES

Maité Camilo

Eileen Jimenez Cantisano HEADRICK RIZIK ALVAREZ & FERNÁNDEZ

Marvin Cardoza DIRECCIÓN GENERAL DE IMPUESTOS INTERNOS

Roberto Carvajal Polanco Carvajal Polanco & Asociados SRL

Milvio Coiscou Castro Coiscou & Asociados

José Colón EDESUR

Ludovino Colón ERNST & YOUNG

Pamela Contreras

JJ Roca & Associates

Leandro Corral ESTRELLA & TUPETE

José Cruz Campillo Jiménez Cruz Peña

Jean Louis de Boyrie Asociación Dominicana de Agentes de Carga Aérea y Marítima, Inc., ADACAM

Caleb de la Rosa

Leonardo de la Rosa DYNATEC

Sarah de León Perelló HEADRICK RIZIK ALVAREZ & FERNÁNDEZ

Rosa Díaz Iménez Cruz Peña

Rafael Dickson Morales

DICKSON MORALES - ABOGADOS |

CONSULTORES

Ruben Edmead

Marítima Dominicana

Michel El-Hage
HAGECO INGENIEROS &
ARQUITECTOS

Zenon Felipe Marítima Dominicana Ingrid Fermín-Terrero

SEIBEL DARGAM HENRÍQUEZ & HERRERA

Maria Fernández A. de Pou Russin, Vecchi & Heredia Bonetti

Alejandro Fernández de Castro PWC DOMINICAN REPUBLIC

Mary Fernández Rodríguez HEADRICK RIZIK ALVAREZ &

Milagros Figuereo Job, Báez, Soto & ASOCIADOS - MEMBER OF RUSSELL BEDFORD INTERNATIONAL

Leoncio García ELECTROMECÁNICA GARCIA SRL

Gloria Gasso *OMG* Sandra Goico

SEIBEL DARGAM
HENRÍQUEZ & HERRERA
Pablo Gonzalez Tapia

GONZALEZ TAPIA ABOGADOS Fabio Guzmán-Ariza GUZMÁN-ARIZA

Marco Henriquez Asociación Dominicana de Agentes de Carga Aérea y Marítima, Inc., ADACAM

Rosa Hernandez Asociación Dominicana de Agentes de Carga Aérea y

MARÍTIMA, INC., ADACAM María Hernández ERNST & YOUNG

Paula Hernández Gonzalez Tapia Abogados

David Infante DELOITTE RD, SRL

Luis J. Jiménez Jiménez Cruz Peña

Alejandro Lama HEADRICK RIZIK ALVAREZ & FERNÁNDEZ

Paola Manon Taveras SEIBEL DARGAM HENRÍQUEZ & HERRERA Fernando Marranzini HEADRICK RIZIK ALVAREZ & FERNÁNDEZ

Carlos Marte AGENCIA DE COMERCIO EXTERIOR CM

Jesús Geraldo Martínez Alcántara Superintendencia de Bancos

Fabiola Medina MEDINA GARRIGÓ ABOGADOS

Laura Medina JIMÉNEZ CRUZ PEÑA

Vitelio Mejia Ortiz PELLERANO & HERRERA, MEMBER OF LEX MUNDI

Rodolfo Mesa Chavez Mesa & Mesa Abogados

Natia Núñez HEADRICK RIZIK ALVAREZ & FERNÁNDEZ

Ramón Ortega

Ricardo Pallerano Paradas PELLERANO & HERRERA, MEMBER OF LEX MUNDI

Arvelyn Peña Gonzalez Tapia Abogados and Coiscou & Asociados

Kaulynam Peralta EDESUR

Yakaira Pérez ERNST & YOUNG

Luisa Ericka Pèrez Hernàndez Superintendencia de Bancos

Edward Piña Fernandez

Julio Pinedo PwC Dominican Republic

Aimee Prieto
PRIETO CABRERA & ASOCIADOS

Martha Ramirez
GONZALEZ TAPIA ABOGADOS
AND COISCOU & ASOCIADOS

Sayra J. Ramirez
PRIETO CABRERA & ASOCIADOS

Alejandro Miguel Ramirez Suzaña

RAMIREZ SUZAÑA & ASOC. Eduardo Ramos E. RAMOS MOREL & ASOCS.

Reynaldo Ramos Morel RAMOS MOREL & ASOCS.

Aida Ripoll Guzmán-Ariza

Jaime Roca

JJ Roca & Associates

Solanyi Rodriguez SCHAD CONSULTING

Naomi Rodríguez HEADRICK RIZIK ALVAREZ & FERNÁNDEZ

Mariel Romero EDESUR

Katherine Rosa Jiménez Cruz Peña

Juan Rosario EDESUR

Wendy Sánchez TransUnion Dominican Republic

Felicia Santana

JJ Roca & Associates

Victor Santana Díaz Jiménez Cruz Peña Jaime Senior HEADRICK RIZIK ALVAREZ & FERNÁNDEZ

Elizabeth Silfa HEADRICK RIZIK ALVAREZ & FERNÁNDEZ

Melissa Silie Medina Garrigó Abogados

Manuel Silverio
JIMÉNEZ CRUZ PEÑA

Llilda Solano DMK Lawyers Santo Domingo

Juan Tejeda PwC Dominican Republic

Laura Troncoso OMG

Richard Troncoso DELOITTE RD, SRL

Paola Ureña Gonzalez Tapia Abogados

Robert Valdez
SCHAD CONSULTING

Gisselle Valera Florencio Jiménez Cruz Peña

Tony Vazquez Asociación Dominicana de Agentes de Carga Aérea y Marítima, Inc., ADACAM

Vilma Veras Terrero JIMÉNEZ CRUZ PEÑA

Jeannerette Vergez Soto Job, BAEZ, SOTO & ASOCIADOS - MEMBER OF RUSSELL BEDFORD INTERNATIONAL

Pedro Vilas EDESUR

Chery Zacarías
MEDINA GARRIGÓ ABOGADOS

ECUADOR

Claudio Mesias Agama Chiluisa EMPRESA ELÉCTRICA QUITO SA

Pablo Aguirre PwC Ecuador

Maria Isabel Aillon PÉREZ, BUSTAMANTE Y PONCE, MEMBER OF LEX MUNDI

Mario Armendáriz DLL LAW OFFICE

Esteban Baquero FERRERE ABOGADOS

Alberto Brown

Maria Gabriela Cando FERRERE ABOGADOS

Daniela Cifuentes CAMICON CÁMARA DE LA INDUSTRIA DE LA CONSTRUCCIÓN

Lucía Cordero Ledergerber FALCONI PUIG ABOGADOS

David Cornejo PwC Ecuador

Augusto Curillo EMPRESA ELÉCTRICA QUITO SA

Juan Carlos Darquea FERRERE ABOGADOS

Pablo Davila Jaramillo DLL LAW OFFICE

Miguel Falconi-Puig
FALCONI PUIG ABOGADOS

Andrea Fernández de Córdova *Ferrere Abogados*

Bolívar Figueroa FERRERE ABOGADOS

Paola Gachet FERRERE ABOGADOS

Martín Galarza Lanas PUENTE REYES & GALARZA ATTORNEYS-AT-LAW CIA. LTDA

Cristina García FERRERE ABOGADOS

Jaime Gordillo

Arturo Griffin Valdivieso PÉREZ, BUSTAMANTE Y PONCE, MEMBER OF LEX MUNDI

Sebastián Jarrín EQUIFAX ECUADOR BURÓ DE INFORMACIÓN CREDITICIA C.A.

María Isabel Machado FALCONI PUIG ABOGADOS

Francisco Javier Naranjo Grijalva FFDLFX

Letty Ordoñez Empresa Pública de Movilidad y Obras Públicas

Julian Pastor SEMPÉRTEGUI ONTANEDA

Andrea Pavon Vicsan Logistics SA

Ciro Pazmiño Yánez P&P Abogados

Ciro Pazmiño Zurita P&P ABOGADOS

Hernán Pérez Loose Coronel y Pérez

Rodrigo Martin Pesantes Saenz PÉREZ, BUSTAMANTE Y PONCE, MEMBER OF LEX MUNDI

Daniel Pino Arroba CORONEL Y PÉREZ

Clementina Pomar Anta BUSTAMANTE & BUSTAMANTE

Patricia Ponce Arteta
BUSTAMANTE & BUSTAMANTE

Sandra Reed-Serrano PÉREZ, BUSTAMANTE Y PONCE, MEMBER OF LEX MUNDI

Santiago Reyes DLL LAW OFFICE

Daniel Robalino-Orellana FERRERE ABOGADOS

Felipe Ron

Leonardo Sempértegui SEMPÉRTEGUI ONTANEDA

María Sol Sevilla SEMPÉRTEGUI ONTANEDA

Estefania Sigcha Orrico DLL LAW OFFICE

Andrés Terán Bustamante & Bustamante

Sebastián Yépez PwC Ecuador

Manuel Zurita
MZ SISTEMAS ELECTRICOS

V. FLECTRONICOS

EGYPT, ARAB REP.

Assiut Court

CENTRAL BANK OF EGYPT EGYPTIAN FINANCIAL SUPERVISORY AUTHORITY

Omar Abd el Salam
AL KAMEL LAW OFFICE

Mohamed Abd El-Sadek International Center for Law, Intellectual Property AND ARBITRATION (ICLIPA)

Shereen Abdallah EGYPTIAN ELECTRICITY UTILITY AND CONSUMER PROTECTION

Ibrahim Mustafa Ibrahim Abdel Khalek GENERAL AUTHORITY FOR INVESTMENT GAFI

Sara Abdelghafar Youssry Saleh & Partners

Ahmed S. Abdelnabi Youssry Saleh & Partners

Mostafa Abdel-Rahim Helmy, Hamza & Partners, MEMBER FIRM OF BAKER & MCKENZIE INTERNATIONAL

Mohamed Abdul Aziz
South Cairo Electricity
Distribution Company

Sherein Abdulla EGYPTIAN ELECTRIC UTILITY AND CONSUMER PROTECTION REGULATORY AGENCY

Nour Mostafa Abo Elella GENERAL ORGANIZATION OF EXPORT & IMPORT CONTROL

Amr Abo Elfetouh
MINISTRY OF INVESTMENT

Ahmed Abou Ali HASSOUNA & ABOU ALI Gamal A. Abou Ali

HASSOUNA & ABOU ALI Ashraf Abou Elkheir ALLIANCE LAW FIRM

Sherief Abu Saree Ministry of Housing and Urban Communities

Sayed Abuelkomsan MINISTRY OF INDUSTRY AND FOREIGN TRADE

Nermine Abulata MINISTRY OF INDUSTRY AND FOREIGN TRADE

Mona Adel Hussein TALAL ABU-GHAZALEH LEGAL (TAG-LEGAL)

Mohamed Reda Afifi Engineering Consultancies Office

Ahmed Agami

IBRACHY & PARTNERS

Mohamed Aggag

MINISTRY OF JUSTICE

Suzan Saad Ahmed AL-SAAD FOR ENGINEERING DESIGNS

Vivian Ahmed Hassan Ministry of Housing and Urban Communities

Yulia V. Akinfieva Youssry Saleh & Partners

Omnia Al Banna GOVERNMENT SERVICES DEVELOPMENT PROGRAM

Shaimaa Ali Ministry of Industry AND FOREIGN TRADE

Mahmoud AlFeki

Ashraf Alkafrawy
CAIRO ECONOMIC COURT

Osama Abd Al-Monem Ministry of Industry AND FOREIGN TRADE Naser Al-Qormani Office of the Minister of Justice for Real Estate REGISTRATION AFFAIRS

Sayed Ammar AL KAMEL LAW OFFICE

Amr Ibrahim As Sarwy MLSN Law FIRM Hoda Attia

MINISTRY OF TRANSPORT
Khaled Balbaa

KPMG HAZEM HASSAN Wagih Barakat

AAW Consulting Engineers
Mansour Boriek
ALEXANDRIA PORT AUTHORITY,

MINISTRY OF TRANSPORTATION

Mohamed Darwish

EL SAID DARWISH & PARTNERS

Amal Afifi Dawood

Reham Eissa SHARKAWY & SARHAN LAW FIRM

Abdallah El Adly

Amany El Bagoury

Mohamed Refaat El Houshi THE EGYPTIAN CREDIT BUREAU I-SCORE

Hassan El Maraashly

AAW Consulting Engineers

Aly El Shalakany SHALAKANY LAW OFFICE, MEMBER OF LEX MUNDI

Emad El Shalakany SHALAKANY LAW OFFICE, MEMBER OF LEX MUNDI Khaled El Shalakany

SHALAKANY LAW OFFICE, MEMBER OF LEX MUNDI Sherry El Shalakany SHALAKANY LAW OFFICE,

MEMBER OF LEX MUNDI
Passant El Tabei

PwC Egypt
Menna Elabdeeny
Ministry of Industry
AND FOREIGN TRADE

Salma ElAmir IBRACHY & DERMARKAR LAW FIRM

Soheir Elbanna IBRACHY & PARTNERS

Amr Eleish GENERAL AUTHORITY FOR INVESTMENT GAFI

Naser Elfarmany OFFICE OF THE MINISTER OF JUSTICE FOR REAL ESTATE REGISTRATION AFFAIRS

Samir El-Gammal MINISTRY OF INDUSTRY AND FOREIGN TRADE

Ashraf Elibrachy

IBRACHY & PARTNERS

Ihab El-Mahdy

REGISTERING PROPERTY PROJECT

Mohammad Elsayed

MINISTRY OF JUSTICE

Mostafa Elshafei

IBRACHY & PARTNERS
Emad El-Tamawy
OFFICE OF THE MINISTER OF
JUSTICE FOR REAL ESTATE

REGISTRATION AFFAIRS

Amany Elwessal Ministry of Industry AND FOREIGN TRADE

Karim Emam PwC Egypt

Shahdan Essam TALAL ABU-GHAZALEH LEGAL (TAG-LEGAL)

Mariam Fahmy SHALAKANY LAW OFFICE, MEMBER OF LEX MUNDI

Hazem Fathi Hassouna & Abou Ali

Osama Fathy Laws Answer

Sheren Foad EGYPTIAN ELECTRICITY HOLDING COMPANY

Tamim Foda
AL KAMEL LAW OFFICE

Tarek Gadallah

IBRACHY & PARTNERS

Mahmoud Gamal El-Din MINISTRY OF INDUSTRY AND FOREIGN TRADE

Merna George Youssry Saleh & Partners

Mohamed Gomaa Ali Ministry of Industry AND FOREIGN TRADE

Mohamed H. El Ehwany AL KAMEL LAW OFFICE

Dalia Habib THE EGYPTIAN CREDIT BUREAU I-SCORE

Farah Ahmed Haggag MINISTRY OF INDUSTRY AND FOREIGN TRADE

Hany Hanna MINISTRY OF JUSTICE

Mahmoud Hany Sharkawy & Sarhan Law Firm

Nafisa Mahmoud Hashem Ministry of Housing and Urban Communities

Mohamed Hashish
SOLIMAN, HASHISH AND PARTNERS

Dina Hassan Shalakany Law Office, MEMBER OF LEX MUNDI

Mohab Hassan HELMY, HAMZA & PARTNERS, MEMBER FIRM OF BAKER & MCKENZIF INTERNATIONAL

Tarek Hassib
AL KAMEL LAW OFFICE

Mostafa Helmy

IBRACHY & PARTNERS

Omneia Helmy FACULTY OF ECONOMICS AND POLITICAL SCIENCE, CAIRO UNIVERSITY

Taher Helmy
HELMY, HAMZA & PARTNERS,
MEMBER FIRM OF BAKER &
MCKENZIE INTERNATIONAL

Mohamed Hisham Hassan MINISTRY OF INVESTMENT

Ramy Hussein MINISTRY OF INVESTMENT

Ahmed I. Hegazy THE LAW OFFICES OF IBRAHIM HEGAZY

Badawi Ibrahim Ministry of Industry AND FOREIGN TRADE Mohamed Kafafi THE EGYPTIAN CREDIT BURFAU I-SCORE

Ahmed Kamal GOVERNMENT SERVICES DEVELOPMENT PROGRAM

Omar Sherif Kamal El Din Shalakany Law Office, MEMBER OF LEX MUNDI

Khaled Sherif Kamal El Dine SHALAKANY LAW OFFICE, MEMBER OF LEX MUNDI

Mohamed Kamel
AL KAMEL LAW OFFICE

Rasheed Kamel AL KAMEL LAW OFFICE

Mohanad Khaled BDO KHALED & Co.

Taha Khaled BDO KHALED & Co.

Gomaa M. Madny MINISTRY OF TRADE AND INDUSTRY

Lamia Mahgoub PwC EGYPT

Ahmed Makky SHALAKANY LAW OFFICE, MEMBER OF LEX MUNDI

Mustafa Makram BDO KHALED & Co.

Abdel Monam Mattar EGYPTIAN TAX AUTHORITY

Hassan Fahmy Mohamed GENERAL AUTHORITY FOR INVESTMENT GAFI

Yasmin Mohamed Mahran TALAL ABU-GHAZALEH LEGAL (TAG-LEGAL)

Ola Mohammed Hassan TALAL ABU-GHAZALEH LEGAL (TAG-LEGAL)

Eman Mohey Hassouna & Abou Ali

Alia Monieb

IBRACHY & PARTNERS

Hossam Mostafa Ali Hossam Avocat

Yousr Mounib Ministry of Industry AND FOREIGN TRADE

Marina Mouris

IBRACHY & DERMARKAR LAW FIRM

Youssef Nassef
AL KAMEL LAW OFFICE

Shimaa Omar READYMADE GARMENTS EXPORT COUNCIL

Alya Rady Ministry of Industry AND FOREIGN TRADE

Ahmad Bahaa Rashed AM Law FIRM

Ahmed Nour El-Din Rashed DENTONS

Mayar Rashed Youssry Saleh & Partners

Mirna Saad Youssry Saleh & Partners

Doaa Mohamed Ahmed Sangak EGYPTIAN TAX AUTHORITY

Karim Sarhan SHARKAWY & SARHAN LAW FIRM

Muhammad Omar Sarwy

Mohamed Serry
SERRY LAW OFFICE

Doaa M. Shabaan International Center for LAW, Intellectual Property AND ARBITRATION (ICLIPA)

Mohamed Shafik
MINISTRY OF INDUSTRY
AND FOREIGN TRADE

Mohammad Shamroukh
Ministry of Justice

Sharif Shihata SHALAKANY LAW OFFICE, MEMBER OF LEX MUNDI

Zeinab Shohdy Khodeir, Nour, & Taha Law Firm (In Association with AL Tamimi & Company)

Shaimaa Solaiman CHALLENGE LAW FIRM

Frédéric Soliman Soliman, Hashish and Partners

Hesham Soliman MEDSTAR FOR TRADING & STEVEDORING CO. SAE

Ehab Taha IBRACHY & PARTNERS

Mamdouh Taha GENERAL ORGANIZATION OF EXPORT & IMPORT CONTROL

Hatem Waheed
EGYPTIAN ELECTRICITY UTILITY
AND CONSUMER PROTECTION

Nabil A.B. Yehia CAIRO UNIVERSITY

Darah Zakaria SHALAKANY LAW OFFICE, MEMBER OF LEX MUNDI

Mona Zobaa GENERAL AUTHORITY FOR INVESTMENT GAFI

EL SALVADOR

LEÓN SOL ARQUITECTOS

Miguel Angel Aguilar ALE CARGO SA DE CV

Francisco Armando Arias Rivera

ARIAS & MUÑOZ

Mauricio Bernal

AES EL SALVADOR

Abraham Bichara AES EL SALVADOR

Rafael Burgos Arias & Muñoz

Hazel Alexandra Cabezas AGUILAR CASTILLO LOVE

Juan Cabezas JC ELECTRICISTA

Alexander Cader PwC EL SALVADOR

Claudia Castellanos La OFICINA DE PLANIFICACIÓN DEL ÁREA METROPOLITANA DE SAN SALVADOR (OPAMSS)

Carlos Roberto Alfaro Castillo AGUILAR CASTILLO LOVE

Christian Castro AES EL SALVADOR

Armando Chacon LEXINCORP

Walter Chávez GOLD SERVICE Eduardo Iván Colocho Catota Innovations & Integrated Solutions, SA de CV

Luis Alfredo Cornejo Martínez Cornejo & Umaña, Ltda DE CV - MEMBER OF RUSSELL BEDFORD INTERNATIONAL

Celina Cruz La Oficina de Planificación del Área Metropolitana de San Salvador (OPAMSS)

Porfirio Díaz Fuentes DLM, ABOGADOS, NOTARIOS & CONSULTORES

Lorena Dueñas Superintendencia del Sistema Financiero

David Ernesto Claros Flores GARCÍA & BODÁN

Enrique Escobar LEXINCORP

Guillermo Escobar LEXINCORP

Pablo Espinoza
DLM, ABOGADOS,
NOTARIOS & CONSULTORES

Roberta Gallardo de Cromeyer ARIAS & MUÑOZ

Edwin Gálvez AES EL SALVADOR

Raúl González Consejo Nacional de Energía (CNE)

Antonio Guirola Moze LEXINCORP

America Hernandez ALE CARGO SA DE CV

Luis Roberto Hernández Arita HERNÁNDEZ ARITA INGENIEROS

Sandra Hernandez de Cabezas CENTRAL LAW (EL SALVADOR)

Hexiell Jarquin
DLM, ABOGADOS,
NOTARIOS & CONSULTORES

Thelma Dinora Lizama de Osorio SUPERINTENDENCIA DEL SISTEMA FINANCIERO

Martha de Jesús López Méndez Guandique Segovia Quintanilla - LatamLex

Mario Lozano Arias & Muñoz

Diego Martin-Menjivar Consortium Centro América Abogados

Astrud María Meléndez Asociación Protectora de Créditos de El Salvador (PROCREDITO)

Claudia Meléndez de Solis PACHECO COTO

José Walter Meléndez Ramírez Dirección General de Aduanas, Ministerio de Hacienda de El Salvador

Miriam Eleana Mixco Reyna GOLD SERVICE

Fernando Montano Arias & Muñoz

Maria Francisca Montenegro GARCÍA & BODÁN

Jose Navas ALL World Cargo, SA DE CV Luis Orlando Liévano Instituto Salvadoreño de LA Construcción - ISC

Geraldine Palma AES EL SALVADOR Sergio Perez AES EL SALVADOR

Mónica Pineda Machuca PACHECO COTO

Ana Patricia Portillo Reyes Guandique Segovia Quintanilla - LatamLex

Carlos Roberto Rodriguez Consortium Centro América Abogados

Otto Rodríguez Salazar BENJAMÍN VALDEZ & ASOCIADOS

Kelly Beatriz Romero
NASSAR ABOGADOS

Jaime Salinas García & Bodán

Oscar Samour
Consortium Centro
América Abogados

Ernesto Sánchez *Arias & Muñoz*

Oscar Torres *GARCÍA & BODÁN* Mauricio Antonio Urrutia

Urrutia Superintendencia del Sistema Financiero

Julio Vargas García & Bodán

EOUATORIAL GUINEA

CONSTRUCCIONES VINGUEMA

N.J. Ayuk CENTURION LLP

Irene Balaguer Delgado L&S ABOGADOS

Francisco Campos Braz

Keseena Chengadu CENTURION LLP Gustavo Ndong Edu

Afri Logistics

Angel-Francisco Ela Ngomo
Nchama

JUZGADO DE INSTRUCCION DE BATA
Philippe Fouda Fouda
PEAC CAMPRODU

Javier Iñiguez PWC EQUATORIAL GUINEA

Marcel Jeutsop Soraia Lacerda *MIRANDA ALLIANCE*

Sébastien Lechêne PwC Equatorial Guinea Marta López-Pena González

L&S ABOGADOS

Angel Mba Abeso
CENTURION I I P

Carl Mbeng
CENTURION LLP

Paulino Mbo Obama OFICINA DE ESTUDIEOS - ATEG

Ponciano Mbomio Nvo GABINETE JURIDICO

Jose Emilio Ndong
ABUY ASESORES

Honorio Ndong Obama ATTORNEY-AT-LAW Nanda Nzambi PWC EQUATORIAL GUINEA

Jacinto Ona

Cristina Sánchez Cosme CENTURION LLP

Raquel Teresa Serón Calvo L&S ABOGADOS

ERITREA

Senai Andemariam BERHANE GILA-MICHAEL LAW FIRM

Berhane Gilamichael BERHANE GILA-MICHAEL LAW FIRM

Victor Majani PARKER RANDALL EA - CERTIFIED PUBLIC ACCOUNTANTS

Mewael Tekle DEPARTMENT OF ENERGY

ESTONIA

Angela Agur NJORD LAW FIRM

Aet Bergmann BNT ATTORNEYS-AT-LAW ADVOKAADIBÜROO OÜ

Ülleke Eerik ESTONIAN LAND BOARD

Kelli Eilart ADVOKAADIRÜROO SORAINEN AS

Alger Frs AË PROJEKTI INSENER

Carri Ginter ADVOKAADIRÜROO SORAINEN AS

Janek Hamidžanov METAPRINT LTD.

Kristjan Hänni KAWF KAPITAI

Andres Juss ESTONIAN LAND BOARD

Frica Kaldre HOUGH, HUTT & PARTNERS OÜ

Kadri Kallas ADVOKAADIRÜROO SORAINEN AS

Katre Kasepold ESTONIAN LOGISTICS AND FREIGHT

FORWARDING ASSOCIATION Jevgeni Kazutkin

HOUGH, HUTT & PARTNERS OÜ Kätlin Klaos

PwC Estonia Igor Kostjuk

HOUGH, HUTT & PARTNERS OÜ

Villu Kõve Tania Kriisa

ESTONIAN SUPREME COURT

PWC FSTONIA Timo Kullerkupp NJORD LAW FIRM

Paul Künnap ADVOKAADIBÜROO SORAINEN AS Siiri Kuusik NJORD LAW FIRM Martti Lemendik

METAPRINT I TO Hannes Lentsius PWC ESTONIA

Tanel Lillesaar **ASTORFI**

Kerstin Linnart ALIANCE OF INDEPENDENT LEGAL ADVISERS

Berit Loog MINISTRY OF JUSTICE

Karin Madisson ADVOKAADIBÜROO SORAINEN AS

Kaps Meelis ELEKTRILEVI OÜ

Veiko Meos KREDIIDIINFO AS Teele Mikk

Advokaadibüroo SORAINEN AS Sandra-Kristin Noot RAIDLA ELLEX

ADVOKAADIBÜROO ÖÜ Arne Ots

RAIDIA FILEX Advokaadibüroo OÜ Olavi Ottenson

DELOITTE ADVISORY AS

Hanna Pahk ADVOKAADIBÜROO SORAINEN AS

Kirsti Pent LAW OFFICE FORT

Kaitti Persidski ESTONIAN CHAMBER OF NOTARIES

Tõnu Roosve Elektrilevi ÖÜ **Einar Rosin**

KPMG BALTICS OÜ Kertu Ruus ADVOKAADIBÜROO

SORAINEN AS Tuuli Saarits

BNT ATTORNEYS-AT-LAW Advokaadibüroo OÜ Piret Saartee

CENTRE OF REGISTERS & INFORMATION SYSTEMS

Katrin Sarap NJORD LAW FIRM Veronika Selge LAW OFFICE FORT

Lisette Suik ADVOKAADIBÜROO SORAINEN AS

Maria Teder RAIDLA ELLEX Advokaadibüroo OÜ

Triin Tigane ADVOKAADIBÜROO SORAINEN AS

Triin Toom **ADVOKAADIBÜROO** SORAINEN AS

Veikko Toomere NJORD LAW FIRM

Neve Uudelt ALIANCE OF INDEPENDENT LEGAL ADVISERS

Frle Uus KPMG BALTICS OÜ Hannes Vallikivi

LAW OFFICE TARK GRUNTE SUTKIENE Ivo Vanasaun

DELOITTE ADVISORY AS Paul Varul PRIMUS ATTORNEYS-AT-LAW

Anne Veerpalu NJORD LAW FIRM Peeter Viirsalu PRIMUS ATTORNEYS-AT-LAW

ETHIOPIA

ERNST & YOUNG

Dagnachew Tesfaye Abetew DAGNACHEW TESFAYE AND MAHLET MESGANAW LAW OFFICE

Abdella Ali ABDELLA ALI LAW OFFICE

Dihaha Amensissa

Gebre Amlak TADESSE KIROS LAW OFFICE

Hailemariam Tesfaye Asnake HAILEMARIAM TESFAYE LAW OFFICE

Yodit Assefa THE MOTOR & ENGINEERING COMPANY

Filipos Aynalem LAWYER

Nega Binalfew BINALFEW LAW FIRM

Semere Wolde Bonger NATIONAL BANK OF ETHIOPIA

Hailu Burayu LAWYER

Marina Bwile TESHOME GABRE-MARIAM BOKAN LAW FIRM

Abinet Damtachew CONSTRUCTION PROXY

Yonas Kidane Demiyesus DASHEN BANK S.C.

Fekadu Gebremeskel FEKADU PETROS LEGAL SERVICE

Asheber Hailesilassie TRANS ETHIOPIA PLC - TEPLCO

Nuru Hassen TRANS ETHIOPIA PLC - TEPLCO

Yosef Kebede DASHEN BANK S.C.

Belay Ketema BFLAY KETEMA LAW OFFICE

Tadesse Kiros TADESSE KIROS LAW OFFICE

Mehrteab Leul MEHRTEAB LEUL & ASSOCIATES

Tamrat Assefa Liban TAMRAT ASSEFA LIBAN LAW OFFICES

Getnet Yawkal Mebratu GETNET YAWKAL MEBRATU

Alem Mengsteab ETHIOPIAN ĞENERAL

INSTALLATION SUPPLY Mahlet Mesganaw Getu MAHLET MESGANAW LEGAL

ADVISORY OFFICE Getu Shiferaw

MEHRTEAB LEUL & ASSOCIATES Mekdes Shiferaw GREEN INTERNATIONAL

LOGISTIC SERVICES Ameha Sime Амена SIME В.С.

L.H. Solomon NET ENGINEERING CONSULTANCY

Mesfin Tafesse MESFIN TAFESSE AND Associates Law Office

Brook Tefera BIGAR ARCHITECTURE AND ENGINFERING

Amanuel Teshome AMAN & PARTNERS

Gizeshwork Tessema GIZE PLC

Wossenyeleh Tigu MESFIN TAFESSE AND Associates Law Office

Shimelis Tilahun NET CONSULT

Emebet Worku Getahun Worku LAWYER

Mekidem Yehiyes MESFIN TAFESSE AND Associates Law Office

Sintayehu Zeleke FIRST INSTANCE FEDERAL COURT

David Aidney WILLIAMS & GOSLING LTD.

Eddielin Almonte PWC FIII Nicholas Barnes

MUNRO LEYS

Nehla Basawaiya MUNRO LEYS

Suresh Chandra MC LAWYERS William Wylie Clarke

HOWARDS LAWYERS Lawrence Fung MUNRO LEYS

Jerome Kado PWC FIII

Viren Kapadia SHERANI & CO. Netani Kau

SUVA CITY COUNCIL Mohammed Afzal Khan KHAN & CO BARRISTERS &

SOLICITORS **Emily King** MUNRO LEYS

Peter Ian Knight CROMPTONS SOLICITORS

Roneel Lal WILLIAMS & GOSLING LTD.

Taina Leweny

Hemendra Nagin SHERANI & CO

Jon Orton ORTON ARCHITECTS Pradeep Patel

BDO Nilesh Prasad MITCHELL, KEIL & ASSOCIATES

Ramesh Prasad Lal CARPENTERS SHIPPING

Mele Rakai SHERANI & CO. Rahul Ral

CARPENTERS SHIPPING Abhi Ram

COMPANIES REGISTRAR Jagindar Singh CARPENTERS SHIPPING

Shelvin Singh SHELVIN SINGH LAWYERS

Narotam Solanki PwC Fiji

Eparama Tawake FIJI ELECTRICITY AUTHORITY

Nancy Toganivalu Toganivalu Valenitabua BARRISTERS & SOLICITORS

Vulisere Tukama SUVA CITY COUNCIL

Jay Udit HOWARDS LAWYERS

Eddie Yuen WILLIAMS & GOSLING LTD.

FINLAND

Manne Airaksinen ROSCHIER ATTORNEYS LTD.

Timo Airisto WHITE & CASE

Roope Apponen HELEN SÄHKÖVERKKO OY

Petri Avikainen ASIANA IOTO IMISTO WHITE & CASE OY

Johanna Ellonen ROSCHIER ATTORNEYS LTD.

Maria Eskola PWC FINLAND

Maria Fagerström-Ryder ASIANAJOTOIMISTO WHITE & CASE OY

Elina Finnilä PWC FINLAND

Oona Fromholdt CASTRÉN & SNELLMAN ATTORNEYS LTD.

Emma Grönroos KROGERUS ATTORNEYS LTD.

Esa Halmari HEDMAN PARTNERS

Johanna Haltia-Tapio HANNES SNELLMAN ATTORNEYS LTD.

Joni Hatanmaa HEDMAN PARTNERS Seppo Havia

DITTMAR & INDRENIUS Harri Hirvonen PwC FINLAND

Lauri Ignatius ROSCHIER ATTORNEYS LTD.

Nina Isokorpi

ROSCHIER ATTORNEYS LTD. Lauri Jääskeläinen BUILDING CONTROL DEPARTMENT

OF THE CITY OF HELSINKI Pekka Jaatinen CASTRÉN & SNELLMAN

ATTORNEYS LTD. Sarianna Järviö ASIANAJOTOIMISTO WHITE & CASE OY

Johanna Jarvinen

PANALPINA AB Juuso Jokela SUOMEN ASIAKASTIETO OY

Vilia Juvonen PWC FINLAND Mika Karpinnen HANNES SNELLMAN ATTORNEYS LTD

Milla Kokko-Lehtinen PWC FINLAND Kaisa Lamppu

PWC FINI AND

Ina Lehto
FINNISH ENERGY INDUSTRIES

Anna-Ilona Lehtonen Roschier Attorneys Ltd.

Pertteri Leinonen

Jan Lilius
HANNES SNELLMAN
ATTORNEYS LTD.
Patrik Lindfors

LINDFORS & Co., ATTORNEYS-AT-LAW LTD.

Patrick Lindgren
LAW OFFICE ADVOCARE

Olli Mäkelä Hannes Snellman Attorneys Ltd.

Kimmo Mettälä Krogerus Attorneys Ltd.

Linda Miettinen
EVERSHEDS ATTORNEYS LTD.

Marta Monteiro
HANNES SNELLMAN
ATTORNEYS LTD.

Eeva-Leena Niemelä Roschier Attorneys Ltd.

Jani Pitkänen Eversheds Attorneys Ltd.

Mikko Rajala

BIRD & BIRD ATTORNEYS LTD.
Ingrid Remmelgas

ROSCHIER ATTORNEYS LTD.

Jasse Ritakallio

LINDFORS & CO, ATTORNEYS-AT-LAW LTD.

Peter Salovaara

EVERSHEDS ATTORNEYS LTD.

Claus Schmidt PANALPINA WORLD TRANSPORT

Petri Seppälä PwC FINLAND

Nikolas Sjöberg Krogerus Attorneys Ltd.

Aatos Solhagen Asianajotoimisto White & Case Oy

Dina Stolt ROSCHIER ATTORNEYS LTD.

Petri Taivalkoski Roschier Attorneys Ltd.

Tanja Törnkvist ASIANAJOTOIMISTO WHITE & CASE OY

Tuuli Vapaavuori-Vartiainen EVERSHEDS ATTORNEYS LTD.

Seija Vartiainen PwC FINLAND

Marko Vuori Krogerus Attorneys Ltd.

Gunnar Westerlund ROSCHIER ATTORNEYS LTD.

FRANCE

AIR CARGO INTERNATIONAL GROUP

COMMISSION DE RÉGULATION DE L'ENERGIE

EAU DE PARIS

MAIRIE DE PARIS Nadhia Ameziane

Alexandre Avrillon
GONDRAN DE ROBERT AVOCATS

Nicolas Barberis ASHURST LLP Julien Bellapianta
ATS INTERNATIONAL

Florence Bequet-Abdou PwC Société d'Avocats

Sylvain Bergès Paul Hastings

Vincent Berthat SCP BERTHAT-SCHIHIN-DUCHANOY-HERITIER

Pierre Binon

Andrew Booth
Andrew Booth Architect

Guillaume Bordier

Isabelle-Victoria Carbuccia IVCH PARIS

Frédéric Cauvin PwC Société d'Avocats

Georges Cavalier
PwC Société D'AVOCATS

Gwendal Chatain
PwC Société d'Avocats
Jean-Pierre Clavel

SCP JEAN-PIERRE CLAVEL
Jean-Paul Decorps

ETUDE MAÎTRE JEAN-PAUL DECORPS

Marie d'Ocagne DLA PIPER FRANCE LLP

Florence Druesne SCP JEAN-PIERRE CLAVEL

Segolene Dufetel MAYER BROWN INTERNATIONAL LLP

Jean-Marc Dufour FRANCE ECOMMERCE INTERNATIONAL

Philippe Durand PwC Société d'Avocats

Olivier Everaere AGENCE EPURE SARL

Benoit Fauvelet
BANQUE DE FRANCE

Ingrid Fauvelière JEANTET AARPI

Ivan Féron

PWC SOCIÉTÉ D'AVOCATS

Lionel Galliez Conseil Supérieur du Notariat (Paris)

Nassim Ghalimi VEIL JOURDE

Jacques Gondran de Robert GONDRAN DE ROBERT AVOCATS

Pierre-Edouard Gondran de Robert

GONDRAN DE ROBERT AVOCATS

Régine Goury

MAYER BROWN INTERNATIONAL LLP

François Grenier Frederic Gros

JONES DAY
Kevin Grossmann

CABINET GROSSMANN

Jérôme Halphen

DLA PIPER FRANCE LLP

Karl Hepp de Sevelinges JEANTET AARPI

Michael Jaffe PwC Société d'Avocats

Marc Jobert Jobert & Associés Laurent Karila Karila

Abdelmalek Kherbachene BOUCHEMLA LANOUAR & ASSOCIÉS

Kaela Kim CAPSTAN Paul Lafuste

Mohamed Lanouar
BOUCHEMLA LANOUAR & ASSOCIÉS

Daniel Arthur Laprès AVOCAT À LA COUR D'APPEL DE PARIS

Vanessa Li DLA PIPER FRANCE LLP

Florian Linditch
GONDRAN DE ROBERT AVOCATS

Olivier Lopez
COHEN & GRESSER, AARPI

Elsa Lourdeau
Mayer Brown International LLP

Alexandre Majbruch

Wladimir Mangel
MAYER BROWN INTERNATIONAL LLP

Lucie Maurice PwC Société d'Avocats

Frederic Mercier Mathez Transports Internationaux S.A

Nathalie Morel

Mayer Brown International ILP

Thierry Morgant
PwC Societé d'Avocats

Wye-Peygn Morter
MAYER BROWN INTERNATIONAL LLP

Lamia Naamoune Bouchemla Lanouar & Associés

Michel Nisse
PWC Société d'Avocats

Arnaud Pelpel PELPEL AVOCATS

Thomas Philippe Mayer Brown International LLP

Nathalène Pierard Gondran de Robert Avocats

Vanessa Raindre Transparence - member of Russell Bedford International

Pierre-Yves Rossignol FIABCI, THE INTERNATIONAL REAL ESTATE FEDERATION

Philippe Roussel Galle
Université Paris Descartes

Hugues Roux
BANQUE DE FRANCE

Maxime Simonnet

Johannes Singelnstein RACINE AVOCATS

Isabelle Smith Monnerville SMITH D'ORIA

Camille Sparfel

Jean Tarrade Conseil Supérieur du Notariat (Paris)

Steven Theallier
Mayer Brown International LLP

Lucas Vergnaud

GONDRAN DE ROBERT AVOCATS

François Vergne
GIDE LOYRETTE NOUEL,
MEMBER OF LEX MUNDI

Ronène Zana PwC Société d'Avocats

Mathias Zenou PwC SociÉTÉ D'AVOCATS

Claire Zuliani Transparence - member of Russell Bedford International

GABON

JOHN W. FFOOKS & CO., MEMBER OF BOWMAN GILFILLAN AFRICA GROUP

Jean-Pierre Bozec PROJECT LAWYERS Jean Paul Camus SOCIÉTÉ D'ENERGIE ET D'EAU

DU GABON (SEEG)

Myriam Diallo

PANALPINA TRANSPORTS

MONDIAUX GABON

Anaïs Edzang Pouzere PRICEWATERHOUSECOOPERS TAX & LEGAL SA

Gilbert Erangah ETUDE Maître Erangah

Augustin Fang
CABINET AUGUSTIN FANG

Philippe Fouda Fouda BEAC CAMEROON

Athanase Ndoye Loury

SYNDIC JUDICIAIRE

Pélagie Massamba Mouckocko

PRICEWATERHOUSECOOPERS
TAX & LEGAL SA

Jean-Joel Mebaley

DESTINY EXECUTIVES ARCHITECTS -AGENCE DU BORD DE MER

Célestin Ndelia
ETUDE MAÎTRE NDELIA CÉLESTIN
Clotaire N'dong

Clotaire N'dong MINISTÈRE DE L'ÉCONOMIE, DU COMMERCE, DE L'INDUSTRIE ET DU TOURISME

Ruben Mindonga Ndongo

Thierry Ngomo ARCHI PRO INTERNATIONAL

Lubin Ntoutoume
CABINET SCP NTOUTOUME
ET MEZHER

Josette Cadie Olendo

Fulgence Ongama TRIBUNAL DE PREMIÈRE INSTANCE DE LIBREVILLE

Marie-Jose Ongo Mendou BUSINESS CONSULTING

Laurent Pommera
PRICEWATERHOUSECOOPERS
TAX & LEGAL SA

Christophe Adrien Relongoué PRICEWATERHOUSECOOPERS TAX & LEGAL SA

Erwan Rouxel Société d'Energie et d'Eau Du Gabon (SEEG)

Fabien Tannhof Société d'Energie et d'Eau DU GABON (SEEG)

GAMBIA. THE

Lamin A.K. Touray
ATTORNEY GENERAL
CHAMBERS OF GAMBIA

Victoria Andrews
FARAGE ANDREWS LAW PRACTICE

Malick Bah National Environment Agency

Amie N.D. Bensouda

AMIE BENSOUDA & Co.

Lamin B.S. Camara

DANDIMAYO LAW CHAMBERS

Ida Denise Drameh
IDA D. DRAMEH & ASSOCIATES

Loubna Farage
FARAGE ANDREWS LAW PRACTICE

Dzidzedze Fiadjoe PwC Ghana

Alexander Fiifi-Yankson

Sarane Hydara Mahfous Engineering Consultants

Lamin S. Jatta
ACCORD ASSOCIATES

Sulayman Jobe
DT Associates, Independent
Correspondence Firm
of Deloite Touche
Tohmatsu Limited

Sulayman M. Joof S.M. Joof AGENCY

Abdoullah Konateh
MAHFOUS ENGINEERING
CONSULTANTS

George Kwatia

Omar Njie Law Firm Omar Njie

Baboucarr Owl
NATIONAL WATER AND
ELECTRICITY COMPANY LTD.

Janet Ramatoulie Sallah-Njie
TORODO CHAMBERS

Aji Penda B. Sankareh
DT Associates, Independent
Correspondence Firm
of Deloite Touche
Tohmatsu Limited

Bakary Sanneh
DEPARTMENT OF PHYSICAL
PLANNING AND HOUSING

Yassin Senghore
SENGHORE LAW PRACTICE

Mama Fatima Singhateh ATTORNEY GENERAL CHAMBERS OF GAMBIA

LAWYER Salieu Taal

TEMPLE LEGAL PRACTITIONERS
Kimbeng T. Tah
ATTORNEY GENERAL
CHAMBERS OF GAMBIA

Hawa Sisay-Sabally

GEORGIA

Mgaloblishvili, Kipiani, Dzidziguri (MKD) Law Firm

Wakhtang Alania SOFMAR SHIPPING AGENCY

Marekh Amirashvili Amırashvili, Gogishvili & Shengelia AGS

Kakhaber Arabidze Arco Ltd.

Niko Bakashvili Bakashvili and Company Nino Bakhia National Agency of Public Registry

Mikheil Baliashvili Architectural Bureau

Giorgi Begiashvili BEGIASHVILI & Co. LIMITED LAW OFFICES

Lasha Beraia RUSTAVI METALLURGICAL PLANT

Tatia Berekashvili MINISTRY OF JUSTICE

Revaz Beridze Eristavi & Partners

Nino Bezhitashvili MINISTRY OF ECONOMY AND SUSTAINABLE DEVELOPMENT

Temur Bolotashvili TBILISI MUNICIPALITY CITY HALL

Aleksandre Cheishvili JSC TBC BANK

Giorgi Chichinadze Ministry of Economy and Sustainable Development

Mikheil Daushvili ECONOMIC COUNCIL ADMINISTRATION (GOVERNMENT OF GEORGIA)

Khatia Esebua Alliance Group Holding

Mariam Gabashvili Eristavi & Partners

Teymuraz Gamrekelashvili TELASI

Teona Gaprindashvili Nodia, Urumashvili & Partners

Rusudan Gergauli LEGAL PARTNERS ASSOCIATED (LPA) LLC

Givi Giorgadze
Investors Council

Lasha Gogiberidze BGI LEGAL

Alexander Gomiashvili

JSC CREDIT INFO GEORGIA

Goga Gujejiani Kaukasus Transport Logistik

Nana Gurgenidze LEGAL PARTNERS ASSOCIATED (LPA) LLC

Batu Gvasalia NATIONAL AGENCY OF PUBLIC REGISTRY

David Javakhadze Ministry of Economy and Sustainable Development

Revaz Javelidze Colibri Law Firm

George Jugeli Investors Council

David Kakabadze Colibri Law Firm

Grigol Kakauridze MINISTRY OF ECONOMY AND SUSTAINABLE DEVELOPMENT

Ana Kamkhadze Eristavi & Partners

Nino Khachapuridze Ministry of Economy and Sustainable Development

Mari Khardziani National Agency of Public Registry

Nino Khoperia Notary Chamber of Georgia Dachi Kinkladze Georgia Revenue Service

Sergi Kobakhidze PwC Georgia

Aieti Kukava Alliance Group Holding

Sophio Kurtauli National Bureau of Enforcement

Nino Kvinikadze Nodia, Urumashvili & Partners

Archil Lezhava LEGAL PARTNERS ASSOCIATED (LPA) LLC

Tea Loladze Ministry of Economy and Sustainable Development

Mirab-Dmitry Lomadze

Sofia Machaladze ERISTAVI & PARTNERS

Irakli Mamaladze Tegeta Motors

Jaba Mamulashvili BEGIASHVILI & CO. LIMITED LAW OFFICES

Marekh Merabishvili Office of the Business Ombudsman of Georgia

Salome Meunargia LEGAL PARTNERS ASSOCIATED (LPA) LLC

Roin Migriauli LAW OFFICE MIGRIAULI & PARTNERS

la Mikhelidze Georgia Revenue Service

Tamar Morchiladze

Kakhaber Nariashvili

Sophie Natroshvili BGI LEGAL

Levan Nikoladze LEGAL PARTNERS ASSOCIATED (LPA) LLC

Gamkrelidze Nikoloz
CAUCASTRANSEXPRESS LTD.

Lasha Nodia Nodia, Urumashvili & Partners

Tamta Nutsubidze BEGIASHVILI & Co. LIMITED LAW OFFICES

Maia Okruashvili GEORGIAN LEGAL PARTNERSHIP

Papuna Papiashvili National Bureau of Enforcement

Simon Parsons PwC Georgia

Tamara Pkhakadze The Universal Consulting

Tsisnami Sabadze Ministry of Economy and Sustainable Development

Natia Sakhokia National Bureau of Enforcement

Giorgi Salakaia NATIONAL BUREAU OF ENFORCEMENT

Joseph Salukvadze TBILISI STATE UNIVERSITY

Manzoor Shah GLOBALINK LOGISTICS GROUP Tea Sonishvili Ministry of Economy and Sustainable Development

Giorgi Tavartkiladze DELOITTE

Tamara Tevdoradze BGI LEGAL

Antonina Tselovalnikova GIANTI LOGISTICS

Khatuna Turmanidze NATIONAL BUREAU OF ENFORCEMENT

Samson Uridia Georgia Revenue Service

Zviad Voshakidze TELASI

GERMANY

STROMNETZ BERLIN GMBH

VATTENFALL BERLIN

Daja Apetz-Dreier

Judith Becker REED SMITH LLP

Mark Bekker BEKKER LOGISTICA

Henning Berger WHITE & CASE Eva Bergmann

SCHUFA HOLDING AG
Philipp Johannes Bergmann
REED SMITH LLP

Jennifer Bierly GSK STOCKMANN + KOLLEGEN

Tom Braegelmann DLA PIPER UK LLP

Jan Bunnemann *DLA PIPER UK LLP* Thomas Büssow

PWC GERMANY

Andreas Eckhardt

PRICEWATERHOUSECOOPERS

LEGAL AKTIENGESELLSCHAFT

RECHTSANWALTSGESELLSCHAFT Alexander Freiherr von Aretin GRAF VON WESTPHALEN RECHTSANWÄLTE PARTNERSCHAFT

Andrea Gruss
Merget + Partner

Klaus Günther *Oppenhoff & Partner*

Daniel Hacker PRICEWATERHOUSECOOPERS LEGAL AKTIENGESELLSCHAFT RECHTSANWALTSGESELLSCHAFT

Marc Alexander Häger Oppenhoff & Partner

Nadine Haubner Mayer Brown LLP

Tina Hoffmann

Mayer Brown LLP

Götz-Sebastian Hök Dr. Hök Stieglmeier & Partner

Ralph Hummel Avocado Rechtsanwälte

Wiebke Jakob DLA PIPER UK LLP

Markus Jakoby Jakoby Rechtsanwälte

Peter Jark DLA PIPER UK LLP Helmuth Jordan

JORDAN & WAGNER RECHTSANWALTSGESELLSCHAFT MBH Wladimir Kern PwC GERMANY

Johann Klein
BEEH & HAPPICH GMBH MEMBER OF RUSSELL
BEDEORD INTERNATIONAL

Artur Korn REED SMITH LLP

Ernst-Otto Kuchenbrandt DEUTSCHE BUNDESBANK

Stefan Kuhl MAYER BROWN LLP Baerbel Kuhlmann

ERNST & YOUNG
Andreas Lange

MAYER BROWN LLP
Sabine Läufer
SCHUFA HOLDING AG

Peter Limmer
NOTARE DR. LIMMER &
DR. FRIEDERICH

Rene Lochmann
REED SMITH LLP

Mario Maier Orrick, Herrington & Sutcliffe LLP

Sabine Malik SCHUFA HOLDING AG

Nora Matthaei *Avocado Rechtsanwälte* Jan Geert Meents

DLA PIPER UK LLP
Werner Meier
KING & SPALDING LLP

Daniel Meier-Greve
PRICEWATERHOUSECOOPERS
LEGAL AKTIENGESELLSCHAFT
RECHTSANWAITSGESFLISCHAFT

Frank Mizera REED SMITH LLP

Marius Moeller PwC GERMANY

Wolfgang Nardi Kirkland & Ellis LLP GERMANY MUNICH

Dirk Otto
GOBBERS & DENK

John Piotrowski

JAKOBY RECHTSANWÄLTE

Sebastian Prügel

Anselm Reinertshofer

Sebastian Reinsch

JANKE & REINSCH

WHITE & CASE

Carl Renner DLA PIPER UK LLP

Philipp Ruehland
PRICEWATERHOUSE COOPERS
LEGAL AKTIENGESELLSCHAFT
RECHTSANWALTSGESELLSCHAFT

Marvin Ruth
DLA PIPER UK LLP

Jana Schlimgene GSK STOCKMANN + KOLLEGEN

Astrid Schnabel DLA PIPER UK LLP

Volker Schwarz HEUSSEN RECHTSANWALTS-GESELLSCHAFT MBH

Kirstin Schwedt LINKLATERS LLP Benjamin Siering
PRICEWATERHOUSECOOPERS
LEGAL AKTIENGESELLSCHAFT
RECHTSANWALTSGESELLSCHAFT

Stefanie Skoruppa Mayer Brown LLP

Thomas Strassner Orrick, Herrington & SUTCLIFFE LLP

Jürgen Streng

Dr. Tobias Taetzner
PwC GERMANY

Kévin Paul-Hervé Tanguy PRICEWATERHOUSECOOPERS LEGAL AKTIENGESELLSCHAFT RECHTSANWALTSGESELLSCHAFT

Holger Thomas WILMERHALE

Heiko Vogt Panalpina Welttransport GmbH

Bernd Weller HEUKING KÜHN LÜER WOJTEK

Hartmut Wicke

NOTARE DR. WICKE UND HERRLER
Marco Wilhelm

MAYER BROWN LLP
Thomas Winkler
DOMUS AG - MEMBER OF
RUSSELL BEDEORD INTERNATIONAL

Gerlind Wisskirchen

Uwe Witt

PRICEWATERHOUSECOOPERS
LEGAL AKTIENGESELLSCHAFT
RECHTSANWALTSGESELLSCHAFT

Michael Wuebbeke PRICEWATERHOUSECOOPERS LEGAL AKTIENGESELLSCHAFT RECHTSANWALTSGESELLSCHAFT

GHANA

BAKER TILLY ANDAH+ANDAH CHARTERED ACCOUNTANTS

Ismael Andani Abdulai
RENAISSANCE LAW CHAMBERS

Solomon Ackom

George Kingsley Acquah STANDARD CHARTERED BANK GHANA LIMITED

Watkins Adamah

Victor Adjei XDSDATA GHANA LTD. Sena Agbekoh

AB & DAVID
Irene Agyenim-Boateng
AB & DAVID

George Ahiafor XDSDATA GHANA LTD.

Kweku Ainuson
AB LEXMALL & ASSOCIATES
Cecilia Akyeampong

TOWN AND COUNTRY

PLANNING DEPARTMENT
Mellisa Amarteifio
SAM OKUDZETO & ASSOCIATES

Nene Amegatcher
SAM OKUDZETO & ASSOCIATES

Kennedy Paschal Anaba LAWFIELDS CONSULTING

Wilfred Kwabena Anim-Odame LANDS COMMISSION Ellis Arthur
BEYUO & COMPANY

Kwabena Asante Offei BENTSI-ENCHILL, LETSA & ANKOMAH, MEMBER OF LEX MUNDI

Akousa Akoma Asiama *Nтraкwaн & Co.*

Fred Asiamah-Koranteng

Bridget Atta-Konadu *Nтraкwaн & Co.*

Nana Akwasi Awuah AB LEXMALL & ASSOCIATES

Kwadwo Baafi SELL RIGHT GHANA LIMITED

Sena Bakar Ntrakwah & Co.

Ayesha Bedwei PwC GHANA

Kizito Beyuo
BEYUO & COMPANY

Thomas Blankson XDSDATA GHANA LTD.

C. Kwesi Buckman Archi-Dev Consult

Diana Asonaba Dapaah SAM OKUDZETO & ASSOCIATES

Jerry Dei

SAM OKUDZETO & ASSOCIATES

Saviour Dzuali

BOLLORE AFRICA LOGISTICS GHANA

Frank Fugar
COLLEGE OF ARCHITECTURE
AND PLANNING

Christina Furler Furler Architects Ltd.

Abeku Gyan-Quansah PwC GHANA

Roland Horsoo Bouygues Construction

Daniel Imadi BENTSI-ENCHILL, LETSA & ANKOMAH, MEMBER OF LEX MUNDI

Adam Imoru Ayarna Cadesmee International

Cynthia Jumu CQ LEGAL & CONSULTING

Edem Kofi Penty RENAISSANCE LAW CHAMBERS

Rosa Kudoadzi BENTSI-ENCHILL, LETSA & ANKOMAH, MEMBER OF LEX MUNDI

Mary Kwarteng PwC GHANA

George Kwatia PwC Ghana

Musah Masahudu Archsyntax Consult

Eric Nii Yarboi Mensah SAM OKUDZETO & ASSOCIATES

Paul Kobina Mensah Mass Logistics Ghana Limited

Victor Mensah Town and Country PLANNING DEPARTMENT

Kwadwo Ntrakwah *Nтrакwaн & Co.*

Nana Yaw Ntrakwah *Nтraкwaн* & Co.

Abena Ntrakwah-Mensah *Ntrakwah & Co.* Wordsworth Odame Larbi

Kwaku D. Ofori OFORI LAW FIRM, LLC

Sam Okudzeto & Associates

Rexford Assasie Oppong KNUST

Mike Oppong Adusah BANK OF GHANA

Prince Oppong Boakye BENTSI-ENCHILL, LETSA & ANKOMAH

Daniel Osei-Kufuor
OSEI-KUFUOR, SOHNE & PARTNERS

Patience Ose-Nyarko Town and Country PLANNING DEPARTMENT

Vera Owusu Osei AB & David

Benjamin Quaye Ministry of Land and Natural Resources of the Republic of Ghana

Jacob Saah Saaн & Co.

Shirley Somuah NTRAKWAH & Co.

Ebenezer Teye Agawu Consolidated Shipping Agencies Limited

Joyce Franklyn Thompson NTRAKWAH & Co.

Samuel Twerefour LAWFIELDS CONSULTING

M.C. Vasnani Consolidated Shipping AGENCIES LIMITED

Kwadwo Yeboah Town and Country PLANNING DEPARTMENT

GREECE

Sophia Ampoulidou Drakopoulos Law Firm

Alexander Anagnostopoulos KARATZAS & PARTNERS

Evangelos Angelopoulos E Angelopoulos Law Office

Eve Athanasekou HELLENIC NOTARY ASSOCIATION

Anastasia Baka POTAMITIS-VEKRIS

Amalia Balla POTAMITIS-VEKRIS

Georgia Balopoulou Kyriakides Georgopoulos Law Firm

George Bersis
POTAMITIS-VEKRIS

Theodora Betsi Karatzas & Partners

Dimitris Bimpas

Athanasia Braimi
PANTAZIS & ASSOCIATES

Ira Charisiadou Charisiadou Law Office

Viktoria Chatzara IKRP Rokas & Partners

George Chousos XCON Xousos Construction

Theodora Christodoulou KLC LAW FIRM Alkistis Marina Christofilou IKRP ROKAS & PARTNERS

Evangelia Christopoulou-Stamelou *Notary*

Vasiliki Christou KLC LAW FIRM

Leda Condoyanni HELLENIC CORPORATE GOUVERNANCE COUNCIL

Theodora D. Karagiorgou Koutalidis Law Firm

Nikolaos Demiroglou TAXEXPERTS

Panagiota Dikaiou Koutalidis Law Firm

Eleni Dikonimaki
TEIRESIAS SA - BANK
INFORMATION SYSTEMS
Sotirios Douklias

KG LAW FIRM

Anastasia Dritsa

KYRIAKIDES GEORGOPOULOS

Elisabeth Eleftheriades KG Law Firm

I AM FIRM

Katerina Filippatou
C. PAPACOSTOPOULOS &
ASSOCIATES

Spyros Foulias VGENOPOULOS AND PARTNERS LAW FIRM

Sophia Fourlari
Court of First Instance

Stergios Frastanlis ZEPOS & YANNOPOULOS LAW FIRM, MEMBER OF LEX MUNDI

Dionyssia I. Gamvrakis SARANTITIS LAW FIRM

Georgios Garoufis PwC GREECE

Dionysios Gavounelis K | P Law FIRM

Dimitra Georgaraki

Antonis Giannakodimos ZEPOS & YANNOPOULOS LAW FIRM, MEMBER OF LEX MUNDI

Antonios Gkiokas PwC Greece

Christos Goulas Kremalis Law Firm, MEMBER OF IUS LABORIS

Aikaterini Grivaki PwC Greece

Dimitris V. Hatzihristidis ELECTRICAL ENGINEER

Efthymios Kallitsis

Harry Karampelis Kyriakides Georgopoulos Law Firm

Artemis Karathanassi

Catherine Karatzas
KARATZAS & PARTNERS

Rita Katsoula

Dionysis Kazaglis Sarantītīs Law Firm

Anna Kazantzidou VAINANIDIS ECONOMOU & ASSOCIATES LAW FIRM Anastasia Kelveridou Kyriakides Georgopoulos Law Firm

Eirini Kikarea KARATZAS & PARTNERS

Efthymios Kleftogiannis PwC Greece

loanna Kompou PwC Greece

Alexandra Kondyli Karatzas & Partners Lena Kontogeorgou

NOTARY

Panos Koromantzos Bahas, Gramatidis & Partners

PwC GREECE
Dimitrios Kotsionis

Dimitrios Kotsionis
MICHAEL KYPRIANOU & Co. LLC

Aggeliki Kounadi TAXEXPERTS

Olga Koromilia

Dimitrios Kremalis Kremalis Law Firm, MEMBER OF IUS LABORIS

Irene C. Kyriakides Kyriakides Georgopoulos Law Firm

Domna Kyrzopoulou K | P Law Firm Antonis Mantonanakis

PANMONOTIKI PROSTASIA

Evangelos Margaritis

DRAKOPOULOS LAW FIRM

Emmanuel Mastromanolis ZEPOS & YANNOPOULOS LAW FIRM, MEMBER OF LEX MUNDI

John Mazarakos Elias Paraskevas Attorneys 1933

Alexandros N. Metaxas Sarantitis Law Firm

Effie G. Mitsopoulou KYRIAKIDES GEORGOPOULOS LAW FIRM

Theodora G. Monochartzi SARANTITIS LAW FIRM

Athena Moraiti
STRATOS - MORAITI STAMELOS LAW OFFICES

Konstantinos Nanopoulos

Anthony Narlis

Effie Nestorides

Panagiota (Yiota) Ntassiou REED SMITH LLP

Anastasia Oikonomopoulou

Kyriakos Oikonomou Ministry of Justice Dionysios Pantazis

PANTAZIS & ASSOCIATES
Stefanos Pantazis
PANTAZIS & ASSOCIATES

Christina Papachristopoulou
K | P Law Firm

Kelly Papadaki

Konstantinos Papadiamantis POTAMITIS-VEKRIS

Dimitris Papamentzelopoulos

Stavros Papantonis ACTION AUDITING SA - MEMBER OF

RUSSELL BEDFORD INTERNATIONAL

Martha Papasotiriou UNITYFOUR Alexios Papastavrou

POTAMITIS-VEKRIS

Dimitris E. Paraskevas ELIAS PARASKEVAS ATTORNEYS 1933

Marios Petropoulos Kremalis Law Firm, MEMBER OF IUS LABORIS

Spiros Pilios

Katerina Politi Kyriakides Georgopoulos Law Firm

Panagiotis Polychronopoulos KELEMENIS & Co.

Stathis Potamitis

Anthony Poulopoulos

Vicky Psaltaki
SARANTITIS LAW FIRM

Mary Psylla PwC Greece Terina Raptis SARANTITIS LAW FIRM

Kyriaki (Korina) Raptopoulou Kyriakides Georgopoulos Law Firm

Eva Rodaki
PWC GREECE
Ioannis Sarakinos
IOANNIS A. SARAKINOS

(IAS) Law Office Nikolaos Siakantaris

UNITYFOUR

loannis Skandalis

PWC GREECE

Fani Skartouli

POTAMITIS-VEKRIS

Ioanna Stamou Karatzas & Partners

Natassa Stamou HELLENIC EXCHANGES SA Alexia Stratou KREMALIS LAW FIRM.

MEMBER OF IUS LABORIS Evangelia Tasiopoulou SARANTITIS LAW FIRM

Georgios Thanopoulos IME GSEVEE

Athanasios Thoedorou
Fotini Trigazi
NOTARY

John Tripidakis John Tripidakis & Associates Law Firm

Kimon Tsakiris KG Law FIRM Angeliki Tsatsi KARATZAS & PARTNERS

Antonios Tsavdaridis IKRP ROKAS & PARTNERS Panagiota Tsinouli KYRIAKIDES GEORGOPOULOS

Law Firm Chryssi Tsirogianni

Panagiota D. Tsitsa PANAGIOTA TSITSA Achillefs Tsoutsis

SARANTITIS LAW FIRM

Katerina Tzamalouka Kyriakides Georgopoulos Law Firm

Ioanna Tzinieri Greek Land Registrars Association

Alexia Tzouni

Spyros Valvis PwC Greece

Aris Velentzas VGENOPOULOS AND PARTNERS LAW FIRM

Penny Vithoulka
C. PAPACOSTOPOULOS &
ASSOCIATES

Konstantinos Vlachakis Notary

Kalliopi Vlachopoulou KELEMENIS & Co.

Ioanna Vourvoulia Kyriakides Georgopoulos Law Firm

Sofia Xanthoulea JOHN TRIPIDAKIS & ASSOCIATES LAW FIRM

Panagiotis Xenitelis KARATZAS & PARTNERS

Fredy Yatracou PwC Greece

Stergios Zygouras
Koutalidis Law Firm

GRENADA

DANNY WILLIAMS & Co.

GRENADA ELECTRICITY SERVICES LTD.

W.R. Agostini W. R. Agostini & Co.

Roger Archer SCOTIABANK GRENADA

James Bristol HENRY, HENRY & BRISTOL

Linda Dolland SEON & ASSOCIATES

Ruggles Ferguson
CIBONEY CHAMBERS

Corland Forrester
INLAND REVENUE DEPARTMENT

Aubrey Garcia
SEON & ASSOCIATES

Kim George & Associates

Carlyle Glean Jr.
GLEAN'S CONSTRUCTION &
ENGINEERING CO.

Annette Henry
MINISTRY OF LEGAL AFFAIRS

Keith Hosten
Hosten's (FLECTRICAL

Ernie James
Ministry of Economic
Development, Planning,
Trade, Cooperatives and
International Business

Henry Joseph
PKF INTERNATIONAL

SERVICES) LTD.

Michell Julien-Farray
INLAND REVENUE DEPARTMENT

Anselm LaTouche
CREATIVE DESIGN

Garvey Louison
Louison Consulting

Kelly Roberts
SCOTIABANK GRENADA

Karen Samuel SAMUEL PHILLIP & ASSOCIATES

Safiya Sawney
Tradship International

Valentino Sawney
TRADSHIP INTERNATIONAL

David R. Sinclair
SINCLAIR ENTERPRISES LIMITED

Trevor St. Bernard Lewis & Renwick

Shireen Wilkinson
WILKINSON, WILKINSON &
WILKINSON

GUATEMALA

EMPRESA ELÉCTRICA DE GUATEMALA, S. A.

Protectora de Crèdito Comerciai

Superintendencia de Administración Tributaria

Julio Aparicio LEXINCORP

Pedro Aragón Aragón & Aragón

Mario R. Archila Cruz Consortium - RACSA

Jorge Luis Arenales de la Roca ARIAS & MUNOZ

José Alejandro Arévalo Alburez SUPERINTENDENCIA DE BANCOS

Elías Arriaza Sáenz Consortium - RACSA

María de los Angeles Barillas Buchhalter SARAVIA & MUÑOZ

Nancy Barrera PwC Guatemala

Jorge Rolando Barrios BONILLA, MONTANO, TORIFLLO & BARRIOS

TORIELLO & BARRIOS
Elmer Erasmo Beltetón

Morales REGISTRO GENERAL DE LA PROPIEDAD DE GUATEMALA (RGP)

Roberto Bermejo Q.

BERMEJO & ASOCIADOS

Axel Beteta

CARRILLO Y ASOCIADOS

Jean Paul Brichaux Asociación de Exportadores de Café (ADEC)

Eva Cacacho González QIL+4 ABOGADOS, SA

Emanuel Callejas

CARRILLO & ASOCIADOS

Rodrigo Callejas Aquino CARRILLO & ASOCIADOS

Delia Cantoral

ERNST & YOUNG

Jorge Castañeda

Raul Castañeda SPEC

Francisco José Castillo Chacón Aguilar Castillo Love

Juan Carlos Castillo Chacón Aguilar Castillo Love Maria Mercedes Castro GARCÍA & BODÁN

Juan Carlos Chavarría

Juan Carlos Corona BERMEJO & ASOCIADOS

Rafael Garavito
BUFETE GARAVITO

Jose Gonzalez Precon

Carlos Guillermo Herrera REGISTRO GENERAL DE LA PROPIEDAD DE GUATEMALA (RGP)

Pamela Jimenez Arias & Munoz

Eva Maria Lima CITY HALL OF GUATEMALA CITY

Alma Mejia Ernst & Young

Edgar Mendoza PwC Guatemala

Jorge Mario Mendoza Sandoval FEDEX

Gonzalo Menéndez González

Jorge Meoño INPROALEGAL

Enrique Moller ERNST & YOUNG

Edgar Montes REGISTRO GENERAL DE LA PROPIEDAD DE GUATEMALA (RGP)

Edvin Montoya

María José Najera CARRILLO & ASOCIADOS

Anajoyce Oliva CITY HALL OF GUATEMALA CITY

Monica Ordoñez REGISTRO GENERAL DE LA PROPIEDAD DE GUATEMALA (RGP)

Hugo Rafael Oroxóm Mérida SUPERINTENDENCIA DE BANCOS

Carlos Ortega Mayora & Mayora, S.C.

Jorge Osoy City Hall of Guatemala City

Roberto Ozaeta

Marco Antonio Palacios PALACIOS & ASOCIADOS

Maria Jose Pepio Pensabene CÁMARA GUATEMALTECA DE LA CONSTRUCCIÓN

Claudia Pereira Mayora & Mayora, S.C.

Patrocinio Pérez y Pérez

Mélida Pineda CARRILLO & ASOCIADOS

Manuel Ramírez ERNST & YOUNG

Diego Ramírez Bathen GRUPO ICC

Alfredo Rodríguez Mahuad Consortium - RACSA

Luis Alfonso Ruano

Glendy Salguero PwC Guatemala Salvador Augusto Saravia Castillo SARAVIA & MUÑOZ

José Augusto Toledo Cruz *Arias & Muñoz*

Arelis Yariza Torres de Alfaro SUPERINTENDENCIA DE BANCOS

Rodrigo Valladares REGISTRO MERCANTIL

Elmer Vargas PACHECO COTO

GUINEA

Yves Constant Amani CABINET D'AVOCATS BAO & FILS

Pierre Kodjo Avode SYLLA & PARTNERS

Ayelama Bah Notaire Ayelama Bah

Aminata Bah Tall NIMBA CONSEIL SARL

Mohamed Aly Baldé
PwC Guinea

Mamadou Barry NIMBA CONSEIL SARL

Ismaila Camara MAERSK LOGISTICS SA

Gabriel Curtis
AGENCE DE PROMOTION DES
INVESTISSMENTS PRIVÉS

Abdelaziz Derrahi

Zakaria Diakité

Ahmadou Diallo
CHAMBRE DES NOTAIRES

Youssouf Diallo CHAMBRE DES NOTAIRES

Housseyni Fofana MERS

Naby Moussa Fofana BANQUE CENTRALE DE GUINÉE (BCRG)

Soukeina Fofana
BANQUE CENTRALE DE
GUINÉE (BCRG)

Joachim Gbilimou

Amadou Thidiane Kaba Madigbe Kaba

SYLLA & PARTNERS

Mariama Ciré Keita Diallo

NIMBA CONSEIL SARL

Fatoumata Koulibaly
BANQUE CENTRALE DE
GUINÉE (BCRG)

Nounké Kourouma Administration et Contrôle des Grands Projets

Mohamed Lahlou
PwC GuineA

Augustin Lovichi ELECTRICITÉ DE GUINÉE

Souleymane Mariama Dalde

Enang Odile Mboe Ntungwe NIMBA CONSEIL SARL

Stéphane Ntsogo Pana NIMBA CONSEIL SARL

Guy Piam Kaptue NIMBA CONSEIL SARL

Amadou Salif Kébé CABINET AVOCAT SALIF KÉBÉ Soriba Sidibé ELECTRICITÉ DE GUINÉE

Mohamed Sidiki Sylla Sylla & Partners

Paul Tchagna PwC Guinea

Abdourahamane Tounkara
Guinée Consulting

Aboubacar Salimatou Toure
BANQUE DE DÉVELOPPEMENT
DE GUINÉE

Mohamed Lamine Touré
BANQUE CENTRALE DE
GUINÉE (BCRG)

GUINEA-BISSAU

BCEAO

Luís Antunes LUFTEC — TÉCNICAS ELÉCTRICAS, LDA.

Humiliano Alves Cardoso

Rui Paulo Coutinho de Mascarenhas Ataíde Professor of LAW

Adelaida Mesa D'Almeida Jurisconta SRL

Octávio Lopes GB LEGAL - MIRANDA ALLIANCE

Gregorio Malu

Miguel Mango Audi - Conta Lda

Ismael Mendes de Medina
GB LEGAL - MIRANDA ALLIANCE

Ruth Monteiro
TSK LEGAL ADVOGADOS
E JURISCONSULTOS

Eduardo Pimentel
CENTRO DE FORMALIZAÇÃO
DE EMPRESAS

Fernando Resina da Silva VIEIRA DE ALMEIDA & ASSOCIADOS PORTUGAL

Marta Sampaio
MEDITERRANEAN SHIPPING
COMPANY LISBON (MSC)

Fernando Tavares
TRANSMAR SERVICES LDA

Carlos Vamain

Gomes & Vamain Associados

GUYANA

~

NOELS ELECTRICAL AND ENGINEERING SERVICE

RODRIGUES ARCHITECTS LTD.

Tracey Bancroft
CITY ENGINEERS OFFICE
MAYOR & COUNCILLORS OF

Wiston Beckles Correia & Correia Ltd.

Marcel Bobb Fraser, Housty & Yearwood Attorneys-at-Law

Ronald Burch-Smith
WALDRON & BURCH-SMITH

Julius Campbell Correia & Correia Ltd.

Desmond Correia
Correia & Correia LTD.

Lucia Desir-John
D & J SHIPPING SERVICES

Orin Hinds
Orin Hinds & Associates
Arch. Ltd.

Renford Homer GUYANA POWER & LIGHT INC.

Teni Housty
Fraser, Housty & Yearwood
Attorneys-at-Law

Kalam Azad Juman-Yassin Guyana Olympic Association

Kashir Khan

Rakesh Latchana RAM & McRAE CHARTERED ACCOUNTANTS

Harry Noel Narine PKF International

Charles Ogle MINISTRY OF LABOUR, HUMAN SERVICES AND SOCIAL SECURITY

Carolyn Paul

AMICE LEGAL CONSULTANTS INC.

Deryck Phyll Guyana Power & Light Inc.

Christopher Ram
RAM & MCRAE CHARTERED

Vishwamint Ramnarine PFK BARCELLOS, NARINE & Co.

Reginald Roach
R&D ENGINEERING SERVICES

Ryan Ross Guyana Power & Light Inc.

Shantel Scott
Fraser, Housty & Yearwood
Attorneys-at-Law

Judy Semple-Joseph CREDITINFO GUYANA

Terry Singh
GALAXY ELECTRICAL
SALES AND SERVICE

Leslie Sobers
ATTORNEY-AT-LAW

Gidel Thomside NATIONAL SHIPPING CORPORATION LTD.

Allyson West PRICEWATERHOUSECOOPERS LIMITED

Tonika Wilson-Gabriel PRICEWATERHOUSE COOPERS LIMITED

Horace Woolford

Guyana Power & Light Inc.

HAITI

BANQUE DE LA RÉPUBLIQUE D'HAITI

MÉROVÉ-PIERRE - CABINET D'EXPERTS-COMPTABLES

MINISTÈRE DES TRAVAUX PUBLICS, TRANSPORTS ET COMMUNICATIONS

Theodore Achille III

Marc Kinson Antoine ADEKO ENTERPRISES

Marie-Alice Belisaire
Syndicat des Notaires d'Haiti

Michelle Bien-Aimé
CABINET LISSADE

Erica Bouchereau Godefroy BROWN LEGAL GROUP

Jean Baptiste Brown Brown LEGAL GROUP

Djacaman Charles

Karine Chenet

Martine Chevalier
CABINET LEBLANC & ASSOCIÉS

Karl B. Couba

Rigaud Duplan

Lucien Fresnel
CABINET GASSANT

Enerlio Gassant CABINET GASSANT

Nadyne M. Joseph *Unibank*

Ronald Laraque

Camille Leblanc

CABINET LEBLANC & ASSOCIÉS

Ludwig Leblanc

CABINET LEBLANC & ASSOCIÉS

Roberson Louis
CABINET GASSANT

Kathia Magloire CABINET GASSANT

Dieuphète Maloir Sam Construction

Jean Paul Nazon HAITI SHIPPING SA

Joel Nexil

AIR COURRIER & SHIPPING

Jean Yves Noël Noël, Cabinet D'Experts-Comptables

Joseph Paillant

Micosky Pompilus
CABINET D'AVOCATS CHALMERS

Margarette Antoine Sanon
CABINET MARGARETTE
ANTOINE SANON

Michel Succar
CABINET LISSADE

Salim Succar Cabinet Lissade

Sibylle Theard Mevs THEARD & ASSOCIES

Jean Vandal Vandal & Vandal

HONDURAS

CNBS - Comisión Nacional de Bancos y Seguros

Comisión Nacional de Energía

Mario Aguero
Arias & Muñoz

Vanessa Aguilera Transcoma

Juan José Alcerro Milla AGUILAR CASTILLO LOVE

Karla Andino Peñalva Consortium Centro América Abogados

Valmir Araujo Operadora Portuaria Centroamericana

José Simón Azcona Inmobiliaria Alianza SA

Andrea Casco

Bufete Casco & Asociados

Jorge Omar Casco
Bufete Casco & Asociados

Tania Vanessa Casco
BUFETE CASCO & ASOCIADOS

Freddy Castillo García & Bodán Carlos Chavarria Consortium Centro América Abogados

Jaime Alberto Colindres Rosales DYCELES S DE R.L.

Kenia Cortés *ACZALAW* Graciela Cruz

GARCÍA & BODÁN
Heidy Cruz
GARCÍA & BODÁN

Terencio Garcia Montenegro

Dennis Emilio Hércules Rosa Aguilar Castillo Love

Evangelina Lardizábal Arias & Muñoz

Armida María López de Arguello ACZALAW

Rafael Enrique Medina Elvir CÁMARA DE COMERCIO E INDUSTRIA DE TEGUCIGALPA

Juan Carlos Mejía Cotto Instituto de la Propiedad

Vanessa Oquelí García & Bodán

José Ramón Paz Consortium Centro América Abogados

Dino Rietti

Julio Rivera García & Bodán

Milton Rivera PwC Honduras

José Rafael Rivera Ferrari Consortium Centro América Abogados

Enrique Rodriguez Burchard Aguilar Castillo Love

Fanny Rodríguez del Cid ARIAS & MUÑOZ

René Serrano *Arias & Muñoz*

Godofredo Siercke

Mariano Turnes Operadora Portuaria Centroamericana

Daysi Gricelda Urquía Hernández *TransUnion*

Armando Urtecho López COHEP (Consejo Hondureño DE LA EMPRESA PRIVADA)

Hilsy Villalobos García & Bodán

Mauricio Villeda Gutierrez Falla & Asociados

Jose Emilio Zablah Ulloa PwC Honduras

Mario Rubén Zelaya ENERGÍA INTEGRAL S. DE RL DE CV

Carlos F. Zúniga Irlas & Asociados S. de RL - Correspondent of Russell Bedford International

HONG KONG SAR, CHINA

AECOM ASIA COMPANY LIMITED

ATRIX BUSINESS SERVICES LIMITED
TRANSUNION LIMITED

Albert P.C. Chan THE HONG KONG POLYTECHNIC UNIVERSITY

Leonard Chan JLA-ASIA Nick Chan SQUIRE SANDERS

Jacqueline Chiu Mayer Brown JSM

Selraniy Chow PwC Hong Kong

Robert Chu ECONOMIC ANALYSIS AND BUSINESS FACILITATION UNIT

Tony Chu VICTON REGISTRATIONS LTD.

Jimmy Chung Russell Bedford Hong Kong - member of Russell Bedford International

Victor Dawes

Vickie Fan Fan, Chan & Co.

Wilson Fung
MAYER BROWN JSM
Dominic Gregory

Ashurst Hong Kong Keith Man Kei Ho WILKINSON & GRIST

Reynold Hung PwC Hong Kong

Denise Jong
REED SMITH RICHARDS BUTLER

Peter Kwon Ashurst Hong Kong

Billy Lam Mayer Brown JSM

Christie Lam
Hong Kong Financial Secretary

Kai Chiu Lam CLP Power Hong Kong Limited

Ka Shi Lau BCT FINANCIAL LIMITED (BCTF) / BANK CONSORTIUM TRUST COMPANY LIMITED (BCTC)

John Robert Lees

Camille Leung
SQUIRE PATTON BOGGS LLC

Clara Leung REED SMITH RICHARDS BUTLER

Terry LK Kan Shinewing Specialist Advisory Services Limited

Psyche S.F. Luk
FAIRBAIRN CATLEY LOW & KONG

Louise Ng Squire Sanders

Mat Ng JLA-Asia

James Ngai Russell Bedford Hong Kong - member of Russell Bedford International

Kok Leong Ngan CLP Power Hong Kong Limited

Yeung Or INLAND REVENUE DEPARTMENT, HKSAR

Martinal Quan
METOPRO ASSOCIATES LIMITED

Matthias Schemuth
ASHURST HONG KONG

Holden Slutsky
PACIFIC CHAMBERS

Keith Tam
Dun & Bradstreet (HK) Ltd.

Tammie Tam Mayer Brown JSM

Eric Tang

ASIA BUSINESS SERVICE LIMITED

Anita Tsang
PwC Hong Kong
William Tsang
Y H Tsang & Co.

Cliff Tsui JLA-Asıa

Paul Tsui

HONG KONG ASSOCIATION OF FREIGHT FORWARDING & LOGISTICS LTD. (HAFFA)

Christopher Whiteley ASHURST HONG KONG

Agnes Wong
Companies Registry

Danny Wong
Dun & Bradstreet (HK) Ltd.

Fergus Wong PwC Hong Kong Kwok Kuen Yu

COMPANIES REGISTRY

HUNGARY

PALLÉR CSARNOK KFT.
Balázs Balog
RETI, ANTALL AND
PARTNERS LAW FIRM

Bela Banati BÁNÁTI + HARTVIG ÉPÍTÉSZ IRODA KFT.

Sándor Békési

Partos & Noblet Hogan Lovells Blanka Börzsönyi Siegler Law Office / Well, Gotshal & Manges

Hédi Bozsonyik Szecskay Attorneys-at-Law

Sárosi Csanád

Zsuzsanna Cseri Cseri & Partners Law Offices

Gábor Dohány
PARTOS & NOBLET HOGAN LOVELLS

Peter Eles BÁNÁTI + HARTVIG ÉPÍTÉSZ IRODA KFT.

Tamás Esze BPV | JÁDI NÉMETH ATTORNEYS-AT-LAW

Zsuzsa File

Partos & Noblet Hogan Lovells
Veronika Francis-Hegedűs
BPV | JÁDI NÉMETH
ATTORNEYS-AT-I AW

Gyula Gábriel Bogsch & Partners

Anna Gáspár
BUILD-ECON LTD.

Ervin Gombos

GMBS KFT. Zoltán Gurszky

ELMŰ HÁLÓZATI KFT.
Tamas Halmos

PARTOS & NOBLET HOGAN LOVELLS

Dóra Horváth RETI, ANTALL AND PARTNERS LAW FIRM Andrea Jádi Németh BPV | JÁDI NÉMETH ATTORNEYS-AT-LAW

Atilla Jambor

Dr. Jámbor Attila Law Office

Ferenc Kalla

Ferenc Kalla GTF KFT

Veronika Kiss
PARTOS & NOBLET HOGAN LOVELLS

Andrea Kladiva
CSERI & PARTNERS LAW OFFICES

Andrea Kocziha

PRICEWATERHOUSECOOPERS

HUNGARY LTD.

Dóra Máthé PRICEWATERHOUSECOOPERS HUNGARY LTD.

Mariann Miskovics SÁNDOR SZEGEDI SZENT-IVÁNY KOMÁROMI EVERSHEDS

László Mohai Mohai Law Office

Orsolya Molnar
PARTOS & NOBLET HOGAN LOVELLS

Tibor Molnár CEF Invest

Noemi Nacsa GMBS KFT.

Aniko Nagy BPV | JADI NÉMETH ATTORNEYS-AT-LAW

Viktor Nagy BISZ CENTRAL CREDIT INFORMATION PLC

Sándor Németh Szecskay Attorneys-at-Law

Christopher Noblet PARTOS & NOBLET HOGAN LOVELLS

Örs Pénzes

Rita Rado CSERI & PARTNERS LAW OFFICES

Richard Safcsak BISZ CENTRAL CREDIT INFORMATION PLC

István Sándor KELEMEN, MESZAROS, SANDOR & PARTNERS

Konrád Siegler SIEGLER LAW OFFICE / WEIL, GOTSHAL & MANGES

Tamas Sotet
International Logistic Gateway

Botond Szalma Hungarian Shipbrokers & Shipping Agents Association

Gábor Szanka BISZ CENTRAL CREDIT INFORMATION PLC

Rita Szarva PARTOS & NOBLET HOGAN LOVELLS

Szilvia Szeleczky Budapest 1st District Municipality

Ágnes Szent-Ivány SÁNDOR SZEGEDI SZENT-IVÁNY KOMÁROMI EVERSHEDS

Gergely Szoboszlai SIEGLER LAW OFFICE / WEIL, GOTSHAL & MANGES

Ádám Tóth Dr. Tóth Ádám Közjegyzői Iroda

Annamária Tóth
PARTOS & NOBLET HOGAN LOVELLS

Gábor Zoltán Szabó SIEGLER LAW OFFICE / WEIL, GOTSHAL & MANGES

ICFL AND

REYKJAVIK MUNICIPAL BUILDING CONTROL OFFICER

Ásta Sólveig Andrésdóttir REGISTERS ICELAND

Benedikt Egill Árnason LOGOS, MEMBER OF LEX MUNDI

Ragnar Tomas Árnason LOGOS, MEMBER OF LEX MUNDI

Heiðar Ásberg Atlason LOGOS, MEMBER OF LEX MUNDI

Stefán Árni Auðólfsson LÖGMENN BÁRUGÖTU - LMB

Margrét Berg Sverrisdóttir Court of Arbitration of the ICELAND CHAMBER OF COMMERCE

Karen Bragadóttir Tollstjóri - Directorate of Customs

Eymundur Einarsson CPA.is Endurskoðun OG RÁÐGJÖF EHF

Ólafur Eiríksson LOGOS, MEMBER OF LEX MUNDI

Sigríður Anna Ellerup REGISTERS ICELAND

Björg Finnbogadóttir REGISTERS ICELAND

Anna Björg Guðjónsdóttir BBA LEGAL

Gudrun Gudmundsdottir Jónar Transport

Halldor Karl Halldorsson FJELDSTED & BLÖNDAL LEGAL SERVICES

Reynir Haraldsson Jónar Transport

Hörður Davíð Harðarson Tollstjóri - Directorate of Customs

Burkni Maack Helgason CREDITINFO ICELAND

Jón Ingi Ingibergsson PwC ICELAND

Aðalsteinn E. Jónasson LEX LAW OFFICES

Dagbjört Oddsdóttir BBA LEGAL

Helga Melkorka Óttarsdóttir LOGOS, MEMBER OF LEX MUNDI

Kristján Pálsson Jónar Transport

Ásgeir Á. Ragnarsson BBA LEGAL

Arna Sigurjónsdóttir LÖGMENN BÁRUGÖTU - LMB

Eyvindur Sólnes CATO LÖGMENN

Gunnar Sturluson LOGOS, MEMBER OF LEX MUNDI

Rúnar Svavar Svavarsson Orkuveita Reykjavíkur, Distribution-Electrical System

Helgi Þór Þorsteinsson LEX Law Offices

SteinÞór Þorsteinsson Tollstjóri - Directorate of Customs

Runólfur Vigfússon PwC ICELAND Jon Vilhjalmsson EFLA Consulting Engineers

INDIA

ASHOK DHINGRA ASSOCIATES

AUM ARCHITECTS

M.D. ARCHITECTS

Ajay Abad

SKP Business Consulting LLP

Jolly Abraham Desai & Diwanji

Alfred Adebare LexCounsel

Amit Agarwal EQUIFAX CREDIT INFORMATION SERVICES PVT. LTD.

Anil Agarwal
DUA Associates

Ca Surabhi Agarwal SS Котнагі Мента & Со.

Kritika Agarwal Majmudar & Partners

Uday Agarwal SS Kothari Mehta & Co.

Nishant Ahlawat TECHNOLEGALS

Jotinder Ahluwalia
RELIANCE INFRASTRUCTURE LTD.

Aqil Ahmed South Delhi Municipal Corporation

Deepti Ahuja SKP Business Consulting LLP

Praveen Alok KHAITAN AND COMPANY

Bhushan Amrute Law and Judiciary Department, Government of Maharashtra

Krishan Arora GRANT THORNTON INDIA LLP

Saurabh Babulkar Seth Dua & Associates

Aditi Bagri JURIS CORP Mantul Bajpai JURIS CORP

P. V. Balasubramaniam BFS LEGAL

Shrenik N. Bamb
SHRENIK N. BAMB & ASSOCIATES

Anupam Bansal ABRD ARCHITECTS

Raghav Bansal RSB LEAGUE CONSULTANTS, ATTORNEYS & SOLICITORS

Shashwat Bansal RSB LEAGUE CONSULTANTS, ATTORNEYS & SOLICITORS

Subhash Bansal RSB LEAGUE CONSULTANTS, ATTORNEYS & SOLICITORS

Sumitava Basu Juris Corp

Sanjay Bhagwat The Brihan Mumbai ELECTRIC SUPPLY & TRANSPORT UNDERTAKING

M.L. Bhakta Kanga & Co.

Pradeep Bhandari Intuit Management Consultancy Gopal Bhansali LAW AND JUDICIARY DEPARTMENT, GOVERNMENT OF MAHARASHTRA

M P Bharucha
BHARUCHA & PARTNERS

Deepak Bhaskar TRILEGAL

Moksha Bhat Trilegal

Rachita Bhat LEX MUNDI ASSOCIATION OF LAW FIRMS

Gurpriya Bhatia I.L.A. PASRICH & COMPANY

Anirban Bhattacharya LUTHRA & LUTHRA Saurav Bhattacharya

Sukanya Bhattacharya Luthra & Luthra

PWC INDIA

Mona Bhide Dave & Girish & Co.

Kajal Bhimani Axon Partners LLP

Ujwal Bhole

ÚV ARCHITECTS

Hetal Bilaye Nishith Desai Associates

Nidhi Bothra VINOD KOTHARI & CO. PRACTICING COMPANY SECRETARIES

Leena Chacko

Shubhabrata Chakraborti
Juris Corp

Biswadeep Chakravarty DAVE & GIRISH & Co.

Harshala Chandorkar CREDIT INFORMATION BUREAU (INDIA) LTD.

Jyoti Chaudhari LEGASIS SERVICES PRIVATE LIMITED

Aseem Chawla
MPC LEGAL, SOLICITORS &
ADVOCATES

Manjula Chawla

PHOÉNIX LEGAL
Prem Chhatpar
Vinita Chhatwal
I.L.A. PASRICH & COMPANY
Arzineh Chinoy

DESAI & DIWANJI
Vinod Chithore
MUNICIPAL CORPORATION
OF GREATER MUMBAI

Sachin Chugh SINGHI CHUGH & KUMAR, CHARTERED ACCOUNTANTS

Chetan Daga Sudit K. Parekh and Co.

Hitesh Darji YES BANK Detty Davis JURIS CORP Amin Dayani Rhuta Deobagkar TRILEGAL

Vishwang Desai Desai & Diwanji

Kaustubh Deshpande EQUIFAX CREDIT INFORMATION SERVICES PVT. LTD.

Saratha Devi BFS LEGAL Manish Dhingra
DHINGRA & SINGH ATTORNEYS-AT-LAW

Farida Dholkawala *DESAI & DIWANJI* Samir D'Monte

SDMARCHITECTS

Anagha Dongre SUDIT K. PAREKH AND CO.

Rajesh Dongre
ABRD ARCHITECTS

Jigar Doshi SKP Business Consulting LLP

Maulik Doshi SKP Business Consulting LLP

Atul Dua Seth Dua & Associates

Rahul Dubey

INFINI JURIDIQUE
Ferdinand Duraimanickam
BES LEGAL

Shweta Dutta TRILEGAL Shanha Farah

Infini Juridique Sreya Ganguly Juris Corp

Sushmita Ganguly TRILEGAL

Ritika Ganju PHOENIX LEGAL Anuj Garg INDIA LAW OFFICES

Manoj Gidwani SKP Business Consulting LLP

Mukund Godbole
GODBOLEMUKADAM

Rakesh Goel New Delhi Municipal Council

A. D. Gosavi

MUNICIPAL CORPORATION

OF GREATER MUMBAI

Niranjan Govindekar BSR & Associates LLP

Anil Kumar Gulati
DEPARTMENT OF JUSTICE,
MINISTRY OF LAW AND JUSTICE

Arun Gupta FACTUM LEGAL Atul Gupta

TRILEGAL

N K Gupta

SS KOTHARI MEHTA & CO. Parika Gupta DIWAN ADVOCATES

Rajeev Gupta New Delhi Municipal Council

Ruchira Gupta
THE JURIS SOCIIS
Sunil K. Gupta
TCF CONSULTING SERVICES
(INDIA) PRIVATE LIMITED

Surabhi Handa Tata Power Delhi Distribution Limited

Parma Nand Hans MNC MANAGEMENT SOLUTIONS & KAPSON LAW

Anil Harish
D. M. Harish & Co.

Akil Hirani

MAJMUDAR & PARTNERS

Michael Holland FIABCI, THE INTERNATIONAL REAL ESTATE FEDERATION

Akshaya Iyer Maumudar & Partners

Jomy Jacob Office of Chief Commissioner of Customs

Paraag Jaiin Nainuttia Maharashtra Sales Tax Department

Anshul Jain Luthra & Luthra

Radhika Jain Walker Chandiok & Co. LLP

Sarul Jain K N J PARTNERS Rajiv Jalota MAHARASHTRA SALES TAX DEPARTMENT

N.J. Jamadar LAW AND JUDICIARY DEPARTMENT,

GOVERNMENT OF MAHARASHTRA Haresh Jani

HARESH JANI & ASSOCIATES

Rajat Jariwal *Khaitan & Co.* H. Jayesh

Juris Corp Saloni Jhaveri

SKP Business Consulting LLP

Abhijit Joglekar RELIANCE INFRASTRUCTURE LTD.

Kunal Juneja MPC LEGAL, SOLICITORS & ADVOCATES

Manmohan Juneja MINISTRY OF CORPORATE AFFAIRS

Sumeet Kachwaha Kachwaha & Partners

Ravi Kaimal Kaimal Chatterjee AND Associates

Ashish Kalia DEBTS RECOVERY TRIBUNAL MUMBAI

Jilas Kannappan PIONEER ELECTRICALS

Atul Kansal Indus Environmental Services Pvt. Ltd.

Apurva Kanvinde Juris Corp

Aditi Kapoor *Trilegal*

Vishal Kapoor
MINISTRY OF POWER
Kripi Kathuria

PHOENIX LEGAL

Charandeep Kaur

TRILEGAL

Mitalee Kaushal

KNM & PARTNERS Sanjay Kesari

EMPLOYEE'S PROVIDENT FUND ORGANISATION

Giridhar Kesavan Vinzas Solutions India Private Limited

Gautam Khaitan O.P. KHAITAN & Co.

Farrukh Khan Diwan Advocates Salar M Khan
DIWAN ADVOCATES

Durgesh Khanapurkar

Pooja Khanna PHOENIX LEGAL

Shinjni Kharbanda *Phoenix Legal*

Tanya Khare Khaitan and Company Rajeev Kharyal

TATA POWER DELHI DISTRIBUTION LIMITED Gautam Khurana

India Law Offices

Ankit Khushu

Kachwaha & Partners

Ravinder Komaragiri THE TATA POWER COMPANY LIMITED

Shinoj Koshy *Luthra & Luthra*

Vinod Kothari VINOD KOTHARI & CO. PRACTICING COMPANY SECRETARIES

Gordhan Kukreja *Lawyer*

Ajai Kumar Mihir Kumar DEPARTMENT OF FINANCIAL SERVICES, MINISTRY OF FINANCE

Mrinal Kumar LEX MUNDI ASSOCIATION OF LAW FIRMS

Mrityunjay Kumar DHINGRA & SINGH -ATTORNEYS-AT-LAW

Mukesh Kumar KNM & PARTNERS

S. Kumar CENTRAL BOARD OF EXCISE & CUSTOMS

Shrutikirti Kumar LEX MUNDI ASSOCIATION OF LAW FIRMS

Shreedhar T. Kunte Sharp & Tannan Group -MEMBER OF RUSSELL BEDFORD INTERNATIONAL

Samira Lalani PHOENIX LEGAL

Harjeet Lall
AXON PARTNERS LLP
Minhaz Lokhandwala

DESAI & DIWANJI
Rajiv K. Luthra
LUTHRA & LUTHRA
Manish Madhukar

Infini Juridique Ruchi Mahajan Shardul Amarchand Mangaldas & Co.

ADVOCATES & SOLICITORS

Divya Malcolm

KOCHHAR & CO.

Neeraj Mandloi MINISTRY OF URBAN DEVELOPMENT

Shilpa Mankar Ahluwalia Shardul Amarchand Mangaldas & Co. Advocates & Solicitors

Vipender Mann KNM & PARTNERS

Ajoy Mehta Municipal Corporation of Greater Mumbai

Amrit Mehta

Majmudar & Partners

K.S. Mehta SS Kothari Mehta & Co.

Pankaj Mehta Fortune Legal Advocates & Legal Consultants

Preeti G. Mehta KANGA & Co. Sushil Mehta SETH DUA & ASSOCIATES

Sachin Menon KPMG Dhiraj Mhetre

DESAI & DIWANJI Avinash Mishra SHETTY INFRA SERVICES PVT.

Gunjan Mishra LUTHRA & LUTHRA

Sushmit Mishra
AXON PARTNERS LLP

Saurabh Misra Saurabh Misra & Associates, International Lawyers

Ajay Mital South Delhi Municipal Corporation

Hemal Modi SHARP & TANNAN GROUP - MEMBER OF RUSSELL BEDFORD INTERNATIONAL

Priyanka Mongia MPC LEGAL, SOLICITORS & ADVOCATES

Avikshit Moral Juris Corp

Jitendra Mukadam GodboleMukadam AND ASSOCIATES

Aaheree Mukherjee Juris Corp

Rajat Mukherjee KHAITAN & Co. Aanchal Mulick AXON PARTNERS LLP

KVR Murty Ministry of Corporate Affairs - Registrar

Ramaswami N.
DEPARTMENT OF REGISTRATION
AND STAMPS

Ramesh Nair FIABCI, THE INTERNATIONAL REAL ESTATE FEDERATION

Aseem Nanda CENTRAL BOARD OF EXCISE & CUSTOMS

Nikhil Narayanan Khaitan & Co. Vaibhav Nautiyal

INDUS ENVIRONMENTAL SERVICES PVT. LTD.

Harshakumar Nikam *Maharashtra Sales Tax Department*

Sanjay Nirmal
MUNICIPAL CORPORATION
OF GREATER MUMBAI
Shubham Paliwal

KNM & Partners

Janak Pandya

NISHITH DESAI ASSOCIATES

Ajay Pant Indus Environmental Services Pvt. Ltd.

Amir Z. Singh Pasrich I.L.A. PASRICH & COMPANY

Supriya Patange LAW AND JUDICIARY DEPARTMENT, GOVERNMENT OF MAHARASHTRA

Sameer Patel
DESAI & DIWANJI
Latik Patil
UV ARCHITECTS

Sanjay Patil BDH INDUSTRIES LIMITED

Soumya Patnaik

J. SAGAR ASSOCIATES,

ADVOCATES & SOLICITORS

Sunil Kumar Pillai EQUIFAX CREDIT INFORMATION SERVICES PVT. LTD.

J. SAGAR ASSOCIATES, ADVOCATES & SOLICITORS M. Prabhakaran CONSULTA JURIS

Nitin Potdar

Rashmi Pradeep CYRIL AMARCHAND MANGALDAS

Anush Raajan BHARUCHA & PARTNERS

Ajay Raghavan TRILEGAL Ravishankar Raghavan

MAJMUDAR & PARTNERS
Faridi Saifur Rahman

SHARDUL AMARCHAND MANGALDAS & CO. ADVOCATES & SOLICITORS

Hafeez Rahman

I.L.A. PASRICH & COMPANY

Vasanth Rajasekeran

SETH DUA & ASSOCIATES

Madhav Raman Anagram Architects

Yomesh Rao

YMS CONSULTANTS LTD.
Siva Rathinam
VINZAS SOLUTIONS INDIA
PRIVATE LIMITED

Ankita Ray

CYRIL AMARCHAND MANGALDAS

C.K. Reejonia DEPARTMENT OF JUSTICE, MINISTRY OF LAW AND JUSTICE

Suparna Sachar O.P. Khaitan & Co.

Shamik Saha MPC LEGAL, SOLICITORS & ADVOCATES

Priyanka Sahi WALKER CHANDIOK & Co. LLP

Keshav Saini KNM & PARTNERS Abhishek Saket INFINI JURIDIQUE Sirisha Sampat KANGA & CO.

Hitesh Sanghvi HITESH SANGHVI LAW OFFICES

Piyush Sangoi BSR & Associates LLP Rakesh Saraf

Power Post
Navneet Sehdev
Axon Partners LLP

Manu Sehgal

Dilip S. Shah

EQUIFAX CREDIT INFORMATION
SERVICES PVT. LTD.

Sukrit Seth
SETH DUA & ASSOCIATES

RELIANCE INFRASTRUCTURE LTD.
Manish Shah

SUDIT K. PAREKH AND CO. Parag Shah

Pratik Shah

PARAG G SHAH AND ASSOCIATES

SUDIT K. PAREKH AND CO.

Raj Shah Nina Electrical Corporation

Avnish Sharma LEX MUNDI ASSOCIATION OF LAW FIRMS Himani Sharma AXON PARTNERS LLP

Kartika Sharma
AXON PARTNERS LLP

Manoranjan Sharma KNM & PARTNERS Pramod Sharma

New Delhi Municipal Council Rupali Sharma

KOCHHAR & CO. Saumya Sharma LEXCOUNSEL

Sunil Dutt Sharma
KHALSHA CONSULTANCY SERVICES

K.M. Aasim Shehzad BFS LEGAL

Amit Shetye Luthra & Luthra Arjun Shiv

TRILEGAL

Vishnu Shriram
PHOENIX LEGAL
Prabhat Shroff
SHROFF & COMPANY

Vikram Shroff NISHITH DESAI ASSOCIATES Aakarsh Singh

UNIVERSAL LEGAL
Sajai Singh
J. SAGAR ASSOCIATES,
ADVOCATES & SOLICITORS

Sandeep Singh HARTING INDIA PVT. LTD. Shakti Singh Champawat DESAI & DIWANJI

Mukesh Singhal

Neha Sinha LUTHRA & LUTHRA Praveer Sinha TATA POWER DELHI DISTRIBUTION LIMITED

Sanjay Sinha MINISTRY OF LABOUR & EMPLOYMENT

Vineet Sinha KNM & PARTNERS Vinay Sirohia AXON PARTNERS LLP

Veena Sivaramakrishnan

Preetha Soman
NISHITH DESAI ASSOCIATES

Rajeev Sood

NEW DELHI MUNICIPAL COUNCIL

Akash Suri YES BANK

Manpreet Singh Suri KNM & PARTNERS

Medha Tamhanekar Universal Legal

Rajesh Tayal KNM & PARTNERS

Praveen Teotia GRANT THORNTON INDIA LLP

Chetan Thakkar KANGA & Co.

Pooja Thomas PHOENIX LEGAL

Anurag Tomar

Anurag Tomar & Associates

Tanya Uppal KHAITAN & Co.

Uday Y. Vajandar The Brihan Mumbai Electric Supply & Transport Undertaking

Chahat Varma INDIA LAW OFFICES

Dipankar Vig
MPC LEGAL, SOLICITORS &
ADVOCATES

Sameep Vijayvergiya DHINGRA & SINGH -ATTORNEYS-AT-LAW

Neetu Vinayek
BSR & Associates LLP

Rajiv Wadhwa PLVK Power Engineers & Consultants

Vasant Walavalkar Navrang Electricals

Abhijeet Yadav THE TATA POWER COMPANY LIMITED

Kuldeep Yadav Anurag Tomar & Associates

Neha Yadav LexCounsel

Sanjay Yadav South Delhi Municipal Corporation

Mohammad Yunus INFINI JURIDIQUE

INDONESIA

Abdibangun Buana

ERNST & YOUNG

FIABCI, THE INTERNATIONAL REAL ESTATE FEDERATION

ZAMRO LAW FIRM

Wiba Abdul Habib PT PEMBINA JAYA

Hizban Achmad Indo Karya Senior

Adhika Aditya

OENTOENG SURIA & PARTNERS

Shamy Adrian

LAND DATA AND

INFORMATION CENTER

Nafis Adwani ALI BUDIARDJO, NUGROHO, REKSODIPUTRO, MEMBER OF LEX MUNDI

Widiarahmi Afiandari Nurjadin Sumono Mulyadi & Partners

Monica Agnes
Markus Sajogo & Associates

Bambang Agus Mulyono
CJ Korea Express Indonesia

Eko Agus Supiadi UPTSA (UNIT PELAYANAN TERPADU SATU ATAP) SURABAYA TIMUR (ONE-STOP SHOP)

Andri Alfian PT Papua Utama Mitra

Musdig Ali Suhudi

Lia Alizia Makarım & Taira S.

Irina Anindita Makarım & Taira S.

Charles Antoine Morgan Ludovic Guinot OnlinePajak

Karina Antonio Nurjadin Sumono Mulyadi & Partners

Almer Apon IWA LOGISTICS (INDONESIA)

Sasibi Ardi Hersubeno PT PLN (PERSERO), EAST JAVA DISTRIBUTION

Hizkia Ardianto Ernst & Young

Cucu Asmawati SIMBOLON & PARTNERS LAW FIRM

Surja Teruna Bahari PT Kredit Biro Indonesia Jaya (KBIJ)

Hamud M. Balfas LAW OFFICE OF HBP & PARTNERS

Dimas Bimo MELLI DARSA & Co.

Fabian Buddy Pascoal HANAFIAH PONGGAWA & PARTNERS

Ita Budhi PwC Indonesia

Tony Budidjaja Budidjaja & Associates

Noor Budiwan PT Terminal Petikemas Surabaya

Heru Chandra BPJS KETENAGAKERJAAN

Juni Dani Budidjaja & Associates

Melli Darsa Melli Darsa & Co.

Nawangwulan Dilla Savitri RIVAI TRIPRASETIO & PARTNERS

Mita Djajadiredja MD & PARTNERS

Natasha Djamin OENTOENG SURIA & PARTNERS

Bama Djokonugroho
BUDIDJAJA & ASSOCIATES

Kristen Natalia Doloksaribu BUDIDJAJA & ASSOCIATES

Lukman Efendi *WILMAR NABATI INDONESIA*

Asma El Moufti PT TERMINAL PETIKEMAS SURABAYA

Goesyen Erinda Resti LEKS&Co LAWYERS

Ahmad Fadli
BRIGITTA I. RAHAYOF & PARTNERS

Nurulita Fauzie Brigitta I. Rahayoe & Partners

Edly Febrian Widjaja
BUDIDJAJA & ASSOCIATES

Ahmad Fikri Assegaf
Assegaf Hamzah & Partners

Aprilda Fiona Butarbutar Aprilda Fiona & Partners Law Firm

Widigdya Gitaya WSG & COMPANY S. Hadaris MINISTRY OF LAW AND

HUMAN RIGHTS
Michael Hadi
PT KREDIT BIRO INDONESIA

JAYA (KBIJ)

Retno Hadi PT TIGA BINTANG BERKARYA

Didik S. Hadiwidodo
PT NASIO KARYA PRATAMA

Mohammad Iqbal Hadromi Надгомі & Partners

Eko Haidi Prasetyo SAMUDERA LOGISTICS

Melanie Sri Handayani BANK INDONESIA

Siti Harni Harahap PT PAM LYONNAISE JAYA

Dedet Hardiansyah

BUDIMAN AND PARTNERS

Abdul Haris M. Rum HIMPUNAN KONSULTAN HUKUM PASAR MODAL

Soeko Hartoyo PT Sukoi Teknik Jaya

Stefanus Haryanto Adnan Kelana Haryanto & Hermanto

Ibnu Hasan TNB & PARTNERS Anang Hidayat

PT GPI Logistics
Brigitta Imam Rahayoe
BRIGITTA I. RAHAYOE & PARTNERS

Adiwidya Imam Rahayu Brigitta I. Rahayoe & Partners

Deshaputra Intanperdana HADROMI & PARTNERS

Isnavodiar Jatmiko BPJS Ketenagakerjaan

Virgo Eresta Jaya Ministry of Agrarian and Spatial Planning / National Land Agency

Edy Junaedi BADAN PELAYANAN TERPADU SATU PINTU (BPTS)

Fitra Kadarina KEMENTERIAN HUKUM DAN HAM, DIREKTORAT JENDERAL ADMINISTRASI HUKUM

Brinanda Lidwina Kaliska *Makarım & Taira S.*

Iswahjudi A. Karim *КакімЅүан Law Fікм*

Mirza Karim *KarımSyaн Law Fırm*

Othman Karim KarimSyah Law Firm Shakuntala Kartika

PTI ARCHITECTS

Anita Lucia Kendarto NOTARIS & PEJABAT PEMBUAT AKTA TANAH

Theo Kumaat Indonesian Logistics and Forwarders Association Herry N. Kurniawan Ali Budiardjo, Nugroho, Reksodiputro, Member of Lex Mundi

Winita E. Kusnandar Kusnandar & Co.

Diana Kusumasari Budidjaja & Associates

Jatmiko Adi Kusumo Interiors & Co.

Andrew L. Las Marias HEINT LOGISTICS Eddy M. Leks

LEKS&CO LAWYERS

Noorfina Luthfiany
BANK INDONESIA

Syamsul Ma'Arif *Манкаман Agung RI*

Marvin Mahendra
Markus Sajogo & Associates

Benny Marbun PT PLN (PERSERO) INDONESIA STATE ELECTRICITY CORPORATION

Roni Marpaung
OENTOENG SURIA & PARTNERS

Mario Maurice Sinjal Nurjadin Sumono Mulyadi & Partners

Amalia Mayasari SIMBOLON & PARTNERS LAW FIRM

Ella Melany Hanafiah Ponggawa & Partners

Any Miami PwC Indonesia

Sri Mulyati RIVAI TRIPRASETIO & PARTNERS Alexander Nainggolan

HADROMI & PARTNERS
Alfin Nainggolan

MATARAM PARTNERS
Dimas Nandaraditya
HADIPUTRANTO,
HADINOTO & PARTNERS

Adam Nasution
OENTOENG SURIA & PARTNERS

Chandra Nataadmadja Suria Nataadmadja & Associates

Suria Nataadmadja Suria Nataadmadja & Associates

Ratih Nawangsari OENTOENG SURIA & PARTNERS

Mia Noni Yuniar BRIGITTA I. RAHAYOE & PARTNERS

Reza Nurtjahja PT Urbane Indonesia

Oza Olavia
MINISTRY OF FINANCE
Inta Oviyantari

PTI ARCHITECTS
Heru Pambudi
MINISTRY OF FINANCE

Ay Tjhing Phan PWC INDONESIA Abraham Pierre

KPMG

Deni Prasetyo

LAND DATA AND
INFORMATION CENTER

Erwin Prasetyo
PDAM SURYA SEMBADA
SURARAYA

Lila Pratiwi

Markus Sajogo & Associates Njoto Rachmat

Architect Atiek Rahayu Wei Grow

Tantia Rahmadhina RIVAI TRIPRASETIO & PARTNERS

Ilman Rakhmat KARIMSYAH LAW FIRM Dhamma Ratna NOTARIS & PEJABAT PEMBUAT AKTA TANAH

Rengganis Rennganis HADROMI & PARTNERS

Sophia Rengganis

PWC INDONESIA

Natalia Rizky LEKS&Co LAWYERS

Mahesa Rumondor Adnan Kelana Haryanto & Hermanto

Valdano Ruru Makarim & Taira S.

Indra Safitri Himpunan Konsultan Hukum Pasar Modal

Ayundha Sahar *Oentoeng Suria & Partners* Markus Sajogo

MARKUS SAJOGO & ASSOCIATES
Rika Salim

OENTOENG SURIA & PARTNERS

Darma Saputra

BANK INDONESIA

Perdana Saputro
MELLI DARSA & Co.

Mahardikha K. Sardjana HADIPUTRANTO, HADINOTO & PARTNERS

Brimanti Sari MAKARIM & TAIRA S.

Nur Asyura Anggini Sari BANK INDONESIA Erwin Setiawan

ERNST & YOUNG
Indra Setiawan
ALI BUDIARDJO, NUGROHO,
REKSODIPUTRO, MEMBER
OF LEX MUNDI

Agatha Sherly

LEKS&Co LAWYERS

Taji M. Sianturi Bonar Sidabukke SIDABUKKE CLAN & ASSOCIATES

Bernard Sihombing
BUDIDIAJA & ASSOCIATES
Obed Simamora

LAND OFFICE OF SURABAYA
Ricardo Simanjuntak
RICARDO SIMANJUNTAK &

PARTNERS

Berlian Dumaris Simbolon
SURIA NATAADMADJA &
ASSOCIATES

Yudianta Medio N. Simbolon
SIMBOLON & PARTNERS LAW FIRM

Kristian Takasdo Simorangkir BUDIDJAJA & ASSOCIATES

Fransisca Sintia LEKS&Co LAWYERS Nadia Soraya TNB & PARTNERS Selvana Stella Oviona BUDIDIAIA & ASSOCIATES

Fath Armada Sukardi HANAFIAH PONGGAWA & PARTNERS

Debby Sulaiman
OENTOENG SURIA & PARTNERS

Iwan Supriadi MINISTRY OF LAW AND HUMAN RIGHTS

Bambang Suprijanto ERNST & YOUNG

Atik Susanto

OENTOENG SURIA & PARTNERS

Otje Sutedi PTI ARCHITECTS

Teuku Anggra Syahreza ALI BUDIARDIO, NUGROHO, REKSODIPUTRO, MEMBER OF LEX MUNDI

Hefli Syarifuddin
COMMUNICATION AND
INFORMATION AGENCY

Kurniawan Tanzil *Makarım & Taira S.*

Doddy Tjahjadi PTI Architects

Bapak Tjahjadi Aquasa *Wisma*

Gatot Triprasetio
RIVAI TRIPRASETIO & PARTNERS

Wahyu Tunggono
ARAMEX INTERNATIONAL INDONESIA

Runi Tusita PwC Indonesia

Trina Uli SIMBOLON & PARTNERS LAW FIRM

Francine E.V. W.

BUDIDJAJA & ASSOCIATES

Ilham Wahyu
ALI BUDIARDIO, NUGROHO,
REKSODIPUTRO, MEMBER
OF LEX MUNDI

A.R. Kendista Wantah
FRANS WINARTA & PARTNERS

Tjuk Winarjo PT Caturpilar Perkasatangguh

Frans Winarta Frans Winarta & Partners

Garry Wood PT Kredit Biro Indonesia Jaya (KBIJ)

Pelopor Yanto

LAND DATA AND

INFORMATION CENTER

Jono Yeo

BUDIDJAJA & ASSOCIATES

Akbar Zainuri KarımSyah Law Firm

Andi Zulfikar

MATARAM PARTNERS

Jacob Zwaan

IRAN, ISLAMIC REP.

SADID BAR INTERNATIONAL TRANSPORT

Morteza Adab REGISTRATION COMPANIES OFFICE

Ali Ahmadi Tehran Chamber of Commerce, Industries and Mines

Mousa Ahmadi ISLAMIC AZAD UNIVERSITY OF ABHAR BRANCH Nazem Ahmadian Nasr Abadi Morteza

Behrooz Akhlaghi International Law Office of Dr. BEHROOZ AKHLAGHI & ASSOCIATES

Ali Amani
Daya-Rahyaft Auditing &
Management Services

Mohammad Amin

Hassan Amirshahi Law Offices of Dr. Hassan Amirshahi

Gholam Ali Asghari GREAT TEHRAN ELECTRICITY DISTRIBUTION COMPANY (GTEDC)

Fatemeh Bagherzadeh FARJAM LAW OFFICE

Rambod Barandoust Consultant

Hamid Berenjkar Office of Hamid Berenjkar

Pouyan Bohloul
BOHLOUL & ASSOCIATES
LAW OFFICE

Gholam-Hossein Davani Daya-Rahyaft Auditing & Management Services

Morteza Dezfoulian

Meysam Doaei SECURITIES AND EXCHANGE ORGANIZATION OF IRAN

Sepideh Dowlatshahi
BARTAR ASSOCIATES LAW FIRM

Mahmoud Ebadi Tabrizi Law Offices M. Ebadi Tabrizi & ASSOCIATES ATTORNEYS-AT-LAW

Maryam Ebrahimi
TEHRAN STOCK EXCHANGE (TSE)

Shirin Ozra Entezari Dr. Shirin O. Entezari & Associates

Mahmoud Eskandari

Seyyed Amir Hossein Etesami SECURITIES AND EXCHANGE ORGANIZATION OF IRAN

Maryam Farah Bakhsh
TRADE PROMOTION OF IRAN

Zahra Farzalian Morteza

Hosein Hashemi AZIN SAMAND PETROCHEMICAL COMPLEX

Rahman Hassani Australian Green Management & Services

S. Hamid Hosseini Meraat International Group

Nasim Jahanbani GREAT TEHRAN ELECTRICITY DISTRIBUTION COMPANY (GTEDC)

Mohammad Jalili

Jafar Jamali

Majid Amin Javahery ARCHITECT

Seyed Hamid Jelveh Tabaei
REGISTRATION COMPANIES OFFICE

Tannaz Jourabchi-Eisenhut

Amereller Legal Consultants

Majid Mahallati A.M. MAHALLATI & Co. Gholam Reza Malekshoar CENTRAL BANK OF THE ISLAMIC REPUBLIC OF IRAN

Mahdi Mas'oudnia PASAK ENDURING DESIGN

Seyed Ali Mirshafiei
TEHRAN CHAMBER OF COMMERCE,
INDUSTRIES AND MINES

Fatemeh Sadat Mirsharifi
MINISTRY OF COMMERCE

Ali Mirzaie State Organization FOR REGISTRATION OF DEEDS & PROPERTIES

Hamidreza Mokhtarian Mehr International Law Firm

Mehdi Mousavi
PERSOL CORPORATION

Rasoul Nowrouzi
Zohreh Papi
CENTRAL BANK OF THE

ISLAMIC REPUBLIC OF IRAN
Farmand Pourkarim
TEHRAN MUNICIPALITY -

FANAVARAN SHAHR CO.

Mohsen Rahimi

MINISTRY OF COMMERCE

Mehdi Ranjkesh
Zagros Petrochemical Company

Yahya Rayegani FARIAM LAW OFFICE

Atiyeh Rezaei Dr. SHIRIN O. ENTEZARI & ASSOCIATES

Mohammad Rezayi Mazrae CENTRAL BANK OF THE ISLAMIC REPUBLIC OF IRAN

Mohammadali Rezvani AZIN SAMAND PETROCHEMICAL COMPLEX

Jamal Seifi Dr. Jamal Seifi & Associates

Amin Setayesh
STATE ORGANIZATION
FOR REGISTRATION OF
DEEDS & PROPERTIES

Encyeh Seyed Sadr International Law Office of Dr. Behrooz Akhlaghi & Associates

Ahmad Shabanifard
AZIN SAMAND
PETROCHEMICAL COMPLEX

Mir Shahbiz Shafe'e

Farzan Shirvanbeigi TEHRAN MUNICIPALITY -FANAVARAN SHAHR CO.

Rajat Ratan Sinha RCS PVT. LTD. BUSINESS ADVISORS GROUP

Pedram Soltani
PERSOL CORPORATION

Mohammad Reza Talischi PERSOL CORPORATION

Ebrahim Tavakoli Bartar Associates Law Firm

Vrej Torossian Torossian, Avanessian & Associate

Gholam Hossein Vahidi

Hamid Vakili OFOGHE SABZ IDALAT

Ahmad Yousefi
ATTORNEY-AT-LAW

Azadeh Zarei

IRAQ

ERNST & YOUNG
MINISTRY OF ELECTRICITY

Hussam Arzooqi Abbas Hussam Arzooqi Abbas Firm for Legal and Investment Services And Real Estate Development

Nisreen Abdul Hadi Al-Hamiri Nisreen Abdul Hadi Al-Hamiri Law Office

Omar Abidi

Riyadh Adnan Al-Haidary USAID-TARABOT

Ammar Al Rubaye
INFRASTRUCTURE ASSOCIATES

Abdulhussein Alanbaki
OFFICE OF THE PRIME MINISTER

Ibrahim Al-Baghdadi *AL-BARAKA GROUP*

Rashid Al-Khouri RASHID AL-KHOURI Adil Al-Lami

MANAGEMENT SYSTEMS INTERNATIONAL Zuhair Al-Maliki

AL-MALIKI & ASSOCIATES LAW FIRM

Azhar Al-Rubaie
MINISTRY OF PLANNING

Meervat Altaie
University of Baghdad

Hussam Arzoky Hussam Arzoky Law Firm

Munther B. Hamoudi

Majid Botrous

LEGAL CONSULTATIONS

Ahmed Dawood BHC Law Firm LLC

Kamal Field Al-Basri IRAQI INSTITUTE FOR ECONOMIC REFORM

Ali Fikiki Management Systems

INTERNATIONAL
Ahmed I Hammoodi

BHC LAW FIRM LLC
Alain Hannouche
HANNOUCHE ASSOCIATES

Ihsan Jaseem Ministry of Planning

Firas Jawhari BHC LAW FIRM LLC

Deepak John
SKYBRIDGE FREIGHT SOLUTIONS LLC

Sham Kadem
MINISTRY OF PLANNING

Zaid Mahdi TRADE FINANCE

Mzahim Mahmud Al-Jubouri

Rasha Nadeem BHC LAW FIRM LLC

Ammar Naji CONFLUENT LAW GROUP

Rukaya Sabaah Ministry of Planning

Kareem Salim Kamash GENERAL COMMISSION FOR TAXES Haider Salman BHC LAW FIRM LLC

Zuhair Jassim Shahad BHC LAW FIRM LLC

Stephan Stephan PwC Jordan

Khaled Yaseen
AL-SAQER ADVISERS &
LEGAL SERVICES

Haythem Zayed PwC Jordan

Dawood Zayer

IRELAND

ESB International
John Comerford
COONEY CAREY CONSULTING
LTD., MEMBER OF RUSSELL

BEDFORD INTERNATIONAL

Miranda Cox

Majella Crennan PHILIP LEE SOLICITORS

Kiara Daly

DANIEL MURPHY SOLICITORS
Helen Dixon

COMPANIES REGISTRATION OFFICE

Emma Doherty

MATHESON

Gavin Doherty
EUGENE F. COLLINS SOLICITORS

Eoghan Doyle

Jamie Ensor

Garret Farrelly
MATHESON

Frank Flanagan Mason Hayes & Curran

Paul Gough
EUGENE F. COLLINS SOLICITORS

Orla Hegarty
UNIVERSITY COLLEGE
DUBLIN - RICHVIEW

Thomas Johnson
IRISH BUILDING CONTROL INSTITUTE

William Johnston
ARTHUR COX, MEMBER
OF LEX MUNDI

Eamonn Madden
COONEY CAREY CONSULTING
LTD., MEMBER OF RUSSELL
BEDFORD INTERNATIONAL

Mary Liz Mahony ARTHUR COX, MEMBER OF LEX MUNDI

MASON HAYES & CURRAN
Bernadette McArdle

IRISH BUILDING CONTROL INSTITUTE
Brid McCoy
Amoss Solicitors

Joseph Maxwell

Thomas McGovern
Companies Registration Office

Eddie Meaney DHL EXPRESS Kevin Meehan COMPASS MARITIME LTD.

Heather Murphy

James O'Boyle THE PROPERTY REGISTRATION AUTHORITY Brian O'Malley
A&L GOODBODY

David O'Shea
DILLON EUSTACE

Laura O'Sullivan Mason Hayes & Curran

Maurice Phelan
Mason Hayes & Curran

Kevin Quinn PwC IRELAND

Laura Rafferty

ARTHUR COX, MEMBER

OF LEX MUNDI

Geoffrey Rooney

Amoss Solicitors

Gavin Simons

Amoss Solicitors

Mark Traynor

A&L GOODBODY

Joe Tynan PwC IRELAND

Maeve Walsh
Amoss Solicitors

Patrick Walshe
PHILIP LEE SOLICITORS

Emma Weld-Moore

DANIEL MURPHY SOLICITORS

Maura Young IRISH CREDIT BUREAU

ISRΔFI

Erez Ben-Arii PwC Israel

Jacob Ben-Chitrit YIGAL ARNON & Co.

Jeremy Benjamin GOLDFARB SELIGMAN & CO.

Roy Caner ERDINAST BEN NATHAN & Co. ADVOCATES

Doron Cohen
RAVEH, RAVID & CO.
CPAS - MEMBER OF RUSSELL
BEDFORD INTERNATIONAL

Clifford Davis S. HOROWITZ & CO., MEMBER OF LEX MUNDI

Danny Dilbary

GOLDFARB SELIGMAN & CO.

Jonathan Finklestone ERDINAST BEN NATHAN & Co. ADVOCATES

Shmulik Fried GOLDFARB SELIGMAN & CO.

Viva Gayer ERDINAST BEN NATHAN & Co. ADVOCATES

Tuvia Geffen Naschitz, Brandes & Co.

Yael Gershon Gobernik ERDINAST BEN NATHAN & CO. ADVOCATES

Ido Gonen GOLDFARB SELIGMAN & CO.

Amos Hacmun HESKIA-HACMUN LAW FIRM

Liron HaCohen
YIGAL ARNON & Co.

Tova Hilman HILMAN & Co. CPAs (ISR.)

Tali Hirsch-Sherman
MINISTRY OF CONSTRUCTION
AND HOUSING

Zeev Katz PwC Israel

Vered Kirshner PwC Israel

Adam Klein GOLDFARB SELIGMAN & CO.

Gideon Koren & Co. LAW OFFICES

Hadas Lavi S. Horowitz & Co., MEMBER OF LEX MUNDI

Michelle Liberman
S. HOROWITZ & CO.,
MEMBER OF LEX MUNDI

Liron Mendelevitz
KRIEF ALBATROS LTD.

Mirit Reif

DAVE WOLF & Co. LAW FIRM

Doron Sadan PwC ISRAEL

Dan Sharon - Consulting Engineers 2002 Ltd.

Daniel Singerman COFACEBDI

Yoav Tal

ERDINAST BEN NATHAN &
CO. ADVOCATES

Eran Taussig
BALTER, GUTH, ALONI LLP

Eylam Weiss

Weiss-Porat & Co.

Zeev Weiss Weiss-Porat & Co.

Ita Yarmish Dave Wolf & Co. Law Firm

Liora Zaaidman Ministry of Construction AND HOUSING

ITALY

Fabrizio Acerbis

Giuseppe Alemani ALEMANI E ASSOCIATI

lacopo Aliverti Piuri

Alberto Angeloni DLA PIPER

Federico Antich
STUDIO DELL'AVVOCATO ANTICH

Umberto Antonelli STUDIO LEGALE ASSOCIATO AD ASHURST LLP

Gea Arcella Civil Law Notary, Lawyer

Claudia Adele Aresu PwC - Tax and Legal Services

Roberto Argeri CLEARY GOTTLIEB STEEN & HAMILTON LLP

Gaetano Arnò PwC - Tax and Legal Services

Romina Ballanca PwC - Tax and Legal Services

Gianluigi Baroni PwC - Tax and Legal Services

Alvise Becker
PwC - Tax and Legal Services

Susanna Beltramo Studio Legale Beltramo

Marta Bianchi PwC - Tax and Legal Services Edoardo Augusto Bononi STUDIO LEGALE ASSOCIATO AD ASHURST LLP

Gianluca Borraccia
PwC - Tax and Legal Services

Giampaolo Botta SPEDIPORTO - ASSOCIAZIONE SPEDIZIONIERI CORRIERI E TRASPORTATORI DI GENOVA

Giuseppe Broccoli BDA STUDIO LEGALE

Carlo Andrea Bruno GITTI RAYNAUD AND PARTNERS - STUDIO LEGALE

Alice Buonafede Court of Appeal of Rome

Raffaele Buono DLA PIPER

Claudio Burello
PWC - TAX AND LEGAL SERVICES

Sergio Calderara

ALMAVIVA S.P.A. - DIREZIONE AFFARI LEGALI

Federico Calloni Studio Corno - member of Russell Bedford International

Flavia Caltagirone PIROLA PENNUTO ZEI & ASSOCIATI

Claudia Caluori STUDIO DELL'AVVOCATO ANTICH

Gianluca Cambareri Tonucci & Partners

Antonio Campagnoli IL PUNTO REAL ESTATE ADVISOR

Paolo Canal Orsingher Ortu – Avvocati Associati

Stefano Cancarini PwC - Tax and Legal Services

Gianni Carfì Pavia PwC - Tax and Legal Services

Cecilia Carrara LEGANCE AVVOCATI ASSOCIATI

Fausto Caruso NCTM - STUDIO LEGALE ASSOCIATO

Maria Castiglione Minischetti PwC - TAX AND LEGAL SERVICES

Sandro Cecili ACEA S.P.A.

Nicla Cimmino PwC ITALY

Ludovica Citarella BDA STUDIO LEGALE

Michela Cocchi LADY LAWYER FOUNDATION

Domenico Colella Orsingher Ortu – Avvocati Associati

Stefano Colla
PwC - Tax and Legal Services

Mattia Colonnelli de Gasperis COLONNELLI DE GASPERIS STUDIO LEGALE

Marianna Concordia PORTOLANO CAVALLO STUDIO LEGALE

STUDIO LEGALE

Barbara Corsetti

PORTOLANO CAVALLO

STUDIO LEGALE

Filippo Corsini CHIOMENTI STUDIO LEGALE

Barbara Cortesi STUDIO LEGALE GUASTI Marco Cosa NCTM - STUDIO LEGALE ASSOCIATO

Salvatore Cuzzocrea
PwC - Tax and Legal Services

Carlo Andrea D'Addetta STUDIO LEGALE GHIA

Mariano Davoli
PIROLA PENNUTO ZEI & ASSOCIATI

Antonio De Martinis SPASARO DE MARTINIS LAW FIRM

Raffaella De Martinis SPASARO DE MARTINIS LAW FIRM

Francesca De Paolis STUDIO LEGALE SALVATORE DE PAOLIS

Rosa Del Sindaco ABBATESCIANNI STUDIO LEGALE E TRIBUTARIO

Claudio Di Falco CLEARY GOTTLIEB STEEN & HAMILTON LLP

Federica Di Mario STUDIO LEGALE ASSOCIATO AD ASHURST LLP

Alessio Di Pietro
Court of Appeal of Rome

Silvia Digregorio Court of Appeal of Rome

Giampiero Ferrante COURT OF APPEAL OF ROME Maddalena Ferrari

STUDIO NOTARILE FERRARI
Guiseppe Ferrelli

STUDIO LEGALE SINATRA
Barbara Mirta Ferri

PwC - Tax and Legal Services Gianclaudio Fischetti PwC - Tax and Legal Services

Emanuele Franchi
PwC ITALY

Pier Andrea Fré Torelli Massini CARABBA & PARTNERS

Filippo Frigerio
PORTOLANO CAVALLO
STUDIO LEGALE

Marialaura Frittella Cocuzza e Associati

Bruno Frugis ITALIAN REVENUE AGENCY

Paolo Gallarati NCTM - STUDIO LEGALE ASSOCIATO

Luca Gambini
PORTOLANO CAVALLO
STUDIO LEGALE
Andrea Gangemi

Portolano Cavallo Studio Legale

Daniele Geronzi
LEGANCE AVVOCATI ASSOCIATI

STUDIO LEGALE GHIA Enrica Maria Ghia STUDIO LEGALE GHIA

Carlo Ghia

Lucio Ghia STUDIO LEGALE GHIA

Vincenzo Fabrizio Giglio GIGLIO & SCOFFERI STUDIO LEGALE DEL LAVORO

Antonio Grieco GRIECO E ASSOCIATI Valentino Guarini

PWC - TAX AND LEGAL SERVICES

Federico Guasti STUDIO LEGALE GUASTI

Francesco Iodice
CLEARY GOTTLIEB STEEN &
HAMILTON LLP

Alberto Irace ACEA S.P.A.

Giovanni Izzo Abbatescianni Studio Legale e Tributario

Ignazio La Candia PIROLA PENNUTO ZEI & ASSOCIATI

Carlo Lanfranchi BANK OF ITALY Cecilia Laporta

BDA STUDIO LEGALE Luca Lavazza

Francesco Liberatori
CLEARY GOTTLIEB STEEN &
HAMILTON LLP

Stefano Liotta

Alessandra Livreri
A. HARTRODT ITALIANA SRL

Agostina Lodde

Enrico Lodi

Stefano Macchi di Cellere

Federico Magi PwC - Tax and Legal Services

Marta Magistrelli PwC - TAX AND LEGAL SERVICES

Luigi Fabrizio Mancuso

Roberta Marconi ITALIAN REVENUE AGENCY

Anna Chiara Margottini
ORSINGHER ORTU –
AVVOCATI ASSOCIATI

Fabrizio Mariotti
STUDIO LEGALE BELTRAMO

Donatella Martinelli STUDIO LEGALE ASSOCIATO TOMMASINI E MARTINELLI

Dania Marzo
De Gayardon Bureau

Gennaro Mazzuoccolo

Carloandrea Meacci STUDIO LEGALE ASSOCIATO AD ASHURST LLP

UNITED NATIONS ECONOMIC COMMISSION FOR EUROPE Michele Melchiorri UNITED NATIONS ECONOMIC

COMMISSION FOR EUROPE

Gilberto Melchiorri

Laura Mellone
BANK OF ITALY
Priscilla Merlino
NUNZIANTE MAGRONE

Flavia Messina

PwC - Tax and Legal Services
Marco Monaco Sorge
Tonucci & Partners

Luisa Monti CRIF S.P.A.

Micael Montinari
PORTOLANO CAVALLO
STUDIO LEGALE

Davide Moretti BANK OF ITALY Valeria Morosini Toffoletto e Soci Law Firm, MEMBER OF lus LABORIS

Gianmatteo Nunziante Nunziante Magrone

Luca Occhetta
PIROLA PENNUTO ZEI & ASSOCIATI

Fabiana Padroni RISTUCCIA & TUFARELLI

Marcella Panucci Confindustria (National Business Association)

Luciano Panzani Court of Appeal of Rome

Giovanni Patti ABBATESCIANNI STUDIO LEGALE E TRIBUTARIO

Fabio Pazzini SHEARMAN & STERLING LLP

Yan Pecoraro Portolano Cavallo Studio Legale

Federica Periale STUDIO LEGALE ASSOCIATO AD ASHURST LLP

Davide Petris PORTOLANO CAVALLO STUDIO LEGALE

Annamaria Pinzuti STUDIO LEGALE ASSOCIATO AD ASHURST LLP

Emanuele Plini
COURT OF APPEAL OF ROME

Carlo Pozzi Aprile S.p.A.

Maria Progida PwC - Tax and Legal Services

Daniele Raynaud GITTI RAYNAUD AND PARTNERS - STUDIO LEGALE

Consuelo Rigo CRIF S.P.A.

Marianna Ristuccia RISTUCCIA & TUFARELLI

Filippo Maria Riva PwC - Tax and Legal Services

Carlo Romano PwC ITALY

Cinzia Romano STUDIO LEGALE SALVATORE DE PAOUS

Carlo Umberto Rossi Rossi & Rossi Law Firm

Michele Salemo

Francesca Salerno LEGANCE AVVOCATI ASSOCIATI

Chiara Sannasardo PORTOLANO CAVALLO STUDIO LEGALE

Giuseppe Santarelli Tonucci & Partners

Arturo Santoro
PIROLA PENNUTO ZEI & ASSOCIATI

Marzio Scaglioni
PwC - TAX AND LEGAL SERVICES

Alice Scotti STUDIO LEGALE GUASTI

Lidia Maria Sella Studio Corno - member of Russell Bedford International

Susanna Servi CARABBA & PARTNERS Ginevra Sforza
PORTOLANO CAVALLO
STUDIO LEGALE

Massimiliano Silvetti

Carlo Sinatra STUDIO LEGALE SINATRA

Manlio Carlo Soldani Luca Spallarossa

APRILE S.P.A.

Piervincenzo Spasaro Spasaro De Martinis Law Firm

Luca Sportelli CLEARY GOTTLIEB STEEN & HAMILTON LLP

Elisa Sulcis Studio Legale Sinatra

Maria Antonietta Tanico STUDIO LEGALE TANICO

Andrea Tedioli STUDIO LEGALE TEDIOLI

Roberto Tirone Cocuzza e Associati

Francesca Tironi PwC - Tax and Legal Services

Giacinto Tommasini STUDIO LEGALE ASSOCIATO TOMMASINI E MARTINELLI

Nicola Toscano STUDIO LEGALE ASSOCIATO AD ASHURST LLP

Stefano Tresca

Luca Tufarelli RISTUCCIA & TUFARELLI

Valentina Turco Portolano Cavallo Studio Legale

Rachele Vacca de Dominicis GRIECO E ASSOCIATI

Mario Valentini
PIROLA PENNUTO ZEI & ASSOCIATI

Elisabetta Ventrella BDA STUDIO LEGALE

Francesco Vitali Orsingher Ortu – AVVOCATI ASSOCIATI

Emilio Zendri

Domenico Zuccaro CLEARY GOTTLIEB STEEN & HAMILTON LLP

Filippo Zucchinelli
PwC - Tax and Legal Services

JAMAICA

PwC Jamaica

RATTRAY PATTERSON RATTRAY

Rollin Alveranga Ministry of Water, LAND, ENVIRONMENT AND CLIMATE CHANGE

Althea Anderson LEX CARIBBEAN

Danielle Archer THE LAW PRACTICE OF DANIELLE S. ARCHER & ASSOCIATES

Christopher Bovell DUNNCOX

Raymond Campbell KPMG

Errington Case JAMAICA PUBLIC SERVICE COMPANY LIMITED Terrence Cooper CRIF NM CREDIT ASSURE LIMITED

Angela Cousins-Robinson ROBINSON & CLARKE

Sixto P. Coy Mair Russell Grant Thornton

Jemelia Davis THE SUPREME COURT OF JAMAICA

Everald Dewar

Natalie Farrell-Ross Myers, Fletcher & Gordon, MEMBER OF LEX MUNDI

Joan Ferreira-Dallas ABTAX LIMITED

Nicole Foga Foga Daley

Lecia Gaye Taylor HYLTON & HYLTON

Gavin Goffe
MYERS, FLETCHER & GORDON,
MEMBER OF LEX MUNDI

Narda Graham DunnCox

Herbert Winston Grant GRANT, STEWART, PHILLIPS & Co.

Inger Hainsley-Bennett COMPANIES OFFICE

Howard Harris FOGA DALEY

Marsha Henry-Martin Ministry of Local Government & Community Development

Michael Hylton

Donovan Jackson Nunes, Scholefield DeLeon & Co.

Beverly Johnson JLB International Ltd.

Jeniffer Johnson Mair Russell Grant Thornton

Andrea Kinach
PATTERSON MAIR HAMILTON

Michael Lake MICHAEL LAKE & ASSOCIATES ARCHITECTS

Joan Lawla University of Technology

Kenneth Lewis
MAIR RUSSELL GRANT THORNTON

Melinda Lloyd Jamaica Public Service Company Limited

Marlon Lowe Jamaica Customs Department

Zaila McCalla The Supreme Court of Jamaica

Raynold McFarlane BDO

Sonia McFarlane

Karlene McKenzie Cabinet Office of the GOVERNMENT OF JAMAICA

Andrine McLaren KINGSTON AND ST. ANDREW CORPORATION

Horace Messado Jamaica Public Service Company Limited Alton Morgan

LEGIS-ALTON E. MORGAN &

CO. ATTORNEYS-AT-LAW

Sharon Neil Smith
PATTERSON MAIR HAMILTON

Shyvonne Osborne Foga Daley

Gina Phillipps Black
Myers, Fletcher & Gordon,
MEMBER OF LEX MUNDI

Kevin Powell HYLTON POWELL

Norman Rainford KPMG

Judith Ramlogan Companies Office

Paul Randall CREDITINFO JAMAICA LIMITED

Hilary Reid Myers, Fletcher & Gordon, MEMBER OF LEX MUNDI

Natasha Richards Myers, Fletcher & Gordon, MEMBER OF LEX MUNDI

Alexis Robinson
Myers, Fletcher & Gordon,
MEMBER OF LEX MUNDI

Camile Rose JAMAICA PUBLIC SERVICE COMPANY LIMITED

Judy Schoenbein LTN LOGISTICS INTERNATIONAL CO. LTD.

Norman Shand
KINGSTON AND ST.
ANDREW CORPORATION

Stephen Shelton
MYERS, FLETCHER & GORDON,
MEMBER OF LEX MUNDI
Jacqueline Simmonds

JAMAICA PUBLIC SERVICE COMPANY LIMITED John Sinclair

SINCO'S ELECTRICAL CO. LTD.
Tana'ania Small Davis
LIVINGSTON, ALEXANDER &

LEVY ATTORNEYS-AT-LAW
Hakon Stefansson
CREDITINFO JAMAICA LIMITED

Craig Stephen
CREDITINFO JAMAICA LIMITED

Danielle Stiebel
MYERS, FLETCHER & GORDON,
MEMBER OF LEX MUNDI

Douglas Stiebel
STIEBEL & COMPANY LIMITED

Stuart Stimpson
HART MUIRHEAD FATTA
ATTORNEYS AT LAW

Marlene Street Forrest

JAMAICA STOCK EXCHANGE

Paul Tai Nunes, Scholefield Deleon & Co.

Humprey Taylor
Taylor Construction Ltd.

Marvalyn Taylor-Wright
Taylor-Wright & Company

Lorraine Thomas-Harris LTN LOGISTICS INTERNATIONAL CO. LTD.

Lori-Ann Thompson
NATIONAL LAND AGENCY

Cheriese Walcott
National Land Agency

Maxine Whyte
TRANSWORLD SHIPPING SERVICES

Dominic Williams Jamaica Public Service Company Limited

Lisa Williams LIVINGSTON, ALEXANDER & LEVY ATTORNEYS-AT-LAW

Anna-Kay Wilson

Kelley C. Wong LIVINGSTON, ALEXANDER & LEVY

Anwar Wright
Taylor-Wright & Company

Scott Wright
TAYLOR-WRIGHT & COMPANY

Angelean Young-Daley JAMAICA PUBLIC SERVICE COMPANY LIMITED

ΙΔΡΔΝ

OSAKA BUSINESS AND INVESTMENT CENTER

Daiki Akahane Law Office of Daiki Akahane

Takashi Asakura CREDIT INFORMATION CENTER CORP.

Takuya Eguchi Mori Hamada & Matsumoto - Osaka

Toyoki Emoto ATSUMI & SAKAI Miho Fujita ADACHI, HENDERSON,

MIYATAKE & FUJITA
Tatsuya Fukui
ATSUMI & SAKAI

Shinnosuke Fukuoka

Tomoko Goto Nishimura & Asahi Norio Harasawa

Ishikawa-Gumi Ltd. Miyu Harashima Atsumi & Sakai

Yuichi Hasegawa Adachi, Henderson, Miyatake & Fuita

Shunsuke Honda

ANDERSON MORI & TOMOTSUNE

Hiroshi Inagaki HANKYU HANSHIN EXPRESS CO. LTD

Katsunori Irie Akiko Isoyama *PwC Tax Japan*

Jun Ito KINTETSU WORLD EXPRESS, INC.

Ruriko Iwase *Atsumi & Sakai*

Saki Kamiya Anderson Mori & Tomotsune

Hiroshi Kasuya *Baker & McKenzie* Yuijro Katayama

NISHIMURA & ASAHI
Takahiro Kato

NISHIMURA & ASAHI
Toriuchi Kazuki

ALPS LOGISTICS CO. LTD.
Takumi Kiriyama
NISHIMURA & ASAHI

Akemi Kito PwC Tax Japan

Akiko Kobayashi CREDIT INFORMATION CENTER CORP.

Masayoshi Kobayashi BAKER & MCKENZIE

Kazushige Koide KPMG Tax Corporation

Yasuyuki Kuribayashi City-Yuwa Partners

Xiquan Li

KANSAI ELECTRIC POWER
Takafumi Masukata
NIPPON EXPRESS CO., LTD.

Torahiko Masutani Anderson Mori & Tomotsune

Hiroaki Matsui *Nısнıмика & Asaнı*

Naoki Matsuo City-Yuwa Partners

Nobuaki Matsuoka Osaka International Law Offices

Nakano Michiaki South Toranomon Law Offices

Hideaki Mitani MITANI CPA OFFICE

Kumi Mitani *MITANI CPA OFFICE*

Kazuya Miyakawa *PwC Tax Jap*an

Toshio Miyatake ADACHI, HENDERSON, MIYATAKE & FUJITA

Teppei Mogi OH-EBASHI LPC & PARTNERS

Michihiro Mori *Nishimura & Asahi*

Hirosato Nabika
CITY-YUWA PARTNERS

Hideto Nakai KINDEN CORP.

Miho Niunoya Atsumi & Sakai

Takeshi Ogura

Ogura ACCOUNTING OFFICE

Kotaro Okamoto ERNST & YOUNG

Takashi Saito
CITY-YUWA PARTNERS

Yuka Sakai *City-Yuwa Partners*

Tetsumichi Sakaki White & Case

Sara Sandford
GARVEY SCHUBERT
BARER LAW FIRM

Noriyuki Sano Maersk Line

Hitoshi Saruwatari KINKI TSUKAN Co. LTD.

Kei Sasaki Anderson Mori & Tomotsune

Tetsuro Sato BAKER & MCKENZIE

Takashi Shinbo Ishikawa-Gumi Ltd.

Yuri Sugano *Nishimura & Asahi*

Sachiko Sugawara *Атѕимі & Saкаі* Junya Suzuki BAKER & McKENZIE

Yasuyuki Suzuki STANDARD CHARTERED BANK

Yoshimasa Takagi ERNST & YOUNG Hiroaki Takahashi ANDERSON MORI & TOMOTSUNE

Y. Takahashi Sankyu Inc.

Junichi Tobimatsu Mori Hamada & Matsumoto

Yamamoto Tomohide KINDEN CORP.

Takaharu Totsuka Anderson Mori & Tomotsune

Naohiro Toyoda AEON FINANCIAL SERVICE CO. LTD.

Yoshito Tsuji Obayashi Corporation

Shougo Tsuruta PwC Tax Japan Shino Uenuma

South Toranomon Law Offices

Kengo Watanabe Ishikawa-Gumi Ltd.

Tatsuya Yagishita Daito Koun Co. Ltd.

Michi Yamagami Anderson Mori & Tomotsune

Akio Yamamoto
Kajima Corporation

JORDAN

ERNST & YOUNG

Nayef Abu Alim PREMIER LAW FIRM LLP

Ibrahim Akel SAED KARAJAH & PARTNERS LLP

Rawan Alameddin Hammouri & Partners

Eman M. Al-Dabbas INTERNATIONAL BUSINESS LEGAL ASSOCIATES

Mazen Abu Alghanam Webb Fontaine

Omar Aljazy
ALJAZY & Co. ADVOCATES &
LEGAL CONSULTANTS

Sabri S. Al-Khassib

Amman Chamber of Commerce

Faris Allouzi Khalifeh & Partners Lawyers

Naser Al-Mughrabi PwC Jordan

Nisreen Alsayed

Amman Chamber of Commerce

Essa Amawi Amawi & Co. Advocates & Legal Consultants

Mohammed Amawi Amawi & Co. Advocates & Legal Consultants

Khaled Asfour Ali Sharif Zu'bi, Advocates & Legal Consultants, MEMBER OF LEX MUNDI

Jafar Barham Jordan Customs Rasha Dabbouri

NATHAN INC.

Michael T. Dabit MICHAEL T. DABIT & ASSOCIATES Tariq Hammouri
HAMMOURI & PARTNERS

Nadim Hattar SAED KARAJAH & PARTNERS LLP

George Hazboun International Consolidated FOR LEGAL CONSULTATIONS

Reem Hazboun

International Consolidated
FOR LEGAL CONSULTATIONS

Farah Jaradat HAMMOURI & PARTNERS

Emad Karkar PwC Jordan Basel Kawar

Kawar Transport & Transit Kargo Rakan Kawar

ALI SHARIF ZU'BI, ADVOCATES & LEGAL CONSULTANTS, MEMBER OF LEX MUNDI

Ahmed Khalifeh

Ola Khalil CENTRAL BANK OF JORDAN

Hussein Kofahy CENTRAL BANK OF JORDAN

Rasha Laswi Zalloum & Laswi Law Firm

Firas Malhas International Business Legal Associates

Suhail Mjalli JORDAN CUSTOMS

Omar B. Naim
NATIONAL CONSTRUCTION
COMPANY

Khaldoun Nazer Khalifeh & Partners Lawyers

Majd Nemeh INTERNATIONAL CONSOLIDATED FOR LEGAL CONSULTATIONS

Main Nsair Nsair & Partners - Lawyers

Mutasem Nsair Nsair & Partners - Lawyers

Yotta Pantoula-Bulmer HAMMOURI & PARTNERS

Ahmad Quandour KHALIFEH & PARTNERS LAWYERS

Hala Qutteineh
ALI SHARIF ZU'BI, ADVOCATES &
LEGAL CONSULTANTS,
MEMBER OF LEX MUNDI

Majdi Salaita ALI SHARIF ZU'BI, ADVOCATES & LEGAL CONSULTANTS, MEMBER OF LEX MUNDI

Omar Sawadha
HAMMOURI & PARTNERS

Nour Staitieh

SAED KARAJAH & PARTNERS LLP Stephan Stephan

Azzam Zalloum Zalloum & Laswi Law Firm

Kareem Zureikat

PWC JORDAN

KAZAKHSTAN

ALMATY BAR ASSOCIATION

KEDEN CUSTOMS

MUNICIPAL STATE ENTERPRISE -ALMATY DEPARTMENT OF ARCHITECTURE AND URBAN PLANNING Emil Halilyevich Abdrashitov NOTARY ASSOCIATION OF THE ALMATY CITY

Sardar Inarovich Abdysadykov Notary Association of THE ALMATY CITY

Zhanar Abuova
OLYMPEX ADVISERS

Kuben Abzhanov

Gaukhar Alibekova Ministry of National Economy

Nurtay Almashov Supreme Court of the REPUBLIC OF KAZAKHSTAN

Andrey Artyushenko Artyushenko & Partners

Samat Aryshev

ALMATY ENERGO ZBYT

Yermek Aubakirov

MICHAEL WILSON & PARTNERS LTD.

Zarina Baikenzhina

WHITE & CASE
Yuriy Bakulin
AEQUITAS LAW FIRM

Samal Bapinova Ministry of Finance

Aliya Baysenova ASSISTANCE, LLC LAW FIRM

Ruslan Bayshev ALMATY CITY COURT

Jypar Beishenalieva MICHAEL WILSON & PARTNERS LTD.

Madiyar Bekturganov ORIS LAW FIRM

Arman Berdalin
SAYAT ZHOLSHY & PARTNERS

Berik Berkimbayev
Ministry of Justice

Aidyn Bikebayev SAYAT ZHOLSHY & PARTNERS

Arailym Bisembayeva MINISTRY OF NATIONAL ECONOMY

Dmitriy Chumakov Sayat Zholshy & Partners

Dariga Dairanbek GRATA LAW FIRM

Saltanat Dauletova KPMG KAZAKHSTAN

Aigerim Dyussembekova MINISTRY OF JUSTICE Inara Elemanova

COLIBRI LAW FIRM
Sungat Essimkhanov
NUCLEAR AND ENERGY SUPERVISION
AND CONTROL COMMITTEE OF

THE MINISTRY OF ENERGY
Abzhani Gali

Alexander Giros PARADIGM PROJECTS KAZAKHSTAN

Umigul Gubasheva Ministry of National Economy

Ardak Idayatova AEQUITAS LAW FIRM

Majra Iskakova *ALMATY ENERGO ZBYT* Yerlan Ismailov *THE NATIONAL BANK*

Kamil Jambakiyev Norton Rose Fulbright

OF KAZAKHSTAN

Galiya Joldybayeva Ministry of National Economy

Mariyash Kabikenova

Elena Kaeva PwC Kazakhstan Marina Kahiani GRATA Law Firm

Aelita Kakimova
MINISTRY OF NATIONAL ECONOMY

Assel Kalmagambetova
Synergy Partners Law Firm

Aybek Kambaliyev GRATA LAW FIRM Mira Kamzina

THE NATIONAL BANK OF KAZAKHSTAN

Maksud Karaketov LINKAGE & MIND LLP

Madina Kazhimova
MINISTRY OF NATIONAL ECONOMY

Saltanat Kemalova Signum Law Firm

Aigoul Kenjebayeva Dentons Kazakhstan LLP

Altynay Kenzhegaliyeva STATE REVENUE COMMITTEE
Yekaterina Khamidullina

AEQUITAS LAW FIRM
Olga Kim
COLIBRI LAW FIRM

Stanislav Kocherov GEODERM+

Marina Kolesnikova GRATA LAW FIRM Askar Konysbayev

GRATA Law FIRM
Alexander Korobeinikov

Baker & McKenzie Nurlan Kubenov

KPMG KAZAKHSTAN Gaukhar Kudaibergenova SIGNUM LAW FIRM

Tair Kulteleev AEQUITAS LAW FIRM Meruert Kulzhabaeva

TIGROHAUD LLP
Asset Kussaiyn
MICHAEL WILSON &

PARTNERS, LTD.
Elena Lee
MICHAEL WILSON &
PARTNERS LTD.

Kenneth Mack DECHERT Aituar Madin

ORIS LAW FIRM Madina Makanova

Yerzhan Manasov LINKAGE & MIND LLP Marzhan Mardenova

PwC Kazakhstan Yessen Massalin Olympex Advisers

Assel Meiramgaliyeva

Nurhan Mermankulov SUPREME COURT OF THE REPUBLIC OF KAZAKHSTAN

Victor Mokrousov Dechert Kazakhstan LLP

Elena Motovilova Ministry of Finance Assel Mukhambekova GRATA LAW FIRM

Daniyar Mussakhan Norton Rose Fulbright

Oxana Neplokhova Transatlantic Lone Star

Yevgeniya Nossova DECHERT

Kulzhiyan Nurbayeva Ministry of Justice

Kulbatyrov Nurlan ECONOMIC RESEARCH INSTITUTE KAZAKHSTAN

Perizat Nurlankyzy SIGNUM LAW FIRM

Kanat Olzhabayev MINISTRY OF NATIONAL ECONOMY

Ruslan Omarov FIRST CREDIT BUREAU

Sergazy Omash Supreme Court of the REPUBLIC OF KAZAKHSTAN

Nadezhda Oparina CHADBOURNE & PARKE LLP

Kazieva Orynkul State Revenue Committee

Andrey Yuriyevich Ponomarenko ALMATY BRANCH OF THE RSE RESEARCH AND PRODUCTION CENTER OF LAND CADASTRE

Adilbek Primbetov STATE REVENUE COMMITTEE

Darya Ryapissova GRATA LAW FIRM Berikbol Samenov MINISTRY OF JUSTICE

Gaukhar Sapina
MINISTRY OF NATIONAL ECONOMY

Talgat Sariev SIGNUM LAW FIRM

Yerlan Serikbayev MICHAEL WILSON & PARTNERS LTD.

Aida Shadirova DECHERT KAZAKHSTAN LLP

Abai Shaikenov DENTONS KAZAKHSTAN LLP

Zhanel Shakenova Colibri Law Firm

Elmira Shamayeva White & Case

Sofia Shaykhrazieva Colibri Law Firm

Yerzhan Shermakhanbetov THE NATIONAL BANK OF KAZAKHSTAN

Alzhan Stamkulov Synergy Partners Law Firm

Nurzhan Stamkulov Synergy Partners Law Firm

Ulan Stybayev Signum Law Firm

Otabek Suleimanov Colibri Law Firm

Yerzhan Suleimenov APK Olzha Holding LLP

Zhaslan Alimgazinovich Sultanbekov FIRMA PARITET LTD.

Zarina Syzdykova GRATA LAW FIRM Nurysh Tasbulatov Supreme Court of the REPUBLIC OF KAZAKHSTAN

Olzhas Taubayev JSC State Credit Bureau

Zhandos Taukenov OLYMPEX ADVISERS

Lyailya S. Tleulina *AEQUITAS LAW FIRM* Dana Tokmurzina

Yerzhan Toktarov
Sayat Zholshy & Partners

Botanova Totynur State Revenue Committee

Victoriya Trofimovich SIGNUM LAW FIRM

Aigul Turetayeva

GRATA LAW FIRM

Amir Tussupkhanov ORIS Law FIRM

Alexandr Tyo KPMG KAZAKHSTAN Aigerim Tyurebayeva

KPMG KAZAKHSTAN
Azim Usmanov
COUBRI LAW FIRM

Tim Ussen
ASSISTANCE, LLC LAW FIRM

Zhaniya Ussen Assistance, LLC Law Firm

Aliya Utegaliyeva PwC Kazakhstan

Nikita Sergeevich Vasilchuk ENERGOPROMSTROIPROEKT LLC

Sergei Vataev DECHERT KAZAKHSTAN LLP

Vitaliy Vodolazkin Sayat Zholshy & Partners

Michael Wilson MICHAEL WILSON & PARTNERS LTD.

Olga Olegovna Yershova Notary Association of THE ALMATY CITY

Yerzhan Yessimkhanov GRATA Law FIRM

Saken Zhailauov SAEN Engineering Group

Gulzat Zhanzukova Supreme Court of the Republic of Kazakhstan

Birzhan Zharasbayev DENTONS KAZAKHSTAN, LLP

Bolat Zhulamanov SUPREME COURT OF THE REPUBLIC OF KAZAKHSTAN

Daniyar Zhumabekuly

Liza Zhumakhmetova SIGNUM LAW FIRM

Sofiya Zhylkaidarova SIGNUM LAW FIRM

Anton Zinoviev
Booz ALLEN HAMILTON

Egor Zudilin STELA ELECTRIC LLC

KENYA

METROPOL CORPORATION LTD.

PYRAMID BUILDERS

Job Achoki Daly & Figgis Advocates Simon B. Luseno
Kenya Revenue Authority

Mohammed A. Bhatti BHATTI ELECTRICAL LIMITED

Philip Coulson
Coulson Harney Advocates

Oliver Fowler
KAPLAN & STRATTON

Bernice Gachagu COMPANIES REGISTRY Peter Gachuhi

KAPLAN & STRATTON
Victor Gatabi

AFRICA LEGAL NETWORK
Rov Gathecha

DALY & FIGGIS ADVOCATES

Agnes Nicole Gichuhi

Agnes Nicole Gichuhi
ANJARWALLA & KHANNA
ADVOCATES

Francis Gichuhi Kamau A4 ARCHITECT

Doris Githau
COMPANIES REGISTRY

Ben Githinji APT DESIGN SOLUTIONS

R.M. Hirani MANGAT I.B. PATEL & PARTNERS

Milly Jalega ISEME, KAMAU & MAEMA ADVOCATES

Isaac Kalua Honda Motorcycle Kenya Ltd

Kenneth Kamaitha KAPLAN & STRATTON

Martha Kamanu-Mutugi KENYA POWER

Reuben Njoroge Kamau Kabbau *Dreams Architects*

Apollo Karumba PwC KENYA

Ronald Khavagali B.M. Musau & Co. Advocates

Njoroge Kibatia KIBATIA & COMPANY ADVOCATES

Alan Kigen KAMOTHO MAIYO & MBATIA ADVOCATES

Nancy Kinyanjui Credit Reference Bureau Africa Ltd.

Calystus Kisaka

B.M. Musau & Co. Advocates

Owen Koimburi Mazars Kenya

Evelyn Kyania B.M. Musau & Co. Advocates

David Lekerai ISEME, KAMAU & MAEMA ADVOCATES

Eric Lukoye KENYA TRADE NETWORK AGENCY (KENTRADE)

AGENCY (KENTRADE)

Jacob Malelu

B.M. Musau & Co. Advocates

Nicholas Malonza Sisule Munyi Kilonzo & Associates

James Mburu Kamau Iseмe, Камаи & Маема Advocates

Ken Melly Iseme Kamau & Maema Advocates Peter Momanyi Mazars Kenya

Bernard Muange
ANJARWALLA & KHANNA
ADVOCATES

George Muchiri
DALY & FIGGIS ADVOCATES

Titus Mukora PwC Kenya

John Muoria Waruhiu K'owade & NG'ANG'A ADVOCATES

Murigu Murithi ARCS AFRICA

Benjamin Musau

B.M. Musau & Co. Advocates

Susan Mutinda

B.M. Musau & Co. Advocates

Joshua Mutua KENYA POWER Jane Mutulili LA FEMME ENGINEERING

Services Ltd.

Jacob W. Mwangi

THE ARCHITECTURAL
ASSOCIATION OF KENYA
Angela Namwakira

Axis Kenya James Ndegwa Kenya Power

Sammy Ndolo
Hamilton Harrison & Mathews
(Incorporating Oraro & Co.)

Christina Nduba-Banja
Coulson Harney Advocates

Mbage Nganga KENYA LAW REFORM

Mbage Ngʻangʻa Waruhiu Kʻowade & Ngʻangʻa Advocates

Victor Njenga KAPLAN & STRATTON Alex Nyagah

ARCHBUILD LIMITED

Conrad Nyukuri

CHUNGA ASSOCIATES

Desmond Odhiambo

DALY & FIGGIS ADVOCATES

John Ojwang Nairobi City County Government

James Okeyo Muthoga, Gaturu & Company Advocates

Esther Omulele Muriu Mungai & Co. Advocates

Richard Omwela
Hamilton Harrison & Mathews
(Incorporating Oraro & Co.)

Andrew Ondieki PwC Kenya

Belinda Ongonga Coulson Harney Advocates

Phillip Onyango KAPLAN & STRATTON Tony Osambo UNIVERISTY OF NAIROBI

Cephas Osoro Horwath Erastus & Co. Member, Crowe Horwarth International

Charles Osundwa KAPLAN & STRATTON Ishwarlal B. Patel Mangat I.B. Patel & Partners

Charlotte Patrick-Patel Anjarwalla & Khanna Advocates

Andrew Ragui *PwC Kenya*

Dominic Rebelo
Anjarwalla & Khanna
Anjocates

Sonal Sejpal

ANJARWALLA & KHANNA

ADVOCATES

Deepen Shah
WALKER KONTOS ADVOCATES

Elizabeth Tanui
Milimani Law Courts in Nairori

Joseph Taracha CENTRAL BANK OF KENYA

Angela Waki Coulson Harney Advocates

Eugene Waluvengo KENYA TRADE NETWORK AGENCY (KENTRADE)

Margaret Wangu Companies Registry

Angela Waweru

KAPLAN & STRATTON

John Wekesa

KENYA POWFR

Edmond Wesonga B.M. Musau & Co. Advocates

KIRIBATI

MINISTRY OF PUBLIC WORKS AND UTILITIES

Public Utilities Board

Kibae Akaaka MINISTRY OF FINANCE Arian Arintetaake Vai

HIGH COURT OF KIRIBATI
Kenneth Barden

ATTORNEY-AT-LAW
Susan Barrie
TOBARAOI TRAVEL

Rengaua Bauro MINISTRY OF FINANCE Raweita Beniata OLP KIRIBATI

Taake Cama
MINISTRY OF FINANCE
Sister Bernadette Eberi
HIGH COURT OF KIRIBATI

Tomitiana Eritama
MINISTRY OF LABOUR & HUMAN
RESOURCES DEVELOPMENT

Anthony Frazier Jarrod Harrington

ASIAN DEVELOPMENT BANK
Pesega laribwebwe
MINISTRY OF COMMERCE,

INDUSTRY AND COOPERATIVES

Motiti Moriati Koae

DEVELOPMENT BANK OF KIRIBATI

laokiri Koreaua Ministry of Finance

Aaron Levine Asian Development Bank

Tion Neemia SHIPPING AGENCY OF KIRIBATI

Tetiro Semilota HIGH COURT OF KIRIBATI Batitea Tekanito
Tauniu Teraoi Moy
TOBARAOI TRAVEL
Reei Tioti

MINISTRY OF ENVIRONMENT, LANDS & AGRICULTURE DEVELOPMENT (MELAD)

KOREA, REP.

KOREA CREDIT BUREAU

Kyoung Soo Chang Shin & Kim

Seung Hee Grace Chang SHINHAN CUSTOMS SERVICE INC.

Yoonyoung Chang HWANG MOK PARK PC

Hyeong-Tae Cho
SAMIL PRICEWATERHOUSECOOPERS

Junghoon Cho Korean Electrical Contractors Association

Sung-Min Cho
JOYANG LOGISTICS

Young-Dae Cho KIM & CHANG

Jinhyuk Choi Barun Law LLC

Kyung-Joon Choi Kim, Change & Lee

Paul Choi Barun Law LLC

Sung-Soo Choi KIM & CHANG

Jin Yeong Chung KIM & CHANG

Robert Flemer KIM & CHANG

Mark Goodrich
White & Case LLC

Jason Ha Barun Law LLC Sang Hoon Han

SHIN & KIM
Sang-goo Han
YOON & YANG LLC

Ji-Sang Hur Korea Customs Service

C.W. Hyun
KIM & CHANG

James I.S. Jeon
SOJONG PARTNERS

Changho Jo SAMIL PRICEWATERHOUSECOOPERS

Bo Moon Jung Kim & Chang

Haeng Chang Jung HANARO TNS

Hyukjun Jung Barun Law LLC

Jinku Kang Lee & Ko

Kyung-won Kang Samil PricewaterhouseCoopers

Young Seok Ki SHIN & KIM Byung-Tae Kim

SHIN & KIM

Hyo-Sang Kim

KIM & CHANG

Jennifer Min Sun Kim SOJONG PARTNERS Jeong Ho Kim KIM & CHANG

Samil PricewaterhouseCoopers

Kwang Soo Kim
Woosun Electric Company Ltd.

Rieu Kim BARUN LAW LLC Sang-jin Kim KEPCO

Seong Won (David) Kim HANARO TNS

Wonhyung Kim YOON & YANG LLC Yoon Young Kim

HWANG MOK PARK PC Youn Jong Kim SHINHAN CUSTOMS SERVICE INC.

Seong-Cheon Ko
SAMIL PRICEWATERHOUSECOOPERS

Joonghoon Kwak

Alex Joong-Hyun Lee SAMIL PRICEWATERHOUSECOOPERS

Ann Seung-Eun Lee KIM & CHANG

Hongyou Lee PANALPINA KOREA LTD. Jae-Hahn Lee

Kim, Change & Lee
Kyu Wha Lee

LEE & KO
Moonsub Lee
SOJONG PARTNERS
Seung Yoon Lee

KIM & CHANG
Young Shin Lee

HWANG MOK PARK PC
Yunseok Lim

SUPREME COURT OF KOREA David MacArthur BAE, KIM & LEE LLC

Young Min Kim Yoon & YANG LLC

Yon Kyun Oh KIM & CHANG Jihye Park LEF & KO

Sang Il Park HWANG MOK PARK PC Yong Seok Park

Sній & Кім Sang-ug Ryu

Supreme Court of Korea

Jeong Seo KIM & CHANG Minah Seo HWANG MOK PARK PC Sungjean Seo KIM & CHANG

Changho Seong SEOUL CENTRAL DISTRICT COURT

Mi-Jin Shin
KIM & CHANG
Philippe Shin
SHIN & KIM
Ahn Sooyoung
HWANG MOK PARK PC

Jiwon Suh Ministry of Strategy AND FINANCE Kiwon Suh CHEONJI ACCOUNTING CORPORATION

Jae Wook Oh BARUN LAW LLC

KIM & CHANG

Sou Hee Sophie Yang WHITE & CASE LLC
Catherine J. Yeo

Elizabeth Shinwon Yoon

Jae-Yoon Yoon Korea Customs Service

KOSOVO

KPMG ALBANIA SHPK

MINISTRY OF ECONOMIC DEVELOPMENT (MED)

Flamur Abdullahu Boga & Associates

Shaqir Behrami N.P.SH Tomi ELEKTRO

Genc Boga Boga & Associates Tirana

Alexander Borg Olivier INTERLEX ASSOCIATES LLC

Shyqiri Bytyqi
VALA Consulting
Amir Dërmala
BDO Kosova LLC
Naim Devetaku
VALA Consulting

Agon Dula
MINISTRY OF TRADE AND INDUSTRY

Sokol Elmazaj Boga & Associates Tirana

Mirjeta Emini Boga & Associates

Yllka Emini *Tax Administration of Kosovo*

Haxhi Gashi University of Prishtina, Law Faculty

Lorena Gega PRICEWATERHOUSECOOPERS AUDIT SH.P.K.

Besmir F. Grezda GREZDA TRADE N. T. SH

Valon Hasani Interlex Associates LLC

Rrahim Hoxha ISARS

Rifat Hyseni Tax Administration of Kosovo

Bejtush Isufi INTERLEX ASSOCIATES LLC

AUDIT CHECK Liresa Kadriu VALA Consulting Besarta Kllokoqi

Nijazi Jakupi

BOGA & ASSOCIATES Kreshnik Kurtishi Sabina Lalaj

Boga & Associates
Abedin Matoshi
Interlex Associates LLC

Leonik Mehmeti Deloitte

Gazmend Mejzini MINISTRY OF TRADE AND INDUSTRY Fitore Mekaj Boga & Associates

Christian Mikosch Wolf Theiss Rechtsanwälte GMBH & Co KG

Delvina Nallbani Boga & Associates

Driton Nikaj Besim Osmani INTERLEX ASSOCIATES LLC

Valdet Osmani ARCHITECT ASSOCIATION OF KOSOVO

Naxhije Pajaziti-Arifaj *KEDS*

Loreta Peci
PRICEWATERHOUSECOOPERS
AUDIT SH.P.K.

Naser Prapashtica CRIMSON CAPITAL

Vigan Rogova ETHEM ROGOVA LAW FIRM

Ariana Rozhaja VALA CONSULTING Shendrit Sadiku PRICEWATERHOUSECOOPERS

Kosovo

Sami Salihu
TAX ADMINISTRATION OF KOSOVO

Arbena Shehu Notary Chamber of the Republic of Kosovo

Teki Shehu The USAID Contract Law Enforcement (CLE) Program

Lukas Slameczka Wolf Theiss Rechtsanwälte GMBH & Co KG

Fatmir Stublla Arbresha Tuhina BAKER TILLY KOSOVO

Valon Uka *TLW* Agime Spahiu Vrainca

A&GJ – SHPED Gëzim Xharavina ARCHITECTURAL, DESIGN AND ENGINEERING

Arta Xhema
BAKER TILLY KOSOVO

Lulzim Zeka BAKER TILLY KOSOVO Petrit Zeka

BAKER TILLY Kosovo
Shpend Zeka

PRICEWATERHOUSECOOPERS
Kosovo

Ruzhdi Zenelaj DELOITTE Ruzhdi Zeqiri CRIMSON CAPITAL

Shaha Zylfiu CENTRAL BANK OF THE REPUBLIC OF KOSOVO

KUWAIT

AL HAMAD LEGAL GROUP

Labeed Abdal The Law Firm of Labeed Abdal

Nader Abdelaziz

ASAR – AL RUWAYEH &
PARTNERS

Abdulrazzaq Abdullah ABDULRAZZAQ ABDULLAH & PARTNERS LAW FIRM

Hossam Abdullah Lina A.K. Adlouni

Hossam Afify
PRICEWATERHOUSECOOPERS

AL-SHATTI & CO.
Basma Akbar
CAPITAL MARKET
AUTHORITY OF KUWAIT

Lamia Al Abbasi MINISTRY OF JUSTICE Ghada Al Ajami MINISTRY OF JUSTICE

Khaldah Al Ali MINISTRY OF FINANCE Hanan Al Gharabally CAPITAL MARKET

AUTHORITY OF KUWAIT

Jasim Mohammad Al Habib Kuwait Municipality

Amina Al India
MINISTRY OF JUSTICE
Faisal Al Jihayem
KUWAIT MUNICIPALITY

Hamad M. Al Mashaan AL-AHLIA CONTRACTING GROUP

Waleed Al Nasser
Customs - General
Administration

Hanaa Al Razzouqi CREDIT INFORMATION NETWORK

Shuruq Al Zayed
MINISTRY OF JUSTICE
Fahad Al Zumai
KUWAIT UNIVERSITY

Aiman Alaraj
KEO INTERNATIONAL CONSULTANTS

Waleed Al-Awadhi CENTRAL BANK OF KUWAIT

Abdullah Al-Ayoub ABDULLAH KH. AL-AYOUB & ASSOCIATES, MEMBER OF LEX MUNDI

Waleed Al-Ayoub ABDULLAH KH. AL-AYOUB & ASSOCIATES, MEMBER OF LEX MUNDI

Anwar Al-Bisher

ALBISHER LEGAL GROUP

Omar Hamad Yousuf Al-Essa
THE LAW OFFICE OF

AL-ESSA & PARTNERS

Nada F.A. Al-Fahad

GEC DAR GULF ENGINEERS

CONSULTANTS

Nora Al-Haoun Capital Market Authority of Kuwait

Fahid Almari

KUWAIT MUNICIPALITY
Rasha Al-Naibar
CAPITAL MARKET
AUTHORITY OF KUWAIT

Aisha Al-Nusf Capital Market Authority of Kuwait

Waleed Alowaiyesh Capital Market Authority of Kuwait

Yousef Alroumi Capital Market Authority of Kuwait Akusa Batwala ASAR – AL RUWAYEH & PARTNERS

Waleed BenHassan
CREDIT INFORMATION NETWORK

Kevin J. Burke THE LAW OFFICE OF BADER SAUD AL-BADER & PARTNERS

Maysaa Mousa Bushihri
Kuwait Municipality

Twinkle Anie Chacko ABDULRAZZAQ ABDULLAH & PARTNERS LAW FIRM

Alok Chugh ERNST & YOUNG

Luis Nene Cunha ASAR – AL RUWAYEH & PARTNERS

Bader Ali Dashti Customs - General Administration

Fouad Douglas
PRICEWATERHOUSECOOPERS
AL-SHATTI & Co.

Sulaiman Al Fahad Customs - General Administration

Michel Ghanem
Meysan Partners

Sam Habbas ASAR – AL RUWAYEH & PARTNERS

Yousef Hamadh Ministry of Finance

Hussein Hassan ABDULLAH KH. AL-AYOUB & ASSOCIATES, MEMBER OF LEX MUNDI

Jad Jabre ASAR – AL RUWAYEH & PARTNERS

Dany Labaky THE LAW OFFICE OF AL-ESSA & PARTNERS

Ahmed Labib ASAR – AL RUWAYEH & PARTNERS

Areej Marwan Al Dulimi MINISTRY OF JUSTICE

Anju Menon
ABDULLAH KH. AL-AYOUB &
ASSOCIATES, MEMBER
OF LEX MUNDI

Abdulrahman Mohamad Capital Market Authority of Kuwait

Ayman Nada *AL Markaz Law Firm*

Mohammed Ramadan AL MARKAZ LAW FIRM

Ganesh Ramanath
PRICEWATERHOUSECOOPERS
AL-SHATTI & Co.

Abdul Qayyum Saeed GH Law Firm

Mohamed Saeed ASAR – AL RUWAYEH & PARTNERS

Nadyn Saleh *At Markaz Law Firm*

Ibrahim Sattout ASAR – AL RUWAYEH & PARTNERS

Sherif Shawki PRICEWATERHOUSECOOPERS AL-SHATTI & Co. Prateek Shete

ABDULLAH KH. AL-AYOUB &

ASSOCIATES, MEMBER

OF LEX MUNDI

David Walker

ASAR – AL RUWAYEH &
PARTNERS

KYRGYZ REPUBLIC

GLOBALINK LOGISTICS GROUP

Almaz Abdiev
Department of Cadastre
AND REGISTRATION OF RIGHTS
ON IMMOVABLE PROPERTY

Yulia Abdumanapova Baker Tilly Bishkek LLC

Alexander Ahn
KALIKOVA & ASSOCIATES LAW FIRM

Myrzagul Aidaralieva Koan Lorenz

Gulnara Akhmatova LAWYER

Atabek Akhmedov GRATA Law FIRM, TAJIKISTAN

Niyazbek Aldashev Koan Lorenz

Sanzhar Aldashev GRATA Law FIRM, TAJIKISTAN

Elena Babitskaya VERITAS LAW AGENCY

Omurgul Balpanova Arte Law Firm

Bayansulu Bassepova PwC Kazakhstan Kerim Begaliev

COLIBRI LAW FIRM
Elena Bit-Avragim
VERITAS LAW AGENCY

Daria Bulatova Koan Lorenz

Elmira Chikieva SEVERELEKTRO

Samara Dumanaeva Koan Lorenz

Bakytbek Dzhusupbekov Department of Cadastre and Registration of Rights on Immovable Property

Akjoltoi Elebesova CREDIT INFORMATION BUREAU ISHENIM

Askar Eshimbekov Severelektro

Albina Fakerdinova *Dειοιπε*

Kymbat Ibakova Koan Lorenz

Indira Ibraimova MEGA STROY LLC

Aidaraliev Erkin Isagalievich ALTERNATIVA GARANT LAW FIRM

Elena Kaeva PwC Kazakhstan

Gulnara Kalikova Kalikova & Associates Law Firm

Amanbek Kebekov Department of Cadastre AND REGISTRATION OF RIGHTS ON IMMOVABLE PROPERTY

Sultan Khalilov Kalikova & Associates Law Firm

Evgeny Kim Koan Lorenz Kuttubai Marzabaev Orion Construction Company

Asel Momoshova Kalikova & Associates Law Firm

Umtul Muratkyzy Koan Lorenz

Mariya Nazarova PwC Kazakhstan

Aidar Oruzbaev Koan Lorenz

Myktybek Osmonaliev Analytical Center Bizexpert

Karlygash Ospankulova IGROUP, PUBLIC ASSOCIATION

Nargiz Sabyrova
VERITAS LAW AGENCY

Aisanat Safarbek kyzy GRATA LAW FIRM

Kanat Seidaliev GRATA Law FIRM

Temirbek Shabdanaliev FREIGHT OPERATORS ASSOCIATION OF KYRGYZSTAN

Saodat Shakirova Arte Law Firm

Anna Shirshova Customs Cargo Service Ltd.

Maksim Smirnov KALIKOVA & ASSOCIATES LAW FIRM

Anvar Suleimanov PwC Kazakhstan

Zhyldyz Tagaeva Kalikova & Associates Law Firm

Meerim Talantbek kyzy Kalikova & Associates Law Firm

Guljan Tashimova Orion Construction Company

Jibek Tenizbaeva *Koan Lorenz*

Gulnara Uskenbaeva AUDIT PLUS

Gulnara Uskenbaeva Supplier Association -Committee Member of CCI

Mansur Usmanov MEGA STROY LLC

Lydia Vasilyeva Veritas Law Agency

LAO PDR

Vinay Ahuja *DFDL*

Chonchanok Akarakitkasem LS HORIZON LIMITED (LAO)

Anthony Assassa VDB Loi

Kate Baillie ARION LEGAL (LAO) SOLE COMPANY LIMITED

Thatsnachone Bounthanh XANGLAO ENGINEERING CONSULTANTS

Ciela Marie Cantuba PRICEWATERHOUSECOOPERS (LAO) LTD.

Xaynari Chanthala LS Horizon Limited (LAO)

Lasonexay Chanthavong DFDL

Rawat Chomsri LAO PREMIER INTERNATIONAL LAW OFFICE Agnès Couriol DFDL

Bounyong Dalasone LAO PREMIER INTERNATIONAL LAW OFFICE

Bounyasith Daopasith
LAO PREMIER INTERNATIONAL
LAW OFFICE

Aristotle David ZICOLAW (LAOS) SOLE CO., LTD.

Simeuang Douangbouddy XANGLAO ENGINEERING CONSULTANTS

Daodeuane Duangdara VDB Loi

Valyna Keochomsi LS Horizon Limited (LAO)

Kan Khuprasert Lao Premier International Law Office

Natchar Leedae Lao Premier International Law Office

Soulignasack Liemphrachanh ARION LEGAL (LAO) SOLE COMPANY LIMITED

Anna Linden
SCIARONI & ASSOCIATES

Phayboun Nampanya ZICOLAW (LAOS) SOLE CO., LTD.

Souvanno S. Phabmixay SV LEGAL ADVOCATE (LAO) CO. LTD.

Somphone Phasavath LAO FREIGHT FORWARDER CO. LTD.

Komonchanh Phet-asa ELECTRICITE DU LAOS

Vassana Phetlamphanh ELECTRICITE DU LAOS

Khamphaeng Phochanthilath ZICOLAW (LAOS) SOLE CO., LTD.

Ketsana Phommachanh MINISTRY OF JUSTICE Phompasit Sadettan

Aparat Sanpibul
ZICOLAW (LAOS) SOLE CO., LTD.

Prachith Sayavong SOCIETE MIXTE DE TRANSPORT (SMT)

VDB Loi

Sivath Sengdouangchanh ALLEN & GLEDHILL Co. LTD.

Phonexay Southiphong DESIGN GROUP Manilin Souvannakham

LAO PREMIER INTERNATIONAL LAW OFFICE Latsamy Sysamouth

MINISTRY OF JUSTICE
Somsack Taybounlack
THE PEOPLE'S CENTRAL
HIGH COURT

Danyel Thomson DFDL

Arpon Tunjumras Lao Premier International Law Office

LATVIA

AB Ways Baltic Legal

COLLIERS INTERNATIONAL

Martins Aljens
ALIANCE OF INDEPENDENT
LEGAL ADVISERS

llona Bauda Loze & Partners

Marija Berdova COBALT ATTORNEYS Raivis Busmanis

STATE LABOUR INSPECTORATE

Andis Čonka *Latvijas Banka*

Ainis Dabols
LATVIAN ASSOCIATION
OF TAX ADVISERS

Andris Dimants
COBALT ATTORNEYS

Valters Diure KLAVINS ELLEX, MEMBER OF LEX MUNDI

Edvīns Draba SORAINEN

Jānis Dreimanis Court Administration

Zlata Elksniņa-Zaščirinska PWC LATVIA

Kristīne Gailīte COBALT ATTORNEYS

Janis Gavars KLAVINS ELLEX, MEMBER OF LEX MUNDI

Andris Ignatenko

Viesturs Kadiķis PUBLIC UTILITIES COMMISSION

Valters Kalme
Public Utilities Commission

Snezhina Kazakova DHL EXPRESS LATVIA Anna Kontere

LOZE & PARTNERS

Irina Kostina
KLAVINS ELLEX, MEMBER

OF LEX MUNDI

Dainis Leons

SADALES TIKLS AS

Indriķis Liepa COBALT ΑποκΝΕΥS

Dainis Locs
Court Administration
Janis Loze

LOZE & PARTNERS
Kristaps Loze
LOZE & PARTNERS
Rolands Lüsveris

SADALES TIKLS AS

Zane Markvarte Markvarte Lexchange Law Office

Ivo Maskalans
COBALT ATTORNEYS

Linda Matisane

STATE LABOUR INSPECTORATE
Alexey Melsitov
MTA MARITIME

TRANSPORT & AGENCIES
Baiba Orbidane
KLAVINS ELLEX, MEMBER
OF LEX MUNDI

Guna Paidere
REGISTER OF ENTERPRISES
Kristine Parsonse

FCB SIA

Kristine Patmalniece ALIANCE OF INDEPENDENT LEGAL ADVISERS

Galina Pilutina ECB SIA

Anastasija Pimenova Zooм Rooм

Baiba Plaude
Law Offices Blueger & Plaude

Ilze Rauza PwC Latvia

Lelde Rozentale STATE LAND SERVICE OF THE REPUBLIC OF LATVIA

Elīna Rožulapa Latvian Association of Architects (LAA)

Sandra Stipniece CHAMBER OF SWORN NOTARIES OF LATVIA

Darja Tagajeva PwC Latvia

Ruta Teresko AZ SERVICE LTD.

Jānis Timermanis AS Kredītinformācijas Birojs

Edgars Timpa
STATE LABOUR INSPECTORATE

Ingus Užulis
PUBLIC UTILITIES COMMISSION

Maris Vainovskis

Elina Vilde Eversheds Bitāns

Krista Zariņa KLAVINS ELLEX, MEMBER OF LEX MUNDI

Agate Ziverte

Daiga Zivtina KLAVINS ELLEX, MEMBER OF LEX MUNDI

LEBANON

Nadim Abboud
LAW OFFICE OF A.
ABBOUD & ASSOCIATES

Nada Abdelsater-Abusamra *AbdelSater AbuSamra & Associates - ASAS LAW*

Marie Abi-Antoun

ABDELSATER ABUSAMRA &

ASSOCIATES - ASAS LAW

Riham Al Ali SMAYRA LAW OFFICE

Zeina Azzi

OBEID & MEDAWAR LAW FIRM

Corinne Baaklini
MENA CITY LAWYERS

Jean Baroudi
BAROUDI & ASSOCIATES

Boutros Bou Lattouf EBL BUREAU IN BEIRUT

Constantin Calliondji MENA CITY LAWYERS

Nayla Chemaly MENA CITY LAWYERS

Najib Choucair CENTRAL BANK OF LEBANON

Alice Choueiri
MENA CITY LAWYERS

Lina El Cheikh

MENA CITY LAWYERS

Mario El Cheikh AGC SAL

Hanadi El Hajj MENA CITY LAWYERS

Amanda El Madani MENA CITY LAWYERS Richard El Mouallem

Richard El Moualler
PwC LEBANON

Nada Elsayed PwC LEBANON

Jenny Fares Hyam G. Mallat Law Firm

Hadi Fathallah ESCO FATHALLAH & Co.

Izzat Fathallah ESCO Fатнацан & Co.

Wafic Fathallah ESCO FATHALLAH & Co.

Ribal Fattal

LAW OFFICE OF A.

ABBOUD & ASSOCIATES

Lea Ferzli
BAROUDI & ASSOCIATES

Samir Francis
FREIGHT LEADER SARL

Serena Ghanimeh ABDELSATER ABUSAMRA & ASSOCIATES - ASAS LAW

Ghassan Haddad Badri and Salim El Meouchi Law Firm, member of Interleges

Abdallah Hayek HAYEK GROUP

Nicolas Hayek Hayek Group

Walid Honein Badri and Salim El Meouchi Law Firm, member of Interleges

Maher Jaber MENA CITY LAWYERS

Fady Jamaleddine MENA CITY LAWYERS

Mohammad Joumaa PwC LEBANON

Georges Jureidini
COSERV SARL - PANALPINA AGENTS

Elie Kachouh
ELC Transport Services SAL

Georges Kadige KADIGE & KADIGE LAW FIRM

Michel Kadige

KADIGE & KADIGE LAW FIRM

KADIGE & KADIGE LAW FIRM

Hussein Kazan MENA CITY LAWYERS

Tatiana Kehdy BAROUDI & ASSOCIATES

Najib Khattar
KHATTAR ASSOCIATES

Abdo Maatouk

SMAYRA LAW OFFICE

Fady Mahfouz HBD-T Law Firm

Georges Mallat HYAM G. MALLAT LAW FIRM

Nabil Mallat Hyam G. Mallat Law Firm

Rachad Medawar OBEID & MEDAWAR LAW FIRM

Mario Mohanna PATRIMOINE CONSEIL SARL

Romanos Mouawad MENA CITY LAWYERS Mirvat Moustapha
MENA CITY LAWYERS

Andre Nader Nader Law Office

Rana Nader Nader Law Office

Toufic Nehme Law Offices of Toufic Nehme

Nehman Rhayem ELECTRICITÉ DU LIBAN

Mireille Richa Tyan & ZGHEIB LAW FIRM

Jihan Rizk Khattar Khattar Associates

Jihad Rizkallah Badri and Salim El Meouchi Law Firm, member of Interleges

Mustafa Saadeh Tyan & ZGHEIB LAW FIRM

Nisrine Mary Salhab Hyam G. Mallat Law Firm

Rached Sarkis Consultant

Antoine Sfeir BADRI AND SALIM EL MEOUCHI LAW FIRM, MEMBER OF INTERLEGES

Mona Sfeir Hyam G. Mallat Law Firm

Rami Smayra

Ida Elise Tommerup
MENA CITY LAWYERS

Nady Tyan Tyan & Zgheib Law Firm

Alaa Zeineddine

LESOTHO

BIDVEST PANALPINA LOGISTICS

Khatleli Tomane Moteane (KTM) Architects

Maseru Municipal Council
Mahashe Chaka

Mahashe Chaka

LAND ADMINISTRATION AUTHORITY

Fmile du Toit

ERNST & YOUNG
Jacobus J. Eksteen

Jacobus J. Eksteen
Compuscan Lesotho

Corne Fourie Compuscan South Africa

Motselisi Khiba HARLEY & MORRIS

Mannete Khotle
Compuscan Lesotho

Albertus Kleingeld WEBBER NEWDIGATE

Makali Lepholisa

LESOTHO REVENUE AUTHORITY

Qhalehang Letsika

Mei & Mei Attorneys Inc.
Thakane Makume

LESOTHO ELECTRICITY
COMPANY (PTY) LTD.

Tlhobohano Matela NATIONAL ENVIRONMENT SECRETARIAT

Veronica Matiea

Denis Molyneaux WEBBER NEWDIGATE Ntlatlapa Mosae

SELLO-MAFATLE ATTORNEYS
Molupe Mothepu
LESOTHO REVENUE AUTHORITY

Mothae Nonyana LESOTHO ELECTRICITY COMPANY (PTY) LTD.

Bafokeng Noosi CENTRAL BANK OF LESOTHO

Duduzile Seamatha
SHEERAN & ASSOCIATES

Tiisetso Sello-Mafatle
SELLO-MAFATLE ATTORNEYS

Lindiwe Sephomolo Association of Lesotho Employers and Business

Starford Sharite

Mooresi Tau Thabane

James J. Tesele
Compuscan Lesotho

Marorisang Thekiso SHEERAN & ASSOCIATES

Phoka Thene LETŠENG DIAMONDS

George Thokoa MASERU ELECTRO SERVICES PTY LTD.

Mark Frederick Webber

LIDEDIA

Joseph Anim International Bank of Liberia

Francis Baiden
INTERNATIONAL BANK OF LIBERIA

Yafar Baikeph
HERITAGE PARTNER &
ASSOCIATES, INC.

F. Augustus Caesar Jr. CAESAR ARCHITECTS, INC.

Jenkins Charles

Henry Reed Cooper
COOPER & TOGBAH LAW OFFICE

John Davis

LIBERIA BANK FOR DEVELOPMENT
AND INVESTMENT

Jamal Dehtho

Valery Djamby
BOLLORÉ AFRICA LOGISTICS

Fonsia Donzo

CENTRAL BANK OF LIBERIA
Christine Sonpon Freeman
COOPER & TOGBAH LAW OFFICE

Robert Freeman

Peter Graham

LIBERIA ELECTRICITY CORPORATION

Cyril Jones Jones & Jones

Theophilus Dekonty Joseph BAKER TILLY LIBERIA

Abu Kamara LIBERIA BUSINESS REGISTRY

Sophie Kayemba Mutebi

Bob Weetol Livingstone Barnabas Norris CENTER FOR NATIONAL DOCUMENTS & RECORDS

(NATIONAL ARCHIVES)

Philomena Bloh Sayeh
CENTER FOR NATIONAL
DOCUMENTS & RECORDS
(NATIONAL ARCHIVES)

Robert Smallwood PwC

Justin Tengbeh National Custom Brokers Association of Liberia

Emmanuel Total
HERITAGE PARTNER &
ASSOCIATES, INC.

J. Awia Vankan Heritage Partner & Associates, Inc.

Taweh J Veikai

Madlyne Wah Center for National Documents & Records (National Archives)

T. Negbalee Warner HERITAGE PARTNER & ASSOCIATES, INC.

Mustapha Wesseh
Center for National
Documents & Records
(National Archives)

ΙΙΚΥΔ

ZAHAF & PARTNERS LAW FIRM

Ahmed Abdulaziz Mukhtar, Kelbash & Elgharabli

Wael Al-Shagagi ALTERAZ ENGINEERING CONSULTANTS

Abdudayem Elgharabli MUKHTAR, KELBASH & ELGHARABLI

Abdul Salam El-Marghani PwC

Husam Elnaili

PwC
Mahmoud ELSheikh
UNIVERSITY OF TRIPOLI

Ahmed Ghattour

Ahmed Ghattour & Co.

Bahloul Kelbash

MUKHTAR, KELBASH & ELGHARABLI Belkasem Magid Obadi GENERAL ELECTRICITY COMPANY

OF LIBYA (GECOL)

Ibrahim Maher

DLA MATOUK BASSIOUNY

(PART OF DLA PIPER GROUP)
Mahmud Mukhtar

Mukhtar, Kelbash & Elgharabli Ali Naser Libyan Credit

Information Center
Abuejila Saif Annaser
Saif Annaser Law Office

Muftah Saif Annaser Saif Annaser Law Office Abdulkarim Tayeb

LIBYAN CREDIT
INFORMATION CENTER
Mazen Tumi
TUMI LAW FIRM

Raif Wafa

Loreta Andziulyte ECOVIS PROVENTUSLAW LAW FIRM

Asta Avizaite Ministry of Justice

Greta Bagdonavičūtėl PRIMUS ATTORNEYS-AT-LAW Liutauras Baikštys PRIMUS ATTORNEYS-AT-LAW

Pavel Balbatunov Petras Baltusevičius DSV TRANSPORT UAB

Donatas Baranauskas VIINIALIS MIESTO 14 - ASIS NOTARLI BILIRAS

Šarūnas Basijokas GLIMSTEDT

Vilius Bernatonis TARK GRUNTE SUTKIENE

Andrius Bogdanovičius JSC CREDITINFO LIFTUIVA

Kornelija Bogniukaitė GLIMSTEDT

Alina Burlakova LAW FIRM VALIUNAS ELLEX, MEMBER OF LEX MUNDI

Monika Casado AMERINDE CONSOLIDATED, INC.

Robertas Čiočys LAW FIRM VALIUNAS ELLEX, MEMBER OF LEX MUNDI

Justas Ciomanas LITHUANIAN CHAMBER OF NOTARIES

Giedre Dailidenaite PRIMUS ATTORNEYS-AT-LAW

Ignas Dargužas LAW FIRM SORAINEN & PARTNERS

Aurelija Daubaraitė LAW FIRM SORAINEN & PARTNERS

Gintaras Daugela BANK OF LITHUANIA

Darius Dieckus RANK OF LITHLIANIA

Giedre Domkute AAA BAITIC SERVICE COMPANY - LAW FIRM

Reda Gabrilavičiūtė MINISTRY OF JUSTICE

Karolina Gasparke BNT ATTORNEYS-AT-LAW

Yvonne Goldammer BNT ATTORNEYS-AT-LAW

Joana Gramakovaitė PwC LITHUANIA

Dovile Greblikiene VALIUNAS ELLEX

Tania Griškienė MINISTRY OF ECONOMY

Arturas Gutauskas PRIMUS ATTORNEYS-AT-LAW

Frank Heemann BNT ATTORNEYS-AT-LAW

Robert Juodka PRIMUS ATTORNEYS-AT-LAW

leva Kairytė PWC LITHUANIA

Inga Karulaityte-Kvainauskiene ECOVIS PROVENTUSLAW LAW FIRM

Romualdas Kasperavičius STATE ENTERPRISE CENTRE

Aušra Keniausytė MINISTRY OF ECONOMY

leva Krivickaitė LAW FIRM SORAINEN & PARTNERS

Egidijus Kundelis PwC LITHUANIA

Žilvinas Kvietkus RAIDLA LEJINS & NORCOUS

Linas Liktorius KPMG LITHUANIA

Odeta Maksvytytė PRIMITS ATTORNEYS-AT-LAW

Linas Margevicius LEGAL BUREAU OF LINAS MARGEVICIUS

Vilius Martišius LAW FIRM OF REDA ZABOLIENE

Laura Matuizaite Law FIRM SORAINEN & **PARTNERS**

Iolita Meškelytė MINISTRY OF JUSTICE

Bronislovas Mikūta STATE ENTERPRISE CENTRE OF REGISTERS

Donata Montvydaitė LAW FIRM VALIUNAS ELLEX, MEMBER OF LEX MUNDI

Nerijus Nedzinskas PWĆ LITHUANIA Greta Obadauskaite

AAA BALTIC SERVICE COMPANY - LAW FIRM

Michail Parchimovič MOTIEKA & AUDZEVIČIUS

Algirdas Pekšys LAW FIRM SORAINEN & **PARTNERS**

Nicolai Portelli BALTIC FREIGHT SERVICES

Justina Rakauskaitė GLIMSTEDT

Lina Ramanauskaite

Liudas Ramanauskas LAW FIRM SORAINEN & **PARTNERS**

Vytautas Sabalys LÁW FIRM SORÁINEN & PARTNERS

Simona Šarkauskaitė LAW FIRM ZABIELA, ZABIELAITE & PARTNERS

Arvydas Sedekerskis LITHUANIAN ELECTRIC ENERGY ASSOCIATION

Aušra Sičiūnienė VIINIUS CITY MUNICIPALITY

Justina Šilinskaitė **EVERSHEDS SALADZIUS**

Mingailė Šilkūnaitė GUMSTEDT

Rimantas Simaitis CORAIT

Donatas Šliora TARK GRUNTE SUTKIENE

Agneska Stanulevic PWC LITHUANIA

Marius Stračkaitis LITHUANIAN CHAMBER OF NOTARIES

Alina Streckytė

Arnoldas Tomasevicius MINISTRY OF JUSTICE

VALIUNAS ELLEX

Daiva Ušinskaitė-Filonovienė TARK GRUNTE SUTKIENE

Irma Vagulytė MINISTRY OF ECONOMY

Vilija Vaitkutė Pavan VALIUNAS ELLEX

Adrijus Vegys BANK OF LITHUANIA

Agnietė Venckiene LAW FIRM SORAINEN & **PARTNERS**

Tomas Venckus PRIMUS ATTORNEYS-AT-LAW

Darius Zabiela LAW FIRM ZABIELA, **ZARIFI AITE & PARTNERS**

Ernesta Žiogienė PRIMUS ATTORNEYS-AT-LAW

Povilas Žukauskas LAW FIRM VALIUNAS ELLEX, MEMBER OF LEX MUNDI

Audrius Žvybas GUMSTEDT

LUXEMBOURG

IPRA-CINDER

PWC LUXEMBOURG

Tom Baumert CHAMBER OF COMMERCE OF THE GRAND-DUCHY OF LUXEMBOURG

Louis Berns ARENDT & MEDERNACH SA

Sébastien Binard ARENDT & MEDERNACH SA

Fleonora Broman LOYENS & LOEFF LUXEMBOURG S. À R.L.

Raymond Dhur ADMINISTRATION DE L'ENREGISTREMENT ET DES DOMAINES

Gérard Eischen CHAMBER OF COMMERCE OF THE GRAND-DUCHY OF LUXEMBOURG

Thomas Feider ADMINISTRATION DE I 'ENREGISTREMENT ET DES DOMAINES

Peggy Goossens PIERRE THIELEN AVOCATS

Andreas Heinzmann GSK STOCKMANN + KOLLEGEN

Vincent Hieff CHAMBER OF COMMERCE OF THE GRAND-DUCHY OF LUXEMBOURG

Véronique Hoffeld LOYENS & LOEFF LUXEMBOURG S. À R.L.

François Kremer ARENDT & MEDERNACH SA

Paul Lanois Tom Loesch LAW FIRM LOESCH

Evelyne Lordong

ARENDT & MEDERNACH SA

Jeannot Medinger CREOS LUXEMBOURG SA

Philipp Metzchke ARENDT & MEDERNACH SA

Marc Mever CREOS LUXEMBOURG SA

Marco Peters CREOS LUXEMBOURG SA

Elisa Ragazzoni PAUL WURTH GEPROLUX SA

Judith Raijmakers LOYENS & LOEFF LUXEMBOURG S. À R.L.

Jean-Luc Schaus PIERRE THIELEN AVOCATS Roger Schintgen PAUL WURTH GEPROLUX SA

Phillipe Schmit ARENDT & MEDERNACH SA

Alex Schmitt BONN & SCHMITT

Valerio Scollo GSK STOCKMANN + KOLLEGEN

Marielle Stevenot MNKS LAW FIRM

Jill Thinnes INSTITUT LUXEMBOURGEOIS DE RÉGULATION

Candice Wiser BONN & SCHMITT

MACEDONIA, FYR

APOSTOLSKA & ALEKSANDROVSKI

DOM - DIZAJN

IKRP ROKAS & PARTNERS

Ljubinka Andonovska CENTRAL REGISTRY OF THE REPUBLIC OF MACEDONIA

Natasha Andreeva NATIONAL BANK OF THE REPUBLIC OF MACEDONIA

Zlatko Antevski LAWYERS ANTEVSKI

Dina Apostolovska EMIL MIFTARI LAW OFFICE

Maia Atanasova GEORGI DIMITROV ATTORNEYS

Dragan Blažev TIMELPROJECT ENGINEERING

Slavica Bogoeva MACEDONIÁN CREDIT BUREAU AD SKOPJE

Nebojsa Cvetanovski

Ljupco Cvetkovski DDK ATTORNEYS-AT-LAW Dragan Dameski

DDK ATTORNEYS-AT-LAW Irene Dimitrieviki CAKMAKOVA ADVOCATES

Zorica Dimitrovska LAW OFFICE NIKOLOVSKI

Elena Dimova CAKMAKOVA ADVOCATES

Ana Georgievska DIMA FORWARDERS

Dimche Georgievski DIMA FORWARDERS

Katarina Ginoska GEORGI DIMITROV ATTORNEYS

Marijana Gjoreska CENTRAL REGISTRY OF THE REPUBLIC OF MACEDONIA

Verica Hadzi Vasileva-Markovska AAG - ANALYSIS AND ADVISORY GROUP

Ana Hadzieva-Angelovska DDK ATTORNEYS-AT-LAW

Aleksandar Ickovski

Maia Jakimovska CAKMAKOVA ADVOCATES

Aneta Jovanoska Trajanovska LAWYERS ANTEVSKI

Ana Kapceva DONEVSKI LAW FIRM

Emiliia Kelesoska Sholiakovska DDK ATTORNEYS-AT-LAW

Risto Kitev MEPOS OPERATIVA LTD.

Dejan Knezović LAW OFFICE KNEZOVIC & **ASSOCIATES**

Stanko Korunoski CENTRAL REGISTRY OF THE REPUBLIC OF MACEDONIA

Ivana Lekic PWC MACEDONIA

Georgi Markov PWC MACEDONIA

Emil Miftari EMIL MIFTARI LAW OFFICE

Vlatko Mihailov EMIL MIFTARI LAW OFFICE

Petra Mihajlovska

Oliver Mirchevski EVN MACEDONIA

Irena Mitkovska LAWYERS ANTEVSKI

Biljana Mladenovska Dimitrova LAWYERS ANTEVSKI

Martin Monevski MONEVSKI LAW FIRM

Voidan Moneyski MONEVSKI LAW FIRM

Marijana Naumovska CENTRAL REGISTRY OF THE REPUBLIC OF MACEDONIA

Svetlana Neceva LAW OFFICE PEPELJUGOSKI

Ilija Nedelkoski CAKMAKOVA ADVOCATES

Elena Nikodinovska EMIL MIFTARI LAW OFFICE

Marina Nikoloska CAKMAKOVA ADVOCATES

Vesna Nikolovska LAW OFFICE NIKOLOVSKI Goran Nikolovski

LAW OFFICE NIKOLOVSKI Nino Noveski

LAW OFFICE NIKOLOVSKI Martin Odzaklieski MINISTRY OF TRANSPORT

AND COMMUNICATIONS Boiana Paneva LAW FIRM TRPENOSKI

Aleksandar Penovski LAW FIRM TRPENOSKI

Ana Pepeljugoska LAW OFFICE PEPELJUGOSKI

Valentin Pepeljugoski LAW OFFICE PEPELJUGOSKI Iva Petrovska

CAKMAKOVA ADVOCATES Andrea Popovski CENTRAL REGISTRY OF THE REPUBLIC OF MACEDONIA

Ljubica Ruben MENS LEGIS LAW FIRM Sasho Saltirovski

FVN MACEDONIA Radovan Sanclic LAW FIRM TRPENOSKI

Lidija Sarafimova-Danevska NATIONAL BANK OF THE REPUBLIC OF MACEDONIA

Tatiana Siskovska POLENAK LAW FIRM Sonja Stojcevska CAKMAKOVA ADVOCATES

Blagoj Stojevski EVN MACEDONIA

Ana Stojilovska Anarytica MK

Dragica Tasevska NATIONAL BANK OF THE REPUBLIC OF MACEDONIA

Borjanka Todorovska Donevski Law Firm

Dragan Trajkovski ELTEK

Stefan Trost

Natasha Trpenoska Trenchevska LAW FIRM TRPENOSKI

Slavce Trpeski AGENCY FOR REAL ESTATE CADASTRE

Vladimir Vasilevski BETASPED D.O.O.

Metodija Velkov Polenak Law Firm

Ivana Velkovska PwC Macedonia

Tome Velkovski AAG - ANALYSIS AND ADVISORY GROUP

Sladjana Zafirova TIVA-AS D.O.O.F.L. - VALANDOVO

Dragisa Zlatkovski

MADAGASCAR

Natacha Adrianjakamanarivo CABINET MAZARS FIVOARANA

Serge Andretseheno CABINET AS ARCHITECTE

Liva Harisoa Andriamahady MADAGASCAR LAW OFFICES

Tsirv Andriamisamanana

Aimée Andrianasolo Office de Regulation Électricité

Rivo Andrianirina-Ratsialonana OBSERVATOIRE DU FONCIER

Sarah Andrianjatovo PRICEWATERHOUSECOOPERS TAX & LEGAL MADAGASCAR -PWC MADAGASCAR

Jocelyn Marie Claude Andrianoasy Ordre Des Architectes

Nirilala Antsa Andriantsoa John W. FFOOKS & Co., MEMBER OF BOWMAN GILFILIAN AFRICA GROUP

Cedric Catheline
Bureau DE LIAISON SGS

Yves Duchateau BOLLORÉ AFRICA LOGISTICS MADAGASCAR

Raphaël Jakoba MADAGASCAR CONSEIL INTERNATIONAL

Rakotomalala Mamy Njatoson REGISTRE DU COMMERCE ET DES SOCIÉTÉS (RNCS)

Clara Michel Nala COMMUNE URBAINE D'ANTANANARIVO

Namindranasoa Ny Haja SMR & HR Associates SA Pascaline R. Rabearisoa
Delta Audit Deloitte

Rija Rabeharisoa CABINET MAZARS FIVOARANA

Ketakandriana Rabemananjara OFFICE DE REGULATION ÉLECTRICITÉ

Sahondra Rabenarivo
MADAGASCAR LAW OFFICES

Jeannot Julien Padoue Rafanomezana ETUDE DE ME JEANNOT RAFANOMEZANA

Andry Rajaona CABINET SIGMA CONSULTING

Tahina Rajaona Madagascar Law Offices

Pierrette Rajaonarisoa SDV Logistics

Manantsoa Rakoto John W. Ffooks & Co., MEMBER OF BOWMAN GILFILLAN AFRICA GROUP

Fetrahanta Sylviane Rakotomanana PRICEWATERHOUSECOOPERS TAX & LEGAL MADAGASCAR -PWC MADAGASCAR

Harivola Joan Rakotomanjaka

Corinne Holy Rakotoniaina PRICEWATERHOUSECOOPERS TAX & LEGAL MADAGASCAR -PWC MADAGASCAR

Ralidera Junior Rakotoniaina JOHN W. FFOOKS & Co., MEMBER OF BOWMAN GUEULAN AFRICA GROUP

Fidèle Armand Rakotonirina
CABINET MAZARS FIVOARANA

Heritiana Rakotosalama

Harotsilavo Rakotoson SMR & HR Associates SA

Lanto Tiana Ralison PRICEWATERHOUSECOOPERS TAX & LEGAL MADAGASCAR -PWC MADAGASCAR

Aviva Ramanitra

Lexel Juridique & Fiscal Roland Ramarijaona Delta Audit Deloitte

Laingo Ramarimbahoaka MADAGASCAR CONSEIL INTERNATIONAL

André Randranto RANDRANTO

Desire Marcel Randrianarisoa JIRO SY RANO MALAGASY (JIRAMA)

Sariaka Randrianarisoa John W. Ffooks & Co., MEMBER OF BOWMAN GILFILLAN AFRICA GROUP

William Randrianarivelo
PRICEWATERHOUSECOOPERS
TAX & LEGAL MADAGASCAR PWC MADAGASCAR

Fanja Ranisamananjaralala DHL DANZAS

Sylvia Rasoarilala BANQUE CENTRALE DE MADAGASCAR

Sahondra Rasoarisoa Delta Audit Deloitte

Rivaharilala Rasolojaona Office de Regulation Électricité Ramarolanto Ratiaray *Universite d'Antananarivo*

Henintsoa Ratiarison MADAGASCAR LAW OFFICES

Hasina Ratsimanarisoa KANANA CORPORATION

Mialy Ratsimba

PRICEWATERHOUSECOOPERS

TAX & LEGAL MADAGASCAR PWC MADAGASCAR

Princy Raveloharison
PRICEWATERHOUSECOOPERS
TAX & LEGAL MADAGASCAR PWC MADAGASCAR

Andriamisa Ravelomanana PRICEWATERHOUSECOOPERS TAX & LEGAL MADAGASCAR -PWC MADAGASCAR

Landy Raveloson COMMUNE URBAINE D'ANTANANARIVO

Jean Marcel Razafimahenina Delta Audit Deloitte

Chantal Razafinarivo
CABINET RAZAFINARIVO

Parson Harivel Razafindrainibe ETUDE RAZAFINDRAINIBE / RAVOAJANAHARY

Lisiniaina Razafindrakoto Bureau de Liaison SGS

Olivier Ribot
LEXEL JURIDIQUE & FISCAL

Ida Soamiliarimana Madagascar Conseil International

Hariniaina Soloarivelo COMMUNE URBAINE D'ANTANANARIVO

MALAWI

Marshal Chilenga TF & PARTNERS

Andrew Chimpololo University of Malawi (The Polytechnic)

Ricky Chingota SAVJANI & Co.

Alan Chinula
WILLIAM FAULKNER

Gautoni D. Kainja Kainja & Dzonzi

Chimwemwe Kalua GOLDEN & LAW

Griffin Kamanga
SPINE CARGO CO.

Dannie J. Kamwaza Kamwaza Design Partnership

Frank Edgar Kapanda Supreme Court of Appeal

Kalekeni Kaphale Kalekeni Kaphale

Andrews Katuya
Dowell & Jones,
Attorneys-at-Law

Mabvuto Khoza

Bou oré Logistics - Mai Awi

Bolloré Logistics - Malaw. James Masumbu

TEMBENU, MASUMBU & Co. Raphael Mhone RACANE ASSOCIATES

Noel Misanjo Savjani & Co.

Vyamala Aggriel Moyo

Modecai Msisha Nyirenda & Msisha Law Offices

Misheck Msiska

Arthur Alick Msowoya Wilson & Morgan

Charles Mvula DUMA ELECTRICS LTD. -CONTROL SYSTEMS AND ENERGY MANAGEMENT

Patricia Mwase CREDIT DATA CREDIT REFERENCE BUREAU LTD.

Grant Nyirongo ELEMECH DESIGNS

KALEKENI KAPHALE Krishna Savjani

Ted Roka

SAVJANI & Co.

Donns Shawa

RD Consultants
Samuel Tembenu
Tembenu, Masumbu & Co.

MALAYSIA

BANK NEGARA MALAYSIA

ERNST & YOUNG

Worldgate Express Services Sdn Bhd

Aniza Abd Manaf CREDIT BUREAU MALAYSIA SDN BHD

Abu Daud Abd Rahim
Azmı & Associates

Azura Abd Rahman

Nor Azimah Abdul Aziz

Ahmad Danial Abdul Rahim

Sonia Abraham

Azman, Davidson & Co.

Wilfred Abraham
ZUL RAFIQUE & PARTNERS,
ADVOCATE & SOLICITORS

Zarina Alias MALAYSIA DEPARTMENT OF INSOLVENCY

Nur Sajati Binti Asan Mohamed Azmı & Associates

Ahmad Hafiz Abdul Aziz MINISTRY OF INTERNATIONAL TRADE AND INDUSTRY

Muhamad Azizul Bin Zahidin Westports Malaysia Son Bhd

Anita Balakrishnan SHEARN DELAMORE & Co.

Shamsuddin Bardan Malaysian Employers FEDERATION

Mohd Nawawi bin Hj Said Abdullah TENAGA NASIONAL BERHAD

Ahmad Fuad bin Md Kasim TENAGA NASIONAL BERHAD

Hosni Hussen Bin MD Saat ROYAL MALAYSIAN CUSTOMS DEPARTMENT

Che Adnan Bin Mohamad NADI CONSULT ERA SDN BHD Tahir bin Mohd Deni TENAGA NASIONAL BERHAD Shamsol Zakri bin Zakaria Pengarah *MALAYSIA DEPARTMENT OF INSOLVENCY*

YM Tengku Rohana Binti Tengku Nawawi LAND & MINES OFFICE

KC Chan FREIGHT TRANSPORT NETWORK SDN. BHD.

Hong Yun Chang
Tay & Partners

Ar. Teoh Chee Wui
Archicentre Son Bho

Chow Keng Chin
INDRA GANDHI & CO.

Eric Chin
CTOS DATA SYSTEMS SDN BHD

Michelle Choo Dun & Bradstreet (D&B) Malaysia Sdn Bhd

Jack Chor Christopher Lee & Co.

Melinda Marie D'Angelus Azmı & Associates

Ruzaida Daud ENERGY COMMISSION J. Wilfred Durai

ZAIN & Co. Indra Gandhi

INDRA GANDHI & Co.

Mohammed Rhiza Ghazi

RHIZA & RICHARD

Dato Zainal Abidin Haji
Kamarudin

PEJABAT KETUA PENDAFTAR Ar. Ezumi Harzani Ismail ΑΡΚΙΤΕΚ ΜΔΔ

Khalid Hashim

Hasniza Ahmad Hassan Zaın & Co.

Andrew Heng FERRIER HODGSON LIMITED Abdul Hafiz Bin Hidzir

TENAGA NASIONAL BERHAD Wong Hin Loong

AZMAN, DAVIDSON & CO.
Ivan Yue Chan Ho
SHOOK LIN & BOK

Mohamad Ali Abdul Husain North Port (MALAYSIA) BHD.

Ahmad Hafiz bin Hussin Customs Westport Mazrina Mohd Ibramsah

Dato' Dr. Sallehudin Ishak LAND & MINES OFFICE

Rohani Ismail SESSIONS COURT KUALA LUMPUR

Rosnani Ismail Inland Revenue Department Lembaga Hasil Dalam Negeri (LHDN)

Kumarakuru Jai FERRIER HODGSON LIMITED

Hisamuddin Bin Jarudy Royal Malaysian Customs Department

Norhaiza Jemon Companies Commission

Dato' Dr. Ir. Andy K. H. Seo

Amos Kok JEFF LEONG, POON & WONG LOH Kok Leong
RUSSELL BEDFORD LC & COMPANY - MEMBER OF RUSSELL BEDEORD INTERNATIONAL

Dawn Lai RAM CREDIT INFORMATION SON RHO

Christopher Lee CHRISTOPHER LEE & CO.

Cing-Cing Lee AZMI & ASSOCIATES

Marc Lee RAHMAT LIM & PARTNERS

Jeff Leong JEFF LEONG, POON & WONG

Alex Lian JEFF LEONG, POON & WONG

Anne Liew RAM CREDIT INFORMATION SON BHD

Lim Lift FERRIER HODGSON LIMITED

Joo Ho Lim AZMAN, DAVIDSON & CO.

Koon Huan Lim SKRINE, MEMBER OF LEX MUNDI

Ahmad Lutfi Abdull Mutalip AZMI & ASSOCIATES

Ir. Bashir Ahamed Maideen NADI CONSULT ERA SON BHD

John Matthew CHRISTOPHER LEE & CO.

Khairon Niza Md Akhir COMPANIES COMMISSION

Arvind Menon RANHILL BERSEKUTU SDN BHD

Hanani Hayati Mohd Adhan AZMI & ASSOCIATES

Azmi Mohd Ali AZMI & ASSOCIATES

Nik Mohd Fadhil Bin Salleh FIRE AND RESCUE DEPARTMENT OF KUALA LUMPUR

Suzana Mohd Razali

Zuhaidi Mohd Shahari AZMI & ASSOCIATES

Rohaizad Mohd Yusof NORTH PORT (MALAYSIA) BHD.

Shameen Mohd. Haaziq Pillay Wong & Partners

Mohd Yusoff Mokhzani Aris MALAYSIA PRODUCTIVITY

CORPORATION Nanthakumar Murokana WESTPORT MALAYSIA

Marina Nathan COMPANIES COMMISSION

Henry Ng JEFF LEONG, POON & WONG

Oy Moon Ng CTOS DATA SYSTEMS SDN BHD

Swee Kee Ng SHEARN DELAMORE & CO.

Hock An Ong BDO

Allison Ong Lee Fong AZMAN, DAVIDSON & CO.

Tamilmaran A/L Palaniappan NORTH PORT (MALAYSIA) BHD.

Kim Yong Pang FERRIER HODGSON LIMITED

Tan Kar Peng KAMARUDDIN WEE & Co. Advocates & Solicitors

Aurobindo Ponniah PWC MAI AYSIA

Aminah Bt Abd Rahman MINISTRY OF URBAN WELLBEING, HOUSING AND LOCAL GOVERNMENT

Nirmala Ramadass COMPANIES COMMISSION

Nurul Lidya Razali INDAH WATER HOME

Siti Zurina Sabarudin AZMI & ASSOCIATES

Muzawipah Bt Md. Salim TENAGA NASIONAL BERHAD

Sugumar Saminathan MALAYSIA PRODUCTIVITY CORPORATION

Victor Saw Seng Kee PRICEWATERHOUSE COOPERS ADVISORY SERVICES SDN BHD

Sharifah Marina Saveid MALAYSIA DEPARTMENT OF INSOLVENCY

Zamzuri Selamat SYARIKAT BEKALAN AIR SELANGOR SDN. BHD (SYABAS)

Thong Ming Sen SHOOK LIN & BOK

Fiona Seguerah CHRISTOPHER LEE & Co.

Thirilogachandran Shanmugasundaram

Devi Sheela NORLIZA, SHEELA, PARAM & CO.

Jagdev Singh PWC MAI AYSIA

Noeline Chanan Singh MALAYSIA PRODUCTIVITY

Adeline Thor Sue Lyn RUSSELL BEDFORD LC & COMPANY - MEMBER OF RUSSELL BEDFORD INTERNATIONAL

Nor Fajariah Sulaiman CITY HALL OF KUALA LUMPUR

Muhendaran Suppiah MUHENDARAN SR.

Jamilah Haji Mohd Taib COMPANIES COMMISSION

Ee Ling Tan TAY & PARTNERS

Esther Tan ZUL RAFIQUE & PARTNERS, ADVOCATE & SOLICITORS

Emilia Tee BURSA MALAYSIA

Hemant Thakore RANHILL BERSEKUTU SDN BHD

Lim Liu Ting AZMAN, DAVIDSON & Co.

Sahrom Ujang KUALA LUMPUR CITY HALL

Siti Wahida binti Sheikh

Hussien CREDIT BUREAU MALAYSIA SDN BHD

Anne Wai Yee Wong JEFF LEONG, POON & WONG Sue Wan Wong & Partners

Tuan Wan Zaid SESSIONS COURT KUALA LUMPUR

Chee Lin Wong SKRINE, MEMBER OF LEX MUNDI

Justin Wong AZMI & ASSOCIATES

Wei Kwang Woo Wong & PARTNERS

Yeo Yao Huang Wong & PARTNERS

Elaine Yap
Wong & PARTNERS Moy Pui Yee RAHMAT LIM & PARTNERS

MALDIVES

AVANT-GARDE LAWYERS

MALDIVES MONETARY AUTHORITY

Asna Ahmed BANK OF MALDIVES PLC

Izuan Ahmed AMIN CONSTRUCTION PVT. LTD.

Junaina Ahmed SHAH, HUSSAIN & CO. BARRISTERS & ATTORNEYS

Mohamed Shahdy Anwar SUOOD ANWAR & ĆO. ATTORNEYS-AT-LAW

Jatindra Bhattray **PWC MALDIVES**

Asma Chan-Rahim SHAH, HUSSAIN & CO. BARRISTERS & ATTORNEYS

Aishath Haifa Sнан, Hussain & Co. BARRISTERS & ATTORNEYS

Mohamed Hameed ANTRAC MALDIVES PVT. LTD.

Dheena Hussain SHAH, HUSSAIN & Co. BARRISTERS & ATTORNEYS

Yudhishtran Kanagasabai PWC SRI LANKA

Prasanta Misra PWC MAI DIVES

Abdulla Muizzu PRAXIS LAW FIRM

Sulakshan Ramanan ERNST & YOUNG

Aishath Samah BANK OF MALDIVES PLC

Mohamed Shafaz Wajeeh PRAXIS LAW FIRM

Shuaib M. Shah SHAH, HUSSAIN & CO. **BARRISTERS & ATTORNEYS**

Mizna Shareef Shah, Hussain & Co. BARRISTERS & ATTORNEYS

Manal Shihab Suood Anwar & Co. -ATTORNEYS-AT-LAW

A Shimhaz A AHMED LEGAL CHAMPERS

Tyronne Soza JOHN KEELLS LOGISTICS

Mariyam Visam MINISTRY OF ECONOMIC DEVELOPMENT Sumudu Wijesundara

ERNST & YouNG

MALI

BCFAO

Assadeck Allasane DIRECTION GÉNÉRALE DES DOUANES

Nirilala Antsa Andriantsoa JOHN W. FFOOKS & Co., MEMBER OF BOWMAN GILFILLAN AFRICA GROUP

Faradji Baba TRIBUNAL DE GRANDE INSTANCE DE LA COMMUNE III DE BAMAKO

Oumar Bane JURIFIS CONSULT

Altiné Amadou Belko CREDITINEO VOLO

Nadia Biouelé HERA CONSEILS Mariam Bocoum

MATRANS

Amadou Camara SCP CAMARA TRAORÉ

Boubacar Coulibaly MATRANS

Elvis Danon PWC CÔTE D'IVOIRE

Sekou Dembele Etude Maître Sekou Dembele

Abou Diallo API MAII

Aboubacar S. Diarra HERA CONSEILS

Mamadou Diarra CABINET JURI-PARTNER

Almahamoud Ibrahima Dicko HERA CONSEILS

Mariama Doumbia

Abdoulaye Fofana MATRANS

Joseph Gbegnon CREDITINFO VOLO

Djibril Guindo JURIFIS CONSULT

Baba Haidara ETUDE GAOUSSOU HAIDARA

Mansour Haidara API MAII

JURIFIS CONSULT

Abdoul Karim Samba Timbo Konaté

AGENCE D'ARCHITECTURE CADET Mamadou Ismaïla Konate

Gaoussou A.G. Konaté AGENCE D'ARCHITECTURE CADET

Abdoul Karim Kone CABINET BERTH - KONE -AVOCATS ASSOCIÉS

Faty Balla Lo CREDITINFO VOLO

Celestin Maiga **SYTRAM** Adeline Messou Couassi-Blé

PWC CÔTE D'IVOIRE Bérenger Y. Meuke Jurifis Consult

Claudia Randrianavory JOHN W. FFOOKS & Co., MEMBER OF BOWMAN GILFILLAN AFRICA GROUP

Bourema Sagara JURIFIS CONSULT Adamou Sambaré Alassane T. Sangaré

Oumar Sanogo DIRECTION DE L'INSPECTION DU TRAVAII

Fatoumata Sidibe-Diarra FSD CONSEILS LAW FIRM

Serge Kouassy Siekouo CREDITINFO VOLO

Mamadou Moustapha Sow CABINET SOW & ASSOCIÉS

Souleymane Sylla CREDITINFO VOLO

Dominique Taty PWC CÔTE D'IVOIRE

Cheick Oumar Tounkara HERA CONSEILS

Abdoulave Toure CELLULE TECHNIQUE DES REFORMES ET DU CLIMAT DES AFFAIRES

Moctar Toure COMMISSION DE REGULATION

DE L'ELECTRICITE ET DE L'EAU Imirane A. Touré DIRECTION NATIONALE DE L'URBANISME ET DE L'HABITAT

Lasseni Touré ETUDE GAOUSSOU HAIDARA

Mahamadou Traore AVOCAT À LA COUR

Alassane Traoré ICON SARI

Fousséni Traoré PWC CÔTE D'IVOIRE

MALTA

CENTRAL BANK OF MALTA Christabelle Agius

CSB INTERNATIONAL Shawn Agius INI AND REVENUE DEPARTMENT

Yasmine Aquilina **GVZH ADVOCATES**

Matthew Attard GANADO ADVOCATES

Nicole Attard GV7H ADVOCATES Carla Barthet

GVZH ADVOCATES Leonard Bonello GANADO ADVOCATES

Dr. Kris Borg & Associates - Advocates

Mario Raymond Borg INLAND REVENUE DEPARTMENT Martina Borg Steven

GVZH ADVOCATES Josianne Brimmer FENECH & FENECH ADVOCATES

Joseph Buhagiar MALTA ENTERPRISE Brian Camilleri

Simon Camilleri

CREDITINFO

Joseph Caruana MALTA FINANCIAL SERVICES AUTHORITY (MFSA)

Kirsten Cassar CAMILLERI PREZIOSI

Sandro Chetcuti MALTA DEVELOPERS ASSOCIATION Claude Cuschieri
MINISTRY OF FINANCE

David Felice
ARCHITECTURE PROJECT

Neville Gatt

Joseph Ghio FENECH & FENECH ADVOCATES

Steve Gingell PwC MALTA Paul Gonzi

FENECH & FENECH ADVOCATES

Cain Grech
MALTA ENTERPRISE
Karl Grech Orr
GANADO ADVOCATES

Roberta Gulic Hammett

Kurt Hyzler GVZH Advocates

Henri Mizzi

CAMILLERI PREZIOSI

John Paris CREDITINFO

Claude Sapiano LAND REGISTRY

Jonathan Scerri *ENEMALTA CORPORATION*

Jude Schembri PwC Malta

Joseph Scicluna
SCICLUNA & ASSOCIATES

Ian Stafrace
IAN STAFRACE LEGAL
Pierre Theuma

MALTA ENTERPRISE
Carina Vasallo

GVZH ADVOCATES
Simone Vella Lenicker

ARCHITECTURE PROJECT

Quentin Zahra

EUROFREIGHT
Andrew J. Zammit

GVZH Advocates

MARSHALL ISLANDS MARSHALLS ENERGY COMPANY

Helkena Anni

MARSHALL ISLANDS REGISTRY

Kenneth Barden ATTORNEY-AT-LAW

Tune Carlos PACIFIC INTERNATIONAL, INC.

Tatyana E. Cerullo Marshall Islands Lawyers

Melvin Dacillo MINISTRY OF PUBLIC WORKS

Raquel De Leon Marshall Islands Social SECURITY ADMINISTRATION

William Fife Micronesian Legal Services Corporation

Anthony Frazier

Kenneth Gideon

Avelino R. Gimao Jr. Marshall Islands Social SECURITY ADMINISTRATION

Don Hess College of the Marshall Islands Jerry Kramer
PACIFIC INTERNATIONAL, INC.

Aaron Levine
ASIAN DEVELOPMENT BANK

Lani Milne
Environmental Protection
AGENCY - MARSHALL ISLANDS

Steve Philip
CHAMBER OF COMMERCE

Dennis James Reeder REEDER & SIMPSON

Michael Slinger CHAMBER OF COMMERCE

Scott H. Stege LAW OFFICES OF SCOTT STEGE

David M. Strauss CHAMBER OF COMMERCE

Bori Ysawa *Majuro Marine*

MAURITANIA

Mohamed Abdallahi Belil

Mohamed Yahya Abdel Ghahar

Wane Abdelaziz
CHAMBRE DE COMMERCE,
D'INDUSTRIE ET D'AGRICULTURE
DE MAURITANIE

Sid'Ahmed Abeidna SOGECO MAURITANIA

Kane Aly

Guichet Unioue Mauritania

Mohamed Lemine Ould Babiye BANQUE CENTRALE DE MAURITANIE

Dieng Adama Boubou

BANQUE CENTRALE DE MAURITANIE

Mohamed Marouf Bousbe

Moulaye Ahmed Boussabou BANQUE CENTRALE DE MAURITANIE

Hadrami Boydia THB

Mohamed Cheikh Abdallah AFACOR - AUDIT FINANCE ASSISTANCE COMPTABLE ORGANISATION SARI

Demba Diawara *Daмco*

Abdoulaye Dieng Yaré ETABLISSEMENT DIENG YARÉ

Hamath Diop Assurim Consulting

Brahim Ebety

Moulaye El Hassen Kamara Socere Lambert Somec Mauritanie (SLSM)

Fadel Elaoune Ministère des Affaires Economiques et du Développement

Sidi Mohamed Elemine CONEX

Mame Fall GHA Mauritanie

Abdallah Gah

Amadou Hamady Ndiaye
Direction Générale des Douanes

Hamoud Ismail SMPN

Cheikhany Jules
Oumar Sada Kelly
ASSURIM CONSULTING

Mohamed Koum Maloum BETEEM INGENIERIES DE L'ENERGIE ET DE L'EAU

Mohamed Lemine Selmane Ministère des Affaires ECONOMIQUES ET DU DÉVELOPPEMENT

Taleb Mohamed Lemrabott

Abraham Liadan PwC Côte d'Ivoire

Bah Elbar M'beirik
TRIBUNAL DE COMMERCE
DE NOUAKCHOTT

Abdou M'Bodj

Mohamed M'Boyrick SOCIÉTÉ DE DÉVELOPPEMENT DES INFRASTRUCTURES PORTUAIRES (SDIP)

Mazar Mohamed Mahmoud Hmettou Société Mauritanienne D'ELECTRICITÉ (SOMELEC)

Layti Ndiaye SOGECO MAURITANIA

Mine Ould Abdoullah
CABINET D'AVOCAT
OULD ABDOULLAH

Jemal Ould Ahmed
Direction Générale des Douanes

Ishagh Ould Ahmed Miské CABINET ISHAGH MISKE

Moustapha Ould Bilal TRIBUNAL DE COMMERCE DE NOUAKCHOTT

M'Hamed Ould Bouboutt MINISTÈRE DES AFFAIRES ECONOMIQUES ET DU DÉVELOPPEMENT

Abdellahi Ould Charrouck
ATELIER ARCHITECTURE ET DESIGN

Mohamed Yeslem Ould El Vil RÉSEAU DES PETITES ET MOYENNES ENTREPRISES MAURITANIENNES

Hassena Ould Ely Port Autonome de Nouakchott

Mohamed Ould Hanine MINISTÈRE DU COMMERCE

Moulaye El Ghali Ould Moulaye Ely AVOCAT

Ahmed Ould Radhi
BANQUE CENTRALE DE MAURITANIE

Haimoud Ould Ramdan

Abdel Fettah Ould Sidi Mohamed Société Mauritanienne D'ELECTRICITÉ (SOMELEC)

Abdelkader Said

Aliou Sall ETUDE ME ALIOU SALL & ASSOCIÉS

Abdellahi Seyidi

Souleimane Sidi Mohamed El Haiba DIRECTION GÉNÉRALE DES IMPÔTS

Sophie Teffahi
PORT AUTONOME DE NOUAKCHOTT

Zakaria Thiam
TRIBUNAL DE COMMERCE
DE NOUAKCHOTT

Mohamed Mokhtar O. Yahevdhou Bureau CAUPID Mohamed Yahia Eba Société Mauritanienne D'ELECTRICITÉ (SOMELEC)

Mohamed Yarguett

MINISTÈRE DU PÉTROLE, DE
L'ENERGIE ET DES MINES

MAURITIUS

Daygarasen Amoomoogum Mauritius Chamber of Commerce and Industry

Fabrice Aza BANYMANDHUB BOOLELL CHAMBERS

Wasoudeo Balloo KPMG

Ambareen Beebeejaun BLC CHAMBERS

Valerie Bisasur BLC CHAMBERS

Urmila Boolell BANYMANDHUB BOOLELL CHAMBERS

Poonam Calcutteea BLC CHAMBERS

Nicolas Carcasse DAGON INGENIEUR CONSEIL LTÉE

D.P. Chinien

REGISTRAR OF COMPANIES

AND BUSINESSES, CORPORATE

AND BUSINESS REGISTRATION

DEPARTMENT

Stephanie Chong Mei Lin Ah Tow MCB GROUP LIMITED

Jenifer Chung
PwC Mauritius

Chandansingh Chutoori VYYAASS CONSULTING ENGINEER LTD.

Jessen Coolen
MCB GROUP LIMITED

Asmaa Coowar PwC Mauritius

Amritraj Dassyne CHAMBERS OF NOTARIES OF MAURITIUS

Martine de Fleuriot de la Colinière

DE COMARMOND & KOENIG

Catherine de Rosnay

Shalinee Dreepaul-Halkhoree
JURISTCONSULT CHAMBERS

Gavin Glover THE CHAMBERS OF GAVIN GLOVER, SC

J. Gilbert Gnany
MCB GROUP LIMITED

Tilotma Gobin Jhurry
BANK OF MAURITIUS

Yandraduth Googoolye BANK OF MAURITIUS

Darmalingum Goorriah
ETUDE ME DARMALINGUM
GOORRIAH

Gopaul Gupta VELOGIC LTD.

Arvin Halkhoree Juristconsult Chambers

Arzeenah Hassunally PwC Mauritius

Raymond Marie Marc Hein Juristconsult Chambers Elodie Hermelin LEGIS & PARTNERS

Nitish Hurnaum THE CHAMBERS OF GAVIN GLOVER, SC

Yhesma Jankee Chukoory ACUTUS MANAGEMENT LTD.

Nalini Jhowry CENTRAL ELECTRICITY BOARD

Navin Jowaheer Wastewater Management Authority

Nishi Kichenin JurisTax

Thierry Koenig
DE COMARMOND & KOENIG

Anthony Leung Shing PwC MAURITIUS

Jayram Luximon
CENTRAL ELECTRICITY BOARD

Antish Maroam PwC Mauritius

Jean Pierre Montocchio
Bala Moonsamy
CMT INTERNATIONAL LTD.

Ramdas Mootanah
ARCHITECTURE & DESIGN LTD.

Ashwin Mudhoo

Mushtaq Namdarkhan BLC CHAMBERS

Khemila Narraidoo JURISTCONSULT CHAMBERS Daniel Ng Cheong Hin

Community Services Ltd. Stéphanie Odayen

MAURITIUS CARGO

JURISTCONSULT CHAMBERS
Cristelle Parsooramen
BANYMANDHUB BOOLELL

CHAMBERS
Ashwina Pittea
BANYMANDHUB BOOLELL

Iqbal Rajahbalee
BLC CHAMBERS

Vidoula Ramkurrun-Mohungoo City Council of Port Louis

Jayshen Rammah
Merits Consulting
Engineers Ltd.
Annabelle Ribet

JURISTCONSULT CHAMBERS
Nicolas Richard

Juristconsult Chambers
André Robert

ETUDE ANDRÉ ROBERT
Keeranlallsing Santokhee
CITY COUNCIL OF PORT LOUIS

Wenda Sawmynaden Cabinet de Notaire Sawmynaden

Shailesh Seebaruth THE CHAMBERS OF GAVIN GLOVER, SC

Hurrydeo Seebchurrun CENTRAL ELECTRICITY BOARD

Geetanjali Seewoosurrun CENTRAL ELECTRICITY BOARD

Gilbert Seeyave BDO FINANCIAL SERVICES LTD. Deviantee Sobarun MINISTRY OF FINANCE & ECONOMIC DEVELOPMENT

Menzie Sunglee CENTRAL ELECTRICITY BOARD

Dhanesswurnath Vikash Thakoor BANK OF MAURITIUS

Natasha Towokul Jiagoo

Acutus Management Ltd.

Muhammad R.C. Uteem *UTEEM CHAMBERS*

Amy Vaulbert de Chantilly JURISTCONSULT CHAMBERS

Aynur Visram
BANYMANDHUB BOOLELL
CHAMBERS

Nashenta Vuddamalay
DE COMARMOND & KOENIG

Bobby Yerkiah KPMG

MEXICO

Comisión Reguladora de Energía

Victoria Acosta Torres Comisión Federal de ELECTRICIDAD

Andrea Melissa Alanís Ochoa PENA MOURET ABOGADOS, S.C.

Rogelio Alanis Robles LITTLER EMPLOYMENT AND LABOR LAW SOLUTIONS WORLDWIDE

Jaime Alejandro Gutiérrez Vidal INSTITUTO FEDERAL DE ESPECIALISTAS DE CONCURSOS

Frida Alonso Mexican Construction Chamber (CMIC)

José Manuel Arce Ruíz STANDARD GO

Francisco Samuel Arias González

NOTARY PUBLIC 28
Francisco Javier Arias Vazque
MINISTRY OF FINANCE

José Alejandro Astorga Hilbert Instituto Federal de Especialistas de Concursos Mercantiles

Rodrigo Avendano White & Case SC

Alberto Avila FEDERATION OF INTERAMERICAN CONSTRUCTION INDUSTRY (FIIC)

Ana Rosa Avila Cruz Abrego Consorcio Juridico S.C.

Juan Guillermo Avila Sarabia *Avila & Lozano S.C.*

Elsa Regina Ayala Gómez Secretaría de Economía, Dirección General de Normatividad Mercantil (RUG)

Alfonso Azcona Anaya ZITYMERKA SA DE CV

Antonio Barrera Ríos SÁNCHEZ DEVANNY ESEVERRI SC

Jorge Barrero Stahl Santamarina y Steta SC

Rodrigo Barros MINISTRY OF FINANCE Jose Franscisco Caballero Garcia SEDECO

Gilberto Calderon Lachino GALAZ, YAMAZAKI, RUIZ URQUIZA SC, MEMBER OF DELOITTE TOUCHE TOHMATSU LIMITED

Adrian Martin Camacho Fernandez Comisión Federal de ELECTRICIDAD

Samuel Campos Leal GONZALEZ CALVILLO SC

Carlos Cano PwC Mexico

Tomás Cantú González Cantu Estrada y Martinez (CEM Abogados)

Fernando Antonio Cardenas Gonzalez Notary Public #44

Pedro Carreon
PwC Mexico

María Casas López BAKER & MCKENZIE

José Luis Castellanos Pérez Colegio de Ingenieros Mecánicos y Electricistas (CIME)

Kathalina Chapa Peña CAF-SIAC CONTADORES

Carlos Chávez

Carlos A. Chávez Pereda J.A. TREVIÑO ABOGADOS SA DE CV

Rodrigo Conesa RITCH MUELLER, HEATHER Y NICOLAU, S.C.

Lic. Samanta Cornu Sandoval SECRETARIA DE DESARROLLO URBANO (SEDUE) - SECRETARIAT FOR URBAN DEVELOPMENT AND ECOLOGY

Francisco Coronado SANTAMARINA Y STETA SC

Nancy Mireya Coronado Perez DIRECCION DE PROTECCION CIVIL (CIVIL PROTECTION AGENCY)

Abel Cotoñeto

Jose Covarrubias-Azuela Solórzano, Carvajal, González y Pérez-Correa, S. C

Victor Cruz Kundiso RedLogistica

Maria Teresa Cruz Abrego Cruz Abrego Consorcio Juridico S.C.

Sergio Cuevas Villalobos Notaria 197

Carlos De la Garza Martinez, Algaba, De Haro, Curiel y Galvan-Duque SC

Arq. Jorge Armando Jose De Los Santos SECRETARIA DE SERVICIOS PUBLICOS (PUBLIC SERVICES AGENCY)

Jorge de Presno Basham, Ringe y Correa, MEMBER OF lus Laboris

María del Carmen Cercós Kundiso RedLogistica

Jose Manuel del Rio Zolezzi SEDECO María del Rocío Romero Meza REGISTRO PÚBLICO DE LA PROPIEDAD Y DEL COMERCIO DEL DISTRITO FEDERAL

Franco Alberto Del Valle Prado P&A LEGAL SERVICES, S.C.

Tracy Delgadillo Miranda J.A. TREVIÑO ABOGADOS SA DE CV

Carlos Ramon Diaz Sordo LOPEZ VELARDE, HEFTYE Y SORIA SC

Carlos Diez Garcia
GONZALEZ CALVILLO SC

Felipe Dominguez P. Moore Stephens Orozco MEDINA, S.C.

Mariana Eguiarte Morett SANCHEZ DEVANNY ESEVERRI SC

Ivonne A. Elizondo de la Garza Cantu Estrada y Martinez (CEM Abogados)

Dolores Enriquez PwC Mexico

David Escalante KPMG CARDENAS DOSAL, S.C.

Natalia Espinoza BASHAM, RINGE Y CORREA, MEMBER OF IUS LABORIS

Miguel Espitia
BUFETE INTERNACIONAL

Victor Fernandez Sanchez Comisión Federal de Electricidad

Othón Flores RITCH MUELLER, HEATHER Y NICOLAU, S.C.

Pedro Flores Carillo Moore Stephens Orozco MEDINA, S.C.

Julio Flores Luna GOODRICH, RIQUELME Y ASOCIADOS

Juan Francisco Galarza PwC Mexico

Manuel Galicia GALICIA ABOGADOS SC

Maria Antonieta Galvan Carriles TRIBUNAL SUPERIOR DE JUSTICIA DEL DISTRITO FEDERAL

Mauricio Gamboa TransUnion de Mexico SA SIC

Brenda Garcia PwC Mexico

Emilio García SÁNCHEZ DEVANNY ESEVERRI SC

Jorge García GOODRICH, RIQUELME Y ASOCIADOS

Jose Martin Garcia Bautista GALAZ, YAMAZAKI, RUIZ URQUIZA SC, MEMBER OF DELOITTE TOUCHE TOHMATSU LIMITED

Lic. Blanca Garcia Camargo SISTEMA DE AGUAS DE LA CIUDAD DE MEXICO (MEXICO CITY WATER SERVICES AGENCY)

Eduardo Garcia Fraschetto SÁNCHEZ DEVANNY ESEVERRI SC

Francisco García Lerma SÁNCHEZ DEVANNY ESEVERRI SC

Ing. Carlos Garcia Salazar Servicios de Agua y Drenaje de Monterrey (Water and Sewage Services Agency) Heriberto Garza Santamarina y Steta SC

Mauricio Garza Bulnes J.A. TREVIÑO ABOGADOS SA DE CV

Nohemi Gpe. Garza Olguin Instituto Registral y Catastral DEL Estado de Nuevo León

Jose Alberto Gonzalez KPMG CARDENAS DOSAL, S.C.

Ricardo Gonzalez Orta GALAZ, YAMAZAKI, RUIZ URQUIZA SC, MEMBER OF DELOITTE TOUCHE TOHMATSU LIMITED

Jesús Martín González Rodríguez PODER JUDICIAL DEL ESTADO DE NUEVO LEÓN

Alvaro Gonzalez-Schiaffino

James Graham 3CT

Adrian Guarneros Servicio de Administración Tributaria

Andres Guerra Gomez
GUERRA GOMEZ ABOGADOS

Antonio Guerra Gomez Guerra Gomez Abogados

Benito Ivan Guerra Silla NOTARIA 7, D.F.

Ignacio Oswaldo Guillén Ángel LOPEZ VELARDE, HEFTYE Y SORIA SC

Mario Alberto Gutiérrez

Arq. Miguel Angel Gutierrez Garcia MEXICAN CONSTRUCTION CHAMBER (CMIC)

Yves Hayaux-du-Tilly Nader, Hayaux & Goebel

Francisco Abimael Hernández SOLÓRZANO, CARVAJAL, GONZÁLEZ Y PÉREZ-CORREA, S.C

Lic. Jose Antonio Hernandez Balbuena MEXICAN CONSTRUCTION CHAMBER (CMIC)

Roberto Hernandez Garcia COMAD SC

Angel Herrera Gonzalez RAIGOSA CONSULTORES

Oscar Octavio Hinojosa Guerra

Zita Horvath

LEAH ISLA HORVATH

Mauricio Hurtado

TRIBUTARIA

PwC Mexico Ricardo Ibarra Servicio de Administración

Jose Ricardo Ibarra Cordova SÁNCHEZ DEVANNY ESEVERRI SC

Carlos Marco Iga Arizpe, Valdés & Marcos Abogados - San Pedro Garza García

Ivan Imperial
KPMG CARDENAS DOSAL, S.C.

María Concepción Isoard Viesca *RITCH MUELLER, HEATHER* Y NICOLAU, S.C.

Daniela Jara Cruz Abrego Abogados Jorge Jiménez LOPEZ VELARDE, HEFTYE Y SORIA SC

Jorge Jiménez RUSSELL BEDFORD MÉXICO -MEMBER OF RUSSELL BEDFORD INTERNATIONAL

Diana Juárez Martínez BAKER & MCKENZIE

Alfredo Kupfer-Dominguez SÁNCHEZ DEVANNY ESEVERRI SC

Luis Lavalle Moreno Galaz, Yamazaki, Ruiz Urquiza SC, member of Deloitte Touche Tohmatsu Limited

Daniel Antonio Del Rio Loiza BASHAM, RINGE Y CORREA, MEMBER OF IUS LABORIS

Carlos Leal-Isla Garza LEAH ISLA HORVATH

Josue Lee IÑAKI ECHEVERRIA ARQUITECTOS

Ricardo León-Santacruz SÁNCHEZ DEVANNY ESEVERRI SC

Lic. Rafael Licea Alvarez MEXICAN CONSTRUCTION CHAMBER (CMIC)

Giovanna Lizárraga Osuna SÁNCHEZ DEVANNY ESEVERRI SC

Leonor Llamas Goodrich, Riquelme y Asociados

Eduardo Lobatón Guzmán BAKER & MCKENZIE

Alfonso López Lajud SÁNCHEZ DEVANNY ESEVERRI SC

Cesar Inaki Lorda Dumont HINOJOSA ABOGADOS

Miguel Ángel Loredo Gutiérrez Comisión Federal de ELECTRICIDAD

Jose Antonio Lozada Capetillo TRIBUNAL SUPERIOR DE JUSTICIA DEL DISTRITO FEDERAL

Arturo Lozano Guerrero Cantu Estrada y Martinez (CEM Abogados)

Laura Macarty Cortes
CRUZ ABREGO ABOGADOS

Alejandro Madero SÁNCHEZ DEVANNY ESEVERRI SC

GRUPO SYS

Gabriel Manrique

RUSSELL BEDFORD MÉXICO MEMBER OF RUSSELI

Gerardo Maltos

BEDFORD INTERNATIONAL

Roberto Márquez Arjona
PODER JUDICIAL DEL ESTADO
DE NUEVO LEÓN

José Antonio Marquez González Notary Public #2

Ing. Adrian Martinez Arzarte Sistema de Aguas de la Ciudad de Mexico (Mexico City Water Services Agency)

Lic. Patricia Martinez Ayala Sistema de Aguas de la Ciudad de Mexico (Mexico City Water Services Agency)

Juan Sergio Alfonso Martínez González Comisión Federal de Electricidad Griselda Martínez Vázquez REGISTRO PÚBLICO DE LA PROPIEDAD Y DEL COMERCIO DEL DISTRITO FEDERAL

Mariana Maxinez Hernández GALAZ, YAMAZAKI, RUIZ URQUIZA SC, MEMBER OF DELOITTE TOUCHE TOHMATSU LIMITED

Arq. Fernando Mendez Bernal DIRECCION GENERAL DE ADMINSITRACION URBANA DE LA CIUDAD DE MEXICO

Carla E. Mendoza Pérez BAKER & MCKENZIE

Tania Paola Miranda Reyes DELEGACIÓN DE AZCAPOTZALCO

Daniela Montero PwC Mexico

Angel Humberto Montiel Trujano TRIBUNAL SUPERIOR DE JUSTICIA DEL DISTRITO FEDERAL

Ing. Alma Elisa Montoya Rodriguez SERVICIOS DE AGUA Y DRENAJE DE MONTERREY (WATER AND SEWAGE SERVICES AGENCY)

Erika Mora SÁNCHEZ DEVANNY ESEVERRI SC

Ignacio R. Morales Lechuga NOTARIA 116

Ricardo Morales Salazar EMEESA

Ruben Morales Zamora
CYMIMEX

Daniel Moran GONZALEZ CALVILLO SC

Guillermo Moran Franco GALAZ, YAMAZAKI, RUIZ URQUIZA SC, MEMBER OF DELOITTE TOUCHE TOHMATSU LIMITED

Giovanni Moreno
CAF-SIAC CONTADORES

Eloy F. Muñoz M. IMEYEL SOLUCIONES INTEGRALES SA DE CV

Juan Nájera NDA Najera Danieli & Asocs.

Jorge Narváez Hasfura BAKER & MCKENZIE

Marco Nava PwC Mexico

Octavio Gerardo Navarro Gómez del Campo Instituto Registral y Catastral DEL ESTADO DE NUEVO LEÓN

Javier Luis Navarro Velasco BAKER & MCKENZIE

Pablo Nosti Herrera MIRANDA & ESTAVILLO SC

Juan Manuel Ochoa RIVADENEYRA, TREVINO &

María José Ortiz Haro GALICIA ABOGADOS SC

DE CAMPO SC

Gilberto Osio SOLÓRZANO, CARVAJAL, GONZÁLEZ Y PÉREZ-CORREA, S.C

Raúl Paniahua Nader, Hayaux & Goebel

Gabriel Peña Mouret
PENA MOURET ABOGADOS, S.C.

Sergio Peña Zazueta TransUnion de Mexico SA SIC

Oscar Peralta Wuma Integral Cargo Arturo Perdomo GALICIA ABOGADOS SC

Eduardo Perez Armienta Moore Stephens Orozco MEDINA, S.C.

Luis Uriel Pérez Delgado GOODRICH, RIQUELME Y ASOCIADOS

José Jacinto Pérez Silva Ke Desarrolladora SA de CV

Pablo Perezalonso Eguía RITCH MUELLER, HEATHER Y NICOLAU, S.C.

Fernando Perez-Correa SOLÓRZANO, CARVAJAL, GONZÁLEZ Y PÉREZ-CORREA, S. C

Guillermo Piecarchic PMC & Asociados

Federico Pineda Hub Logistics Mexico

Ricardo Platt
FEDERATION OF INTERAMERICAN
CONSTRUCTION INDUSTRY (FIIC)

David Puente-Tostado SÁNCHEZ DEVANNY ESEVERRI SC

Eric Quiles Gutierrez White & Case LLP

Arq. Olga Cristina Ramirez Acosta SECRETARIA DE DESARROLLO URBANO (SEDUE) - SECRETARIAT FOR URBAN DEVELOPMENT AND ECOLOGY

David Ramírez Ramírez D&J Ingeniería y Servicios, SA de CV

Juan Carlos Ramirez Vertiz SECRETARIA DE DESARROLLO URBANO Y VIVIENDA

Alberto Revilla PwC Mexico

Brindisi Reyes Delgado RITCH MUELLER, HEATHER Y NICOLAU, S.C.

Eduardo Reyes Díaz-Leal BUFETE INTERNACIONAL

Héctor Reyes Freaner BAKER & MCKENZIE

Lic. Hector Francisco Reyes Lopez SECRETARIA DE DESARROLLO URBANO (SEDUE) - SECRETARIAT FOR URBAN DEVELOPMENT AND ECOLOGY

Claudia Ríos PwC Mexico

Fernando Rivadeneyra RIVADENEYRA, TREVINO & DE CAMPO SC

Blanca Berenice Rivas Penilla GALAZ, YAMAZAKI, RUIZ URQUIZA SC, MEMBER OF DELOITTE TOUCHE TOHMATSU LIMITED

Jose Ignacio Rivero GONZALEZ CALVILLO SC

Beatriz A. Robles Acosta CAF-SIAC CONTADORES

Irazu Rodríguez Garza Comisión Federal de Electricidad

Oscar Rodriguez Loera Secretaria de Desarrollo Urbano (SEDUE) - Secretariat FOR Urban Development AND ECOLOGY Alejandro Rodríguez Montemayor PODER JUDICIAL DEL ESTADO DE NUEVO LEÓN

Victor Mauricio Rodriguez Ramos *Ministry of Finance*

Cecilia Rojas GALICIA ABOGADOS SC

Héctor Rosas Goodrich, Riquelme Y Asociados

Luis Enrique Ruiz Chirinos SECRETARIA DE DESARROLLO URBANO Y VIVIENDA

Raúl Sahagun Bufete Internacional

Pedro Said Nader BASHAM, RINGE Y CORREA, MEMBER OF IUS LABORIS

Juan Pablo Sainz Nader, Hayaux & Goebel

José Roberto Salinas SALINAS PADILLA & ASSOCIATES LAW FIRM

Javier Sanchez Subestaciones, SA de CV

Lucero Sánchez de la Concha BAKER & MCKENZIE

Juan Pablo Sanchez Enriquez SECRETARIA DE DESARROLLO URBANO Y VIVIENDA

Luis Sanchez Galguera GALAZ, YAMAZAKI, RUIZ URQUIZA SC, MEMBER OF DELOITTE TOUCHE TOHMATSU LIMITED

Jorge Sanchez Hernández Galaz, Yamazaki, Ruiz Urquiza SC, member of Deloitte Touche Tohmatsu Limited

Rodrigo Sanchez Mejorada Sánchez-Mejorada, Velasco y Ribé

Arq. Alberto Sanchez Rodriguez DIRECCION DE PROTECCION CIVIL (CIVIL PROTECTION AGENCY)

Cristina Sanchez Vebber SÁNCHEZ DEVANNY ESEVERRI SC

Cristina Sánchez-Urtiz MIRANDA & ESTAVILLO SC Jose Antonio Sandoval

SEDECO
Quetzalcoatl Sandoval Mata

VELEZ Y SANDOVAL S.C.
Ricardo Sandoval Ortega

Comisión Federal de ELECTRICIDAD

María Esther Sandoval Salgado Instituto Federal de Especialistas de Concursos Mercantiles

José Santiago GRUPO IMEV, SA DE CV

Monica Schiaffino Pérez LITTLER MEXICO

Francisco Serna Báez Colegio de Ingenieros Mecánicos Electricistas Y Electrónicos de Nuevo León (CIME-NL)

Daniel Sosa Skynet

Arturo Suárez KPMG CARDENAS DOSAL, S.C. Yazbek Taja RIVADENEYRA, TREVINO & DE CAMPO SC

Miguel Téllez Creel, García-Cuéllar, Aiza y Enriquez SC

Juan Francisco Torres Landa Ruffo HOGAN LOVELLS

Cesar Treviño J.A. Treviño Abogados SA de CV

Jaime A. Treviño J.A. TREVIÑO ABOGADOS

Magda Treviño Morales Instituto Registral y Catastral DEL ESTADO DE NUEVO LEÓN

Roberto Treviño Ramos Poder Judicial del Estado de Nuevo León

Maribel Trigo Aja GOODRICH, RIQUELME Y ASOCIADOS

Yeny Trinidad Orduño REGISTRO PÚBLICO DE LA PROPIEDAD Y DEL COMERCIO DEL DISTRITO FEDERAL

Favio Camilo Vazquez Lopez Santamarina y Steta SC

Denise Carla Vazquez Wallach SECRETARÍA DE ECONOMÍA, DIRECCIÓN GENERAL DE NORMATIVIDAD MERCANTIL (RUG)

José Luis Vega Garrido GOODRICH, RIQUELME Y ASOCIADOS

Luis Miguel Velasco Lizárraga SÁNCHEZ DEVANNY ESEVERRI SC

Alejandra Velazquez COMAD SC

Jose Vidana TRADE UP

Adrian Roberto Villagomez Aleman COMAD SC

Rafael Villamar-Ramos SÁNCHEZ DEVANNY ESEVERRI SC

Guillermo Villaseñor SÁNCHEZ DEVANNY ESEVERRI SC

Claudio Villavicencio GALAZ, YAMAZAKI, RUIZ URQUIZA SC, MEMBER OF DELOITTE TOUCHE TOHMATSU LIMITED

Eloy Zambrano RUSSELL BEDFORD MONTERREY SC

Mayela E. Zapata Cisneros Instituto REGISTRAL y CATASTRAL DEL ESTADO DE NUEVO LEÓN

Jose I. Zertuche Guerrero ZERTUCHE ABOGADOS

Antonio Zuazua KPMG CARDENAS DOSAL, S.C.

MICRONESIA, FED. STS.

Marcelino Actouka POHNPEI UTILITIES CORPORATION

Nixon Anson Pohnpei Utilities Corporation

Kenneth Barden ATTORNEY-AT-LAW

Lam Dang
CONGRESS OF THE FSM

Erick Divinagracia
RAMP & MIDA LAW FIRM

Mark Heath
Micronesia Registration
Advisors, Inc.

Eric Iban

OFFICE OF THE ATTORNEY GENERAL

Douglas Nelber POHNPEI STATE DEPARTMENT OF LANDS AND NATURAL RESOURCES

Ronald Pangelinan

A&P ENTERPRISES INC.

Sam Peterson POHNPEI EXPORT ASSOCIATION

Salomon Saimon Micronesian Legal Services Corporation

Nora Sigrah

Brad Soram
POHNPEI STATE ENVIRONMENTAL
PROTECTION AGENCY

Mike Thomas

Joseph Vitt
POHNPEI TRANSFER &
STORAGE, INC.

Larry Wentworth
FSM SUPREME COURT

MOLDOVA

Union Fenosa

Veronica Bradautanu ACI PARTNERS LAW OFFICE

Daniel Cobzac Cobzac & Partners

Stanislav Copetchi ACI PARTNERS LAW OFFICE

Anastasia Dereveanchina

Silviu Foca BIROUL DE CREDIT - MOLDOVA

Iulia Furtuna Turcan Cazac

Ana Galus Turcan Cazac

Roger Gladei GLADEI & PARTNERS

Victoria Goncearuc COBZAC & PARTNERS

Andrian Guzun SCHOENHERR

Ana lovu

COBZAC & PARTNERS

Vladimir lurkovski

SCHOENHERR Roman Ivanov

VERNON DAVID & ASSOCIATES
Ciubaciuc Ludmila

PwC Moldova
Cristina Martin
ACI PARTNERS LAW OFFICE

Mihaela Mitroi

Alexandru Munteanu PwC Moldova

Oxana Novicov National Union of

JUDICIAL OFFICERS

Vladimir Palamarciuc

TURCAN CAZAC

Bodiu Pantelimon

SRL RECONSCIVIL

Carolina Parcalab
ACI PARTNERS LAW OFFICE

Vladimir Plehov

Dumitru Popescu PWC MOLDOVA

Laura Sambra COBZAC & PARTNERS

Olga Saveliev TURCAN CAZAC

Alexandru Sawa CHEMONICS INTERNATIONAL INC. REPRESENTATIVE OFFICE IN MOLDOVA

Alexandru Sipitca ICS ERNST AND YOUNG SRL

Adrian Sorocean ACI PARTNERS LAW OFFICE

Mariana Stratan TURCAN CAZAC

Lilia Tapu PWC MOLDOVA

Cristina Tiscul-Diaconu ACI PARTNERS LAW OFFICE

Alexander Tuceac TURCAN CAZAC

Alexander Turcan TURCAN CAZAC

Irina Verhovetchi ACI PARTNERS LAW OFFICE

Carolina Vieru IM PAA SRI

Marina Zanoga ACI PARTNERS LAW OFFICE

MONGOLIA

Amarmurun Amartuvshin LEHMAN, LEE & XU

Odgerel Amgalan MONLOGISTICS WORLDWIDE LLC

Tumurkhuyag Azjargal Mongolian National CONSTRUCTION ASSOCIATION

Hishigtaya B. TSAST CONSTRUCTION LLC

Telenged Baast MONLOGISTICS WORLDWIDE LLC

Lkhagvasuren Baigal MONGOLIAN NATIONAL CONSTRUCTION ASSOCIATION

Molor Bakhdal TSETS LLP

Nandinchimeg Banzragch TSOGT & NANDIN

Uranzaya Batdorj TSETS LĹP

Javkhlant Batmunkh ANAND ADVOCATES LAW FIRM

Azzaya Batsuuri ELECTROSETIPROJECT, LLC

Solongo Battulga GTs Advocates LLP

Altanduulga Bazarragchaa

David Beckstead LEHMAN, LEE & XU

Jacob Blacklock LEHMAN, LEE & XU

Bayar Budragchaa ELC LLP ADVOCATES

Tsendmaa Choijamts PwC Mongolia

Khatanhat Dashdariaa ARLEX CONSULTING SERVICES

Zoljargal Dashnyam GTs ADVOCATES LLP

Onchinsuren Dendevsambuu

Gerel Enebish LEHMAN, LEE & XU

Tsolmonchimeg Enkhbat GTs Advocates LLP

Naranchimeg Erdembileg ARLEX CONSULTING SERVICES

Tsewegrash Erdenechuluun MONGOLIAN NATIONAL CONSTRUCTION ASSOCIATION

Oyunbold Ganchimeg THE BANK OF MONGOLIA

Selenge Gantulga MAHONEY LIOTTA LLP

Tuvshin Javkhlant DELOITTE

Bat-Ulzii Lkhaasuren MONSAR LLC

Ganzorig Luvsan UBEDN

Daniel Mahoney MAHONEY LIOTTA LLP

Bayarmanla Manljav MONGOLYN ALT (MAK) CORPORATION

Christopher Melville HOGAN LOVELLS

Tsogt Natsagdorj TSOGT & NANDIN

Enkhtsetseg Nergui ANAND ADVOCATES LAW FIRM

Bayarsaikhan Nyamragchaa TSAST CONSTRUCTION LLC

Munkhsoyombo Nyamsuren GTs Advocates LLF

Nomindari Otgonbayar MAHONEY LIOTTA LLP

Oyuntseren Oyunbat MONGOLIAN NATIONAL CONSTRUCTION ASSOCIATION

Ariuntuya Rentsen MAHONEY LIOTTA LLP

Gandolgor Sambuu ERDENET TEX CORPORATION

Tumurkhuu Sukgbaatar **UBEDN**

Oyun Surenjav

ANDERSON AND ANDERSON LLP

Bolortungalag Tsedendamba PWC Mongolia

Enkhtuvshin Tsetsegmaa ANDERSON AND ANDERSON LLP

Ganzaya Tsogtgerel ANDERSON AND ANDERSON LLP

Dudgen Turbat THE BANK OF MONGOLIA

Bolormaa Volodya

Khosbayar Zorig ARLEX CONSULTING SERVICES

MONTENEGRO

Ania Abramovic PRÉLEVIĆ LAW FIRM

Veselin Anðjušić BUSINESS CENTER ČELEBIĆ

Asheet Awasthi AMERINDE CONSOLIDATED, INC.

Tara Bogdan AMERINDE CONSOLIDATED, INC.

Marija Bojović **BOJOVIC & PARTNERS** Bojana Bošković MINISTRY OF FINANCE

Jelena Brajković BDK Advokati ATTORNEYS-AT-LAW

Dragoljub Cibulić BDK ADVOKATI ATTORNEYS-AT-LAW

Ognjen Cipovic HARRISONS SOLICITORS

Milan Dakic BDK ADVOKATI ATTORNEYS-AT-LAW

Vladimir Dasić **BDK ADVOKATI** ATTORNEYS-AT-LAW

Mesud Delagić LAW OFFICE VUJAČIĆ Savo Djurović

ADRIATIC MARINAS D.O.O. Dragan Draca

PRICEWATERHOUSECOOPERS CONSULTING DOO

Veselin Dragićević CHAMBER OF ECONOMY OF MONTENEGRO, SECTOR FOR ASSOCIATIONS AND ECONOMIC DEVELOPMENT

Sladana Dragović NORMAL COMPANY

Dragana Filipovic MINISTRY OF SUSTAINABLE DEVELOPMENT AND TOURISM

Mile Gujić NORMAL COMPANY

Danilo Gvozdenović MINISTRY OF SUSTAINABLE DEVELOPMENT AND TOURISM

Ana Jankov BDK ADVOKATI ATTORNEYS-AT-LAW

Maja Jokanović MINISTRY OF ECONOMY

Nada Jovanovic CENTRAL BANK OF MONTENEGRO

Jelena Jovetic MINISTRY OF FINANCE

Milica Jovicevic MONTENOMAX

Radoš-Lolo Kastratović Advokatska Kancelarija

Bojana Krkovic BUSINESS CENTER ČELEBIĆ

Ana Krsmanović MINISTRY OF FINANCE

Elma Kurtanovic

HARRISONS SOLICITORS Nikola Martinović

ADVOKATSKA KANCFLARIJA Milomir Matovic

BOJOVIC & PARTNERS Edita Mehović

LAW OFFICE VUJAČIĆ

Milica Milanovic PRICEWATERHOUSECOOPERS CONSULTING D.O.O.

Novica Pesic PESIC & BAJCETA

Zorica Pesic Bajceta PESIC & BAJCETA

Luka Popovic BDK ADVOKATI ATTORNEYS-AT-LAW

Dragana Radević CEED

Radovan Radulovic

Ivan Radulović MINISTRY OF FINANCE

Dražen Raičković FINANCEPI US

Branka Rajicic **PRICEWATERHOUSE**COOPERS CONSULTING D.O.O.

Sead Salkovic FINANCEPLUS

> Slaven Šćepanović LEGAL CONSULTANT

Marko Tintor CENTRAL BANK OF MONTENEGRO

Danka Tošković LAW OFFICE VUJAČIĆ

Vera Vucelic HARRISONS SOLICITORS

Saša Vujačić LAW OFFICE VUJAŠIĆ

Jelena Vujisić LAW OFFICE VUJAŠIĆ

Tatiana Vuiosevic MINISTRY OF SUSTAINABLE DEVELOPMENT AND TOURISM

Lana Vukmirovic Misic HARRISONS SOLICITORS Sandra Zdravkovic

MONTECCO INC D.O.O. Diordje Zejak BDK ADVOKATI

ATTORNEYS-AT-LAW Jelena Zivkovic FUROFAST GLOBAL

MOROCCO

PORTNET SA

Idriss Abou Mouslim **BHIRAT**

Sidimohamed Abouchikhi CREDITINFO MAROO

Abdelkrim Karim Adyel CABINET ADYEL

Amina Ammor CREDITINFO MAROC

Maïlis Andrieu CHASSANY WATRELOT & ASSOCIÉS

Redouane Assakhen CENTRE RÉGIONAL D'INVESTISSEMENT

Salima Bakouchi

Вакоисні & Навасні - НВ LAW FIRM LLP Fassi-Fihri Bassamat

CABINET BASSAMAT & ASSOCIÉE Maria Belafia ETUDE MAÎTRE BELAFIA

Toufig Benali MINISTÈRE DE L'URBANISME ET DE L'AMÉNAGEMENT DU TERRITOIRE

Meriem Benis HAJJI & ASSOCIÉS

Azel-Arab Benjelloun AGENCE D'ARCHITECTURE D'URBANISME ET DE DECORATION

Badria Benjelloun MINISTÈRE DE L'URBANISME ET DE L'AMÉNAGEMENT DU TERRITOIRE

Meriem Benzakour CABINET D'AVOCATS MORSAD

Oussama Boualam LYDEC

Ali Bougrine UGGC LAW FIRM

Khalid Boumichi

Richard Cantin NERO BOUTIQUE LAW FIRM

Bouchaib Chahi AGENCE NATIONALE DE LA CONSERVATION FONCIÈRE DU CADASTRE ET DE LA CARTOGRAPHIE (ANCFCC)

Abdallah Chater CENTRE RÉGIONAI D'INVESTISSEMENT

Mahat Chraibi PWC ADVISORY MAROC

Driss Debbagh KETTANI LAW FIRM

Hamid Errida ACCOUNTHINK MAROC SARI ALL

Driss Ettaki

ADMINISTRATION DES DOUANES FT IMPOTS INDIRECTS

Nadia Fair AVOCATE AU BARREAU DE CASABLANCA

Youssef Fassi Fihri FYRA LAWYERS

Houda Habachi Вакоисні & Навасні - НВ LAW FIRM LLP

Kamal Habachi Вакоисні & Навасні - НВ LAW FIRM LLP

Amin Hajji HAJJI & ASSOCIÉS

Djamila Hamel OULAMINE LAW GROUP

Mehdi Kettani Nadia Kettani

KETTANI LAW FIRM Rita Kettani

KETTANI LAW FIRM Yassir Khalil YASSIR STUDIO

Mhammed Lahlou ETUDE DE NOTARIAT MODERNE

Nabvl Lakhdar ADMINISTRATION DES DOUANES

ET IMPOTS INDIRECTS Zineb Laraqui CABINET ZINEB LARAOUI

Mohamed Amine Mahboub ETUDE DE ME MAHBOUB

Amine Mahfoud AMINE MAHEOUD NOTAIRE Noureddine Marzouk

PwC Advisory Maroc Kenza Meibar

ET IMPOTS INDIRECTS

CREDITINFO MAROC Abdelkhalek Merzouki ADMINISTRATION DES DOLIANES

Adil Morsad CARINET D'AVOCATS MORSAD

Ahmed Morsad CABINET D'AVOCATS MORSAD

Réda Oulamine OULAMINE LAW GROUP

Mohamed Oulkhouir CHASSANY WATRELOT & ASSOCIÉS

Abderrahim Outass FONCTION LIBÉRALE

Hassane Rahmoun ETUDE NOTARIALE HASSANE RAHMOUN

Mohamed Rifi PwC Advisory Maroc

Nesrine Roudane Nero Boutique Law Firm

Kenza Yamani CHASSANY WATRELOT & ASSOCIÉS

Meryem Zoubir CHASSANY WATRELOT & ASSOCIÉS

MOZAMBIQUE

AVM ADVOGADOS MOZAMBIQUE

Luís Antunes LUFTEC – TÉCNICAS ELÉCTRICAS, LDA.

Henrique Castro Amaro Arqto Castro Amaro Amaro Arquitectos e Associados Lda

Carolina Balate
PwC Mozambioue

Ebrahim Bhikhá
PwC Mozambique

Abubacar Calú ELECTROVISAO LDA

Eduardo Calú SAL & CALDEIRA ADVOGADOS LDA

Adelia Canda SILVA GARCIA ADVOGADOS & CONSULTORES

Alexandra Carvalho Monjardino *Attorney-at-Law*

Natércio Chambule Maputo City Court (Commercial Chamber)

Pedro Chilengue
MOTT MACDONALD PDNA
MOCAMBIOUE, LDA

Pedro Couto
CGA - Couto, Graça E
ASSOCIADOS, SOCIEDADE
DE ADVOGADOS

Avelar da Silva Intertek International Ltd.

Thera Dai CGA - COUTO, GRAÇA E ASSOCIADOS, SOCIEDADE DE ADVOGADOS

Carla de Sousa FERNANDA LOPES & ASSOCIADOS ADVOGADOS, LDA

Alferio Dgedge FERNANDA LOPES & ASSOCIADOS ADVOGADOS, LDA

Fulgêncio Dimande MANICA FREIGHT SERVICES SARL

Vanessa Fernandes CGA - Couto, GRAÇA E ASSOCIADOS, SOCIEDADE DE ADVOGADOS

Telmo Ferreira CGA - Couto, Graça e Associados, Sociedade DE Advogados

Maria Fatima Fonseca MAPUTO CITY COURT (COMMERCIAL CHAMBER)

Jorge Graça CGA - Couto, Graça E Associados, Sociedade DE Advogados

Nilza Guivala FERNANDA LOPES & ASSOCIADOS ADVOGADOS Abdul Satar Hamid BDO MOZAMBIOUE

Fabricia Henriques HENRIQUES, ROCHA & ASSOCIADOS (MOZAMBIQUE LEGAL CIRCLE ADVOGADOS)

Zara Jamal
FERREIRA ROCHA & ADVOGADOS

Adriano João
PwC Mozambioue

Katia Jussub CM&A - Carlos Martines & Associados

Gimina Langa SAL & CALDEIRA, ADVOGADOS, LDA.

Rui Loforte CGA - Couto, Graça e Associados, Sociedade DE Advogados

Fernanda Lopes FERNANDA LOPES & ASSOCIADOS ADVOGADOS, LDA

Mara Lopes Henriques, Rocha & Associados (Mozambique Legal Circle Advogados)

Yussuf Mahomed KPMG AUDITORES E CONSULTORES SA

Carlos Martins CM&A - CARLOS MARTINES & ASSOCIADOS

João Martins PwC Mozambique

Jean-Louis Neves Mandelli SHEARMAN & STERLING LLP

Ilidio Nhamahango BDO Mozambique

Diana Ramalho
SAL & CALDEIRA ADVOGADOS LDA

Malaika Ribeiro
PwC Mozambique

Liana Utxavo Manica Freight Services SARL

Cesar Vamos Ver SAL & CALDEIRA, ADVOGADOS, LDA.

Joaquim Vilanculos FERNANDA LOPES & ASSOCIADOS ADVOGADOS, LDA

MYANMAR

AGX LOGISTICS
MYANMAR CO. LTD.

DEPARTMENT OF AGRICULTURAL LAND MANAGEMENT AND STATISTICS

MYANMAR GLOBAL LAW FIRM

PRICEWATERHOUSECOOPERS
MYANMAR CO. LTD

TILLEKE & GIBBINS MYANMAR LTD.

WIN THIN & ASSOCIATES

Quamruddin Ahmed BAY LINE SHIPPING PTE LTD.

Viacheslav Baksheev

Juergen Baur RÖDL & PARTNER CO. LTD.

Sam Britton ZICOLAW MYANMAR LTD.

Jaime Casanova

Francesco Cassinerio DFDL Thomas Chan KPMG (ADVISORY) MYANMAR LTD.

Stefan Chapman BERWIN LEIGHTON PAISNER MYANMAR

Mark D'Alelio SELVAM & PARTNERS

William Greenlee

Daw Mary Htwe HITACHI SOE ELECTRIC & MACHINERY CO., LTD.

Kyawt Kay Khaing United Amara Bank Limited

Yu Lin Khoo ZICOLAW MYANMAR LTD.

Nay Myo Myat Ko Care Freight Services Ltd.

U Nyein Kyaw

U Moe Kyaw Aye Myanmar Customs

Yan Lin YANGON CITY ELECTRICITY SUPPLY BOARDS

Zaw Lin Aung KBZ BANK (KANBAWZA BANK LTD.)

Moe Lwin Moe Lwin Moe & Tun Associates Limited

Oliver Thant Lwin FIFTH GENERATION Co. LTD.

Yu Lwin

MYAWADDY BANK LIMITED Marlar Mala Dutta BAY LINE SHIPPING PTE LTD.

Mar Mar Aung

Ah Lonn Maung DFDL

Aye Chan Maung HITACHI SOE ELECTRIC & MACHINERY CO., LTD.

U Khin Mg Soe ELECTRIC MFG. Co. LTD.

Alex Minn Thu Aung HELIO BUSINESS CORPORATION

Yee Mon Mon
YANGON CITY ELECTRICITY
SUPPLY BOARDS

Cho Cho Myint

Kyaw Swa Myint Rödl & Partner Co. Ltd.

Si Thu Myint Swe S T & T ARCHITECTS

Win Naing LUCY WAYNE & ASSOCIATES LIMITED

ASSOCIATES LIMITED

Minn Naing Oo

ALLEN & GLEDHILL LLP

Ursus-Mortimer Negenborn RÖDL & PARTNER CO. LTD.

Sa Sa Nyunt Interactive Co. Ltd.

Wint Thandar Oo POLASTRI WINT & PARTNERS

Sebastian Pawlita
LINCOLN LEGAL SERVICES
(MYANMAR) LTD.

Hiroyuki Ota

Claudia Petrat *Rajaн & Tann LLP* Su Wai Phyo ZICOLAW MYANMAR LTD.

Alessio Polastri
POLASTRI WINT & PARTNERS

Key Pwint Phoo Wai CARE FREIGHT SERVICES LTD.

San Lwin

JLPW LEGAL SERVICES

Kyaw Soe Min Myanma Apex Bank

Kevin Thant Aung
FIFTH GENERATION Co. LTD.

Min Thein

U Myint Thein
MYINT THEIN & SON

U Tet Htut Aung
MINISTRY OF FINANCE

Hnin Thet Wai
ZICOLAW MYANMAR LTD.

Lucy Wayne Mbe
Lucy Wayne &
Associates Limited

Htut Khaung Win
YANGON CITY DEVELOPMENT
COMMITTEE

Zaw Win YANGON CITY DEVELOPMENT COMMITTEE

Cho Cho Wynn MINISTRY OF NATIONAL PLANNING AND ECONOMIC DEVELOPMENT

NAMIBIA

Gino Absa KPMG Advisory Services (Namibia) (PTY) LTD.

Joos Agenbach KOEP & PARTNERS

Tiaan Bazuin Namibian Stock Exchange

Adeline Beukes KPMG Advisory Services (Namibia) (PTY) LTD.

Clifford Bezuidenhout ENGLING, STRITTER & PARTNERS

Benita Blume H.D. Bossau & Co.

Hanno D. Bossau H.D. Bossau & Co.

Dirk Hendrik Conradie Conradie & Damaseb

Myra Craven

André Davids

Luziem Diergaardt
TRANSWORLD CARGO PTY LTD

Britt du Plessis STANDARD BANK NAMIBIA

Marcha Erni TRANSUNION Johann Espag CLARKE ARCHITECTS

Ulrich Etzold Etzold-Duvenhage Firm

Ismeralda Hangue DEEDS OFFICE

Stefan Hugo PWC NAMIBIA Stefan Hyman H.D. BOSSAU & Co.

Rochelle Kandjella Köpplinger Boltman Edward Kawesha CITY OF WINDHOEK ELECTRICITY DEPARTMENT

Frank Köpplinger Köpplinger Boltman

Cameron Kotze
ERNST & YOUNG

Norbert Liebich
TRANSWORLD CARGO PTY. LTD.

Prisca Mandimika
Ministry of Lands
AND RESETTLEMENT

Marie Mandy
MMM Consultancy

Johan Nel PwC Namibia

Mari-Nelia Nieuwoudt

Tim Parkhouse
Namibian Employer's Federation

Lukas Siremo CITY OF WINDHOEK ELECTRICITY DEPARTMENT

Johny M. Smith
WALVIS BAY CORRIDOR GROUP

Helmut Stolze

Conradie & Damaseb

Axel Stritter
ENGLING, STRITTER & PARTNERS

Andre Swanepoel Dr. Weder, Kauta & Hoveka Inc.

Erentia Tromp
INSTITUTE OF CHARTERED

Accountants of Namibia Hugo Van den Berg KOEP & PARTNERS

Stefan van Zijl
KOEP & PARTNERS

Nevadia van Zyl Dr. Weder, Kauta & Hoveka Inc.

ΝΕΡΔΙ

Lalit Aryal LA & Associates Chartered Accountants

Narayan Bajaj Narayan Bajaj & Associates

Jaya Raj Bhandari NEPAL ELECTRICITY AUTHORITY Tulasi Bhatta

Unity Law Firm & Consultancy
BM Dhungana
B&B Associates CORRESPONDENT OF RUSSELL

BEDFORD INTERNATIONAL
Naresh Giri
ASIAN DEVELOPMENT BANK

GUPTA COUNSEL

Gourish K. Kharel

Sunil Gupta

KTO INC. Parsuram Koirala

KOIRALA & ASSOCIATES

Amir Maharjan

SAFE CONSULTING ARCHITECTS &

ENGINEERS PVT. LTD.
Bikash Malla Thakuri

Unity Law Firm & Consultancy
Anjan Neupane
Neupane Law Associates

Matrika Niraula Niraula Law Chamber & Co. Arun Pant DESIGN CELL LTD.

Dev Raj Paudyal University of Southern QUEENSLAND

Purnachitra Pradhan KARJA SUCHANA KENDRA LTD. (CIB)

Sakar Pradhan INTER-SPACE DESIGN GROUP

Anup Raj Upreti PIONEER LAW ASSOCIATES

Raian Sharma NEPAL FREIGHT FORWARDERS ASSOCIATION

Deepak K. Shrestha NEPAL INVESTMENT BANK

P. L. Shrestha EVERGREEN CARGO SERVICES PVT. LTD.

Rajeshwor Shrestha SINHA VERMA LAW CONCERN

Suman Lal Shrestha H.R. LOGISTIC PVT. LTD.

Mahesh Kumar Thapa SINHA VERMA LAW CONCERN

NETHERI ANDS

Joost Achterberg KENNEDY VAN DER LAAN

Maarten Appels VAN DOORNE NV

Mieke Bestebreurtje LEEMAN VERHEIJDEN HUNTJENS ADVOCATEN

Reint Bolhuis AKD LAWYERS & CIVIL LAW NOTARIES

Matthijs Bolkenstein EVERSHEDS B.V.

Sytso Boonstra PwC Netherlands

Peter Bouterse OCEANEXPRESS NETHERLANDS BV

Roland Brandsma PwC Netherlands

Mirjam de Blecourt BAKER & MCKENZIE AMSTERDAM NV

Margriet de Boer JUST LITIGATION ADVOCATUUR B.V.

Wyneke de Gelder PWC NETHERLANDS

Taco de Lange AKD LAWYERS & CIVIL LAW NOTARIES

Rolef de Weiis HOUTHOFF BURUMA

Noël Ellens FRUYTIER LAWYERS IN BUSINESS

Arjan Enneman EXPATAX BV

Ingrid Greveling NAUTADUTILH ATTORNEYS

Jan Hockx LEXENCE

Niels Huurdeman HOUTHOFF BURUMA

Alfred Kers BDO CAMPSOBERS ACCOUNTANTS & BELASTINGADVISEURS

Ilse Kersten BAKER & MCKENZIE AMSTERDAM NV

Marcel Kettenis PwC Netherlands

Edwin M.A.J. Kleefstra STOLP+KAB ADVISEURS EN ACCOUNTANTS BV

Christian Koedam PWC NETHERLANDS

Gerard Koster BAKER & MCKENZIE AMSTERDAM NV

Thomas Kraan STICHTING BUREAU KREDIET REGISTRATIE

Andrej Kwitowski AKADIS BV

Lucas Lustermans EVERSHEDS B.V.

Jan-Joost Mak PWC NETHERLANDS

Danique Meijer HVK STEVENS LEGAL B.V.

Sharon Neven **PWC NETHERLANDS**

Jeroen Postma KENNEDY VAN DER LAAN

Peter Radema MERZARIO

Hugo Reumkens VAN DOORNE NV Jan Willem Schenk

HVK STEVENS LEGAL B.V. Rutger Schimmelpenninck HOUTHOFF BURUMA

Jack Schrijver BAKER & MCKENZIE AMSTERDAM NV

Fedor Tanke BAKER & MCKENZIE AMSTERDAM NV

Jaap Jan Trommel NAUTADUTILH ATTORNEYS

Manon Ultee **PWC NETHERLANDS**

Gert-Jan van Gijs VAT LOGISTICS (ÓCEAN FREIGHT) BV

Sjaak van Leeuwen STICHTING BUREAU KREDIET REGISTRATIE

Jan van Oorschot LIANDER

IJsbrand Van Straten

Frédéric Verhoeven HOUTHOFF BURUMA

Reinout Vriesendorp DE BRAUW BLACKSTONE WESTRROEK

Stephan Westera

Marcel Willems KENNEDY VAN DER LAAN

Bianco Witjes LIANDER

Marleen Zandbergen NAUTADUTILH ATTORNEYS

NEW ZEALAND

Michael Brosnahan MINISTRY OF BUSINESS, INNOVATION & EMPLOYMENT

Paul Chambers ANDERSON CREAGH LAI LIMITED Philip Coombe PANALPINA WORLD TRANSPORT LLP

John Cuthbertson

Corey Dixon PwC New Zealand

Igor Drinkovic MINTER ELLISON RUDD WATTS

Ashton Dunn ASTECH ELECTRICAL LTD.

Ian Gault BELL GULLY Andv Glenie

BELL GULLY Lucy Harris SIMPSON GRIERSON,

MEMBER OF LEX MUNDI James Hawes SIMPSON GRIERSON,

MEMBER OF LEX MUNDI Paul Heaslip PAUL HEASLIP LAWYER

Arun Jain

MINTER ELLISON RUDD WATTS

Paul Jennings JACKSON RUSSELL

Matthew Kersey Russell McVeagh

Bernard Lagane SDV LOGISTICS

Jeffrev Lai ANDERSON CREAGH LAI LIMITED

Kate Lane

MINTER ELLISON RUDD WATTS

Michael Langdon MINTER FLUSON RUDD WATTS

Dan Lowe GRANT THORNTON AUCKLAND LIMITED

Himmy Lui BELL GULLY

Mandy McDonald MINISTRY OF BUSINESS, INNOVATION & EMPLOYMENT

Andrew Minturn QUALTECH INTERNATIONAL LTD.

Nick Moffatt BELL GULLY Phillipa Muir

SIMPSON GRIERSON MEMBER OF LEX MUNDI

Robert Muir

LAND INFORMATION NEW ZEALAND

Geof Nightingale PWC NEW ZEALAND

lan Page *BRANZ*

Chris Park PWC NEW ZEALAND

Mihai Pascariu MINTER ELLISON RUDD WATTS

Jose Paul

AUCKLAND CITY COUNCIL David Quigg

QUIGG PARTNERS John Rooney

SIMPSON GRIERSON, MEMBER OF LEX MUNDI Silvana Schenone

MINTER ELLISON RUDD WATTS Andrew Tetzlaff

SIMPSON GRIERSON MEMBER OF LEX MUNDI Murray Tingey BELL GULLY

Ben Upton SIMPSON GRIERSON, MEMBER OF LEX MUNDI

Richard Wilson JACKSON RUSSELL

NICARAGUA

PRONICARAGUA Elias Alvarez PWC NICARAGUA

Roberto Octavio Arguello Villavicencio Arias & Muñoz

Alfredo Artiles **KPMG**

Maria Alejandra Aubert Carcamo GARCÍA & BODÁN

Juan Ramon Aviles Molina LAWYER

Soledad Balladares SUPERINTENDENCIA DE BANCOS

Ana Carolina Baquero Urroz LATIN ALLIANCE

Minerva Adriana Bellorín Rodríauez PACHECO COTO

Flavio Andrés Berríos Zepeda MULTICONSULT & CIA LTDA

Blanca Buitrago GARCÍA & BODÁN

Rodolfo Cano DISNORTE-DISSUR

Orlando Cardoza BUFETE JURIDICO OBREGON Y ASOCIADOS

Thelma Carrion AGUILAR CASTILLO LOVE

Tito Castillo INNICSA

Francisco Castro PWC NICARAGUA

Jorge Cubillo INGSERSA INGENIERIA Y SERVICIOS SA Brenda Darce

CETREX Miriam Espinosa PACHECO COTO

Ana Gabriel Espinoza ARIAS & MUÑOZ

Diana Fonseca ARIAS & MUÑOZ

Luis Fuentes Balladares ARQUITECTURA FUENTES

Terencio Garcia Montenegro

GARCÍA & BODÁN Claudia Guevara

AGUILAR CASTILLO LOVE Federico Gurdian GARCÍA & BODÁN

Eduardo Gutierrez Раснесо Сото Marianela Gutierrez

AGUILAR CASTILLO LOVE Denisse Gutiérrez Rayo

GARCÍA & BODÁN Gerardo Hernandez CONSORTIUM LEGAL

Rodrigo Ibarra Rodney ARIAS & MUÑOZ

Myriam Jarquín IPRA-CINDER

Eduardo Lacayo TRANSUNION

Brenda Ninoska Martínez Aragón CONSORTIUM LEGAL

Jose Ivan Mejia Miranda GARCÍA & BODÁN

Alvaro Molina MOLINA & ASOCIADOS CENTRAL LAW

Soraya Montoya Herrera MOLÍNA & ASOCIADOS CENTRAL LAW

Norma Elena Morales Barquero ARIAS & MUÑOZ

Jeanethe Morales Núñez SUPERINTENDENCIA DE BANCOS

Tania Muñoz KPMG

Alonso Porras Раснесо Сото

Jessica Porras Martinez GARCÍA & BODÁN

Olga Renee Torres I ATIN ALLIANCE

Erwin Rodriguez PwC Nicaragua

Ricardo Trillos Rodriguez MULTITRANS

Patricia Rodríguez MULTICONSULT & CIA LTDA Hansel Saborio

GARCÍA & BODÁN Alfonso José Sandino Granera

CONSORTIUM LEGAL Oscar A. Silva Peter

DELANEY & ABOGADOS Maryeling Suyen Guevara Segueira ARIAS & MUÑOZ

Rodrigo Taboada Carlos Téllez

GARCÍA & BODÁN Joe Henry Thompson Diógenes Velásquez V.

PACHECO COTO Gustavo Viales

NIGER

BCEAO MINISTÈRE DE L'ENERGIE

PROJET SÉCURITÉ DES INSTALLATIONS ELECTRIQUES INTÉRIEURES AU NIGER (SIEIN)

Kassoum Abarry VILLE DE NIAMEY

Abdallah Abdoulati BANQUE CENTRALE DES ETATS DE L'AFRIQUE DE L'OUEST

Issoufou Adamou NIGFI FC

Moumouni Ali Ousseini ETUDE NOTARIALE OUSSEINI Αι Ι Μομμομκί

Mamoudou Aoula MINISTÈRE DE L'URBANISME FT DU LOGEMENT

Sidi Sanoussi Baba Sidi CABINET D'AVOCATS SOUNA-COULBALY

Issouf Baco Société Nigérienne de Transit (NITRA)

Altiné Amadou Belko CREDITINFO VOLO

Amadou Boukar CELLULE DE PARTENARIAT PUBLIC PRIVÉ

Moustapha Boukari CABINET BOUKARI

Moussa Coulibaly CABINET D'AVOCATS SOUNA-COULIBALY

Moussa Dantia

MAISON DE L'ENTREPRISE NIGER

Aïssatou Djibo
ETUDE DE MAÎTRE DIIBO AÏSSATOU

Mai Moussa Ellhadji Basshir TRIBUNAL DE GRANDE INSTANCE HORS CLASSE DE NIAMEY

Ismael Ganda Chambre Nationale des Notaires du Niger

Joseph Gbegnon

Abder Rhamane Halidou Abdoulaye CHAMBRE NATIONALE DES NOTAIRES DU NIGER

Souley Hammi Illiassou CABINET KOUAOVI

Moussa Douma Hmidou Ministère de la Justice

Diori Maïmouna Idi Malé LAITIÈRE DU SAHEL SARL

Ali Idrissa Sounna

Toutelec Niger SA
Sevbou Issifi

URBAMED CONSULT

Habibou Kane Kadoure AGENCE PROJEDIS AFRIQUE

Bernar-Oliver Kouaovi CABINET KOUAOVI

Faty Balla Lo CREDITINFO VOLO

Boubaca Mai Aiki Ministère de L'Urbanisme et du Logement

Sabiou Mamane Naissa TRIBUNAL DE COMMERCE

Adeline Messou Couassi-Blé PwC Côte d'Ivoire

André Abboh Joseph Monso PwC Côte d'Ivoire

Sadou Mounkaila HASKÉ SOLAIRE

Yayé Mounkaïla CABINET D'AVOCATS MOUNKAILA-NIANDOU

Ali Hamidou Nafissatou CELLULE DE PARTENARIAT PURLIC PRIVÉ

Insa Abary Noufou
CELLULE DE PARTENARIAT

Public Privé
Mamoudou Ousseini

Adamou Sambaré CREDITINFO VOLO

NIGFI FC

Serge Kouassy Siekouo CREDITINFO VOLO Souleymane Sylla CREDITINFO VoLo

Dominique Taty

Idrissa Tchernaka Etude d'Avocats Marc Le Bihan & Collaborateurs

Fousséni Traoré PwC Côte d'Ivoire

Ramatou Wankoye
OFFICE NOTARIAL ETUDE WANKOYE

Hamadou Yacouba ETUDE DE MAÎTRE DODO DAN GADO HAOUA

Wouro Yahia ETUDE D'AVOCATS MARC LE BIHAN & COLLABORATEURS

Souleymane Yankori Societe Civile Professionnelle D'AVOCATS YANKORI ET ASSOCIÉS

Ali Yeya
Direction Générale des Impôts

NIGERIA

DE SPLENDOR SOLICITORS

Reason Abajuo OLANIWUN AJAYI LP

Ijeoma Abalogu GBENGA BIOBAKU & Co.

Abdullateef Abdul

Ismail Abdulaziz
POINTBLANK ATTORNEYS

Lateefah Abdulkareem LATEEF O. FAGBEMI SAN & Co.

Fariha Abdullahi
DIKKO AND MAHMOUD
SOLICITORS AND ADVOCATES

Innocent Abidoye
NNENNA EJEKAM ASSOCIATES

Lemea Abina
STERLING PARTNERSHIP

Oluseyi Abiodun Akinwunmi Akinwunmi & Busari LEGAL PRACTITIONERS

Alhaji Garba Abubakar Corporate Affairs Commission

Olaleye Adebiyi WTS ADEBIYI & ASSOCIATES

Kunle Adegbite
Canaan Solicitors

Bode Adegoke
BLOOMFIELD LAW PRACTICE

Steve Adehi
STEVE ADEHI AND CO.

Oni-Orisan Aderemi Ademola MINISTRY OF PHYSICAL PLANNING AND URBAN DEVELOPMENT

Adekunle Adewale

JACKSON, ETTI & EDIJ

Agbolade Adeyemi
UDO UDOMA & BELO-OSAGIE

Mary Adeyi DIKKO AND MAHMOUD SOLICITORS AND ADVOCATES

Albert Adu Alliance Law Firm

Dayo Adu BLOOMFIELD LAW PRACTICE

Daniel Agbor UDO UDOMA & BELO-OSAGIE

Nura Ahmad Kano Urban Planning and Development Authority Halimah Ahmed PwC Nigeria

Michael Ajaegbo

Kunle Ajagbe Perchstone & Graeys

Olaoluwa Ajala GBENGA BIOBAKU & Co.

Ayodele Ajayi SPA AJIBADE & Co.

Konyin Ajayi OLANIWUN AJAYI LP

Babatunde Ajibade SPA Алваре & Co.

Blessing Ajunwo ALLIANCE LAW FIRM

Ahmed Akanbi Akanbi & Wigwe Legal Practitioners

Raodat Akanji-Aderibigbe KPMG

Olatoye Akinboro

Dafe Akpeneye PwC Nigeria

Folake Alabi

Ezinne Alajemba AKANBI & WIGWE LEGAL PRACTITIONERS

Usman Aliyu Mahmud Nigerian Communications Commission

Jonathan Aluju *Olaniwun Ajayi LP*

Chioma Amadi AKANBI & WIGWE LEGAL PRACTITIONERS

Nnenna Anowai *KPMG*

Sola Arifayan

Temitayo Arikenbi CRC CREDIT BUREAU LIMITED

Oluseye Arowolo DELOITTE

Oluwapelumi Asiwaju G. ELIAS & Co. SOLICITORS AND ADVOCATES

Popoola Atilola Omosanya LATEEF O. FAGBEMI SAN & Co.

Ebunoluwa Awosika *AJUMOGOBIA & OKEKE*

Zainab Babalola Akinwunmi & Busari LEGAL PRACTITIONERS

Bisola Babington
PERCHSTONE & GRAEYS

Gilbert Benson-Oladeinbo G. ELIAS & CO. SOLICITORS AND ADVOCATES

Aliyu Yusuf Dada Kano Urban Planning and Development Authority

Matthias Dawodu SPA AJIBADE & Co.

Obinna Dike Alliance Law Firm

Haliru Dikko Nigerian Electricity Regulatory Commission (NERC)

Rebecca Dokun ALUKO & OYEBODE Emmanuel Egwuagu OBLA & Co.

Oyindamola Ehiwere
UDO UDOMA & BELO-OSAGIE

Nnenna Ejekam Nnenna Ejekam Associates

ljezie Emedosi ALUKO & OYEBODE

Harrison Emmanuel ABDULAI, TAIWO & Co.

TST ATTORNEYS

Chibuzo Ezegamba

Samuel Etuk

OBLA & CO.

Anse Agu Ezetah

Lateef O. Fagbemi San

LATEEF O. FAGBEMI SAN & Co.

Babatunde Fagbohunlu ALUKO & OYEBODE

Olubunmi Fayokun

Yetunde Filani
WTS ADEBIYI & ASSOCIATES

Fatai Folarin

Bolaji Gabari SPA AJIBADE & Co.

Abba Galadima KANO URBAN PLANNING AND DEVELOPMENT AUTHORITY

Sagir Gezawa S. S. GEZAWA & Co.

Lateefat Hakeem-Bakare Алимодовіл & Океке

Aminu Isa Hashim

Ibrahim Hashim
ELECTROMECH PRIME
UTILITY RESOURCES LTD.

Tokunbo Ibrahim PwC NIGERIA
Ezinne Igbokwe
AKANBI & WIGWE LEGAL

PRACTITIONERS

Chidinma Ihemedu

ALLIANCE LAW FIRM
Bukola Iji
SPA AJIBADE & CO.

Emmanuel Ikeakonwu *DELOITTE* Nduka Ikeyi

IKEYI & ARIFAYAN
Meshach Ikpe

ABUBAKAR D. SANI & Co.
Olalekan Ikuomola

SPA AJIBADE & Co.
Ifedayo Iroche
PERCHSTONE & GRAEYS

Maryam Jaji DIKKO AND MAHMOUD SOLICITORS AND ADVOCATES

Okorie Kalu
Punuka Attorneys & Solicitors

Babatunde Kolawole HLB Z.O. Ososanya & Co.

Mobolaji Ladapo *OLANIWUN AJAYI LP* Habibat ladeniran

IKEYI & ARIFAYAN
Temisan IOtis-Amurun
JACKSON, ETTI & EDU

Obinna Maduako
OLANIWUN AJAYI LP

Abubakar Mahmoud
DIKKO AND MAHMOUD
SOLICITORS AND ADVOCATES

Bello Mahmud Corporate Affairs Commission

Tosanbami Mene-Afejuku AKANBI & WIGWE LEGAL PRACTITIONERS

Victor Munis TRLP Law

Ugochi Ndebbio *KPMG*

Juliet Ndoh IMO State University

Justine Nidiya Corporate Affairs Commission

Victor Nwakasi Olisa Agbakoba & Associates

Victor Obaro LIBRA LAW OFFICE V. Uche Obi ALLIANCE LAW FIRM

ALLIANCE LAW F
Godwin Obla
OBLA & Co.
Chiiioke Odo

DELOITTE
Onyinye Odogwu

PUNUKA ATTORNEYS & SOLICITORS
Oluwakemi Oduntan
JADE & STONE SOLICITORS

Anthony Ogbuanu PwC Nigeria

Nelson Ogbuanya Nocs Consults

Godson Ogheneochuko *UDO UDOMA & BELO-OSAGIE*Ozofu Ogiemudia

UDO UDOMA & BELO-OSAGIE Alayo Ogunbiyi ABDULAI, TAIWO & CO.

Peter Ogundele

ELEKTRINT (NIGERIA) LIMITED

Yvonne Ogunoiki

IKEYI & ARIFAYAN
Adebola Ogunsanya
OLANIWUN AJAYI LP

Oladimeji Ojo ALUKO & OYEBODE Cindy Ojogbo OLANIWUN AJAYI LP

Chudi Ojukwu Infrastructure Consulting Partnership

Ikenna Okafor
PERCHSTONE & GRAEYS

Ngo-Martins Okonmah *ALUKO & OYEBODE* Chidubem Okoye

Oluwatosin Okunrinboye *AJUMOGOBIA & OKEKE*

Dozie Okwuosah CENTRAL BANK OF NIGERIA

Stephen Ola Jagun JAGUN ASSOCIATES

Moshood Olajide

Olayimika Olasewere SPA AJIBADE & Co.
Ajibola Olomola

Afolasade Olowe JACKSON, ETTI & EDU

KPMG

Uma Olugo

Adanna Omaka

Tolulope Omidiji PwC Nigeria

Emmanuel Omoju
WTS ADEBIYI & ASSOCIATES

David Omoloye
KANO DISTRIBUTION
ELECTRICITY COMPANY

Chris Erhi Omoru
ORBIS CHANCERY SOLICITORS

Ekundayo Onajobi UDO UDOMA & BELO-OSAGIE

Adefunke Onakoya AKINWUNMI & BUSARI LEGAL PRACTITIONERS

Gabriel Onojason ALLIANCE LAW FIRM

Kelechi Onouha

AKANBI & WIGWE LEGAL

PRACTITIONERS

Joseph Onugwu
OLISA AGBAKOBA & ASSOCIATES

Fred Onuobia
G. ELIAS & Co. SOLICITORS
AND ADVOCATES

Emmanuela Onyilofor OLANIWUN AJAYI LP

Kola Osholeye ELEKTRINT (NIGERIA) LIMITED

Olufemi Ososanya HLB Z.O. Ososanya & Co.

Ignatius Nwosu Owelle HOMELUX CONSTRUCTION & EOUIPMENT CO. LTD.

Maryam Oyebode OLANIWUN AJAYI LP

Olajumoke Oyebode PwC Nigeria

Taiwo Oyedele

Bukola Oyeneyin

AKANBI & WIGWE LEGAL

PRACTITIONISMS

Feyisola Oyeti SPA AJBADE & Co.

Femi Oyetosho BIOS 2 LIMITED

Tunde Popoola CRC CREDIT BUREAU LIMITED

Temitope Salami

AKANBI & WIGWE LEGAL

PRACTITIONERS

Simisola Salu PwC Nigeria

Abubakar Sani ABUBAKAR D. SANI & Co.

Isiaku Sani

DIGIBITS CONTROLS NIGERIA LTD.

Yewande Senbore OLANIWUN AJAYI LP

Eric Sesu PwC Nigeria

Jameelah Sharrieff-Ayedun CREDIT REGISTRY SERVICES (CREDIT BUREAU) PLC

Taofeek Shittu IKEYI & ARIFAYAN

Christine Sijuwade UDO UDOMA & BELO-OSAGIE

Olugbenga Sodipo IKEYI & ARIFAYAN Ololade Sowemimo SPA AJIBADE & Co.

Adeola Sunmola

UDO UDOMA & BELO-OSAGIE

Rafiu Sunmonu Delmore Engineering and Construction Company Limited

Kelechi Ugbeva KCU LEGAL

Uchenna Ugonabo *OBLA & Co.*

Ovie E. Ukiri AJUMOGOBIA & OKEKE

Aniekan Ukpanah UDO UDOMA & BELO-OSAGIE

Adamu M. Usman F.O. AKINRELE & Co.

Ebere Uzum

UDO UDOMA & BELO-OSAGIE

Uchechukwu Wigwe AKANBI & WIGWE LEGAL PRACTITIONERS

Kamaluddeen Yahaya Kamaluddeen Yahaya & Co.

Umar Bala Yahaya Kano Urban Planning and DEVELOPMENT AUTHORITY

Olufunke Yesufu AKINWUNMI & BUSARI LEGAL PRACTITIONERS

Isma'ila M. Zakari Ahmed Zakari & Co.

NORWAY

EXPERIAN NORWAY

JÓNAR TRANSPORT

NORWEGIAN BUILDING AUTHORITY

Marianne Aronsen
Norwegian Seafood Council

Nanette Arvesen ADVOKATFIRMAET THOMMESSEN AS

Jan L. Backer Wikborg, Rein & Co.

Guro Bakke Haga
PwC Norway

Eli Beck Nilsen PwC Norway

Stig Berge ADVOKATFIRMAET THOMMESSEN AS

John Ole Bjørnerud HAFSLUND

Trine Blix
THE BRONNOYSUND
REGISTER CENTER

Carl Christiansen
RAEDER DA

Per Arne Dæhli Advokatfirmaet Selmer DA

Tron Dalheim

ARNTZEN DE BESCHE

ADVOKATEIRMA AS

Lars Davidsen

Lill Egeland Advokatfirma Simonsen Vogt Wiig

Knut Ekern PwC Norway

Turid Ellingsen

Marius Moursund Gisvold WIKBORG, REIN & Co.

Katrine Gjestemoen PwC Norway

Erlend Haaskjold ARNTZEN DE BESCHE ADVOKATFIRMA AS

Johan Astrup Heber Wikborg, Rein & Co.

Hilde Høksnes Advokatfirmaet Selmer DA

Heidi Holmelin ADVOKATFIRMAET SELMER DA

Odd Hylland PwC Norway

Anette Istre ADVOKATFIRMA SIMONSEN VOGT WIIG

Andreas Jarbø

ADVOKATFIRMAET SELMER DA

Kyrre Width Kielland ADVOKATFIRMA RÆDER DA

Bente Langsrud ARNTZEN DE BESCHE ADVOKATFIRMA AS

Per Einar Lunde

Leif Petter Madsen WIKBORG, REIN & Co.

Bjørn Rustad Nilssen Statens Kartverk

William Peter Nordan ADVOKATFIRMA SIMONSEN VOGT WIIG

Tore Tosse Notoy PwC Norway

Hege Oftedal PwC Norway

Ole Kristian Olsby
HOMBLE OLSBY ADVOKATFIRMA AS

Haldis Framstad Skaare STATENS KARTVERK

Ståle Skutle Arneson Advokatfirma Simonsen Vogt Wiig

Fredrik Sparre-Enger ADVOKATFIRMAET SELMER DA

Carina Strom HOMBLE OLSBY ADVOKATFIRMA AS

Svein Sulland

ADVOKATFIRMAET SELMER DA

Liss Sunde Advokatfirma Ræder DA

Ragnar Ulsund

Kai Sølve Urke WIKBORG, REIN & Co.

Oyvind Vagan The Bronnoysund REGISTER CENTER

Øystein Valanes Norwegian Seafood Council

OMAN

AL BUSAIDY MANSOOR JAMAL & CO.

MUSCAT ELECTRICITY
DISTRIBUTION COMPANY

Malcolm Abaza
Curtis Mallet - Prevost,
Colt & Mosle LLP

Zubaida Fakir Mohammed Al Balushi CENTRAL BANK OF OMAN (CBO)

Dali Al Habboub SNR DENTON & CO. Hamed Amur Al Hajri
OMAN CABLES INDUSTRY (SAOG)

Ahmed Al Khatib SASLO - SAID AL SHAHRY & PARTNERS

Al Waleed Al Kiyumi SNR DENTON & Co.

Shariffa Al Maskary
INFORMATION TECHNOLOGY
AUTHORITY

Hamood Al Rawahi SALEGAL

Eman Al Shahry SASLO - SAID AL SHAHRY & PARTNERS

Majid Al Toky
Trowers & Hamlins

Fatima Al-Sabahi TROWERS & HAMLINS

Mohammed Alshahri
MOHAMMED ALSHAHRI &
ASSOCIATES

Umaima Al-Wahaibi

Ahmed Amor Al Esry ERNST & YOUNG

Sahar Askalan SALEGAL

Sadaf Buchanan SNR DENTON & Co.

Francis D'Souza Raza Elahi

Jamie Gibson
Trowers & Hamlins

Sarah Glover

Justine Harding SNR DENTON & Co.

Davis Kallukaran
HORWATH MAK GHAZALI LLC

O.A. Kuraishy
HASAN JUMA BACKER

TRADING & CONTRACTING
P.E. Lalachen MJ
KHALIFA AL HINAI ADVOCATES &

LEGAL CONSULTANCY
Pushpa Malani
PWC OMAN

Yashpal Mehta

Githa Nair Curtis Mallet - Prevost, Colt & Mosle LLP

Ali Naveed Arshad SASLO - SAID AL SHAHRY & PARTNERS

Ahmed Naveed Farooqui
OMAN CABLES INDUSTRY (SAOG)

Farah Ourabah SALEGAL

Bruce Palmer
Curtis Mallet - Prevost,
Colt & Mosle LLP

Raghavendra Pangala

SEMAC & PARTNERS LLC

Dhanalakshmi Pillai Perumal

SNR DENTON & Co.

Maria Mariam Rabeaa Petrou
SASLO - SAID AL

SHAHRY & PARTNERS
Paul Sheridan
SNR DENTON & Co.

Nick Simpson SNR DENTON & CO. Yasser Taqi SNR DENTON & Co.

Roy Thomas
OMAN CABLES INDUSTRY (SAOG)

Rajesh Vaidyanathan KHIMJI RAMDAS

PAKISTAN

MAFRSK LINE

PORT LINE SHIPPING & LOGISTIC

PUNJAB BAR COUNCIL

Ghulam Abbas LAND REGISTRY

Zaheer Abbas Chughtai QAISER & ABBAS ATTORNEYS & CORPORATE COUNSELLORS

Mahmood Abdul Ghani Mahmood Abdul Ghani & Co.

Umer Abdullah ABDULLAH & HUSSAIN

Imran Ahmad State Bank of Pakistan

Khalil Ahmad Karım Chamber

Nadeem Ahmad
ORR, DIGNAM & Co. ADVOCATES

Taqi Ahmad
A.F. FERGUSON & CO.,
CHARTERED ACCOUNTANTS, A
MEMBER FIRM OF PWC NETWORK

Zahra Ahmad EBRAHIM HOSAIN, ADVOCATES

AND CORPORATE COUNSEL

Munir Ahmad Bhatti

Munir Bhatti Law Associates Akhtiar Ahmed State Bank of Pakistan

Ijaz Ahmed IJAZ AHMED & ASSOCIATES

Mansoor Ahmed
BOARD OF REVENUE

Scanning Unit
Salahuddin Ahmed
MCAS&W Law Associates

Waqar Ahmed Jamil Ahmed Khan ERECTION ENGINEERS

AND CONTRACTORS

Majid Ahmed Khan
ERECTION ENGINEERS
AND CONTRACTORS

Abbas Ali ERNST & YOUNG Ashraf Ali

ABRAHAM & SARWANA
Tabassum Ali
TMT Law SERVICES
Liagat Ali Dolla

SECURITIES AND EXCHANGE COMMISSION Ayoob Ali Pathan EXCISE, TAXATION &

NARCOTICS DEPARTMENT Syed Ali Zafar MANDVIWALLA & ZAFAR

Ali Ameel Malik
Parvez & Company

Armughan Ashfaq Surridge & Beecheno

Ejaz Ashraf Ashraf & Ashraf Law FIRM

Shahzad Ashraf Ashraf & Ashraf Law Firm Zeeshan Ashraf Meer MEER & HASAN

Jam Asif Mejmood Ahmed & Qazi

Zarina Aslam *Авканам & Sarwana*

Ambreen Atta Jahanzeb Awan KHALID ANWER & Co.

Anum Azhar SAAD RASOOL LAW ASSOCIATES

Shaheryar Aziz A.F. Ferguson & Co., CHARTERED ACCOUNTANTS, A MEMBER FIRM OF PWC NETWORK

Nadeem Babar BABAR BUILDERS & DEVELOPERS

Fawad Baluch
KHALID ANWER & Co.

Hasan Hameed Bhatti Huzaima Bukhari

HUZAIMA & IKRAM

Waheed Chaudhary LEGIS INN ATTORNEYS & CORPORATE CONSULTANTS

Muhammad Saifullah Chaudhry DEVELOPMENT IMPACT SOLUTIONS (SMC-PVT) LTD.

Salman Chima CHIMA & IBRAHIM

Khurram Shehzad Chughtai Jus & REM

Faisal Daudpota KHALID DAUDPOTA & Co.

Junaid Daudpota KHALID DAUDPOTA & Co.

Diana Dsouza Datacheck Pvt. Ltd.

Huma Ejaz Zaman *Mandviwalla & Zafar*

Mahwish Elahi *Авканам & Sarwana*

Hashim Arshad Faruqui Surridge & Beecheno

Aman Ghanchi Unilever Pakistan Limited

Asma Ghayoor SINDH BUILDING CONTROL AUTHORITY

Syed Yadullah Haider MEINHARDT PAKISTAN PVT. LTD.

Asma Hameed Khan
Surridge & Beecheno

Ikramul Haq *Huzaima & Ikram*

Salman Haq ERNST & YOUNG

Qamar Hashmat Hashmat Law Associates

Khalil Hashmi Synthetic Products Enterprises Limited

Saim Hashmi AHMED & QAZI

Faiz Hassan LAND RECORD MANAGEMENT INFORMATION SYSTEM

Jawad Hassan Hassan, Qureshi & Mamdot

Mohammad Hassan Bakshi Association of Builders and Developers of Pakistan (ABAD) Dilawar Hussain
DS Engineering Services

Muhammad Hussain

Riaz Hussain Rizvi Mass Consultant

Ahmad Hyder LAHORE CHAMBER OF COMMERCE AND INDUSTRY (LCCI)

Rashid Ibrahim
A.F. FERGUSON & CO.,
CHARTERED ACCOUNTANTS, A
MEMBER FIRM OF PWC NETWORK

Saman Rafat Imtiaz THE LAW OFFICES OF SAMAN R. IMTIAZ

Zafar Iqbal
AZIMUDDIN LAW ASSOCIATES

Fiza Islam
LEGIS INN ATTORNEYS &
CORPORATE CONSULTANTS

Muzaffar Islam Legis Inn Attorneys & Corporate Consultants

Sidrah Jameel Mandviwalla & Zafar

Saila Jamshaid SECURITIES AND EXCHANGE COMMISSION

Tariq Nasim Jan
DATACHECK PVT. LTD.
Assad Ullah Jaral

AUJ LAWYERS

Majid Jehangir
FAM & PARTNERS

Bilal Kashmiri ADIL & BILAL

Nadim Kausar LALI, MORRIS SR. NADIM & Co.

Habib Kazi

KHALID ANWER & Co.

Aftab Ahmed Khan

Surridge & Beecheno
Haider Ali Khan

RIZVI AND RIZVI
Mudassir Khan

DA AFGHANISTAN BANK Fariyal Khizar

Yousaf Khosa RIAA BARKER GILLETTE Misbah Kokab

Misbah Kokab TMT Law Services

Ali Abbas Lali SAAD RASOOL LAW ASSOCIATES

Husnain Lotia SLA Associates

Faisal Mahmood Mahmood Abdul Ghani & Co.

Jawwad Rafique Malik PUNJAB BOARD OF REVENUE

Mohsin Malik

BUILDERS ASSOCIATES PVT. LTD.

Arshad Malik Awan MALIK NOOR MUHAMMAD AWAN & AMA LAW ASSOCIATES

Abdul Manan RIAA BARKER GILLETTE

Zara Mandiwalla *Mandviwalla & Zafar*

Sidra Mansur Securities and Exchange Commission

Shahbano Masud Hassan, Qureshi & Mamdot Rashid Rahman Mir Rahman Sarfaraz Rahim Iqbal Rafiq - member of Russell Bedford International

Waqqas Mir Mohsin Tayabaly & Co.

Abdul Moeez MEINHARDT PAKISTAN PVT. LTD.

Atif Mufassir DELOITTE YOUSUF ADIL, CHARTERED ACCOUNTANTS

Rana Muhammad Rana IJAZ & PARTNERS Syed Muhammad Ijaz

Huzaıмa & Іккам Anwar Kashif Mumtaz

SAIDUDDUN & CO.

Faiza Muzaffar Legis Inn Attorneys & Corporate Consultants

Naeemuddin N. A. Siddiqui ZCL-ZIAUDDIN AHMED & COMPANY (PVT) LIMITED

Saqib Naseer A.F. Ferguson & Co., CHARTERED ACCOUNTANTS, A MEMBER FIRM OF PWC NETWORK

Faryal Nazir EBRAHIM HOSAIN, ADVOCATES AND CORPORATE COUNSEL

Shahid Bhatti Orion Orion

Nawaz Osmani A. Nawaz Osmani Law Associates

Owais Patel DATACHECK PVT. LTD.

Anees Ahmed Pechuho *Abraham & Sarwana*

Ahmad Pervez Mizra Architects Afilliation

Khushbakht Qaiser Qaiser & Abbas Attorneys & Corporate Counsellors

Zarfishan Qaiser QAISER & ABBAS ATTORNEYS & CORPORATE COUNSELLORS

Fayez Qamar Rasheed CKR & ZIA

Adnan Qureshi Qureshi Law Associates

Haider Qureshi HASSAN, QURESHI & MAMDOT

Khalid A. Rahman Surridge & Beecheno

Zaki Rahman Ebrahim Hosain, Advocates AND Corporate Counsel

Rai Muhammad Saleh Azam Azam & Rai Advocates & Legai Consultants

Ameeruddin Rana Abraham & Sarwana

Bilal Rana Kazmi and Rana

Mobeen Rana Mazar Iqbal Ranja

Saad Rasool Saad Rasool Law Associates

Khurram Raza CKR & ZIA Tayyab Raza TMT LAW SERVICES Abdur Razzaq Qamar Abbas & Co.

Taffazul Haider Rizvi RIZVI AND RIZVI

Saad Saboor ERNST & YOUNG

Ahmed Saeed
SAAD RASOOL LAW ASSOCIATES

Farooq Saeed FAJAR INC.

Rana Sajjad Rana IJAZ & PARTNERS

Aftab Salahuddin Ernst & Young

Muhammad Saleem Iqbal Winston & Saleem

Jawad A. Sarwana *Abraham & Sarwana* Hafiz Adnan Sarwar

WINSTON & SALEEM

Mohammad Ali Seena

Surridge & Beecheno
Sved Mansoor Ali Sha

HIGH COURT

Huma Shah Sheikh Shah Rana & IJaz

Zulfiqar Shah LAND RECORD MANAGEMENT

Information System

Muhammad Shahid
Synthetic Products
Enterprises Limited

Arshad Shehzad

Adnan Sheikh
AKRAM SHEIKH LAW ASSOCIATES

Muneeb Admed Sheikh
Mandviwalla & Zafar

Barrister Sherjeel

AKRAM SHEIKH LAW ASSOCIATES

Zafar Sherwani SINDH HIGH COURT

Muhammad Siddique SECURITIES AND EXCHANGE COMMISSION

Mian Hamdoon Subhani
M.H.S. ASSOCIATES

Namdar Subhani
PUNJAB LAW & PARLIAMENTARY
AFFAIRS DEPARTMENT

Fawad Sufi AND ASSOCIATES

Khaled Suleman Chima Сніма & Івканім

Waqas Ahmed Tamimi
DELOITTE YOUSUF ADIL,
CHARTERED ACCOUNTANTS

Mahmood Masood Tammana

Ahmed Tauqueer ENVIRONMENTAL PROTECTION AGENCY

Saud ul-Hassan ERNST & YOUNG

Chaudhary Usman
EBRAHIM HOSAIN, ADVOCATES
AND CORPORATE COUNSEL

Hafiz Waqar Ahmed ERNST & YOUNG Mehek Zafar MANDVIWALLA & ZAFAR

Muneeb Zafar
ZAFAR & ASSOCIATES I.I.P

Murtaza Zahoor CKR & ZIA

Hussain Tahir Zaidi Abdullah & Hussain

Syed Zeeshan Ali ERNST & YOUNG

PALAU

WESTERN CAROLINE TRADING CO.

Alfia Alfonso
SMALL BUSINESS DEVELOPMENT
CENTER (SBDC)

Kenneth Barden
ATTORNEY-AT-LAW

Kassi Berg THE PACIFIC DEVELOPMENT LAW GROUP

Tito Cabunagan
PALAU PUBLIC UTILITY
CORPORATION

Anthony Frazier

Ltelatk LT Fritz SMALL BUSINESS DEVELOPMENT CENTER (SBDC)

Larry Goddard
THE PACIFIC DEVELOPMENT
LAW GROUP

Wilbert Kamerang
PALAU SHIPPING COMPANY, INC.

Mouias Kangichi Koror State Government

Ramsey Ngiraibai KOROR PLANNING AND ZONING OFFICE

David O'Brien
SENATE OF THE REPUBLIC OF PALAU

William L. Ridpath
WILLIAM L. RIDPATH,
ATTORNEY-AT-LAW (AMCIT)

V. Tikei Sbal FINANCIAL INSTITUTIONS COMMISSION

Ken Sugiyama PALAU PUBLIC UTILITY CORPORATION

Sylcerius Tewalei Bureau of Labour

Lynna Thomas
PALAU ENVIRONMENTAL
OUALITY PROTECTION BOARD

Ann Tirso Palau Land Registry

PANAMA

DE OBALDIA Y GARCIA DE PAREDES

Alejandro Alemán ALFARO, FERRER & RAMÍREZ Aristides Anguizola

MORGAN & MORGAN

Mercedes Araúz de Grimaldo

MORGAN & MORGAN

Francisco Arias G.

Morgan & Morgan

Khatiya Asvat
PATTON, MORENO & ASVAT

Francisco A. Barrios G. PWC PANAMA Gustavo Adolfo Bernal

ETESA
Klaus Bieberach Schriebl
ERNST & YOUNG

Luis Carlos Bustamante PANAMÁ SOLUCIONES LOGÍSTICAS INT. - PSLI Giovanna Cardellicchio APC Buró SA

José Carrizo Durling Morgan & Morgan

Luis Chalhoub
ICAZA, GONZALEZ-RUIZ & ALEMAN

Julio Cesar Contreras III AROSEMENA NORIEGA & CONTRERAS

Gonzalo Córdoba APC Buró SA

Juan Carlos Croston Manzanillo International Terminal Operator MIT

Eduardo De Alba Arias, Fábrega & Fábrega

Claudio De Castro Arias, Fábrega & Fábrega

Felipe Escalona GALINDO, ARIAS & LÓPEZ

Michael Fernandez
CAPAC (CÁMARA PANAMEÑA
DE LA CONSTRUCCIÓN)

Enna Ferrer ALFARO, FERRER & RAMÍREZ

Angie Guzmán Morgan & Morgan

Edgar Herrera GALINDO, ARIAS & LÓPEZ

Cristina Lewis de la Guardia GALINDO, ARIAS & LÓPEZ

Ivette Elisa Martínez Saenz PATTON, MORENO & ASVAT

Olmedo Miranda B.

AROSEMENA NORIEGA &

Erick Rogelio Muñoz Sucre, Arias & Reyes

Hassim Patel PwC Panama

Mario Rognoni

AROSEMENA NORIEGA &

Nelson E. Sales
ALFARO, FERRER & RAMÍREZ

Mayte Sánchez González Morgan & Morgan

Daniel Sessa GALINDO, ARIAS & LÓPEZ

Yinnis Solís de Amaya Union

FENOSA - EDEMET - EDECHI

Natasha Sucre FIABCI, THE INTERNATIONAL REAL ESTATE FEDERATION

Hermes Tello
ELECTROMECHANICAL
CONSULTING GROUP

Ramón Varela Morgan & Morgan

Gabriela Vasquez
GALINDO, ARIAS & LÓPEZ

Jorge Ventre PATTON, MORENO & ASVAT

PAPUA NEW GUINEA

CREDIT & DATA BUREAU LIMITED

PNG PORTS CORPORATION LTD.

PwC Papua New Guinea

Paul Barker Consultative Implementation & Monitoring Council Simon Bendo Department of Lands and Physical Planning

lan Clarke GADENS LAWYERS

Greta Cooper GADENS LAWYERS

Paul Cullen

GADENS LAWYERS

Anthony Frazier

Gibson Geroro LEAHY LEWIN NUTLEY SULLIVAN

Lea Henao STEAMSHIPS TRADING COMPANY LTD. Clarence Hoot

INVESTMENT PROMOTION AUTHORITY

Joshua Hunt Gadens Lawyers

Samuel James Investment Promotion Authority

Thompson Kama Master Freelance Services

Steven Kami S & L KAMI CONSULTANTS LTD.

Jack Kariko
INVESTMENT PROMOTION
AUTHORITY

Timothy Koris PNG Power LTD.

Kristophe Kup Ninai Lawyers

John Leahy LEAHY LEWIN NUTLEY SULLIVAN

Doug Mageo PNG Power LTD. Greg Manda

Greg Manda Greg Manda Lawyers

Stephen Massa *GADENS LAWYERS* Steve Patrick

Gadens Lawyers

Daroa Peter

Investment Promotion
Authority

Lou Pipi NCDC Municipality

Nancy Pogla
ALLENS LINKLATERS

Ivan Pomaleu
Investment Promotion
Authority

Greg Runnegar
PACIFIC ARCHITECTS CONSORTIUM

Ian Shepherd ASHURST LLP

Lilian Sukot PNG Power LTD.

Thomas Taberia
LEAHY LEWIN NUTLEY SULLIVAN

Thomas Tarabu

INVESTMENT PROMOTION

AUTHORITY

Alex Tongayu Investment Promotion Authority

Stuart Wilson LCS ELECTRICAL & MECHANICAL CONTRACTORS

Veronica Yobone Randy GREG MANDA LAWYERS

PARAGUAY

Magalí Rodríguez Alcalá BERKEMEYER, ATTORNEYS & COUNSELORS

Perla Alderete Vouga Abogados

Enrique Benitez BDO Auditores Consultores

Maximo Gustavo Benitez Gimenez SUPERINTENDENCIA DE BANCOS - BCP

Alex Berkemeyer
BERKEMEYER, ATTORNEYS &
COUNSELORS

Hugo T. Berkemeyer BERKEMEYER, ATTORNEYS & COUNSELORS

Esteban Burt

PERONI, SOSA, TELLECHEA, BURT & NARVAJA, MEMBER OF LEX MUNDI

Carlos Cañete
BDO Auditores Consultores

Pedro Cuevas Administración Nacional de Electricidad

Sergio Dejesus Kemper – Dejesus & Pangrazio Abogados y Consultores

Paolo Doria Peroni, Sosa, Tellechea, Burt & Narvaja, member of Lex Mundi

Natalia Enciso Benitez

Bruno Fiorio Carrizosa FIORIO, CARDOZO & ALVARADO

Juan Bautista Fiorio Gimenez FIORIO, CARDOZO & ALVARADO

Edgardo Fleitas ABC Consultores

Néstor Gamarra SERVIMEX SACI

Liliana Maria Giménez de Castillo

Dirección General de los Registros Públicos

Jorge Guillermo Gomez PwC Paraguay

Lourdes Gonzalez Dirección General de los REGISTROS PÚBLICOS

Nadia Gorostiaga PwC Paraguay

Sigfrido Gross Brown
ESTUDIO JURIDICO GROSS BROWN

Carl Gwynn Gwynn & Gwynn - Legal Counsellors

Norman Gwynn Supreme Court of Justice

Manfred Heyn FERRERE ABOGADOS

Christian Kemper Kemper – Dejesus & Pangrazio Abogados y Consultores

Gabriel Lamas
ONIX SACI CONSULTING +
ENGINEERING

Pablo Livieres Guggiari Estudio Jurídico Livieres Guggiari

Nestor Loizaga FERRERE ABOGADOS

Oscar A. Mersan Galli Mersan Abogados María Esmeralda Moreno Rodríguez Alcalá Moreno Ruffinelli & Asociados

Gustavo Olmedo OLMEDO ABOGADOS

Anibal Pangrazio
KEMPER – DEJESUS & PANGRAZIO
ABOGADOS Y CONSULTORES

Rocío Penayo Moreno Ruffinelli & Asociados

Yolanda Pereira
BERKEMEYER, ATTORNEYS &
COUNSELORS

María Antonia Ramírez de Gwynn Gwynn & Gwynn - Legal Counsellors

Adolfo Rautenberg FIORIO, CARDOZO & ALVARADO

Veronica Recalde Kemper – Dejesus & Pangrazio Abogados y Consultores

Mauricio Salgueiro Vouga Abogados

Ruben Taboada PwC Paraguay

Ninfa Rolanda Torres de Paredes AGENCIA PAREDES

Maria Gloria Triguis Gonzalez
BERKEMEYER, ATTORNEYS &
COUNSELORS

Emmanuel Trulls
FERRERE ABOGADOS

Andres Vera
Vouga Abogados

Walter Vera Vouga Abogados

Carlos Vouga Vouga Abogados

Rodolfo Vouga Muller Vouga Abogados

Roberto Vuyk

Codas Vuyk SA

PFRU

Guillermo Acuña Roeder RUBIO LEGUÍA NORMAND

Fanny Aguirre
ESTUDIO ALVAREZ CALDERON

Walter Aguirre
Aguirre Abogados & Asesores

Marco Antonio Alarcón Piana ESTUDIO LUIS ECHECOPAR GARCÍA SRI

Alfonso Alvarez Calderón

Guilhermo Auler

Brian Avalos PAYET, REY, CAUVI, PÉREZ ABOGADOS Arelis Avila Tagle

CONUDE

Maritza Barzola Russell Bedford Perú - Member of Russell

BEDFORD INTERNATIONAL
Stephany Giovanna Bravo de
Rueda Arce

RANSA COMERCIAL SA Cristian Calderon ADEX

Renzo Camaiora

GALLO BARRIOS PICKMANN

Maria Alejandra Cano Mujica AGUIRRE ABOGADOS & ASESORES

Alfredo Cardona

Ursula Caro

SUNARP

RUBIO LEGUÍA NORMAND

Norka Chirinos La Torre

Alvaro Chuquipiondo
BARRIOS & FUENTES ABOGADOS

Sandra Copacondori
BARRIOS & FUENTES ABOGADOS

Tomas Cosco Russell Bedford Perú - Member of Russell Bedford International

Ricardo de la Piedra ESTUDIO OLAECHEA, MEMBER OF LEX MUNDI

Jose Dedios PAYET, REY, CAUVI, PÉREZ ABOGADOS

Pierre Alexander Duobert Abarca PIZARRO, BOTTO & ESCOBAR ABOGADOS

Alex Espinoza

Maria del Pilar Falcon Castro ESTUDIO LLONA & BUSTAMANTE ABOGADOS

Fiama Fernandez Saldamando CONUDFI

Luis Fuentes
BARRIOS & FUENTES ABOGADOS

Julio Gallo Gallo Barrios Pickmann

Alfredo Gastañeta García Sayán Abogados

Maria Alejandra Giufra Chavez ESTUDIO LLONA & BUSTAMANTE ABOGADOS

Diego Gomez

BARRIOS & FUENTES ABOGADOS

Rafael Gonzales
BARRIOS & FUENTES AROGADOS

Carlos Hernández Ladera RANSA COMERCIAL SA Jose Antonio Honda

ESTUDIO OLAFCHFA.

MEMBER OF LEX MUNDI
Diego Huertas del Pino

BARRIOS & FUENTES ABOGADOS

César Ballón Izquierdo

RANSA COMERCIAL SA

Alexandra Lemke

Gonzalo Leo
BARRIOS & FUENTES ABOGADOS

Juan Carlos Leon Siles ADEX Luigi Lindley

EXPERIAN PERÚ SAC German Lora PAYET, REY, CAUVI, PÉREZ AROGADOS

Cesar Luna Victoria Rubio Leguía Normand

Milagros Maravi Sumar *Ruвіо Legula Normand* Orlando Marchesi

PWC PFRU

Jesús Matos ESTUDIO OLAECHEA, MEMBER OF LEX MUNDI

Alejandro Medina SUPERINTENDENCY OF BANKING, INSURANCE AND PRIVATE PENSION FUND ADMINISTRATOR

Gino Menchola PwC Peru

Hugo Mendez

AGUIRRE ABOGADOS & ASESORES

Juan Antonio Morales Bermudes CONUDFI

Diego Muñiz ESTUDIO OLAECHEA, MEMBER OF LEX MUNDI

Alexandra Orbezo REBAZA, ALCÁZAR & DE LAS CASAS ABOGADOS FINANCIEROS

Ariel Orrego-Villacorta
BARRIOS & FUENTES ABOGADOS

Cristina Oviedo PAYET, REY, CAUVI, PÉREZ ABOGADOS

Max Panay Cuya SUNARP

Verónica Perea BARRIOS & FUENTES ABOGADOS

Lucianna Polar ESTUDIO OLAECHEA, MEMBER OF LEX MUNDI

Juan Manuel Prado Bustamante ESTUDIO LLONA & BUSTAMANTE ABOGADOS

Maribel Príncipe Hidalgo RUBIO LEGUÍA NORMAND

María José Puertas Gallo Barrios Pickmann

Rafael Puiggros DELMAR UGARTE ABOGADOS

Cesar Puntriano PwC Peru

Bruno Marchese Quintana RUBIO LEGUÍA NORMAND

Fernando M. Ramos BARRIOS & FUENTES ABOGADOS

Alonso Rey Bustamante PAYET, REY, CAUVI, PÉREZ ABOGADOS

José Miguel Reyes Barrios & Fuentes Abogados

Andrea Rieckhof GALLO BARRIOS PICKMANN

Rossana Rodriguez GARCÍA SAYÁN ABOGADOS

Erick Rojas Cámara Peruana de La Construcción

Martin Ruggiero PAYET, REY, CAUVI, PÉREZ ABOGADOS

Felix Arturo Ruiz Sanchez RUBIO LEGUÍA NORMAND

Carolina Sáenz Rubio Leguía Normand

Carolina Salcedo ESTUDIO MUÑIZ, RAMIREZ, PEREZ-TAIMAN & OLAYA

Adolfo Sanabria Mercado García Sayán Abogados

Raúl Sanchez

BARRIOS & FUENTES ABOGADOS

Victor Scarsi Luz DEL SUR

Martin Serkovic ESTUDIO OLAECHEA, MEMBER OF LEX MUNDI

Claudia Sevillano
PIZARRO, BOTTO &
ESCOBAR ABOGADOS

Hugo Silva Rodrigo, Elías, Medrano Abogados

Ricardo P. Silva Estudio Muñiz, Ramirez, Perez-Taiman & Olaya

Carla Sinchi PAYET, REY, CAUVI, PÉREZ ABOGADOS

Mario Solari Zerpa SUNARP

Enrique Soto ADEX

Jose Steck
NPG ABOGADOS

Edmundo Taboada

BARRIOS & FUENTES ABOGADOS

Carlos Tapia NPG ABOGADOS

Xenia Tello ESTUDIO OLAECHEA, MEMBER OF LEX MUNDI

Jack Vainstein
VAINSTEIN & INGENIEROS SA

Mitchell Alex Valdiviezo Del Carpio RUBIO LEGUÍA NORMAND

Evelyn Vargas ESTUDIO OLAECHEA, MEMBER OF LEX MUNDI

Rosa Vera

AGUIRRE ABOGADOS & ASESORES

Manuel Villa-García ESTUDIO OLAECHEA, MEMBER OF LEX MUNDI

Rafael Villaran ESTUDIO LUIS ECHECOPAR GARCÍA SRI

Agustín Yrigoyen

García Sayán Abogados

Sabino Zaconeta Torres

ASOCIACIÓN PERUANA DE

AGENTES MARÍTIMOS

PHILIPPINES

Arveen Agunday Castillo Laman Tan Pantaleon & San Jose

Rosario Carmela Asutria SEC

Francis Avellana BAP CREDIT BUREAU, INC.

Juan B. Santos REPUBLIC OF THE PHILIPPINES SOCIAL SECURITY SYSTEM

Joanne Babon Follosco Morallos & Herce

Manuel Batallones
BAP CREDIT BUREAU, INC.

Vera Marie Bautista SyCIP SALAZAR HERNANDEZ & GATMAITAN

Paolo Bernardo ROMULO, MABANTA, BUENAVENTURA, SAYOC & DE LOS ANGELES, MEMBER OF LEX MUNDI

Jose A. Bernas BERNAS LAW Pearl Grace Cabali PUYAT JACINTO SANTOS LAW OFFICE

Juan Arturo Iluminado Cagampang de Castro De CASTRO & CAGAMPANG-DE CASTRO LAW FIRM

Brian Calinao
Texas Instruments

Justina Callangan

Mylene Capangcol DEPARTMENT OF ENERGY

Ruben Gerald Capones SYCIP SALAZAR HERNANDEZ & GATMAITAN

Domingo Castillo SYCIP SALAZAR HERNANDEZ & GATMAITAN

Joseph Omar A. Castillo PUYAT JACINTO SANTOS LAW OFFICE

Kenneth L. Chua Quisumbing Torres, MEMBER FIRM OF BAKER & MCKENZIE INTERNATIONAL

Roselle Craig

ISLA LIPANA & Co.

Diwata D. de Leon Castillo Laman Tan Pantaleon & San Jose

Emerico O. de Guzman Angara Abello Concepcion Regala & Cruz Law Offices (ACCRALAW)

Richard De La Cruz Ultralite Electrical Company Inc.

Emilio S. De Quiros Jr. REPUBLIC OF THE PHILIPPINES SOCIAL SECURITY SYSTEM

Anthony Dee SyCip Salazar Hernandez & Gatmaitan

Rafael del Rosario Romulo, Mabanta, BUENAVENTURA, SAYOC & DE LOS ANGELES, MEMBER OF LEX MUNDI

Mark Kevin Dellosa SYCIP SALAZAR HERNANDEZ & GATMAITAN

Jenny Jean Domino SYCIP SALAZAR HERNANDEZ & GATMAITAN

Colonel Jesus Fernandez Local Government of Quezon City

Francis Ferrer EMS COMPONENTS ASSEMBLY, INC.

Rachel Follosco
FOLLOSCO MORALLOS & HERCE

Florida Fomaneg ISLA LIPANA & Co.

Catherine Franco QUISUMBING TORRES, MEMBER FIRM OF BAKER & MCKENZIE INTERNATIONAL

Pablito Lito Freo Powerloops

Enrique Galang Castillo Laman Tan Pantaleon & San Jose

Geraldine S. Garcia
FOLLOSCO MORALLOS & HERCE

Vicente Gerochi IV SYCIP SALAZAR HERNANDEZ & GATMAITAN

George Matthew Habacon SYCIP SALAZAR HERNANDEZ & GATMAITAN

Judy Hao Angara Abello Concepcion Regala & Cruz Law Offices (ACCRALAW)

Tadeo F. Hilado Angara Abello Concepcion REGALA & CRUZ LAW OFFICES (ACCRALAW)

Nancy Joan M. Javier Javier Law

Rafael Khan Siguion Reyna Montecillo & Ongsiako

Hiyasmin Lapitan SYCIP SALAZAR HERNANDEZ & GATMAITAN

Everlene Lee Angara Abello Concepcion Regala & Cruz Law Offices (ACCRALAW)

Innah Lim Romulo, Mabanta, Buenaventura, Sayoc & de los Angeles, member of Lex Mundi

Herbert M. Bautista LOCAL GOVERNMENT OF OUEZON CITY

Katrina Michelle Mancao Quasha Ancheta Pena & Nolasco

Enriquito J. Mendoza ROMULO, MABANTA, BUENAVENTURA, SAYOC & DE LOS ANGELES, MEMBER OF LEX MUNDI

Maria Teresa Mercado-Ferrer SYCIP SALAZAR HERNANDEZ & GATMAITAN

Marianne Miguel SyCip Salazar Hernandez & GATMAITAN

Jose Salvador Mirasol ROMULO, MABANTA, BUENAVENTURA, SAYOC & DE LOS ANGELES, MEMBER OF LEX MUNDI

Jesusito G. Morallos FOLLOSCO MORALLOS & HERCE

Maria Christina Ortua SyCIP SALAZAR HERNANDEZ & GATMAITAN

Ma. Milagros Padernal Uy Singson Abella & Co.

Nicanor N. Padilla SIGUION REYNA MONTECILLO & ONGSIAKO

Ma. Patricia Paz SyCip Salazar Hernandez & GATMAITAN

Maybellyn Pinpin-Malayo ISLA LIPANA & Co.

Revelino Rabaja ISLA LIPANA & Co.

Frederika Rentoy LOCAL GOVERNMENT OF QUEZON CITY

Elaine Patricia S. Reyes-Rodolfo Angara Abello Concepcion REGALA & CRUZ LAW OFFICES (ACCRALAW)

Ruben Gerald Ricasata PUYAT JACINTO SANTOS LAW OFFICE Ricardo J. Romulo Romulo, Mabanta, Buenaventura, Sayoc & de los Angeles, member of Lex Mundi

Patrick Henry Salazar Quisumbing Torres, MEMBER FIRM OF BAKER & MCKENZIE INTERNATIONAL

Rowena Fatima Salonga PUYAT JACINTO SANTOS LAW OFFICE

Neptali Salvanera Angara Abello Concepcion Regala & Cruz Law Offices (ACCRALAW)

Ethel San Juan EMS COMPONENTS ASSEMBLY, INC.

Amando Tetangco Jr.
BANGKO SENTRAL NG PILIPINAS

Roland Glenn Tuazon Romulo, Mabanta, Buenaventura, Sayoc & de los Angeles, member of Lex Mundi

Isagani, Jr. Versoza Local Government of Quezon City

Priscela Verzonilla LOCAL GOVERNMENT OF QUEZON CITY

Redentor C. Zapata Quasha Ancheta Pena & Nolasco

Gil Roberto Zerrudo Quisumbing Torres, MEMBER FIRM OF BAKER & MCKENZIE INTERNATIONAL

POLAND

BANK ZACHODNI WBK SA

ECE Projektmanagement Polska Sp. z o.o.

ENERGY REGULATORY OFFICE

Naprawa Kabli Energetycznych Andrzej Rogowski

Wojciech Andrzejewski Kancelaria Prawna Piszcz, Norek i Wspólnicy sp.k.

Katarzyna Jadwiga Babicka WINDMILL GĄSIEWSKI & ROMAN LAW OFFICE

Andrzej Balicki

DLA PIPER WIATER SP.K.

Michał Barłowski

WARDYŃSKI & PARTNERS

Justyna Bartnik Morawski & Partners Law Firm

Michal Białobrzeski HOGAN LOVELLS (WARSZAWA) LLP

Paulina Blukacz Ministry of Finance

Joanna Bugajska *Jamp*

Rafał Burda

DLA PIPER WIATER SP.K.

Małgorzata Chruściak

CMS CAMERON MCKENNA

Agnieszka Czarnecka KPT Tax Advisors

Katarzyna Czwartosz White & Case

Michał Dąbrowski Ministry of Justice

Aleksandra Danielewicz DLA PIPER WIATER SP.K.

Andrzej Dmowski Russell Bedford Poland Sp. z o.o. - Member of Russell Bedford International

Bartosz Draniewicz Kancelaria Prawa Gospodarczego i Ekologicznego dr Bartosz Draniewicz

Patryk Filipiak ZIMMERMAN FILIPIAK RESTRUKTURYZACJA SA

Marek Firlej Ministry of Finance

Maciej Geromin Allerhand Institute

Michał Gliński Wardyński & Partners

Rafał Godlewski Wardyński & Partners

Rafał Góralczyk BNT Neupert Zamorska & Partnerzy Sp.J.

Jaromir Grabowski Wojewòdzki Inspektorat Nadzoru Budowlanego w Warszawie

Bartosz Groele

ALLERHAND INSTITUTE

Dominik Gruca WINDMILL GĄSIEWSKI & ROMAN LAW OFFICE

Andrzej Grześkiewicz Gridnet

Maciej Grzeszczyk KPT TAX Advisors

Monika Hartung
WARDYŃSKI & PARTNERS

Mariusz Hildebrand BIG INFOMONITOR SA

Marcin Hołówka Marcin HoŁówka

Łukasz Iwański *Ergonomix*

Michal Jadwisiak White & Case

Jakub Jędrzejak WKB WIERCINSKI, KWIECINSKI, BAEHR

Magdalena Kalińska WKB WIERCINSKI, KWIECINSKI, BAEHR

Mateusz Kalinski KANCELARIA PRAWA RESTRUKTURYZACYJNEGO I UPADLOSCIOWEGO TATARA I WSPOLPRACOWNICY

Karolina Kalucka DLA PIPER WIATER SP.K.

Aleksandra Kaminska *Dentons*

Tomasz Kański Sołtysiński Kawecki & Szlęzak

Iwona Karasek-Wojciechowicz JAGIELLONIAN UNIVERSITY

Mariusz Każuch Ministry of Finance

Zbigniew Korba DELOITTE DORADZTWO PODATKOWE SP. Z O.O.

Jacek Korzeniewski Baker & McKenzie

Aleksandra Kozlowska DLA PIPER WIATER SP.K. Adam Krolik
KANCELARIA PRAWA
RESTRUKTURYZACYJNEGO I
UPADLOSCIOWEGO TATARA
I WSPOLPRACOWNICY

Iga Kwasny Moore Stephens Central Audit Sp. z o.o.

Ewa Łachowska - Brol Wojciech Langowski MILLER CANFIELD

Katarzyna Lawinska BAKER & MCKENZIE

Konrad Piotr Lewandowski Maurice Ward & Co. Sp.z.o.o.

Agnieszka Lisiecka Wardyński & Partners

Tomasz Listwan Moore Stephens Central Audit Sp. z o.o.

Paweł Ludwiniak ELTECH

Jarosław Malicki RWE Stoen Operator Sp.

Ewa Malinowska REGIONAL COMMERCIAL COURT

Wojciech Marchwicki WARDYŃSKI & PARTNERS

Konrad Marciniuk MILLER CANFIELD Marta Marczak

MARCIN HOŁÓWKA Adam Marszałek DLA PIPER WIATER SP.K.

Agnieszka Marzec

Pawel Meus GIDE LOYRETTE NOUEL POLAND WARSAW

Tomasz Michalak Ministry of Finance

Tomasz Michalik MDDP MICHALIK DŁUSKA DZIEDZIC I PARTNERZY

Anna Miernik CLIFFORD CHANCE

Tomasz Milewski MILLER CANFIELD

Aleksandra Minkowicz-Flanek
DENTONS

Joanna Młot CMS CAMERON MCKENNA

Marcin Moj *Marcin HoŁówka*

Adam Morawski Morawski & Partners Law Firm

Grzegorz Namiotkiewicz CLIFFORD CHANCE

Michal Niemirowicz-Szczytt LEX IUVAT KANCELARIA RADCY PRAWNEGO MICHAL NIEMIROWICZ-SZCZYTT

Zygmunt Niewiadomski Warsaw School of Economics

Dominika Nowak

DLA PIPER WIATER SP.K.

Filip Opoka DLA PIPER WIATER SP.K.

Tomasz Ostrowski White & Case Mateusz Palian KANCELARIA PRAWA RESTRUKTURYZACYJNEGO I UPADLOSCIOWEGO TATARA I WSPOLPRACOWNICY

Krzysztof Pawlak SoŁtysiński Kawecki & Szlęzak

Agata Pawlak-Jaszczak Kancelaria Prawna Piszcz, Norek i Wspólnicy sp.k.

Tomasz Pietrzak Hogan Lovells (Warszawa) LLP

Malgorzata Pietrzak-Paciorek BAKER & MCKENZIE

Kamilla Piotrowska-Król TERRAMAR LTD.

Mariusz Purgał Tomasik, Pakosiewicz, Groele Adwokaci i Radcowie Prawni sp. p.

Bartłomiej Raczkowski *Raczkowski Paruch*

Piotr Sadownik GIDE LOYRETTE NOUEL POLAND WARSAW

Marek Sawicki DLA PIPER WIATER SP.K.

Karol Skibniewski SoŁtysiński Kawecki & Szlęzak

Michał Słoniewicz BIK

Michal Snitko-Pleszko BLACKSTONES

Marek Sosnowski GIDE LOYRETTE NOUEL POLAND WARSAW

Agnieszka Stodolna WINDMILL GĄSIEWSKI & ROMAN LAW OFFICE

Małgorzata Studniarek DLA PIPER WIATER SP.K.

Michał Subocz *White & Case*

Michal Suska Ergonomix

Jadwiga Szabat ECOVIS System REWIDENT SP. Z O.O.

Emil Szczepanik Ministry of Justice

Łukasz Szegda *Wardyński & Partners*

Marcelina Szwed DLA PIPER WIATER SP.K.

Maciej Szwedowski Squire Sanders Święcicki Krześniak sp.k.

Paulina Szymczak-Kamińska Raczkowski Paruch

Anna Tarasiuk HOGAN LOVELLS (WARSZAWA) LLP

Karol Tatara Kancelaria Prawa Restrukturyzacyjnego i Upadlosciowego Tatara i Wspolpracownicy

Dariusz Tokarczuk GIDE LOYRETTE NOUEL POLAND WARSAW

Ryszard Trykosko Polish Association of Civil Engineers

Mateusz Tusznio Wardyński & Partners Dominika Wagrodzka BNT NEUPERT ZAMORSKA & PARTNERZY SP. J.

Jakub Warnieło
KPT TAX ADVISORS

Emilia Waszkiewicz BAKER & MCKENZIE

Cezary Wernic

MINISTRY OF FINANCE

Jacek Wesołowski

IMMOFINANZ SERVICES POLAND LTD. Maciej Wesołowski

DLA PIPER WIATER SP.K.
Sebastian Wieczorek

DENTONS

Anna Wietrzyńska-Ciołkowska DLA PIPER WIATER SP.K.

Patrick Wilhelmsen Marcin Hołówka

Robert Windmill WINDMILL GĄSIEWSKI & ROMAN LAW OFFICE

Anna Wojciechowska WKB WIERCINSKI, KWIECINSKI, BAEHR

Steven Wood

BLACKSTONES

Anna Wyrzykowska WKB Wiercinski, Kwiecinski, Baehr

Edyta Zalewska GIDE LOYRETTE NOUEL POLAND WARSAW

Małgorzata Zamorska BNT Neupert Zamorska & Partnerzy Sp.J.

Agnieszka Ziółek CMS Cameron McKenna

Katarzyna Zukowska Wardyński & Partners

PORTUGAL

João Jacinto Tomé SA

Victor Abrantes
VICTOR ABRANTES INTERNATIONAL SALES AGENT

Bruno Andrade Alves

Joana Andrade Correia
RAPOSO BERNARDO & ASSOCIADOS

Luís Antunes LUFTEC – TÉCNICAS ELÉCTRICAS, LDA.

Filipa Arantes Pedroso Morais Leitão, Galvão Teles, Soares da Silva & Associados, MEMBER OF LEX MUNDI

Miguel Azevedo Garrigues Portugal SLP - Sucursal

João Banza PwC Portugal

Mark Bekker

DE NAVEGAÇÃO DE

PORTUGAL (AGEPOR)

Manuel P. Barrocas
BARROCAS ADVOGADOS

BEKKER LOGISTICA

Antonio Belmar da Costa

ASSOCIAÇÃO DOS AGENTES

Andreia Bento Simões Morais Leitão, Galvão Teles, Soares da Silva & Associados, MEMBER OF LEX MUNDI João Bettencourt da Camara CREDINFORMAÇÕES - EQUIFAX

João Cadete de Matos BANCO DE PORTUGAL

Susana Caetano PwC Portugal Inês Calor

SANTAREM MUNICIPALITY
Vitor Campos
NATIONAL LABORATORY FOR
CIVIL ENGINEERING - LNEC

Rui Capote PLEN - SOCIEDADE DE ADVOGADOS, RL

Fernando Cardoso da Cunha GALI MACEDO & ASSOCIADOS

João Carneiro Miranda & Associados

Petra Carreira Garrigues Portugal SLP - Sucursal

Jaime Carvalho Esteves PwC Portugal

Filipa Castanheira de Almeida Morais Leitão, Galvão Teles, Soares da Silva & Associados, MEMBER OF LEX MUNDI

Tiago Castanheira Marques

ABREU ADVOGADOS

Joana Correia
RAPOSO BERNARDO & ASSOCIADOS

Joaquim Correia Teixeira

EDP DISTRIBUIÇÃO - ENERGIA, SA

Maria de Lancastre Valente SRS Advogados

João Duarte de Sousa Garrigues Portugal SLP - Sucursai

Sara Ferraz Mendonça Morais Leitão, Galvão Teles, Soares da Silva & Associados, MEMBER OF LEX MUNDI

Ana Luisa Ferreira

ABREU ADVOGADOS

Sofia Ferreira Enriquez
RAPOSO BERNARDO & ASSOCIADOS

Rita Ferreira Lopes Morais Leitão, Galvão Teles, Soares da Silva & Associados, MEMBER OF LEX MUNDI

Nuno Gundar da Cruz Morais Leitão, Galvão Teles, Soares da Silva & Associados, Member de Lex Mundi

Tiago Lemos PLEN - SOCIEDADE DE ADVOGADOS, RL

Jorge Pedro Lopes POLYTECHNIC INSTITUTE OF BRAGANÇA

Tiago Gali Macedo
GALI MACEDO & ASSOCIADOS

Francisco Magalhães PWC PORTUGAL

Ana Margarida Maia MIRANDA & ASSOCIADOS

Carlos Pedro Marques EDP DISTRIBUIÇÃO - ENERGIA, SA

Frederica Marques-Pinto
RAPOSO BERNARDO & ASSOCIADOS

Catarina Medeiros

Francisco Melo SGOC Sousa Guedes, OLIVEIRA COUTO & ASSOCIADOS, Soc. ADVOGADOS R.L.

Patricia Melo Gomes Morais Leitão, Galvão Teles, Soares da Silva & Associados, MEMBER OF LEX MUNDI

Joaquim Luís Mendes GRANT THORNTON LLP

Andreia Morins PwC Portugal

Rita Nogueira Neto GARRIGUES PORTUGAL SLP - SUCURSAL

Catarina Nunes PwC Portugal

Eduardo Paulino Morais Leitão, Galvão Teles, Soares da Silva & Associados, MEMBER OF LEX MUNDI

João Branco Pedro National Laboratory for Civil Engineering - LNEC

Pedro Pereira Coutinho GARRIGUES PORTUGAL SLP - SUCURSAI

Pedro Catão Pinheiro
GALI MACEDO & ASSOCIADOS

Acácio Pita Negrão PLEN - SOCIEDADE DE ADVOGADOS, RL

Margarida Ramalho Associação de Empresas de Construção, Obras Públicas e Servicos

Ana Cláudia Rangel RAPOSO BERNARDO & ASSOCIADOS

Sara Reis

MIRANDA & ASSOCIADOS Maria João Ricou

CUATRECASAS, GONÇALVES
PEREIRA, RL (PORTUGAL)

Ana Robin de Andrade Morais Leitão, Galvão Teles, Soares da Silva & Associados, MEMBER OF LEX MUNDI

Filomena Rosa Instituto dos Registos e do Notariado

Pedro Rosa Garrigues Portugal SLP - Sucursal

César Sá Esteves SRS Advogados

Francisco Salgueiro

NEVILLE DE ROUGEMONT &

ASSOCIADOS

José Santos Afonso EDP Distribuição - Energia, SA

Filipe Santos Barata GÓMEZ-ACEBO & POMBO ABOGADOS, SLP SUCURSAL EM PORTUGAL

Ana Sofia Silva Cuatrecasas, Gonçalves Pereira, RL (Portugal)

Rui Silva PwC Portugal

João Silva Pereira Barrocas Advogados

Inês Sousa Godinho Gómez-Acebo & Pombo Abogados, SLP Sucursal em Portugal

Carmo Sousa Machado ABREU ADVOGADOS

PUERTO RICO (U.S.)

TRANSUNION DE PUERTO RICO Alfredo Alvarez-Ibañez O'Neill & Borges

Vicente Antonetti GOLDMAN ANTONETTI & CÓRDOVA LLC

Hermann Bauer O'Neill & Borges

Nicole Berio
O'Neill & Borges

Jorge Capó Matos O'Neill & Borges

Delia Castillo de Colorado REGISTRO DE LA PROPIEDAD DE PUERTO RICO

Solymar Castillo-Morales GOLDMAN ANTONETTI & CÓRDOVA LLC

Odemaris Chacon ESTRELLA, LLC

Manuel De Lemos MANUEL DE LEMOS AIA ARQUITECTOS

Alfonso Fernández Ivy Group

Julio A. Galíndez FPV & Galíndez CPAs, PSC - MEMBER OF RUSSELL BEDFORD INTERNATIONAL

Nelson William Gonzalez Colegio de Notarios de Puerto Rico

Alexis González-Pagani FERRAIUOLI, LLC

Yarot Lafontaine-Torres FERRAIUOLI, LLC

Luis Marini
O'Neill & Borges

Oscar O. Meléndez-Sauri MALLEY TAMARGO & MELÉNDEZ-SAURI LLC

Juan Carlos Méndez

Antonio Molina PIETRANTONI MÉNDEZ & ALAVREZ LLC

Luis Mongil-Casasnovas
Martinez Odell & Calabria

Jose Armando Morales Rodriguez JAM CARGO SALES INC.

Lucy Navarro Rosado Colegio de Notarios de Puerto Rico

Jhansel Núñez Attorney

Jose O. Esquerdo PwC Puerto Rico

Francisco Pérez-Betancourt FERRAIUOLI, LLC

Marta Ramirez
O'Neill & Borges

Jesus Rivera Banco Popular de Puerto Rico

Thelma Rivera GOLDMAN ANTONETTI & CÓRDOVA LLC

Kenneth Rivera-Robles FPV & GALÍNDEZ CPAS, PSC - MEMBER OF RUSSELL BEDFORD INTERNATIONAL

Victor Rodriguez

MULTITRANSPORT & MARINE Co.

Victor Rodriguez PwC Puerto Rico

Antonio Roig
O'Neill & Borges

Edgardo Rosa-Ortiz FPV & GALÍNDEZ CPAS, PSC - MEMBER OF RUSSELL BEDFORD INTERNATIONAL

José Fernando Rovira-Rullán FERRAIUOLI, LLC

Jorge M. Ruiz Montilla McConnell VALDÉS LLC

Jaime Santos PIETRANTONI MÉNDEZ & ALAVREZ LL C

Tania Vazquez Maldonado BANCO POPULAR DE PUERTO RICO

Raúl Vidal y Sepúlveda Омила Есоломіс Soluтions LLC

Nayuan Zouairabani O'Neill & Borges

QATAR

DENTONS

Hani Al Naddaf AL TAMIMI & COMPANY ADVOCATES & LEGAL CONSULTANTS

Abdulla Mohamed Al Naimi QATAR CREDIT BUREAU

Grace Alam

BADRI AND SALIM EL MEOUCHI

LAW FIRM, MEMBER OF INTERLEGES
Rashed Albuflasa

Noble Global Logistics
Maryam Al-Thani

QATAR CREDIT BUREAU
Dina Al-Wahabit
AL TAMIMI & COMPANY

Advocates & Legal Consultants
Jason Arnedo
Noble Global Logistics

Imran Ayub KPMG QATAR

Monita Barghachieh

Alexis Coleman *Pinsent Masons LLP*

Michael Earley
SULTAN AL-ABDULLA & PARTNERS

Fouad El Haddad *LALIVE LLC* Ahmed Eljaale

Ahmed Eljaale
AL TAMIMI & COMPANY
ADVOCATES & LEGAL CONSULTANTS

James Elwen
PINSENT MASONS LLP

Mohammed Fouad SULTAN AL-ABDULLA & PARTNERS

Sharifah Hamzah AL TAMIMI & COMPANY ADVOCATES & LEGAL CONSULTANTS

Conan Higgins TSI LEGAL ENTERPRISES, PC

Walid Honein Badri and Salim El Meouchi Law Firm, member of Interleges

Rafiq Jaffer AL TAMIMI & COMPANY ADVOCATES & LEGAL CONSULTANTS

Kristen M. Jarvis Johnson Squire Patton Boggs (MEA) LLP

Mohamed Jeffery
NOBLE GLOBAL LOGISTICS

Tamsyn Jones KPMG QATAR

Dani Kabbani

Upuli Kasthuriarachchi PwC QATAR

Pradeep Kumar

DIAMOND SHIPPING SERVICES

Frank Lucente
AL TAMIMI & COMPANY
ADVOCATES & LEGAL CONSULTANTS

Seem Maleh
AL TAMIMI & COMPANY
ADVOCATES & LEGAL CONSULTANTS

Julie Menhem Eversheds

Sara Milne
PINSENT MASONS LLP

Shejeer Muhammed
NOBLE GLOBAL LOGISTICS

Sujani Nisansala PwC QATAR Neil O'Brien PwC OATAR

Ferdie Ona
NOBLE GLOBAL LOGISTICS

Michael Palmer SQUIRE PATTON BOGGS (MEA) LLP

Sony Pereira

NATIONAL SHIPPING AND MARINE SERVICES COMPANY WLL

Jihane Rizk Badri and Salim El Meouchi Law Firm, member of Interleges

Sohaib Rubbani PwC QATAR

Lilia Sabbagh Badri and Salim El Meouchi Law Firm, member of Interleges

David Salt CLYDE & Co.

Zain Al Abdin Sharar Qatar International Court and Dispute Resolution Centre

Tabara Sy LALIVE LLC

Mohammed Tawfeek M. Ahmed Squire Patton Boggs (MFA) IIP

Richard Ward

ROMANIA

ARHIPAR S.R.L.

Cosmin Anghel
CLIFFORD CHANCE BADEA SCA

Mihai Anghel Ţuca Zbârcea & Associații

Gabriela Anton ŢUCA ZBÂRCEA & ASSOCIAŢII

Francesco Atanasio ENEL

Ioana Avram Dentons Europe

Anca Băiţan Maravela & AsociaŢii

Georgiana Balan *D&B DaviDşi Balas Law Firm* Florina Balanescu

ENEL

Irina Elena Bănică POP & PARTNERS SCA ATTORNEYS-AT-LAW

Monica Biciusca

ADGHEL STABB & PARTNERS

Sandra Cahu DLA PIPER DINU SCA Maria Cambien

PwC Romania
Ioana Cercel

D&B DAVID ŞI BAIAS LAW FIRM

Vlad Cercel
Tuca Zbârcea & AssociaTii

Marius Chelaru STOICA & ASOCIAȚII - SOCIETATE CIVILĂ DE AVOCATI

Teodor Chirvase

MARAVELA & ASOCIATII

Alin Chitu
Tuca Zbârcea & Associatii

Andreea Ciorapciu
DENTONS EUROPE
Veronica Cocârlea
JINGA & ASOCIAȚII

Valentin Cocean
DRAKOPOULOS LAW FIRM

Smaranda Cojocaru Eversheds Lina & Guia SCA

Raluca Coman
CLIFFORD CHANCE BADEA SCA
Ileana Constantin

DENTONS EUROPE
Razvan Constantinescu
DENTONS EUROPE

Paula Corban

DLA PIPER DINU SCA

Anamaria Corbescu

Dentons Europe
Oana Cornescu
ŢUCA ZBÂRCEA & ASSOCIAŢII

Dorin Coza

Sulica Protopopescu Vonica Sergius Creţu Tuca Zbârcea & Associatii

Tiberiu Csaki

DENTONS EUROPE

Radu Damaschin

NESTOR NESTOR DICULESCU KINGSTON PETERSEN Anca Danilescu ZAMFIRESCU RACOŢI & PARTNERS

ATTORNEYS-AT-LAW

Dan Dascalu

D&B DAVID ŞI BAIAS LAW FIRM

Adrian Deaconu TAXHOUSE SRL Luminita Dima

NESTOR NESTOR DICULESCU KINGSTON PETERSEN Rodica Dobre PWC ROMANIA

Monia Dobrescu *MuŞAT & AsocıAŢII* Laura Adina Duca

NESTOR NESTOR DICULESCU KINGSTON PETERSEN Emil Duhnea

DENTONS EUROPE Geanina Dumitru ENEL (FORMER ELECTRICA

Muntenia Sud) Nastasia Dumitru DLA PIPER DINU SCA Lidia Dutu-Carstea DLA PIPER DINU SCA

Serban Epure

Sonia Fedorovici MARAVELA & ASOCIATII

Iulia Ferăstrău-Grigore MARAVELA & ASOCIAŢII

Adriana Gaspar NESTOR NESTOR DICULESCU KINGSTON PETERSEN

George Ghitu MuŞAT & ASOCIAŢII

Fanizzi Giuseppe ENEL

Laurentiu Gorun DRAKOPOULOS LAW FIRM

Laura Gradinescu DLA PIPER DINU SCA

Daniela Gramaticescu NESTOR NESTOR DICULESCU KINGSTON PETERSEN

Magda Grigore MARAVELA & ASOCIAŢII

Emilian-Victor Grigoriu SC ARHI GRUP IMPEX SRL

Adina Grosu DENTONS EUROPE

Argentina Hincu DENTONS EUROPE

Ana-Maria Hrituc SULICA PROTOPOPESCU VONICA

Camelia lantuc CLIFFORD CHANCE BADEA SCA

Alexandra Ichim MARAVEI A & ASOCIATII

Ilinca Iliescu RADU TĂRĂCILĂ PĂDURARI RETEVOESCU SPRL IN ASSOCIATION WITH ALLEN & OVERY

Diana Emanuela Ispas NESTOR NESTOR DICULESCU KINGSTON PETERSEN

Horia Ispas ŢUCA ZBÂRCEA & ASSOCIAŢII

Madalina Ivan ZAMFIRESCU RACOŢI & PARTNERS ATTORNEYS-AT-LAW

Mihai Jelea EVERSHEDS LINA & GUIA SCA

Aurimas Kacinskas CREDITINFO ROMANIA

Cristian Lina EVERSHEDS LINA & GUIA SCA

Edita Lovin RETIRED JUDGE OF ROMANIAN SUPREME COURT OF JUSTICE

Bogdan Lucan DRAKOPOULOS LAW FIRM

Ileana Lucian Muşat & AsociaŢii

Madalina Mailat CLIFFORD CHANCE

Smaranda Mandrescu POP & PARTNERS SCA ATTORNEYS-AT-LAW

Gelu Titus Maravela MARAVELA & ASOCIAŢII

Neil McGregor McGregor & Partners S.C.A.

Mirela Metea MARAVELA & ASOCIAŢII Maria Cristina Metelet POP & PARTNERS SCA ATTORNEYS-AT-LAW

Cătălina Mihăilescu ŢUCA ZBÂRCEA & ASSOCIAŢII

Stefan Mihartescu D&B DAVIDŞI BAIAS LAW FIRM

Mihaela Mitroi PWC ROMANIA

Geanina Moraru CLIFFORD CHANCE BADEA SCA

Mona Musat MUSAT & ASOCIATII

Adriana Neagoe NATIONAL BANK OF ROMANIA

Larisa Negojas DLA PIPER DINU SCA

Manuela Marina Nestor NESTOR NESTOR DICULESCU KINGSTON PETERSEN

Andreea Nica DLA PIPER DINU SCA

Theodor Catalin Nicolescu NICOLESCU & PERIANU LAW FIRM

Raluca Onufreiciuc Săvescu & Asociații

Gabriela Oprea CLIFFORD CHANCE BADEA SCA

Andrei Ormenean MUSAT & ASOCIATII Alexandra Ovedenie DLA PIPER DINU SCA

Delia Paceagiu Nestor Nestor Diculescu KINGSTON PETERSEN

Bogdan Papandopol DENTONS EUROPE

Mircea Parvu SCPA PARVU SI ASOCIATII Marius Pătrăscanu

MARAVELA & ASOCIATII Laurentiu Petre

Săvescu & Asociatii Sergiu Petrea

SC TECTO ARHITECTURA SRL

Ana Maria Placintescu MUSAT & ASOCIATII

Carolina Pletniuc LINA & GUIA SCA

Claudiu Pop POP & PARTNERS SCA ATTORNEYS-AT-LAW

Alina Elena Popescu MARAVELA & ASOCIATII

Iulian Popescu MUSAT & ASOCIATII

Mariana Popescu NATIONAL BANK OF ROMANIA

Tiberiu Potyesz BITRANS LTD.

Olga Preda POP & PARTNERS SCA ATTORNEYS-AT-LAW

Cristian Radu ŢUCA ZBÂRCEA & ASSOCIAŢII

Laura Radu STOICA & ASOCIAŢII - SOCIETATE CIVILĂ DE AVOCATI

Raluca Radu DENTONS FUROPE

Magdalena Raducanu DENTONS EUROPE

Alexandra Radulescu DLA PIPER DINU SCA

Eugen Radulescu NATIONAL BANK OF ROMANIA

Argentina Rafail DENTONS EUROPE Lavinia Rasmussen

NESTOR NESTOR DICULESCU KINGSTON PETERSEN

Corina Ricman CLIFFORD CHANCE BADEA SCA

Bogdan Riti MUŞAT & ASOCIAŢII

loan Roman MARAVELA & ASOCIAŢII

Angela Rosca TAXHOUSE SRL Cristina Sandu

TAXHOUSE SRL Raluca Sanucean ŢUCA ZBÂRCEA & ASSOCIAŢII

Andrei Săvescu Săvescu & Asociatii

Corina Simion PWC ROMANIA

Alina Solschi MUSAT & ASOCIATII

Oana Soviani DENTONS EUROPE

David Stabb ADGHEL STABB & PARTNERS

Georgiana Stan DLA PIPER DINU SCA

Ionut Stancu NESTOR NESTOR DICULESCU KINGSTON PETERSEN

Oana-Lavinia Stancu DRAKOPOULOS LAW FIRM

Marie-Jeanna Stefanescu RATEN-CITON

Tania Stefanita TAXHOUSE SRL

Andrei Stoica DLA PIPER DINU SCA

Izabela Stoicescu Ţuca Zbârcea & Associații

Sorin Corneliu Stratula STRATULA MOCANU & ASOCIATII

Cătălina Sucaciu MARAVELA & ASOCIAŢII Alina Tacea

Muşat & Asociatii Diana Tatulescu NESTOR NESTOR DICULESCU KINGSTON PETERSEN

Amelia Teis D&B DAVID ŞI BAIAS LAW FIRM

Anda Todor DENTONS EUROPE

Adela Topescu PWC ROMANIA

Madalina Trifan DENTONS EUROPE

Ada Tucâ JINGA & ASOCIAŢII Cristina Tutuianu PwC Romania

Anca Maria Ulea Muşat & Asociaţii

Andrei Vartires DENTONS EUROPE Cristina Vedel POP & PARTNERS SCA ATTORNEYS-AT-LAW

Luigi Vendrami DHL INTERNATIONAL ROMANIA

Maria Vlad JINGA & ASOCIATII

Stefan Zamfirescu ZAMFIRESCU RACOŢI & PARTNERS ATTORNEYS-AT-LAW

Ana Zaporojan MARAVELA & ASOCIATII

RUSSIAN FEDERATION

ARBITRAZH COURT OF THE CITY OF MOSCOW

FEDERAL SERVICE FOR STATE REGISTRATION CADASTRE AND CARTOGRAPHY

SAINT PETERSBURG SUPPLY COMPANY

DEVELOPMENT

SCHNEIDER GROUP SPB Svyatoslav Abramov MINISTRY OF ECONOMIC

Andrei Afanasiev BAKER & MCKENZIE - CIS, LIMITED

Flena Agaeva EGOROV PUGINSKY AFANASIEV & PARTNERS LAW OFFICES

Timur Akhmetshin ALRUD LAW FIRM

Vera Akimkina Anatoly E. Andriash NORTON ROSE FULBRIGHT

(CENTRAL EUROPE) LLP Olga Anikina BAKER & MCKENZIE

Natalya Antipina MINISTRY OF CONSTRUCTION AND COMMUNAL INFRASTRUCTURE

Vitaly Antonov ESPRO REAL ESTATE Irina Anyukhina ALRUD LAW FIRM

Suren Avakov AVAKOV TARASOV & PARTNERS

Irina Bahyuk COMMITTEE ON INVESTMENTS

Marc Bartholomy CLIFFORD CHANCE Gleb Bazurin

LIDINGS LAW FIRM Elena Beier BFIFR & PARTNERS

Dennis Bekker ALRUD LAW FIRM

Evgenia Belokon NORTON ROSE FULBRIGHT (CENTRAL EUROPE) LLP

Victoria Belykh OKB - UNITED CREDIT BUREAU

KACHKIN & PARTNERS Mikhail Beshtoyev

Artem Berlin

Dmitry Bessolitsyn PRICEWATERHOUSECOOPERS RUSSIA BV

Egor Bogdanov GIDE LOYRETTE NOUFI. MEMBER OF LEX MUNDI

Julia Borozdna PEPELIAEV GROUP

Thomas Brand

Maria Bykovskaya GIDE LOYRETTE NOUEL, MEMBER OF LEX MUNDI

Lidiya Charikova LINIYA PRAVA LAW FIRM

Anna Chaykina CAPITAL LEGAL SERVICES

Elena Chernishova INTEREXPERTIZA LLC, MEMBER OF AGN INTERNATIONAL

Alexander Chizhov **ERNST & YOUNG**

Dmitry Churin CAPITAL LEGAL SERVICES

Vladimir Domashin GIDE LOYRETTE NOUEL, MEMBER OF LEX MUNDI

Olga Duchenko KACHKIN & PARTNERS

Anastasia Dukhina CAPITAL LEGAL SERVICES

Arslan Dyakiev PRICEWATERHOUSE COOPERS RUSSIA BV

Olga Egorova DENTONS

Vasina Ekaterina ALRUD LAW FIRM

Ekaterina Ekimova YUST LAW FIRM

Victoria Feleshtin LEVINE BRIDGE

Evgenia Fomicheva MOSINZHPROEKT OJSC Ilya Fomin

GOLSBLAT BLP Elizaveta Fursova

LIDINGS LAW FIRM Magomed Gasanov ALKUD LAW FIRM

Vladimir Vladimirovich Golobokov CENTER FOR INNOVATION AND INFORMATION **TECHNOLOGY FOUNDATION**

Vladimir Gorbunov TSRRN (CENTER FOR REAL ESTATE DEVELOPMENT)

laor Gorokhov CAPITAL LEGAL SERVICES Andrei Gusev **BORENIUS ATTORNEYS**

George Gutiev GOLSBLAT BLP Roman Ibriyev

Ekaterina Ilina DS LAW

MOFSK

Anton Isakov GOLSBLAT BLP

Anton Kabakov AWARA GROUP Polina Kachkina KACHKIN & PARTNERS

Maxim Kalinin BAKER & MCKENZIE

Nadezhda Karavanova DEPARTMENT OF URBAN PLANNING POLICY OF MOSCOW Kamil Karibov
BEITEN BURKHARDT
RECHTSANWÄLTE
(ATTORNEYS-AT-LAW)
Pavel Karpunin

CAPITAL LEGAL SERVICES
Ekaterina Karunets

BAKER & McKenzie - CIS, LIMITED Ivan Khaydurov

Hough Trofimov & Partners

Denis Khlopushin

RUSSIN & VECCHI
Snezhana Kitaeva
LENENERGO

Alexander Kleschev ALRUD Law Firm

Konstantin Kochetkov Morgan Lewis

Vadim Kolomnikov DEBEVOISE & PLIMPTON LLP

Aleksey Konevsky PEPELIAEV GROUP

Daria Konoplina Liniya Prava Law Firm

Anastasia Konovalova Norton Rose Fulbright (CENTRAL EUROPE) LLP

Vadim Konyushkevich LINIYA PRAVA LAW FIRM

Vladislav Korablin PEPELIAEV GROUP

Alexander Korkin PEPELIAEV GROUP

Sergey Korolyov EGOROV PUGINSKY AFANASIEV & PARTNERS LAW OFFICES

Igor Kostennikov Yust Law Firm

Tatiana Kovalkova

Alyona Kozyreva Norton Rose Fulbright (Central Furope) IIP

(CENTRAL EUROPE) LLP Elena Krestyantseva PEPELIAEV GROUP

Anna Kruglova BAKER & MCKENZIE

Ekaterina Krylova AGENCY FOR STRATEGIC INITIATIVES

Anna Kukli Egorov Puginsky Afanasiev & Partners Law Offices

Maria Kulikova ASB AUDIT COMPANY

Dmitry Kunitsa Morgan Lewis

Irina Kuyantseva ALRUD LAW FIRM

Roman Kuzmin
LINIYA PRAVA LAW FIRM

Elena Kvartnikova EGOROV PUGINSKY AFANASIEV &

PARTNERS LAW OFFICES
David Lasfargue
GIDE LOYRETTE NOUEL,
MEMBER OF LEX MUNDI

Ekaterina Lazorina PwC Russia

Sergei Lee Castrén & Snellman International Ltd.

Elena Lepneva Capital Legal Services Sergey Likhachev GOLSBLAT BLP

Yulia Litovtseva

Anastasiya Likhanova

PEPELIAEV GROUP

Maxim Losik

CASTRÉN & SNELLMAN

INTERNATIONAL LTD.

Aleksandr Luboserdov
ALL LAW CENTER

Anton Luzhanin Russin & Vecchi Igor N. Makarov

BAKER & MCKENZIE - CIS, LIMITED

Alexei Yurievich Makarovsky

Bagel Maksim Anatolyevich GARANT ENERGO

Sofya Mamonova Norton Rose Fulbright (CENTRAL EUROPE) LLP

Alisa Manaka MOESK

Grigory Marinichev Morgan Lewis

Igor Marmalidi PEPELIAEV GROUP

Anna Maximenko
DEBEVOISE & PLIMPTON LLP

Olga Mazina
Accountor Russia
Maxim Mezentsev

YUST LAW FIRM

Anastasia Mikhailova Morgan Lewis

Michael Morozov KPMG Russia

Ekaterina Motyvan Yust Law Firm

Niyaz Muhametdinov ZF KAMA

Anastasia Murzinova

Andrey Naberezhniy LINIYA PRAVA LAW FIRM

Tatiana Nikolayevna Nekrasova MOESK

Dmitry Nekrestyanov KACHKIN & PARTNERS

Tatyana Neveeva EGOROV PUGINSKY AFANASIEV & PARTNERS

Natalie Neverovskaya UNICOMLEGAL RUSSIA

Alexey Nikitin
BORENIUS ATTORNEYS
Gennady Odarich
PRICEWATERHOUSECOOPERS

Russia BV Elena Odud

Awara Group Elena Ogawa LEVINE Bridge

Irina Onikienko
CAPITAL LEGAL SERVICES
Svetlana Panfilova

DEBEVOISE & PLIMPTON LLP Sergey Patrakeev LIDINGS LAW FIRM

Sergey Petrachkov ALRUD Law FIRM Maya Petrova
Borenius Attorneys

Sergei Pikin ENERGY DEVELOPMENT FUND

Ivan Podbereznyak

DEBEVOISE & PLIMPTON LLP

Anna Ponomareva

GOLSBLAT BLP
Sergei Vladimirovich Popov

Irina Potasova OOO NEFTEKS

Ivan Potekhin ESPRO REAL ESTATE

Ilya Povetkin *Lenenergo* Natalia Prisekina

Russin & Vecchi

Svetlana Prokofieva LENENERGO

Alexandr Pyatigor

Alexander Rostovsky Castrén & Snellman International Ltd.

Ekaterina Rudova CAPITAL LEGAL SERVICES

Alexander Rudyakov Yust Law Firm

Anna Rybalko Deloitte & Touche CIS

Gudisa Sakania MOESK

Artem Samoylov Liniya Prava Law Firm

Kirill Saskov Kachkin & Partners

Elena Sevastianova DEBEVOISE & PLIMPTON LLP

Alexei Shcherbakov TsDS Group of Companies

Yulia Aleksandrovna Shirokova MOESK

Victoria Sivachenko ALRUD LAW FIRM

Nadezhda Sizikova OOO Nefteks

Yury Smolin De Berti Jacchia Franchini Forlani Studio Legale

Mihail Sergeevich Smolko

Alexander Sokolov

Julia Solomkina LEVINE BRIDGE

Ksenia Soloschenko Castrén & Snellman International Ltd.

Elena Solovyeva

AGENCY FOR STRATEGIC INITIATIVES

Sergey Sosnovsky PEPELIAEV GROUP

Alexandra Stelmakh EGOROV PUGINSKY AFANASIEV & PARTNERS LAW OFFICES

Vladimir Stepanov Egorov Puginsky Afanasiev & Partners Law Offices

Elena Subocheva RUSSIN & VECCHI Evgeny Sumin ACCOUNTOR RUSSIA Dagadina Svetlana CLIFF LEGAL SERVICES

Dmitry Tarasov

AVAKOV TARASOV & PARTNERS

Vladlena Terekhina PRICEWATERHOUSECOOPERS RUSSIA BV

Tatiana Tereshchenko PRIME ADVICE ST. PETERSBURG LAW OFFICE

Evgeny Timofeev
GOLSBLAT BLP

Ksenia Tomilina
GIDE LOYRETTE NOUEL,
MEMBER OF LEX MUNDI

Artem Toropov GOLSBLAT BLP

Sergei Tribus
HOUGH TROFIMOV & PARTNERS

Alexander Tsakoev Norton Rose Fulbright (Central Europe) LLP

Liubov Tsvetkova

AGENCY FOR STRATEGIC INITIATIVES

Ilya Tur

EGOROV PUGINSKY AFANASIEV &
PARTNERS LAW OFFICES

Aleksandra Ulezko

Anastasia Vasilieva BEITEN BURKHARDT RECHTSANWÄLTE (ATTORNEYS-AT-LAW)

Igor Vasilyev

JSC MR GROUP

Artem Vasyutin
DELOITTE & TOUCHE CIS

Inna Vavilova
PRIME ADVICE ST.
PETERSBURG LAW OFFICE

Polina Vodogreeva

Aleksei Volkov National Bureau of Credit Histories

Taisiya Vorotilova BAKER & MCKENZIE

Viktoria Aleksandrovna Vostrosablina MOESK

Andrey Yakushin
CENTRAL BANK OF RUSSIA

Vadim Yudenkov OOO GEOTECHNIC Vladislav Zabrodin

CAPITAL LEGAL SERVICES
Andrey Zelenin
LIDINGS LAW FIRM

Roman Zhavner
Egorov Puginsky
AFANASIEV & PARTNERS

Artem Zhavoronkov

Evgeny Zhilin Yust Law Firm

Maria Zhilina KACHKIN & PARTNERS

RWANDA

PWC

BOLLORÉ AFRICA LOGISTICS NATIONAL BANK OF RWANDA Ray Amusengeri Alberto Basomingera Cabinet Zénith Law Firm

Flavia Busingye EAST AFRICAN COMMUNITY SECRETARIAT

Louis de Gonzague Mukerangabo VISION TECHNOLOGIES COMPANY

Paul Frobisher Mugambwa

Charles Gahima Nkusi Bureau d'Etudes Charles Gahima Architecture

Claver Gakwavu *Rwanda Energy Group* Patrick Gashagaza

GPO PARTNERS RWANDA

Ange D'arc Habeshahomungu

ANGE D'ARC

HABESHAHOMUNGU - NOTARY

Jean Havugimana

Samuel Havugimana
SAMUEL HAVUGIMANA NOTARY PUBLIC

Domina Izabayo Izabayo Domina - Notary Public

Kabera Johnson

KIGALI ALLIED ADVOCATES

François Xavier Kalinda

UNIVERSITY OF RWANDA

Assiel Kamanzi

Assiel Kamanzi - Notary Public Désiré Kamanzi ENSAFRICA RWANDA

Tushabe Karim
RWANDA DEVELOPMENT BOARD

Julien Kavaruganda
K-SOLUTIONS AND PARTNERS

Didas Kayihura FOUNTAIN ADVOCATES Eudes Kayumba

LANDMARK STUDIO
Théophile Kazeneza
CABINET D'AVOCATS KAZENEZA

Patrice Manirakiza REPRO LTD. Lewis Manzi Rugema

ECOBANK
Isaïe Mhayimana
CABINET D'AVOCATS MHAYIMANA

Calvin Mitali EQUITY JURIS CHAMBERS Merard Mpabwanamaguru CITY OF KIGALI - ONE STOP

CENTER FOR CONSTRUCTION
Alex Mugire

RWANDA CUSTOMS
ESPERANCE MUKAMANA
RWANDA NATURAL RESOURCES
AUTHORITY, OFFICE OF THE

REGISTRAR OF LAND TITLES
Léopold Munderere

CABINET D'AVOCATS-CONSEILS
Alloys Mutabingwa
AIMS CAPITAL ATTORNEYS

Pothin Muvara RWANDA NATURAL RESOURCES AUTHORITY, OFFICE OF THE

REGISTRAR OF LAND TITLES
Sylvain Muyombano
RWANDA NATURAL RESOURCES
AUTHORITY, OFFICE OF THE

REGISTRAR OF LAND TITLES

Geoffrey Mwine GM Corporate Consult LIMITED (GMCC)

Apollinaire Ndabategereje NDABATEGEREJE APOLLINAIRE -NOTARY PUBLIC

Egide Niyigena Niyigena Egide - Notary Public

Innocent Nizeyimana NIZEYIMANA INNOCENT -NOTARY PUBLIC

Aimable Nkuranga TransUnion Rwanda

Emmanuel Nkurunziza

Martin Nkurunziza GPO PARTNERS RWANDA

Emile Nzabamwita

Dieudonne Nzafashwanayo ENSAFRICA RWANDA

Richard Rwihandagaza R & PARTNERS LAW FIRM

Fred Rwihunda
RFM ENGINEERING LTD.

Yves Sangano RWANDA DEVELOPMENT BOARD, OFFICE OF THE REGISTRAR GENERAL OF RWANDA

Sandrali Sebakara Bureau d'Etudes CAEDEC

Pierre Valery Singizumukiza SINGIZUMUKIZA PIERRE VALERY - NOTARY PUBLIC

Asante Twagira ENSAFRICA RWANDA

Maureen Wamahiu TRANSUNION RWANDA

SAMOA

BETHAM BROTHERS ENTERPRISES LTD.

LESA MA PENN

Alatina Ioelu SMALL BUSINESS ENTERPRISE CENTI

Treena F. Atoa Atoa Law Firm Lawyers & Notary Public

Ferila Brown
PLANNING AND URBAN
MANAGEMENT AGENCY

Lawrie Burich
QUANTUM CONTRAX LTD.

Shelley Burich
QUANTUM CONTRAX LTD.

Lyndon Chu-Ling
MINISTRY OF COMMERCE,
INDUSTRY AND LABOUR

Ruby Drake Drake & Co.

Fiona Ey CLARKE EY LAWYERS

Patrick Fepuleai FEPULEAI & ROMA

Anthony Frazier

Anne Godinet-Milbank
MINISTRY OF WORKS,
TRANSPORT & INFRASTRUCTURE

Filisita Ikenasio-Heather MINISTRY OF NATURAL RESOURCES & ENVIRONMENT

Misa Ioane Esoto Misa Electrical Komisi Koria CLARKE EY LAWYERS

Uputaua Lauvi MINISTRY OF COMMERCE, INDUSTRY AND LABOUR

Tima Leavai

Tuala Pat Leota
Public Accountant

Aaron Levine
ASIAN DEVELOPMENT BANK

Peseta Margaret Malua MINISTRY OF COMMERCE, INDUSTRY AND LABOUR

Albert Meredith
MINISTRY OF COMMERCE,
INDUSTRY AND LABOUR

Atuaisaute Misipati SMALL BUSINESS ENTERPRISE CENTRE

Ameperosa Roma

Peato Sam Ling SAMOA SHIPPING SERVICES LTD.

Faiiletasi Elaine Seuao Ministry of Commerce, Industry and Labour

Sala Theodore Sialau Toalepai SAMOA SHIPPING SERVICES LTD.

Keilani Soloi

Ladesha Stevenson
Stevensons Lawyers

Grace Stowers
STEVENSONS LAWYERS

Tessa Tone Samoa Shipping Corporation

Helen Uiese
Ministry of Commerce,
Industry and Labour

SAN MARINO

Simone Arcangeli AVVOCATO E NOTAIO

Renzo Balsimelli UFFICIO URBANISTICA

Dennis Beccari Avv. Erika Maran

Gian Luca Belluzzi STUDIO COMMERCIALE BELLUZZI

Gianna Burgagni STUDIO LEGALE E NOTARILE

Cecilia Cardogna STUDIO LEGALE E NOTARILE

Vincent Cecchetti
CECCHETTI, ALBANI & ASSOCIATI

Debora Cenni STUDIO LEGALE E NOTARILE LONFERNINI

Alberto Chezzi Studio Chezzi

Sara Cupioli Ufficio Tributario della Repubblica di San Marino

Alessandro de Mattia AZIENDA AUTONOMA DI STATO PER I SERVIZI PUBBLICI

Laura Ferretti SEGRETERIA DI STATO INDUSTRIA ARTIGIANATO E COMMERCIO TRASPORTI E RICERCA -DIPARTIMENTO ECONOMIA

Marcello Forcellini STUDIO CHEZZI Davide Gasperoni UFFICIO TRIBUTARIO DELLA REPUBBLICA DI SAN MARINO

Simone Gatti WORLD LINE

Cinzia Guerretti WORLD LINE

Anna Maria Lonfernini STUDIO LEGALE E NOTARII E LONFERNINI

Erika Marani Avv. Erika Marani

Lucia Mazza Ufficio Tecnico del Catasto

Gianlucca Minguzzi

ANTAO PROGETTI S.P.A.

Alfredo Nicolini

Fabio Pazzini SHEARMAN & STERLING LLP

Sara Pelliccioni
STUDIO LEGALE E NOTARILE
AVV. MATTEO MULARONI - IN
ASSOCIAZIONE CON BUSSOLETTI
NIZZO & ASSOCIATI

Cesare Pisani TELECOM ITALIA SAN MARINO S.P.A.

Giuseppe Ragini STUDIO LEGALE E NOTARILE GIUSEPPE RAGINI

Daniela Reffi UFFICIO TECNICO DEL CATASTO

Daniela Tombeni S.M. STUDIO SPED

SÃO TOMÉ AND PRÍNCIPE

António de Barros A. Aguiar *SOCOGESTA*

Eudes Aguiar Aguiar & Pedronho Studio

Adelino Amado Pereira Amado Pereira & Associados, Sociedade de Advogados

Ilza Amado Vaz Direcção das Alfândegas

Luisenda Andrade Direcção das Alfândegas

Joana Andrade Correia
RAPOSO BERNARDO & ASSOCIADOS

Nuno Barata Miranda & Associados

Nuria Brinkmann MIRANDA & ASSOCIADOS

Paula Caldeira Dutschmann MIRANDA CORREIA AMENDOEIRA & ASSOCIADOS

Jaime Carvalho Esteves

Tânia Cascais MIRANDA & ASSOCIADOS

Elísio Cruz L.J. Cruz

Celiza Deus Lima
ODL & Associados

Cláudia do Carmo Santos MIRANDA & ASSOCIADOS

Maria Figueiredo Miranda & Associados

Saul Fonseca Miranda & Associados Abdulay Godinho DIRECÇÃO DOS REGISTOS E NOTARIADO DE SÃO TOMÉ

Filipa Gonçalves STP Counsel, MEMBER OF THE MIRANDA ALLIANCE

Pedro Guiomar
SUPERMARITIME SÃO TOMÉ

Fernando Lima da Trindade Ministry of Publics Works, Geographical-Cadastre, Natural Resources, AND ENVIRONMENT

Sofia Martins STP Counsel, MEMBER OF THE MIRANDA ALLIANCE

Julio Martins Junior
RAPOSO BERNARDO & ASSOCIADOS

Virna Neves STP Counsel, MEMBER OF THE MIRANDA ALLIANCE

Zerna Nezef STP Counsel, MEMBER OF THE MIRANDA ALLIANCE

Catarina Nunes

Guilherme Posser da Costa Posser da Costa Advogados Associados

Miguel Bento Ribeiro

Cosme Bonfim Afonso Rita Câmara de Comércio, Agricultura e Servicos

Hugo Rita Terra Forma

Ilma Salvaterra Guiché Único Para Empresas

Cláudia Santos Malaquias MIRANDA & ASSOCIADOS

Daniel Vaz DIRECÇÃO DAS ALFÂNDEGAS

Leendert Verschoor PwC Portugal

Antônio Vicente Marques

AVM ADVOGADOS

SAUDI ARABIA

ALGASIM ZAMAKHCHARY

ELECTRICITY & CO-GENERATION REGULATORY AUTHORITY

SAUDI ARABIAN GENERAL INVESTMENT AUTHORITY

Asad Abedi The Law Firm of Hatem Abbas Ghazzawi & Co.

Fayyaz Ahmad Jones Lang LaSalle

Omar Al Ansari Legal Advisors, Abdulaziz I. Al-Allan & Partners in Association with Baker & McKenzie Limited

Mai Al Ashgar BAKER & MCKENZIE

Bassam Al Bassam *AL-BASSAM*

Fayez Al Debs PwC Saudi Arabia Majed Al Hedayan

CHAMBER OF COMMERCE &
INDUSTRY

Joza Al Rasheed
BAKER & MCKENZIE

Khalid Al-Abdulkareem

Saud Al-Ammari BLAKE, CASSELS & GRAYDON LLP

Nizar Al-Awwad Saudi Credit Bureau - SIMAH

Noura AlFahad BAKER & MCKENZIE

Nasser Alfaraj LEGAL ADVISORS, ABDULAZIZ I. AL-AJLAN & PARTNERS IN ASSOCIATION WITH BAKER & MCKENZIE LIMITED

Abdulaziz Alharthy
DHABAAN AND PARTNERS

Fatima Alhasan LEGAL ADVISORS, ABDULAZIZ I. AL-AJLAN & PARTNERS IN ASSOCIATION WITH BAKER & MCKENZIE LIMITED

Omar AlHoshan AlHoshan CPAs & Consultants - member of Russell Bedford International

Yousef A. Al-Joufi

Fahad I. Al-Khudairy
FADHA ENGINEERING CONSULTANTS

Nabil Abdullah Al-Mubarak SAUDI CREDIT BUREAU - SIMAH

Abdullah Aloqla Dhabaan and Partners

Sultan Alqudiry SAUDI CREDIT BUREAU - SIMAH

Wisam AlSindi ALSINDI LAW FIRM

Mohammed Al-Soaib

AL-SOAIB LAW FIRM

Mashhour Altubaishi
RIYADH MUNICIPALITY

Wicki Andersen

Haifa Bahaian
BAKER & MCKENZIE

John Balouziyeh

Nada Bashammakh *ALSINDI LAW FIRM* Emad El-Hout

ALFANAR PRECAST

Aisha Gondal

BAKER & MCKENZIE

Fehem Hashmi CLIFFORD CHANCE Amgad Husein

DENTONS

Caroline Long
LEGAL ADVISORS, ABDULAZIZ

I. AL-AJLAN & PARTNERS IN
ASSOCIATION WITH BAKER

& McKenzie Limited
Zaid Mahayni

SEDCO HOLDING
Rukn Eldeen Mohammed
OMRANIA & ASSOCIATES

Humaid Mudhaffr SAUDI CREDIT BUREAU - SIMAH

Karim Nassar LEGAL ADVISORS, ABDULAZIZ I. AL-AJLAN & PARTNERS IN ASSOCIATION WITH BAKER & MCKENZIE LIMITED

Michael Quigley BLAKE, CASSELS & GRAYDON LLP Mohammad Arif Saeed DHABAAN AND PARTNERS

Muhammad Anum Saleem DHABAAN AND PARTNERS

Ayman Salem
VAGUE CONSULTANT COMPANY

Rehana Shukkur THE LAW FIRM OF HATEM ABBAS GHAZZAWI & Co.

Fouad Sindi
CLIFFORD CHANCE

Faisal Tabbaa Dhabaan and Partners

Zahi Younes
BAKER & MCKENZIE

Soudki Zawaydeh PwC Saudi Arabia

SENEGAL

BCEAO

Chambre des Notaires du Senegal

SENELEC

Khaled Abou El Houda CABINET KANJO KOITA

Baba Aly Barro
PRICEWATERHOUSECOOPERS
TAX & LEGAL SA

Altiné Amadou Belko CREDITINFO VoLo

Mamadou Berthe
ATELIER D' ARCHITECTURE

Ibrahima Beye PRÉSIDENCE DE LA RÉPUBLIQUE DU TOGO

Yolande Boissy Kabou ETUDE ME PATRICIA LAKE DIOP

Ibrahima Diagne

Amadou Diouldé Diallo MINISTÈRE DE L'URBANISME ET DE L'ASSAINISSEMENT

Maciré Diallo SCP NDIAYE DIAGNE & DIALLO NOTAIRES ASSOCIÉS

Abdoul Aziz Dieng Centre de Gestion Agrée de Dakar

Aziz Dieye Cabinet Aziz Dieye

Mohamed Dieye
Tax & Legal Service Afrique SA

Abdou Birahim Diop DIRECTION DU DEVELOPPEMENT URBAIN

Alioune Badara Diop ONAS

Amadou Diop GAINDE 2000

Angelique Pouye Diop APIX AGENCE CHARGÉE DE LA PROMOTION DE L'INVESTISSEMENT ET DES GRANDS TRAVAUX

Andrée Diop-Depret

Medieumbe Diouf

Yoro Diouf

Abdoulaye Drame
CABINET ABDOULAYE DRAME

Bathilde Diouf Fall
TAX & LEGAL SERVICE AFRIQUE SA

Cheikh Fall Cabinet d'Avocat Cheikh Fall Fama de Sagama Fall Gueye ONAS

Mor Talla Faye Société Civile Professionnelle D'AVOCATS FRANÇOIS SARR & ASSOCIÉS

Moustapha Faye Société Civile Professionnelle D'AVOCATS FRANÇOIS SARR & ASSOCIÉS

Catherine Faye Diop
ORDRE DES ARCHITECTES
DU SÉNÉGAI

Joseph Gbegnon CREDITINFO VoLo

Abdoulaye Gningue DIRECTION GÉNÉRALE DES IMPÔTS ET DOMAINES

Antoine Gomis SCP SENGHOR & SARR, NOTAIRES ASSOCIÉS

Papa Bathie Gueye RMA Sénégal

Matthias Hubert
PRICEWATERHOUSECOOPERS
TAX & LEGAL SA

Alioune Ka ÉTUDE SCP MES KA Abdou Kader Konaté

ARCHITECTE DPLG

Oumy Kalsoum Gaye

CHAMBRE DE COMMERCE

D'INDUSTRIE ET D'AGRICULTURE DE DAKAR Abdou Dialy Kane CABINET MAÎTRE ABDOU

DIALY KANE

Mahi Kane

PRICEWATERHOUSECOOPERS

TAX & LEGAL SA

Ousseynou Lagnane

Patricia Lake Diop ETUDE ME PATRICIA LAKE DIOP

Malick Lamotte TRIBUNAL DE GRANDE INSTANCE DE DAKAR

Armel Lane Zogning
CABINET D'AVOCAT CHEIKH FALL

Faty Balla Lo CREDITINFO VOLO

Moussa Mbacke ETUDE NOTARIALE Moussa MBACKE

Ngouda Mbaye *Hecto Energy*

Saliou Mbaye HECTO ENERGY

Birame Mbaye Seck DIRECTION DU DEVELOPPEMENT URBAIN

Lamine Mboup Socestra

Aly Mar Ndiaye Commission de Régulation du Secteur de l'Electricité

Amadou Ndiaye CABINET D'AVOCAT CHEIKH FALL

Amadou Moustapha Ndiaye SCP NDIAYE DIAGNE & DIALLO NOTAIRES ASSOCIÉS

Elodie Dagneaux Ndiaye APIX AGENCE CHARGÉE DE LA PROMOTION DE L'INVESTISSEMENT ET DES GRANDS TRAVAUX Francois Ndiaye DIRECTION GÉNÉRALE DES IMPÔTS ET DOMAINES

Sadel Ndiaye SCP NDIAYE & MBODJ

Macodou Ndour

CABINET MACODOU NDOUR

Moustapha Ndoye CABINET MAITRE MOUSTAPHA NDOYE Macoumba Niang

REGISTRE DU COMMERCE ET DU CREDIT MOBILIER

Maître Ibrahima Niang ETUDE DE MAÎTRE IBRAHIMA NIANG

Souleymane Niang ETUDE DE MAÎTRE IBRAHIMA NIANG

Babacar Sall BDS

Mouhamadou Abass A. Sall LAMTORO STUDIOS

Adamou Sambaré CREDITINFO VoLo

Abdou Ben J. Sambou Direction Générale des Impôts et Domaines

François Sarr Société Civile Professionnelle D'AVOCATS FRANÇOIS SARR & ASSOCIÉS

Daniel-Sédar Senghor SCP SENGHOR & SARR, NOTAIRES ASSOCIÉS

Serge Kouassy Siekouo CREDITINFO VOLO

Souleymane Sylla CREDITINFO VoLo

Ndèye Khoudia Tounkara ETUDE ME MAYACINE TOUNKARA ET ASSOCIÉS

SERBIA

Senka Anðelković National Alliance for Local Economic Development

Milos Anðelković Wolf Theiss

Aleksandar Andrejic
PRICA & PARTNERS LAW OFFICE

Luka Andric Andric Law Office

Aleksandar Arsic

PRICEWATERHOUSECOOPERS

CONSULTING D.O.O.

Bojana Arsic Tebodin Consultants AND ENGINEERS

Vlado Babic Air Speed

Marija Beljic Advokatska Kancelarija OljaČiĆ & Todorovic

Slavko Bingulac ERSTE GROUP IMMORENT SERBIA D.O.O.

Jelena Bojovic NATIONAL ALLIANCE FOR LOCAL ECONOMIC DEVELOPMENT

Bojana Bregovic Wolf Theiss

Milan Brkovic Association of Serbian Banks

Marina Bulatovic
Wolf Theiss

Marija Čabarkapa AVS LEGAL

Ana Čalić Turudija PRICA & PARTNERS LAW OFFICE

Dejan Certic ADVOKATSKA KANCELARIJA

Dragoljub Cibulić BDK ADVOKATI ATTORNEYS-AT-LAW

Vladimir Dabić The International Center for Financial Market Development

Marina Dacija BELGRADE COMMERCIAL COURT

Milan Dakic BDK ADVOKATI ATTORNEYS-AT-LAW

Jovica Damnjanovic
DEVELOPMENT CONSULTING GROUP

Tanja Danojevic ŽIVKOVIĆ & SAMARDŽIĆ LAW OFFICE

Vladimir Dasić BDK Advokati Attorneys-at-Law

Simon Dayes CMS CAMERON MCKENNA

Gili Dekel Direct Capital S D.O.O.

Lidija Djeric Law Offices Popovic, Popovic & Partners

Uroš Djordjević ŽIVKOVIĆ & SAMARDŽIĆ LAW OFFICE

Zeljko Djuric Continental Wind

Jelena Kuveljic Dmitric
LAW OFFICES ZECEVIC & LUKIC

Stefan Dobrić Law Offices Janković, Popović & Mitić

Veljko Dostanic Marić, Mališić & Dostanić O.A.D.

Dragan Draca
PRICEWATERHOUSECOOPERS
CONSULTING D.O.O.

Ilija Drazic Dražić, Beatović & Partners Law Office

Jovana Gavrilovic
PRICA & PARTNERS LAW OFFICE

Jelena Gazivoda Law Offices Janković, Popović & Mitić

Danica Gligorijevic
PRICA & PARTNERS LAW OFFICE

Marko Janicijevic
Tomic Sindjelic Groza

Ana Jankov BDK Advokati Attorneys-at-Law

Branko Jovičić

ADVOKATSKA KANCELARIJA

Nemanja Kačavenda A.D. InterEuropa, Belgrade

Irena Kalmić BDK Advokati Attorneys-at-Law

Dušan Karalić

DMK TAX & FINANCE
Marija Karalić
DMK TAX & FINANCE

Miodrag Klančnik MARIĆ, MALIŠIĆ & DOSTANIĆ O.A.D.

Tijana Kojovic BDK ADVOKATI ATTORNEYS-AT-LAW Ivana Kopilovic

KOPILOVIC & KOPILOVIC
Milica Košutić
LAW OFFICES LANKOVIĆ

POPOVIĆ & MITIĆ
Filip Kovacevic
DELOITTE D.O.O.
Vidak Kovacevic

Wolf Theiss Ivan Krsikapa

NINKOVIĆ LAW OFFICE
Zach Kuvizić
Kuvizic & Tadic Law Office

Kosta D. Lazic Kosta D. Lazic

Milan Lazić KN KARANOVIĆ & NIKOLIĆ

Ružica Mačukat Serbian Business Registers Agency

Miladin Maglov SERBIAN BUSINESS REGISTERS AGENCY

Rastko Malisic MARIĆ, MALIŠIĆ & DOSTANIĆ O.A.D.

Aleksandar Mančev PRICA & PARTNERS LAW OFFICE

Dragana Markovic DEVELOPMENT CONSULTING GROUP

Djordje Mijatov LAW OFFICE ILIĆ Predrag Milenković DRAŽIĆ, BEATOVIĆ & PARTNERS LAW OFFICE

PARTNERS LAW OFFICE

Nenad Milić

PD ELEKTRODISTRIBUCIJA

BEOGRAD D.O.O.
Branko Milovanovic
TERODIN D.O.O.

Milena Mitić KN KARANOVIĆ & NIKOLIĆ

Aleksandar Mladenović Rokas International Law Firm

Dejan Mrakovic DELOITTE D.O.O. Veljko Nešić

PRICA & PARTNERS LAW OFFICE
Ivan Nikolic
BDK ADVOKATI

ATTORNEYS-AT-LAW

Marija Nikolic

KOPILOVIC & KOPILOVIC

Dimitrije Nikolić

GEBRUDER WEISS D.O.O.

Djurdje Ninković *Ninković Law Office* Bojana Noskov

WOLF THEISS

Zvonko Obradović
SERBIAN BUSINESS

REGISTERS AGENCY

Darija Ognjenović

Igor Oljačić

Advokatska Kancelarija

Oljačić & Todorovic

PRICA & PARTNERS LAW OFFICE

Stefan Pavlovic
ROKAS INTERNATIONAL LAW FIRM

Vladimir Perić PRICA & PARTNERS LAW OFFICE

Milan Petrović ADVOKATSKA KANCELARIJA

Ms. Jasmina Petrović CITY OF BELGRADE, URBANISM DEPARTMENT

Mihajlo Prica
PRICA & PARTNERS LAW OFFICE

Branka Rajicic

PRICEWATERHOUSECOOPERS

CONSULTING D.O.O.

Branimir Rajsic KARANOVIC & NIKOLIC LAW FIRM

Adela Ristic Marić, Mališić & Dostanić o.a.d.

Adrianae Ristic Marić, Mališić & Dostanić o.a.d.

Branislav Ristić

ADVOKATSKA KANCELARIJA

Sonja Sehovac ŽIVKOVIĆ & SAMARDŽIĆ LAW OFFICE

Neda Spajić ŽIVKOVIĆ & SAMARDŽIĆ LAW OFFICE

Radmila Spasic

DELTA REAL ESTATE

Marko Srdanović

MUNICIPALITY OF SURCIN
Mirjana Stankovic
DEVELOPMENT CONSULTING GROUP

Dragana Stanojević

USAID BUSINESS ENABLING

PROJECT - BY CARDNO

EMERGING MARKETS USA Milica Stojanović LAW OFFICES JANKOVIĆ, POPOVIĆ & MITIĆ

Petar Stojanović JOKSOVIC, STOJANOVIĆ AND PARTNERS

Robert Sundberg
DEVELOPMENT CONSULTING GROUP

Marko Tesanovic
Wolf Theiss

Ana Tomic Joksovic, Stojanović AND PARTNERS

Jovana Tomić ŽIVKOVIĆ & SAMARDŽIĆ LAW OFFICE

Snežana Tosić SERBIAN BUSINESS REGISTERS AGENCY

Tanja Unguran Karanovic & Nikolic Law Firm

Srećko Vujaković Moravčević, Vojnović & ZdravkoviĆ u saradnji sa SchOnherr

Tanja Vukotić Marinković Serbian Business REGISTERS AGENCY

Milena Vuković Buha Альом Soluтions

Miloš Vulić PRICA & PARTNERS LAW OFFICE

Djordje Zejak BDK Advokati Attorneys-at-Law Miloš Živković Živković & Samardžić Law Office

lgor Živkovski ŽIVKOVIĆ & SAMARDŽIĆ LAW OFFICE

SEYCHELLES

OFFICE OF THE ATTORNEY GENERAL

PUBLIC UTILITIES CORPORATION

SEYCHELLES PORTS AUTHORITY

SEYCHELLES REVENUE COMMISSION Fanette Albert

SEYCHELLES PLANNING AUTHORITY
Laura A. Alcindor Valabhii

Justin Bacharie ELECTRICAL CONSULTANT SEYCHELLES

Wasoudeo Balloo KPMG

Karishma Beegoo

Terry Biscornet
SEYCHELLES PLANNING AUTHORITY

Juliette Butler

Alex Ellenberger

ADD LOCUS ARCHITECTS LTD.

Bernard Georges
GEORGES & GEORGES

Fred Hoareau Company and Land Registry

Gerard Hoareau
SEYCHELLES PLANNING AUTHORITY

Durai Karunakaran
Judiciary of the Seychelles

Conrad Lablache
PARDIWALLA TWOMEY LABLACHE

Carlos Loizeau
CENTRAL BANK OF SEYCHELLES

Malcolm Moller Appleby

Margaret Nourice
STAMP DUTY COMMISSION

Brian Orr MEJ ELECTRICAL

Zara Pardiwalla PARDIWALLA TWOMEY LABLACHE

Wendy Pierre Company and Land Registry

Lucie Antoinette Pool

Divino Sabino
PARDIWALLA TWOMEY LABLACHE
Brohnsonn Winslow
WINSLOW NAVA CONSULTING

SIERRA LEONE

Amos Odame Adjei PwC Ghana

Alfred Akibo-Betts National Revenue Authority

Gideon Ayi-Owoo PwC GHANA

Isiaka Balogun *KPMG*

Mallay F. Bangura ELECTRICITY DISTRIBUTION AND SUPPLY AUTHORITY

Ayesha Bedwei PwC Ghana Anthony Y Brewah Вкеwaн & Со.

Sonia Browne CLAS CONSULT LTD.

David Carew
FREETOWN NOMINEES
Solade Carpenter

BDO

Beatrice Chaytor

Siman Mans Conteh INCOME TAX BOARD OF APPELLATE COMMISSIONERS

Kwesi Amo Dadson PwC Ghana

Ibrahim Musa Dumbuya BANK OF SIERRA LEONE

Mariama Dumbuya RENNER THOMAS & CO., ADELE CHAMBERS

Momoh Dumbuya ELECTRICITY DISTRIBUTION AND SUPPLY AUTHORITY

Joseph Fofanah Office of the Administrator AND REGISTRAR GENERAL (OARG)

Manilius Garber Jarrett-Yaskey, Garber & Associates: Architects (JYGA)

Emilia Gbomor CLAS Consult LTD.

Ahmed Yassin Jallo - Jamboria NATIONAL REVENUE AUTHORITY

Cyril Jalloh National Social Security and Insurance Trust

Ransford Johnson LAMBERT & PARTNERS, PREMIERE CHAMBERS

Henrietta Johnston CLAS Consult LTD.

Donald Jones Ministry of Lands, Country PLANNING AND THE ENVIRONMENT

Mariama Seray Kallay Office of the Administrator AND REGISTRAR GENERAL, GOVERNMENT OF SIERRA LEONE

Jerrie Kamara KPMG

Mohamed Kamara FREETOWN NOMINEES

Melvin Khabenje CLAS Consult Ltd.

George Kwatia PwC Ghana

Peter Larvai BANK OF SIERRA LEONE

Millicent Lewis-Ojumu CLAS Consult LTD.

Chrispina Luke BDO

Michala Mackay Corporate Affairs Commission of Sierra Leone

Sahada Mahama PwC GHANA

Ibrahim Mansaray
FAST TRACK COMMERCIAL COURT
Clifford Marcus-Roberts

KPMG

Corneleius Max-Williams
DESTINY SHIPPING AGENCIES LTD.

Mohamed Pa Momoh Fofanah

Tamba P. Ngegba Ministry of Works Housing AND INFRASTRUCTURE (MWH&I)

Samuel Abayomi Noldred BDO

Francis Nyama ELECTRICITY DISTRIBUTION AND SUPPLY AUTHORITY

Sidney Ojumu CLAS Consult LTD.

John Dudley Okrafo-Smart CLAS CONSULT LTD.

Afolabi Oluwole
Customerworth

Eduard Parkinson
ELECTRICITY DISTRIBUTION
AND SUPPLY AUTHORITY

Christopher J. Peacock
SERPICO TRADING ENTERPRISES

Edward Siaffa
National Revenue Authority

Alvin Tamba KPMG

Rodney O. Temple EROD CONSTRUCTION & ENGINEERING SERVICES

Valisius Thomas
ADVENT CHAMBERS

Donald Samuel Williams NATIONAL REVENUE AUTHORITY (NRA) LARGE TAXPAYERS OFFICE (LTO), DOMESTIC TAX DEPARTMENT (DTD)

Prince Williams
CORPORATE AFFAIRS COMMISSION
OF SIERRA LEONE

Yada Williams YADA WILLIAMS AND ASSOCIATE

SINGAPORE

ALIEN & GLEDHILL LLP

EY SINGAPORE

INSOLVENCY AND PUBLIC TRUSTEE'S OFFICE

STATE COURTS Lim Ah Kuan

SP PowerGrid Ltd.
Patrick Ang

RAJAH & TANN SINGAPORE LLP
Yvonne Ang

Public Utilities Board
Caroline Berube
HJM Asia Law & Co. LLC

YC Chee RSM CHIO LIM LLP

Jennifer Chia TSMP Law Corporation

Hooi Yen Chin
POLARIS LAW CORPORATION
Koon Fun Chin

URBAN REDEVELOPMENT AUTHORITY

Ng Chin Lock

SP POWERGRID LTD.

Chee Beow Chng
CHIP ENG SENG CORPORATION LTD.

Kit Min Chye
TAN PENG CHIN LLC

Kamil Dada TetraFlow Pte Ltd. Charmaine Deng
BUILDING & CONSTRUCTION
AUTHORITY

Eric Eio

PAUL HYPE PAGE MANAGEMENT SERVICE PTE. LTD.

Miah Fok
CREDIT BUREAU
SINGAPORE PTE. LTD.

THE NATIONAL
ENVIRONMENT AGENCY
Sandy Foo

DREW & NAPIER LLC

Don Ho & Associates

Kaiwei Ho MINISTRY OF MANPOWER

Jay Jay Just R. Transport Enterprise Pte Ltd.

Chong Kah Kheng RAJAH & TANN SINGAPORE LLP

Lam Fong Kiew
NEXIA TS TAX SERVICES PTE. LTD.

Soo How Koh PwC Singapore

K Latha

Wong Kum Hoong
ENERGY MARKET AUTHORITY

ACCOUNTING & CORPORATE REGULATORY AUTHORITY, ACRA

Dave Lau
Accounting & Corporate
REGULATORY AUTHORITY, ACRA

Yvonne Lay
INLAND REVENUE AUTHORITY
OF SINGAPORE

Lee Lay See RAJAH & TANN SINGAPORE LLP

Eng Beng Lee RAJAH & TANN SINGAPORE LLP

Yuan Lee Wong Tan & Molly Lim LLC

Yik Wee Liew Wong Partnership LLP

Peng Hong Lim
PH CONSULTING PTE. LTD.
William Lim

CREDIT BUREAU
SINGAPORE PTE. LTD.
Wai Hui Ling

BUILDING & CONSTRUCTION AUTHORITY

Joseph Liow

STRAITS LAW
Eugene Luah
DREW NAPIER

Renu Rajan Menon Drew Napier

Madan Mohan MDR LTD. Girish Naik PwC SINGAPORE

Beng Hong Ong Wong TAN & MOLLY LIM LLC

Muthu Palanivelu CYCLECT ELECTRICAL ENGINEERING PTE. LTD.

Lilian Quah
MINISTRY OF MANPOWER

Teck Beng Quek
LAND TRANSPORT AUTHORITY

Meera Rajah RAJAH & TANN SINGAPORE LLP

Lim Bok Hwa Sandy Just R. Transport Enterprise Pte Ltd.

Kwan Kiat Sim RAJAH & TANN SINGAPORE LLP

Hak Khoon Tan
ENERGY MARKET AUTHORITY

Tay Lek Tan PwC SINGAPORE

Siu Ing Teng
SINGAPORE LAND AUTHORITY

Elaine Teoh
MINISTRY OF TRADE & INDUSTRY

Siew Kwong Wong
ENERGY MARKET AUTHORITY

Elaine Yeo
SINGAPORE CUSTOMS

Jennifer Yeo MDR LTD.

Jennifer Yip Yoke Fun
BUILDING & CONSTRUCTION
AUTHORITY

Isaac Yong Fire Safety & Shelter Department

SLOVAK REPUBLIC

ZÁRECKÝ ZEMAN

Ján Budinský CRIF - SLOVAK CREDIT BUREAU, S.R.O.

Peter Čavojský CLS Čavojský & Partners, s.r.o.

Katarína Čechová

ČECHOVÁ & PARTNERS S. R. O. Tomas Cermak

WEINHOLD LEGAL
Tomáš Cibuía

White & Case s.r.o.

Peter Drenka HAMALA KLUCH VÍGLASKÝ S.R.O.

Jan Dvorecky

Green Integrated Logistics
(SLOVAKIA) S.R.O.

Sona Farkasova Monarex Audit Consulting

Matúš Fojtl GEODESY, CARTOGRAPHY AND CADASTRE AUTHORITY

AND CADASTRE AUTHORITY
Roman Hamala

HAMALA KLUCH VÍGLASKÝ S.R.O.

Tatiana Hlušková Ministry of Economy

Peter Hodál White & Case s.r.o.

Barbora Hrabcakova White & Case S.R.O.

Veronika Hrušovská PRK Partners s.r.o.

Miroslav Jalec Západoslovenská Distribučná AS

Jakub Jura DEDÁK & PARTNERS

Mária Juraševská

Michaela Jurková ĆECHOVÁ & PARTNERS S. R. O.

Tomáš Kamenec DFDÁK & PARTNERS Marián Kapec Západoslovenská Distribućná AS

Kristina Klenova White & Case s.r.o.

Martin Kluch HAMALA KLUCH VÍGLASKÝ S.R.O.

Roman Konrad PROFINAM, S.R.O.

Miroslav Kopac National Bank of Slovakia

Peter Kovac
Ministry of Economy

Jakub Kováčik
CLS ČAVOJSKÝ & PARTNERS, S.R.O.

Soňa Lehocká
ALIANCIAADVOKÁTOV AK, S.R.O.

Frantisek Lipka
ULC ČARNOGURSKÝ S.R.O.

Jakub Malý DETVAI LUDIK MALÝ UDVAROS

Nina Molcanova PwC SLOVAKIA

Tomáš Morochovič White & Case s.r.o.

Miloš Nagy Západoslovenská Distribučná AS

Andrea Olšovská PRK PARTNERS S.R.O. Peter Ondrejka MINISTRY OF ECONOMY

Ladislav Pompura
Monarex Audit Consulting

Simona Rapavá
White & Case s R O

Katarina Rohacova Monarex Audit Consulting

Gerta Sámelová-Flassiková

ALIANCIAADVOKÁTOV AK. S.R.O.

Zuzana Satkova *PwC Slovakia*

Christiana Serugova PwC SLOVAKIA

Jakub Skaloš Ministry of Economy

Jaroslav Škubal PRK Partners s.r.o.

Otakar Weis PwC SLOVAKIA

Katarina Zaprazna PwC SLOVAKIA

Michal Zathurecky White & Case S.R.O.

Miroslav Zaťko ČECHOVÁ & PARTNERS S. R. O.

SLOVENIA

LAW FIRM NEFFAT

Gregor Berkopec DELOITTE

Nina Bogataj Supreme Court Land REGISTRY DEPARTMENT

Miodrag Dordevic SUPREME COURT OF THE REPUBLIC OF SLOVENIA

Maša Drkušič ODI Law FIRM

Andrej Ekart
MINISTRY OF JUSTICE

Luka Fabiani Mojca Fakin CMS LEGAL

Aleksander Ferk
PwC SVETOVANJE D.O.O.

Ana Filipov FILIPOV O.P.D.O.O. IN COOPERATION WITH SCHOENHERR RECHTSANWALTE GMBH

Pavle Flere Tina Fuchs

BANK OF SLOVENIA Tajka Golob GROSS & GOLOB

Alenka Gorenčič

Mia Gostinčar LAW FIRM MIRO SENICA AND ATTORNEYS LTD.

Eva Gostisa JADEK & PENSA D.O.O. - O.P.

Hermina Govekar Vičič BANKA SLOVENIJE - CREDIT REGISTER SISBON

Teja Grad Odvetniki Šelih & PARTNERII, O.P., D.N.O

Damijan Gregorc LAW FIRM MIRO SENICA AND ATTORNEYS LTD.

Damjana Iglič BANK OF SLOVENIA

Branko Ilić *ODI Law Firm*

Andraž Jadek Matjaž Jan *ODI Law Firm*

Andrej Jarkovič Law Firm Janežič & Jarkovič Ltd.

Jernej Jeraj CMS LEGAL

Sabina Jereb MINISTRY FOR ENVIRONMENTAL AND SPATIAL PLANNING

Boris Kastelic FINANCIAL INSTITUTION OF THE REPUBLIC OF SLOVENIA

Lovro Kleindienst Transocean Shipping

Miro Košak Notary Office Košak

Brigita Kraljič CMS LEGAL

Nina Kristarič JADEK & PENSA D.O.O. - O.P.

Sabina Lamut LAMUTS D.O.O

Borut Leskovec JADEK & PENSA D.O.O. - O.P.

Jera Majzelj Odvetniki Šelih & Partnerji

Miroslav Marchev PwC Svetovanje D.O.O.

Matjaž Miklavčič SODO D.O.O.

Bojan Mlaj ENERGY AGENCY OF THE REPUBLIC OF SLOVENIA

Mojca Muha LAW FIRM MIRO SENICA AND ATTORNEYS LTD.

Jože Murko *Dodoma d.o.o.* Ela Omersa CMS LEGAL

Sonja Omerza

Aljaz Perme Ministry of Justice

Miroslav Pikovnik UNIJA RAČUNOVODSKA HIŠA D.D.

Nataša Pipan-Nahtigal Odvetniki Šelih & Partnerji

Petra Plevnik LAW FIRM MIRO SENICA AND ATTORNEYS LTD.

Bojan Podgoršek Notariat

Anka Pogačnik
PwC Svetovanje D.O.O.

Luka Pregelj

Jasmina Rešidović
Notary Office Košak

Konstanca Rettinger BANKA SLOVENIJE - CREDIT REGISTER SISBON

Ema Rode
MINISTRY OF FINANCE

Patricija Rot Sanja Savic Deloitte

Bostjan Sedmak

Branka Sedmak

JADEK & PENSA D.O.O. - O.P.

Jaka Simončič JADEK & PENSA D.O.O. - O.P.

Andreja Škofič Klanjšček Deloitte

Nives Slemenjak SCHOENHERR

Petra Smolnikar SCHOENHERR

Rok Starc Notary Office Košak

Gregor Strojin
SUPREME COURT OF THE
REPUBLIC OF SLOVENIA

Tilen Terlep Odvetniki Šelih & Partnerii

Nevenka Tory Notary Nevenka Tory

Ana Vran Law firm Fabiani, PETROVIC, JERAJ, LTD.

Sara Vrhunc JADEK & PENSA D.O.O. - O.P.

Nina Žefran *Deloitte*

Nina Zupan
Supreme Court of the
Republic of Slovenia

Tina Žvanut Mioč

SOLOMON ISLANDS

COMPANY HAUS - REGISTRAR OF COMPANIES

CREDIT & DATA BUREAU LIMITED

Rodney Begley
TRADCO SHIPPING

Don Boykin
PACIFIC ARCHITECTS LTD.

Anthony Frazier
Julie Haro
PREMIERE GROUP OF
COMPANIES LTD.

Jarrod Harrington
ASIAN DEVELOPMENT BANK

Douglas Hou

Sebastian Ilala
BJS AGENCIES LTD.
John Katahanas

SOI - LAW

Aaron Levine
ASIAN DEVELOPMENT BANK

Wayne Morris
Morris & Sojnocki
Chartered Accountants

Maurice Nonipitu
KRAMER AUSENCO

Megan Praeger Honiara City Council

Livingston Saepio HONIARA CITY COUNCIL

Gregory Joseph Sojnocki Morris & Sojnocki Chartered Accountants

John Sullivan SoL - LAW Gabriel Suri

Suri's Law Practice Makario Tagini GLOBAL LAWYERS, BARRISTERS & SOLICITOR

Cindrella Vunagi Honiara City Council

Pamela Wilde Ministry for Justice AND LEGAL AFFAIRS

Yolande Yates
John Zama

SOMALIA

Hafsa Aamin MINISTRY OF FOREIGN AFFAIRS

Mohamed A. Abdi

GALMUDUG CHAMBER OF

COMMERCE AND INDUSTRY

Abdulwahab Hassan Abdullahi

Ismail Abdullahi MINISTRY OF LABOUR AND SOCIAL AFFAIRS

Zainab Adam Mogadishu Chamber of Commerce & Industry

Abdisalam Mohamed Addow MINISTRY OF COMMERCE & INDUSTRY

Abdikarin Mohamed Ahmed Horn Legal Consulting Services

Tahlil H. Ahmed Horn Legal Consulting Services

SOMTECH CONSTRUCTION

Maryan Ahmed Harun

HORN LEGAL CONSULTING SERVICES

Mohamed Ali SIMATECH INTERNATIONAL -SIMA MARINE LTD.

Osman Ahmed Ali

Raage Mohamed Ali MINISTRY OF COMMERCE & INDUSTRY

Abdullahir Ali Adow Mayor's Office at the Municipality of Mogadishu

Saiid Ali Osoble Mogadishu Public Notary Dhoore Bile

EAST AFRICA MODERN

ENGINEERING COMPANY
(EAMECO)

Abdi Abshir Dorre Mogadishu Chamber of Commerce & Industry

Mohamed Dubad EAST AFRICA MODERN ENGINEERING COMPANY (EAMECO)

Hassan Mohammed Farah HOLAC CONSTRUCTION COMPANY

Suldan Farah

Omar Faruq Sheikh HOWLSON FORWARDING AND CLEARANCE

Abdullahi Ahmed Gutale SOMALI CHAMBER OF COMMERCE & INDUSTRY

Abdiwahid Osman Haji Mogadishu Law Office

Mahdi Hassan Daryeel Shipping and Forwarding

Mohamed Ali Hassan MINISTRY OF COMMERCE & INDUSTRY

Mohamed Jackub Hassan MINISTRY OF COMMERCE & INDUSTRY

Abdirahman Hassan Wardere

Mohamed Ahmed Hussein MINISTRY OF LABOUR AND SOCIAL AFFAIRS

Said Mohamed Hussein MINISTRY OF COMMERCE & INDUSTRY

Ahmed Jaura Ehure

ADAMI GENERAL SERVICE

Abdulqadir Omar Kaatib
KAATIB PUBLIC NOTARY

Godfrey Kleuna Macharia

Abdukadir Osman Mohamed MINISTRY OF COMMERCE & INDUSTRY

Sadia Hassan Mohamed

Hassan Mohamed Ali Mogadishu Law Office

Bashir Mohamed Sheikh Mogadishu University

Abdiwahad Mohamud Mogadishu Chamber of Commerce & Industry

Abdullahi Ahmed Mohed MINISTRY OF COMMERCE & INDUSTRY

Sabriye Moallim Musse MINISTRY OF COMMERCE &

Hassan Noor Hanvard Africa

Hilal Osman FSO INSURANCE

(EAMECO)

Koshir Osman SIMA MARINE SOMALIA

Samia Saciid EAST AFRICA MODERN ENGINEERING COMPANY

Hassan Yussuf International Bank of Somalia

SOUTH AFRICA

NORTON ROSE FULBRIGHT SOUTH AFRICA

Gerhard Badenhorst

Claire Barclay
Cuffe Dekker Hofmeyr Inc.

Lauren Becker
Werksmans Inc.

Ashley Kim Biggs
BID CORPORATION LIMITED

Kobus Blignaut

ATTORNEY

Tony Bolton
Tony Bolton Architect

Brendon Christian Business Law BC Haydn Davies

WEBBER WENTZEL
Gretchen de Smit

ENS

Heather Dodd SAVAGE + DODD ARCHITECTS

Kim Goss Bowman Gilfillan Inc.

Anine Greeff TransUnion

Wesley Grimm
WEBBER WENTZEL

Njabulo Hlophe WERKSMANS INC.

Tobie Jordaan
CLIFFE DEKKER HOFMEYR INC.

J. Michael Judin
JUDIN COMBRINCK INC. ATTORNEYS

Lisa Koenig

Leza Marie Kotzé SHEPSTONE & WYLIE

Lloyd Langenhoven
BOWMAN GILFILLAN INC.

Paul Lategan SHEPSTONE & WYLIE

Johnathan Leibbrandt Webber Wentzel

Eric Levenstein
WERKSMANS INC.

Shoayb Loonat
ENUMERATE CONSULTING

Kyle Mandy PwC South Africa

Mahomed Monga GROSSKOPFF LOMBART HUYBERECHTS & ASSOCIATES ARCHITECTS

Kacey Moses African Seas Freight FORWARDERS

Callum O'Connor

BAKER & MCKENZIE
Graeme Palmer

GARLICKE & BOUSFIELD INC.

Kwanele Radebe

THE STANDARD BANK OF

SOUTH AFRICA LIMITED

Binayka Rama ACTIVATE ARCHITECTURE (PTY) LTD.

Malope Ramagaga CITYPOWER

Lucinde Rhoodie CLIFFE DEKKER HOFMEYR INC.

Shirley Salvoldi

Chelsea Efrat Shar
BOWMAN GILFILLAN INC.

Richard Shein
BOWMAN GILFILLAN INC.

Yondela Silimela City of Johannesburg - Building Development Management

Rajat Ratan Sinha RCS PVT. LTD. BUSINESS ADVISORS GROUP

lan Statham BDO

Riaan Stipp PwC South Africa

Danie Strachan ADAMS & ADAMS

Jane Strydom

Anastasia Vatalidis WERKSMANS INC.

Paul Vermulan CITYPOWER

Jean Visagie PwC South Africa

Rory Voller

COMPANIES AND INTELLECTUAL PROPERTY COMMISSION (CIPC)

Anthony Whittaker CITYPOWER

Gareth Williams-Wynn
KARTER MARGUB & ASSOCIATES

Colin Wolfsohn Wolfsohn and Associates

Sicelo Xulu

SOUTH SUDAN

MINISTRY OF ELECTRICITY AND DAMS

Mufti Othaneil Akum Ministry of Justice

Mutakhul Ali

Roda Allison Dokolo LOMORO & CO. ADVOCATES

Monyluak Alor Kuol LIBERTY ADVOCATES LLP

Jimmy Araba Parata Engineering Council of South Sudan

Gabriel Isaac Awow
MINISTRY OF JUSTICE

Martijn Breedveld RECON FM INTERNATIONAL

Christo Jada RCB Consulting Co. Ltd.

Jimmy Kato
JIREH SERVICES COMPANY LIMITED

Kamba Kenyi DEPARTMENT OF HOUSING

Biju Kumar MS BOLLORÉ AFRICA LOGISTICS

Hellen Achiro Lotara CENTRAL EQUATORIA MINISTRY OF LABOR, PUBLIC SERVICE & HUMAN RESOURCES

Robert Lwoki South Sudan Land Commission

Petro Maduk Deng QATAR NATIONAL BANK SOUTH SUDAN

Ramadhan A.M. Mogga RAMADHAN & LAW ASSOCIATES

Issa Muzamil Juba Associated Advocates Peter Atem Ngor RHINO STARS

Peter Pitya MINISTRY OF HOUSING

Lomoro Robert Bullen LOMORO & Co. ADVOCATES

Emmanuel Sadaraka

Jeremaih Sauka Ministry of Justice

Sara Seyoum
X-REME ARCHITECTS

James Tadiwe
National Consultants
Association

Paul Wanambuko Accountant

Daniel Wani ENGINEERING COUNCIL OF SOUTH SUDAN

SPAIN

Basilio Aguirre REGISTRO DE LA PROPIEDAD DE ESPAÑA

Inigo Alejandre Ashurst LLP

Angel Alonso Hernández URÍA & MENÉNDEZ, MEMBER OF LEX MUNDI

Alfonso Alvarado Planas Dirección General de Industria, Energía y Minas

Javier Álvarez J&A GARRIGUES SLP

Elena Álvarez Fernández

José Ignacio Antón DLA PIPER SPAIN SLU

Jacobo Archilla Martín-Sanz ASOCIACION/COLEGIO NACIONAL DE INGENIEROS DEL ICAI

Irene Arévalo
White & Case

Serena Argente Escartín
RAPOSO BERNARDO & ASSOCIADOS

Nuria Armas Banco de España

Ana Armijo Ashurst LLP

Ana Galán Arquiaga CLEANERGETIC SEERS SOLUTIONS SLU

Antonio Bautista CLEANERGETIC SEERS SOLUTIONS SLU

Denise Bejarano PÉREZ - LLORCA

Andrés Berral
CLIFFORD CHANCE

Henar Bocigas Arias J&A GARRIGUES SLP Vicente Bootello

J&A GARRIGUES SLP
Agustín Bou

Héctor Bouzo Cortejosa SOLCAISUR S.L.

Antonio Bravo
EVERSHEDS NICEA
Laura Camarero
BAKER & MCKENZIE

Laura Lanos Camarero

Rosalia Cambronero Dirección General DEL ESPACIO PÚBLICO, AYUNTAMIENTO DE MADRID

Lola Cano

Clotilde Abascal Cánovas DLA PIPER SPAIN SLU Adriana Carrasco

DLA PIPER SPAIN SLU
Alvaro Cid-Luna
DLA PIPER SPAIN SLU

Lorenzo Clemente Naranjo J&A GARRIGUES SLP

Miguel Cruz Amorós PwC Spain

Leonardo Felice Cultrera Munoz

ASTER ABOGADOS
Pelayo de Salvador Morell
DESALVADOR REAL

Iván Delgado González

Rossanna D'Onza BAKER & MCKENZIE

ESTATE LAWYERS

lván Escribano J&A GARRIGUES SLP Antonio Fernández

J&A GARRIGUES SLP
Adriadna Galimany
GÓMEZ-ACEBO &
POMBO AROGADOS

Patricia Garcia
BAKER & MCKENZIE

Valentín García González Cuatrecasas, Gonçalves Pereira

Ignacio García Silvestre BAKER & MCKENZIE Borja García-Alamán

J&A GARRIGUES SLP
Héctor Gómez Ferrero

DLA PIPER SPAIN SLU

Juan Ignacio Gomeza Villa

Notario de Bilbao Carlos Rueda Gómez-Calcerrada Gómez-Acebo &

Pombo Abogados Flaminia González-Barba Bolza

WHITE & CASE

David Grasa Graell

MONEREO, MEYER &

MARINEL-LO ABOGADOS SLP

Juan Miguel Hernandez Herrera URÍA & MENÉNDEZ, MEMBER OF LEX MUNDI Gabriele Hofmann

FOURLAW ABOGADOS Alejandro Huertas León J&A GARRIGUES SLP

Tatiana Llorente

URÍA MENÉNDEZ

Juan Carlos Bleda López DLA PIPER SPAIN SLU

Marina Lorente J&A GARRIGUES SLP Alberto Lorenzo BANCO DE ESPAÑA Joaquin Macias

ASHURST LLP
Alberto Manzanares
ASHURST LLP

Daniel Marín Gómez-Acebo & Pombo Abogados

Sergio Martin EQUIFAX IBERICA

Ignacio Martín Martín Fernández CAZORLA ABOGADOS, SLP

Bartolomé Martín Fernéndez DLA PIPER SPAIN SLU

Jorge Martín-Fernández CLIFFORD CHANCE

Alberto Mata The Spain American Bar Association

José Manuel Mateo J&A GARRIGUES SLP

María Jesús Mazo Venero Consejo General del Notariado

José María Menéndez Sánchez ASOCIACION/COLEGIO NACIONAL DE INGENIEROS DEL ICAI

Valentin Merino Lopez
Valentin Merino Arquitectos SL

Alberto Monreal Lasheras PwC Spain

Pedro Moreira dos Santos SCA LEGAL

Eva Mur Mestre PwC Spain

Pedro Neira CAZORLA ABOGADOS, SLP

Àlex Nistal Vázquez Monereo, Meyer & Marinel-Lo Abogados SLP

Alejandro Nuñez Jimenez CLEANERGETIC SEERS SOLUTIONS SLU

Rafael Núñez-Lagos Uría & Menéndez, MEMBER OF LEX MUNDI

Álvaro Felipe Ochoa Pinzón J&A GARRIGUES SLP

Francisco Pablo
DHL Express

Isabel Palacios CLIFFORD CHANCE

Carla Palau Segura Gómez-Acebo & Pombo Abogados

Daniel Parejo Ballesteros

J&A GARRIGUES SLP

Julio Peralta de Arriba White & Case

María José Plaza Asociacion/Colegio Nacional DE INGENIEROS DEL ICAI

Carlos Pol Jausas

Ignacio Quintana PwC Spain

Nelson Raposo Bernardo Raposo Bernardo & Associados

Fátima Rico-Villademoros González DLA PIPER SPAIN SLU

Álvaro Rifá *Uría Menéndez*

Eduardo Rodríguez-Rovira URÍA & MENÉNDEZ, MEMBER OF LEX MUNDI

Álvaro Rojo J&A Garrigues SLP Javier Romeu
TIBA INTERNACIONAL SA

Irene Rueda Liñares GÓMEZ-ACEBO & POMBO ABOGADOS

Mireia Sabate
BAKER & MCKENZIE

Jaime Salvador Russell Bedford España Auditores y Consultores SL - MEMBER OF RUSSELL BEDFORD INTERNATIONAL

José Sánchez Eversheds Nicea

Eduardo Santamaría Moral J&A GARRIGUES SLP

Pablo Santos Fita
DELOITTE ABOGADOS

Miguel Sarabia
DLA PIPER SPAIN SLU

Aída Sevillano DLA PIPER SPAIN SLU

Raimon Tagliavini

Francisco Téllez de Gregorio Fourlaw Abogados

Adrián Thery

J&A GARRIGUES SLP

Roberto Tojo Thomas de Carranza CUFFORD CHANCE

Victoriano Travieso
STEPINLAW S.L.P.

Alejandro Valls

BAKER & MCKENZIE

Adrián Vázquez Uría & Menéndez, MEMBER OF LEX MUNDI

Juan Verdugo J&A GARRIGUES SLP

Fernando Vives Ruiz J&A GARRIGUES SLP

Marta Zarco Eversheds Nicea

Natalia Zumárraga DLA PIPER SPAIN SLU

SRI LANKA

Asanka Abeysekera TIRUCHELVAM ASSOCIATES

Nihal Sri Ameresekere Consultants 21 Ltd.

Surangi Arawwawala PwC Sri Lanka

Peshala Attygalle Nithya Partners

Harsha Cabral CHAMBER'S OF HARSHA CABRAL

Senajith Dasanayake CEYLON ELECTRICITY BOARD

Chamari de Silva F.J. & G. De SARAM

Nilmini Ediriweera Julius & Creasy

Manjula Ellepola F.J. & G. De Saram

Amila Fernando

Anjali Fernando F.J. & G. De Saram

Ayomi Fernando EMPLOYERS' FEDERATION OF CEYLON Bimal Fernando PROJECT SERVICES LTD.

P.N.R. Fernando COLOMBO MUNICIPAL COUNCIL

Saman Gamage CEYLON ELECTRICITY BOARD Thuwaraka Ganeshan TIRUCHELVAM ASSOCIATES

Thambippillai Gobalasingam

Jivan Goonetilleke D.L. & F. DE SARAM

Naomal Goonewardena NITHYA PARTNERS

Ramal Gunasekera LAN MANAGEMENT DEVELOPMENT SERVICE

Shehara Gunasekera F.J. & G. De SARAM

Anandhiy Gunawardhana Julius & Creasy

Thilanka Namalie Haputhanthrie Julius & Creasy

Dharshika Herath Gunaratne SUDATH PERERA ASSOCIATES

M. Basheer Ismail

Sonali Jayasuriya-Rajapakse

Shamalie Jayatunge

Keerthi Jayawardana LAN MANAGEMENT DEVELOPMENT SERVICE

Sanjaya Jayawardene Progressive Design Associates

Niral Kadawatharatchie FREIGHT LINKS INTERNATIONAL (PTE.) LTD.

Yudhishtran Kanagasabai PwC Sri Lanka Charana Kanankegamage

F.J. & G. DE SARAM

H.E.I. Karunarathna COLOMBO MUNICIPAL COUNCIL

Sankha Karunaratne F.J. & G. DE SARAM

Uma Kitulgoda F.J. & G. De Saram

Janaka Lakmal CREDIT INFORMATION BUREAU LTD.

Ishara Madarasinghe F.J. & G. DE SARAM

Kandiah Neelakandan NEELAKANDAN & NEELAKANDAN

Abirami Nithiananthan TIRUCHELVAM ASSOCIATES

Nirosha Peiris TIRUCHELVAM ASSOCIATES

Priyantha Peiris COLOMBO MUNICIPAL COUNCIL

Dayaratne Perera Colombo Municipal Council

K.L.G. Thilak Perera

DEPARTMENT OF CUSTON

Nissanka Perera PwC Sri Lanka

Sudath Perera SUDATH PERERA ASSOCIATES

Nishan Premathiratne CHAMBER'S OF HARSHA CABRAL M. Puviharan

DEPARTMENT OF CUSTOMS

S. Rajendran

DEPARTMENT OF CUSTOMS

Rasheedha Ramjani TIRUCHELVAM ASSOCIATES

Hiranthi Ratnayake PwC Sri Lanka

Sanjeewanie Ratnayake CREDIT INFORMATION BUREAU LTD.

Mohamed Rizni SPEED INTERNATIONAL FREIGHT SYSTEMS LTD.

Heshika Rupasinghe TIRUCHELVAM ASSOCIATES

Achithri Silva SUDATH PERERA ASSOCIATES Shane Silva

JULIUS & CREASY

Priya Sivagananathan Julius & CREASY

A.H. Sumathipala
NEELAKANDAN & NEELAKANDAN

Harshana Suriyapperuma SECURITIES & EXCHANGE COMMISSION

J.M. Swaminathan Julius & CREASY

Bandula S. Tilakasena

Shehara Varia

F.J. & G. DE SARAM
G.G. Weerakkody
COLOMBO MUNICIPAL COUNCIL

Sheanda Wijetunge NITHYA PARTNERS

Jagath P. Wijeweera Department of Customs

John Wilson

ST. KITTS AND NEVIS

KELSICK, WILKIN AND FERDINAND

Michella Adrien
THE LAW OFFICES OF
MICHELLA ADRIEN

Rublin Audain
AUDAIN & ASSOCIATES

Neil Coates GRANT THORNTON

Jan Dash LIBURD AND DASH

Rayana Dowden WEBSTER LAW FIRM

Barbara L. Hardtman HARDTMAN & ASSOCIATES

Dahlia Joseph Joseph Rowe Attorneys-at-Law

Te Andre Joseph CREATIVE DESIGNS

Sherry-Ann Liburd-Charles GONSALVES PARRY Fonsonia O'Garro-Lewis

BRISBANE O'GARRO ALVARANGA Shaunette Pemberton

Tony Scatliffe II
R & T DESIGN-BUILD
CONSULTANTS GROUP LTD.

GRANT THORNTON

Marva Thompson
St. Kitts Electricity Department

Sanshe N.N. Thompson
St. Kitts Electricity Department

Deborah Tyrell

Leonora Walwyn *WalwynLaw*

Charles Wilkin QC KELSICK WILKIN & FERDINAND

Rodney Wilson Home Designs

ST. LUCIA

LUCELEC

Clive Antoine
Ministry of Sustainable
Development, Energy,
Science and Technology

Thaddeus M. Antoine TM ANTOINE PARTNERS

Natalie Augustin
GLITZENHIRN AUGUSTIN & Co.

Judge Francis Belle EASTERN CARIBBEAN SUPREME COURT

Vincent Boland
BANK OF SAINT LUCIA LIMITED

Sardia Cenac- Prospere FLOISSAC FLEMING & ASSOCIATES Glenn Charlemagne

Superior Shipping Services
Geoffrey Duboulay

FLOISSAC FLEMING & ASSOCIATES
Michael Duboulay
FLOISSAC FLEMING & ASSOCIATES

Barbara Eloi Carribean Cargo DC

Brenda Floissac-Fleming FLOISSAC FLEMING & ASSOCIATES

Peter I. Foster
PETER I. FOSTER & ASSOCIATES

Carol J. Gedeon CHANCERY CHAMBERS

Garth George St. Lucia Electricity Services Ltd. Trudy O. Glasgow

TRUDY O. GLASGOW &
ASSOCIATES
Cheryl Goddard-Dorville

FLOISSAC FLEMING & ASSOCIATES
Claire Greene-Malaykhan

PETER I. FOSTER & ASSOCIATES

Adrian Hilaire

ST. LUCIA AIR AND

SFAPORT AUTHORITY

Natasha James EASTERN CARIBBEAN SUPREME COURT

Cuthbert McDiarmed Ministry of Physical DEVELOPMENT, HOUSING, AND URBAN RENEWAL

Richard Peterkin

Joanna Raynold Arthurton Ministry of Physical Development, Housing, AND URBAN RENEWAL

Martin S. Renee RENEE'S CONSTRUCTION COMPANY

Matthew T. Sargusingh TRI-FINITY ASSOCIATES

Catherine Sealys
PROCUREMENT SERVICES
INTERNATIONAL

Anya Trim GRANT THORNTON

Avery Trim
MINISTRY OF PHYSICAL
DEVELOPMENT, HOUSING,
AND URBAN RENEWAL

Leandra Gabrielle Verneuil CHAMBERS OF JENNIFER REMY & ASSOCIATES

ST. VINCENT AND THE GRENADINES

ST. VINCENT ELECTRICITY SERVICES LTD.

Michaela N. Ambrose BAPTISTE & Co. LAW FIRM

Kay R.A. Bacchus-Browne Kay Bacchus-Browne Chambers

Rene M. Baptiste BAPTISTE & Co. LAW FIRM

Odelinda Barbour BAPTISTE & Co. LAW FIRM INC.

Anthony Bowman MINISTRY OF HOUSING, INFORMAL HUMAN SETTLEMENTS, LANDS AND SURVEYS

Mikhail A.X. Charles
BAPTISTE & Co. LAW FIRM

Syran Clarke The Bank of Nova Scotia - St. VINCENT AND THE GRENADINES

Stanley DeFreitas

DEFREITAS & ASSOCIATES

Vilma Diaz de Gonsalves BDO EASTERN CARIBBEAN

Theona R. Elizee-Stapleton
COMMERCE & INTELLECTUAL
PROPERTY OFFICE (CIPO)

Ralph Henry Scotiabank

Zhinga Horne Edwards Law Chambers of Zhinga Horne Edwards

Stanley John ELIZABETH LAW CHAMBERS

Moulton Mayers
Moulton Mayers Architects

Michael Richards
GLOBALINK LOGISTICS GROUP

Martin Sheen
COMMERCE & INTELLECTUAL
PROPERTY OFFICE (CIPO)

Shelford Stowe Ministry of Housing, Informal Human Settlements, Lands and Surveys

Trevor Thompson TVA Consultant

Carlos Williams
WILLIAMS CUSTOM &
SHIPPING AGENCY

SUDAN

Omer Abdel Ati Omer Abdelati Law Firm

Ali Abdelrahman Khalil Shami, Khalil & Siddig Advocates

Mustafa Abdelwahab CIASA

Mohammed Abdullah Mohammed SDV Logistics

Abdalla Abuzeid ABDALLA A. ABUZEID & ASSOCIATES Mohamed Ibrahim Adam Dr. ADAM & ASSOCIATES

Al Fadel Ahmed Al Mahdi AL MAHDI LAW OFFICE

Emtinan Ali CIASA

Mohamed Alobodi CIASA

Ahmed M. Elhillali AMERICAN SUDANESE CONSULTING INC.

Hiba Elsayed Abdo Mahmoud Elsheikh Omer & Associates Advocates

Hatim Elshoush
EL BARKAL ENGINEERING COMPANY

Asma Hamad Abdullatif Ali MAHMOUD ELSHEIKH OMER & ASSOCIATES ADVOCATES

Amr Hamad Omar EMIRATES ISLAMIC BANK

Elwaleed Hussein CIASA

Hind Hussein ARAMEX INTERNATIONAL FOR SERVICES CO. LTD.

Ahmed Mahdi Mahmoud Elsheikh Omer & Associates Advocates

Tarig Mahmoud Elsheikh Omer Mahmoud Elsheikh Omer & Associates Advocates

Amel Mohamed Shrif
MAHMOUD ELSHEIKH OMER &
ASSOCIATES ADVOCATES

Tarig Monim
TM Advisory

Abdulhakim Omar SDV Logistics

Nafisa Omer Omer Abdelati Law Firm

Rayan Omer Omer Abdelati Law Firm

Razan Saif Eldin Abdalla MAHMOUD ELSHEIKH OMER & ASSOCIATES ADVOCATES

Sara Saif Elislam Abbas MAHMOUD ELSHEIKH OMER & ASSOCIATES ADVOCATES

Enas Salih SHAMI, KHALIL & SIDDIG ADVOCATES

Wafa Shami Shami, Khalil & Siddig Advocates

Marwa Taha SHAMI, KHALIL & SIDDIG ADVOCATES

Abdel Gadir Warsama Ghalib Dr. Abdel Gadir Warsama Ghalib & Associates Legal Firm

Mohamed Zain

KAYAN Consultancy

SURINAME

NOTARIAAT BLOM
Sieglien Burleson

COMPETITIVENESS UNIT SURINAME

G. Clide Cambridge PARAMARIBO CUSTOM BROKER & PACKER

Dennis Chandansingh DCA Accountants & Consultants

Anneke Chin-A-Lin NOTARIAAT J.A. JADNANANSING

Joanne Danoesemito VSH SHIPPING

Anoeschka Debipersad
A.E. DEBIPERSAD & ASSOCIATES

Norman Doorson MANAGEMENT INSTITUTE GLIS

Marcel K. Eyndhoven
N.V. ENERGIEBEDRIJVEN SURINAME

Johan Kastelein Kastelein Design

Henk Naarendorp
CHAMBER OF COMMERCE &
INDUSTRY

Joanne Pancham Chamber of Commerce & Industry

Frank E. M. Raijmann BDO

Adiel Sakoer
N.V. GLOBAL EXPEDITION

Martha P. Schaap HAKRINBANK N.V.

Prija Soechitram CHAMBER OF COMMERCE & INDUSTRY

Albert D. Soedamah

LAWFIRM SOEDAMAH &

ASSOCIATES

Radjen A. Soerdjbalie NOTARIAAT R.A. SOERDJBALIE

Maureen Tjon Jaw Chong

Silvano Tjong-Ahin *Management Institute GLIS*

Carol-Ann Tjon-Pian-Gi Lawyer & Sworn Translator

Andy B. Wong
N.V. Energiebedrijven Suriname

Anthony Wong GENERAL CONTRACTORS ASSOCIATION OF SURINAME

SWAZILAND

FEDERATION OF SWAZILAND EMPLOYERS AND CHAMBER OF COMMERCE

TRANSUNION ITC (PTY) LTD.

Deon Appelcryn DHL

Lucas Bhembe

Tenele Dhladhla Swaziland Electricity Company

Musa Dlamini M.L. DLAMINI ATTORNEYS

Veli Dlamini INTERFREIGHT PTY. LTD.

Chris Forte

Swazı Surveys Bonginkosi Ginindza

Ncamsile Hlanze

Fisokuhle Hlope M.L. DLAMINI ATTORNEYS

Zwelethu Desmond Jele ROBINSON BERTRAM

Andrew Linsey
PwC Swaziland

Muzi Imasina MBABANE TOWN COUNCIL Mangaliso Magagula Magagula & Hlophe

Nhlanhla Maphanga LANG MITCHELL ASSOCIATES

Nontombi Maphanga Swaziland Water Services Corporation

Tshidi Masisi-Hlanze Masisi-Hlanze Attorneys

Theo Mason
PwC Swaziland

Sabelo Masuku Howe Masuku Nsibande Attorneys

Steve Mitchell MMA

Mandla Mkhwanazi Mandla Z. Mkhwanazi AND ASSOCIATES

George Mzungu
M&E Consulting Engineers

Jerome Ndzimandze
FJ Building Construction

Kobla Quashie
Kobla Quashie AND Associates

José Rodrigues RODRIGUES & ASSOCIATES

Zweli T. Shabangu Magagula & Hlophe

Bongani Simelane MUNICIPAL COUNCIL OF MBABANE

Muzi Simelane
Waring Simelane

Pieter Smoor Integrated Development Consultants (IDC)

Caroline Sullivan KPMG

John Thomson Mormond Electrical Contractors

Manene Thwala
THWALA ATTORNEYS

Bradford Mark Walker
Brad Walker Architects

SWEDEN

Charles Andersson ASHURST ADVOKATBYRÅ AB

Therese Andersson ÖHRLINGS PRICEWATERHOUSECOOPERS AB

Mats Berter MAQS LAW FIRM

Emil Bertfelt ÖHRLINGS

PRICEWATERHOUSE COOPERS AB
Caroline Bogemyr

Hammarskiöld & Co. Helena Brännvall Advokatfirman Vinge KB,

MEMBER OF LEX MUNDI Alexander Broch ÖRESUNDS REDOVISNING AB

Laura Carlson STOCKHOLM UNIVERSITY, DEPARTMENT OF LAW

Åke Dahlqvist

Mia Edlund BAKER & MCKENZIE

Mia Fogelberg Ashurst Advokatbyrå AB Ylva Forsberg Roschier Sweden

Peder Hammarskiöld Hammarskiöld & Co.

Lars Hartzell ELMZELL ADVOKATBYRÅ AB, MEMBER OF IUS LABORIS

Elisabeth Heide Ashurst Advokatbyrå AB

Camilla Holmkvist Ashurst Advokatbyrå AB

James Hope Advokatfirman Vinge KB, MEMBER OF LEX MUNDI

Erik Hygrell Wistrand Advokatbyrå

Rickard Jansson PANALPINA AB

Jenny Jilmstad ASHURST ADVOKATBYRÅ AB

Kim Jokinen Ö*HRLINGS*

PRICEWATERHOUSECOOPERS AB

Rikard Lindahl ADVOKATFIRMAN VINGE KB, MEMBER OF LEX MUNDI

Dennis Linden *Lantmäteriet*

Inger Lindhe

Heléne Lindqvist BOLAGSVERKET - SWEDISH COMPANIES REGISTRATION OFFICE (SCRO)

Thomas Lindqvist
HAMMARSKIÖLD & Co.

Christoffer Monell

MANNHEIMER SWARTLING

ADVOKATBYRÅ

Malin Nordin MAQS LAW FIRM

Karl-Arne Olsson Gärde Wesslau Advokatbyrå

Felix Rudberg

Therese Säde ADVOKATFIRMAN VINGE KB, MEMBER OF LEX MUNDI

Bojana Saletic HAMMARSKIÖLD & CO.

Albert Wållgren

Jesper Schönbeck Advokatfirman Vinge KB, MEMBER OF LEX MUNDI

ADVOKATFIRMAN VINGE KB, MEMBER OF LEX MUNDI Carl Johan Wallnerström SWEDISH ENERGY

(ENERGIMARKNADSINSPEKTIONEN)
Petter Wenehult
ELMZELL ADVOKATBYRÅ AB,

MARKETS INSPECTORATE

MEMBER OF IUS LABORIS
Camilla Westerlund
ALPHAGLOBE LOGISTICS

SWITZERI AND

Rashid Bahar Bär & Karrer AG

Beat M. Barthold

Marc Bernheim STAIGER, SCHWALD & PARTNER LTD. Myriam Büchi-Bänteli
PwC Switzerland
Lukas Bühlmann
PwC Switzerland

Martin Burkhardt Lenz & Sтаенеція

Andrea Cesare Canonica Swiss Customs

Boudry Charles LALIVE

Stefan Eberhard

OBERSON ABELS SA

Suzanne Eckert

WENGER PLATTNER

Jana Essebier

VISCHER AG

Claudio Fischer ERNST & YOUNG

Robert Furter
PESTALOZZI, MEMBER
OF LEX MUNDI

Gaudenz Geiger STAIGER, SCHWALD & PARTNER LTD.

Debora Ghilardotti MAG Legis SA

Thomas H. Henle

IL INDUSTRIE-LEASING LTD.

Nicolas Herzog Niedermann Rechtsanwälte

Anouk Hirt Bär & Karrer AG Jakob Hoehn Pestalozzi, member of Lex Mundi

Ani Homberger LALIVE

Patrick Hünerwadel LENZ & STAEHELIN

Sara lanni VISCHER AG

VISCHER AG Mattias Johnson

FRORIEP

Cyrill Kaeser

LENZ & STAEHELIN

Michael Kramer
PESTALOZZI, MEMBER
OF LEX MUNDI

Yury Kudryavtsev Audiconsult SA - member of Russell Bedford International

Cédric Lenoir *LALIVE*

Beat Luescher AZ ELEKTRO AG

Mario Maier Orrick, Herrington & SUTCLIFFE LLP

Andrea Molino MAG LEGIS SA

Konrad Moor Bürgi Nägeli Lawyers

Roman Rinderknecht ERNST & Young

Charlotte Sophie Rüegg LENZ & STAEHELIN

Ueli Schindler AECOM/URS

Daniel Schmitz
PwC Switzerland

Walter Sommer ERNST & YOUNG

Thomas Strassner Orrick, Herrington & Sutcliffe LLP

Corinne Studer HANDELSREGISTERAMT DES KANTONS

Jean-Paul Vulliéty
I AI IVF

Patrick Weber EKZ ELEKTRIZITÄTSWERKE DES KANTONS ZÜRICH

Stefan Zangger BELGLOBE INTERNATIONAL LLC

Marc Zimmermann LENZ & STAEHELIN

SYRIAN ARAB REPUBLIC

Wadih Abou Nasr PwC LEBANON

Alaa Ahmad Syrian Strategic Think Tank Research Center

Hanan Alhomse CENTRAL BANK OF SYRIA

Abir Alkadi Syrian Strategic Think Tank Research Center

Jamil Ammar RUTGERS LAW SCHOOL Ghada Armali

SARKIS & ASSOCIATES
Richard El Mouallem
PWC LEBANON

Nada Elsayed PwC LEBANON

Anas Ghazi MEETHAK - LAWYERS & CONSULTANTS

Gordon Gray National U.S.-Arab Chamber of Commerce

Mohammad Joumaa PWC LEBANON Fadi Kardous KARDOUS LAW OFFICE

Mamon Katbeh
CENTRAL BANK OF SYRIA
Guevara Mihoub

HEKMIEH GROUP Randa Moftah

Randa Moftah CENTRAL BANK OF SYRIA

Alaa Nizam Gabriel Oussi *Oussi Law Firm*

Ramez Raslan
COMMERCE & ENGINEERING

Danny Saada United Company For ELECTRICAL PROJECTS

Housam Safadi SAFADI BUREAU Fadi Sarkis

SARKIS & ASSOCIATES
Arem Taweel

EBRAHEEM TAWEEL LAW OFFICE Ebraheem Taweel EBRAHEEM TAWEEL LAW OFFICE

TAIWAN, CHINA

Mark Brown
Winkler Partners

Jack Chang
YANGMING PARTNERS

Joyce Chang YANGMING PARTNERS

Kuo-ming Chang
JOINT CREDIT INFORMATION CENTER

Victor I. Chang LCS & PARTNERS Christine Chen WINKLER PARTNERS

Daniel Chen
WINKLER PARTNERS
Edgar Y. Chen

TSAR & TSAI LAW FIRM, MEMBER OF LEX MUNDI Emily Chen

LCS & PARTNERS
Nicholas V. Chen
PAMIR LAW GROUP

Romy Chen
National Development Council

Yo-Yi Chen FORMOSA TRANSNATIONAL

Ben Cheng TSAR & TSAI LAW FIRM,

MEMBER OF LEX MUNDI Chun-Yih Cheng FORMOSA TRANSNATIONAL

Chih-Hung Chiang
MINISTRY OF INTERIOR

Tiffany Fan WINKLER PARTNERS

Philip T. C. Fei Fei & CHENG Associates

Mark Harty LCS & PARTNERS

Sophia Hsieh
TSAR & TSAI LAW FIRM,
MEMBER OF LEX MUNDI
Barbara HSU

SDV Logistics Robert Hsu SDV Logistics

Theresa Hu NATIONAL DEVELOPMENT COUNCIL

Margaret Huang LCS & PARTNERS T.C. Huang HUANG & PARTNERS

Charles Hwang YANGMING PARTNERS Howard Kuo

PwC Taiwan Wei-Ping Lai Yu-Ding Law Firm

En Fan Lan *Primordial Law Firm*

Jenny Lee PAMIR LAW GROUP

Max Lee Tsar & Tsai Law Firm, MEMBER OF LEX MUNDI

Vivian Lee
HUANG & PARTNERS

John Li LCS & PARTNERS

Justin Liang BAKER & MCKENZIE

Angela Lin LEXCEL PARTNERS

Frank Lin REXMED INDUSTRIES Co. LTD. Jeffrey Lin JOINT CREDIT INFORMATION CENTER

Kien Lin

Joint Credit Information Center

Ming-Yen Lin

DEEP & FAR, ATTORNEYS-AT-LAW

Nelson J. Lin HUANG & PARTNERS

Rich Lin

LCS & PARTNERS
Sheau Chyng Lin
PRIMORDIAL LAW FIRM

You-Jing Lin CHI-SHENG LAW FIRM Kang-Shen Liu

LEXCEL PARTNERS
Wanyi Liu

FINANCIAL SUPERVISORY COMMISSION, BANKING BUREAU

Stacy Lo

LEXCEL PARTNERS

Joseph Ni

GOOD EARTH CPA
Patrick Pai-Chiang Chu
LEE AND LI. ATTORNEYS-AT-LAW

Ching-Ping Shao
NATIONAL TAIWAN UNIVERSITY

Tanya Y. Teng HUANG & PARTNERS

Bee Leay Teo
BAKER & MCKENZIE

David Tien *LEE AND LI, ATTORNEYS-AT-LAW*

C.F. Tsai

DEEP & FAR, ATTORNEYS-AT-LAW

David Tsai

LEXCEL PARTNERS

Folix Y. Wang

Felix Y. Wang YANGMING PARTNERS

Richard Watanabe
PwC TAIWAN

Huang William GIBSIN ELECTRICAL CONSULTANCY

Ja-Lin Wu National Development Council

Pei-Yu Wu
BAKER & MCKENZIE
Alex Yeh
LCS & PARTNERS

TAJIKISTAN

ASSOCIATION OF BANKS OF TAJIKISTAN

BAKER TILLY TAJIKISTAN

TAX COMMITTEE UNDER
GOVERNMENT OF THE

GOVERNMENT OF THE REPUBLIC OF TAJIKISTAN Zarrina Adham

CJSC MDO Humo Zulfiya Akchurina GRATA LAW FIRM

Khujanazar Aslamshoev Colibri Law Firm

Dzhamshed Asrorov CJSC MDO Humo

Gulanor Atobek
DELOITTE & TOUCHE, LLC

Amirbek Azizov
Ministry of Labor, Migration
AND EMPLOYMENT OF POPULATION

Abdulbori Baybabaev LAW FIRM LEX Jienshoh Bukhoriev
ASIAN DEVELOPMENT BANK

Firuz Bulbulov

Akhror Edgarov CJSC MDO Humo

Mirali Kadyrov Centre for Entreprenurship Development Support IN DUSHANBE

Elena Kaeva PwC Kazakhstan Assel Khamzina

PWC KAZAKHSTAN

Alisher Khoshimov

COLIBRI LAW FIRM

Shirinbek Milikbekov

Colibri Law Firm Kamoliddin Mukhamedov GRATA Law Firm

Rustam Mukhtarov CIBT - Credit Information Bureau in Tajikistan

Rustam Nazrisho Nazrisho & Mirzoev Law Firm LLC

Temirlan Nildibayev PwC KAZAKHSTAN

Jamshed Nurmahmadzoda NATIONAL BANK OF FAIZALI RAIABOV

Association of Constructors of Firdays S. Mirzoev Nazrisho & Mirzoev Law Firm LLC

Aisanat Safarbek kyzy GRATA LAW FIRM

Emin Sanginzoda
Ministry of Labor, Migration
AND EMPLOYMENT OF POPULATION

Kanat Seidaliev GRATA LAW FIRM

Marina Shamilova LEGAL CONSULTING GROUP

Takdir Sharifov ASSOCIATION OF ANTI CRISIS MANAGERS

Farzona Tilavova

Abdujabbor Shirinov
NATIONAL BANK OF TAJIKISTAN

Sherzod Sodatkadamov Nazrisho & Mirzoev Law Firm LLC

Aliya Utegaliyeva PWC KAZAKHSTAN Abdurakhmon Yuldoshev MINISTRY OF LABOR, MIGRATION AND EMPLOYMENT OF POPULATION

TANZANIA

Said Athuman
TANZANIA REVENUE AUTHORITY

Albina Burra Aggrey Ernest

ATZ LAW CHAMBERS
HANIF HABIB & CO. CORRESPONDENT OF RUSSELL
BEDFORD INTERNATIONAL

Asma Hilal CRB AFRICA LEGAL

Sophia D. Issa ATZ Law CHAMBERS Sujata Jaffer

NEXIA SI TANZANIA

Davith Kahwa
CREDITINFO TANZANIA LIMITED

Njerii Kanyama ENSAFRICA TANZANIA ATTORNEYS

Adam Lovett
Norton Rose Fulbright

Nkanwa Magina BANK OF TANZANIA

Hyacintha Benedict Makileo
National Construction Council

Siri A. Malai

Malai Freight Forwarders Ltd.

Sunil Maru Sumar Varma Associates

Umaiya Masoli

BANK OF TANZANIA

Henry Sato Massaba M&A ATTORNEYS

Lydia Massawe

Deogratius Mmasy PwC Tanzania

Freddy Moshy
TANZANIA REVENUE AUTHORITY

Mirumbe Mseti PwC Tanzania

Ayoub Mtafya NexLaw Advocates

Ilvin Mugeta Judiciary of Tanzania

Jonathan Mugila

Mzumbe Musa

Deogratias Myamani BANK OF TANZANIA

Stella Ndikimi EAST AFRICAN LAW CHAMBERS

Raymond Ngatuni

ENSAFRICA TANZANIA ATTORNEYS
Alex Thomas Nguluma

ENSAFRICA TANZANIA ATTORNEYS Sweetbert Nkuba

SWEET AND CONRAD LLP
Shamiza Ratansi

ATZ LAW CHAMBERS
Katarina T. Revocati

JUDICIARY OF TANZANIA

Van Reynders CREDITINFO TANZANIA LIMITED

Charles R.B. Rwechungura CRB AFRICA LEGAL

Nabihah Seif EAST AFRICAN LAW CHAMBERS

Pendo Shamte CRB AFRICA LEGAL

John Shimbala

Amb. Mwanaidi Sinare Maajar ENSAFRICA TANZANIA ATTORNEYS

Miriam Sudi PwC Tanzania

David Tarimo PwC Tanzania

Regis Tissier BOLLORÉ AFRICA LOGISTICS

THAILAND

METROPOLITAN ELECTRICITY AUTHORITY

TILLEKE & GIBBINS
Panida Agkavikai
BANGKOK GLOBAL LAW
OFFICES LIMITED

Somsak Anakkasela PwC Thailand

Vatcharin Ariyanuntaka BANGKOK GLOBAL LAW OFFICES LIMITED

Roi Bak
DEJ-UDOM & ASSOCIATES

Amara Bhuwanawat SIAM PREMIER INTERNATIONAL LAW OFFICE LIMITED

Rujira Bunnang Marut Bunnang International Law Office

Narumon Burapachayanont DHL EXPRESS (THAILAND) LTD.

Thanakorn Busarasopitkul PWC THAILAND

Panotporn Chalodhorn OFFICE OF THE JUDICIARY

Aye Chananan PANU & PARTNERS

Isorn Chandrawong BANGKOK JURIST LTD.

Benyapa Changpradit PwC THAILAND

Anan Chankuptarat

AERO-MARINE TRANSWORLD CO.

Pavinee Channuntapipat PwC THAILAND

Udomphan Chantana DEPARTMENT OF LANDS

Cheewin Chiangkane BAKER & MCKENZIE

Chinnavat Chinsangaram WEERAWONG, CHINNAVAT & PEANGPANOR LTD.

Weerawong Chittmittrapap WEERAWONG, CHINNAVAT & PEANGPANOR LTD.

Suwanna Chuerboonchai SECURITIES AND EXCHANGE COMMISSION

Karnjanick Chutima THANATHIP & PARTNERS COUNSELLORS LIMITED

Paul Connelly International Legal Counsellors Thailand Limited (ILCT)

Monnira Danwiwat
BANGKOK GLOBAL LAW
OFFICES LIMITED

Thanathat Ghonkaew Comin Thai Engineering Solutions Co. Ltd.

Thirapa Glinsukon PwC Thailand

Manita Hengriprasopchoke THANATHIP & PARTNERS COUNSELLORS LIMITED

Suradech Hongsa

Monthcai Itisurasing LEED AP

Kanok Jullamon THE SUPREME COURT OF THAILAND

Nuttinee Kaewsa-ard
National Credit
Bureau Co. Ltd.

Praorujee Kanthasorn LEGAL EXECUTION DEPARTMENT

Amnart Khongsakda BANGKOK GLOBAL LAW OFFICES LIMITED Chaiyut Kumkun Customs Standard Procedure AND VALUATION DIVISION

William Lehane SIAM PREMIER INTERNATIONAL LAW OFFICE LIMITED

Woraphong Leksakulchai Hughes Krupica

Sakchai Limsiripothong WEERAWONG, CHINNAVAT & PEANGPANOR LTD.

Chotika Lurponglukana ZICOLAW

Arunee Mahathorn THANATHIP & PARTNERS COUNSELLORS LIMITED

Douglas D. Mancill DEACONS

Ploy Maneepaksin THANATHIP & PARTNERS COUNSELLORS LIMITED

Dittaporn Munsri SIAM PREMIER INTERNATIONAL LAW OFFICE LIMITED

Anuwat Ngamprasertkul PwC Thailand

Bowornsith Nitiyavanich Hughes Krupica

Patthanawach Nuntawowart Chandler & Thong-ek

Surapol Opasatien NATIONAL CREDIT BUREAU CO. LTD.

Wynn Padeejit BAKER & MCKENZIE

Natchapon Padungkittimal CLIFFORD CHANCE

Nipa Pakdeechanuan Dej-Udom & Associates

Pisut Pakwong SILK LEGAL COMPANY LTD.

Tussanee Pao-In LEGAL EXECUTION DEPARTMENT

Panu Patani
Panu & Partners

Wisitchai Phasuk
SIAM PREMIER INTERNATIONAL
LAW OFFICE LIMITED

Pakinee Pipatpoka National Credit Bureau Co. Ltd.

Viroj Piyawattanametha BAKER & MCKENZIE

Alexander Polgar
ANTARES ADVISORY LTD.

Harit Na Pombejra
SILK LEGAL COMPANY LTD.

Ratana Poonsombudlert CHANDLER & THONG-EK

Ruengrit Pooprasert

ZICOLAW

Kavita Pradoemkulchai DFDL

Predee Pravichpaibul WEERAWONG, CHINNAVAT & PEANGPANOR LTD.

Rangsima Rattana LEGAL EXECUTION DEPARTMENT

Vunnipa Ruamrangsri PwC Thailand

Sawat Sangkavisit
SIAM PREMIER INTERNATIONAL
LAW OFFICE LIMITED

Alexander James Seeley International Legal Counsellors Thailand Limited (ILCT)

Treetip Siripreechapong
THANATHIP & PARTNERS
COUNSELLORS LIMITED

Chawaluck Sivayathorn Araneta THANATHIP & PARTNERS COUNSELLORS LIMITED

Ratanavadee Somboon LEGAL EXECUTION DEPARTMENT

Kowit Somwaiya

Kaittipat Sonchareon
BANGKOK METROPOLITAN
ADMINISTRATION

Audray Souche DFDL

Picharn Sukparangsee BANGKOK GLOBAL LAW OFFICES LIMITED

Apinan Suntharanan Sukhumvit Asset Management Co., Ltd.

Tanachol Suthasuwan PANU & PARTNERS

Ruanvadee Suwanmongkol LEGAL EXECUTION DEPARTMENT

Naddaporn Suwanvajukkasikij *LAWPLUS LTD*.

Hunt Talmage CHANDLER & THONG-EK

Jeffery Tan TRICHAROEN ENGINEERING Co., LTD.

Ornjira Tangwongyodying PwC THAILAND

Omanong Tesabamroong S.J. INTERNATIONAL LEGAL CONSULTING AND ADVISORY CO., LTD.

Noppramart Thammateeradaycho SIAM PREMIER INTERNATIONAL LAW OFFICE LIMITED

Norarat Theeranukoon BANGKOK GLOBAL LAW OFFICES LIMITED

Atitaya Thongboon

LEGAL EXECUTION DEPARTMENT

V. Joseph Tisuthiwongse CLIFFORD CHANCE

Nitchaya Vaneesorn THANATHIP & PARTNERS COUNSELLORS LIMITED

Kanokkorn Viriyasutum CHANDLER & THONG-EK

Auradee P. Wongsaroj CHANDLER & THONG-EK

Somchai Yungkarn CHANDLER & THONG-EK Yada Yuwataepakorn

TIMOR-LESTE

Nur Aini Djafar Alkatiri

Rui Amendoeira VIEIRA DE ALMEIDA & ASSOCIADOS (ATLAS LDA)

Brendan Bilston
ANL TIMOR, UNIPESSOAL LDA

José Borges Guerra Miranda & Associados Paula Caldeira Dutschmann MIRANDA CORREIA AMENDOEIRA & ASSOCIADOS

Luis Carvalho ENGIPRO

Patrick Chan ANL TIMOR, UNIPESSOAL LDA

João Cortez Vaz Vieira de Almeida & Associados (Atlas Lda)

Octaviana Da S.A. Maxanches BANCO CENTRAL DE TIMOR-LESTE

Pascoela M.R. da Silva BANCO CENTRAL DE TIMOR-LESTE

Francisco de Deus Maia BANCO CENTRAL DE TIMOR-LESTE

Anthony Frazier

João Galamba de Oliveira ABREU AND C&C ADVOGADOS

Tereza Garcia André Miranda & Associados

Eusebio Guterres UNIDO BUSINESS REGULATORY CONSULTANT

João Leite MIRANDA & ASSOCIADOS

Carolina Letra CAIXA GERAL DE DEPOSITOS (CGD)

Alexander Lukito

João Mayer Moreira VIEIRA DE ALMEIDA & ASSOCIADOS (ATLAS LDA)

Vega Ramadhan PwC Indonesia

Ettore Rulli
ELETTRO 2000 S.R.L.

Gaurav Sareen
DELOITTE
Filipa Serra

VIEIRA DE ALMEIDA & ASSOCIADOS (ATLAS LDA)

Ricardo Silva

MIRANDA & ASSOCIADOS
Pedro Sousa Uva

Erik Stokes
RMS Engineering and
Construction

Christiara Tiffani PWC INDONESIA Fernando Torrão Alves CAIXA GERAL DE

DEPOSITOS (CGD)
Tim Robert Watson
PwC INDONESIA

TOGO

BCFAO

JOHN W. FFOOKS & CO., MEMBER OF BOWMAN GILFILLAN AFRICA GROUP

TRIBUNAL DE LOME

A. M. Abbi Toyi DIRECTION DES AFFAIRES DOMANIALES ET CADASTRALES

Abbas Aboulaye Autorité de Réglementation du Secteur de l'Electricité (ARSE)

Claude Adama
AQUEREBURU AND PARTNERS
CABINET D'AVOCATS

Jean-Marie Adenka CABINET ADENKA

Djifa Emefa Adjale Suku SCP DogBEAVOU & ASSOCIES

Mensah Adje AQUEREBURU AND PARTNERS CABINET D'AVOCATS

Komi Adjivon Kowuvi Société Togolaise des Eaux

Sylvia Adjoa Hundt Aquereburu OFFICE NOTARIAL SYLVIA ADJOA HUNDT AQUEREBURU

Komi Agbeli Compagnie Energie Electrique du Togo (CEET)

Koudzo Mawuéna Agbemaple Autorité de Réglementation du Secteur de l'Electricité (ARSE)

Ayétsé Modeste Agbo Archimod - Cabinet D'Architecture Moderne

Martial Akakpo Martial Akakpo et Associés

Nicolas Kossi Akidjetan Ordre National des Architectes du Togo (ONAT)

Bamaze Akilam ETUDE BAMAZE

Yves Yaovi Akoue ETINSEL

Eklu Patrick Amendah Ordre National des Architectes du Togo (ONAT)

Koezi Ankou Tribunal de 1ere Instance de Lome

Coffi Alexis Aquereburu Aquereburu and Partners Cabinet d'Avocats

Cécile Assogbavi ETUDE NOTARIALE ASSOGBAVI

Antoine Ayiv LIGUE DES GENIES

Sandrine Badjili Martial Akakpo et Associés

Awa Beleyi Seguce Togo

Ibrahima Beye PRÉSIDENCE DE LA RÉPUBLIQUE DU TOGO

Assiom Kossi Bokodjin CABINET D'AVOCATS ME TOBLE GAGNON

Cedric Chalvon SEGUCE TOGO

Essenouwa Degla Compagnie Energie Electrique DU Togo (CEET)

Kofimessa Devotsou CABINET D'AVOCAT

Kokou Djegnon MINISTÈRE DE L'URBANISME ET DE L'HABITAT

Sédjro Koffi Dogbeavou SCP Dogbeavou & Associes

Essiame Koko Dzoka LAWYER

Bassimsouwe Edjam-Etchaki DIRECTION DES SERVICES TECHNIQUE DE LA MAIRIE

Mathias A. Edorh-Komahe LAWYER

Ayaovi Gbedevi Egloh Office Togolais des Recettes Désiré K. Ekpe DAS-Togo

Bérenger Ette
PwC Côte d'Ivoire

Akossiwa Fonouvi Cabinet de Maître Galolo Soedjede

Ayélé Annie Gbadoe Deckon AQUEREBURU AND PARTNERS CABINET D'AVOCATS

Mèmèssilé Dominque Gnazo CABINET DE NOTAIRE GNAZO

Tchakoura Gnon OTR – Commissariat DES DOUANES

Tino Hoffer AQUEREBURU AND PARTNERS CABINET D'AVOCATS

Odadje Hounnake Lawyer

Atchroe Leonard Johnson SCP AQUEREBURU & PARTNERS

Gilbert Josias CHAMBRE DE COMMERCE ET D'INDUSTRIE DU TOGO (CCIT)

Molgah Kadjaka-Abougnima Cabinet de Notaire Kadjaka-Abougnima

Yentroudjoa Kantati TRIBUNAL DE 1ERE INSTANCE DE LOME

Komivi Kassegne Compagnie Energie Electrique Du Togo (CEET)

Folydze Kofi Zobinu Boswell Consulting Group

Philippe Kokou Tchodie
Office Togolais des Recettes

Agbéwonou Koudasse CABINET DE MAÎTRE GALOLO SOEDJEDE

Hokaméto Kpenou Autorité de Réglementation du Secteur de l'Electricité (ARSE)

Emmanuel Mamlan Martial Akakpo et Associés

Koffi Sylvain Mensah Attoh CABINET MAÎTRE MENSAH-ATTOH

Adeline Messou Couassi-Blé PwC Côte d'Ivoire

Ophélie Pokou Mivedor SCP Dogbeavou & Associes

Laname Nayante

Dissadama Ouro-Bodi
OFFICE TOGOLAIS DES RECETTES

Nourou Sama Compagnie Energie Electrique DU Togo (CEET)

Samuel Sanwogou CHAMBRE DE COMMERCE ET D'INDUSTRIE DU TOGO (CCIT)

Galolo Soedjede CABINET DE MAÎTRE GALOLO SOEDJEDE

Hoédjéto Tonton Soedjede CABINET DE MAÎTRE GALOLO SOEDJEDE

Lazare Sossoukpe SCP DogBEAVOU & ASSOCIES

Dominique Taty PwC Côte d'Ivoire

Tchitchao Tchalim Lawyer Mouhamed Tchassona Traore ETUDE ME MOUHAMED TCHASSONA TRAORE

Gagnon Yawo Toble
CABINET D'AVOCATS ME
TOBLE GAGNON

Fousséni Traoré
PwC Côte d'Ivoire

Komi Tsakadi Cabinet De Me Tsakadi

Thierry Verdier SEGUCE TOGO

Senyo Komla Wozufia Comelec Électricité

Edem Zotchi Martial Akakpo et Associés

TONGA

Tukio Afeaki
A&S ELECTRICAL AND PAINTING

Kulu Bloomfield Inland Revenue Tonga

Delores Elliott

Data Bureau Limited

Taniela Fonna Kramer Ausenco Tonga

Anthony Frazier

Lopeti Heimuli Ministry of Infrastructure

Taaniela Kula Ministry of Lands, Survey, NATURAL RESOURCES & ENVIRONMENT

Fisilau Leone Ministry of Infrastructure

James Lutui Crown Law

Salesi Mataele

OCEANTRANZ TONGA LTD.

Sione Tomasi Naite Fakahua Fakahua-Fa'otusia & Associates

Laki M. Niu Laki Niu Offices

Ralph Stephenson
STEPHENSON ASSOCIATES

Tuipulotu Taufoou Dateline Trans-Am Shipping

Vaimoana Taukolo Ministry of Commerce, Tourism and Labour

Alisi Numia Taumoepeau TMP Law

Fine Tohi

DATELINE TRANS-AM SHIPPING Lesina Tonga

LESINA TONGA LAW FIRM

Pesalili Tuiano Ministry of Infrastructure

Distquaine P. Tu'ihalamaka MINISTRY OF COMMERCE, TOURISM AND LABOUR

Petunia Tupou Fungateiki Law Office

Lepaola B. Vaea
INLAND REVENUE TONGA

Malakai Vakasiuola ITS PACIFIC ENGINEERING CONSULTANTS

Fotu Veikune Ministry of Infrastructure

Dianne Warner SKIP'S CUSTOM JOINERY LTD.

TRINIDAD AND TOBAGO

REGULATED INDUSTRIES COMMISSION

Christopher Alexander
PHOENIX LOGISTICS (TRINIDAD) LTD.

Ashmead Ali
ASHMEAD ALL & CO

Donna Chin Asiong

Clyde Roach
ROTECH SERVICES LTD.

HSMDT LTD.

Luis Dini

Thomas Escalante TransUnion

Nicole Ferreira-Aaron M. Hamel-Smith & Co., MEMBER OF LEX MUNDI

Glenn Hamel-Smith M. HAMEL-SMITH & Co., MEMBER OF LEX MUNDI

Marie Hinds Town and Country PLANNING DIVISION

Melissa Inglefield
M. HAMEL-SMITH & CO.,
MEMBER OF LEX MUNDI

Sunil Lalloo RAYMOND AND PIERRE LIMITED

Mariella Lange

Orrisha Maharajh Johnson, Camacho & Singh

Kevin Maraj
PRICEWATERHOUSECOOPERS LIMITED

Imtiaz Mohammed Delta Electrical Contractors, Ltd.

David Montgomery HLB Montgomery & Co.

Sheldon Mycoo Synovations Limited

Marjorie Nunez LEX CARIBBEAN

Gregory Pantin
M. HAMEL-SMITH & Co.,
MEMBER OF LEX MUNDI

Yolander Persaud ASHMEAD ALI & Co.

Sonji Pierre Chase Johnson, Camacho & Singh

Fanta Punch
M. HAMEL-SMITH & CO.,
MEMBER OF LEX MUNDI

Catherine Ramnarine
M. HAMEL-SMITH & Co.,
MEMBER OF LEX MUNDI

Deoraj Ramtahal MINISTRY OF LOCAL GOVERNMENT

Krystal Richardson M. HAMEL-SMITH & CO., MEMBER OF LEX MUNDI

Andre Rudder

J.D. SELLIER & Co.

Alana T.G. Russell ASHMEAD ALI & Co.

Arun Seenath

Stephen A. Singh JOHNSON, CAMACHO & SINGH

Tammy Timal-Toonday
GRANT THORNTON ORBIT
SOLUTIONS LIMITED

Jonathan Walker
M. HAMEL-SMITH & Co.,
MEMBER OF LEX MUNDI

Turkessa Warwick Brokerage Solution

Allyson West
PRICEWATERHOUSECOOPERS LIMITED

Tonika Wilson-Gabriel
PRICEWATERHOUSECOOPERS LIMITED

TUNISIA

Kamel Abdel Khalek Société Tunisienne de L'ELECRICITÉ ET DU GAZ (STEG)

Ilhem Abderrahim Société Tunisienne de L'Elecricité et du Gaz (STEG)

Adly Bellagha

ADLY BELLAGHA & ASSOCIATES

Hend Ben Achour
ADLY BELLAGHA & ASSOCIATES

Thouraya Ben Ghenia

Wassim Ben Mahmoud Bureau Wassem Ben Mahmoud

Amel Ben Rahal
BANQUE CENTRALE DE TUNISIE

Abdelfetah Benahji FERCHIOU & ASSOCIÉS

Slah-Eddine Bensaid

Peter Bismuth
TUNISIE ELECTRO TECHNIQUE

Omar Boukhdir
BOLLORÉ AFRICA LOGISTICS

Mongi Bousbia Société Tunisienne de L'ELECRICITÉ ET DU GAZ (STEG)

Salaheddine Caid Essebsi CAID ESSEBSI AND PARTNERS LAW FIRM

Elyes Chafter CHAFTER RAOUADI LLP Zine el Abidine Chafter

CHAFTER RAOUADI LLP
Faouzi Cheikh

BANQUE CENTRALE DE TUNISIE

Mona Cherif
GIDE LOYRETTE NOUEL,
MEMBER OF LEX MUNDI

Abdelmalek Dahmani Dahmani Transit International

Mohamed Derbel

Mohamed Lotfi El Ajeri EL AJERI LAWYERS EAL

Abderrahmen Fendri CAF MEMBRE DU RÉSEAU INTERNATIONAL PWC

Noureddine Ferchiou FERCHIOU & ASSOCIÉS

Rym Ferchiou FERCHIOU & ASSOCIÉS

Amina Fradi CAF Membre du Réseau International PwC

Slim Gargouri

CPA
Imen Guettat
CAF MEMBRE DU RÉSEAU

INTERNATIONAL PWC

Anis Jabnoun
GIDE LOYRETTE NOUEL,
MEMBER OF LEX MUNDI

Badis Jedidi Meziou Knani & Associés

Sami Kallel Kallel & Associates

Mabrouk Maalaoui CAF MEMBRE DU RÉSEAU INTERNATIONAL PWC

Slim Malouche
MALOUCHE AVOCATS-CONSEILS

Mohamed Mgazzen Société Tunisienne de L'ELECRICITÉ ET DU GAZ (STEG)

Mohamed Taieb Mrabet BANQUE CENTRALE DE TUNISIE

Hichem M'rabet Société Tunisienne de L'ELECRICITÉ ET DU GAZ (STEG)

Imen Nouira Conservation Foncière Tunisia

Olfa Othmane

BANQUE CENTRALE DE TUNISIE

Habiba Raouadi Chafter Raouadi LLP

Raoudha Sammoudi Ministry of Justice

Ferid Smida Office de la Topographie ET DU CADASTRE - TUNISIE

Hafedeh Trabelsi
CABINET D'ARCHITECTURE
HAFEDEH TRABELSI

Anis Wahabi AWT AUDIT & CONSEIL

TURKEY

Boğaziçi Elektik Dağıtım A.Ş. (Bedaş)

Gunduz Simsek Gago Avukatlik Ortakligi

INLAWCO LAW FIRM

Metin Abut Moroglu Arseven

Burcu Acartürk Yıldız KarataşYıldızBorovalı

Cansu Ak *PEKIN & PEKIN*

Deniz Akbaş Serap Zuvin Law Offices

Mehmet Ali Akgün Serap Zuvin Law Offices

Doğacan Akören KarataşYıldızBorovalı

Simge Akyüz Devres Law Office

Cansu Alparman ADMD - Mavioglu & Alkan Law Office

Ali Alsirt

YENIGÜN CONSTRUCTION COMPANY

Ekin Altıntaş PwC Turkey

Çisem Altundemir Kolcuoğlu Demirkan Attorneys-at-Law

Selin Barlin Aral Paksoy Law Firm

Melsa Ararat CORPORATE GOVERNANCE FORUM OF TURKEY, SABANCI UNIVERSITY

Ergun Benan Arseven Moroglu Arseven

Banu Aslan Bezen & Partners Oğuz Aslaner CENTRAL BANK OF THE REPUBLIC OF TURKEY

Melis Atamer
MINISTRY OF ECONOMY

Melis Atasagun PEKIN & BAYAR LAW FIRM

Damla Aybar Tarlan – Baksi Law Firm

Aybike Aygün Aygün Özterzi Karoğlu Law Office

Murat Ayyıldız Eryürekli Law Office

Elvan Aziz Paksoy Law Firm

Burak Babacan KPMG

Derya Baksı Tarlan – Baksı Law Firm

Aslihan Balci Somay Hukuk Bürosu

Z. İlayda Balkan ADMD - MAVIOGLU & ALKAN LAW OFFICE

Naz Bandik Hatipoglu ÇAKMAK AVUKATLIK BÜROSU

Sedef Başcı Devres Law Office

Erdem Basgul ÇAKMAK AVUKATLIK BÜROSU

Kaan Batum CERRAHOĞLU LAW FIRM

Ayça Bayburan ADMD - MAVIOGLU & ALKAN LAW OFFICE

Burak Baydar Moroglu Arseven

Harun Bayramoglu ITKIB ISTANBUL TEXTILE AND APPAREL EXPORTERS' ASSOCIATION

Imge Besenk PEKIN & PEKIN

Serdar Bezen
Bezen & Partners

Yeşim Bezen Bezen & Partners

Ahmet Biçer CENTRAL BANK OF THE REPUBLIC OF TURKEY

Ayşe Eda Biçer ÇAKMAK AVUKATLIK BÜROSU

Aysegul Bogrun
Ersoy BILGEHAN LAWYERS
AND CONSULTANTS

Guley Bor YükselKarkinKüçük Avukatlık Ortaklığı

Sinan Borovalı KARATAŞYILDIZBOROVALI

Miray Merve Bozkurt Sariibrahimoğlu Law Office

Başak Bumin PERA Construction

Esin Çamlıbel Turunç Law Office

Uraz Canbolat Cerrahoğlu Law Firm

Ifakat Merve Çaparoğlu Yuka Law Office

Maria Lianides Çelebi BENER LAW OFFICE, MEMBER OF IUS LABORIS Ezgi Celik Turkish Industry and Business Association

M. Fadlullah Cerrahoğlu Cerrahoğlu Law Firm

Meline Cilingir BEZEN & PARTNERS Sertaç Coşgun

PWC TURKEY

Ipek Coşkun

PEKIN & PEKIN
Yavuz Dayıoğlu
PWC TURKEY

Sabiha Busra Demir Moroglu Arseven

Ebru Demirhan TABOGLU & DEMIRHAN

Rüçhan Derici 3E DanıŞmanlık Ltd. Şti.

Emine Devres
Devres Law Office

Ebru Dicle Turkish Industry and Business Association

Şule Dilek Çelik Cerrahoğlu Law Firm

Deniz Dinçer Öner PwC Turkey

Melis Dogac Sariibrahimoğlu Law Office

Orkun Dokener 3E DANISMANLIK LTD. STI.

Onur Dönmez Orhaner Law Office

Dilara Duman

Safa Mustafa Durakoğlu ÇAKMAK AVUKATLIK BÜROSU

Hakan Durusel PEKIN & PEKIN

Diler Emiroğlu Özterzi Aygün Özterzi Karoğlu Law Office

Hüseyin Emre Eney ÇAKMAK AVUKATLIK BÜROSU

Gökben Erdem Dirican PEKIN & PEKIN

Muzaffer Eroğlu Kocaeli University, Hukuk Fakültesi

Deniz Zeynep Erverdi ADMD - Mavioglu & ALKAN LAW OFFICE

Naz Esen Turunç Law Office

Merve Evrim Moroglu Arseven

Özgür Can Geçim Ernst & Young

Tuba Gedik PwC Turkey

Oya Gencay
CENTRAL BANK OF THE
REPUBLIC OF TURKEY

Alev Güçlüer Moroglu Arseven

Serkan Gul HERGUNER BILGEN OZEKE

Selin Gül BARLAS LAW Kenan Güler GÜLER DINAMIK GÜMRÜK MÜSAVIRI IĞI A.S. Stj Av. Bahadir Gultekin Moroglu Arseven

Omer Gumusel
PEKIN & BAYAR LAW FIRM

Arzum Gunalcin GÜNALÇIN HUKUK BÜROSU Cangur Gunaydin

SERAP ZUVIN LAW OFFICES

Nurettin Gündoğmuş

AKTIF INVESTMENT BANK AS

Zeki Gündüz PwC Turkey

Remzi Orkun Guner ADMD - MAVIOGLU & ALKAN LAW OFFICE

Burcu Güray Moroglu Arseven E. Nazlı Gürdal

Turunç Law Office Ayşegül Gürsoy Cerrahoğlu Law Firm

Özhan Güven Eroglu Yapı

Ece İlçi Bezen & Partners

Aslı İşik Turunç Law Office

Pelin İşik Turkish İndustry and Business Association

Sevi Islamagec Moroglu Arseven

Ali Can Kahya MINISTRY OF ECONOMY Ilker Karabulut

3E DANIŞMANLIK LTD. ŞTI. Irmak Karabulut YÜKSEI KARKINKÜCÜK

Avukatlik Ortakliği Nihat Karadirek

3E DANIŞMANLIK LTD. ŞTI. Ahmet Karahan HERGUNER BILGEN ÖZEKE

Ayfer Basac Karakoc Moroglu Arseven

Özge Kavasoğlu The Banks Association of Turkey

Betül Kencebay
TUYID - TURKISH IR SOCIETY

Burak Kepkep Paksoy Law Firm

Simge Selef Kiliçi PwC Turkey

Duygu Ece Kındır Kolcuoğlu Demirkan Attorneys-at-Law

Süleyman Kısaç Turk Telekom

Özlem Kızıl Voyvoda ÇAKMAK AVUKATLIK BÜROSU

Çağla Koç Yuka Law Office Serhan Koçaklı KOLCUOĞLU DEMIRKAN ATTORNEYS-AT-LAW

Korhan Kocali CERRAHOĞLU LAW FIRM

Galya Kohen

Taboglu & Demirhan Bahadır Köksal Sariibrahimoğlu Law Office Bukle Korkmaz Sariibrahimoğlu Law Office

Cumhur Köseoğlu Kentsel Group Machinery

Nazım Olcay Kurt HERGUNER BILGEN OZEKE Aybala Kurtuldu SERAP ZUVIN LAW OFFICES

Mert Kutlar ADMD - Mavioglu & Alkan Law Office

Dilara Leventoğlu

TABOGLU & DEMIRHAN

Francesca Maran

PEKIN & PEKIN

Orhan Yavuz Mavioğlu ADMD - Mavioglu & ALKAN LAW OFFICE Günes Mermer

ÇAKMAK AVUKATLIK BÜROSU Maral Minasyan KOLCUOĞLU DEMIRKAN

ATTORNEYS-AT-LAW
Gokhan Mirahmetoglu
UNION OF CHAMBERS
AND COMMODITY

Exchanges of Turkey Erhan Seyfi Moroglu Moroglu Arseven

Ayça Mustafa ADMD - MAVIOGLU & ALKAN LAW OFFICE Vedia Nihal Koyuncu

TARLAN – BAKSI LAW FIRM Vakkas Nohut

BEZEN & PARTNERS

Zumbul Odaman Taskin

ODAMAN AND TASKIN LAW FIRM

Pelin Oguzer

Moroglu Arseven

Neşe Taşdemir Onder Onder Legal Law Firm

Mert Oner KPMG Yavus Oner

KPMG

Volkan Oray Güler Dinamik Gümrük Müsavirliği A.S.

Çağlayan Orhaner Dündar Orhaner Law Office

Begum Durukan Ozaydin Birsel Law Offices

SERAP ZUVIN LAW OFFICES Yusuf Mansur Özer ERSOY BILGEHAN LAWYERS

AND CONSULTANTS

Can Özilhan

BEZEN & PARTNERS

Kaan Ozaydin

Afife Nazlıgül Özkan ADMD - MAVIOGLU & ALKAN LAW OFFICE

Funda Özsel

BENER LAW OFFICE,

MEMBER OF ILIS I ARORIS

Özlem Özyiğit YASED - INTERNATIONAL INVESTORS ASSOCIATION

Ahmed Pekin PEKIN & PEKIN Ferhat Pekin

PEKIN & BAYAR LAW FIRM

Oleg Boichuk

Yulia Bondar

HLB UKRAINE

EGOROV PUGINSKY

Timur Bondaryev

Pavlo Byelousov

Iaroslav Cheker

Serhiy Chorny

BAKER & MCKENZIE

Sergey Chulkov

Borvs Danevych

Ivan Demtso

KPMG

KPMG

ELIT GROUP

MARCHENKO DANEVYCH

Aleksandr Deputat

Olga Dubanevych

Mariana Dudnyk

lgor Dykunskyy

KIEVENERGO

DLF ATTORNEYS-AT-LAW

CMS CAMERON MCKENNA LLP

Ivan Nikolaevich Gelyukh

Oleksandr Fomenko

Oleksandr Frolov

Leonid Gilevich

ILYASHEV & PARTNERS

Leonid Gorshenin

Yaroslav Guseynov

Vitalii Hamalii

Pavlo Iamko

HLB UKRAINE

Oksana Ilchenko

EGOROV PUGINSKY

Jon Johannesson

AFANASIEV & PARTNERS

PWC

KONNOV & SOZANOVSKY

KIEVENERGO

AFOLIÓ

KPMG

ARZINGER & PARTNERS

Alexander Borodkin

VASIL KISIL & PARTNERS

Kateryna Chechulina

CMS CAMERON MCKENNA

AFANASIEV & PARTNERS

İlknur Peksen Ersoy Bilgehan Lawyers AND CONSULTANTS

Ecem Pirler ÇAKMAK AVUKATLIK BÜROSU

Erenalp Rençber PEKIN & PEKIN Dilara Saatçioğlu PWC TURKEY

Batuhan Şahmay BENER LAW OFFICE, MEMBER OF IUS LABORIS

Ece Salman Moroglu Arseven

Selim Sarıibrahimoğlu Sarııbrahimoğlu Law Office

Gulce Saydam Paksoy Law Firm

Uğur Sebzeci Bezen & Partners

Mustafa Sevgin YÜKSELKARKINKÜÇÜK AVUKATLIK ORTAKLIĞI

Ömer Kayhan Seyhun CENTRAL BANK OF THE REPUBLIC OF TURKEY

Irmak Seymen ADMD - Mavioglu & ALKAN LAW OFFICE

Sinan Sigva General Directorate of Land REGISTRY AND CADASTRE

Sezil Simsek PwC Turkey

Bilgehan Şimşek BARLAS LAW Zafer Ertunç Şirin

ISTANBUL UNIVERSITY
Ayse Ülkü Solak

Ayse Ulkü Solak Moroglu Arseven

Ilke Isin Süer ÇAKMAK AVUKATLIK BÜROSU

Çağıl Sünbül *PwC Turkey*

Esin Taboğlu Taboglu & Demirhan

Gönül Talu DOĞUŞ İnşaat ve Ticaret A.Ş.

Dilara Tamtürk ADMD - MAVIOGLU & ALKAN LAW OFFICE

Serhat Tanrıverdi Jones Lang LaSalle

Bekir Tarik Yigit GENERAL DIRECTORATE OF LAND REGISTRY AND CADASTRE

Aylin Tarlan Tüzemen Tarlan – Baksı Law Firm

Mehmet Ali Taskin Odaman and Taskin Law Firm

Selen Terzi Özsoylu PAKSOY LAW FIRM

Güneş Ece Topbaş Duman Law Office

Elif Tulunay

Turunç Law Office

Oguz Tumis 3E Danışmanlık Ltd. Şti.

Ceren Hazal Tunçay Moroglu Arseven

Yigit Turker Serap Zuvin Law Offices

Noyan Turunç Turunç Law Office Ibrahim Tutar
PENETRA CONSULTING
AND AUDITING

Burcu Tuzcu Ersin Moroglu Arseven

Ürün Ülkü ADMD - MAVIOGLU & ALKAN LAW OFFICE

Leyla Ulucan
ERSOY BILGEHAN LAWYERS
AND CONSULTANTS

Furkan Ünal AKTIF INVESTMENT BANK AS

Ü. Barış Urhan *TÜSİAD*

Doğa Usluel ÇAKMAK AVUKATLIK BÜROSU

Onur Yalçin YükselKarkınKüçük Avukatlık Ortaklığı

Ufuk Yalçın Herguner Bilgen Özeke

Ayşegül Yalçınmani CERRAHOĞLU LAW FIRM

Cansu Yazıcı Pekin & Pekin

Cüneyt Yetgin GÜLER DINAMIK GÜMRÜK MÜSAVIRLIĞI A.S.

Muhammet Yiğit BENER LAW OFFICE, MEMBER OF IUS LABORIS

A. Çağrı Yıldız ADMD - Mavioglu & Alkan Law Office

Beste Yıldızili Turunç Law Office

Bilge Yilmaz ADMD - Mavioglu & Alkan Law Office

Senay Yilmaz TOBB - The Union of Chambers and Commodity Exchanges of Turkey

Simal Yilmaz PwC Turkey

Murat Yülek
PGLOBAL GLOBAL ADVISORY
AND TRAINING SERVICES LTD.

Çağlar Yurttürk Yuka Law Office

Izzet Zakuto Somay Hukuk Bürosu

Serap Zuvin
SERAP ZUVIN LAW OFFICES

UGANDA

BANK OF UGANDA

BYENKYA, KIHIKA &

CO. ADVOCATES

Rodney Adakakin

DHL GLOBAL FORWARDING

(U) LTD.

Rose Mary Brenda Aeko UGANDA ELECTRICTY GENERATION COMPANY LIMITED

Michael Akampurira

AKAMPURIRA & PARTNERS,

ADVOCATES & LEGAL CONSULTANTS

Daniel Angualia ANGUALIA, BUSIKU & Co. ADVOCATES

Robert Apenya ENGORU, MUTEBI ADVOCATES Leria Arinaitwe SEBALU & LULE ADVOCATES

Edward Balaba ERNST & YOUNG

Joseph Baliddawa Robert Bbosa

KSK Associates

Didymus Byenkya

GLOBAL 6C STAR LOGISTICS LTD.

Matovu Emmy
Marma Technical Services

Ivan Engoru
Engoru, Mutebi Advocates

Sarfaraz Jiwani Seyani Brothers & Co. (U) Ltd.

Lwanga John Bosco Marma Technical Services

Nicholas Kabonge PwC UGANDA Francis Kamulegeya

PWC UGANDA

Ali Kankaka

KYAZZE, KANKAKA &

Co. ADVOCATES

Doreen Kansiime

SEBALU & LULE ADVOCATES

John Fisher Kanyemibwa KATEERA & KAGUMIRE ADVOCATES

Stephen Kasenge KSK Associates

Vincent Katutsi
KATEERA & KAGUMIRE ADVOCATES

Enoch Kibamu UGANDA SOCIETY OF ARCHITECTS

Innocent Kihika Sноливі, Musoкe & Co.

Arthur Kwesiga UGANDA REGISTRATION SERVICES BUREAU

Mercy Kyomugasho-Kainobwisho UGANDA REGISTRATION SERVICES BUREAU

Arnold Lule
ENGORU, MUTEBI ADVOCATES

John Magezi Magezi, IBALE & Co. Advocates

Michael Malan COMPUSCAN CRB LTD.

Alex Mbonye Manzi UGANDA SHIPPERS COUNCIL

Paul Moores FBW GROUP

Naboth Muhairwe AGABA MUHAIRWE & Co. ADVOCATES

Albert Mukasa

KANDUHO & CO. ADVOCATES

Cornelius Mukiibi
C. MUKIIBI SENTAMU &
CO. ADVOCATES

Paul Mukiibi Mukiibi and Kyeyune Advocates

Isaac Mumfumbiro *UMEME LIMITED*

Harriet Nakaddu

Rachel Mwanje Musoke MMAKS ADVOCATES

Priscilla Mutebi ENGORU, MUTEBI ADVOCATES

PwC UGANDA
Victoria Nakaddu
SEBALU & LULE ADVOCATES

Hellen Nakiryowa Sноливі, Musoкe & Co.

Matthias Nalyanya LEX UGANDA ADVOCATES & SOLICITORS

Nusula Kizito Nassuna CAPITAL MARKETS AUTHORITY

Doreen Nawaali
MMAKS Advocates

Martin Ngugi Brosban Consultants ARCHITECTURE AND PLANNING

Florence Nsubuga *UMEME LIMITED* Kefa Nsubuga

LAWYER
John Ntende

UMEME LIMITED
Patricia Ocan

UMEME LIMITED
Charles Odere
LEX UGANDA ADVOCATES &

SOLICITORS

Jane Okot P' Bitek Langoya

UGANDA REGISTRATION

SERVICES BUREAU

Denis Omodi Alyela
KAMPALA CAPITAL CITY
AUTHORITY (KCCA)

Kenneth Rutaremwa
KATERA & KAGUMIRE ADVOCATES

Moses Segawa
SEBALU & LULE ADVOCATES

Stephen Serunjogi KATEERA & KAGUMIRE ADVOCATES

Alan Shonubi SHONUBI, MUSOKE & CO.

Charles Lwanga Ssemanda Mukwano Industries (U) Limited

Ambrose Turyahabwe DHL GLOBAL FORWARDING (U) LTD.

Bemanya Twebaze
UGANDA REGISTRATION
SERVICES BUREAU

Remmy George Wamimbi

AKAMPURIRA & PARTNERS,

ADVOCATES & LEGAL CONSULTANTS

William Were
CAPITAL LAW PARTNERS &
ADVOCATES

UKRAINE

Yaroslav Abramov

Denis Absalyamov
ISC UKRENERGOCHERMET

Rotov Alexander
Confederation of
Builders of Ukraine

Yuliya Atamanova LCF LAW GROUP Anna Babych

Anastasia Belkina

AFOLIO

PWC

Gleb Bialyi
EGOROV PUGINSKY
AFANASIEV & PARTNERS

Daniel Bilak
CMS CAMERON MCKENNA LLC

Julia Bilonozhko *DENTONS* Aleksandr Biryukov *LCF LAW GROUP* IBCH Andrei Kaminsky IBCH Oleg Kanikovskyi

PROXEN & PARTNERS

Yuriy Katser

KPMG

Tatiana Kheruvimova

Pavlo Khodakovsky Arzinger & Partners

Halyna Khomenko ERNST & YOUNG LLC

Ruslan Kim KIBENKO, ONIKA & PARTNERS LAW FIRM

Maryana Kolyada *PwC*

Maksym Kopeychykov ILYASHEV & PARTNERS Andrey Kosharny ELIT GROUP Vladimir Kotenko ERNST & YOUNG LLC

Inna Koval Inyurpolis Law Firm

Anton Kozlov AIG LAW FIRM

Oksana Krasnokutskaya *AEQUO*

Khrystyna Krukivska *Marchenko Danevych*

Alina Kuksenko Asters

Vitaliy Kulinich Egorov Puginsky Afanasiev & Partners

Tatyana Kuzmenko *AIG Law FIRM*

Oles Kvyat Asters

Oleksii Latsko Egorov Puginsky Afanasiev & Partners

Yaroslav Lepko *AEQUO*

Maksym Libanov National Securities and Stock Market Commission

Arsenyy Milyutin Egorov Puginsky Afanasiev & Partners

Ivan Mustanien
ERNST & YOUNG LLC

Tetiana Mykhailenko CMS CAMERON MCKENNA LLP

Artem Naumov Inyurpolis Law Firm

Yuriy Nechayev AVELLUM

Alina Nedilko Egorov Puginsky Afanasiev & Partners

Olena Ohonovska EGOROV PUGINSKY AFANASIEV & PARTNERS LAW OFFICES

Kateryna Oliynyk Egorov Puginsky Afanasiev & Partners

Liliya Palko KPMG

Alesya Pavlynska *Arzinger*

Konstantin Pilkov Cai & LENARD

Sergiy Popov *KPMG*

Viktoriia Prokharenko Aurora PJSC

Anatolii Rybak-Sikorskiy KPMG

Vadym Samoilenko

Iuliia Savchenko Asters

Maryana Sayenko Asters

Viktor Semenyuta

Olga Serbul LAW FIRM IP & C. CONSULT, LLC

Victor Shekera *KPMG*

Olga Shenk

CMS CAMERON MCKENNA

Bohdan Shmorgun ARZINGER & PARTNERS

Hanna Shtepa
BAKER & MCKENZIE

Dmitry Sichkar
Konnov & Sozanovsky

Anton Sintsov

EGOROV PUGINSKY

AFANASIEV & PARTNERS

Anna Sisetska Vasil Kisil & Partners

Anastasia Sotir AEOUO

Natalia Spiridonova Egorov Puginsky AFANASIEV & PARTNERS

Roman Stepanenko Egorov Puginsky Afanasiev & Partners

Andriy Stetsenko
CMS CAMERON MCKENNA

Mykola Stetsenko

Dmitriy Sukhin KIEVENERGO

Dmitriy Sykaluk DLF ATTORNEYS-AT-LAW

Dmytro Symanov CAI & LENARD Vitaliy Tertytsia LCF LAW GROUP

Svitlana Teush
ARZINGER & PARTNERS

Arzinger & Partners

Anna Tkachenko

Andriy Tsvyetkov ATTORNEYS' ASSOCIATION GESTORS

Serhii Uvarov *Avellum*

DENTONS

Camiel van der Meij

Yuriy Volovnik Egorov Puginsky Afanasiev & Partners

AFANASIEV & PARTNEI
Elena Volyanskaya
LCF LAW GROUP

Bohdan Yakymenko
Arzinger & Partners

Olexiy Yanov Law Firm IP & C. Consult, LLC

Yulia Yashenkova

Aleksandra Yevstafyeva EGOROV PUGINSKY AFANASIEV & PARTNERS

Vasyl Yurmanovych INTEGRITES

Tatiana Zamorska

Marina V. Zarina PRIVATE NOTARY

Anna Zorya Arzinger & Partners

Kateryna Zviagina Arzınger & Partners

UNITED ARAB EMIRATES

AL ETIHAD CREDIT BUREAU

Nadia Abdulrazagh Nadia Abdulrazagh Advocacy & Legal Consultations Laith Abuqauod TALAL ABU-GHAZALEH LEGAL (TAG-LEGAL)

Firas Adi

KAANAN ADVOCATES AND LEGAL CONSULTANTS

Paul Afif

AL SUWAIDI & COMPANY

Hesam Aghaloui OHM ELECTROMECHANIC

Sultan Al Akraf
Dubai Land Department

Laila Al Asbahi Tamleek Real Estate Registration Trustee

Mahmood Al Bastaki Dubai Trade

Khalifa Al Falasi General Pensions and Social Securities Authority

Obaid Saif Atiq Al Falasi Dubai Electricity and Water Authority

Eman Al Hosani
MINISTRY OF HUMAN RESOURCES

Habib M. Al Mulla Baker & McKenzie

Salah El Dien Al Nahas HADEF & PARTNERS

Abdullah Al Nasser Buti Al Subosi TAMLEEK REAL ESTATE

REGISTRATION TRUSTEE

Mohammad Al Suwaidi
AL SUWAIDI & COMPANY

Essam Al Tamimi
AL TAMIMI & COMPANY
ADVOCATES & LEGAL CONSULTANTS

Humam Al Zaqqa Adnan Saffarini Consultants

Saeed Al-Hamiz CENTRAL BANK OF THE UNITED ARAB EMIRATES

Amir H. Aljord

ABDULLAH ALZAROONI ADVOCATES

AND LEGAL CONSULTANTS

Hussain Almatrood AL TAMIMI & COMPANY ADVOCATES & LEGAL CONSULTANTS

Mohammed AlSuboosi
Dubai Courts

Yousaf Al-Suwaidi Dubai Courts

Wicki Andersen
BAKER BOTTS LLP

Charlotte Attfield Herbert Smith Freehills

Mahmoud Awad

Elmugtaba Bannaga BIN SUWAIDAN ADVOCATES & LEGAL CONSULTANTS

Mounther Barakat

EMIRATES SECURITIES AND

COMMODITIES AUTHORITY

Piyush Bhandari Intuit Management Consultancy

Rashid Bin Humaidan Dubai Electricity and Water Authority

Maryam BinLahej AlFalasi Dubai Courts Aed Bouchakra
HUQOOQ LEGAL PRACTICE

Mazen Boustany
BAKER & MCKENZIE

Simone Brown
REED SMITH
Omar Bushahab
BUSINESS REGISTRATION IN
DEPARTMENT OF ECONOMIC
DEVELOPMENT

Joe Carrol DENTONS

Maggie Chang PwC United Arab Emirates

Pooja Dabir PwC United Arab Emirates

Rahat Dar AFRIDI & ANGELL, MEMBER OF LEX MUNDI

Mohammed El Ghul

Michael George Dar Al-Handasah

Jamal Guzlan AL AJMI ENGINEERING CONSULTANTS

Nazim Hashim AFRIDI & ANGELL, MEMBER OF LEX MUNDI

Ahmed Hegazy TAMLEEK REAL ESTATE REGISTRATION TRUSTEE

Conan Higgins TSI LEGAL ENTERPRISES, PC

Ashraf Hossain
Summer Sky Electromechanical
Sameer Huda

HADEF & PARTNERS
Rita Jaballah
AL TAMIMI & COMPANY

Advocates & Legal Consultants
Edger Larose Joseph
Amptec Electromechanical LLC

Gul Kalam

OHM ELECTROMECHANIC

CHM ELECTROMECHANIC

Kristine Kalnina

REED SMITH

Jonia Kashalaba PwC United Arab Emirates

George Khoury
HADEF & PARTNERS
Vipul Kothari
KOTHARI AUDITORS &

ACCOUNTANTS
Ravi Kumar
DUBAI TRADE

Charles S. Laubach
AFRIDI & ANGELL, MEMBER
OF LEX MUNDI

Abdulla M. Al Mannaei EMIRATES AUCTION

Christine Maksoud
BAROUDI & ASSOCIATES

Arslan Malik OHM ELECTROMECHANIC

Helen Martin Addleshaw Goddard LLP

Peter Michelmore REED SMITH Omar Mohammad

Tarig Monim

TM Advisory

Badih Moukarzel

Hu0000 LEGAL PRACTICE

Saeed Nageeb

Mohamad Nizam

AL TAMIMI & COMPANY

ADVOCATES & LEGAL CONSULTANTS

Rakesh Pardasani RSM UAE Motaz Qaoud AL KHAWAJA ENGINEERING CONSULTANCY

Samer Qudah AL TAMIMI & COMPANY ADVOCATES & LEGAL CONSULTANTS

Dubai Electricity and Water Authority Ashraf M. Rahman

Yusuf Rafiudeen

ADAM GLOBAL
Johnson Rajan
INTUIT MANAGEMENT
CONSULTANCY

Mehul Rajyaguru AL HILI STAR ELECTROMECHANICAL WORKS L.L.C

Chatura Randeniya

AFRIDI & ANGELL, MEMBER

Jochem Rossel
PwC United Arab Emirates

Mohammad Safwan AL HASHEMI PLANNERS, ARCHITECTS, ENGINEERS

Shoeb Saher

BAKER & MCKENZIE

Said Said

Mohammed Ahmed Saleh

Osama Shabaan TALAL ABU-GHAZALEH LEGAL (TAG-LEGAL)

Hassan Shakrouf GLOBAL TEAM DÉCOR & MAINTENANCE LLC

Duvvuri Gangadhara Shastry ELEMEC ELECTROMECHANICAL CONTRACTING LLC

Mashair Shazli

Craig C. Shepherd HERBERT SMITH FREEHILL: Douglas Smith

BAKER & MCKENZIE

Izabella Szadkowska Al Tamimi & Company Advocates & Legal Consultants

Nitin Tirath

DUBAI TRADE

Mohsen Tomh

OPTIONS ENGINEERING

Hamad Thani Mutar

DURAL COURTS

Consultants Stuart Walker Afridi & Angell, Member

OF LEX MUNDI
Gary Watts
AL TAMIMI & COMPANY
ADVOCATES & LEGAL CONSULTANTS

Alan Wood PwC United Arab Emirates

Baher Yousef
ENGINEERING CONSULTANTS
GROUP (ECG)

Rania Yousseph
BAKER & MCKENZIE

UNITED KINGDOM

COMPANIES HOUSE

DHL AVIATION (UK) LTD. DODD GROUP

Alexandra Adams

CLYDE & Co. Philip Allenby

Paul Bagon WEIL, GOTSHAL & MANGES LLP

Corina Barsa CLYDE & CO.

Ravi Basra LUBBOCK FINE - MEMBER OF RUSSELL BEDFORD INTERNATIONAL

Marie Batchelor

Andrew Booth ANDREW BOOTH ARCHITECT

Kerri Bridaes REED SMITH LLP

Rob Briggs CMS CAMERON MCKENNA LLP

Howard Bushell HER MAJESTY'S LAND REGISTRY

Brendon Christian BUSINESS LAW BC

Michael Collard 5 PUMP COURT CHAMBERS

Aisling Connaughton CLYDE & CO.

Elouisa Crichton SHEPHERD & WEDDERBURN

James Cross REED SMITH LLP

Robert Davies CMS CAMERON MCKENNA LLP

Michael Dawes MEMERY CRYSTAL LLP

Vivien De Melo BAKER & MCKENZIE

Zaki Ejaz RIGHT LEGAL ADVICE

Nick Francis PwC United Kingdom

Robert Franklin CLYDE & CO.

Jack Gardener CLYDE & CO. Camilla Graham

MILBANK, TWEED, HADLEY & McCLOY LLP

Donald Gray DARWIN GRAY LLP

Rakesh Grubb-Sharma MORRISON & FOERSTER LLP

Andrew Haywood PENNINGTONS MANCHES LLP

Nicky Heathcote HER MAJESTY'S LAND REGISTRY

Conan Higgins
TSI LEGAL ENTERPRISES, PC

Robert Hillhouse

CIYDE & CO Daden Hunt BIRKETTS LLP

Hannah Jones SHERRARDS SOLICITORS

Michael Josypenko INSTITUTE OF EXPORT

Bradley Kilbane EXPERIAN LTD.

Monika Kuzelova REED SMITH LLP

Pascal Lalande HER MAJESTY'S LAND REGISTRY

Bob Ledsome DEPARTMENT FOR COMMUNITIES AND LOCAL GOVERNMENT

Gemma Lodge DLA PIPER UK LLP

Sandra Lou SKADDEN, ARPS, SLATE, MEAGHER & FLOM LLP

Joanna Macintosh LATHAM & WATKINS LLP

Neil Maclean SHEPHERD & WEDDERBURN

Neil Magrath UK Power Networks

Christopher Mallon SKADDEN, ARPS, SLATE, MEAGHER & FLOM LLP

Paul Marmor SHERRARDS SOLICITORS

Mark McGarry

Seán McGuinness MILBANK, TWEED, HADLEY & McCLOY LLP

Antoinette McManus PWC UNITED KINGDOM

Victoria Miller MEMERY CRYSTAL LLP

Charlotte Moller REED SMITH LLP

Howard Morris MORRISON & FOERSTER LLP

Phil Moss LUBBOCK FINE - MEMBER OF RUSSELL BEDFORD INTERNATIONAL

Peter Newman MILBANK, TWEED, HADLEY & McCLOY LLP

Kevin Nicholson PWC UNITED KINGDOM

Phil Norton CIYDE & CO

Steve Parker DHL GLOBAL FORWARDING

Stewart Perry CLYDE & CO.

Samantha Pigden DEPARTMENT FOR COMMUNITIES AND LOCAL GOVERNMENT

Ross Pooley LATHAM & WATKINS LLP Helena Potts LATHAM & WATKINS LLP

Naomi Prashker WEIL, GOTSHAL & MANGES LLP

Alex Rogan SKADDEN, ARPS, SLATE, MEAGHER & FLOM LLP

Angela Shaw HER MAJESTY'S LAND REGISTRY

Sandra Simoni DEPARTMENT FOR COMMUNITIES AND LOCAL GOVERNMENT

Lance Terry GLANVILLES SOLICITORS

Rebecca Thorp REED SMITH LLP Julia Vaynzof CLYDE & CO.

Jasmine Wall AIR SEA WORLDWIDE (U.K.) LIMITED

Alistair White DLA PIPER UK LLP

Christopher Wigley LONDON BUILDING CONTROL LTD.

Geoff Wilkinson WILKINSON CONSTRUCTION CONSULTANTS

Alexandra Wood CLYDE & Co.

David Ziyambi LATHAM & WATKINS LLP

UNITED STATES

Sam J. Alberts DENTONS

Manish Antani EISNER JAFFE PC

Pamy J. S. Arora CORNELL GROUP, INC.

Asheet Awasthi AMERINDE CONSOLIDATED, INC.

David Bartlett AMERINDE CONSOLIDATED, INC.

Eve Brackmann STUART KANE Diane Carter

DENTONS Steven Clark CLARK FIRM PLLC

María Amalia Cruz

Federico Cryz

Vilas Dhar DHAR LAW, LLP

Joshua L. Ditelberg Seyfarth Shaw LLP

Motsa Dubois FIABCI, THE INTERNATIONAL REAL ESTATE FEDERATION

Michael Dyll TEXAS INTERNATIONAL FREIGHT

David Elden PARKER, MILLIKEN, CLARK, O'HARA & SAMUELIAN

Robert Goethe CORNELL GROUP, INC.

Peter Gordon PETER D. GORDON AND ASSOCIATES William Gould

TROYGOULD PC

Boris Grosman L & B ELECTRICAL INTERNATIONAL

Javier Gutierrez STUART KANE Tony Hadley

EXPERIAN Thomas Halket

HALKET WEITZ LLP Donald Hamman STUART KANE

Dennis Harber MIAMI LEGAL, TITLE & REMEDIATION

Conan Higgins TSI LEGAL ENTERPRISES, PC

Sanford Hillsberg TROYGOULD PC

Nancy Israel LAW OFFICE OF NANCY D. ISRAEL Neil Jacobs NI JACOBS & ASSOCIATES

Christopher Kelleher

Charles L. Kerr MORRISON & FOERSTER LLP

Joshua Kochath COMAGE CONTAINER LINES

John LaBar HENRY, McCORD, BEAN, MILLER,

GABRIEL & LABAR PLLC Jen Leary

CLIFTONLARSONALLEN LLP

Wen-Ching Lin LAW OFFICES OF WEN-CHING LIN

Bradford L. Livingston SEYFARTH SHAW LLP

Samuel L. Lovitch **PWC UNITED STATES**

Aline Matta TALAL ABU-GHAZALEH LEGAL (TAG-LEGAL)

Alene McMahon CROWN AGENTS LTD.

Dietrick Miller TROYGOULD PC

Kelly J. Murray PWC UNITED STATES

David Newberg COLLIER, HALPERN. NEWBERG, NOLLETTI, LLP

Christopher O'Connell PARKER, MILLIKEN, CLARK, O'HARA & SAMUELIAN

Richard O'Neill CONSOLIDATED EDISON Co. of NY, Inc.

Eric Pezold SNELL & WILMER Darrell Pierce

DYKEMA Shanen Prout LAW OFFICE OF SHANEN R. PROUT

Stephen Raslavich UNITED STATES BANKRUPTCY COURT

Janet Reid CROWN AGENTS LTD.

Kenneth Rosen UNIVERSITY OF ALABAMA SCHOOL OF LAW

Joshua Roy Morrison & Foerster LLP

Manuel Santiago MILROSE CONSULTANTS, INC.

Maver Sasson CONSOLIDATED EDISON Co. of NY. Inc.

William Shawn SHAWNCOULSON LLP

E. Lee Smith **DENTONS**

Leonard Smith RUCCI, BARDARO & FALZONE, PC

Joseph Tannous JT CONSTRUCTION

Michael Temin FOX ROTHSCHILD LLP

Steve Thomas CROWN AGENTS LTD. Frederick Turner TURNER & TURNER

Robert James Voetsch CROWN AGENTS LTD.

Robert Wallace STUART KANE

Ann Marie Zaletel

Olga Zalomiy LAW OFFICES OF OLGA ZALOMIY, PC

URUGUAY

GRAETZ NUÑEZ

Marta Alvarez Administración Nacional DE USINAS Y TRANSMISIÓN ELÉCTRICA (UTE)

Bernardo Amorín

Alfredo Arocena FERRERE ABOGADOS

Leticia Barrios

BERGSTEIN ABOGADOS Virginia Brause JIMÉNEZ DE ARÉCHAGA,

VIANA & BRAUSE Luis Burastero Servetto

Luis Burastero & Asoc. Valeria Cabrejos AMORIN LARRAÑAGA

Lucia Carbaial POSADAS, POSADAS & VECINO

Federico Caresani GALANTE & MARTINS

Pablo Chocho RUSSELL BEDFORD INTERNATIONAL

Augusto Cibils PWC URUGUAY Victoria Costa

HUGHES & HUGHES Leonardo Couto

JOSE MARIA FACAL & CO. Hernán de la Fuente ESCRIBANÍA DE LA FUENTE

Juan Angel de la Fuente ESCRIBANÍA DE LA FUENTE

Fernando De Posadas Posadas, Posadas & Vecino

Rosana Díaz SUPERINTENDENCIA DE SERVICIOS FINANCIEROS - RANCO CENTRAL DEL URUGUAY

GUYER & REGULES, MEMBER OF LEX MUNDI Maria Jose Echinope JIMÉNEZ DE ARÉCHAGA,

Carolina Diaz De Armas

VIANA & BRAUSE Analía Fernández BERGSTEIN ABOGADOS

Javier Fernández Zerbino BADO, KUSTER, ZERBINO & RACHETTI

Mario Ferrari Rey PWC URUGUAY Hector Ferreira

HUGHES & HUGHES Juan Federico Fischer FISCHER & SCHICKENDANTZ

Federico Florin GUYER & REGULES, MEMBER OF LEX MUNDI

Bruno Foggiato RUSSELL BEDFORD INTERNATIONAL

Sergio Franco

Diego Galante GALANTE & MARTINS

Alejandra García

Daniel García

Enrique Garcia Pini Administración Nacional DE Usinas y Transmisión Eléctrica (UTE)

Rodrigo Goncalvez Guyer & Regules, MEMBER OF LEX MUNDI

Renato Guerrieri Guyer & Regules, MEMBER OF LEX MUND

Andrés Hessdörfer OLIVERA ABOGADOS

Marcela Hughes Hughes & Hughes

Ariel Imken Superintendencia de Servicios Financieros - Banco Central del Uruguay

Alfredo Inciarte Blanco
ESTUDIO INCIARTE

Richard Iturria
BADO, KUSTER,
ZERBINO & RACHETTI

Jimena Lanzani Guyer & Regules, MEMBER OF LEX MUNDI

Santiago Madalena Guyer & Regules, MEMBER OF LEX MUNDI

Leandro Marques
PwC URUGUAY

Leonardo Melos
BERGSTEIN ABOGADOS

Alejandro Miller Artola Guyer & Regules, MEMBER OF LEX MUNDI

Federico Moares
RUSSELL BEDFORD INTERNATIONAL

Daniel Ignacio Mosco Gómez Guyer & REGULES, MEMBER OF LEX MUNDI

Pablo Mosto Administración Nacional de Usinas y Transmisión Eléctrica (UTE)

Javier Noblega JIMÉNEZ DE ARÉCHAGA, VIANA & BRAUSE

Mateo Noseda Guyer & Regules, MEMBER OF LEX MUNDI

Lucía Patrón FERRERE ABOGADOS

Mariana Pisón BERGSTEIN ABOGADOS

Walter Planells
FERRERE ABOGADOS

Maria Clara Porro

Pilar Posada Superintendencia de Servicios Financieros - Banco

CENTRAL DEL URUGUAY

María Macarena Rachetti

PWC URUGUAY

Agustín Rachetti Pérez BADO, KUSTER, ZERBINO & RACHETTI

Cecilia Ricciardi FISCHER & SCHICKENDANTZ Mariana Saracho Guyer & Regules, MEMBER OF LEX MUNDI

Eliana Sartori PwC Uruguay

Leonardo Slinger GUYER & REGULES, MEMBER OF LEX MUNDI

Fabiana Steinberg Hughes & Hughes

Alejandro Taranto Estudio Taranto

Lucia Techera
Guyer & Regules,
MEMBER OF LEX MUNDI

Diego Tognazzolo PwC Uruguay

Juan Ignacio Troccoli FISCHER & SCHICKENDANTZ

Silvina Vila BERGSTEIN ABOGADOS

María Eugenia Yavarone FERRERE ABOGADOS

UZBEKISTAN

ADVOKAT-HIMOYA LAW OFFICE

AVENT ADVOCAT

CREDIT BUREAU CREDIT INFORMATIONAL-ANALYTICAL CENTRE LLC

DEPARTMENT OF LAND RESOURCES AND STATE CADASTRE OF TASHKENT

INTERNATIONAL LEGAL GROUP

Jahongir Abdurasulov Charges Registry of the Central Bank of Uzbekistan

Ravshan Adilov COLIBRI LAW FIRM Mels Akhmedov

BAS LAW FIRM
Umid Aripdjanov
COUBRI LAW FIRM

Elvina Asanova GRATA Law Firm

Umarzhon Usmanalievich Egamberdiev *Uzgosenergonadzor*

Azamat Fayzullaev

Mansurkhon Kamalov Foreign Enterprise of Huawei Tech Investment of Tashkent

Shurhat Ummatovich Kambarov ADMINISTRATION ON STATE EXPERTISE OF ARCHITECTURE

Mouborak Kambarova

Dilshad Khabibullaev Colibri Law Firm

Kamilla Khamraeva Colibri Law Firm

Sergey Mayorov SIMAY KOM

Sabdulla Shukhratovich Muhtarkhodzhaev State Committee of the REPUBLIC OF UZBEKISTAN ON ARCHITECTURE AND CONSTRUCTION

Jamol Ryskiyev GRATA Law FIRM

Alisher Shaihov

CHAMBER OF COMMERCE
AND INDUSTRY UZBEKISTAN

Nizomiddin Shakhabutdinov LEGES ADVOKAT LAW FIRM

Sofia Shaykhrazieva Colibri Law Firm

Otabek Suleimanov Colibri Law Firm

Asomiddin Tadjiev
STATE COMMITTEE OF THE
REPUBLIC OF UZBEKISTAN ON
ARCHITECTURE AND CONSTRUCTION

Atabek Tollehoojaev

ADMINISTRATION FOR

QUALITY CONTROL

Nargiza Turgunova GRATA LAW FIRM

Nodir Yuldashev GRATA LAW FIRM Shuhrat Yunusov

BAS Law Firm VANUATU

BARRETT & PARTNERS

UTILITIES REGULATORY AUTHORITY OF VANUATU

Vanuatu Financial Services Commission

Tony Joel Alvos UNELCO

Barry Amoss South SEA SHIPPING (VANUATU) LTD.

Loïc Bernier Caillard & Kaddour

George Boar PACIFIC LAWYERS

Alan Brown
FLETCHER CONSTRUCTION

Frederic Derousseau

VATE ELECTRICS

Delores Elliott Data Bureau Limited

Anthony Frazier Angèle Jacquier

UNELCO Remy Janet

UNELCO

Bill Jimmy Fr8 Logistics Ltd.

David Lefevre

Aaron Levine
ASIAN DEVELOPMENT BANK

Edward Nalyal

EDWARD NALYAL & PARTNERS

Mark Pardoe South SEA SHIPPING (VANUATU) LTD.

Harold Qualao Qualao Consulting Ltd. QCL

Martin St-Hilaire Cabinet AJC, AN INDEPENDENT CORRESPONDENT MEMBER OF DFK INTERNATIONAL

Pierre Zaccuri

Cabinet AJC, an independent

correspondent member

of DFK International

VENEZUELA, RB

Claudia Abreu
BAKER & MCKENZIE

Tamara Adrian Adrian & Adrian Yanet Aguiar
DESPACHO DE ABOGADOS
MIEMBROS DE NORTON
ROSE FULBRIGHT SC

Juan Enrique Aigster HOET PELAEZ CASTILLO & DUQUE

Francisco Aleman Planchart TINOCO, TRAVIESO, PLANCHART & NUÑEZ

Servio T. Altuve Jr.
SERVIO T. ALTUVE R. & ASOCIADOS

Aixa Añez D'Empaire Reyna & Asociados

Pedro Azpurua
PACK ENGENIEROS C.A.
Carlos Bachrich Nagy
DE SOLA PATE & BROWN.

ABOGADOS - CONSULTORES Marian Basciani DE SOLA PATE & BROWN,

ABOGADOS - CONSULTORES
Francesco Castiglione

BAKER & MCKENZIE

Geraldine d'Empaire

D'EMPAIRE REYNA & ASOCIADOS

Dalí Rojas

CÁMARA DE CONSTRUCCION
DE VENEZUEI A

Oscar de Lima G.

Arturo De Sola Lander
DE SOLA PATE & BROWN,
ABOGADOS - CONSULTORES

Maria Gabriela Galavis HOET PELAEZ CASTILLO & DUQUE

Jose Javier Garcia

Luis Ignacio Gil Palacios
PALACIOS, ORTEGA Y ASOCIADOS

Lynne H. Glass DESPACHO DE ABOGADOS MIEMBROS DE NORTON ROSE FULBRIGHT SC

Adriana Goncalves
BAKER & MCKENZIE

Andres Gonzalez Crespo Diego Gonzalez Crespo

Enrique Gonzalez Crespo

Alfredo Hurtado Hurtado Esteban y ASOCIADOS - MEMBER OF RUSSELL BEDFORD INTERNATIONAL

Enrique Itriago RODRIGUEZ & MENDOZA

Daniela Jaimes
DESPACHO DE ABOGADOS
MIEMBROS DE NORTON
ROSE FULBRIGHT, S.C.

Pedro Jedlicka
IMERY URDANETA CALLEJA
ITRIAGO FLAMARIOUE

Gabriela Longo
PALACIOS, ORTEGA Y ASOCIADOS

Greta Marazzi Adrian & Adrian

Pedro Mendoza MENDOZA DAVILA TOLEDO

Maritza Meszaros BAKER & MCKENZIE

Lorena Mingarelli Lozzi De Sola Pate & Brown, Abogados - Consultores

José Manuel Ortega PALACIOS, ORTEGA Y ASOCIADOS Pedro Pacheco
PwC VENEZUELA

Ruth Paz PwC Venezuela

Bernardo Pisani RODRIGUEZ & MENDOZA

Eduardo Porcarelli CONAPRI

Juan Carlos Pró-Rísquez Despacho de Abogados MIEMBROS DE NORTON ROSE FULBRIGHT SC

José Alberto Ramirez HOET PELAEZ CASTILLO & DUQUE

Andreína Rondón CONAPRI

Pedro Saghy Despacho de Abogados MIEMBROS DE NORTON ROSE FULBRIGHT SC

Eva Marina Santos HOET PELAEZ CASTILLO & DUQUE

Laura Silva Aparicio
HOET PELAEZ CASTILLO & DUOUE

Oscar Ignacio Torres TRAVIESO EVANS ARRIA RENGEL & PAZ

Arnoldo Troconis D'Empaire Reyna & Asociados

John Tucker HOET PELAEZ CASTILLO & DUQUE

Pedro Urdaneta
IMERY URDANETA CALLEJA
ITRIAGO FLAMARIOUE

Jose Valecillos D'Empaire Reyna & Asociados

Indhira Vivas
IMERY URDANETA CALLEJA
ITRIAGO FLAMARIQUE

VIETNAM

GRANT THORNTON LLP

Ho CHI MINH CITY POWER CORPORATION (EVN HCMC)

Pham Nghiem Xuan Bac Vision & Associates

Frederick Burke
BAKER & MCKENZIE
(VIETNAM) LTD.

Hung Phat Chau Honor Partnership Law Company Limited

Tran Cong Quoc BIZCONSULT LAW FIRM

Giles Thomas Cooper DUANE MORRIS LLC

Nhung Dang

LVN & Associates
Phuong Dzung Dang

VISION & ASSOCIATES
Trong Hieu Dang
VISION & ASSOCIATES

Nguyen Dang Viet
BIZCONSULT LAW FIRM

Phan Thanh Dat

Linh Doan LVN & Associates

Dang The Duc INDOCHINE COUNSEL Tran Duc Hoai

VIETBID LAW FIRM
Thanh Long Duong

ALIAT LEGAL

Tieng Thu Duong VISION & ASSOCIATES

Vu Thu Hang Honor Partnership Law Company Limited

Le Hong Phong BIZCONSULT LAW FIRM

Nguyen Huong RAJAH & TANN LCT LAWYERS

Dai Thang Huynh DFDL

Milton Lawson Freshfields Bruckhaus Deringer

Anh Tuan Le The National Credit Information Centre - The State Bank of Vietnam

Nguyen Huy Thuy Le INDOCHINE COUNSEL

Nhan Le Duane Morris LLC

Loc Le Thi YKVN

Uyen Le Thi Canh LUATVIET - ADVOCATES & SOLICITORS

Logan Leung RAJAH & TANN LCT LAWYERS

Tien Ngoc Luu Vision & Associates

Duy Minh Ngo VB Law

Hoang Anh Nguyen Mayer Brown LLP

Hoang Kim Oanh Nguyen BAKER & MCKENZIE (VIETNAM) LTD.

Huong Nguyen Mayer Brown JSN

Minh Tuan Nguyen VIET PREMIER LAW LTD.

Oanh Nguyen BAKER & MCKENZIE (VIETNAM) LTD.

Q. Anh Nguyen GROUP COUNSEL

Quoc Phong Nguyen ALIAT LEGAL

Quynh Hoa Nguyen DFDL

Thanh Hai Nguyen BAKER & MCKENZIE (VIETNAM) LTD.

Thi Minh Ngoc Nguyen THE NATIONAL CREDIT INFORMATION CENTRE - THE STATE BANK OF VIETNAM

Thi Phuong Lan Nguyen VIETNAM CREDIT INFORMATION J.S.C. (PCB)

Thi Phuong Thao Nguyen VIETNAM CREDIT INFORMATION J.S.C. (PCB)

Tram Nguyen LVN & Associates

Tram Nguyen YKVN

Trang Kim Nguyen INDOCHINE COUNSEL

Van Anh Nguyen VIETBID LAW FIRM

Anh Phuong Pham Honor Partnership Law Company Limited Huong Pham YKVN

Phuong Phan
RAJAH & TANN LCT LAWYERS

Viet D. Phan LUATPVD Vu Anh Phan

Vu Anh Phan INDOCHINE COUNSEL

Kim Cuong Phung Honor Partnership Law Company Limited

Dang Anh Quan Russin & Veccнi

Chau Quang RAJAH & TANN LCT LAWYERS Vu Que

RAJAH & TANN LCT LAWYERS

Nguyen Que Tam CSP LEGAL LLC

Nguyen Thi Hong Thang RAJAH & TANN LCT LAWYERS

Dinh The Phuc ELECTRICITY REGULATORY AUTHORITY OF VIETNAM

Tan Heng Thye CSP LEGAL LLC

Chi Anh Tran BAKER & MCKENZIE (VIETNAM) LTD.

Nam Hoai Truong INDOCHINE COUNSEL

Vo Huu Tu INDOCHINE COUNSEL Nguyen Anh Tuan DP CONSULTING LTD.

Thuy Duong Van
BAKER & MCKENZIE
(VIETNAM) LTD.

Dzung Vu LVN & Associates

Hong Hanh Vu Mayer Brown LLP

Phuong Vu LVN & Associates

Quoc Vuong GROUP COUNSEL

Son Ha Vuong Vision & Associates

WEST BANK AND GAZA

Nidal Abu Lawi PALESTINE REAL ESTATE INVESTMENT CO.

Saleh Ahmaid AL KAMAL SHIPPING AND CLEARING CO. (LTD.)

Tareq Al Masri
MINISTRY OF NATIONAL ECONOMY

Shadi Al-Haj

Raja Al-Shafi'i Engineers Association

Sharhabeel Al-Zaeem Sharhabeel Al-Zaeem AND ASSOCIATES

Haytham L. Al-Zubi AL-ZUBI LAW OFFICE

Mohammad Amarneh EU POLICE MISSION IN THE PALESTINIAN TERRITORIES (EUPOL COPPS)

Moayad Amouri

Thaer Amro Amro & Associates Law Office

Hazem Anabtawi
ALLIANCE CONSULTING SERVICES

Muhanad Assaf ITTQAN LAW FIRM Hanna Atrash

AEG

Firas Attereh Hussam Attereh Group FOR LEGAL SERVICES

Mohammad A. Dahadha Mohammad A. Dahadha Lawyer

Ashraf Far ITTQAN LAW FIRM

Ali Faroun PALESTINIAN MONETARY AUTHORITY

Philip Farrage
BAKER TILLY INTERNATIONAL

Hussein Habbab PALESTINE IJARA COMPANY

Osama Hamdeh RAMALLAH MUNICIPALITY

Yousef Hammodeh PALESTINE AUDITING & ACCOUNTING CO.

Hanna N. Hanania *Hanania Law Office*

Maher Hanania Equity Legal Group

Hiba I. Husseini Husseini & Husseini

RAMALLAH ENGINEERING OFFICE

Bilal Kamal ITTQAN ATTORNEYS-AT-LAW

Rasem Kamal Kamal & Associates -Attorneys and Counsellors-at-Law

Lubna S. Katbeh
EQUITY LEGAL GROUP

Mohamed Khader LAUSANNE TRADING CONSULTANTS

Deena Khalaf AL KAMAL SHIPPING AND CLEARING CO. (LTD.)

Spiro Khoury RAMALLAH ENGINEERING OFFICE

Raja Khwialed
PALESTINE COMPANY CONTROL

Ahmad Madi LAND REGISTRATION

Dima Saad Mashaqi RAMALLAH MUNICIPALITY

Nabil A. Mushahwar Law Offices of Nabil A. Mushahwar

Tony H. Nassar A.F. & R. Shehadeh Law Office

Mark-George Nesnas ITTQAN LAW FIRM

Rami Rabah *DAI*

Raed Rajab Wael Saadi

Samir Sahhar HLB Samir B. Sahhar Certified Public Accountants Maysa Sarhan
PALESTINIAN MONETARY
AUTHORITY

Kareem Fuad Shehadeh A.F. & R. Shehadeh Law Office

Nadeem Shehadeh A.F. & R. Shehadeh Law Office

Thaer Sheikh

Hatem Sirhan

Companies Registry, Ministry of
Economy and Trade-Industry,
Palestinian National Authority

Raed Tharf RAED THARF LAW OFFICE

Mazin Theeb Shahd Electrical Engineering Consultants

Tareq Z. Touqan

EQUITY LEGAL GROUP

Odeh Zaghmori PALESTINIAN FEDERATION OF INDUSTRIES

YEMEN, REP.

Khalid Abdullah SHEIKH MOHAMMED ABDULLAH SONS (EST. 1927)

Ghazi Shaif Al Aghbari
AL AGHBARI & PARTNERS
LAW FIRM

Noura Yahya H. Al-Adhhi CENTRAL BANK OF YEMEN

Yaser Al-Adimi ABDUL GABAR A. AL-ADIMI FOR CONSTRUCTION & TRADE

Khaled Al-Buraihi Khaled Al-Buraihi for Advocacy & Legal Services

Ahmed Al-Gharasi AL-GHASARI TRADING

Mohamed Taha Hamood Al-Hashimi *Mohamed Taha Hamood & Co.*

Abdulkader Al-Hebshi Advocacy and Legal Consultations Office (ALCO)

Ali Al-Hebshi ADVOCACY AND LEGAL CONSULTATIONS OFFICE (ALCO)

Omar Al-Qatani CENTRAL BANK OF YEMEN

Mahmood Abdulaziz Al-Shurmani *Lawyer*

Abdulla Farouk Luqman Luqman Legal Advocates & Legal Consultants

Amani Hail CENTRAL BANK OF YEMEN

Ejlal Mofadal CENTRAL BANK OF YEMEN

Esam Nadeesh

ADVOCACY AND LEGAL

CONSULTATIONS OFFICE (ALCO)

Khaled Mohammed Salem Ali LUQMAN LEGAL ADVOCATES & LEGAL CONSULTANTS

Walid Shawafee YEMEN INTERNATIONAL FOR CONSTRUCTION AND TRADING CO. LTD.

Saeed Sohbi SAEED HASSAN SOHBI

Nigel Truscott Damac Group

ZAMBIA

ATHERSTONE & COOK

ENERGY MANAGEMENT SERVICES

Azizhusein Adam AD ADAMS & Co.

DSV SWIFT FREIGHT INTERNATIONAL LTD (ZAMBIA) Dingani C. Banda

Zambia Revenue Authority
Pricilla C. Banda

ZAMBIA REVENUE AUTHORITY
Salome Banda
KPMG

Wilson Banda PATENTS AND COMPANIES REGISTRATION AGENCY (PACRA)

Judith Beene LUSAKA CITY COUNCIL

Dickson Bwalya LISULO + BWALYA Lewis K. Bwalya

ZESCO LTD.

Anthony Bwembya
PATENTS AND COMPANIES
REGISTRATION AGENCY (PACRA)

Kazimbe Chenda SIMEZA, SANGWA AND ASSOCIATES

Tafara Chenda Corpus Legal Practioners

Bonaventure Chibamba Mutale Fuis & Co

Mwelwa Chibesakunda CHIBESAKUNDA & COMPANY, MEMBER OF DI A PIPER GROUP

Abigail Chimuka
Musa Dudhia and Co.

Alick Chirwa
SINOK LOGISTICS LTD.

Sydney Chisenga Corpus Legal Practitioners

Kennedy Chishimba Lusaka City Council Bradley Choonga

PwC ZAMBIA
John Chowa

DIGITAL WAVE Chisanga Chungu

Nelson H. Mwila

Lynn Habanji Ministry of Lands, Natural Resources and Environmental Protection

Edgar Hamuwele GRANT THORNTON ZAMBIA

Diane Harrington SDV Logistics

Andrew Howard
SHARPE HOWARD & MWENYE

Malcolm G.G. Jhala DELOITTE Mwiche Kabwe ZAMBIA ENVIRONMENTAL

MANAGEMENT AGENCY
Chishimba Kachasa
CHIBESAKUNDA & COMPANY,

MEMBER OF DLA PIPER GROUP Charles Kafunda HIGH COURT John K. Kaite John Kaite Legal Practitioners

Kelly Kalumba GREEN COLD ARCHITECTS

Momba M. Kalyabantu *Мацамво & Сомрану*

Peter S. Kang'ombe Musa Dudhia & Company

Moono I.M. Kanjelesa Zambia Environmental Management Agency

Arnold Kasalwe EY Zambia

Lubinda Linyama
ERIC SILWAMBA, JALASI &
LINYAMA LEGAL PRACTITIONERS

Walusiku Lisulo *Lisulo + Bwalya*

Johan Lombaard
MANICA AFRICA PTY. LTD.

Mwangala Lubinda Sharpe Howard & Mwenye

Vincent Malambo
MALAMBO AND COMPANY

Christopher Mapani PATENTS AND COMPANIES REGISTRATION AGENCY (PACRA)

Tiziana Marietta SHARPE & HOWARD

PwC Zambia
Bonaventure Mbewe

Ernest Mate

Chosani Mbewe
PwC Zambia

Bekithemba Mbuyisa Lusaka City Council

Harriet Mdala Musa Dudhia & Company

Jyoti Mistry PwC Zambia

Gerald Mkandawire SDV Logistics

Mukuka Mubanga ZESCO LTD.

Monde Mukela

Chintu Y. Mulendema

Mwasa Mulenga Lusaka City Council

Alex Muluwe DIGITAL WAVE Sara Mulwanda MINISTRY OF LANDS, NATURAL RESOURCES AND

Environmental Protection

Muchinda Muma

Corpus Legal Practitioners

Henry Musonda KIRAN & MUSONDA ASSOCIATES

Chanda Musonda-Chiluba AFRICA LEGAL NETWORK (ALN)

Francis Mwape
WorldSkills Zambia

Paul Mwiksa Mwikisa and Company

Brian H. Namachila Lusaka City Council

Nchima Nchito
Nchito And Nchito Advocates

Francis K. Ngomba LUSAKA CITY COUNCIL

Brenda Ngulube BCN Consultants

Annette Nkhowani Musa Dudhia & Company

Aleksandar Perunicic

Ezekiel Phiri
ZAMBIA REVENUE AUTHORITY

Michael Phiri

Lydia Pwadura PwC Zambia

Miriam Sabi ZRA - TAXPAYER SERVICES

Edward Sampa CHIBESAKUNDA & COMPANY, MEMBER OF DLA PIPER GROUP

Valerie Sesia CUSTOMIZED CLEARING AND FORWARDING LTD.

Namakuzu Shandavu Corpus Legal Practitioners Abigail Shansonga CORPUS LEGAL PRACTITIONERS

Clavel M. Sianodo

Sharon K. Sichilongo ZAMBIA DEVELOPMENT AGENCY

Ngosa Simachela NCHITO AND NCHITO ADVOCATES

Chitembo Simwanza ZESCO LTD.

Mutengo Sindano Ministry of Lands, Natural Resources and Environmental Protection

Mildred Stephenson CREDIT REFERENCE BUREAU AFRICA LIMITED TIA TRANSUNION

Dumisani Tembo AB & David, Zambia

Liu Yang SDV Logistics

Inutu Zaloumis
PAM GOLDING PROPERTIES

Patson Zulu Zambia Environmental Management Agency

7IMBABWF

ATHERSTONE & COOK

MINISTRY OF ENERGY AND POWER DEVELOPMENT

Richard Beattie
THE STONE/BEATTIE STUDIO

Tim Boulton
MANICA AFRICA

Peter Cawood
PwC ZIMBABWE

Regina Chadya MANICA AFRICA

Grant Davies
MANICA AFRICA

Beloved Dhlakama
DHLAKAMA B. ATTORNEYS

Paul Fraser LOFTY & FRASER Daniel Garwe Norman Gombera MANICA AFRICA

Alan Goodrich
FINANCIAL CLEARING BUREAU

Obert Chaurura Gutu *Guти & Снікоwего*

Trust Jeferson CLEAR HORIZONS (PRIVATE) LIMITED

Prince Kanokanga KANOKANGA & PARTNERS

Manuel Lopes
PwC ZIMBABWE

Charity Machiridza BDO TAX & ADVISORY SERVICES PVT. LTD.

Faro Mahere
GILL, GODLONTON & GERRANS

Rita Makarau HIGH COURT ZIMBABWE

Zanudeen Makorie Coghlan, Welsh & Guest

Chatapiwa Malaba Kantor and Immerman

Gertrude Maredza Gutu & Chikowero

Tsungirirai Marufu Gutu & Chikowero

Norman Mataruka
RESERVE BANK OF ZIMBABWE

Gloria Mawarire Mawere & SIBANDA LEGAL PRACTITIONERS

Thembiwe Mazingi
COGHLAN, WELSH & GUEST

Jim McComish
PEARCE McCOMISH ARCHITECTS

Roselyn Mhlanga KANOKANGA & PARTNERS

Kundai Msemburi SECURITIES & EXCHANGE COMMISSION

Sithembinkosi Msipa Judicial Services Commission

T. Muringani SPEARTEC

Lina Mushanguri ZIMBABWE STOCK EXCHANGE Eldard Mutasa High Court Zimbabwe

Alec Tafadzwa Muza Mawere & Sibanda Legal Practitioners

Christina Muzerengi GRANT THORNTON ZIMBABWE

Duduzile Ndawana GILL, GODLONTON & GERRANS Maxwell Ngorima

BDO TAX & ADVISORY SERVICES PVT. LTD.

Tatenda Nhemachena Mawere & Sibanda Legal Practitioners

Dorothy Pasipanodya
GILL, GODLONTON & GERRANS

John Ridgewell

BCHOD AND PARTNERS

Edward Rigby CASLING, RIGBY, McMAHON

Unity Sakhe
KANTOR & IMMERMAN

Reggie Saruchera GRANT THORNTON ZIMBABWE

Bellina Sigauke RESERVE BANK OF ZIMBABWE

Edward Siwela
INSTITUTE OF DIRECTORS
OF ZIMBABWE (IODZ)

Takoleza Takoleza
ZIMBABWE INVESTMENT AUTHORITY

Murambiwa Tarabuku
PEARCE McCOMISH ARCHITECTS

Sonja Vas

SCANLEN & HOLDERNESS

Adam Bongani Wenyimo
GUTU & CHIKOWERO

Ruvimbo Zakeo
GILL, GODLONTON & GERRANS

Doing Business 2017 is the 14th in a series of annual reports investigating the regulations that enhance business activity and those that constrain it. The report provides quantitative indicators covering 11 areas of the business environment in 190 economies. The goal of the *Doing Business* series is to provide objective data for use by governments in designing sound business regulatory policies and to encourage research on the important dimensions of the regulatory environment for firms.

