

© 2006 The International Bank for Reconstruction and Development / The World Bank 1818 H Street NW Washington, D.C. 20433 Telephone 202-473-1000 Internet www.worldbank.org E-mail feedback@worldbank.org

All rights reserved.

1 2 3 4 08 07 06 05

A copublication of the World Bank and the International Finance Corporation.

The findings, interpretations, and conclusions expressed here are those of the authors and do not necessarily reflect the views of the Board of Executive Directors of the World Bank or the governments they represent.

The World Bank cannot guarantee the accuracy of the data included in this work. The boundaries, colors, denominations, and other information shown on any map in this work do not imply on the part of the World Bank any judgment of the legal status of any territory or the endorsement or acceptance of such boundaries.

#### **Rights and Permissions**

The material in this work is copyrighted. No part of this work may be reproduced or transmitted in any form or by any means, electronic or mechanical, including photocopying, recording, or inclusion in any information storage and retrieval system, without the prior written permission of the World Bank. The World Bank encourages dissemination of its work and will normally grant permission promptly.

For permission to photocopy or reprint, please send a request with complete information to the Copyright Clearance Center, Inc., 222 Rosewood Drive, Danvers, MA 01923, USA, telephone 978-750-8400, fax 978-750-4470, www.copyright.com.

All other queries on rights and licenses, including subsidiary rights, should be addressed to the Office of the Publisher, World Bank, 1818 H Street NW, Washington, D.C. 20433, fax 202-522-2422, e-mail pubrights@worldbank.org.

Additional copies of *Doing Business in 2006: Creating Jobs, Doing Business in 2005: Removing Obstacles to Growth*, and *Doing Business in 2004: Understanding Regulation* may be purchased at http://www.worldbank.org/publications

To preserve endangered forests and natural resources, *Doing Business in 2006* is printed on 100% post-consumer recycled fiber paper, processed chlorine free.

ISBN 0-8213-5749-2 ISSN 1729-2638 E-ISBN: 0-8213-6434-0

DOI: 10.1596/978-0-8213-5749-1

Library of Congress Cataloging-in-Publication data has been applied for.

### **Contents**

Doing Business in 2006: Creating Jobs is the third in a series of annual reports investigating the regulations that enhance business activity and those that constrain it. New quantitative indicators on business regulations and their enforcement can be compared across 155 countries—from Afghanistan to Zimbabwe—and over time. Doing Business in 2004: Understanding Regulation presented indicators in 5 topics: starting a business, hiring and firing workers, enforcing contracts, getting credit and closing a business. Doing Business in 2005: Removing Obstacles to Growth updated these measures and added another two sets: registering property and protecting investors. Doing Business in 2006 again updates all previous measures and adds three more sets: dealing with licenses, paying taxes and trading across borders, to create a total of 10 areas measured. The indicators are used to analyze economic outcomes and identify what reforms have worked, where, and why.

Creating jobs: an overview	1
Starting a business	9
Dealing with licenses	15
Hiring and firing workers	21
Registering property	27
Getting credit	33
Protecting investors	39
Paying taxes	45
Trading across borders	53
Enforcing contracts	61
Closing a business	67
References	73
Data notes	77
Ease of doing business: an appendix	91
Doing Business indicators	95
Country tables	110
Acknowledgments	163

## Creating jobs: an overview

Who reformed most?

Where is doing business easy?

Less costly does not mean less protection

More reform is needed in Africa

Success requires new jobs in the formal economy

If you were opening a new business in Lao PDR, the start-up procedures would take 198 days. If you were opening one in Syria, you would have to put up \$61,000 in minimum capital—51 times average annual income. If you were building a warehouse in Bosnia and Herzegovina, the fees for utility hook-up and compliance with building regulations would amount to 87 times average income. And if you ran a business in Guatemala, it would take you 1,459 days to resolve a simple dispute in the courts. If you were paying all business taxes in Sierra Leone, they would take 164% of your company's gross profit.<sup>1</sup>

Starting a business is a leap of faith even in the best of circumstances. Governments should encourage the daring. And many do. In 2004, 99 countries—two-thirds of the *Doing Business* sample—introduced 185 reforms to make it easier to do business. They simplified some aspect of business regulations, strengthened property rights, reduced exporting and importing costs, eased tax

burdens and increased access to credit.

Such reforms allow firms to grow faster and create more jobs. An increasing number of those jobs will be in the formal economy because the benefits of being formal (such as easier access to credit and better utility services) often outweigh the costs (such as taxes). And more formal jobs will mean that more workers are protected by pensions, safety regulations and health benefits.

Women, who now make up three-quarters of workers in the informal sector, will be big beneficiaries. So will young and inexperienced workers looking for their first job.

Jobs are a priority for countries emerging from conflict, to absorb former soldiers into the workforce and quickly enable families to rebuild their lives. Without jobs there is a high risk that these countries will return to conflict. And jobs in the formal economy are a priority for countries in Africa—which have the most obstacles to doing business and are reforming more slowly than anywhere else.

#### Who reformed most?

In 2004 Serbia and Montenegro led in making the kinds of reforms that can spur growth in firms and jobs, improving in 8 of the 10 areas studied by *Doing Business* (table 1.1). The capital requirement for starting a new business was cut from 5,000 euros to 500. The time to start a new business was reduced from 51 days to 15. A new labor law made it easier to hire workers by allowing firms to offer term contracts rather than having to hire under indefinite contracts even when addressing temporary needs. The time to resolve commercial disputes

fell from 1,028 days to 635, thanks to a new code of civil procedure. Payroll and sales tax were replaced by a value added tax, which is easier to collect. The number of new registered (formal) firms in 2004 jumped by 42% over the previous year.

Georgia was the runner-up reformer. A new licensing law cut from 909 to 159 the number of licensed activities. A one-stop shop was created for license applications, so that now businesses can submit all documents there, with no verification by other agencies required. A simplified tax code eliminated 12 of 21 taxes. And the time

to register property fell by 75%, and the cost by 70%.

Regionally, the most reform took place in Eastern Europe and Central Asia, where every country took at least one step to make things easier for business (figure 1.1). Many of these reforms were driven by integration with the European Union. Three Eastern European countries—Slovakia, Romania and Latvia—were among the top 12 reformers in 2004 (see table 1.1), and Slovakia was the leading reformer in 2003. All 3 have made it easier for new businesses to open. These efforts appear to be paying off: in 2004 the number of new start-ups jumped by 8% in Latvia, 13% in Slovakia and 22% in Romania. The most common reforms in the region, occurring in half the countries, involved simplifying tax administration and reducing tax burdens. Earlier reforms in Estonia, Russia and Slovakia led the way.

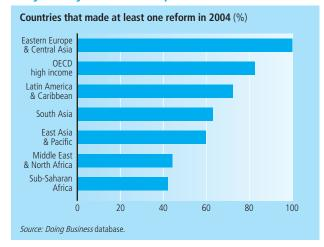
Some of the boldest reforms, driving the biggest improvements in the *Doing Business* indicators, were:

- Serbia and Montenegro's simplification of business start-up.
- Egypt's streamlining of customs procedures and trade documents.
- Brazil's improvements to bankruptcy law.

Serbia and Montenegro moved start-up registrations from its courts to a new administrative registry. Entrepreneurs can register online, and a "silence is consent" rule ensures rapid approval. In addition, a new unified electronic database links the commercial courts, statistics bureau, customs office, national bank and

FIGURE 1.1

Every country in Eastern Europe and Central Asia reformed



municipalities. With these reforms, a company can start operating in 15 days rather than 51 (figure 1.2).

Egypt established a single window for trade documentation and merged 26 approvals into 5. A time limit of 2 days for passing through customs now applies. Improvements at customs were part of a broader reform to cut the number of tariff bands from 27 to 6 and simplify inspection procedures at the border.

Brazil's new bankruptcy law gives insolvent companies the option of remaining open while undergoing restructuring. Creditors have more power to direct reorganization proceedings by establishing creditors' committees that vote on restructuring plans. Secured creditors now get preference over tax claims when assets are sold.

Country	Starting a business	Dealing with licenses	Hiring and firing	Registering property	Getting credit	Protecting investors	Paying taxes	Trading across borders	Enforcing contracts	Closing a business
Serbia and										
Montenegro	✓	✓	✓	✓	✓		✓		✓	✓
Georgia	✓	✓	✓	1			✓			
Vietnam	✓			✓		1			✓	✓
Slovakia	✓		✓	✓	1					
Germany	1		✓					1	✓	
Egypt	1			✓	1			1		
Finland		✓	✓				1			1
Romania	1				1		1		✓	
Latvia	1			✓			1		✓	
Pakistan	✓			✓		✓		1		
Rwanda					1			/	/	
Netherlands		1		1			./			

Note: Countries are ranked on the number of reforms. When countries have the same number of reforms, they are ranked on the impact of the reforms on the Doing Business indicators. The larger the improvement in ranking on each set of indicators, the higher the country ranks as a reformer.

Source: Doing Business database.

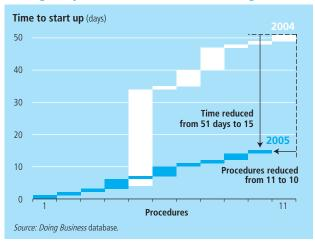
The new law halved the average time for going through bankruptcy from 10 years to 5 and is expected to raise the recovery rate from 0% of company assets to 7.5%.

But not all changes in *Doing Business* indicators were for the better. In 2004, 20 countries—18 of them poor—made it harder to do business. Among them:

- Madagascar raised its minimum capital requirement for starting a business to \$6,500—22 times annual income per capita.
- Chad raised transfer taxes and notary fees for registering property. Taxes and fees to buy land or buildings equal 21% of their value—among the highest levels in the world.
- Mauritania raised its corporate income tax rate from 20% to 25%—the only country to increase this tax in 2004.

FIGURE 1.2

Making entry easier in Serbia and Montenegro



#### Where is doing business easy?

New Zealand has the most business-friendly regulation in the world, as measured by the *Doing Business* indicators (table 1.2). Singapore is the runner-up. The United States is third. Five other East Asian countries—Hong Kong (China), Japan, Thailand, Malaysia and Korea—are among the top 30. So are the Baltic countries—Lithuania, Estonia and Latvia. Their ranking is a remarkable achievement, as only a decade has passed since they first began reforms.

But the rankings on the ease of doing business also show that many reformers still have a long way to go. Although Eastern Europe was the top reforming region, some of its countries still rank poorly on the ease of doing business. For example, Serbia and Montenegro's rank is 92, Croatia's is 118 and Ukraine's 124. Egypt, another top reformer in 2004, ranks 141. And India, though making big gains on collateral recovery and ease of registering property, ranks 116—25 places behind China.

Rankings on the ease of doing business do not tell the whole story. The indicator is limited in scope. It does not account for a country's proximity to large markets, quality of infrastructure services (other than services related to trading across borders), the security of property from theft and looting, macroeconomic conditions or the underlying strength of institutions. Thus while Jamaica ranks close (at 43) on the ease of doing business to France (at 44), this does not mean that businesses are better off operating in Kingston rather than in Paris. Crime and macroeconomic imbalances—2 issues not directly studied in *Doing Business*—make

Jamaica a less attractive destination for investment.

But a high ranking on the ease of doing business does mean that the government has created a regulatory environment conducive to the operation of business. Often, improvements on the *Doing Business* indicators proxy for broader reforms to laws and institutions, which affect more than the administrative procedures and the time and cost to comply with business regulation.

TABLE 1.2

Top 30 economies on the ease of doing business

1	New Zealand	16	Estonia
2	Singapore	17	Switzerland
3	United States	18	Belgium
4	Canada	19	Germany
5	Norway	20	Thailand
6	Australia	21	Malaysia
7	Hong Kong, China	22	Puerto Rico
8	Denmark	23	Mauritius
9	United Kingdom	24	Netherlands
10	Japan	25	Chile
11	Ireland	26	Latvia
12	Iceland	27	Korea
13	Finland	28	South Africa
14	Sweden	29	Israel
15	Lithuania	30	Spain

*Note:* The rankings for all economies are benchmarked to January 2005 and reported in the Country tables. The ease of doing business averages country rankings across the 10 topics covered in *Doing Business in 2006*. This year's rankings are not comparable to last year's as three new sets of indicators—on dealing with licenses, paying taxes and trading across borders—have been included. See the Data notes for details.

Source: Doing Business database.

#### Less costly does not mean less protection

Having a high ranking on the ease of doing business does not mean that a country has no regulation. Few would argue that it is every business for itself in New Zealand, that workers are abused in Canada or that creditors seize debtors' assets without a fair process in the Netherlands. And to protect the rights of creditors and investors, as well as establish or upgrade credit registries, more regulation rather than less is needed to make the top 30 list.

All the top ranking countries regulate businesses, but they do so in less costly and burdensome ways. Consider the 5 Nordic countries, all of which are on the top 30 list: Norway (5), Denmark (8), Iceland (12), Finland (13) and Sweden (14). These countries do not regulate too little. Instead, they have simple regulations that allow businesses to be productive, and focus intervention

where it counts—protecting property rights and providing social services.

The Nordic countries have moderate to high business taxes—52% of gross profit in Finland and Iceland, 53% in Sweden and 60% in Norway. Yet just 8% of economic activity occurs in unregistered (informal sector) businesses. The reason is that businesses receive excellent public services for what they pay. For example, Denmark has the world's best infrastructure. Norway ranks highest on the human development index produced by the United Nations Development Programme, with Sweden right behind it. In these countries, as well as the rest of the top 30, reformers do not have to choose between making it easy to do business and providing social protection. They have found a way to do both.

#### More reform is needed in Africa

If reformers of business regulation in Africa are seeking an example, they should look nearby—to Rwanda. In 2001 new company and labor laws made it easier to start businesses and hire workers. The next year the government began land titling reform. And in 2004 Rwanda was among the top 12 reformers (see table 1.1). Customs procedures were streamlined and the credit registry improved. Judicial procedures were also simplified, expediting contract enforcement. The country's president has explained the importance of court reform: "As the saying goes, justice delayed is justice denied. Our courts are clogged with an ever-increasing backlog of cases, some of which date back 10 years or more. The rich, powerful and well connected get preferential treatment . . . One of the bottlenecks that our program of national reconstruction faces is a malfunctioning legal system."4 Since initiating reform, Rwanda has had economic growth averaging 3.6% a year—among the highest levels in Africa.

There are other Sub-Saharan success stories. In 2004 Nigeria introduced 3 reforms, involving business entry, labor practices and credit information. Mauritius, with a rank of 23 among the easiest places to do business, made 2 reforms. South Africa ranks 28 on the ease of doing business—and Namibia, 33. These countries can inspire others in the region, just as Japan's

success motivated reformers elsewhere in East Asia and Chile's success has energized its Latin American neighbors. Some African governments are responding, with ambitious reforms planned in Burkina Faso, Lesotho and Malawi, among others.

Reform is sorely needed. Entrepreneurs face more regulatory obstacles in Africa than in any other region. Yet in 2004 reform was slower there than in other regions (figure 1.3). The 16 West African countries managed just 2 reforms: Cameroon imposed a 7-day limit on customs clearance, and Côte d'Ivoire enabled employers to register workers with the social security fund in 1 day, down from 2 weeks. Across the region, for every 3 countries that improved regulation, 1 made it more burdensome.

FIGURE 1.3

Africa had the lowest reform intensity in 2004



#### Success requires new jobs in the formal economy

"First, I would like to have work of any kind," says an 18-year-old Ecuadoran in *Voices of the Poor*, a World Bank survey capturing the perspectives of poor people around the world. People know how to escape poverty (figure 1.4). What they need is to find a decent job. Studies confirm this—the vast majority of people who escape from poverty do so by starting their own business or finding work in an existing one.<sup>5</sup>

Better performance on the ease of doing business is associated with more jobs (figure 1.5). New Zealand, the global leader on the ease of doing business, has 4.7% unemployment. In Greece, the OECD country with the worst ranking (80) on *Doing Business* indicators, unemployment is 10.9%.

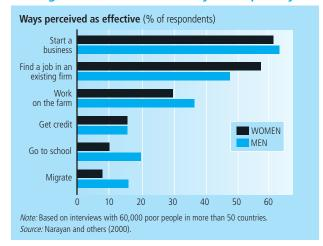
Earlier studies confirm this pattern. Quarterly job creation in Portugal, one of the most heavily regulated labor markets, is 59% of that in the United States on a per capita basis. A Portuguese business is 40% less likely than a U.S. one to create jobs during an economic upturn. Such jobless recoveries are common to heavily regulated markets—and mean that some people remain without work for long periods.

Enormous opportunities exist for creating jobs. If Croatia adopted the business environment of Denmark, all else being equal, analysis suggests that unemployment could fall by up to 4 percentage points (see figure 1.5). If Argentina adopted Danish-style business regulation and property rights protection, analysis suggests that unemployment could fall by up to 3.3 percentage points.<sup>8</sup>

But where regulations are costly and burdensome, businesses often operate in the informal economy—and remain small, creating few jobs. Consider an example

FIGURE 1.4

Starting a business is the main way out of poverty



from Burkina Faso. There, Oumarou runs a food supply business. He would like to move into the formal economy so that he can serve larger customers, who demand value added tax receipts. But registering a business requires minimum capital equal to nearly 5 times annual income per capita. Fees alone cost 1.5 times income per capita. To get a bank loan Oumarou would have to put up a large amount of collateral. But he has never registered his property, because doing so would require fees equal to 16% of its value. In the face of such obstacles, Oumarou keeps his business informal—and small. He is not alone: in a country of more than 12 million people, only 50,000 work in the formal sector.

Reform can change this. Improving a country's *Doing Business* indicators to the level of the top quartile is associated with a 9 percentage point fall in the share of GDP accounted for by informal activity (figure 1.6). In

FIGURE 1.5

Greater ease of doing business is associated with fewer unemployed

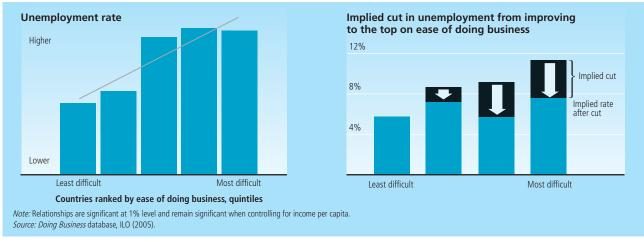
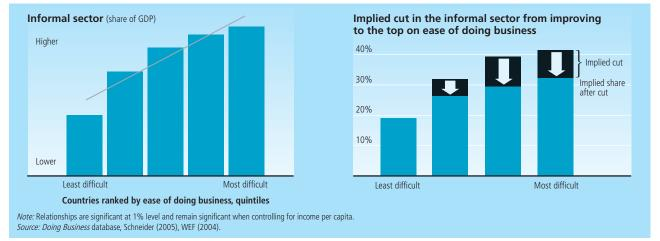


FIGURE 1.6

Greater ease of doing business is associated with less informality



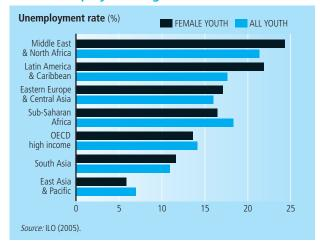
other words, reform expands the reach of regulation by bringing businesses and employees into the formal sector.

Female and young workers would benefit the most from these changes. Both groups account for a large share of the unemployed (figure 1.7), and burdensome regulations significantly affect their job opportunities. In Iran, for example, an employer cannot write a term contract unless the job is seasonal. And women are not allowed to work more than 8 hours a day. Not coincidentally, only 28% of women in the labor force are formally employed.

Governments in conflict-affected countries are es-

FIGURE 1.7

Youth unemployment highest in the Middle East



pecially hard-pressed to create jobs. Continued peace depends on demobilizing rebel armies and finding livelihoods for thousands of refugees and former combatants. This year Doing Business studies 5 conflict-affected countries: Afghanistan, Eritrea, Iraq, Sudan and Timor-Leste. Among these, Afghanistan was the top reformer in 2004. The number of entry procedures for new businesses was cut from 28 to 1, and the time to complete the process from 90 days to 7. Transport infrastructure on major Afghan trading routes was improved. Property records are being compiled and digitized—providing the base for a new property registry (even though the records cover only a quarter of the country). There are also plans to establish a credit registry, owned by the central bank and private commercial banks. Property and credit registries will make it easier for creditors to provide loans.

Successful regulatory reforms abound, with payoffs for job creation. Since 2002 Slovakia's reforms have helped cut the number of unemployed by 43,000.9 In Colombia reforms of employment and business start-up regulations have created 300,000 jobs in the formal economy. Another success story comes from Peru, where in the past decade the government has issued property titles to 1.3 million urban households. Secure property rights have enabled parents to find jobs rather than staying home to protect their property. Similarly, children can now attend school. As a result, the incidence of child labor has fallen by nearly 30%. 11

#### Notes

- 1. Defined as sales less material and labor cost.
- 2. WEF (2004).
- 3. UNDP (2004).
- 4. Kagame (2002, p. 8).
- 5. See also Fields and others (2002).
- 6. Blanchard and Portugal (1998).

- 7. Holmes (1998).
- 8. Analysis based on cross-country regression controlling for the standard variables used in the labor literature.
- 9. Slovak Statistical Office (2005).
- 10. Echeverry and Maria (2004).
- 11. Field (2002).

### Starting a business

Who is reforming?
What to reform?
Why reform?

Afghanistan may lack reliable electricity and paved roads, but there is one problem that entrepreneurs no longer face: it is now easier to start a new business. Reforms in 2004 cut the number of necessary procedures from 28 to 1, and the time to complete the process from 90 days to 7. This makes Afghanistan the top reformer on business entry in 2004.

Because reforms to make business start-up cheaper and faster are often simple, they have attracted a lot of attention. In 2004 Eastern Europe eased entry the most—Latvia, Romania, Serbia and Montenegro and (for the second year in a row) Slovakia were all among the top 10 reformers. Among the other top reformers, Germany set the registration fee to a nominal amount, reducing costs by 19%. El Salvador slashed the time required from 115 days to 40. Cambodia cut registration fees and requirements and reduced the minimum required capital. Jamaica saved 22 days thanks to a new company law and improved social security and tax registration. And Egypt established a single access point with standardized application forms.

But much remains to be done. Reform in Africa has hardly begun, yet 6 of the 10 countries where it is most difficult to start a business are African (table 2.1). In the Middle East and North Africa high capital requirements make new entry unlikely. Antiquated rules abound: 74 countries require new businesses to publish a registration notice in the newspapers. Doing so costs \$424 in the

Republic of Congo and \$314 in Greece. The alleged benefit is the ability of prospective customers to check the identity of a business. But if a business wanted to verify the information on a prospective partner, an easier way is to consult the public register.

There is no reason to delay reform. Few people would argue that having burdensome business start-up is a good thing. The cost of reform to ease business entry is minor. Often it is done by the stroke of a minister's pen. Even entirely new business registries cost only about \$1 million in small countries and \$2 million in larger ones.<sup>2</sup> The benefits are enormous. So are the costs of waiting.

Where is starting a business easy—and where not?			
Most difficult			
Mauritania			
Saudi Arabia			
Togo			
Haiti			
Eritrea			
Yemen			
West Bank and Gaza			
Congo, Dem. Rep.			

*Note:* Rankings on the ease of business start-up are the average of the country rankings on the procedures, time, cost and paid-up minimum capital for starting a business. See the Data notes for details.

Chad Angola

Source: Doing Business database.

United Kingdom

Jamaica

TABLE 2.1

#### Who is reforming?

Thirty-one countries eased business entry in 2004. Nine of these—Bolivia, Côte d'Ivoire, Hungary, Lithuania, Romania, Russia, Slovakia, Spain and Vietnam—reformed for the second year in a row. On average the top 10 reformers cut the cost by 25%, the minimum capital requirement by a third and the time by half (figure 2.1).

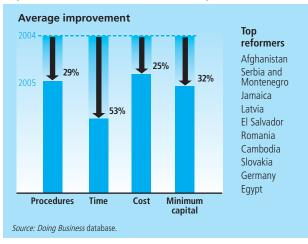
The most popular reform in 2004 was to create a single access point for entrepreneurs. Seven countries did this. Other reforms were also popular. Kazakhstan, Romania, Serbia and Montenegro and Slovakia made company registration an administrative (not judicial) process. Cambodia, Germany, Honduras, Ireland and Latvia cut the cost of starting a business. Ecuador, El Salvador, Germany, Romania, Serbia and Montenegro and Slovakia made the process quicker. Cambodia, Serbia and Montenegro and Tunisia lowered the minimum capital requirement.

Serbia and Montenegro, the second-ranked reformer, transferred registration from the court to a new administrative registry. Entrepreneurs can register online, and a "silence is consent" rule ensures approval in 5 days. If the entrepreneur hasn't heard from the registry in this time, the business can start operation. The country also set up a unified electronic database, linking the courts, the statistics bureau, the customs office, the national bank and the municipalities. And it cut the minimum capital requirement from 5,000 euro to 500. A company can now start operating in 15 days rather than 51.

Slovakia imposed time limits on issuing trade licenses. And it simplified tax registration by introducing a unified tax number for income and value added taxes. Starting a business now takes 25 days, nearly 80 days fewer

FIGURE 2.1

Top 10 reformers in business start-up



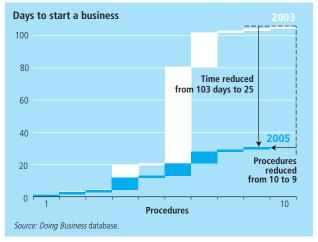
than in 2003 (figure 2.2). In Romania registration takes only 11 days. Managers sign a form taking responsibility for the company's compliance with regulations rather than obtaining business permits during registration.

Reforms across the European Union were inspired by competition, with entrepreneurs in an EU member country able to incorporate their company in any other one. Fifteen thousand German businesses have saved on notary and other expenses by registering in London, where the required capital is only £1. Compare that with the minimum required capital of 25,000 euro in Germany. The German government has already proposed legislation to cut the capital requirement to 10,000 euro. The Netherlands plans to scrap it altogether. Reforms have also taken place in Bulgaria, the Czech Republic, Denmark, Estonia, Greece, Hungary, Ireland, Norway and Spain.

Reform in Latin America and the Caribbean is gathering speed. In El Salvador business start-up now takes 75 days fewer than in 2003. Ecuador cut the time by a quarter. Honduras cut registration fees in half, although the total cost of start-up fell by only 12% because notary fees account for the bulk of expenses. A more daring reform is necessary. Jamaica introduced a new company law and streamlined social security and tax registration. Its reforms cut the time by 22 days. Bolivia cut 2 weeks off its lengthy process. Mexico and Paraguay are reforming as well. In Brazil the pressure for easing entry is so great that several thousand entrepreneurs marched to the president's office in June 2005 demanding change. Argentina bucked the trend by imposing a requirement for notary approval of the registration notice.

In the Middle East and North Africa, Tunisia re-

Speeding business start-up in Slovakia



duced the minimum capital requirement to a tenth of what it had been. Egypt centralized start-up in a single building, where company charters, now submitted electronically, are preapproved by the registry on the spot. Registration is done in a day—but registration fees increased by 80%. Saudi Arabia has started ambitious reforms. Approvals by different ministries are now centralized to speed registration. Time has already fallen by a week, with more improvements expected by the end of 2005. Yemen made it more difficult for new businesses, by doubling the required capital to more than \$15,000. With annual incomes averaging \$570, there are few takers.

Africa largely didn't reform. Only Côte d'Ivoire made entry easier. Social security registration is now issued on the spot, and the time for business start-up has been cut by a fifth. The Democratic Republic of Congo created a single access point. But hardly anyone knows about it, and the registration center is empty. Other countries went backwards. Kenya added a separate procedure for paying stamp duty. Madagascar increased the minimum capital requirement to \$6,474, 22 times the average annual income (table 2.2). This reform is easily the worst of the year.

For the second year in a row the start-up gap between rich and poor countries widened. Since 2003 rich countries have made business start-up 33% faster on average, cutting the time from 29 days to 19 (figure 2.3). They have cut the average cost by 26%, from 9% of income per capita to 7%. Meanwhile, poor countries have reduced the time required by only 10%, from 62 days to 56. The cost remains a staggering 113% of income per capita, and the minimum paid-up capital 299% of income per capita—10 times the level in OECD countries.

FIGURE 2.3 Rich countries are getting even better

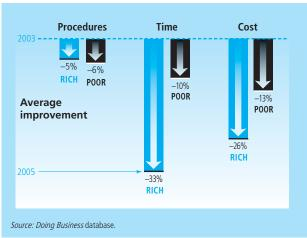


TABLE 2.2

Who regulates business start-up the least—and who the most?

#### Procedures (number)

Fewest		Most	
Afghanistan	1	Argentina	15
Australia	2	Bolivia	15
Canada	2	Greece	15
New Zealand	2	Guatemala	15
Denmark	3	Ukraine	15
Finland	3	Belarus	16
Sweden	3	Brazil	17
Belgium	4	Paraguay	17
Ireland	4	Uganda	17
Norway	4	Chad	19

#### Time (days)

Least		Most	
Australia	2	Azerbaijan	115
Canada	3	Venezuela	116
Denmark	5	Angola	146
Iceland	5	Indonesia	151
United States	5	Brazil	152
Singapore	6	Mozambique	153
Afghanistan	7	Congo, Dem. Rep.	155
Puerto Rico	7	São Tomé and Príncipe	192
France	8	Lao PDR	198
Jamaica	9	Haiti	203
Jamaica	9	Haiti	203

#### Cost (% of income per capita)

Least		Most	
Denmark	0.0	West Bank and Gaza	275
New Zealand	0.2	Cambodia	276
United States	0.5	Rwanda	280
Sweden	0.7	Congo, Rep.	288
United Kingdom	0.7	Chad	360
Canada	0.9	Niger	465
Puerto Rico	1.0	Congo, Dem. Rep.	503
Singapore	1.1	Angola	642
Finland	1.2	Sierra Leone	835
France	1.2	Zimbabwe	1,442

#### Minimum capital requirement (% of income per capita, US\$)

None (0%)	Most	%	US\$
46, including:	Mauritania	878	3,686
Australia	Timor-Leste	909	5,000
Botswana	China	947	12,212
Canada	Jordan	1,012	21,649
France	Saudi Arabia	1,237	129,009
Nepal	West Bank and Gaza	1,410	18,041
Thailand	Ethiopia	1,532	1,685
Uganda	Madagascar	2,158	6,474
United States	Yemen	2,703	15,408
Vietnam	Syria	5,112	60,832
Source: Doing Business databas	e.		

#### What to reform?

In the 10 countries ranked highest on the ease of starting a business, the process has 6 features in common. Courts are not used. Online registration in a countrywide database is available (except in Romania). The only cost is a fixed registration fee, regardless of company size. There is no obligation to publish a notice in a journal. Standardized registration forms are used. And the capital requirement is nominal or zero.

Doing Business in 2005 discussed these features. The first—keeping registration out of the courts—is worth repeating, as it does the most to simplify business entry. Company registration is an administrative process and does not need the attention of judges. Instead, judges can be freed to focus on commercial disputes. Take the recent example of Italy, which until 1998 had the most cumbersome regulation of business entry of any European economy, with the process taking 4 months. When Italy took registration out of the courts, it reduced the time required to only 13 days. Three of the top 10 reformers in 2004—Romania, Serbia and Montenegro and Slovakia—made registration an administrative process. The benefits are large: entrepreneurs in countries where registration takes place outside the courts spend 14 fewer days on starting a business.

Here new evidence is provided on 3 other ways to ease business entry:


- Cut the newspaper publication requirement.
- · Introduce standardized forms.
- · Eliminate annual renewal of licenses.

#### Cut the newspaper publication requirement

In 1719 the South Sea Company took over most of England's national debt—then saw its stock price quadruple in a matter of days. The folly gathered speed. Many other entrepreneurs issued stocks. Some had viable business ideas; others didn't. One promised to build a wheel for perpetual motion. In months the market had collapsed, and many people lost their savings. The Bubble Act of 1720 was issued, mandating an official notice in the newspapers for company start-up. And so it began.

Today, nearly 300 years later, half the world still requires businesses to announce their formation in a newspaper or the official gazette. This made sense when newspapers were the only way for prospective customers

FIGURE 2.4 **Publishing newspaper notice—archaic and costly** 



or trading partners to get the information. No longer. It is much easier to search the company registry online or call the registrar, which is what happens in practice. Providing such access involves little cost—the information is already compiled.

In Tunisia publishing a notice in the official gazette and 2 daily newspapers costs \$157, 60% of the total cost to set up a new business. In 9 other countries publication fees amount to more than a quarter of the total cost (figure 2.4). In São Tomé and Príncipe an entrepreneur cannot complete registration until a notice is published in the official gazette. That could take 3 months. Companies in El Salvador need to publish the establishment notice 3 times in the official journal and a national newspaper, each time for 3-day intervals. In Zimbabwe an application for a trade and business license has to be advertised in a local newspaper twice, delaying entry by 5 weeks.

In 2004 Serbia and Montenegro abolished the requirement to publish a notice in the official gazette. Instead, companies announce their formation on the registry's website. Reform is under way in Germany to end the requirement of publishing a registration notice in the local newspaper and make the publication of the federal gazette electronic. Such reform is easiest in East Asia, where Internet technology is already widely used in company registration. Even the poorer countries in the region are adopting it. In 2004 the Philippines introduced online registration, and Vietnam established electronic name verification, cutting time by 1 week.

#### Introduce standardized forms

In Kazakhstan 80% of new business applications get rejected for flawed or insufficient paperwork. In El Salvador more than 70% get rejected. In Senegal, 65%. The solution is to introduce standardized forms. With these, entrepreneurs do not get confused about which forms to complete and where to submit them. Countries that have introduced standardized forms have significantly lower rejection rates: 8% in the United Kingdom, 11% in Malaysia and 14% in Costa Rica. These can cover all business forms: sole proprietorship, partnership, limited liability or corporation. The applicant ticks the appropriate box for business form and proceeds by completing the relevant sections. Sample company bylaws can be provided for convenience.

In 2004 the Slovak commercial register issued just such standardized forms, making them available on its website. If documents are found to be defective, companies have 15 days to correct the errors and refile their application without paying additional fees. Only about a quarter of applications are returned for correction, and those are approved within 2 weeks. Before, rejected applications took up to 6 months to resolve in a civil court procedure. Others are taking note: the Czech Republic has amended its civil procedure code to allow standardized forms. In 2006 the United Kingdom too will introduce a standardized registration form.

Countries that introduce standardized forms save their entrepreneurs time. In Jamaica one document the articles of incorporation—is now required to form a company. It takes 22 fewer days to start a business. In Serbia and Montenegro a company is incorporated by registering the founding deed. The founders may further describe their partnership in a separate contract if they wish, but the contract need not be registered. Thirty-six days are saved.

#### Eliminate annual renewal of licenses

Fifty-six countries require businesses to obtain licenses as part of start-up. In half—nearly all in Africa and Latin America—these business licenses must be renewed annually. The main purpose in both regions seems to be to shake down the business for money. The beneficiaries differ. In Africa it is usually the ministry of industry. In Latin America it is the municipality.

In Africa inspections often precede the renewal. In Eritrea, Ghana, Malawi, Tanzania, Uganda and Zimbabwe the inspector visits the premises of the business to verify that it has not changed the nature of its activity. "I always worry, as the inspector does not have to justify the reason for rejection," says Naomi, a baker in Lesotho. Businesses often resort to bribes to obtain approval. In Malawi the Ministry of Trade and Industry first verifies whether the location and business use of premises are consistent with the city code. Next, a notice of the license renewal application is posted in the licensing authority's offices for 21 days. Anyone can contest the renewal.

This is not to say that businesses should not be inspected or that licenses should not be withdrawn if businesses have violated sanitary or other codes. Indeed, the next chapter, on dealing with licenses, recommends more focus on risk-based inspections. But license renewal should not be an annual rite, and only violators should pay fines.

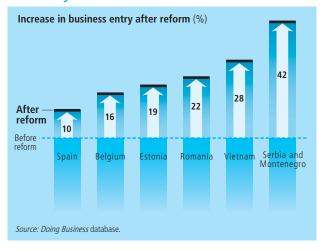
#### Why reform?

If it is easy to set up a business, more businesses are set up. Entrepreneurs registered nearly 1,500 more firms in Serbia and Montenegro in the first half of 2005 than in the first half of 2004—a 42% jump (figure 2.5). This is not an aberration. Following reform, new entry jumped by 28% in Vietnam, 22% in Romania and 16% in Belgium.

There are other benefits. One is the associated increase in investment. Analysis in one study suggests that if Algeria brought its entry regulation to the level in Turkey, it could boost business investment by up to 30%.<sup>3</sup> Other studies show that another benefit is new jobs.<sup>4</sup> In Afghanistan the entry of new companies in 2004 brought 120,000 formal sector jobs.

FIGURE 2.5

More entry after reform



Cumbersome entry procedures push entrepreneurs into the informal economy, where businesses pay no taxes and many of the benefits that regulation is supposed to provide are missing. Workers lack health insurance and pension benefits. Products are not subject to quality standards. Businesses cannot obtain bank credit or use courts to resolve disputes. Women are disproportionately hurt, since they make up 75% of informal employees. Corruption is rampant, as bureaucrats have many opportunities to extract bribes. These effects were reported in depth in *Doing Business in 2004*.

Enticing enterprises into the formal economy through easier start-up procedures has 2 economic benefits. First, formally registered enterprises, because they have less need to hide from government inspectors and the police, grow to more efficient sizes. On average formal enterprises produce 40% more than informal enterprises in the same sectors, as reported in *Doing Business in 2005*. Second, formal enterprises pay taxes, increasing the tax base for government revenue. As more companies move into the formal economy, governments can lower the corporate tax burden. This gives every business more incentive to produce.

#### **Notes**

- 1. Witness the discussion in the European Union (EU 2004).
- 2. World Bank (2003).
- 3. Alesina and others (2003).
- 4. Fonseca, Lopez-Garcia and Pissarides (2001) and Ebell and Haefke (2003).
- 5. Djankov and others (2002), Svensson (2003) and Dreher, Kotsogiannis and McCorriston (2004).

## Dealing with licenses

Who is reforming?
What to reform?
Why reform?

"If a builder builds a house and does not construct it properly, and if the house falls in and kills its owner, that builder shall be put to death." So says the Code of Hammurabi, written around 1800 BC. This law made construction an unpopular business and housing in ancient Babylon expensive. Indeed, the cost of building then was nearly as high as in Sydney today.<sup>1</sup>

The treatment of builders has softened considerably since Hammurabi's time. A tradeoff remains between protecting the lives of people (including tenants, construction workers and passersby) and containing the cost of building. Most reforms of building codes are driven by concerns about safety. For example, the Great London Fire of 1666, which destroyed two-thirds of the city, led to stricter construction rules 2 years later. Similarly, the San Francisco earthquake of 1906 triggered new building legislation in California and 16 other U.S. states.

Stricter codes result in fewer deaths—except when regulation is so burdensome that construction moves to the informal economy. In *The Mystery of Capital*, Hernando de Soto estimates that illegal buildings in cities of developing countries, constructed without required permits and inspections, have a value of \$6.7 trillion.<sup>2</sup> In the wake of the earthquake that hit Algiers in May 2003, the *Daily Star* reported that "many buildings crumbled like sandcastles, disclosing major violations of building codes. Few buildings followed required construction practices." In Turkey, another earthquake zone, 40% of new construction is estimated to be illegal. In the Philippines, 57%. In Egypt, 90%.<sup>3</sup>

In some countries it is expensive to comply with building rules. A recent cross-country survey conducted for this report compared the procedures, time and cost required for a typical medium-size company to construct a 2-story warehouse with an area of 1,300 square meters (14,000 square feet). The warehouse would comply with all zoning and building regulations. It would also have electricity, water and sewerage connections and a regular telephone line. Because warehouses do not house people, there are fewer safety concerns than with construction of offices and homes. At worst, a company's goods could be destroyed by fire, collapse or flooding. What would it take to build such a warehouse legally?

TABLE 3.1				
Where is	building a	warehouse	easy-and	where not?
	_			

Easiest	Most difficult
New Zealand	Bosnia and Herzegovina
Japan	Guatemala
Denmark	Russia
Singapore	Iran
Thailand	Guinea
Estonia	Egypt
Norway	Zimbabwe
Australia	Croatia
Sweden	Burkina Faso
Ireland	Tanzania

*Note:* Rankings on the ease of dealing with licenses are the average of the country rankings on the procedures, time and cost of building a warehouse. See the Data notes for details.

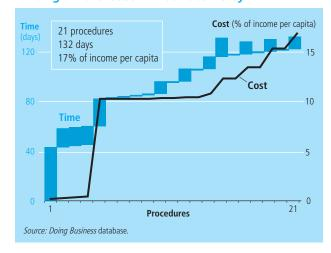
Source: Doing Business database.

In New Zealand a builder would have to complete 7 procedures requiring 65 days and \$6,800—a third of the average annual income—to comply with all regulations. That excludes the time and cost of building. Inspections are contracted to private companies. The efficiency of regulatory and inspection services makes New Zealand the world's easiest place to build a warehouse (table 3.1). In Denmark it takes 7 procedures, 70 days and \$31,800, or three-quarters of the average annual income, making Denmark the third easiest place to build a warehouse.

It is not only rich countries that achieve the right balance between safety and costs. Mauritius is among the easiest countries in which to build a warehouse (figure 3.1). And it has the same low rate of construction accidents as Hong Kong (China).

Construction licenses are just one type of business license. Here they are used as the starting point for the discussion of licensing because construction is among the largest sectors in every economy. In OECD countries it accounts for nearly 10% of national income. Moreover, the rationale for such licensing is straightforward: well-built homes and offices save lives. Elsewhere, the rationale for licensing is not always clear. Why do hair-dressers in Zambia need a license? Or laundromat owners in Botswana? Couriers in Tanzania? Licensing reform addresses these questions.

FIGURE 3.1 **Building a warehouse in Mauritius—easy** 



Striking the right balance between ease of doing business and consumer safety requires continuous reform. In Australia new licensing regulations contain provisions that cause them to automatically expire after a certain period unless renewed by parliament. Sweden takes a "guillotine" approach to licensing reform, where hundreds of obsolete licenses are canceled after the government periodically requires regulators to register essential ones.

#### Who is reforming?

Poland was the most active reformer of business licensing in 2004, with the Freedom of Economic Activity Act repealing more than 600 licensing and permit requirements at the national and municipal levels (table 3.2). This reform had 2 goals: reducing the number of licensing regulations and requiring that any new ones be approved by parliament. For parliament to consider new licensing legislation, a cost-benefit analysis must be submitted. The new law also limits to 4 weeks the time that small businesses have to spend dealing with inspections, licensing requirements and permit renewals. This target will be achieved by placing time limits on the services of authorizing agencies.

Poland's example spurred reforms in Bulgaria and Georgia. In Bulgaria the new Law on Administrative Regulation replaced 1,500 previous pieces of legislation. It defines principles for introducing new licensing regimes and requires that they be accompanied by assessments of compliance costs. As in Poland, the law also sets time limits on processing of licensing requests. There is one weakness in Bulgaria's law: it does not provide a

Reform	Country
Cut the number of licensing regimes	Bulgaria, Georgia, Poland
Simplified licensing and inspections	Argentina, Canada, Netherlands
Introduced private inspections	Finland
Established time limits on issuing licenses	Bulgaria, Poland, Serbia and Montenegro
Adopted new building codes	Croatia, Vietnam

"silence is consent" rule in most business licensing. This oversight has already caused problems with addressing delays in the issuance of licenses.

Georgia's Law on Issuance of Licenses and Permits reduces from 909 to 159 the types of activities subject to licensing. For example, the Ministry of Agriculture can issue only 2 types of licenses: for processing fish and producing baby food. Any activity not mentioned in the law does not need a license.

Canadian construction companies used to com-

plain that building requirements grew every time they met with municipal officials. It worked like this: Once a business received a site plan approval and a building permit, it hired a builder. The builder would then go to the municipality and receive a list of technical requirements. Once these were incorporated in the building plan, the builder would visit the municipality again—only to receive another list. And so on. There was no limit on how many changes could be required.

That is no longer the case. Regulations issued in 2004 limit municipalities to a single list of requirements. Repeat visits are not necessary. It now takes less than 3 months to fulfill the requirements for building a warehouse in Toronto, putting Canada among the fastest places to complete the process (table 3.3).

Finland introduced private inspections in 2004. Several types of inspections—such as for foundations, steelwork and electrical work—can be performed by builders as long as their employees have the required qualifications. If an electrical system malfunctions, the employee who inspected it bears personal responsibility, and his license will be revoked. Previously the building authority was responsible for inspections and had a staff of trained professionals. Because construction is seasonal, inspectors were stretched thin during the summer and fall but idle in the winter. That approach proved costly. Now inspection costs are borne by builders. But because their employees can both install and inspect, there is less idle time. And no days are lost in scheduling appointments and waiting for inspectors.

A word of caution. Finland's reform will not work in developing countries where revocation of professional licenses is not considered a significant penalty. And it will surely fail in countries where the courts are inefficient and corrupt. There, attempts to recover damages due to the negligence of private inspectors may face long delays and uncertainty about what judges will rule. In such countries reformers would do best to focus on strengthening the government inspectorate.

Several other countries also improved construction licensing in 2004. The Netherlands made its rules on building materials more flexible by exempting several basic types, such as mud and soil, from testing. In addition, building permits now differ based on the size of the proposed construction, with small projects receiving less scrutiny. This reform alone saved the government \$3 million in annual supervision costs.<sup>4</sup> Argentina unified the granting of fire safety certificates and the final inspecting of buildings. Serbia and Montenegro imposed a time limit for issuing building permits. It now takes

fewer than 20 days to receive one.

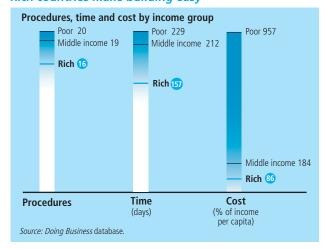
Croatia and Vietnam adopted new building laws. Croatia's reform simplified procedures. Yet even after the reform, it takes 28 procedures, 278 days and 12 times the average income to comply with all the regulations for building a warehouse in Zagreb. Vietnam passed its first law on construction licensing, a compilation of existing decrees issued by the Ministry of Construction. Several duplicate procedures were abolished, making it possible

Procedures (number)					
Fewest		Most			
 Denmark	7	Guinea	29		
New Zealand	7	China	30		
Sweden	8	Egypt	30		
Thailand	9	Czech Republic	31		
France	10	Kazakhstan	32		
Ireland	10	Taiwan, China	32		
Germany	11	Turkey	32		
Japan	11	Botswana	42		
Kenya	11	Burkina Faso	46		
Singapore	11	Sierra Leone	48		
Time (days)					
Least		Most			
Finland	56	Madagascar	356		
Korea	60	China	363		
New Zealand	65	Cameroon	444		
Denmark	70	Brazil	460		
United States	70	Nigeria	465		
Canada	87	Bosnia and Herzegovina	476		
Japan	87	Zimbabwe	481		
Mongolia	96	Russia	528		
Norway	97	Côte d'Ivoire	569		
United Kingdom	115	Iran	668		
Cost (% of income	per capita)				
Least		Most			
Australia	12.3	São Tomé and Príncipe	1,737		
Czech Republic	16.1	Ethiopia	1,747		
Mauritius	16.7	Serbia and Montenegro	2,195		
Iceland	16.8	Niger	2,920		
United States	16.9	Tanzania	4,110		
Thailand	17.3	Mali	4,903		
Lithuania	17.5	Burkina Faso	5,002		
Slovakia	18.0	Congo, Dem. Rep.	6,516		
Japan	19.7	Bosnia and Herzegovina	8,735		
Belarus	22.7	Burundi	10,741		

to complete all requirements in 5 months rather than nearly a year, as before the reform.

Overall, though, little such reform occurred in poor countries, despite their having the highest regulatory costs (figure 3.2). While it costs less than the average annual income to comply with building regulation in rich countries, it costs nearly 10 times the average income in poor countries. And 50 times in Burkina Faso, 65 times in the Democratic Republic of Congo, 87 times in Bosnia and Herzegovina and 107 times in Burundi (see table 3.3). That compares with 12% or less of income in Australia. When relative income is taken into account, licenses and permits for building a warehouse are 600 times as expensive in Burundi as in Mauritius.

FIGURE 3.2 Rich countries make building easy



#### What to reform?

The rationale for licensing business activity is to protect public safety and health. There is good reason to require licenses for businesses that produce food or medicine, or that use hazardous materials—as in the chemical industry—or build homes. Even then, reforms can make it easier for businesses to obtain licenses. This year, suggestions for reform target licenses and inspections in the construction sector. Five such reforms have been successful:

- Give builders a step-by-step procedure chart.
- Consolidate project clearances at the municipality.
- · Introduce risk-based inspections.
- · Update zoning maps every 10 years.
- Don't mandate use of specific materials.

#### Give builders a step-by-step chart

In 2001 it took Latvian businesses 2 years to obtain all the licenses and inspections required to build a warehouse.<sup>5</sup> "With so many offices to visit, some several times, it was very confusing and much time was lost. I often got contradictory directions on what procedure to do next, driving back and forth around Riga like mad," remembers Ugis, a builder. The government took note and prepared a flowchart showing which offices to visit when and with what documents, and listing the offices' addresses, working hours and contact numbers. This simple reform cut 2 months off the process and saved a lot of money on taxi fares.

#### Consolidate project clearances

In the Czech Republic builders must visit the fire department, health authority, road management agency, environmental agency and electricity provider twice each. These visits are required to receive technical specifications for construction work and to get sign-off that building plans meet these specifications. Only the fire department inspects construction sites. Negotiating the bureaucracy takes so much time that even the new national stadium in Prague began construction without a building permit.

Italian builders used to face similar problems, so in 2003 the government adopted a consolidated construction law. It centralizes all project clearances into a single office at the municipality. Previously companies had to make separate visits to the fire department, worker safety department, water department, sanitation department, health department, project design department and tax department. That process took an average of 8 months. Now it takes 4.5 months.

#### Introduce risk-based inspections

In Iceland inspectors visit sites after each stage of construction is completed. The rationale is that once the next stage begins, faulty work may be masked and safety jeopardized. Foundations built? Inspector comes. Steelwork completed? Inspector comes. Drainage system built? Inspector comes. Plumbing installed? Inspector comes. This approach is used in all Nordic countries as well as in Australia, Canada, Ghana, Kenya, South Africa, Uganda, the United Kingdom and Zambia.

Not in Sierra Leone. There, municipal inspectors visit construction sites every week. Benin, Botswana, Burkina Faso, Egypt, Guinea and Niger have similar systems. The potential for informal payments is higher in such systems. "He walks around the site, finds a fault and looks expectantly. I pay. The next time it is something else," says Ignace, a contractor in Sierra Leone.

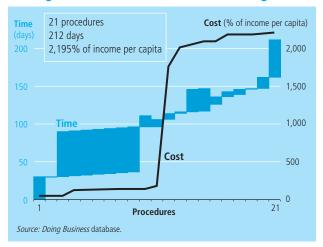
#### Update zoning maps periodically

In the Serbian city of Belgrade zoning maps date from 1986. Many areas of the city are still deemed agricultural land and so unsuitable for offices or warehouses. To build in such areas, businesses must obtain zoning exemptions that the municipality decides case by case—at a cost of \$1,025 apiece (figure 3.3). New construction projects require a location permit or zoning exemption in 45 other countries as well. Such countries might consider following the example of Bangkok, which updated its zoning map in 2002. When applying for a building permit, a business need only specify the address of its proposed site. No cost is involved. Reform is under way in Serbia and Montenegro too. Zoning will be updated by early 2006.

#### Don't mandate use of specific materials

Some building codes specify what materials can be used in construction. Such materials are tested for their safety and their technical parameters mandated in the code. This approach works when codes are up-to-date. But

FIGURE 3.3 **Building a warehouse in Serbia and Montenegro** 



they rarely are in transition economies. "The [1967] code asks for a roofing material which is no longer produced—it previously came from the Soviet Union—and the fire department does not approve new materials. You either bribe or use fake receipts with the name of the approved material," says Benko, a hotel owner in Bulgaria. Many roofs are built illegally.

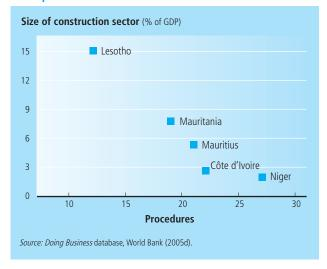
#### Why reform?

There are four reasons to reform licensing regimes. First, countries with simpler procedures and less costly regimes have larger construction sectors. Second, they have cheaper offices and warehouses for all businesses. Third, reducing the cost and hassle of obtaining licenses keeps more businesses in the formal economy, which may improve safety. Finally, governments can save money with fewer and simpler licenses and inspections.

With fewer burdens on construction, the sector expands (figure 3.4). In the United Kingdom the construction sector accounts for 6.2% of national income. In Australia, 7.4%. But in Nigeria and Togo construction generates less than 1% of income. This is not because there is less construction in Lagos or Lomé, but because many buildings are constructed illegally.

FIGURE 3.4

More procedures—a smaller construction sector in Africa



The effect of burdensome regulation is illustrated by a study of building permits in France.<sup>6</sup> In 1974 the Ministry of Industry adopted legislation to protect small shopkeepers against competition from chain stores. Zoning permits were issued at the discretion of municipal councils. Few such permits were given. Had this regulation not been introduced, employment in the formal retail sector could be up to 10% higher today.

The cost of renting or owning business premises falls when regulation is easily complied with. At \$1,500 a square meter, building a business site is 8 times as expensive in Switzerland as in Sierra Leone. Yet Switzerland's average income is 300 times Sierra Leone's, and it requires 33 fewer procedures for construction projects. Building office space in Zagreb is as expensive as in Brussels, at \$820 a square meter. It needn't be.

Data from the International Labour Organization show that licensing does not always create safer construction sites.<sup>7</sup> This finding is consistent with *Doing* 

Business in 2004, which showed that more regulation of the food sector in developing countries did not result in fewer food poisonings.<sup>8</sup> Faced with high regulatory burdens, entrepreneurs move their activity to the informal economy, where they operate with less concern for safety.

Simplifying licensing regimes also saves the government money. In the Netherlands a program for cutting red tape under the aegis of the Ministry of Finance has saved more than \$2 billion a year. By 2007 savings are expected to reach \$4.5 billion—or a quarter of what the government spent administering licensing regimes and other business controls 5 years earlier. Administrative procedures have been simplified for corporate taxation, social security, environmental regulation and statistical and licensing requirements. An independent agency, Advisory Committee on the Testing of Administrative Burdens, is responsible for studying the costs and benefits of new regulation to ensure it is cost effective.

#### **Notes**

- The Code of Hammurabi states that builders should be paid 2 silver shekels per sar (about 12 square feet) or 1.79 shekels a square meter. A silver shekel also bought 20 liters of wine. In June 2005 the average price of a bottle of wine (0.75 liters) in Sydney was \$12. This makes the price of building in Babylon \$613 a square meter in current dollars. The going price in Sydney is \$675.
- 2. De Soto (2000, table 2.1, p. 36).
- 3. De Soto (2000, p. 33).

- 4. Netherlands, Ministry of Finance (2005).
- 5. FIAS (2002).
- 6. Bertrand and Kramarz (2002).
- 7. The correlation between the number of worker accidents and the number of procedures or the cost of complying with building regulation for 67 countries with available data is positive and statistically insignificant.
- 8. World Bank (2003); see also Djankov and others (2002).

## Hiring and firing workers

Who is reforming?
What to reform?
Why reform?

Yasmine, a recent graduate from Burkina Faso's University of Ouagadougou, is looking for a job. She finished at the top of her class and has good communication skills and excellent references from her professors. Yasmine is invited to interview with a large manufacturing company. The interview goes well. But an older male candidate gets the job. After several months of fruitlessly searching for a job, Yasmine gives up and joins a relative's business. The business operates informally: in a country of more than 12 million, only 50,000 are employed in the formal private sector.

Yasmine's plight can be explained by rigid employment regulation. In Burkina Faso employers cannot write term contracts unless the job is seasonal or requires special skills. Women can work no more than 8 hours a day and until last year weekend work was not

allowed. With rigid regulation, common in developing countries, employers choose conservatively. Some workers benefit—mostly men with years of experience on the job. But young, female and low-skilled workers often lose out, denied job opportunities (figure 4.1).

Inflexible labor markets stifle new job creation and push workers into the informal sector. Three-quarters of informal workers are women. They receive no health benefits, no support for their children, no sick leave and no pensions. If abused by their employer, they have no recourse to the courts, because the employment relationship is not documented. Far from protecting the vulnerable, rigid employment regulations exclude them from the market.

Reforms in employment and social security regulation aimed at increasing labor market flexibility have

FIGURE 4.1

Women and youth lose out from rigid employment laws

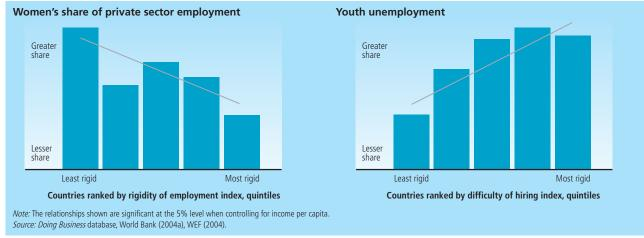
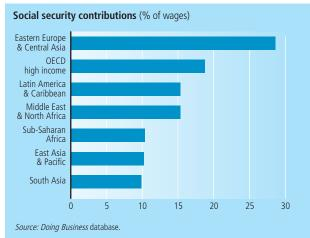


FIGURE 4.2

Who pays the highest social security taxes?



come hard. In Germany the 2004 changes to unemployment benefits were 11 years in the making. The Dutch government reached agreement on labor reforms with labor unions and business organizations in 1982 only after 9 years of failed talks. In Peru the government's attempt to reduce severance payments by 50% in 1996 caused an uproar. The government made a hasty withdrawal. And severance payments were increased.

Opponents of reform argue that because developing countries lack social safety nets, they need more rigid rules on hiring and firing. But social security taxes are nearly universal. Only 10 countries don't levy such taxes: Afghanistan, Bhutan, Cambodia, Lesotho, Malawi, Namibia, New Zealand, Timor-Leste, Tonga and the United Arab Emirates. Bosnia and Herzegovina has the world's highest—for every \$100 a worker earns, her employer pays \$41 in social security taxes. On average, rigid employment regulation is not associated with lower taxes to cover for the risks of unemployment and sickness and for old-age pensions.<sup>1</sup>

TABLE 4.1 Where is hiring and firing easy—and where not? **Easiest** Most difficult Hong Kong, China Portugal New Zealand Congo, Rep. **United States** Mali Singapore Greece Uganda Romania Switzerland Spain Namibia Sierra Leone Australia Togo United Kingdom Niger Burkina Faso Denmark *Note*: Rankings on the ease of hiring and firing are the average of the country rankings on the difficulty of hiring, rigidity of hours, difficulty of firing, cost of hiring and the cost of firing indices. See the Data notes for details. Source: Doing Business database.

The countries of Eastern Europe and Central Asia have the highest social security taxes (figure 4.2). West African countries also pay high taxes—19% of wages in Burkina Faso and Togo, 18% in Benin and Senegal. These rates exceed those in Denmark (1%), Iceland (12%) and Norway (14%). Of course, both African and Nordic countries have other taxes, as reported in chapter 8 on paying taxes. But even when all these are added up, a business in Benin or Togo still has to pay more taxes overall than a business in Denmark or Iceland.

In 2004, 2 reforms met less resistance and have increased labor market flexibility. First, making work hours more flexible, as in Serbia and Montenegro. And second, using apprentice contracts as a way to increase employment among first-time workers. Burkina Faso introduced such contracts in 2004. Still, Sub-Saharan Africa accounts for a large share of the countries with the most rigid labor regulations (table 4.1).

#### Who is reforming?

Eastern European and Central Asian economies led the way in reforming labor markets in 2004. Armenia, Georgia and Serbia and Montenegro reformed employment regulation. And in July 2005 FYR Macedonia adopted a new labor law. The reforms have 2 features in common. First, they make work hours more flexible, by allowing longer overtime and permitting businesses in cyclical industries to shift work hours between slow and peak seasons. Second, they reduce the administrative burdens on dismissals of redundant workers.

The new labor code in Serbia and Montenegro allows employers to redistribute work hours across seasons or from periods of slow demand to peak periods. This reform put the country on the top 10 list for the most flexible regulation of work hours (table 4.2). In Poland work hours must balance out within 6 months. In Hungary, within a year. Such reforms make overtime hours more predictable for employees while reducing the costs of unpredictable or cyclical demand for businesses. In 2004 Georgia reduced the notice period for redundancy dismissals from 8 weeks to 4 and suspended

ifficulty of hiring		Difficulty of firing	
Least	Most	Least	Most
Australia	Iran	Costa Rica	Angola
Georgia	Burkina Faso	Hong Kong, China	Cameroon
Hong Kong, China	Mozambique	Iceland	Egypt
Israel	Central African Republic	Japan	Lao PDR
Malaysia	Congo, Rep.	Kuwait	Sri Lanka
Mauritius	Sierra Leone	Oman	Togo
Namibia	Congo, Dem. Rep.	Saudi Arabia	Ukraine
Russia	Mauritania	Singapore	India
Switzerland	Morocco	Thailand	Nepal
United States	Niger	Uruguay	Tunisia
Rigidity of hours		Rigidity of employment	
Least	Most	Least	Most
Canada	Chad	Hong Kong, China	Iraq
Hong Kong, China	Congo, Rep.	Singapore	Chad
Jamaica	Egypt	United States	Mauritania
Lebanon	Mongolia	New Zealand	Central African Republic
New Zealand	Niger	Malaysia	Togo
Serbia and Montenegro	Brazil	Zambia	Congo, Rep.
Singapore	Burkina Faso	Jamaica	Sierra Leone
Tunisia	Congo, Dem. Rep.	Saudi Arabia	Burkina Faso
United States	Moldova	Uganda	Congo, Dem. Rep.
Chile	Guinea	United Kingdom	Niger

severance payments. This was after the president dismissed 15,000 traffic police, notorious for shaking down motorists for bribes.

Germany was the top reformer in 2004. New businesses can now issue 4-year term contracts for employees. Businesses with fewer than 10 employees are exempt from onerous administrative rules on dismissals. And the maximum time for receiving unemployment pay was cut to 18 months under a new program that unified the unemployment benefits and unemployment insurance programs. Before, a worker could draw unemployment benefits for up to 32 months, getting 60% of his salary—then switch to unemployment insurance, getting half his salary, until he found a suitable job.

The reforms in Germany also make it easier for people looking for new jobs. Employment bureaus are now open on evenings and weekends. And long-term unemployed can take temporary jobs, paid by the government, to brush up their skills.

No country in Latin America undertook labor reform in 2004. Reforms are being discussed in Brazil, Mexico and Paraguay, but so far to no avail.

Several countries have ongoing reforms. Australia intends to exempt small businesses from certain administrative requirements on dismissals. Earlier reforms already cut the costs of redundancy firings, by reducing both severance pay and the notice period. Fiji is making the contracting of new workers more flexible, for example, by allowing more types of temporary contracts. South Africa plans to reduce the "hiring hassle factor" by waiving minimum wage rules for first-time employees, making it easier for small businesses to dismiss redundant workers and allowing more flexibility on work hours.

Others made employment regulation tougher. In 2004 Kazakhstan limited overtime to 4 hours a week. Sri Lanka increased the maximum severance payments for workers with 20 years of service from 36 months of wages to 48, making it the most expensive place in the world to dismiss workers after Sierra Leone (table 4.3). Morocco limited overtime hours to 100 a year and raised the costs of firing a redundant worker with 20 years of

TABLE 4.3

New Zealand and the United States impose the lowest costs on dismissals

Cost to dismiss a redundant worker (weeks of salary)

Lowest		Highest	
New Zealand	0	São Tomé and Príncipe	108
United States	0	Turkey	112
Afghanistan	4	Ecuador	131
Australia	4	Mozambique	141
Georgia	4	Indonesia	145
Iraq	4	Egypt	162
Nigeria	4	Brazil	165
Singapore	4	Sri Lanka	176
Kazakhstan	8	Zambia	176
Switzerland	12	Sierra Leone	188

service from 15.3 months of wages to 19.3 months. In both Sri Lanka and Morocco the rationale for increasing severance payments was to insure workers against the risk of becoming unemployed. In countries that lack efficient unemployment insurance or have none at all, severance payments are the only mechanism for doing so. But by imposing such high costs on businesses, Sri Lanka and Morocco create an even bigger risk for workers: never getting a job in the first place.

#### What to reform?

Employment regulations are designed to protect workers from arbitrary, unfair or discriminatory actions by their employers. These regulations—covering issues from mandatory minimum wage, to premiums for overtime work, to grounds for dismissal, to severance pay—have been introduced to remedy apparent market failures. The failures range from the inability to diversify the risk of unemployment to discrimination on the basis of gender, race or age. Social security regulation insures against the risk of unemployment or sickness and, through pensions, against the risk of poverty in old age.

There are some tradeoffs. Rich countries can afford larger social security systems, while poor countries may need to rely more on employment regulation. As countries develop, they can move to more flexible employment regulation and more generous social security. This balance is observed in East Asia and in east and southern Africa, but not elsewhere in the developing world. The imbalance is greatest in Latin America, where countries like Argentina and Brazil have rigid employment regulations and also require businesses to pay higher social security taxes than richer countries like Denmark and the Netherlands.

Rigid employment regulations often end up protecting some existing jobs at the expense of workers in general. For example, high severance payments are usually adopted in the name of reducing the risk of unemployment—but the beneficiaries are people who already have jobs. Meanwhile, the high cost forces employers to

cut back on new hiring. The result is that few jobs are created. Far from diversifying risks, such policies reduce the odds of finding a job.

Four reforms to employment and social security regulation can reduce the burden on businesses and expand opportunities for workers:

- Raise the retirement age in countries with an aging population.
- · Make the retirement ages for men and women equal.
- Move from severance pay to unemployment insurance.
- Introduce apprentice contracts.

### Raise the retirement age in countries with an aging population

In 1889 Chancellor Otto von Bismarck introduced the world's first state pension in Germany. Because the retirement age of 65 was so much greater than the life expectancy of 46, only 1 in 16 Germans drew a pension.

Today Germans live to the age of 79 on average, but the mandatory age for retirement hasn't changed. The cost of maintaining pension benefits has increased many times over. Businesses in Germany pay 9.75% of each worker's salary into a retirement fund. Those in other countries pay even more: 21.6% in Finland, 23.4% in Spain, 23.8% in Italy. With aging populations, these and other rich and middle-income countries face a choice: raise taxes to cover the higher costs of their aging population or raise the retirement age? In 2004 Finland

raised the retirement age to 68 years. Israel, to 67.

Finland now has the world's highest retirement age. Iceland and Norway are close behind, at 67. Other OECD countries have a retirement age of 65, a regulation that has been in place since after World War II. Yet life expectancy has risen by a decade and now stands at 80. Requiring more years at work will reduce the burden on social security and make it easier for governments to reduce taxes on business.<sup>2</sup>

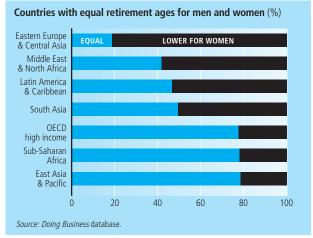
#### Make the retirement ages for men and women equal

Greek men have 10 years of retired life on average, Greek women 23. Part of this difference is due to the mandated retirement age: 65 for men and 58 for women. Perhaps this is aimed at benefiting women. If so, it fails—because early retirement reduces pension pay.<sup>3</sup>

Around the world women now live 4 years longer than men on average, and in OECD countries 6 years longer. The difference is largest in Eastern Europe and Central Asia. Women in Belarus and Russia live 12 years longer than men, and those in Lithuania and Ukraine 11 years longer. Yet in 4 of 5 countries in the region the mandatory retirement age for women is lower than that for men (figure 4.3). In Russia, for example, it is 55 years for women and 60 for men. The result: businesses pay high pension contributions—32% of the salary in Ukraine—and lose many of their productive workers early. And women see their career opportunities and pay suffer. An obvious solution is to make the retirement ages equal. In 2004 Slovakia passed legislation to do just that.

Concerned about the unequal treatment of men and women, the European Commission in 1997 obliged its members to adopt identical retirement ages.<sup>4</sup> Nearly all

FIGURE 4.3 **Equality in retirement age—lowest in Eastern Europe** 



Western European countries have since done so. Others should do the same—especially their eastern neighbors, where the retirement age gap is largest.

#### Move from severance pay to unemployment insurance

Rather than requiring high severance payments, which hit a troubled business at the worst possible time—during economic downturns—middle-income countries can introduce unemployment insurance. This shifts the focus of regulation from protecting jobs to protecting workers, by helping them deal with the transition to a new job. The Chilean reform of 2002 introduced savings accounts in place of severance payments: the employee pays 0.6% of gross wages and the employer 2.4%, with two-thirds going to an individual account and a third to a common fund. Severance pay is cut from 30 days to 24 for each year worked. Unemployed Chilean workers receive benefits for 5 months, no matter how long they have been insured. The payments are progressively reduced each month, to encourage job searching.

#### **Introduce apprentice contracts**

Apprentice contracts are often an easy reform, because of governments' concern for high unemployment among youths. The beneficiaries are easy to target, and businesses have an incentive to keep the workers once they have invested in their training.<sup>5</sup> The contracts work like this: a business hires first-time employees and trains them for 2 years while paying a share of the mandatory wage, typically 75% or 80%. In richer countries the government covers the difference. After the apprentice period the workers get regular jobs. Nearly every OECD country has such contracts. Burkina Faso introduced them in 2004.

#### Why reform?

The International Labour Organization has established a set of fundamental principles and rights at work, including the freedom of association, the right to collective bargaining, the elimination of forced labor, the abolition of child labor and the elimination of discrimination in hiring and work practices. Beyond adopting and enforcing these regulations, governments struggle to strike the right balance between labor market flexibility and job stability. Most developing countries err on the side of excessive rigidity, to the detriment of businesses and workers alike.

Flexible employment regulation increases productivity. Analysis suggests that if Paraguay adopted the employment regulations of Chile—moving from the 20th to the 80th percentile on the rigidity of employment index—it might increase its annual productivity growth by up to 1 percentage point. That would represent a doubling of the rate.<sup>7</sup>

But if employment regulation is rigid, businesses seek other means of staying competitive. They hire informal workers, pay them under the table and avoid providing social benefits, as *Doing Business in 2005* reported. And when parents fail to find decent employment, children often end up working too.

Reforms of employment regulation reduce business costs by increasing firms' ability to adjust to new technologies, macroeconomic shocks and inflows of immigrant labor.<sup>8</sup> The result is a higher employment rate. In OECD countries with flexible laws, it is 2–2.5 percentage points higher.<sup>9</sup>

Flexible employment regulation also increases the benefits of trade liberalization. <sup>10</sup> As the economy opens, competition from now-cheaper imports drives jobs away from less productive sectors and into more productive ones, expanding the economy. But this happens only if workers can move. Where barriers to hiring and firing are high, labor stays in unproductive sectors. The result is less job creation and a loss of competitiveness, as in much of Latin America in the past decade. These are not the kinds of effects legislators had in mind.

#### Notes

- In particular, there is no correlation between social security taxes and the rigidity of employment index.
- 2. World Bank (2005b).
- 3. Meadows (2003).
- 4. European Council (1997).
- A number of countries have conducted studies on the effectiveness of such reform in attracting young employees and providing them on-the-job training. All have found positive results. See, for example, Neumark and Wascher (2004).
- ILO (various years). Economic studies show that the presence of such fundamental rights improves productivity.
- 7. Caballero and others (2005).
- 8. Angrist and Kugler (2003).
- Blanchard and Philippon (2004) and Pierre and Scarpetta (forthcoming).
- 10. Bolaky and Freund (2004).

# Registering property

Who is reforming?
What to reform?
Why reform?

"It is slow and bureaucratic to the point of being dysfunctional. The procedures are unclear, can only be learned with experience and can only be guessed at by reading the law. They are not uniform but rather vary from municipality to municipality. The cost is beyond 95% of the citizens." So says João about registering property in Mozambique. No surprise then, that only 10% of properties in Maputo are formally registered. And 20% of those are in dispute.

Things may improve. Last year the government cut the cost to register property in half. No such luck in most other poor countries. It takes 363 days to register property in Bangladesh, but only 1 in Norway and 2 in Sweden. The procedure costs around 21% of the property value in Chad, the Republic of Congo and Zimbabwe, but only 0.1% in Slovakia and New Zealand, the top performer on the ease of registering property (table 5.1). In the Netherlands an entrepreneur can register property online, where she can also check ownership records back to 1832. But in Nigeria an entrepreneur has to complete 21 pen-and-paper procedures, including obtaining the state governor's consent. The process lasts 274 days and requires official fees amounting to more than 27% of the property value. There are few takers.

Making property registration simple, fast and cheap lets entrepreneurs focus on their business. And it strengthens property rights by encouraging formal title. Without that title entrepreneurs invest less and find it harder to get credit. If registering property is cumbersome, ownership quickly slips back to informal. Take the example of Armenia. A \$10 million land reform program was at risk of failure because few chose to register property and subsequent transactions. The government streamlined procedures, cutting fees by 50% and the time required to 6 days. Registrations jumped.

Easiest	Most difficult
New Zealand	Tanzania
ithuania	France
Saudi Arabia	Angola
Slovakia	Madagascar
Norway	Côte d'Ivoire
Sweden	Burkina Faso
Armenia	Uzbekistan
Jnited Arab Emirates	Afghanistan
celand	Bangladesh
Jnited States	Nigeria
Note: Rankings on the ease of registering ankings on the procedures, time and cost or details.  Source: Doing Business database.	

#### Who is reforming?

Sixteen countries made it easier to register property in 2004. Most made the process cheaper. A third made it simpler and cut delays. On average the top 10 reformers reduced the number of procedures by 12%, the time required by 16% and the cost by 43% (figure 5.1).

Countries in Eastern Europe and Central Asia led the way in reforming property registration. Georgia—the top reformer in 2004—made the most progress. The newly created Agency of Public Registry offers expedited registration and combines other procedures to allow entrepreneurs to obtain a registry extract, certificate of property boundaries and proof of no other claims all at the same time. Before, that took visits to 3 agencies. The time required fell from 39 days to 9, and the procedures from 8 to 6 (figure 5.2). Georgia also cut fees and eliminated the transfer tax, reducing the costs of registration by 75%.

Latvia launched an expedited option for obtaining information from the State Land Service. The entrepreneur pays an extra \$5.20, but gets results 5 times as fast. Slovakia abolished its 3% transfer tax, eliminating the double taxation with income tax and entering the top 10 list for ease of registering property. The cost fell to only 0.1% of the property value, and 2 steps—the official property valuation and payment of the transfer tax—were cut.

Poland and Serbia and Montenegro are seeing the benefits of comprehensive reform. By starting to computerize land records, Poland freed up 7 more days of an entrepreneur's time for business. Further improvements are expected as more records go online. Croatia is starting similar reforms. Serbia and Montenegro shortened

FIGURE 5.2

Making property registration easier in Georgia

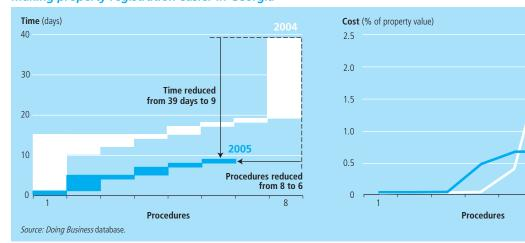
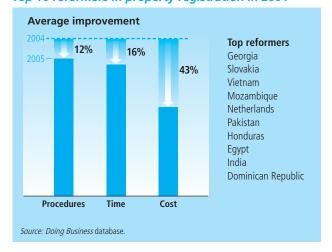


FIGURE 5.1

Top 10 reformers in property registration in 2004



the registration process by 40% by unifying its registration system—linking the physical boundary maps of the cadastre with the legal records of the land registry. Titles are also more accurate now. The new procedures cover 65% of the country, and delays are expected to drop further as the coverage is completed.

OECD countries already had the most efficient property registration and they improved even more in 2004. Switzerland eliminated its 1% transfer tax, entering the top 10 ranking on least costly property registration (table 5.2). Now registering costs only 0.4% of the property value. The Netherlands simplified property registration to just 2 procedures and 2 days by introducing online title search, execution and registration—and moved up into the top 10 list for both procedures and time. Australia also launched online services, cutting the time from 7 days to 5—but raised costs by 50%.

Cost reduced

8

2005

In Latin America, Honduras and the Dominican Republic adopted new property laws. The new Honduran law takes registration out of the courts and places it under a new agency that reports to the executive branch. Honduras also cut the cost of registration by a fifth by reducing the transfer tax and registration fee and eliminating the stamp duty. The Dominican Republic's law sets time limits on registration and guarantees that the property is not transferred during the time that the registrar takes to transfer the title. A separate reform in 2004 reduced taxes from 4% of the property value to 3%. Elsewhere in the region, Ecuador abolished the registration tax and tax payments to the defense board and water company, cutting 2 procedures and reducing the cost by 13%. Other countries have also started efforts to streamline registration. Argentina is digitizing records and regularizing informal titles. And in Mexico a new property registration law in Baja California may bring future improvements in efficiency.

The Middle East saw 2 reforms. In Saudi Arabia a new law was adopted, establishing the country's first property registry. Until the law takes effect in late 2005, registration will continue to take place before a notary at no cost—an efficient but less secure titling system. Egypt cut the property registration fee by a third, from 4.5% of the property value to 3%.

Reforms in South Asia and Africa also targeted costs. The Indian state of Maharashtra halved the stamp duty from 10% of the property value to 5%. Pakistan reduced its duty from 3% to 2%. In Africa only Mozambique made improvements. But progress was significant, with the transfer tax cut from 10% of the property value to 2.4%, the largest cost reduction by any country.

Not all news was good. For every 4 countries that made registering property easier, another made it harder. Kenya imposed an official valuation of property before transfer. That added a step and sharply increased delays—from 39 days to 73. The biggest backslide took place in Bhutan, which added a new procedure at the court and lengthened existing ones, extending the time to register property by 28 days. Other countries increased fees. Cambodia raised its cadastral transfer fee from 20,000 riels to 350,000, increasing the total cost by 12%. Guatemala increased costs by 20%. Chad increased notary fees, transfer taxes and registration taxes, raising the total cost from an already steep 17% of the property value to 21%.

TABLE 5.2

Who regulates property registration the least—and who the most?

#### Procedures (number)

	Most	
1	Ukraine	10
1	Afghanistan	11
2	Bangladesh	11
2	Greece	12
2	Tanzania	12
2	Uzbekistan	12
2	Brazil	15
3	Ethiopia	15
3	Algeria	16
3	Nigeria	21
	1 2 2 2 2 2 2 2 3 3	1 Afghanistan 2 Bangladesh 2 Greece 2 Tanzania 2 Uzbekistan 2 Brazil 3 Ethiopia 3 Algeria

#### Time (days)

Least		Most	
Norway	1	Nigeria	274
Nepal	2	Bosnia and Herzegovina	331
Netherlands	2	Angola	334
New Zealand	2	Bangladesh	363
Sweden	2	Côte d'Ivoire	369
Thailand	2	Rwanda	371
Lithuania	3	Ghana	382
Iceland	4	Slovenia	391
Saudi Arabia	4	Haiti	683
Australia	5	Croatia	956

#### Cost (% of property value)

Least		Most	Most	
Saudi Arabia	0.0	Central African Republic	17.3	
Slovakia	0.1	Senegal	18.0	
New Zealand	0.1	Burundi	18.9	
Belarus	0.1	Cameroon	19.0	
Switzerland	0.4	Mali	20.0	
Azerbaijan	0.4	Chad	21.3	
Russia	0.4	Congo, Rep.	22.1	
United States	0.5	Zimbabwe	22.6	
Estonia	0.5	Nigeria	27.1	
Armenia	0.5	Syria	30.4	
Source: Doing Busin	ness database.			

#### What to reform?

To ease property registration, *Doing Business in 2005* recommended simplifying and combining procedures, linking and then unifying the agencies involved and providing easier access to the registries. It warned against viewing technology as a panacea, especially in poor countries. The analysis here shows that those reforms work. Here are 3 more ways to ease property registration:

- Make registration an administrative process.
- · Simplify taxes and fees.
- · Make the involvement of notaries optional.

#### Make registration an administrative process

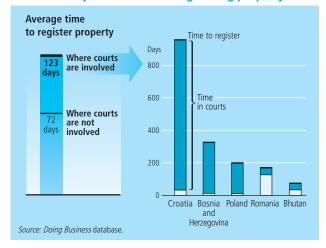
Property registration is an administrative matter, not a judicial one. Involving the courts in the process costs the entrepreneur on average 70% more time (figure 5.3). Croatia, Bosnia and Herzegovina and Slovenia have some of the longest court delays, extending the registration process by months or even years. Poland's 2004 reforms to digitize land records helped. But they missed the main bottleneck—a 6-month court delay.

Judges who deal with property registration have less time for their main business—resolving commercial disputes. Poland and Syria involve judges. They also rank among the bottom countries on the time to enforce commercial contracts. In Croatia and Slovenia property transactions in the courts account for half the case backlog. One solution: let court clerks, not judges, handle the registration, as in Norway and Sweden.

Taking registration entirely out of the courts means that it can be more easily unified or linked with the cadastre. That makes it easier to detect overlapping and duplicate titles, saving time in due diligence and improving the security of property rights. Entrepreneurs in countries where the cadastre and registry are in the same agency spend on average 40 fewer days to register property. Unifying the cadastre and registry is the second most needed reform cited by Doing Business respondents (after computerization). Among countries that involve courts in registration, only 15% have a unified cadastre and registry. Among countries without courts in the process, more than half have a unified registry and cadastre. El Salvador took registration out of the courts and unified the registry with the cadastre in 1999, cutting several months off the time to register property. Honduras is following its lead in 2005, and so is Serbia and Montenegro. Sweden plans to do the same.

FIGURE 5.3

Courts—a major bottleneck in registering property



#### Simplify taxes and fees

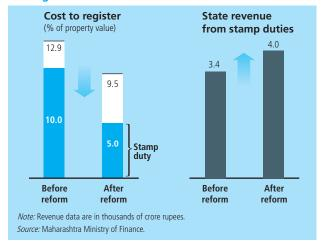
To register a property transfer, a Filipino entrepreneur has to visit 3 agencies—to pay a registration fee, then a transfer tax, then a stamp duty. On top of that he pays for the deed to be notarized. And after that he pays capital gains tax and value added tax. Another 41 countries require 3 different types of transaction taxes. More than 20 of those require notarization, value added tax or capital gains tax as well.

In countries that demand a range of fees and taxes for property registration, the cost is significantly higher, even relative to country income levels. These countries also have more procedures, since each fee is usually paid at a different agency. The higher cost encourages informal transactions and underreporting of property values. And the complex process breeds opportunities for corruption. The solution is to consolidate fees. Thirty-one countries, from Mongolia to Denmark, combine the fees into a single payment, usually at the property registry.

Beyond simplifying payments, reformers can cut them. That doesn't mean reducing revenues. Take India. There, transfer costs of around 13% of the property value were discouraging formal real estate transactions. Evasion was rife. Some buyers did not record their transactions. Others used cumbersome and often less secure ways to legally avoid taxes, such as replacing deeds with cooperative housing, long-term leases, agreements without possession and transfers under court decrees. And a \$17 billion business in fraudulent stamps was thriving, to the benefit of some police officials. In July 2004 the state of Maharashtra cut stamp duties from 10% to 5%—and boasted a 20% increase in overall stamp duty revenues, about 80% of which come from property transfers

FIGURE 5.4

Cutting duties increases tax revenue in India



(figure 5.4). Now more properties are registered formally and the registry holds better information on property values and on who owns what. That supports the collection of capital gains and property taxes.

Others have discovered the same. Mozambique cut its transfer tax by 75% without affecting revenues much—and increased registrations. Slovakia abolished its transfer tax as a part of broader tax reform, and saw only slight declines in overall revenue. Pakistan saw both registrations and revenues rise slightly over the previous year after cutting its fee. Chad learned the lesson the hard way. In 2004 it hiked registration taxes from 10% of the property value to 15% in an effort to increase revenues. That effort failed. Both revenues and registrations dropped dramatically—so much so that the government announced that it would put the rates back to 10%.

#### Make the involvement of notaries optional

The Honduran efforts to streamline registration costs looked promising. Transfer taxes and registration fees were halved, and stamp duties abolished altogether. But costs fell only from 8.8% of the property value to 5.8%—still among the highest in Latin America. The reason is that notaries account for the bulk of the costs and their fees remained the same.

Notaries have useful purposes. In some countries they manage the property registry. In most others they prepare the sale-purchase agreement, certify the identity of parties and assure the legality of documents. But this function is often irrelevant in countries where registry officials perform the same tasks. And it significantly increases costs. In countries where notaries are responsible for the entire registration process, costs average 33% higher than in countries that do not require notaries. With such high fees, there is little incentive to change. In Peru overcoming the objections of notaries to property rights reform took considerable effort.<sup>5</sup>

Other countries make it mandatory for a notary or lawyer to prepare the sale-purchase agreement, including Greece, Guatemala and Nigeria. Costs are 26% higher. A better way is to standardize documents. In Thailand, which has among the most efficient property registration, contracts are prepared at the land registry as a part of registration. In Norway registration forms can be obtained on the Internet or in bookstores.

Three of 4 countries manage property registration without compulsory use of notaries. Property rights are no less secure, and efficiency is greater. Some property owners still use notaries, but they do so by choice.

# Why reform?

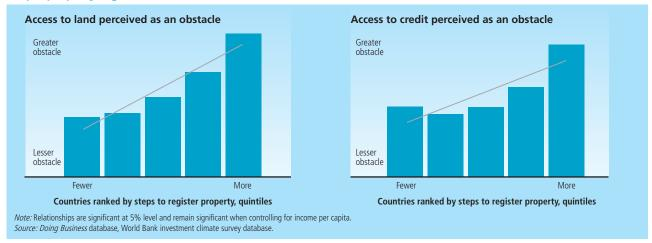
Efficient property registration strengthens property rights. Some would argue that more regulation and a formalized property registration process ensure due diligence, enhancing property rights. But complexity breeds uncertainty, increases transactions costs and offers opportunities for fraud. And more bureaucracy produces more mistakes about who owns what. *Doing Business* respondents rate security of title higher when the number of steps and the time and cost to register property are lower. This remains true even when country income levels are controlled for.

Greater title security stimulates property and credit markets. Enterprise surveys show that access to land and finance are greater with efficient property registration (figure 5.5). More efficient property registration is also associated with more private credit as a share of GDP, more private investment, less corruption and less informality.<sup>6</sup>

Country experience shows the benefits of formalizing title and keeping it that way. Thailand's land reform has issued more than 8.5 million property titles and created one of the most efficient registration systems in the world. Land values and investment almost doubled, and access to credit increased threefold for people with formal titles.<sup>7</sup> Peru's experience was just as striking. More than 1.3 million titles were issued from the late 1990s, and two-thirds of those issued to individuals

FIGURE 5.5

Simple property registration—more access to land and credit



went to women. The time required to formalize property fell from 6 years to 45 days. Registrations of subsequent transactions increased from 58,000 in 1999 to 137,000 in 2003. More than 20,000 mortgages were registered on the new titles. Titled property was improved twice as often as untitled property.<sup>8</sup> And one study found that more people who had received formal title were employed outside the home, reducing the reliance on

child labor for income.9

Property accounts for between half and threequarters of wealth in most economies.<sup>10</sup> In poor countries a large share of it is unregistered. Formalizing title is essential there. And making property registries efficient will ensure that a formal title is more valuable—for getting credit, for investing and for generating growth.

#### **Notes**

- Doing Business focuses on registering property. Other important determinants of property rights include types of property tenure, property market controls and coverage and organization of the cadastre. Some of these were discussed in *Doing Business in 2005*. Although *Doing Business* focuses on entrepreneurs, many of the results hold for individual title also.
- 2. See Deininger (2003).
- 3. Burns (2005).

- 4. Alm, Annez and Modi (2004).
- 5. Burns (2005).
- 6. World Bank (2004a).
- 7. Feder (2002).
- 8. Burns (2005) and World Bank (2004a).
- 9. Field (2002).
- 10. Ibbotson, Siegel and Love (1985).

# **Getting credit**

Who is reforming?
What to reform?
Why reform?

Chinese businesses hold more than \$2 trillion in dead capital—assets that cannot be used as collateral because of restrictions in laws.<sup>1</sup> This is enough to build another Great Wall. Lihong is one of the many entrepreneurs affected: "When I went to get a loan, the loan officer questioned my business plan and passed me to 3 other bankers for interviews on my finances and family wealth. Another bank employee visited the company premises to inspect the business and view my accounts—but

TABLE 6.1 Where is getting credit easy—and where not?

Easiest	Most difficult
United Kingdom	Algeria
Hong Kong, China	Congo, Dem. Rep.
Australia	Egypt
Botswana	Eritrea
Germany	Guinea
Malaysia	Timor-Leste
New Zealand	Togo
Singapore	Lao PDR
Ireland	Afghanistan
United States	Cambodia

*Note:* Rankings on the ease of getting credit are based on the sum of the strength of legal rights index and the depth of credit information index. See the Data notes for details

Source: Doing Business database.

none of them could be used to secure the loan. I had to ask my sister to coguarantee it. Why is all this necessary? In Malaysia my cousin gets loans in a day."

Improvements are on the way in China. A draft property law would expand the scope of assets that can be used as collateral. And plans for a credit bureau are being formed. Another 33 countries went further and made it easier to get credit in 2004. Poor countries reformed the most. Many reformers set up or improved credit information systems. A few made it easier to take and enforce collateral (or security). India—the top reformer—did both, establishing a new consumer credit bureau and implementing a much faster proceeding for enforcing collateral agreements. Banks can now check the credit history of more than 12 million borrowers and in some cases, enforce collateral in 6 months rather than 10 years. They report higher loan approval rates and fewer nonperforming loans as a result.

Lenders look at the borrower's credit history and collateral when extending loans. Where credit registries and effective collateral laws are lacking—as they are in most poor countries—banks make fewer loans. Credit to the private sector averages 16% of GDP in the 10 economies ranking at the bottom on how well collateral laws and credit registries facilitate credit markets (table 6.1). In the top 10, credit tops 120% of GDP.

## Who is reforming?

In 2004, 25 countries improved the way credit information is shared. Eight new private credit bureaus kicked off operations—in India, Indonesia, the Kyrgyz Republic, Lithuania, Nigeria, Romania, Saudi Arabia and Slovakia. New public registries started up in Armenia and Azerbaijan. Several of the new registries are still getting off the ground and have only sparse coverage of borrowers (table 6.2).

Other reforms to sharing credit information took 5 directions:

- Passing new regulations. In 2004 the most popular reform was to eliminate obstacles to sharing credit information through a special law or regulation—as in India, Israel, Kazakhstan, Nicaragua and Russia—or through amendment of the banking act—as in Azerbaijan, Kenya, FYR Macedonia and Mauritius. The revised New Zealand code launched a consumer complaints procedure and strict controls on accuracy of data. The Italian code stressed reliability and timeliness of credit reports, but cut the time that historical data can be stored. Greece and Uruguay introduced new data protection laws designed to safeguard borrowers' privacy and the integrity of data.
- Expanding the scope of information. In Bangladesh the public registry incorporated consumer credit card data into its database. The Egyptian registry set up a list of borrowers defaulting on small credit card and car loans. Honduras now requires all banks to report both positive and negative information.<sup>2</sup> In Lebanon, FYR Macedonia, Romania and Rwanda more comprehensive credit reports are now distributed.
- Including more loans. Egypt's public registry cut the minimum loan size above which it collects data from \$6,900 to \$5,200. Lebanon's registry lowered its cutoff from \$6,600 to \$6,000, adding 10,000 more borrowers to the registry. And the public registries in Bulgaria, Iran, Romania and Vietnam scrapped their minimum loan cutoff altogether. In Vietnam coverage of borrowers increased by a third. In Bulgaria it expanded ninefold—although these developments stalled the initiative for a private bureau.
- *Providing data online.* The Bulgarian public registry launched an online system, cutting the time to re-

TABLE 6.2

Who has the most credit information—and who the least?

Borrowers covered as % of adults

Most		Least	
Australia	100	Kyrgyz Republic	0.20
Canada	100	Mauritania	0.19
Iceland	100	Chad	0.19
Ireland	100	Nepal	0.14
Norway	100	Kenya	0.14
Sweden	100	Rwanda	0.12
United States	100	Indonesia	0.09
New Zealand	96	Serbia and Montenegro	0.08
Argentina	95	Yemen	0.08
Germany	88	Guinea	0.02

Note: The rankings reflected in the table include only countries with public or private credit registries (111 in total). Another 44 countries have no registry and therefore no coverage.

Source: Doing Business database.

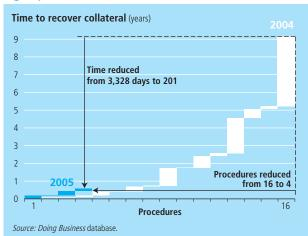
trieve data from 3 days to just seconds. The Rwandan central bank computerized the database in its public registry, although data are still collected and distributed manually.

• Enhancing data quality. In Mongolia a penalty of up to \$900 may now be imposed on banks every time they fail to update credit histories. Nepal imposed penalties on banks and their staff for withholding credit information. Coverage of borrowers increased by 13%. More than half of countries impose penalties for distributing erroneous data. But it is possible to go too far. When Thailand made directors of credit bureaus personally liable for errors in 2003, the Thai bureaus closed for 5 months until the requirement was relaxed. Countries can keep penalties moderate and focus on improving quality through data protection laws—for example, by allowing borrowers the right to access their data and to demand corrections.

Ten countries made it easier to create and enforce collateral agreements in 2004: Bosnia and Herzegovina, Brazil, Croatia, Finland, India, Japan, Romania, Serbia and Montenegro, Sweden and Ukraine. Reforms in Bosnia and Herzegovina, Serbia and Montenegro and Ukraine covered all aspects of secured transactions law: creation, priority, registration and enforcement of collateral. The new pledge law in Bosnia and Herzegovina allows general descriptions of assets, permitting a much wider scope of assets to be used as collateral, including inventory and accounts receivable. It streamlined en-

FIGURE 6.1

Big improvements in India



forcement and clarified rules on who had the priority claim to collateral. And creditors can now check whether there are other claims to collateral in an electronic unified registry of collateral notices.

Ukraine also expanded the scope of assets that can be used as collateral, and gave secured creditors first priority to their collateral and its proceeds. In addition, it gave creditors the ability to enforce collateral privately, bypassing the lengthy court procedures required before. And a new centralized collateral registry started operating in August 2004. Already the benefits are obvious: more than 15,000 notices of collateral agreements were registered in the first 4 months of operation.

Other countries had success with partial reforms. India made enforcing security significantly easier. The time to enforce fell from up to 10 years to 6 months in some cases because of a new summary proceeding requiring minimal court involvement (figure 6.1). Croatia cut several months from enforcement by making it harder for debtors to delay the enforcement process. Movable collateral can now be seized and sold not just by the courts but also by authorized private firms. And Japan broadened the scope of permissible collateral to include future accounts receivable. Previously only receivables on current transactions could be used as security.

Other reformers eased the recovery of collateral from bankrupt firms. In Brazil the claims of secured creditors now have priority over taxes in bankruptcy. In Portugal creditors were given more powers to participate in a bankrupt firm's reorganization. In Romania secured creditors can now seek exceptions to an automatic stay—

Strength of legal righ	nts index (0–10)		
Most		Least	
Hong Kong, China	10	China	2
Singapore	10	Haiti	2
United Kingdom	10	Lao PDR	2
Albania	9	Peru	2
Australia	9	Yemen	2
Botswana	9	Egypt	1
New Zealand	9	Rwanda	1
Germany	8	Turkey	1
Malaysia	8	Afghanistan	0
Netherlands	8	Cambodia	0

or ban—on collecting their collateral in bankruptcy. And in Sweden creditors are able to take more flexible types of collateral with a new floating charge covering 55% of a debtor's assets and with priority for the creditor.

Not all reforms are working yet. Two years ago in Serbia and Montenegro, an entrepreneur could not use movable property as collateral without giving the creditor possession of the asset. Hardly practical. Now that a new law on pledges came into effect in January 2004, that entrepreneur can use almost all movable property as collateral without giving up possession. If she defaults, the creditor can by law collect the collateral without going through the courts. But collateral agreements are valid only after registration, and the registry is not yet running.

There is much to do. Laws in Lao PDR do not allow businesses to pledge movable assets without surrendering possession of the assets, ranking the country among the bottom 10 on legal rights for borrowers and lenders (table 6.3). Women in Lesotho cannot pledge assets without their husband's consent. Nicaragua requires a specific description of assets in collateral agreements. That makes it impossible to use changing pools of assets such as inventory or accounts receivable as collateral. Entrepreneurs there need more than twice the value of the loan in collateral.

In China more than 10 separate government agencies register security interests. None are linked across geographic regions, and all are paper based. Each registry requires a substantive review of the collateral agreement, yet other countries have shown that only a notice of the agreement is needed.

#### What to reform?

Businesses have greater access to credit in countries where credit registries distribute both positive and negative information; include data from trade creditors, retailers and utilities; and collect and make information available electronically. Access to loans is also expanded in countries where collateral laws allow all assets to be used as collateral, provide for a unified registry of security interests and permit out-of-court enforcement of collateral agreements. All these features are consistent with reforms discussed in earlier editions of *Doing Business*.

Four other reforms expand access to credit:

- Eliminate legal obstacles to sharing credit information.
- · Focus public registries on supervision.
- Give secured creditors clear priority to collateral.
- · Introduce summary enforcement proceedings.

#### Eliminate legal obstacles to sharing information

Secrecy provisions in banking laws and data protection or privacy laws sometimes prohibit sharing credit information. In Uzbekistan a credit bureau registered in 2000 is still unable to operate because it lacks the legal authority to share data. In Slovakia the bureau's launch was delayed because laws restricted collection of historical data. In some countries, such as Bosnia and Herzegovina and Germany, bureaus can circumvent restrictions if would-be borrowers give consent. But in others, including Georgia and Kazakhstan, borrower consent is insufficient.

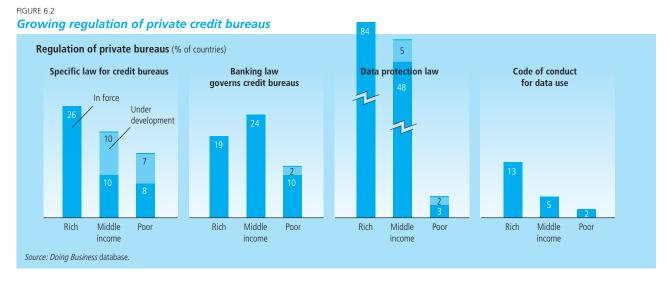
Laws on credit information can provide clear authority to collect and distribute data. In 2004, 15

countries introduced regulations to eliminate obstacles to data sharing (other reforms were administrative). In rich countries the trend is for new data protection laws to safeguard borrowers' privacy and create incentives for registries to maintain high-quality data (figure 6.2). In the Czech Republic laws were amended to permit sharing between financial and nonfinancial institutions. Laws in Croatia, Iceland, India and Slovakia still prohibit this. In another 40% of countries bureaus do not share data with nonfinancial institutions. In these countries businesses have significantly less access to credit.

Governments can also compel lenders to submit consumer data to bureaus, as Israel, Kazakhstan and Russia have done through new laws. Colombia, Hong Kong (China), Mexico and 7 other economies create automatic demand for bureaus by requiring financial institutions to consult with bureaus before extending credit.

#### Focus public registries on supervision

Public registries can substitute for private bureaus in poor countries. There, and in other highly concentrated lending markets, it may be difficult to start a private credit bureau because the demand for credit information may be too low to make the bureau profitable. Establishing a public registry offers the advantage of rapid setup because it relies on central bank regulation rather than new laws. Enforcement by bank supervisors can counter lenders' unwillingness to participate. Starting a public registry is cheap: the one in Mozambique cost less than \$1 million. And public registries usually get the job done—a recent study shows that in poor countries they increase the flow of credit to businesses.<sup>3</sup>

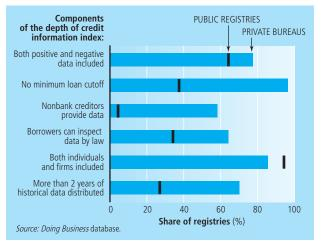


But public registries are less effective than private bureaus in most countries (figure 6.3). Private bureaus are better set up to serve lenders, covering 5 times as many borrowers and scoring 73% higher on the depth of credit information index. Fewer than 10% of public registries report offering such services as credit scoring or borrower monitoring—compared with 90% of private bureaus. But in some countries private bureaus are struggling because public registries are performing some of the same functions—as in Armenia, Bolivia, Bulgaria, Indonesia and Malaysia. In Belgium the private bureau closed down in 2003 after the public registry expanded its operations.

Public registries can leave room for private bureaus by focusing on loan information that matters for systemic risk—typically large loans for corporations—as those in Austria, Germany and Saudi Arabia do. The Colombian central bank went further and closed its public registry, keeping the data only for the purpose of supervising banks. In countries where public registries focus on bank supervision, private bureaus score higher on the depth of credit information index and cover more borrowers.

Another solution is to join forces. The bureaus in India, Sri Lanka and Thailand were established as public-private partnerships. Chile outsourced operation of the registry to a private bureau. The bureaus in Romania, Saudi Arabia and Singapore are private but were set up with support from the central banks. Some public registries collect information from banks and share it with private bureaus, including those in Argentina, Bolivia and the Dominican Republic. And in March 2005 the Nepalese public registry was reincorporated as a limited liability company, 90% owned by financial institutions and 10% by the central bank.





# Give secured creditors clear priority to collateral

Securing a loan with collateral reduces lending risk and gives entrepreneurs better terms of credit. But these benefits are eroded if the secured creditor loses priority to other claimants—taxes, workers, judgment creditors, buyers of collateral or others. This can happen in bankruptcy or outside it. More credit is available when secured creditors have absolute priority (figure 6.4).

Reforming secured transactions and bankruptcy laws is not always enough to assure priority. Other laws may interfere. The Malawi Companies Act places secured creditor claims first, but the labor laws put worker claims ahead. In China the security law gives priority to the secured creditor, while the tax law allows it to be taken away in favor of unpaid taxes. Reformers need to ensure that such conflicts are addressed when revising laws.

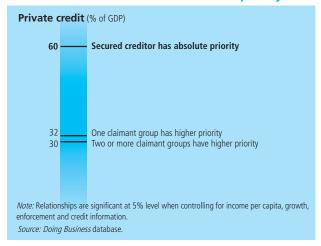
Priority rules work best with a unified collateral registry, so that prospective lenders can easily establish whether there is a prior claim on an asset. And even if other claimants are given priority—a second best for credit markets—laws can require that such claims be registered in the collateral registry. Ukraine's reform made registration mandatory for all claimants, even the state. If tax liens are not registered, they lose priority. That way banks can account for the risk, and choose whether or not to lend.

#### Introduce summary enforcement proceedings

With summary proceedings, collateral enforcement is resolved quickly when it winds up in court. Only 2 pieces of evidence need to be presented to a court in a summary proceeding: a valid security agreement and proof of default. Fifty-six countries have summary proceedings. Those that do require 50% less time to enforce collateral

FIGURE 6.4

More credit when secured creditors have priority



than countries that rely on other judicial measures.

When creditors can seize and sell collateral without resorting to the courts, enforcement can be even faster. But summary proceedings are also important as a backstop to out-of-court enforcement.

Albania introduced a summary proceeding in 1999. With a registered collateral agreement in place, a creditor may seek an enforcement order from the court when a

borrower defaults, after giving the debtor 5 days' notice. The order is issued within a few days. An execution officer may then seize the collateral and deliver it to the creditor. Enforcement takes less than a month. Bulgaria, India and Romania have introduced similar proceedings. Such reforms are especially successful when they limit grounds for appeal and allow enforcement to proceed pending appeal.

# Why reform?

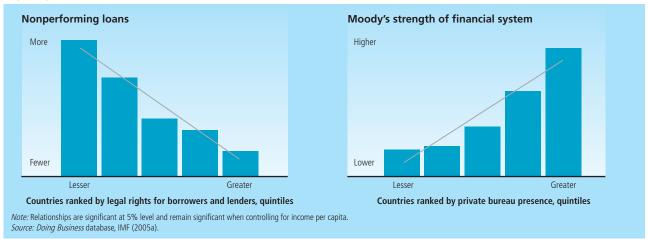
Businesses get better access to loans and better terms of credit when creditors and borrowers have stronger legal rights and good credit information is available.<sup>4</sup> Take Romania. In 1999 it expanded the scope of collateral, clarified priority rules and expedited enforcement. It also set up an online collateral registry. Since then more than 200,000 notices of security interests have been registered. The number of borrowers has increased three-fold, and the volume of credit by 50%. And interest rates have fallen.<sup>5</sup> After Slovakia adopted laws permitting the pledging of movable assets, more than 70% of new business credit was secured by such collateral—and private credit jumped by 10% in a year.

Benefits flow beyond access to credit. Countries with more legal rights for borrowers and lenders and

more credit information have fewer nonperforming loans and lower financial system risk (figure 6.5). With better-functioning credit markets, investment and growth increase.<sup>6</sup> Small firms and women, who face the biggest hurdles in accessing credit, are the ones who gain most when collateral laws and credit information support lending decisions.<sup>7</sup>

Some governments attempt to protect borrowers by weakening creditors' ability to take and enforce security. Laws in Benin and Syria cap the interest rates that lenders can charge. Côte d'Ivoire and Italy make a bankrupt debtor immune from debt collection for the entire insolvency proceeding—by which time the bankruptcy estate is whittled to nothing. This is folly. The best way to help borrowers is to improve credit information and make it easier to take and enforce collateral.

FIGURE 6.5 **Legal rights and credit information reduce risk** 



#### **Notes**

- 1. Based on national statistics.
- 2. Positive information covers loans outstanding and payment behavior on accounts in good standing; negative information covers defaults and arrears.
- 3. Djankov, McLiesh and Shleifer (2005).
- 4. Davydenko and Franks (2005), Qian and Strahan (2005),
- Djankov, McLiesh and Shleifer (2005) and Avery, Calem and Canner (2004).
- 5. Chaves, de la Peña and Fleisig (2004).
- 6. Acemoglu (2001) and King and Levine (1993).
- 7. World Bank (2004a) and Love and Mylenko (2003).

# **Protecting** investors

Who is reforming?
What to reform?
Why reform?

Executives at Elf Aquitaine, France's largest oil company, took bribes in exchange for awarding business deals. Along with the extra cash, they got 7 years in jail and a 2 million euro fine for abuse of power. Russian oil firm Gazprom purchased materials for new pipelines through intermediaries owned by company officers. The high prices charged for the materials raised eyebrows, but not court battles.

Big cases like these make headlines, but looting by corporate insiders occurs every day on a smaller scale. And it often goes undetected. Protecting investors against self-dealing—the use of corporate assets for personal gain—is necessary for equity markets to develop. It is just one corporate governance issue, but it is the most important one. Other issues in investor protection—for example, writing management contracts that provide incentives for optimal investment decisions—are not discussed in the chapter.

To document investor protections against self-dealing, *Doing Business* measures how countries would regulate a standardized case.<sup>3</sup> The case facts are simple. Mr. James, who owns 60% of the stock in a public company and sits on its board, proposes that the company purchase 50 used trucks from a private company of which he owns 90%. The price is higher than the going price. Mr. James benefits from the transaction, since for each dollar that his private company receives, 40 cents come from income belonging to the minority investors in the public company. This is not fraud—such transactions are perfectly legal if proper disclosures are made and approvals obtained. Several questions arise. Who approves the transaction? What information must be

disclosed? What company documents can investors access? What do minority shareholders have to prove to stop the transaction or to receive compensation from Mr. James? An index of investor protection is constructed based on these and other answers.

New Zealand protects investors against self-dealing the most (table 7.1). Singapore is next. Regulation is so extensive in Singapore that one lawyer describes practicing law there as "tip toeing through the tulips." The countries that best protect against self-dealing have several things in common. They require immediate disclosure of the transaction and Mr. James's conflict of interest. They require prior approval of the transaction by other shareholders. They enable shareholders to hold the company's directors liable and to have the trans-

Most protected	Least protected
New Zealand	Costa Rica
Singapore	Croatia
Canada	Albania
Hong Kong, China	Ethiopia
Malaysia	Iran
srael	Ukraine
Jnited States	Venezuela
South Africa	Vietnam
Jnited Kingdom	Tanzania
Mauritius	Afghanistan

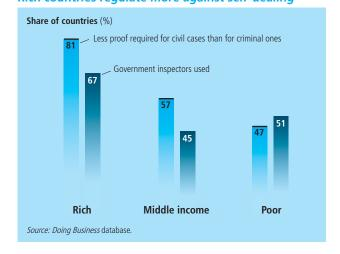
action voided if its terms are unfair. And they permit shareholders who take the company directors to court to access all relevant documents.

Several developing countries protect investors well. Mauritius and South Africa are among the top 10 on the strength of investor protections, and Pakistan is not far behind. But on average poor countries regulate self-dealing less than rich countries, especially in requiring disclosure. Albania, Guatemala, Tunisia and 7 other countries require no public disclosure on "related-party" transactions like the one involving Mr. James. They also permit the top manager to approve the transaction rather than requiring that the "disinterested shareholders"—those who do not stand to gain personally—approve the deal.

Some poor countries try to compensate for the lack of shareholder access to information and the courts by relying on government inspectors (figure 7.1). "Shareholders find this cheaper, more efficient and more effective than bringing the suit themselves, both because they don't have to pay for it and because inspectors can require more information from the defendant," a Tunisian lawyer explained. This is a second-best choice when private action is unlikely to bring results. But government regulators may have different incentives than the minority investors—for example, in deciding which cases to investigate.

FIGURE 7.1

Rich countries regulate more against self-dealing



The payoff from protecting investors is large. Where expropriation of minority investors is curbed, equity investment is higher and ownership concentration lower.<sup>4</sup> Investors gain portfolio diversification. Entrepreneurs gain access to cash. Without investor protections, equity markets fail to develop and banks become the only source of finance. Yet weak collateral or property registration systems block many businesses in poor countries from obtaining even bank loans. The result: businesses do not reach efficient size for lack of financing, and economic growth is held back.

## Who is reforming?

Fifteen economies reformed investor protections in 2004 (table 7.2). Thailand was the top reformer. It now requires that in listed companies, directors *and* shareholders without personal interest in the deal must approve any related-party transaction. Such transactions are defined broadly—for example, by including family members and other entities controlled by a director—cutting off many loopholes.

Spain introduced directors' duty of loyalty into its corporate law for public firms. Directors must now put the best interests of the company above any personal gains they might receive through the company's operations. Spain also requires a semiannual "corporate governance report." Listed companies must report any related-party transactions and document their compliance with the new corporate governance guidelines.

Turkey now requires companies to post an "investor relations" page on their website. The page must reveal directors' ownership and information on privileged shares as well as board minutes and transactions made by directors. Vietnam asked managers and directors to publish their ownership stakes in the company for the first time, including the ownership interests of spouses and children.

Jamaica defined standards of care for directors in its new Companies Act. For example, directors with accounting training will have to review the company's financial statements with the eye of an accountant, not merely "with the judgment and care of a reasonable person," as before.

Pakistan introduced tough penalties for violating self-dealing regulations. In July 2004 the National Accountability Ordinance mandated criminal liability for managers and directors who "fraudulently misappropriate any property entrusted" to them. Conviction comes with unlimited fines and up to 14 years in jail. But experience in other countries—including those with the toughest liability for directors (table 7.3)—suggests that judges are seldom willing to put businesspeople behind bars.

Reform	Economy
Increased disclosure requirements	Israel, Italy, Pakistan, Spain Thailand, Turkey, Vietnam
Regulated related-party transactions	Jamaica, Thailand
Defined directors' duties	Jamaica, Namibia, Spain
Increased penalties for self-dealing	Malaysia, Pakistan
Strengthened auditing requirements	Costa Rica, Indonesia, Thailand
Introduced governance codes	Hong Kong (China), Iceland, Turkey
Allowed class-action suits	Korea

Iceland and Turkey adopted corporate governance codes for public companies. While compliance is voluntary, companies straying from the recommendations must explain in public reports why they did not follow them.

Malaysia and Thailand introduced incentives for better investor protection. Kuala Lumpur's stock exchange now offers an annual award for the company with the best corporate governance, as measured by

Most	Least
New Zealand	Nepal
Singapore	Moldova
Malaysia	Zimbabwe
Canada	São Tomé and Príncipe
United States	Lebanon
Cambodia	Vietnam
Israel	Senegal
Hong Kong, China	Mexico
South Africa	Dominican Republic
Mauritius	Afghanistan

compliance with the "best practices of corporate governance" outlined in the listing rules. Companies compete for the award and the publicity that comes with it. Thailand went a step further. The Thai Securities and Exchange Commission offers tax breaks to companies abiding by the stock exchange's 15 principles of good investor protection.

#### What to reform?

The corporate lawyers participating in the *Doing Business* survey were asked to rank the major obstacles to protecting investors. While not a representative sample, they advise many domestic and foreign investors on where to put their money, and they deal with weaknesses in the law every day. Lack of information on related-party transactions ranked high. So did an impossibly high standard of proof to show wrongdoing of directors (table 7.4).

Major obstacles to protecting investors Share of countries (%) Obstacle Lack of information on related-party transactions 53 Investors must prove their case to the level of certainty in criminal cases 39 Directors keep profits from self-dealing even after being convicted of breach of duty 37 Liability for directors only if they act fraudulently 13 No access to company's or defendant's documents 8 Source: Doing Business database.

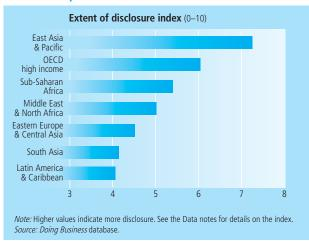
Four reforms improve the protection of investors against self-dealing:

- Notify investors of directors' interests in deals.
- Require approval by disinterested directors or investors for related-party transactions.
- Eliminate loopholes in rules for shareholder approval.
- Where courts are strong, help investors bring lawsuits.

#### Notify investors of directors' interests in deals

The easiest reform everywhere is increasing disclosure. It is also the most needed, especially in South Asia and Latin America (figure 7.2). Investors need to know what stakes directors have in proposed deals so they can stop those deals through a vote if shareholder interests would be hurt—or sue for damages. This is less expensive than it sounds. The Internet makes the distribution of financial and ownership information cheap. Flexible proxy rules—for example, allowing voting by fax or email—reduce the expense to companies of administering shareholder votes.

FIGURE 7.2 **East Asia requires the most disclosure** 



Malaysia, with among the most stringent disclosure rules, requires extensive disclosure on a related-party transaction before it is put to a vote of the company's disinterested shareholders (table 7.5). Violators face 7 years in jail and a substantial fine. In contrast, Bolivia, Croatia and Ethiopia don't require directors to disclose their interests in a transaction to the rest of the board—even when they vote on that transaction.

#### Require approval by disinterested parties

TABLE 7.5

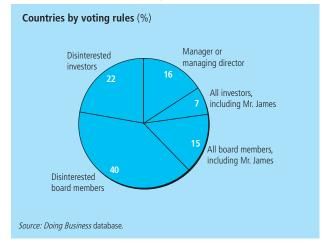
Source: Doing Business database.

In Australia and another 2 dozen countries related-party transactions automatically trigger review and a vote by shareholders without a personal stake in the deal (figure 7.3). This is often not the case. Finland, Mexico and 15 other countries require special approval procedures for transactions above a certain size. But they do not have similar treatment of related-party transactions. And

Who requires the most disclosure of related-party transactions—and who the least? Most Least New Zealand **Philippines** Singapore Honduras Malaysia Greece Hong Kong, China Ethiopia United Kingdom Ukraine Zambia Belarus Thailand Azerbaijan France Tunisia China Albania Ireland Afghanistan Note: Rankings are on the extent of disclosure index. See the Data notes for details.

FIGURE 7.3

Who votes on related-party transactions?



some countries, such as Germany, regulate transactions with a director but not those with an entity controlled by a director. This invites abuse.

#### Eliminate loopholes in rules for shareholder approval

In Lebanon disinterested investors must approve every transaction between a company and its directors. That sounds sufficient, but in practice shareholders grant approvals at the annual meeting for all related-party transactions arising during the coming year. This practice meets the statutory requirements, but shareholders do not review each transaction individually.

Another common loophole is granting exceptions for transactions conducted "in the ordinary course of business." Reforms in Senegal and several other West African countries required approval by disinterested shareholders for related-party transactions, but excluded transactions conducted as part of the "day-to-day" activities of a company. "The details on day-to-day activities are rather vague in the law. Any transaction can fit the bill," states a lawyer in Cameroon.

#### Where courts are strong, help investors bring suits

The United States, long the top destination of international capital, protects investors through broad court review of directors' actions.<sup>5</sup> During trial all company documents related to the case are open for inspection. In court, plaintiffs can directly question all witnesses, including the defendant, without prior judicial review of the questions posed. Directors must show that the transaction was fair to the company—both in price and in dealing. This makes the United States one of the easiest places to bring shareholder suits (table 7.6).

Good investor protections are the ones a country

TABLE 7.6
Who makes it easiest to bring shareholder suits—and who most difficult?

Easiest	Most difficult
New Zealand	United Arab Emirates
Kenya	Albania
Singapore	Venezuela
Canada	Vietnam
Israel	Afghanistan
United States	Syria
Ireland	Morocco
Mauritius	Algeria
Colombia	- Iran
Nepal	Tanzania

can enforce. Even the best rules are useless if enforcement is weak.<sup>6</sup> Some transition economies have adopted strong company or securities laws. But in the Kyrgyz Republic and Moldova, for example, no cases of minority investor abuse have ever been resolved in the courts. And neither country has managed to maintain an active stock market. Nepal also has strong protections on the books (see table 7.6), but these are rarely invoked and equity

FIGURE 7.4

Efficient courts help protect minority shareholders



markets are nascent.

As in any other commercial dispute, the speed, cost and fairness of judgment determine whether small investors will resort to the courts. Potential expropriators know this as well and calculate the risk of being caught and punished. In countries like New Zealand and Singapore, where courts perform well, less abuse of investors is seen (figure 7.4).

## Why reform?

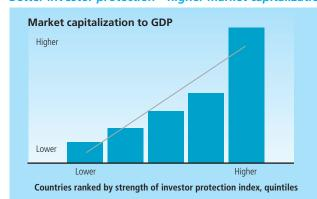
Poor investor protection means less equity investment.<sup>7</sup> If the rights of investors are not protected, majority ownership in a business is the only way to eliminate the risk of expropriation of their investment. But few entrepreneurs would agree to have their business controlled by

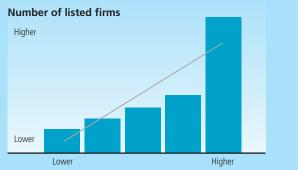
someone else. Those who do have less incentive to work hard, because the payoffs from success go to someone else. Meanwhile, investors must devote more oversight to fewer investments. The result: entrepreneurship is suppressed, and fewer profitable projects are undertaken.

A recent study of private equity transactions finds

FIGURE 7.5

Better investor protection—higher market capitalization and more listed firms





Countries ranked by strength of investor protection index, quintiles

Note: Relationships are significant at 5% level and remain significant when controlling for income per capita. Higher values on the strength of investor protection index indicate greater protection. See the Data notes for details.

Source: Doing Business database, World Bank (2005d)

this exact pattern. In countries with higher risk of expropriation, investment as a share of GDP is half that in countries with good investor protections. Two deals take place for every 3 in countries that protect investors. And investors acquire majority stakes, limiting their opportunity for diversification.<sup>8</sup>

All this is reflected in the size of stock markets. When small investors see a high risk of expropriation, they do not invest. The market stays underdeveloped (figure 7.5). And fewer firms bother to list. So protecting investors can bring sizable gains. If Hungary were to adopt the more stringent disclosure regulations of Thailand, analysis suggests that stock market capitalization might increase by up to 50%, and the value of trades by up to 35%.

# **Notes**

- Associated Press Newswires, "France Oil Scandal: Appeals Court Sentences Former Elf Official to Seven Years in Prison," March 31, 2005.
- 2. The Economist, "Laughing Gas," June 4, 2005.
- 3. The case is developed in Djankov, La Porta and Shleifer (2005), and the survey conducted in partnership with Lex Mundi, a global association of leading independent law firms. All academic citations should refer to this paper.
- 4. Djankov, La Porta and Shleifer (2005). See also La Porta and others (1997) and Shleifer and Wolfenzon (2002).
- 5. See La Porta, López-de-Silanes and Shleifer (forthcoming).
- 6. Berglof and Claessens (2004).
- 7. See Black (2001).
- 8. Lerner and Schoar (2005).
- Calculations based on La Porta, López-de-Silanes and Shleifer (forthcoming).

# **Paying taxes**

Who is reforming?
What to reform?
Why reform?

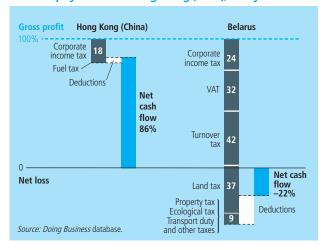
Tax collection has long been a despised activity. In biblical times the Pharisees scorned the disciples by asking, "Why does your teacher eat with tax collectors and sinners?" Things had not improved by the French Revolution—tax collectors were convicted of treason and sent to the guillotine.

Yet taxes are essential. Without them there would be no money to build schools, hospitals, courts, roads, airports or other public infrastructure that helps businesses and society to be more productive and better off.

Still, there are good ways and bad ways to collect taxes. Imagine a medium-size business—TaxpayerCo that produces and sells consumer goods. In Hong Kong (China) the business pays 1 income tax and 1 fuel tax totaling 14% of gross profit (sales less materials and labor costs; figure 8.1). It takes 1 annual electronic filing and 80 hours to comply with tax requirements. Meanwhile, in Belarus TaxpayerCo is subject to 11 taxes, including an income tax, value added tax (VAT), transport duty, land tax, property tax, ecological tax, fuel tax and a turnover tax where taxes are paid on inputs and again on outputs. Despite many deductions and exemptions, required payments add up to 122% of gross profit—leaving the business with 2 choices: stop operating or start evading. The business would make 113 tax payments to 3 agencies, all by paper, and spend 1,188 hours doing so. Tax refunds would take 2 years to process. This complexity and delay make Belarus's tax system among the world's most burdensome (box 8.1).

FIGURE 8.1

Few tax payments in Hong Kong (China), many in Belarus



Arguments for business tax reform usually emphasize rates, especially corporate income tax rates. That is misleading on 3 counts. First, corporate income taxes are only a small share of the total business tax burden—less than 25% on average. For example, Hungary's nominal corporate income tax is only 16% of net profit, but the total business tax bill is 57% of gross profit because of VAT, property tax, land tax, local business tax, community tax, vehicle tax and 9 others, after taking into account deductions and exemptions. In several Eastern European countries simplification has not had the desired impact on perceived business obstacles, in part because it focused on income tax only.<sup>2</sup>

BOX 8.1

Who makes paying taxes easy—and who does not?

Total tax payable (% of gross profit)

Lowest		Highest	
Saudi Arabia	1	Uzbekistan	76
Oman	5	Mauritania	76
Iraq	6	Uruguay	80
Kuwait	8	Argentina	98
United Arab Emirates	9	Belarus	122
Malaysia	12	Yemen	129
Hong Kong, China	14	Congo, Dem. Rep.	135
Iran	15	Brazil	148
Puerto Rico	18	Sierra Leone	164
Singapore	20	Burundi	173

#### Payments (number per year)

Fewest		Most	
Hong Kong, China	1	Côte d'Ivoire	71
Afghanistan	2	Jamaica	72
Norway	3	Bosnia and Herzegovina	73
Sweden	5	Benin	75
Mauritius	7	Ukraine	84
Portugal	7	Dominican Republic	85
Spain	7	Congo, Rep.	94
Chile	8	Kyrgyz Republic	95
Ireland	8	Belarus	113
New Zealand	8	Uzbekistan	118

#### Time to comply (hours per year)

Least		Most	
United Arab Emirates	12	Czech Republic	930
Singapore	30	São Tomé and Príncipe	1,008
Iraq	48	Vietnam	1,050
Namibia	50	Bolivia	1,080
Ethiopia	52	Armenia	1,120
Oman	52	Nigeria	1,120
Thailand	52	Belarus	1,188
Spain	56	Cameroon	1,300
Switzerland	63	Ukraine	2,185
New Zealand	70	Brazil	2,600

#### Ease of paying taxes

Easiest	Most difficult	
Hong Kong, China	Uruguay	
United Arab Emirates	Bolivia	
Oman	Venezuela	
Saudi Arabia	Armenia	
Kuwait	Colombia	
Iraq	Algeria	
Afghanistan	Ukraine	
Singapore	Congo, Rep.	
Switzerland	Mauritania	
Malaysia	Belarus	

*Note:* Gross profit is sales less materials and labor costs. Rankings on the ease of paying taxes are the averages of the country rankings on the tax payable, number of payments and time to comply with tax regulations. See the Data notes for details.

Source: Doing Business database.

Doing Business asked accountants in 155 countries to review the financial statements and a list of transactions of a standardized firm called TaxpayerCo.<sup>3</sup> The business started with the same financial position in every country. Respondents were asked the total tax that the business must pay and the process for doing so. All taxes—from corporate income tax to VAT to advertising or environmental tax—and all applicable deductions and exemptions are taken into account to calculate the total burden.<sup>4</sup>

Take Uruguay as an example. The country's VAT is 23% of value added (sales less materials costs). When labor costs are considered, this is equivalent to 41% of gross profit (sales less materials and labor costs). After taking into account deductions and exemptions, the corporate income tax is 30% of net profit—equivalent to 11% of gross profit. On top of that the business pays a social contribution tax of 27% of gross profit, a capital tax of 1% and 8 other taxes totaling 1%. Thus tax payments total 80% of gross profit, leaving TaxpayerCo with only 20% to pay all other expenses, maintain equipment, invest in new products and distribute to shareholders.

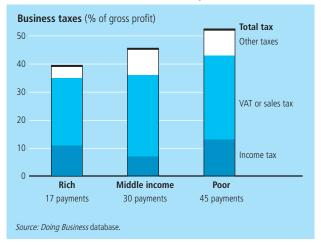
Uruguay is among the 10 countries with the highest business taxes. In 6 of these, business taxes add up to more than gross profit. TaxpayerCo would not operate in the formal sector in those countries. And in many other countries incentives to evade are strong. In Albania evading 20% of the tax bill increases the business's gross profit by 50%. In Kenya, by 43%. And in Bolivia, by 35%.

Administrative requirements are also a burden in many countries. *Doing Business* measures the number of payments TaxpayerCo would have to make to tax authorities, as well as the time required to prepare and file tax payments. It takes 84 payments and 2,185 hours a year in Ukraine, but only 11 payments and 104 hours in Estonia.

Rankings on the ease of paying taxes are the average of the country rankings on total taxes, number of payments and time required to comply. Middle Eastern and East Asian countries make paying taxes the easiest. Latin American countries impose the heaviest burdens, mainly because of compliance costs. Africa follows, largely because of high taxes. OECD countries impose the smallest administrative burdens and charge moderate tax bills.

FIGURE 8.2

Rich countries have lower and simpler business taxes

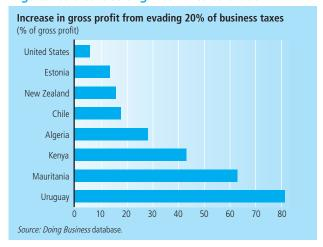


Second, the complexity of tax compliance matters too. Norway collects 60% of companies' gross profit using 3 taxes filed electronically. In contrast, it takes 14 taxes and 62 interactions with the tax authorities to collect 46% of gross profit in the Philippines. Firms in 90% of surveyed countries rank tax administration among the top 5 obstacles to doing business. In several—including Bangladesh, Cambodia, the Kyrgyz Republic, Russia and Uzbekistan—working with the tax bureaucracy is considered a bigger problem than tax rates.<sup>5</sup>

Finally, businesses care about what they get for their taxes. Finland has higher business taxes, at 52% of gross profit, than Mexico, at 31%. But firms there have fewer complaints about the tax burden. That businesses rate Finland among the top 10 countries on quality of

FIGURE 8.3

High taxes create strong incentives to evade



infrastructure and social services could have something to do with it.

Rich countries tend to have lower business taxes and make them less complex (figure 8.2). Simple, moderate taxes and fast, cheap administration mean less hassle for business—as well as higher revenues. In contrast, poor countries tend to use business as a collection point, charging higher business taxes. Such burdensome taxes create incentives for evasion. In the United States business taxes add up to 21% of gross profit. So if a company started with \$100 in gross profit, evading 20% of its tax bill would raise gross profit after tax from \$79 to \$83—equivalent to increasing gross profit by 5%. But in Mauritania profit would jump 63% (figure 8.3).

## Who is reforming?

In 2004, 28 countries made major changes to their tax systems. Following a long-term trend, most countries cut corporate tax rates. Several focused on increasing compliance and the tax base, thereby boosting revenues while cutting or maintaining rates.

In 1994 Estonia radically reformed its tax law, levying a 26% flat tax on corporate and personal income. Its success sparked a rush by other Eastern European countries to do the same. In 2004 Romania and Georgia became the latest. Romania introduced a 16% flat tax and cut payroll taxes—though at 49.5%, they are still high. Georgia's new tax code levies a 20% income tax on businesses and a 12% flat tax (down from 20%) on personal income. In addition, social taxes were cut from 33% to 20% and the number of taxes from 21 to 9, and

invoices and receipts were simplified.

Serbia and Montenegro followed another trend, joining the 90% of countries with a VAT. The advantages are clear: a VAT avoids cascading taxes, where taxes are paid on taxes. And a VAT is partially self-enforcing—because companies receive tax credits for a VAT paid on their purchases, they will want to trade with other companies registered for the VAT.

Corporate income tax cuts swept through other Eastern European countries, sealing the region's rank as the top tax reformer (table 8.1). Western European countries also joined the trend, partly in response to competition from new EU members. Although such cuts were the most common reform, they have a relatively small impact: globally, income taxes account for only about a quarter of business taxes (figure 8.4).

TABLE 8.1 Most 2004 tax reforms in Eastern Europeand to corporate income tax rates All reforms Reforms including cuts in corporate income tax rate (%) Region (number) Eastern Europe 12 Albania 25 to 23 & Central Asia Bulgaria 19.5 to 15 Czech Republic 28 to 26 Estonia 26 to 24 Latvia 19 to 15 Moldova 20 to 18 Poland 27 to 19 Uzbekistan 18 to 15 OECD high income 6 Austria 34 to 25 Denmark 30 to 28 Finland 29 to 26 Greece 35 to 32 Netherlands 34.5 to 31.5 Sub-Saharan Africa 3 Ghana 32.5 to 28 Senegal 35 to 33 Latin America & Caribbean Mexico 33 to 30 2 South Asia Afghanistan 25 to 20 East Asia & Pacific Middle East & North Africa 0 Source: Doing Business database.

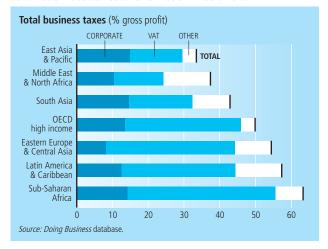
Other countries focused on reforming tax administration. Spain introduced rules streamlining audits and appeals and increasing penalties. Lithuania did the same, and provided for electronic filing. Tax administrators there must now prove the basis for any tax recalculation.

Businesses in Africa face the highest taxes (see figure 8.4). In 2004, 3 countries in the region—Ghana, Tanzania and Senegal—revamped their tax codes and eased tax burdens. Ghana cut corporate tax rates and launched a unit to ease tax administration for large businesses. But it raised the VAT by 2.5 percentage points.

Three-quarters of businesses in Tanzania complain that taxes and their administration are a severe obstacle.<sup>6</sup> But things have gotten easier. A new income tax law broadened the tax base, closing loopholes and introducing taxpayer self-assessments. Improvements were also made in Senegal. Small businesses can now pay 1 tax that has a lower rate and consolidates 4 previous taxes. In addition, several exemptions were abolished to widen the tax base. And the company income tax rate fell from 35% to 33%. Mauritania took the opposite path, raising corporate taxes from 20% to 25%—making it the only country to increase this tax in 2004–05.

FIGURE 8.4

Total business taxes are lowest in East Asia



In Latin America, Mexico reduced its corporate income tax—from 33% to 30%—and announced further cuts for the next 2 years. El Salvador reformed its VAT and income tax laws as well as the tax code, with an aim to increase the tax base. It also levied a 1% monthly VAT advance. Tax rates rose in the Dominican Republic, with the VAT hiked from 12% to 16%. Several other countries in the region introduced minor reforms. Honduras modified penalties in an effort to improve compliance—easing sanctions for late payments and making tax evasion a criminal rather than civil offense. Argentina extended its financial transactions tax, and Bolivia introduced one.

Aid accounts for more than half of government revenue in Afghanistan. But with a new tax law, this may begin to change. Taxpayer identification numbers were issued in preparation for the law, and the corporate income tax was cut from 25% to 20%. Elsewhere in South Asia, Nepal raised its VAT from 10% to 13%, while India and Pakistan continued implementing reforms launched before 2004.

The regions with the lowest tax rates—East Asia and the Pacific and the Middle East and North Africa—reformed the least in 2004. Samoa increased its VAT from 10% to 12.5%. Saudi Arabia reformed its corporate tax law, but that change affects only foreign firms. Like many of its neighbors, the government relies on oil revenue to fund spending. As a result businesses in the region pay some of the lowest tax rates in the world. Morocco introduced some administrative reforms, with a new finance law imposing a 10% penalty on late payments.

#### What to reform?

Tax reforms inspire political debate and can be hotly contested. But both business and government benefit when taxes are simple and fair and set incentives for growth. Here are 4 ways to start:

- Consolidate the number of taxes.
- · Cut back special exemptions and privileges.
- · Simplify filing requirements.
- Broaden the tax base by keeping rates moderate in developing countries.

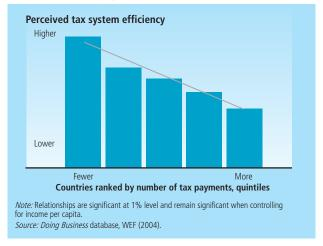
#### Consolidate the number of taxes

"Our system is characterized by a flood of taxes that overload business with administration. The primary taxes are income tax, value added tax, import duty, export tax, excise duty and special excise, provincial turnover tax and property tax. There are taxes at different levels of government. There is also the social responsibility levy, debits tax, share transaction levy, economic service charge, financial transactions tax and various stamp duties. And there is a whole host of industry-specific taxes. It is way too complicated." So says Anil, an accountant in Sri Lanka.

Having more types of taxes requires more interaction between businesses and tax agencies. Businesses complain that a higher number of taxes increases hassle (figure 8.5). The problem is greatest in poor countries, which rely more on "other taxes" rather than income tax and VAT. In Tanzania, for example, local authorities impose 50 business taxes and fees. But the number of taxes is a burden in some rich countries too. In New York City income taxes are levied at the municipal, state and fed-

FIGURE 8.5

More taxes and payments—more hassle



eral levels.<sup>8</sup> Each is calculated on a different tax base, so businesses must keep 3 sets of books. Such an approach costs governments more in collection costs as well.

Reformers can look to Georgia, which in 2004 cut the number of taxes from 21 to 9. Businesses have praised the new, simpler system. In 2001 Russia consolidated several business taxes, cutting the number of taxes from 20 to 15. And Iran recently merged 3 taxes into 1 to ease payment.

Some taxes can be dropped altogether. Reforms should target minor excises and stamp duties—which cost money to administer but do not raise much revenue—or particularly distorting taxes. An example is a turnover tax, which is levied on a firm's inputs and again on its outputs, so tax is paid on tax. The main alternative to a turnover tax, a VAT, levies tax only on the difference between inputs and outputs (the value added), avoiding double taxation. Another alternative, a sales tax, does the same by taxing only outputs, as in the United States. Mozambique abolished its turnover tax in 1999, replacing it with a VAT. Georgia eliminated its turnover tax, which was levied on top of a VAT, as a part of its 2004 reform. But another 22 countries maintain a turnover tax, including Argentina, Belarus and Tunisia. Almost all have a VAT or sales tax as well.

#### Cut back special exemptions and privileges

Tax systems have been forged through competing political pressures, lobbying and attempts to stimulate specific industries or activities. In most countries these processes have resulted in a proliferation of exemptions, deductions, privileges and other rules, not to mention increasingly complex tax codes. In the Czech Republic tax regulation more than quadrupled over the past 10 years, from 10,000 pages to 44,000. In Australia it went from 3,600 pages to 9,600.

Special exemptions erode the tax base. Businesses left in the system end up paying more. The system becomes less transparent and more costly to run. It distorts resource allocation. And incentive schemes create possibilities for rent seeking and arbitrage as businesses seek to minimize their tax with legal ways of manipulating income.<sup>11</sup>

Estonia's 1994 reform replaced its concession-laden system with a single flat tax offering no exemptions. "We could not afford to maintain a more complex system," said a representative of the Ministry of Finance. The country's tax base broadened, and revenues have not suffered. In 2003 Slovakia streamlined its convoluted

incentive schemes into a single flat tax, with similar results.<sup>12</sup> Colombia, El Salvador, Indonesia, Jamaica and Mexico have eliminated distortions by cutting ineffective incentive schemes—and increased revenues in the process.<sup>13</sup>

#### Simplify filing requirements

A popular way to make paying taxes easier is by introducing electronic filing. Businesses can enter financial information online and file it with one click—and no calculations. Errors can be identified instantly, and returns processed quickly. Singapore led the way. In the early 1990s its tax department was plagued by a mounting backlog of unprocessed tax returns and the lowest public satisfaction rating of all public services. In response a new department, the Internal Revenue Authority of Singapore, was created. In 1998 the department launched an e-filing system. Filing taxes is now entirely paperless (except for a verification receipt) and takes just a day—and 90% of corporate taxpayers express satisfaction with tax administration.<sup>14</sup>

Another 45 countries have made e-filing possible, and the list is growing. In 2004 Armenia and Lithuania introduced online filing. Lebanon began automating its payroll tax. Businesses in Slovakia can now email tax returns, with no signature or paper evidence. And South Africa is implementing an e-filing system. Such reforms pay off. In countries with online filing it takes less time to comply with tax regulations: 15 days compared with 25.

Simplifying paper filing is another way to make things easier. Doing so works everywhere but is especially important in poor countries, which may not have the demand or capacity to support e-filing. In many countries return and payment forms are cluttered with information requirements that are never processed. In the 1990s the monthly Polish VAT form required 105 entries-including 37 just for identification-and 38 calculations. 15 At one point entrepreneurs had to get a stamped VAT certificate for every business lunch. Things have improved, but it still takes 2 pages for each monthly filing and 3 days a year to complete VAT filing requirements. In Switzerland it takes 1 page per quarter and 1 day a year to deal with VAT paperwork. Brazil still has a long way to go: 6 forms are needed just to pay income tax. To complete just 1 of those forms, taxpayers must first read 300 pages of instructions. For the VAT at least 3 forms are needed.

Eliminating excessive paperwork cuts the time that businesses spend complying with tax laws. To increase compliance, the United Kingdom shortened its VAT return to 1 page. In 2004 Pakistan did the same for its income tax return, significantly shortening the time required to file.

# Broaden the tax base by keeping rates moderate in developing countries

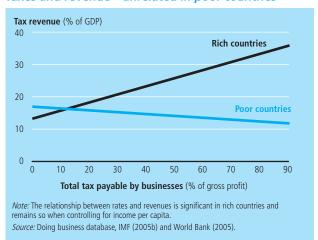
Poor countries try to levy the highest amount of tax on businesses (see figure 8.2). Some claim that these high taxes are needed to fund public services and correct fiscal deficits. This argument would be more compelling if there were evidence to support it. Obviously, generating government revenue is essential. But higher rates typically do not achieve that goal in poor countries (figure 8.6). Instead they push businesses into the informal economy. As a result the tax base shrinks and less revenue is collected.<sup>16</sup>

A better way to meet revenue targets is to encourage tax compliance by keeping rates moderate. Russia's large tax cuts in 2001 did exactly that. Corporate tax rates fell from 35% to 24%, and a simplified tax scheme lowered rates for small business. Yet tax revenue increased—by an annual average of 14% over the next 3 years. One study showed that the new revenue was due to increased compliance.<sup>17</sup>

The 2004 reformers have shown similar results. Ghana exceeded its midyear revenue targets despite significant cuts in corporate tax rates. Albania's corporate tax revenue rose 21% after the rate was cut, while in Moldova it jumped 28% and in Latvia, 37%. And in Romania budget revenues grew 8% in real terms in the first quarter of 2005 relative to the same period in

FIGURE 8.6

Taxes and revenue—unrelated in poor countries



2004, despite the new flat tax. Economic growth in these countries is a factor in the increased revenues. But compliance is also up.

Lower rates work best when their administration is simple. And they are undermined by exemptions that shrink the tax base. Tax revenue has fallen in Uzbekistan, where the enthusiasm for income tax cuts was not matched by efforts to improve tax administration and expand the tax base.

# Why reform?

Businesses prefer lower tax rates that are simply applied. Or, if rates are high, businesses want something in return for tax payments. All too often that is not the case, especially in developing countries. Often either a large informal sector or inefficient public spending is the problem—not insufficient tax rates. Across countries, higher taxes payable are not associated with better social outcomes, even controlling for country income levels. They do not increase government spending on health and education, raise literacy or life expectancy or lower child mortality. Nor are they associated with better infrastructure and other public services. 18

Moreover, burdensome taxes generate undesirable outcomes. For example, they breed corruption. Businesses in the bottom 30 countries on ease of paying taxes are twice as likely as those in the top 30 to report that informal payments are a problem. Every point of contact between a bureaucrat and an entrepreneur is another chance for a bribe. And confusion on voluminous, often contradictory rules creates room for discretion. Faced with this, many entrepreneurs avoid the system altogether, operating in the informal economy (figure 8.7). There they pay no taxes, shrinking the revenue available for essential public services.

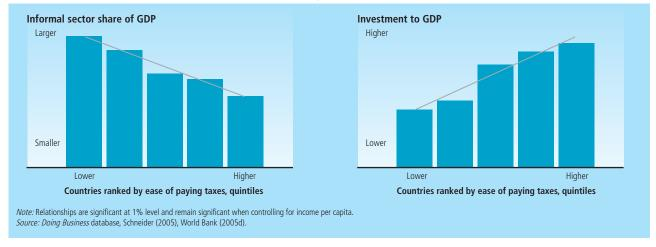
It is not just businesses that gain from reform. Streamlining taxes also brings savings for government. A complicated tax system costs a lot of money to run—funds that could be better spent on education, health care and infrastructure. In Denmark 1 kroner spent on tax administration generates 113 kroner of tax revenue. In Hungary 1 forint produces only 77. In Mexico 1 peso produces only 33.

Tax reform also creates more vibrant businesses. A smaller tax burden encourages firms to invest (figure 8.7). One recent study found that a 10% cut in indirect taxes, such as the VAT, may imply a rise in investment of up to 7%. Businesses are happy with the change and responding by investing more," says Kenneth, an accountant, about corporate tax reform in Ghana. Moreover, such investment yields higher returns when taxes are streamlined. A study in India estimates that tax reform can increase productivity by up to 60%. <sup>20</sup>

Overall growth is also higher with lower taxes and better collection.<sup>21</sup> And with tax incentives aligned to encourage work, more firms and more jobs are created. A cut of 1 percentage point in corporate tax rates is associated with up to a 3.7% increase in the number of firms and up to 1.1% higher employment.<sup>22</sup>

FIGURE 8.7

Burdensome taxes are associated with more informality, less investment



#### **Notes**

- 1. Matthew 9: 11.
- 2. Engelschalk (2004).
- 3. The survey was conducted in partnership with Pricewater-houseCoopers, using a methodology developed in an ongoing research project by Mihir Desai, Caralee McLiesh, Rita Ramalho and Andrei Shleifer.
- 4. A common method for assessing tax rates is the marginal effective tax rate (METR) method, which estimates the tax payable resulting from investing one more unit of capital, or hiring one more worker, or producing one more unit of output. See the Data notes for a description of the main differences between the METR and *Doing Business* methods.
- 5. World Bank Investment Climate Survey database, available at http://rru.worldbank.org.
- 6. World Bank (2004b).
- 7. Fjeldstad and Rakner (2003).
- Not all cities in the United States have a municipal business tax. In addition, in several states the tax base is the same for federal and state income taxes.
- 9. Georgia Business Council interview.

- 10. FIAS (2004).
- 11. See, for example, Tanzi and Zee (2000).
- 12. Moore (2005).
- 13. World Bank (1991).
- 14. Bird and Oldman (2000) and Tan, Pan and Lim (2005).
- 15. Bird (2003).
- 16. A similar result holds between fiscal regulation and economic growth. See Loayza, Oviedo and Serven (2004).
- 17. Ivanova, Keen and Klemm (2005).
- 18. Based on analysis of *Doing Business* indicators with health, education and infrastructure indicators in the World Bank's World Development Indicators (2005d) and Global Competitiveness Report 2004–05 (WEF 2004). The results hold controlling for income per capita.
- 19. Desai, Foley and Hines (2004).
- 20. World Bank (2004b).
- 21. Engen and Skinner (1996), Lee and Gordon (2004) and Slemrod (1995).
- 22. Goolsbee (2002).

# Trading across borders

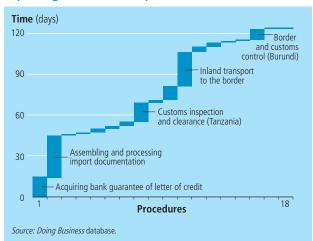
Who is reforming?
What to reform?
Why reform?

Fabien, a shop owner in Bujumbura, sells bicycles. No one makes bicycles in Burundi, so he imports from China. Fabien has a choice of ports: Mombasa in Kenya or Dar es Salaam in Tanzania. Terminal handling and storage fees are a third lower in Dar es Salaam and there is a rail line to Lake Tanganyika. The choice is made. After 50 days of prearrival approvals, 8 days of port handling, 15 days of going through customs and a monthlong train ride, the shipment is on Burundi's border. Here it goes through 12 days of customs, gets loaded on a barge and passes through customs at Bujumbura port. In all, it takes 124 days, 19 documents and 55 signatures to get the bicycles from Dar es Salaam to Fabien's shop (figure 9.1).

Moussa, a shirt maker in Damascus, exports to Italy. For each shipment he needs a license and a certificate of

FIGURE 9.1

Importing into Burundi—painful



origin from the Ministry of Trade. Every box of shirts is inspected before being loaded into a container. Customs is cleared twice, in Damascus and at the Syrian port of Latakia. It takes 49 days, 12 documents and 19 signatures from the moment the shirts leave Moussa's factory to the time they are on the ship to Naples.

Contrast this with the single signature a German or Swedish exporter needs to ship goods abroad. Or the 5 days and 3 documents necessary to import or export in Denmark, the country friendliest to traders (table 9.1). Fabien and Moussa should be so lucky.

The benefits of trade are well documented. So are some of the barriers to trade.<sup>1</sup> Tariffs, quotas and distance from large markets greatly increase the cost of goods, sometimes enough to prevent trading completely. But global and regional agreements have lessened these

Easiest	Most difficult
Denmark	Syria
Sweden	Mali
Germany	Eritrea
Finland	Kyrgyz Republic
Netherlands	Zambia
Singapore	Uzbekistan
Norway	Rwanda
Austria	Burundi
Belgium	Niger
Spain	Iraq

trade barriers.<sup>2</sup> And with faster ships and bigger planes, the world is shrinking.

Yet Africa's share of global trade is smaller today than 25 years ago. So is the Middle East's, excluding oil exports. One reason is that entrepreneurs in these regions face numerous regulatory hurdles to exporting. In the case of manufactured goods, customs and transport together represent the single greatest cost of trading in developing countries—even higher than the cost of

tariffs on their exports imposed by rich countries. Trade agreements, except those with the European Union and between Central American countries and the United States, do not address these high costs. As a consequence, much of the reform fails to remove the largest barriers to trade. This is why *Doing Business* studies the procedures and time of going through customs and using trade infrastructure such as roads, ports and warehousing (box 9.1).

#### BOX 9.1

#### What are the Doing Business trade indicators?

Doing Business compiles the procedural requirements for exporting and importing a standardized cargo of goods. A procedure is counted from the time the business starts preparing the necessary documents to the time the cargo is in the client's warehouse. Every official procedure is counted-from the contractual agreement between the 2 parties to the delivery of goods—along with the time necessary for completion. All documents and signatures required for clearance of the goods across the border are also recorded. For example, the importing process is divided into 4 stages: prearrival documentation necessary for the cargo to be loaded on the ship or train, procedures necessary during the vessel's arrival at the port and the associated terminal handling, going through customs and cargo inspections, and inland transport for the cargo's delivery to the warehouse (box table 9.1).

On average, the 2 stages that require "hard infrastructure"—ports and inland transport—account for only a quarter of the time. The preparation of prearrival documents accounts for more than half the time (box figure 9.1). The time when the cargo is at sea is not counted. Once the trader has completed the prearrival documents, the counting of time stops; it starts again when the ship is docked. If the destination is a landlocked country, the time for inland transport includes transit time.

BOX FIGURE 9.1

Hard infrastructure accounts for only a quarter of delays
Distribution of time in importing (%)

Port and terminal handling

Prearrival documents
59

Customs and inspection
16

Information on the documents and signatures required and the time to complete each procedure is provided by local freight forwarders, shipping lines, customs brokers and port officials, using several assumptions: The traded product travels in a dry-cargo, 20-foot, full container load. It is not a hazardous product, does not require refrigeration and meets international phyto sanitary and environmental safety standards. The survey respondents consider several product categories: textile yarn, fabrics, apparel and clothing accessories, coffee, tea, cocoa and spices.

BOX TABLE 9.1

Days to complete each stage of importing

Region	Prearrival documents	Port and terminal handling	Customs and inspections	Inland transport to warehouse	Total time
DECD high income	8	2	2	2	14
ast Asia & Pacific	18	3	4	3	28
atin America & Caribbean	24	4	5	3	36
Middle East & North Africa	25	5	9	4	43
astern Europe & Central Asia	25	4	7	7	43
outh Asia	24	6	7	10	47
ub-Saharan Africa	33	8	10	9	59
Vorld	23	5	6	5	39

Source: Doing Business database

# Who is reforming?

In 2004, 25 countries reformed their customs or trade transport (table 9.2). Egypt was the top reformer. It established a single window for trade documentation and merged 26 approvals into 5. A time limit of 2 days for clearing customs now applies. Improvements were part of a broader reform that cut the number of tariff bands from 27 to 6 and simplified inspections. The inspiration was the association agreement with the European Union.

Rwanda came second. Preshipment inspection is no longer required. The customs declaration can be made electronically, although hard copies are still inspected when the cargo is picked up.

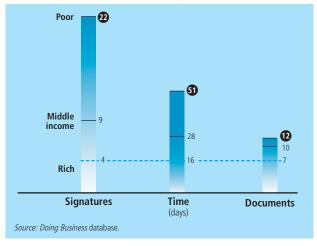
Colombia, Guatemala, Peru and 4 other countries set lower time limits for going through customs. Colombia reduced the time limit from 5 days to 2, Guatemala from 4 to 2, and Peru from 6 to 2. If the allowed time expires and the cargo is not cleared, the trader can claim it.

Fiji and Hungary introduced electronic filing of customs documents. The file is submitted before the cargo reaches the border and usually approved within 10 minutes. Now 88% of shipments go through without stopping. For the rest, risk assessment software sends an alert. Documents are checked in detail for 10% of trade, and only 2% of containers are opened and inspected.

Pakistan eliminated the requirement for an import or export license for each shipment. Previously a trader needed to obtain a license each time he brought goods across the border. Now the license is given to the trader, not each cargo, and lasts 2 years. Yemen abolished licensing for imported shipments. Instead, a general import license is now in place. These reforms saved costs and numerous trips to the Ministry of Trade.

FIGURE 9.2

More hurdles for importers in poor countries

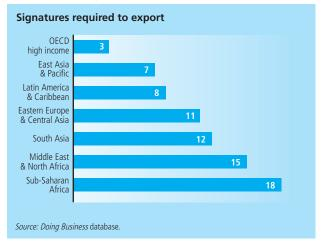


Reform	Country
Set time limits on customs	Cameroon, Colombia, Egypt, Guatemala, Jamaica, Peru, Russia
Introduced electronic filing	Fiji, Hungary
Abolished trade licenses	Germany, Pakistan, Uganda, Yemen
Introduced risk analysis for inspections	Austria, Mauritius, Timor-Leste
Stopped mandating preshipment inspection	Philippines, Rwanda
Improved road and port infrastructure	Afghanistan, China, Mauritania United Arab Emirates
Automated trade tax payment	Iran, Panama, Spain

In the United Arab Emirates new berths were added at Jebel Ali port. In 2004 it took 6 days to load cargo. Now, an average of 17 hours. Similar improvements in Shanghai cut loading time by two-thirds. In Mauritania the Nouakchott port now operates around the clock. Previously it was open just 60 hours a week.

More than half the reforms in 2004 took place in poor countries. But on average it still takes 3 times as many days, nearly twice as many documents and 6 times as many signatures to import in a poor country as it does in rich countries (figure 9.2). Obstacles to exporting are just as large. Trade in Africa takes the longest—45 days on average to export and 59 to import. Typical regulations in Africa require 18 signatures to export and 28 to import. Outside the OECD, traders in East Asia have the easiest time (figure 9.3). Latin America ranks next. Many of the recent reforms there are inspired by regional trade agreements with the United States.

FIGURE 9.3 **Less bureaucracy in East Asia** 



#### What to reform?

In reducing the regulatory and transport costs of trading, the 3 most effective reforms in 2004 were these:

- · Make document filing electronic.
- Use a risk assessment policy for inspections.
- · Go regional with reform of customs and transport rules.

Another popular reform was to contract out preshipment inspection and customs management. But beware: contracting out has often failed to deliver better services, may not reduce smuggling and has sometimes been blamed for increased corruption.

Days			
Fewest		Most	
Denmark	5	Burundi	67
Germany	6	Mali	67
Lithuania	6	Azerbaijan	69
Senegal	6	Eritrea	69
Singapore	6	Burkina Faso	7
Sweden	6	Sudan	82
Belgium	7	Chad	87
Finland	7	Kazakhstan	93
Netherlands	7	Iraq	105
Norway	7	Central African Republic	116
Documents			
Fewest		Most	
Denmark	3	Iran	1
Austria	4	Mongolia	1
Finland	4	Nigeria	1
Germany	4	Ecuador	1.
Norway	4	Lao PDR	1.
Spain	4	Syria	1.
Sweden	4	Uganda	13
Australia	5	Kazakhstan	14
Lithuania	5	Rwanda	14
Singapore	5	Zambia	16
Signatures			
Fewest		Most	
Germany	1	Ethiopia	33
Sweden	1	Mali	33
Australia	2	Georgia	3!
Austria	2	Sudan	3!
Canada	2	Central African Republic	38
Denmark	2	Nigeria	39
Estonia	2	Azerbaijan	40
Israel	2	Congo, Rep.	42
New Zealand	2	Congo, Dem. Rep.	45
Singapore	2	Iraq	70

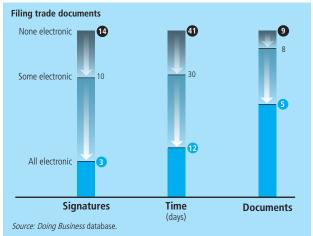
### Make document filing electronic

In 1989 Singapore introduced electronic filing of all documents necessary for trading. TradeNet linked 34 government agencies responsible for customs clearance, export and import permits, import duties, certificates of origin and trade statistics. The trader fills in a single form and sends it to TradeNet. TradeNet reads the application and forwards each section to the relevant agency, which has a limited time to respond. Within 2 years the time for cargo clearance was cut from 4 days to 30 minutes. The number of shipments processed rose threefold, to 32,000 a day. And the cost to businesses of handling trade documents fell by a third.<sup>3</sup> The reform made Singapore one of the easiest places for exporters and enhanced its position as a global trading center (table 9.3).

Many countries have followed suit. Mauritius invited TradeNet's inventors to set up shop in Port Louis. By 1996 the number of documents for exporting fell from 36 to 5. The time to clear customs, from 7 days to 2. From Mauritius the modified TradeNet technology was exported to Ghana. Before its introduction at Kotoka airport and Tema port in 2003, an exporter went through 23 different procedures in 2 weeks. An importer had to submit 13 copies of the shipping manifest to customs. Now 18% of goods at the airport clear in 2 hours, and 75% clear the same day.<sup>4</sup> But at the port improvements have yet to materialize.

Two dozen other countries have implemented electronic filing for trade documents—most in Europe and some in East Asia and Latin America. In Africa, Uganda has made the most progress. In North Africa, Tunisia introduced electronic documents in 2000.<sup>5</sup> Three

FIGURE 9.4 **Electronic filing can combine steps and save time** 



documents are processed electronically: the certificate for external trade, the customs declaration and technical control sheets. The payment of customs and port duties is also electronic and takes one hour. Before the reform it took a full day.


In another 50 countries there have been partial advances. In Botswana, Brazil and Russia customs declarations are submitted through the Internet, but other documents are required in hard copy—hardly practical. Delays are reduced but not by much (figure 9.4).

#### Use a risk assessment policy for inspections

In Africa and South Asia almost 70% of imported cargo containers are opened and inspected when clearing customs (figure 9.5). Every container is opened in Burkina Faso, Kenya, Malawi and Mali. The same is true in Nepal, Pakistan and Sri Lanka. In the Middle East more than 60% are opened and inspected. Contrast this with OECD countries, where 5% of imports undergo inspection.

The difference is explained by the risk assessment policy used in OECD countries. It works like this. When a customs officer receives the cargo documents, she runs them through the computer. A software program calculates the probability that the shipment should be inspected. The probability is based on the profiles of the business and the freight forwarders and on the nature of the goods and their destination. In some countries the containers are scanned for weight and the shapes of objects inside. If nothing suspicious arises, the container gets a green light and sails through customs. Above a certain risk threshold a yellow light comes on and the documentation is thoroughly checked. The container remains sealed. At a still-higher threshold a red light





blinks and the container is opened for inspection. This system has allowed Mexico to limit inspections to 10% of shipments, Thailand to 15%, and Latvia to 20%. It has also increased the detection of smuggled goods.

Risk analysis can reduce delays. Ten years ago shipments took nearly 20 days to clear customs in Peru.<sup>6</sup> By 2000 the introduction of risk analysis meant that green channel goods were cleared in 90 minutes, and even those in the red channel were cleared overnight. By law, only 15% of cargo can go through the red channel.

But risk analysis is only as useful as the data on which it is based. Even the most sophisticated risk analysis software will not help if there is no information

TABLE 9.4 Who makes im	porting eas	y—and who makes it diffic	cult?
Days	, , , ,		
Fewest		Most	
Denmark	5	Niger	89
Germany	6	Rwanda	92
Sweden	6	Afghanistan	97
Finland	7	Chad	111
Norway	7	Sudan	111
Netherlands	8	Central African Republic	122
Singapore	8	Burundi	124
Austria	9	Kyrgyz Republic	127
Belgium	9	Iraq	135
United States	9	Uzbekistan	139
Documents			
Fewest		Most	
Denmark	3	Azerbaijan	18
Finland	3	Kazakhstan	18
Sweden	3	Kyrgyz Republic	18
Germany	4	Syria	18
Ireland	4	Uzbekistan	18
Netherlands	4	Burundi	19
Norway	4	Iraq	19
United Kingdom	4	Niger	19
Austria	5	Rwanda	19
United States	5	Zambia	
Signatures			
Fewest		Most	
Canada	1	Congo, Rep.	51
Denmark	1	Niger	52
Finland	1	Azerbaijan	55
Germany	1	Burundi	55
Netherlands	1	Afghanistan	57
Sweden	1	Mali	60
Belgium	2	Nigeria	71
Iceland	2	Central African Republic	75
New Zealand	2	Iraq	75
Singapore	2	Congo, Dem. Rep.	80
Source: Doing Busines	s database.		

from which to develop the necessary profiles of traders, freight forwarders and the like. Reforms to introduce risk assessment—for example, the one started in 2004 in Timor-Leste—require patience.

#### Go regional with reform of customs and transport

Being landlocked is viewed as a curse. Yet in Europe being a trader in a landlocked country is not that different from being one elsewhere. It takes 1 day to get imports to Berlin from the port of Hamburg, and just 2 extra days to get them to Bratislava in landlocked Slovakia. European integration gets the credit. Once on land, the cargo moves effortlessly across borders. There are no further checks.

African entrepreneurs like Fabien face delays of 65 days if importing to landlocked countries, but only 38 days to countries with a port. Yet there is no reason why landlocked Burkina Faso, Mali and Niger and the other countries of West Africa cannot replicate some of Europe's reforms and move off the list of the most difficult countries for importing (table 9.4). In southern Africa, Botswana, Namibia, Lesotho and South Africa share customs forms. This reduces paperwork and cost. The next step for them is to remove border checks altogether and introduce harmonized transport rules.

# Beware of contracting out preshipment inspection and customs management

When the reputation of the customs office is damaged, because of long delays or corruption, reformers may contract out the service to a private company. This reform was successful in Bulgaria, where it started in 2002. By the following year annual customs revenue rose by 18%, or nearly \$500 million.<sup>7</sup> The number of fines for smuggling increased threefold, to 12,000 a year.

It rarely works so smoothly. In Mozambique customs were contracted out in 1996. Few of the goals set in the management agreement had been met by 1999. One bright spot: the seizure of smuggled shipments tripled from 559 in 1997 to 1,709 in 1999.8 But delays remained the same. Customs revenue increased somewhat, but mostly because of greater trade volume. The management agreement was extended in the hope of better results. In other countries contracting is blamed for increased corruption: several high-profile cases have made the news in recent years.9

In many developing countries the contracting out of preshipment inspection has been a disappointment. Angola, Benin, the Republic of Congo, Côte d'Ivoire and Togo, among others, all have concession agreements for the management of cargo inspections. Two complaints are heard most often. First, to increase revenue, private inspection companies push for new regulation to make preshipment inspection mandatory for all cargo. This increases trade costs. Second, inspection companies introduce their own forms to fill out, on top of the documents already required by customs. If a trader sends goods to a country where preshipment inspection is contracted out to a company different from the one in his country, he has to fill out nearly 3 times as many forms. That's the case for an entrepreneur in Angola sending goods to Togo, for example.

# Why reform?

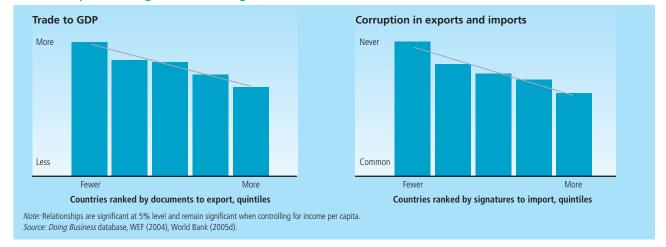
For manufactured exports, the cost of trade transactions in developing countries—which includes the cost of dealing with customs and the cost of inland transport—exceeds the cost imposed by tariffs in the European Union and the United States. Red tape is estimated to cost more than 10% of the value of exports in developing countries. Trade costs represent 14% of the value of exports in Georgia and 18% in Nigeria. And inefficient customs and trade transport mean that businesses must hold larger inventories at their warehouse, adding 4–6% to production costs. User in time manufacturing is just a dream.

The countries that have efficient customs and trade transport—fewer documents and signatures, less time necessary to comply with procedures—export and import more (figure 9.6). They also make it cheaper for exporters to operate. Studies suggest that each additional day in transport delays costs 0.5% of the cargo value for goods transported by ship or rail. In other words, if transporting a cargo now takes 20 days and reform can reduce transport time to 10 days, it may save the exporter 5% of the cargo's value. Even poor countries can make rapid progress, as the burden imposed by complicated procedures exceeds that imposed by poor transport infrastructure.

Filing more documents is associated with more corruption in customs (see figure 9.6). Faced with long delays and frequent demands for bribes, many traders avoid customs altogether. Instead, they smuggle goods across the border. Smuggling defeats the very reason to

FIGURE 9.6

More red tape in trading—less trade, larger bribes



have border control of trade: to ensure high quality of goods and levy taxes.

That brings us back to Fabien, the shop owner in Burundi. High transport and customs costs may not be his biggest headache. Demand is low—a new bicycle is a luxury for most people in Burundi, where annual incomes average \$90. And the police periodically come to his shop to receive "presents." But if the government wants to make it easier to run businesses, reducing trade costs is a good place to start.

## **Notes**

- 1. Bhagwati (2004).
- 2. Freund (2000).
- 3. De Wulf (2004).
- 4. De Wulf (2004).
- 5. Alavi (2004).
- 6. Goorman (2004).
- 7. Velchev (2005). Some of this increase is due to a favorable exchange rate with the dollar during this period.
- 8. Mwangi (2004).

- For example, a consultant for Société Générale de Surveillance (SGS), a Swiss company, is alleged to have channeled \$9 million to a former prime minister of Pakistan, to persuade the government to retain SGS. See Miller and Balgobin (2002).
- 10. UNCTAD (2004).
- 11. See Hausman, Subramanian and Lee (2005) and Subramanian and Anderson (2005).
- 12. Hummels (2001).

# **Enforcing contracts**

Who is reforming?
What to reform?
Why reform?

Tiago, who runs a textiles business in Timor-Leste, summarizes his experience with the courts: "I never use them. None of the businesses that I deal with use them either. What's the point? Whoever pays the larger bribe wins the case. Even then, collecting your debt would be a miracle." A miracle indeed—it takes 69 procedures and 990 days to resolve a commercial dispute in the country's courts. To collect a debt of \$1,000, a business would have to pay \$1,800 in court and attorney fees, making Timor-Leste the most difficult place to enforce a contract (table 10.1).

The inefficiency of the courts in Timor-Leste may be extreme, but there is room for improvement everywhere. The most common complaint involves delays in the courts and in executing judgments once a judge has ruled (figure 10.1). The second most common complaint is protracted appeals. The third is incompetent court clerks, bailiffs and other judicial officials. And corruption is considered a problem in 43 countries.

In 2004, 16 countries reformed procedures for contract enforcement. Serbia and Montenegro cut nearly 400 days off the time it takes to go through court. Kazakhstan, Latvia, Slovenia and Vietnam also reduced delays.

The most popular reform was to streamline appeals and impose time limits on their filing. Five countries—Brazil, Burundi, the Czech Republic, Romania and Rwanda—introduced rules to ensure that debtors do not abuse the process. The time and cost savings allowed more businesses to use the courts. Uganda saw a 62% increase in commercial cases filed after similar reforms in 2002. "We have more faith in the courts now, more trust," says Musoke, a local businessman. "The president is now mentioning us in his speeches," adds a judge in Kampala.

TABLE 10.1 Where is enforcing contracts easy—and where not?

Easiest	Most difficult		
Norway	Benin		
Denmark	Kyrgyz Republic		
Japan	Congo, Rep.		
New Zealand	Syria		
Iceland	Chad		
Tunisia	Sudan		
Lithuania	Cameroon		
Greece	Central African Republic		
Switzerland	Congo, Dem. Rep.		
United States	Timor-Leste		
	enforcing contracts are the average of the country ranking st to collect a debt through the courts.		

Source: Doing Business database.

FIGURE 10.1 What is the biggest obstacle to enforcing a contract?



# Who is reforming?

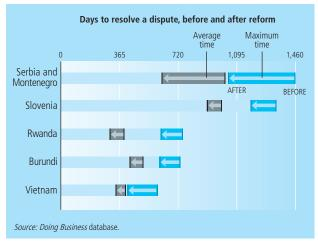
Serbia and Montenegro, the country with the third longest delay in 2003, went from 1,028 days to 635 days. Two new laws—on civil procedure and enforcement of judgments—were passed. These contain strict time limits. For example, a debtor has only 3 days to file an appeal after the judge rules. The judge then has 3 days to decide its merit. Previously this back-and-forth could take 10 months.

Africa has the least efficient courts. But 2 countries made significant reforms in 2004. Burundi introduced a new summary procedure for debt recovery, requiring fewer steps and written statements. In addition, the deadline for filing an appeal was cut from 60 days to 30. And enforcement can now be done by private bailiffs, not just by court officials. Similar reforms in Colombia in 2003 and in Slovakia in 2002 have enjoyed tremendous success.

Rwanda created specialized chambers in trial courts for litigation related to business, financial and tax matters. Moreover, 1 professional judge now presides over such cases, assisted by 2 lay judges. Previously a 3-judge jury was required. "I was suspicious of the changes at first, but now I am a believer. Cases that sat in the courts for years are now resolved in months," says Andre, a trader. Still, big problems remain: some chambers have yet to become operational for lack of trained lay judges.

The top 10 reformers cut the average time to resolve





Reform	Country
Streamlined appeals	Belarus, Brazil, Burundi, Czech Republic, Romania, Rwanda, Serbia and Montenegro
Shortened time for enforcement	Germany, Kazakhstan, Latvia, Poland, Rwanda
Set time limits on judgments	Philippines, Rwanda, Serbia and Montenegro, Vietnam
Introduced summary proceedings	Burundi, Latvia
Established case management	Slovenia

a dispute by 12%, with Serbia and Montenegro reducing delays by 38% and Rwanda by 22% (figure 10.2). Reforms also lowered costs—for example, in Rwanda attorney fees fell by 15%. The most popular court reform in 2004—introduced in 7 countries—dealt with delays in appeals (table 10.2). Burundi, Romania and Rwanda introduced a rehearing with the judge who presided over the original case and has already reviewed the evidence. This is in lieu of a first appeal and saves considerable time. Previously appellate judges reviewed the evidence from scratch. Now they review the process, not the evidence. Brazil and Serbia and Montenegro set time limits on the filing of appeals. These reforms may seem like an attack on due process, and there is clearly a balance to be struck between the rights of debtors and creditors. Yet the trend in streamlining appeals suggests that excessive delays deny justice more than a well-intentioned but prone-to-abuse appeals process.

The second most common reform—introduced in 6 countries—shortened time for the enforcement of judgments. Establishing case management systems in the courts continues to be the main reform in transition economies. In Armenia reforms have become so popular that the country's most-watched television drama features the deputy minister of justice in an improvised court. Viewers are now asking for legal advice and assistance as they recognize that the courts can now resolve disputes effectively.

#### What to reform?

Courts should be fast, fair and affordable. Long delays, as experienced in Italy and Guatemala (table 10.3), force businesses to look for other means of resolving disputes. If going to court is expensive, as in Timor-Leste and the Democratic Republic of Congo, fewer business transactions occur—and those that do involve only a small group of people linked by kinship, ethnicity or previous dealings. Less wealth is created.

Three reforms are most urgent:

- · Reduce delays in deciding cases.
- Cut the number of appeals to the supreme court.
- Make enforcement competitive.

# Reduce delays in deciding cases

Four types of reform reduce the time it takes to enforce a contract. One is introducing summary proceedings or simplified trial procedures. Another is simplifying procedures for collecting and hearing evidence. A third is changing case management practices. The final one is using lower courts to decide simple commercial cases.

In a summary proceeding the creditor need only present the judge with evidence of the transaction and nonpayment. Debt cases no longer go through preliminary investigation before court clerks. In Burundi this reform cut nearly 3 months off the time to recover debt. In Latvia the creditor can enforce payment immediately after the hearing. Not all reforms bring the desired results. For example, in Poland a simplified trial procedure exists for small claims up to \$3,000. But few people use it. Restricted access—with claims arising from unpaid utility bills ineligible—and court fees that equal those for the regular procedure explain the lack of enthusiasm.

In 94 countries only written evidence is admitted for a judge's consideration. When judges hear cases, they read and approve the record of any new evidence. This takes days, sometimes weeks, to transcribe. In 2004 Brazil allowed oral evidence in its courts. In Germany a judge need no longer hear witnesses or experts if they have already testified on the same matter before another judge. This is possible even without the consent of the parties to the case. And if judges decide they have enough evidence, they can interrupt hearings and issue judgments. In Finland hearings are now optional. Judges can decide on cases based solely on the evidence submitted.

Case management is illustrated by Slovenia's reforms, which involved 2 changes. First, judges are re-

TABLE 10.3					
Where is enfor where the leas	_	acts the most efficient—a	nd		
Procedures (numb					
Fewest		Most	Most		
——————————————————————————————————————	11	Kuwait	52		
Greece	14	Lao PDR	53		
Iceland	14	United Arab Emirates	53		
Norway	14	Egypt	55		
Tunisia	14	Cameroon	58		
United Kingdom	14	Sierra Leone	58		
Denmark	15	Iraq	65		
Uganda	15	São Tomé and Príncipe	67		
Hong Kong, China	16	Sudan	67		
Ireland	16	Timor-Leste	69		
Time (days)					
Least		Most			
Tunisia	27	Lebanon	721		
Netherlands	48	Nigeria	730		
New Zealand	50	Congo, Dem. Rep.			
Japan	60	Slovenia	913		
Singapore	69	Sudan	915		
France	75	Poland	980		
Korea	75	Timor-Leste	990		
Denmark	83	Angola	1,011		
Norway	87	Italy 1,3			
Belgium	112	Guatemala 1,45			
Cost (% of overdue	e debt)				
Least		Most			
Norway	4.2	São Tomé and Príncipe	69.5		
New Zealand	4.8	Central African Republic	72.2		
Switzerland	5.2	Burkina Faso	95.4		
Denmark	5.3	Papua New Guinea	110.3		
Korea	5.4	Bhutan	113.8		
Sweden	5.9	Cambodia	121.3		
Belgium	6.2	Indonesia	126.5		
Finland	6.5	Malawi	136.5		
United States	7.5	Timor-Leste	183.1		
Taiwan, China	7.7	Congo, Dem. Rep.	256.8		
Source: Doing Busines	s database.				

sponsible for following cases from start to finish rather than sending the parties from one court administrator to another. Second, a preliminary hearing clarifies the nature of the dispute so that parties come to the main hearing prepared. In its first year case management has cut Slovenia's average time to resolve disputes by 90 days.

Attorney fees tend to be lower in countries with case management: the average cost of resolving a dispute about a debt is 15% of the debt's value in countries with case management and 29% in countries without, even after controlling for income per capita. This is because cases move faster. Georgia is implementing case man-

agement in 15 pilot courts. In these courts the number of cases pending for more than a year dropped 23% by June 2005 compared with a year earlier. In contrast, the number of such cases fell by 5% in other courts.

Vietnam expedited contract enforcement by 2 months by moving cases to lower jurisdictions. This was accomplished by abolishing a provision mandating that provincial courts hear cases involving more than 50 million dong (\$3,200). Such cases now go to district courts. A similar reform in Lao PDR in 2003 allowed debt collection cases worth less than \$2,500 to be handled in district courts.

#### Cut the number of appeals to the supreme court

Appeals are necessary for fair justice and are allowed in every country. But they needn't automatically go all the way to the supreme court. Such abuse is exemplified in Brazil, where debtors use the tactic to stall enforcement: 88% of judgments in commercial cases are appealed. As a result Brazil's supreme court handles more than 115,000 cases a year. In comparison, the U.S. supreme court takes about 200 cases, as it deals mainly with constitutional issues. Federal circuit courts and state courts of appeal are the main venue for appeals on commercial cases. These intermediate courts are the most important source of due process for litigants. Access to them is generally easy since the grounds for appeal to the supreme court are limited.

The old system in the Czech Republic worked like this: when a debtor appealed the decision of the firstinstance court, the case was sent to an appeals court, which often overruled the decision and sent the case for retrial to the original court. Now the appeals court has expanded authority to issue a final and binding judgement. Fewer cases go to the supreme court. As a result the process is 4 months shorter.

Not everyone has gotten such reforms right. The 2004 civil procedure code in Burkina Faso establishes a stay on the execution of appealed judgments under several conditions. If granted, the stay could last 2 years while the case is sent to the supreme court. This more than doubles the average time to enforce a contract: rather than 446 days, such a case would take more than 1,200. A possible fix is to introduce an appeal bond—money put aside by the debtor until the appeal is considered. Such bonds are used to guarantee that judgments will be satisfied after appeals. The money should be allowed to accumulate interest, as its value may deteriorate quickly in countries with high inflation.

#### Make enforcement competitive

The best way to speed the recovery of overdue debt is by allowing competition in enforcing judgments. Colombia did this in 2003 by scrapping the monopoly of the courts to enforce judges' rulings. Private companies quickly moved into the business. The result: time was cut by nearly 2 months.

Hungary and Slovakia have introduced private enforcement in the past 5 years. In the Netherlands a 2001 reform removed territorial monopolies of private enforcement companies. Now they compete for business nationally. Kazakhstan has done the same, as has Burundi. In Kazakhstan it takes 20 days fewer to recover overdue debt. The effects in Burundi are still unclear, as the new industry is just being created.

# Why reform?

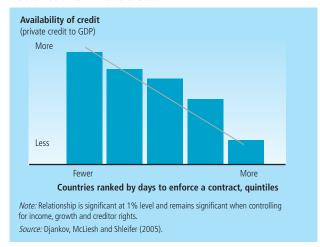
There are several strong arguments for court reform. First, easier contract enforcement is associated with higher bank lending (figure 10.3). Consider Italy. A study of 27 judicial districts found that the average commercial case lasts 53 months, or nearly 4.5 years. This is just over the 1,390 days documented using the *Doing Business* methodology. The delays cause large case backlogs. In efficient judicial districts like Venice, there are 22 cases pending per 1,000 inhabitants. Lending to the private sector is equivalent to 40% of the region's annual income. In Calabria, where the backlog is 50 cases per 1,000 inhabitants, lending is just 10% of the region's income. The price of loans is affected as well. Banks in Italian regions with the shortest court delays extended

loans at 4 percentage points less interest than in regions with the longest delays.

Second, efficient courts increase entry by new firms and hiring by established ones. In Central and Eastern Europe cumbersome court procedures are associated with an 8% reduction in the number of new businesses. They also limit company growth: businesses, that are otherwise similar hire 18% fewer workers in countries with slow contract enforcement.<sup>2</sup>

Third, reform reduces demands on the government budget. For example, Croatia, Poland, Serbia and Montenegro and Slovenia have the most judges and court administrative staff (on a per capita basis) in Europe. These countries also have the most complex court procedures and longest court delays in the region. Simplified con-

FIGURE 10.3 **Better courts—more credit** 



tract enforcement would temper requests for larger court budgets. Dutch and Danish courts, for example, have only a quarter of the judges and administrators used in Croatia on a per capita basis (figure 10.4).

If Bulgaria were to adopt the Estonian process for enforcing contracts, which would imply revising the civil procedure code, a third of its judiciary budget could be reallocated to better uses.<sup>3</sup> An easier judicial process would also bring more cases to the courts, as an estimated

FIGURE 10.5

Fewer procedures—less bribery

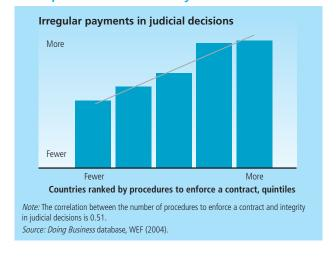
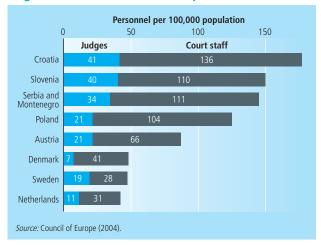


FIGURE 10.4

Large staff numbers in some European courts



\$4 billion in overdue credit is currently handled outside the judicial system. Analysis suggests that in just 5 years such reform might create about 70,000 jobs, since more money would be available for new business activity.

Fourth, the integrity of the judiciary is higher in countries with faster resolution of cases and fewer procedures (figure 10.5). And businesses use courts more if they see value in their dispute resolution services.

Legal experts often argue that stricter procedural requirements lead to more fairness. They do not, at least in developing countries. Procedural complexity makes it difficult for typical businesses to understand the process. As a result they avoid courts in favor of simpler, often informal, alternatives.<sup>4</sup> And countries with more procedures to enforce a contract, such as Egypt, are not the ones where businesses consider the process fairer. Quite the opposite: a World Bank survey of more than 10,000 enterprises in 82 countries shows that fewer procedures are associated with more fairness and impartiality in the legal system.<sup>5</sup> This makes for happier clients and a more credible justice system.

#### **Notes**

- 1. Jappelli, Pagano and Bianco (2005).
- 2 Desai, Gompers and Lerner (2004).
- 3. Dimitrov and Stanchev (2005).
- 4. See recent evidence on Poland in World Bank (2005c).
- 5. Batra, Kaufmann and Stone (2003).

# **Closing a business**

Who is reforming?
What to reform?
Why reform?

"To my friends, everything. To my enemies, the law," says a Brazilian proverb. The case of Engesa shows why. In 1985 the Brazilian manufacturer hit financial difficulties. When its fortunes continued to fall and workers became redundant, there was no cash for severance. Engesa filed for reorganization in 1990. A complicated liquidation trial was launched, with the judge besieged by disputes and appeals. It took more than 2 years just to compile a list of claimants. Fifteen years after the bankruptcy filing, less than half the debts have been resolved.

No more. Brazil passed a new bankruptcy law in 2004. A reorganization procedure gives troubled companies a better chance to stay alive. Creditors have more power to influence the proceedings. Secured creditors enjoy preference over tax claims, and labor claims are limited. The expected time to go through bankruptcy was halved, from 10 years to 5. If Brazil's new law works as a similar law in Spain did, it could inject 204 billion reals into the economy in 6 years. If this money were put to productive uses, more than 400,000 jobs could be saved.

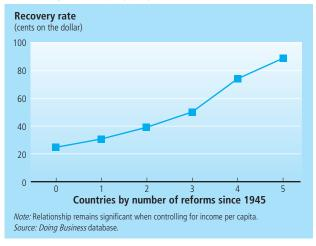
Brazil joins 88 other countries with major reforms to bankruptcy law since World War II. More than half the reforms happened in the past 10 years, and most in rich countries. The reforms have typically worked. Recovery rates for bankruptcy claimants—creditors, workers and government—are significantly higher for the reformers, even controlling for country income levels (figure 11.1). The reason: reformed bankruptcy regimes allow viable businesses to weather a short-term liquidity crisis, and insolvent businesses are rapidly liquidated.

Every country needs effective procedures for closing a failed business or saving a viable one that is experiencing temporary problems. But bankruptcy is not the only solution. In poor countries bankruptcy is rarely used. Rich countries averaged around 10,000 bankruptcy filings between 1999 and 2003. Poor countries, fewer than 50. Cameroon, Georgia and Lao PDR have each seen fewer than 10.

These countries are not short of failed enterprises. But it is naive to expect that complex bankruptcy proceedings will rejuvenate businesses. Even in rich countries rates of successful reorganization, where the business comes out of bankruptcy without changing ownership or management, are low—12% in the United States, 3% in France and 2% in the United Kingdom.<sup>3</sup> Reformers in poor countries would do better to focus on improving foreclosure of secured debt outside of bankruptcy, thus reducing reliance on the courts.

FIGURE 11.1

Reforming bankruptcy pays off



# Who is reforming?

Bankruptcy laws were revamped in 9 countries during 2004. Seven of them—Brazil, Finland, Indonesia, Japan, Portugal, Serbia and Montenegro and Vietnam—passed new bankruptcy acts. But Madagascar and Thailand reduced efficiency with amendments making bankruptcy more complex.

In Portugal a new insolvency code sped proceedings and enlarged creditors' powers. The law provides for a single insolvency proceeding. The judge, administrator and creditors jointly examine the company's prospects and decide whether to pursue liquidation or reorganization. In the old system liquidation and reorganization were pursued through separate channels. The new system expands the range of conditions that trigger proceedings, making it easier to file for bankruptcy. The changes cut 6 months off the time to go through insolvency. Recovery rates, calculated using the *Doing Business* methodology, jumped from 69 cents on the dollar to 75 (figure 11.2).

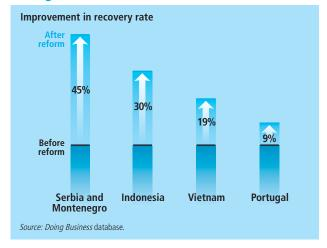
In Serbia and Montenegro recovery rates are expected to jump by 45%—to 29 cents on the dollar—thanks to a new law adopted in August 2004. Under the old laws few private companies went through bank-ruptcy proceedings, because that could take up to 12 years. The new law sets strict time limits: parties have 5 days to raise objections to the resolution, appeals must be made within 8 days after the ruling, and the court has 30 days to issue a decision on an appeal. The changes will cut the time to an estimated 1.5 years.

East Asia saw the most reform. Indonesia and Vietnam clarified and improved their bankruptcy laws. Indonesia's new law gives more precise definitions and codifies case law. Creditors now have expanded powers to file and vote on reorganization plans. *Doing Business* respondents estimate that the time to resolve bankruptcy has fallen by 6 months, increasing recovery from 10 cents on the dollar to 13.

Vietnam's 1993 bankruptcy law had been rarely used in the past dozen years. Only 45 businesses were declared bankrupt, and many of those were state owned. The 2004 law makes it easier to file for bankruptcy. Only one condition is required: that a business be unable to pay a due debt on request. Before, the business also had to suffer losses for 2 years and attempt reorganization. Another change: secured creditors' claims rank ahead of those of the tax office. The reforms are expected to cut 6 months off the process. And recovery rates have

FIGURE 11.2

Making exit easier in 2004



increased from 16 cents on the dollar to 19.

Japan's reforms sped bankruptcy by allowing more companies to file in the better-equipped Tokyo and Osaka courts and permitting the liquidator to sell assets free of other claims. Before, consent of all creditors was required to sell assets, delaying the process. Finland improved efficiency by abolishing a 3-stage appointment of the administrator. But costs rose slightly because powers were transferred from the court to the (more expensive) administrator. Both countries changed the priority order of claimants. Japan now favors the bankruptcy trustee, taxes and employees. Finland favors secured creditors.

Some reforms were for the worse. A common tactic for delaying the bankruptcy process is to appeal: Thailand made it easier for debtors to use and abuse the appeals process. It abolished a 1999 provision that limited interlocutory appeals—appeals of decisions during the trial—as well as appeals on reorganization. On the bright side the reforms reduced asset collection fees, cutting costs by 2%. Madagascar—the only African reformer—also went backward, introducing complex reorganization provisions in a country that has had only a handful of bankruptcies. Delays increased.

Another dozen countries made minor changes. FYR Macedonia streamlined asset auction procedures and will introduce a new bankruptcy law in 2006. Burkina Faso increased the number of judges and cut the backlog of bankruptcy cases. In Bosnia and Herzegovina only 8 months of salary now take priority over secured creditors. Before the reform all salaries owed had priority. Chile, Italy and Slovakia adopted changes that will come into effect in late 2005.

#### What to reform?

Bankruptcy is hopelessly inefficient in most countries. Claims are eroded by long delays, by high costs and by laws that either kill viable businesses or keep unviable ones alive. On average, only 32 cents of every dollar owed creditors, workers, tax agencies and other claimants are available for distribution. South Asian countries have the worst recovery rate, averaging 17 cents, followed by African countries with 27 cents. Only in the OECD and some middle-income economies can creditors recover half or more of overdue debt (table 11.1).

Poor countries can most easily boost recovery rates by improving foreclosure processes. For middle-income countries, speeding liquidation should be the priority. Other helpful reforms: providing specialized expertise, limiting appeals, reducing court powers and paying administrators for maximizing the estate value. These were discussed in earlier editions of *Doing Business*. Reforms can also:

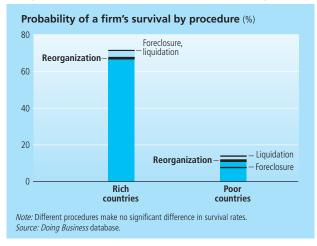
- Encourage continuous operation of viable businesses.
- · Set up creditors' committees.
- · Give entrepreneurs a chance for a fresh start.

# Encourage continuous operation of viable businesses

Efficient bankruptcy laws break up unviable firms and save viable ones. In the hope of keeping viable firms alive, more than 60 countries have adopted reorganization laws in the past 25 years. But adopting reorganization is not the same thing as helping distressed businesses restructure their finances and operations.

FIGURE 11.3

Reorganization does not mean viable businesses get saved



Albania's reorganization procedure has not preserved a single viable business. And countries in which *Doing Business* respondents indicate that a firm will go through reorganization proceedings are no more likely to save viable firms (figure 11.3). Procedures such as Algeria's, Ecuador's and, until 2004, Vietnam's—which require attempts at reorganization before liquidation—seldom keep a viable firm in operation.

TABLE 11.1			
Where is ban least?	nkruptcy the most e	fficient—and wher	e the

_				,			,
T	I	m	e	(	ve	a	rs

Least		Most	
Ireland	0.4	Philippines	5.7
Japan	0.6	Belarus	5.8
Canada	0.8	Turkey	5.9
Singapore	0.8	Angola	6.2
Taiwan, China	0.8	Oman	7.0
Belgium	0.9	Mauritania	8.0
Finland	0.9	Czech Republic	9.2
Norway	0.9	Brazil	10.0
Spain	1.0	Chad	10.0
United Kingdom	1.0	India	10.0

# Cost (% of estate)

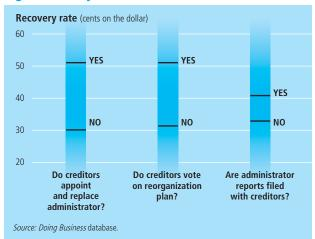
Least		Most	
Colombia	1.0	Albania	38
Kuwait	1.0	Dominican Republic	38
Netherlands	1.0	Philippines	38
Norway	1.0	Venezuela	38
Singapore	1.0	Guyana	42
Belgium	3.5	Sierra Leone	42
Canada	3.5	Ukraine	42
Finland	3.5	Chad	63
Japan	3.5	Central African Republic	76
Taiwan, China	3.5	Lao PDR	76

#### Recovery rate (cents on the dollar)

Highest		Lowest	
Japan	92.6	Haiti	2.9
Singapore	91.3	Niger	2.6
Norway	91.1	Zimbabwe	2.1
Canada	90.1	Congo, Dem. Rep.	1.6
Taiwan, China	89.4	Angola	0.6
Finland	89.0	Brazil	0.5
Ireland	88.0	Timor-Leste	0.0
Netherlands	86.7	Lao PDR	0.0
Belgium	86.6	Central African Republic	0.0
United Kingdom	85.3	Chad	0.0
Source: Doing Business	database.		

FIGURE 11.4

Higher recovery with creditor involvement




Foreclosures and liquidations, by contrast, can keep businesses in operation. Foreclosure often leads to the sale of the entire firm to new owners, who keep it running as a going concern. And even in liquidation the firm can keep operating, as in Botswana, Denmark, Poland and Sweden. Creditors win, because saving viable firms yields higher recovery. Workers win too, because they keep their jobs.

There are better ways than reorganization to save viable firms. First, don't require interruption of business operations. Twenty-five countries require firms to discontinue operations once the bankruptcy petition is approved. Second, keep the bankruptcy process moving. By the time companies are in their third year of bankruptcy, the chance of surviving is slim. Short processes help maximize the value of the estate. Long ones often lead to the stripping of enterprise assets.

Brazil's new law encourages going-concern sales at the beginning of liquidation and allows buyers to take assets free of tax and labor liabilities. Previously asset sales could start only after liquidation proceedings ended, and they were subject to existing claims. Other reforms also help. One is allowing the administrator to rescind or compel performance on contracts. Another: letting the business obtain fresh loans that have priority for the lender—which could increase the chance of survival from 22% to 38%. And yet another: allowing management to dismiss employees during the bankruptcy process to help keep the company going. Many jobs will be saved if a viable business can continue operating. The benefits are large. Countries that keep viable firms alive have recovery averaging 59 cents on the dollar. Those that don't, 21 cents.

FIGURE 11.5

How to discourage entrepreneurs: penalize the honest ones



# Set up creditors' committees

Finland's reforms gave creditors the right to set up a creditors' committee that advises the administrator. This is obligatory for large estates. Six of the other 8 reformers expanded the powers of creditors. Doing so is associated with higher recovery rates (figure 11.4). The reason is that such reforms align the incentives of creditors with reorganizing viable firms and closing down unviable ones. When creditors participate in decisions, proceedings tend to maximize recovery. And when creditors have the right to choose which bankruptcy procedure to follow—reorganization or liquidation—they opt for reorganization only when the chances of successful recovery are high.

Other countries are recognizing the benefits of involving creditors. Chile's reforms in May 2005 authorized creditors—rather than the courts—to appoint the trustee. Slovakia's upcoming bankruptcy law does the same. Indonesia's reform gives secured creditors the right to vote in reorganization. And Brazil's also brings secured creditors into the voting on reorganization proceedings.

# Give entrepreneurs a chance for a fresh start

In Greece bankrupt entrepreneurs lose their trading license. A Lithuanian entrepreneur may face criminal penalties even in the absence of fraud. Such measures are common. In two-thirds of countries managers of bankrupt firms can be punished for negligence even if there is no fraud (figure 11.5). In 39% of countries managers can be barred from taking corporate positions. The ban lasts an average of 4 years. In Chad and Lebanon it lasts 10.

Such measures discourage the use of bankruptcy. And they dampen entrepreneurship: studies in the United States show that entrepreneurs try several business ideas before succeeding. Punishing fraud is justified, but bankruptcy is different. An entrepreneur can have bad luck or make mistakes. Bankrupt debtors face stigma anyway. Why compound it with legal penalties?

Reforming such penalty provisions in bankruptcy laws has been popular. Madagascar's new law separates

management sanction from liquidation. Previously they were one and the same, whether or not there was fraud. Thailand's 2004 reform distinguishes fraudulent bankrupts from those in good faith. In Poland before 2003, bankrupt entrepreneurs were automatically banned from getting a fresh start for 5 years. Now it could be for 3–10 years, but only if the court decides the case involves fraud. The United Kingdom's Enterprise Act of 2002 removed automatic penalties on bankrupt debtors.

# Why reform?

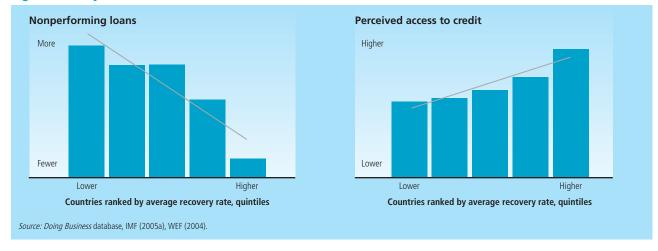
Bottlenecks in bankruptcy cut the amount that claimants can recover.<sup>4</sup> In countries where bankruptcy is used, this is a strong deterrent to investment. Access to credit shrinks. And nonperforming loans and financial risk rise because creditors cannot recover overdue loans (figure 11.6). Even in poor countries, where bankruptcy is rarely used, efficient laws can serve as a threat and encourage debtors to negotiate and restructure outside of bankruptcy. In Egypt an estimated 95% of bankruptcy

filings are made to speed informal workouts and enforcement.<sup>5</sup>

Easier exit means easier entry. Bankruptcy laws can also encourage entrepreneurs. One study shows that reforms to encourage a fresh start have raised rates of entrepreneurship by 8–9%. The freedom to fail, and to do so through an efficient process, puts people and capital to its most effective use. The result is more productive businesses, and more jobs.

FIGURE 11.6

Higher recovery—fewer defaults, fewer credit constraints



#### **Notes**

- Gazeta Mercantil (Brazil), "New Bankruptcy Law Could Inject R\$204 bn," June 2, 2005.
- 2. Azar and Lu (2004).
- 3. Couwenberg (2001).

- 4. World Bank (2004a) and Franks and Loranth (2005).
- 5. Data from Doing Business local partners.
- 6. Armour and Cumming (2005).

# References

- Acemoglu, Daron. 2001. "Credit Market Imperfections and Persistent Unemployment." *European Economic Review* 45 (4–6): 665–79.
- Alavi, Hamid. 2004. "Good Practice in Trade Facilitation: Lessons from Tunisia." PREM Economic Policy Note 89. World Bank, Washington, D.C.
- Alesina, Alberto, Silvia Ardagna, Giuseppe Nicoletti and Fabio Schiantarelli. 2003. *Regulation and Investment*. NBER Working Paper 9560. Cambridge, Mass.: National Bureau of Economic Research.
- Alm, James, Patricia Annez and Arbind Modi. 2004. "Stamp Duties in Indian States: A Case for Reform." Policy Research Working Paper 3413. World Bank, Washington, D.C.
- Angrist, Joshua, and Adriana Kugler. 2003. "Protective or Counter-Productive? Labor Market Institutions and the Effect of Immigration on EU Natives." *Economic Journal* 113 (488): 302–31.
- Armour, John, and Douglas Cumming. 2005. "Bankruptcy Law and Entrepreneurship." University of Cambridge Centre for Business Research Working Paper 300.
- Avery, Robert, Paul Calem and Glenn Canner. 2004. "Credit Report Accuracy and Access to Credit." *Federal Reserve Board Bulletin* (summer): 297–322.
- Azar, Ziad Raymond, and Marcelo Lu. 2004. "Comparing the Old and New Brazilian Bankruptcy Law." Inter-American Trade Report 12(3).
- Batra, Geeta, Daniel Kaufmann and Andrew Stone. 2003. *Investment Climate around the World: Voices of the Firms from the World Business Environment Survey.* Washington, D.C.: World Bank.
- Berglof, Erik, and Stijn Claessens. 2004. "Enforcement and Corporate Governance." Policy Research Working Paper 3409. World Bank, Washington, D.C.
- Bertrand, Marianne, and Francis Kramarz. 2002. "Does Entry Regulation Hinder Job Creation? Evidence from the French Retail Industry." *Quarterly Journal of Economics* 117 (4): 1369–413.

- Bhagwati, Jagdish. 2004. *In Defense of Globalization*. Oxford: Oxford University Press.
- Bird, Richard. 2003. "Administrative Dimensions of Tax Reform." Draft module prepared for course on Practical Issues of Tax Policy in Developing Countries, World Bank, Washington, D.C., April 28–May 1.
- Bird, Richard, and Oliver Oldman. 2000. "Improving Taxpayer Service and Facilitating Compliance in Singapore." PREM Note 48. World Bank, Poverty Reduction and Economic Management Network, Washington, D.C. http://www1 .worldbank.org/prem/PREMNotes/premnote 48.pdf.
- Black, Bernard. 2001. "The Legal and Institutional Preconditions for Strong Securities Markets." UCLA Law Review 48 (3): 781–855.
- Blanchard, Olivier, and Thomas Philippon. 2004. "The Quality of Labor Regulations and Unemployment." Massachusetts Institute of Technology, Department of Economics, Cambridge, Mass.
- Blanchard, Olivier, and Pedro Portugal. 1998. What Hides Behind an Unemployment Rate: Comparing Portuguese and U.S. Unemployment. NBER Working Paper 6636. Cambridge, Mass.: National Bureau of Economic Research.
- Bolaky, Bineswaree, and Caroline Freund. 2004. "Trade, Regulations, and Growth." Policy Research Working Paper 3255. World Bank, Washington, D.C.
- Botero, Juan, Simeon Djankov, Rafael La Porta, Florencio López-de-Silanes and Andrei Shleifer. 2004. "The Regulation of Labor," *Quarterly Journal of Economics* 119 (4): 1339–82.
- Burns, Tony. 2005. "Registering Property: Country Case Studies of Reform in Armenia, Ghana, New Zealand, Peru, Thailand." Working paper. World Bank Group, Private Sector Development Vice Presidency, Monitoring, Analysis and Policy Unit, Washington, D.C.
- Caballero, Ricardo, Kevin Cowan, Eduardo Engel and Alejandro Micco. 2005. "Effective Labor Regulation and Microeconomic Flexibility." MIT Department of Economics

- Working Paper 04-30. Massachusetts Institute of Technology, Cambridge, Mass.
- Chaves, Rodrigo, Nuria de la Peña and Heywood Fleisig. 2004. "Secured Transactions Reform: Early Results from Romania." CEAL Issues Brief. Center for the Economic Analysis of Law, Washington, D.C.
- Council of Europe. 2004. "European Judicial Systems 2002." European Commission for the Efficiency of Justice, Strasbourg.
- Couwenberg, Oscar. 2001. "Survival Rates in Bankruptcy Systems: Overlooking the Evidence." *European Journal of Law and Economics* 12 (3): 253–73.
- Davydenko, Sergei, and Julian Franks. 2005. "Do Bankruptcy Codes Matter? A Study of Defaults in France, Germany and the UK." Finance Working Paper 89. European Corporate Governance Institute, Brussels.
- de Soto, Hernando. 2000. *The Mystery of Capital*. New York: Basic Books.
- De Wulf, Luc. 2004. "Ghana." In Luc De Wulf and José B. Sokol, eds., *Customs Modernization Initiatives: Case Studies*. Washington, D.C.: World Bank.
- Deininger, Klaus. 2003. *Land Policies for Growth and Poverty Reduction*. World Bank Policy Research Report. New York: Oxford University Press.
- Desai, Mihir A., C. Fritz Foley and James R. Hines Jr. 2004. "Foreign Direct Investment in a World of Multiple Taxes." *Journal of Public Economics* 88: 2727–44.
- Desai, Mihir, Paul Gompers and Josh Lerner. 2004. "Institutions, Capital Constraints and Entrepreneurial Firm Dynamics: Evidence from Europe." Harvard Business School, Cambridge, Mass.
- Dimitrov, Martin, and Krasen Stanchev. 2005. "Privatizing Enforcement." *Economic Policy Brief* 8 (213): 3–8.
- Djankov, Simeon, Rafael La Porta and Andrei Shleifer. 2005. "The Law and Economics of Self-Dealing." Harvard University, Department of Economics, Cambridge, Mass.
- Djankov, Simeon, Caralee McLiesh and Rita Ramalho. 2004. "Regulation and Growth." Working paper. World Bank Group, Private Sector Development Vice Presidency, Monitoring, Analysis and Policy Unit, Washington, D.C.
- Djankov, Simeon, Caralee McLiesh and Andrei Shleifer. 2005. Private Credit in 129 Countries. NBER Working Paper 11078. Cambridge, Mass.: National Bureau of Economic Research.
- Djankov, Simeon, Rafael La Porta, Florencio López-de-Silanes and Andrei Shleifer. 2002. "The Regulation of Entry." *Quarterly Journal of Economics* 117 (1): 1–37.
- ——. 2003. "Courts," Quarterly Journal of Economics, 118 (2): 453–517.
- Dreher, Axel, Christos Kotsogiannis and Steve McCorriston. 2004. "Corruption around the World: Evidence from a Structural Model." University of Exeter, Department of Economics.
- 2005. "How Do Institutions Affect Corruption and the Shadow Economy?" University of Exeter, Department of Economics.
- Dulleck, Uwe, Paul Frijters and Rudolf Winter-Ebmer. 2003. "Reducing Start-Up Costs for New Firms: The Double

- Dividend on the Labor Market." IZA Discussion Paper 923. Institute for the Study of Labor, Bonn.
- Ebell, Monique, and Christian Haefke. 2003. "Product Market Deregulation and Labor Market Outcomes." IZA Discussion Paper 957. Institute for the Study of Labor, Bonn.
- Engelschalk, Michael. 2004. "Creating a Favorable Tax Environment for Small Business." In James Alm, Jorge Martinez-Vazquez and Sally Wallace, eds., *Taxing the Hard to Tax: Lessons from Theory and Practice*. Boston: Elsevier.
- Engen, Eric, and Jonathan Skinner. 1996. "Taxation and Economic Growth." *National Tax Journal* 49 (4): 617–42.
- EU (European Union). 2004. Facing the Challenge: The Lisbon Strategy for Growth and Employment. Brussels.
- European Council. 1997. Council Directive 96/97/EC. Official Journal of the European Community 46, 17.2.1997.
- Feder, Gershon. 2002. "The Intricacies of Land Markets: Why the World Bank Succeeds in Economic Reform through Land Registration and Tenure Security." Paper presented at the Conference of the International Federation of Surveyors, Washington, D.C., April 19–26.
- FIAS (Foreign Investment Advisory Service). 2002. Administrative Barriers to Investment in Latvia. Washington, D.C.: World Bank.
- ——. 2004. Administrative Barriers to Investment in the Russian Federation. Washington, D.C.: World Bank.
- Field, Erica. 2002. "Entitled to Work: Urban Property Rights and Labor Supply in Peru." Princeton Law & Public Affairs Working Paper 02-1. Princeton University, Princeton, N.J.
- ——. 2004. "Property Rights, Community Public Goods, and Household Time Allocation in Urban Squatter Communities." *William and Mary Law Review* 45 (3): 837–87.
- Fields, Gary, Paul L. Cichello, Marta Menendez and David Newhouse. 2002. "Household Income Dynamics: A Four-Country Study." *Journal of Development Studies* 40(2).
- Fjeldstad, Odd-Helge, and Lise Rakner. 2003. *Taxation and Tax Reforms in Developing Countries: Illustrations from Sub-Saharan Africa*. CMI Report R 2003: 6. Bergen, Norway: Chr. Michelsen Institute.
- Fonseca, Raquel, Paloma Lopez-Garcia and Christopher Pissarides. 2001. "Entrepreneurship, Start-Up Costs and Employment." *European Economic Review* 45 (4–6): 692–705.
- Franks, Julian, and Gyongyi Loranth. 2005. "A Study of Inefficient Going Concerns in Bankruptcy." CEPR Discussion Paper 5035. Centre for Economic Policy Research, London.
- Freund, Caroline. 2000. "Multilateralism and the Endogenous Formation of Preferential Trade Agreements." *Journal of International Economics* 52 (2): 359–76.
- Goolsbee, Austan. 2002. The Impact and Inefficiency of the Corporate Income Tax: Evidence from State Organizational Form Data. NBER Working Paper 9141. Cambridge, Mass.: National Bureau of Economic Research.
- Goorman, Adrien. 2004. "Peru." In Luc De Wulf and José B. Sokol, eds., *Customs Modernization Initiatives: Case Studies*. Washington, D.C.: World Bank.
- Gropp, Reint, J. Karl Scholz and Michelle White. 1997. "Personal Bankruptcy and Credit Supply and Demand." *Quarterly Journal of Economics* 112: 217–52.

- Hausman, Warren, Uma Subramanian and Hau Lee. 2005. "The Role of Logistics and Supply Chain Indicators on Trade Competitiveness." World Bank, Investment Climate Department, Washington, D.C.
- Heckman, James, and Carmen Pagés, eds. 2004. Law and Employment: Lessons from Latin America and the Caribbean. Chicago: University of Chicago Press for National Bureau of Economic Research.
- Holmes, Thomas. 1998. "The Effect of State Policies on the Location of Manufacturing: Evidence from State Borders." *Journal of Political Economy* 106 (4): 667–705.
- Hummels, David. 2001. "Toward a Geography of Trade Costs." Purdue University, Department of Economics, West Lafayette, Ind.
- Ibbotson, Roger, Laurence Siegel and Kathryn Love. 1985. "World Wealth: Market Values and Returns." *Journal of Portfolio Management* 12 (1): 4–23.
- ILO (International Labour Organization). (1998, 2000, 2001, 2002, 2003). *ILO Declaration on Fundamental Principles and Rights at Work*. Geneva.
- ——. 2004. *Household Labour Force Survey in Turkey*. Geneva. ILO (International Labour Organization). 2005. Laborsta database at http://laborsta.ilo.org. Visited July 2005.
- IMF (International Monetary Fund). 2005a. *International Financial Statistics*. Washington, D.C.
- ——. 2005b. *Government Finance Statistics*. International Monetary Fund, Washington, D.C.
- Iradian, Garbis. 2005. "Inequality, Poverty and Growth: Cross-Country Evidence." IMF Working Paper WP/05/28. International Monetary Fund, Washington, D.C.
- Ivanova, Anna, Michael Keen and Alexander Klemm. 2005. "The Russian Flat Tax Reform." IMF Working Paper WP/05/16. International Monetary Fund, Washington, D.C.
- Jappelli, Tullio, Marco Pagano and Magda Bianco. 2005. "Courts and Banks: Effects of Judicial Enforcement on Credit Markets." Journal of Money, Credit and Banking 37 (2): 223–44.
- Kagame, Paul. 2002. Remarks by the President of the Republic of Rwanda at the occasion marking the fifth anniversary of the Rwandan bar association, Kigali, November 9.
- King, Robert, and Ross Levine. 1993. "Finance and Growth: Schumpeter Might Be Right." *Quarterly Journal of Economics* 108 (3): 717–37.
- La Porta, Rafael, Florencio López-de-Silanes and Andrei Shleifer. Forthcoming. "What Works in Securities Laws?" *Journal of Finance*.
- La Porta, Rafael, Florencio López-de-Silanes, Andrei Shleifer and Robert Vishny. 1997. "Legal Determinants of External Finance." *Journal of Finance* 52 (3): 1131–50.
- ——. 1998. "Law and Finance." *Journal of Political Economy*, 106 (6): 1113–55.
- Lee, Young, and Roger Gordon. 2004. "Tax Structure and Economic Growth." University of California at San Diego, Department of Economics. http://www.econ.ucsd.edu/%7Erogordon/papers.html.

- Lerner, Josh, and Antoinette Schoar. 2005. "Does Legal Enforcement Affect Financial Transactions? The Contractual Channel in Private Equity." *Quarterly Journal of Economics* 120 (1): 223–46.
- Loayza, Norman, Ana Maria Oviedo and Luis Serven. 2004. "Regulation and Macroeconomic Performance." Policy Research Working Paper 3469. World Bank, Washington, D.C.
- Love, Inessa, and Nataliya Mylenko. 2003. "Credit Reporting and Financing Constraints." Policy Research Working Paper 3142. World Bank, Washington, D.C.
- Meadows, Pamela. 2003. "Retirement Ages in the UK: A Review of the Literature." Employment Relations Research Series 18. U.K. Department of Treasury and Industry, London.
- Micco, Alejandro, and Carmen Pagés. 2004. "Employment Protection and Gross Job Flows: A Difference-in-Difference Approach." Research Department Working Paper 505. Inter-American Development Bank, Washington, D.C.
- Miller, William, and Nadia Balgobin. 2002. "Overcoming the Ethics Crisis: Société Générale de Surveillance." *International Business Ethics Institute Magazine* 5 (1): 5–9.
- Moore, David. 2005. "Slovakia's 2004 Tax and Welfare Reforms." IMF Working Paper WP/05/133. International Monetary Fund, Washington, D.C.
- Mwangi, Anthony. 2004. "Mozambique." In Luc De Wulf and José B. Sokol, eds., *Customs Modernization Initiatives: Case Studies*. Washington, D.C.: World Bank.
- Narayan, Deepa, with Raj Patel, Kai Schafft, Anne Rademacher and Sarah Koch-Schulte. 2000. *Voices of the Poor: Can Anyone Hear Us?* New York: Oxford University Press.
- Netherlands, Ministry of Finance. 2005. Reducing Administrative Burdens: Now Full Steam Ahead. The Hague.
- Neumark, David, and William Wascher. 2004. "Minimum Wages, Labor Market Institutions, and Youth Employment: A Cross-National Analysis." *Industrial and Labor Relations Review* 57 (2): 223–48.
- Pierre, Gaelle, and Stefano Scarpetta. Forthcoming. "Employment Protection: Do Firms' Perceptions Match with Legislation?" *Economic Letters*.
- Qian, Jun, and Philip Strahan. 2005. How Law and Institutions Shape Financial Contracts: The Case of Bank Loans. NBER Working Paper 11052. Cambridge, Mass.: National Bureau of Economic Research.
- Saavedra, Jaime, and Máximo Torero. 2004. "The Effect of Job Security Regulations on Labor Market Flexibility: Evidence from the Colombian Labor Market Reform." In James Heckman and Carmen Pagés, eds., Law and Employment: Lessons from Latin America and the Caribbean. Chicago: University of Chicago Press for National Bureau of Economic Research.
- Schneider, Friedrich. 2005. "The Informal Sector in 145 Countries," University of Linz, Department of Economics.
- Shleifer, Andrei, and Daniel Wolfenzon. 2002. "Investor Protection and Equity Markets." *Journal of Financial Economics* 66 (1): 3–27.
- Slemrod, Joel. 1995. "What Do Cross-Country Studies Teach about Government Involvement, Prosperity, and Economic Growth?" *Brookings Papers on Economic Activity*, no. 2: 373–431.

- Slovak Statistical Office. 2005. *Labour Force Survey*. Bratislava. Subramanian, Uma, and William Anderson. 2005. "Are We There Yet? The Impact of Logistics Time on Trade." World Bank, Investment Climate Department, Washington, D.C.
- Svensson, Jakob. 2003. "Who Must Pay Bribes and How Much? Evidence from a Cross-Section of Firms." *Quarterly Journal of Economics* 118 (1): 207–30.
- Tan Chee-Wee, Pan Shan-Ling, and Eric T. K. Lim. 2005. "Towards the Restoration of Public Trust in Electronic Governments: A Case Study of the E-Filing System in Singapore." In *Proceedings of the 38th Hawaii International Conference on System Sciences*. http://csdl2.computer.org/comp/proceedings/hicss/2005/2268/05/22680126c.pdf.
- Tanzi, Vito, and Howell Zee. 2000. "Tax Policy for Emerging Markets: Developing Countries." IMF Working Paper WP/00/35. International Monetary Fund, Washington, D.C.
- UNCTAD (United Nations Conference on Trade and Development). 2004. *Handbook of Statistics 2004*. Geneva.
- UNDP (United Nations Development Programme). 2004. *Human Development Report 2004*. New York: Oxford University Press.

- Velchev, Milen. 2005. "On the Occasion of Signing a New Contract with Crown Agents." Bulgaria, Ministry of Finance, Press Office, Sofia.
- World Bank. 1991. Lessons of Tax Reform. Washington, D.C.
- ——. 2003. Doing Business in 2004: Understanding Regulation. Washington, D.C.
- ——. 2004a. Doing Business in 2005: Removing Obstacles to Growth. Washington, D.C.
- ——. 2004b. *Improving Enterprise Performance and Growth in Tanzania*. Washington, D.C.
- ——. 2005a. "Aide Memoire: Judicial Reform Project in Armenia." Europe and Central Asia Region, Poverty Reduction and Economic Management, Washington, D.C.
- ——. 2005b. Old Age Income Support in the 21st Century. Washington, D.C.
- ———. 2005c. "Poland: Legal Barriers to Contract Enforcement." Private Sector Development Vice Presidency, Foreign Investment Advisory Service, Washington, D.C.
- —. 2005d. World Development Indicators 2005. Washington, D.C.
- WEF (World Economic Forum). 2004. Global Competitiveness Report 2004/2005. Geneva.

# **Data notes**

Economy characteristics
Starting a business
Dealing with licenses
Hiring and firing workers
Registering property
Getting credit

Protecting investors
Paying taxes
Trading across borders
Enforcing contracts
Closing a business

The indicators presented and analyzed in Doing Business measure government regulation and the protection of property rights—and their effect on businesses, especially small and medium-size domestic firms. First, the indicators document the degree of regulation, such as the number of procedures to start a business or register commercial property. Second, they gauge regulatory outcomes, such as the time and cost to enforce a contract, go through bankruptcy or trade across borders. Third, they measure the extent of legal protections of property, for example, the protections of investors against looting by the company directors or the scope of assets that can be used as collateral according to secured transactions laws. Fourth, they measure the flexibility of employment regulation. Finally, a new set of indicators documents the tax burden on businesses. The data for all sets of indicators in Doing Business in 2006 are for January 2005.

Based on the study of laws and regulations—with input and verification by more than 3,500 government officials, lawyers, business consultants, accountants and other professionals routinely administering or advising on legal and regulatory requirements—the Doing Business methodology offers several advantages. It uses factual information about what laws and regulations say and allows for multiple interactions with local respondents to clarify potential misinterpretations of questions. Having representative samples of respondents is not an issue, as the texts of the relevant laws and regulations are collected and answers checked for accuracy. The methodology is inexpensive, so data can be collected in a large sample of economies—155 published in Doing Business in 2006. Because the same standard assumptions are applied in the data collection, which is transparent and easily replicable, comparisons and benchmarks are valid across countries. And the data not only highlight the extent of obstacles but also help identify their source, supporting policy-makers in designing reform.

The Doing Business methodology has 4 limitations that should be considered when interpreting the data. First, in many cases the collected data refer to businesses in the country's most populous city and may not be representative of regulatory practices in other parts of the country. Second, the data often focus on a specific business form—a limited liability company of a specified size—and may not be representative of the regulation on other businesses, for example, sole proprietorships. Third, the measures of time involve an element of judgment by the expert respondents. Therefore, if sources indicate different estimates, the time indicators reported in Doing Business represent the median values of several responses given under the assumptions of the case study. Fourth, the methodology assumes that the business has full information on what is required and does not waste time in completing procedures. In practice, completing a procedure may take longer if the business lacks information or is unable to follow up promptly.

Questions on the methodology and challenges to data may be submitted through the "Ask a Question" function on the *Doing Business* website at http://www.doingbusiness.org. Updated indicators, as well as any revisions of or corrections to the printed data, are posted on the website. Since the publication of last year's report, 26 complaints on data have been received. In 4 instances data were corrected as a result of these complaints: the number of procedures and time to start a business in Burkina Faso, the cost of registering property in Senegal, the time to go through bankruptcy in Switzerland and the time and cost to go through bankruptcy in Russia. In 22 other cases past data were corrected during the updating of the indicators for this year's report.

## **Economy characteristics**

#### Region and income group

Doing Business uses the World Bank regional and income group classifications, available at http://www.worldbank.org/data/countryclass/countryclass.html. Throughout the report the term *rich economies* refers to the high-income group, *middle income economies* to the upper-middle-income group and *poor economies* to the lower-middle-income and low-income groups.

Doing Business in 2006 reports 2004 income per capita, as published in the World Bank's World Development Indicators 2005. Income is calculated using the Atlas method (current US\$). For cost indicators expressed as a percentage of income per capita, 2004 GNI in local currency units, as reported in World Development Indicators 2005, is used as the denominator.

Gross national income (GNI) per capita

#### **Population**

*Doing Business in 2006* reports midyear 2004 population statistics as published in *World Development Indicators 2005*.

## Starting a business

Doing Business records all generic procedures that are officially required for an entrepreneur to start up an industrial or commercial business. These include obtaining all necessary licenses and permits and completing any required notifications, verifications or inscriptions with relevant authorities. After a study of laws, regulations and publicly available information on business entry, a detailed list of procedures, time, cost and paid-in minimum capital requirements is developed. Subsequently, local incorporation lawyers and government officials complete and verify the data on applicable procedures, the time and cost of complying with each procedure under normal circumstances and the paid-in minimum capital. On average 4 law firms participate in each country. Information is also collected on the sequence in which procedures are to be completed and whether procedures may be carried out simultaneously. It is assumed that any required information is readily available and that all government and nongovernment agencies involved in the start-up process function efficiently and without corruption. If answers by local experts differ, inquiries continue until the data are reconciled.

To make the data comparable across countries, several assumptions about the business and the procedures are used.

# Assumptions about the business

The business:

- Is a limited liability company. If there is more than one type of limited liability company in the country, the most popular limited liability form among domestic firms is chosen. Information on the most popular form is obtained from incorporation lawyers or the statistical office.
- · Operates in the country's most populous city.
- Is 100% domestically owned and has 5 owners, none of whom is a legal entity.
- Has start-up capital of 10 times income per capita at the end of 2004, paid in cash.
- Performs general industrial or commercial activities, such as the production or sale of products or services to the public. It does not perform foreign trade activities and

- does not handle products subject to a special tax regime, for example, liquor or tobacco. The business is not using heavily polluting production processes.
- Leases the commercial plant and offices and is not a proprietor of real estate.
- Does not qualify for investment incentives or any special benefits.
- Has up to 50 employees 1 month after the commencement of operations, all of them nationals.
- Has a turnover at least 100 times income per capita.
- · Has a company deed 10 pages long.

#### Assumptions about procedures

- A procedure is defined as any interaction of the company founder with external parties (government agencies, lawyers, auditors, notaries). Interactions between company founders or company officers and employees are not considered separate procedures.
- The founders complete all procedures themselves, without middlemen, facilitators, accountants or lawyers, unless the use of such a third party is mandated by law.
- Procedures that are not required by law for starting a business are ignored. For example, obtaining exclusive rights over the company name is not counted in a country where businesses may use a number as identification.
- Shortcuts are counted only if they fulfill 3 criteria: they are legal, they are available to the general public, and avoiding them causes substantial delays.
- Only procedures required of all businesses are covered. Industry-specific procedures are excluded. For example, procedures to comply with environmental regulations are included only when they apply to all businesses.
- Procedures that the company undergoes to connect to electricity, water, gas and waste disposal services are not included unless they entail inspections required before starting operations.

#### Time

Time is recorded in calendar days. It is assumed that the minimum time required for each procedure is 1 day. Time cap-

tures the median duration that incorporation lawyers indicate is necessary to complete a procedure. If a procedure can be accelerated for an additional cost, the fastest procedure is chosen. It is assumed that the entrepreneur does not waste time and commits to completing each remaining procedure without delay. The time that the entrepreneur spends on gathering information is ignored. It is assumed that the entrepreneur is aware of all entry regulations and their sequence from the beginning.

#### Cost

The text of the company law, the commercial code and specific regulations and fee schedules are used as sources for calculating the cost of start-up. If there are conflicting sources and the laws are not clear, the most authoritative source is used. The constitution supersedes the company law, and the law prevails over regulations and decrees. If conflicting sources are of the same rank, the source indicating the most costly procedure is used, since an entrepreneur never second-guesses a government official. In the absence of fee schedules, a government officer's estimate is taken as an official source.

In the absence of a government officer's estimate, estimates of incorporation lawyers are used. If several incorporation lawyers provide different estimates, the median reported value is applied. In all cases the cost excludes bribes.

# Paid-in minimum capital requirement

The paid-in minimum capital requirement reflects the amount that the entrepreneur needs to deposit in a bank before registration starts. This amount is typically specified in the commercial code or the company law. Many countries require paid-in capital but allow businesses to pay only a part of it before registration, with the rest to be paid after the first year of operation. In Mozambique in January 2005, for example, the minimum capital requirement for limited liability companies was 1,500,000 meticais, of which half was payable before registration. In the Philippines the minimum capital requirement was 5,000 pesos, but only a quarter needed to be paid before registration.

This methodology was originally developed in Djankov and others (2002) and is adopted here with minor changes.

# **Dealing with licenses**

Doing Business records all procedures required for a business in the construction industry to build a standardized warehouse. These include obtaining all necessary licenses and permits, completing all required notifications and inspections and submitting the relevant documents (for example, building plans and site maps) to the authorities. Doing Business also records procedures for obtaining utility connections, such as electricity, telephone, water and sewerage. The survey divides the process of building a warehouse into distinct procedures and calculates the time and cost of completing each procedure under normal circumstances.

Information is collected from construction lawyers, construction firms and public officials who deal with building regulations. To make the data comparable across countries, several assumptions about the business and the procedures are used.

# Assumptions about the construction company (BuildCo)

The business (BuildCo):

- Is a limited liability company.
- Operates in the country's most populous city.
- Is 100% domestically owned and has 5 owners, none of whom is a legal entity.
- Carries out construction projects, such as building a warehouse.
- Has up to 20 builders and other employees, all of them nationals with the technical expertise and professional experience necessary to develop architectural and technical plans for building a warehouse.

# Assumptions about the warehouse project

The warehouse:

- Has 2 stories and approximately 14,000 square feet (1,300.6 square meters) of space.
- · Is located in the most populous city in the country.
- Is located on land 100% owned by BuildCo, a plot of 8,000 square feet (743.2 square meters) that is accurately registered in the cadastre and land registry.
- Is a new construction (there was no previous construction on the land).
- Has complete architectural and technical plans.
- Will be connected to electricity, water, sewerage and one regular phone line.
- Will be used for storing books.

# Assumptions about procedures

- A procedure is any interaction of the company's employees or managers with external parties (government agencies, public inspectors, notaries, land registry and cadastre, technical experts apart from architects and engineers). Interactions between company employees, such as development of the warehouse plans and inspections conducted by employees, are not considered separate procedures.
- Procedures that the company undergoes to connect to electricity, water, sewerage and phone services are included.

# Time

Time is recorded in calendar days. It is assumed that the minimum time required for each procedure is 1 day. Time captures the median duration that construction lawyers and construction company managers indicate is necessary to complete

a procedure. If a procedure can be accelerated for an additional cost, the fastest procedure is chosen. It is assumed that BuildCo does not waste time and commits to completing each remaining procedure without delay. The time that BuildCo spends on gathering information is ignored. It is assumed that BuildCo is aware of all building requirements and their sequence from the beginning.

# Hiring and firing workers

Every economy has established a complex system of laws and institutions intended to protect the interests of workers and to guarantee a minimum standard of living for its population. The OECD Job Study and the International Encyclopedia for Labour Law and Industrial Relations identify 4 areas subject to statutory regulation in all countries: employment, social security, industrial relations and occupational health and safety. Doing Business focuses on the regulation of employment, specifically the hiring and firing of workers and the rigidity of working hours. This year data on social security payments by the employer and pension benefits, including the mandatory retirement age, have been added.

The data on hiring and firing workers are based on a detailed survey of employment and social security regulations. The survey is completed by local law firms. The employment laws of most countries are available online in the NATLEX database, published by the International Labour Organization. In all cases both actual laws and secondary sources are used to ensure accuracy. Conflicting answers are further checked against 2 additional sources, including a local legal treatise on employment regulation.

To make the data comparable across countries, several assumptions about the worker and the business are used.

# Assumptions about the worker

The worker:

- Is a nonexecutive, full-time male employee who has worked in the same company for 20 years.
- Earns a salary plus benefits equal to the country's average wage during the entire period of his employment.
- Has a wife and 2 children. The family resides in the country's most populous city.
- Is a lawful citizen who belongs to the same race and religion as the majority of the country's population.
- Is not a member of the labor union, unless membership is mandatory.

For this year's report data were also collected for an employee who has worked in the same company for only 3 years. This change influences several indicators, for example, the notice period and severance payment in redundancy dismissals as well as the number of vacation days. In Sri Lanka an employee with 3 years of service receives 2.5 months of wages in severance payment for every year of work, for a total of 7.5 months

#### Cost

All the fees associated with completing the procedures to legally build a warehouse are included. The cost measure is based on information received from lawyers and construction companies as well as information in local construction regulations.

of wages. The formula for employees with 20 or more years of service is 38 + (y - 19), where y is the years of service. Thus for a worker with 20 years of service, that makes for 39 months of wages paid in severance. In Argentina a worker with 3 years of service is entitled to 15 vacation days. A worker with 20 years receives 25 vacation days. The choice of years of service does not influence country rankings, as benefits to the employee increase linearly with the years of service everywhere.

#### Assumptions about the business

The business:

- Is a limited liability company.
- · Operates in the country's most populous city.
- · Is 100% domestically owned.
- Operates in the manufacturing sector.
- · Has 201 employees.
- Abides by every law and regulation but does not grant workers more benefits than what is legally mandated.
- Is subject to collective bargaining agreements in countries where collective bargaining covers more than half the manufacturing sector.

The last assumption is especially important in Western Europe, where labor laws are sometimes silent on such issues as minimum wages, notice period and severance pay. These are covered in collective bargaining agreements. In Denmark, for example, the labor law does not mandate a notice period or severance pay for redundancy dismissals. Collective bargaining does. For a worker with 20 years of service, a 26-week notice period and a 3-month severance payment are required. This is what *Doing Business* records, as collective agreements are prevalent in the country. Similarly, in Germany the labor law does not mandate a minimum wage. Industry-level collective bargaining in the metal industry specifies 7.25 euro an hour as the minimum wage. This is what *Doing Business* records, as more than half of German manufacturing is covered by collective agreements.

# Rigidity of employment index

The rigidity of employment index is the average of three subindices: a difficulty of hiring index, a rigidity of hours index and a difficulty of firing index. All the subindices have several components. And all take values between 0 and 100, with higher values indicating more rigid regulation.

The difficulty of hiring index measures (i) whether term contracts can be used only for temporary tasks; (ii) the max-

imum duration of term contracts; and (iii) the ratio of the mandated minimum wage (or apprentice wage, if available) to the average value added per worker. A country is assigned a score of 1 if term contracts can be used only for temporary tasks, and a score of 0 if they can be used for any task. A score of 1 is assigned if the maximum duration of term contracts is 3 years or less; 0.5 if it is between 3 and 5 years; and 0 if term contracts can last more than 5 years. Finally, a score of 1 is assigned if the ratio of the minimum wage to the average value added per worker is higher than 0.75; 0.67 for a ratio between 0.50 and 0.75; 0.33 for a ratio between 0.25 and 0.50; and 0 for a ratio less than 0.25. In Nepal, for example, term contracts are allowed only for temporary tasks (a score of 1), but there is no limit on their duration (a score of 0). The ratio of the mandated minimum wage to the value added per worker is 0.54 (a score of 0.67). Averaging the three subindices and scaling the index to 100 gives Nepal a score of 22.

The rigidity of hours index has 5 components: (i) whether night work is unrestricted; (ii) whether weekend work is allowed; (iii) whether the workweek can consist of 5.5 days; (iv) whether the workday can extend to 12 hours or more (including overtime); and (v) whether the annual paid vacation days are 21 or fewer. For each of these questions, if the answer is no, the country is assigned a score of 1; otherwise a score of 0 is assigned. For example, Lithuania imposes restrictions on night work (a score of 1) and weekend work (a score of 1), allows 5.5-day workweeks (a score of 0), permits the workday—with overtime—to extend to 12 hours (a score of 0) and requires paid vacation of 28 days (a score of 1). Adding the scores and scaling the sum to 100 gives a final index of 60 for Lithuania

The difficulty of firing index has 8 components: (i) whether redundancy is not considered fair grounds for dismissal; (ii) whether the employer needs to notify the labor union or the labor ministry to fire 1 redundant worker; (iii) whether the employer needs to notify the labor union or the labor ministry for group dismissals; (iv) whether the employer needs approval from the labor union or the labor ministry for firing 1 redundant worker; (v) whether the employer needs approval from the labor union or the labor ministry for group dismissals; (vi) whether the law mandates training or replacement before dismissal; (vii) whether priority rules apply for dismissals; and (viii) whether priority rules apply

for reemployment. For each question, if the answer is yes, a score of 1 is assigned (for questions i and iv, a score of 2); otherwise a score of 0 is given. Questions (i) and (iv), as the most restrictive regulations, have double weight in the construction of the index.

In Nicaragua, for example, redundancy is not considered fair grounds for dismissal (a score of 2). An employer has to both notify (a score of 1) and seek approval (a score of 2) from third parties when dismissing a redundant worker, and he has to both notify (a score of 1) and seek approval (a score of 1) when dismissing a group of workers. The law does not mandate retraining or alternative placement before dismissal (a score of 0). There are no priority rules for dismissal (a score of 0) or reemployment (a score of 0). Adding up the scores and scaling to 100 gives a final index of 50 for Nicaragua.

#### Hiring cost

The hiring cost indicator measures all social security payments (including retirement fund; sickness, maternity and health insurance; workplace injury; family allowance; and other obligatory contributions) and payroll taxes associated with hiring an employee. The cost is expressed as a percentage of the worker's salary. In Algeria, for example, the social security contributions paid by the employer amount to 27.5% of the worker's wages and include 7.5% for the retirement fund; 12.5% for sickness, maternity and health insurance; 1% for workplace safety insurance; 2.5% for unemployment insurance; and 4% for family allowances.

# Firing cost

The firing cost indicator measures the cost of advance notice requirements, severance payments and penalties due when dismissing a redundant worker, expressed in weekly wages. In Mozambique, for example, an employer is required to give 12 weeks' notice before a redundancy dismissal, and the severance pay for workers with 20 years of service equals 30 months of wages. Redundancy is considered legitimate grounds for dismissal in the labor law, so no penalty is levied. Altogether, the employer pays the equivalent of 141 weeks of salary to dismiss the worker.

This methodology was originally developed in Botero and others (2004) and is adopted here with minor changes.

# Registering property

Doing Business records the full sequence of procedures necessary when a business purchases land and a building to transfer the property title from the seller to the buyer. Every required procedure is included, whether it is the responsibility of the seller or the buyer or required to be completed by a third party on their behalf. Local property lawyers and property registries provide information on required procedures as well as the time and cost to complete each of them.

To make the data comparable across countries, several assumptions about the business, the property and the procedures are used.

# Assumptions about the business

The business:

- Is a limited liability company.
- Is located in a periurban area of the country's most populous city.

- Is 100% domestically and privately owned (no foreign or state ownership).
- · Has 50 employees, all of whom are nationals.
- · Performs general commercial activities.

#### Assumptions about the property

The property:

- Has a value of 50 times income per capita.
- Is fully owned by another domestic limited liability company.
- Has no mortgages attached and has been under the same ownership for the past 10 years.
- Is adequately measured and filed in the cadastre, registered in the land register and free of title disputes.
- Is located in a periurban commercial zone, and no rezoning is required.
- Consists of land and a building. The land area is 6,000 square feet (557.4 square meters). A warehouse of 10,000 square feet (929 square meters) is located on the land. The warehouse is 10 years old, is in good condition and complies with all safety standards, building codes and other legal requirements.
- Will not be subject to renovations or additional building following the purchase.
- Has no trees, natural water sources, natural reserves or historical monuments of any kind.
- Will not be used for special purposes, and no special permits, such as for residential use, industrial plants, waste storage or certain types of agricultural activities, are required.
- Has no occupants (legal or illegal), and no other party holds a legal interest in it.

# Procedures

A procedure is defined as any interaction of the buyer or the seller, their agents (if the agent is required by law) or the property with external parties, including government agencies, inspectors, notaries and lawyers. Interactions between company officers and employees are not considered. All procedures that are legally required for registering property are recorded, even if they may be avoided in exceptional cases. It is assumed that the buyer follows the fastest legal option available. Although the business may use lawyers or other professionals where necessary in the registration process, it is assumed that it does not employ an outside facilitator in the registration process unless required to by law.

#### Time

Time is recorded in calendar days. It is assumed that the minimum time required for each procedure is 1 day. Time captures the median duration that property lawyers or registry officials indicate is necessary to complete a procedure. It is assumed that the buyer does not waste time and commits to completing each remaining procedure without delay. If a procedure can be accelerated for an additional cost, the fastest procedure is chosen. If procedures may be undertaken simultaneously, it is assumed that they are. It is assumed that the parties involved are aware of all regulations and their sequence from the beginning. Time spent on gathering information is not considered.

#### Cost

Only official costs are recorded. These include fees, transfer taxes, stamp duties and any other payment to the property registry, notaries, public agencies or lawyers, if required by law. Other taxes, such as capital gains tax or value added tax, are excluded from the cost measure. If cost estimates differ among sources, the median reported value is used. Costs are expressed as a percentage of the property value, assumed to be equivalent to 50 times income per capita.

# **Getting credit**

Doing Business constructs measures on the legal rights of lenders and credit information sharing. The first set of indicators describes how well collateral and bankruptcy laws facilitate lending. The second set measures the coverage, scope, quality and accessibility of credit information available through public and private credit registries.

The data on credit information sharing are built in 2 stages. First, banking supervision authorities and public information sources are surveyed to confirm the presence of public credit registries and private credit information bureaus. Second, when applicable, a detailed survey on the

public or private credit registry's structure, law and associated rules collects data in 5 areas:

- · Coverage of the market.
- Scope of distributed information.
- Access to data.
- Quality of data.
- · Laws on information sharing and quality of data.

Survey responses are verified through several rounds of follow-up communication with respondents as well as by contacting third parties and consulting public sources. The survey data are confirmed through teleconference calls in more than half the countries.

# Strength of legal rights index

This index, reflecting the legal rights of borrowers and lenders, measures the degree to which collateral and bankruptcy laws facilitate lending. It is based on data collected through study of collateral and insolvency laws, supported by the responses to the survey on secured transactions laws. The index includes 3 aspects related to legal rights in bankruptcy and 7 aspects found in collateral law. A score of 1 is assigned for each of the following features of the laws:

- Secured creditors are able to seize their collateral when a debtor enters reorganization—there is no "automatic stay" or "asset freeze" imposed by the court.
- Secured creditors, rather than other parties such as government or workers, are paid first out of the proceeds from liquidating a bankrupt firm.
- Management does not stay during reorganization. An administrator is responsible for managing the business during reorganization.
- General, rather than specific, description of assets is permitted in collateral agreements.
- General, rather than specific, description of debt is permitted in collateral agreements.
- Any legal or natural person may grant or take security in the property.
- A unified registry that includes charges over movable property operates.
- · Secured creditors have priority outside of bankruptcy.
- Parties may agree on enforcement procedures by contract.
- · Creditors may both seize and sell collateral out of court.

The index ranges from 0 to 10, with higher scores indicating that collateral and bankruptcy laws are better designed to expand access to credit.

# Depth of credit information index

This index measures rules affecting the scope, accessibility and quality of credit information available through either public or private bureaus. A score of 1 is assigned for each of the following 6 features of the credit information system:

- Both positive and negative credit information (for example, on payment history, number and kinds of accounts, number and frequency of late payments and any collections or bankruptcies) is distributed.
- · Data on both firms and individuals are distributed.
- Data from retailers, trade creditors or utilities as well as financial institutions are distributed.
- More than 2 years of historical data are distributed.
- Data on loans above 1% of income per capita are distributed.
- By law, borrowers have the right to access their data.

The index ranges from 0 to 6, with higher values indicating that more credit information is available from either a public registry or a private bureau to facilitate lending decisions. In Uruguay, for example, both a public and a private registry operate. The private bureau distributes only negative information, but the public registry distributes both negative and positive information (a score of 1). Both the public and the private registries distribute data on firms as well as individuals (a score of 1). Although the public registry shares data only among supervised financial institutions, lenders can access information from retailers and utilities through the private bureau (a score of 1). The public registry distributes more than 2 years of historical data (a score of 1). It collects data only on loans of \$11,000 or more—3.6 times income per capita—but the private bureau collects information on loans above 100 pesos, less than 1% of income per capita (a score of 1). Borrowers do not have the right to access their data (score of 0). Summing across the indicators gives Uruguay a total score of 5.

#### Public credit registry coverage

A public credit registry is defined as a database managed by the public sector, usually by the central bank or the superintendent of banks, that collects information on the creditworthiness of borrowers (persons or businesses) in the financial system and makes it available to financial institutions. The coverage indicator reports the number of individuals and firms listed in the public credit registry with current information on repayment history, unpaid debts or credit outstanding. The number is expressed as a percentage of the adult population. If no public registry operates, the coverage value is 0.

# Private credit bureau coverage

A private credit bureau is defined as a private firm or non-profit organization that maintains a database on the credit-worthiness of borrowers (persons or businesses) in the financial system and facilitates the exchange of credit information among banks and financial institutions. Credit investigative bureaus and credit reporting firms that do not directly facilitate information exchange between financial institutions are not considered. The coverage indicator reports the number of individuals or firms listed by the private credit bureau with current information on repayment history, unpaid debts or credit outstanding. The number is expressed as a percentage of the adult population. If no private bureau operates, the coverage value is 0.

This methodology, adapted from La Porta and others (1998), is developed in Djankov, McLiesh and Shleifer (2005).

# **Protecting investors**

Doing Business measures the strength of minority share-holder protections against directors' misuse of corporate assets for personal gain. The indicators distinguish 3 dimensions of investor protection: transparency of transactions (extent of disclosure index), liability for self-dealing (extent of director liability index) and shareholders' ability to sue officers and directors for misconduct (ease of shareholder suits index). The data come from a survey of corporate lawyers and are based on company laws, codes of civil procedure and securities regulations.

To make the data comparable across countries, several assumptions about the business and the transaction are used.

# Assumptions about the business

The business (Buyer):

- Is a publicly traded corporation listed on the country's most important stock exchange. If there are no publicly traded companies in the country, it is assumed that Buyer is a large private company with multiple shareholders.
- Has a board of directors and a chief executive officer (CEO) who has the legal capacity to act on behalf of Buyer where permitted, even if this is not specifically required by law.
- · Has only national shareholders.
- Has invested only in the country and has no subsidiaries or operations abroad.
- Is a food manufacturer.
- · Has its own distribution network.

# Assumptions about the transaction

- Mr. James is Buyer's controlling shareholder and a member of Buyer's board of directors. He owns 60% of Buyer and elected 2 directors to Buyer's 5-member board of directors.
- Mr. James also owns 90% of Seller, a company that operates a chain of retail hardware stores. Seller recently shut a large number of its stores. As a result, its fleet of trucks is idle.
- Mr. James proposes to Buyer that Buyer purchase Seller's unused fleet of trucks to expand Buyer's distribution of its food products. Buyer agrees. The price is equal to 10% of Buyer's assets.
- The proposed transaction is part of the company's ordinary course of business and is not outside the authority of the company.
- Buyer enters into the transaction. All required approvals were obtained, and all required disclosures made.
- The transaction is unfair to Buyer. Shareholders sue the interested parties and the members of the board of directors.

#### Extent of disclosure index

The extent of disclosure index measures (i) what corporate body can provide legally sufficient approval for the transaction (a score of 0 is assigned if it is the CEO or the managing director alone; 1 if the board of directors or shareholders must vote but Mr. James is permitted to vote; 2 if the board of directors must vote and Mr. James is not permitted to vote; 3 if shareholders must vote and Mr. James is not permitted to vote); (ii) whether immediate disclosure of the transaction to the public, the shareholders or both is required (a score of 0 is assigned if no disclosure is required; 1 if disclosure on the terms of the transaction is required; 2 if disclosure on both the terms and Mr. James's conflict of interest is required); (iii) whether disclosure in the annual report is required (a score of 0 is assigned if no disclosure on the transaction is required; 1 if disclosure about the terms of the transaction is required: 2 if disclosure on both the terms and Mr. James's conflict of interest is required); (iv) whether disclosure by Mr. James to the board of directors is required (a score of 0 is assigned if no disclosure is required; 1 if disclosure on Mr. James's conflict of interest is required but without any specifics; 2 if full disclosure of all material facts about his interest in the transaction is required); and (v) whether it is required that an external body, for example, an external auditor, review the transaction before it takes place (a score of 0 is assigned if no; 1 if yes).

The index ranges from 0 to 10, with higher values indicating greater disclosure. Poland, for example, requires approval from the board of directors for the transaction and Mr. James is not allowed to vote (a score of 2). Buyer is required to disclose immediately all information affecting the stock price, including the conflict of interest (a score of 2). In its annual report Buyer must also disclose the terms of the transaction and Mr. James's ownership in Buyer and Seller (a score of 2). Before the transaction Mr. James must disclose his conflict of interest to the other directors, but he is not required to provide specific information about it (a score of 1). Poland does not require an external body to review the transaction (a score of 0). Adding these numbers gives Poland a score of 7 on the extent of disclosure index.

#### Extent of director liability index

The extent of director liability index measures (i) a plaintiff's ability to hold Mr. James liable for damages to the company (a score of 0 is assigned if Mr. James is not liable or is liable only for fraud or bad faith; 1 if Mr. James is liable if he influenced the approval of the transaction or was negligent; 2 if Mr. James is liable if the transaction was unfair or prejudicial to the other shareholders); (ii) a plaintiff's ability to hold the approving body (the CEO or board of directors) liable for damages to the company (a score of 0 is assigned if the approving body is not liable or is liable only in case of fraud or bad faith; 1 if the approving body can be held liable for negligence; 2 if the approving body can be held liable when the

transaction is unfair or prejudicial to the other shareholders); (iii) a plaintiff's ability to void the transaction (a score of 0 is assigned if rescission is unavailable or is available only in case of fraud; 1 if rescission is available when the transaction is oppressive or prejudicial to the other shareholders; 2 if rescission is available when the transaction is unfair or entails a conflict of interest); (iv) whether Mr. James pays damages for the harm caused to the company (a score of 0 is assigned if no; 1 if yes); (v) whether Mr. James repays profits made from the transaction (a score of 0 is assigned if no; 1 if yes); (vi) whether fines and imprisonment can be applied against Mr. James (a score of 0 is assigned if no; 1 if yes); (vii) the ability of minority shareholders to sue directly or derivatively for damages that the company suffered as a result of the transaction (a score of 0 is assigned if suits are not available or are available only for shareholders holding more than 10% of the company's share capital; 1 if direct or derivative suits are available for shareholders holding 10% or less of share capital).

The index ranges from 0 to 10, with higher values indicating greater liability of directors. To hold Mr. James liable in Panama, for example, a plaintiff must prove that Mr. James influenced the approving body or acted negligently (a score of 1). To hold the other directors liable, a plaintiff must prove that they acted negligently (a score of 1). The unfair transaction cannot be voided (a score of 0). If Mr. James is found liable, he must pay damages (a score of 1), but he is not required to disgorge his profits (a score of 0). Mr. James cannot be fined or imprisoned (a score of 0). Direct suits are available (a score of 1). Adding these numbers gives Panama a score of 4 on the extent of director liability index.

# Ease of shareholder suits index

The ease of shareholder suits index measures (i) the range of documents available to the plaintiff from the defendant and witnesses during trial (a score of 1 is assigned for each of the following types of documents available: information that the defendant has indicated he intends to rely on for his defense; information that directly proves specific facts in the plaintiff's claim; any information relevant to the subject matter of the claim; and any information that may lead to the discovery of relevant information); (ii) whether the plaintiff has the ability to directly examine the defendant and witnesses dur-

ing trial (a score of 0 is assigned if no; 1 if yes, with prior approval of the questions by the judge; 2 if yes, without prior approval); (iii) whether the plaintiff can obtain any documents from the defendant without identifying them specifically (a score of 0 is assigned if no; 1 if yes); (iv) whether shareholders owning 10% or less of the company's share capital can request an inspector (a score of 0 is assigned if no; 1 if yes); (v) whether shareholders owning 10% or less of the company's share capital have the right to inspect the transaction documents before filing suit (a score of 0 is assigned if no; 1 if yes); and (vi) whether the standard of proof for civil suits is lower than that for a criminal case (a score of 0 is assigned if no; 1 if yes).

The index ranges from 0 to 10, with higher values indicating greater powers of shareholders to challenge the transaction. In Chad, for example, shareholders suing directors can access documents that the defendant intends to rely on for his defense and that directly prove facts in the plaintiff's claim (a score of 2). The plaintiff can examine the defendant and witnesses during trial only with prior approval of the questions by the court (a score of 1). The plaintiff must specifically identify the documents he seeks (for example, the Buyer-Seller purchase agreement of July 15, 2003) and cannot just request categories (for example, all documents related to the transaction) (a score of 0). Any shareholder can request that an inspector review suspected mismanagement by the defendant (a score of 1). And any shareholder can inspect the transaction documents before deciding whether to sue (a score of 1). The standard of proof for civil suits is the same as the standard for criminal suits (a score of 0). Adding these numbers gives Chad a score of 5 on the ease of shareholder suits index.

# Strength of investor protection index

The strength of investor protection index is the average of the extent of disclosure index, the extent of director liability index and the ease of shareholder suits index. The index ranges from 0 to 10, with higher values indicating better investor protection.

This methodology was originally developed in Djankov, La Porta and Shleifer (2005) and is adopted here with minor changes.

# **Paying taxes**

Doing Business records the tax that a medium-size company must pay or withhold in a given year, as well as measures of the administrative burden in paying taxes. Taxes are measured at all levels of government and include the corporate income tax, the personal income tax withheld by the company, the value added tax or sales tax, property taxes, property transfer taxes, the dividend tax, the capital gains tax, the financial transactions tax, waste collection taxes and vehicle and road taxes.

To measure the tax paid by a standardized business and the complexity of a country's tax law, a case study is prepared with a set of financial statements and assumptions about transactions made over the year. Experts in each country compute the taxes owed for their jurisdiction based on the standardized case facts. Information on the frequency of filing, audits and other costs of compliance is also compiled. The project is developed and implemented in cooperation with PricewaterhouseCoopers.

To make the data comparable across countries, several assumptions about the business and the taxes are used.

# Assumptions about the business

#### The business:

- Is a limited liability, taxable company. If there is more than
  one type of limited liability company in the country, the
  most popular limited liability form among domestic firms
  is chosen. Information on the most popular form is obtained from incorporation lawyers or the statistical office.
- Started operations on January 1, 2003. At that time the company purchased all the assets shown in its balance sheet and hired all its workers.
- · Operates in the country's most populous city.
- Is 100% domestically owned and has 5 owners, all of whom are natural persons.
- Has a start-up capital of 102 times income per capita at the end of 2003.
- Performs general industrial or commercial activities. Specifically, it produces ceramic flowerpots and sells them at retail. It does not participate in foreign trade (no import or export) and does not handle products subject to a special tax regime, for example, liquor or tobacco.
- Owns 2 plots of land, 1 building, machinery, office equipment, computers and 1 truck and leases another truck.
- Does not qualify for investment incentives or any special benefits apart from those related to the age or size of the company.
- Has 60 employees—4 managers, 8 assistants and 48 workers. All are nationals, and one of the managers is also an owner.
- Has a turnover of 1,050 times income per capita.
- Makes a loss in the first year of operation.
- Distributes 50% of its profits as dividends to the owners at the end of the second year.
- Sells one of its plots of land at a profit during the second year.
- Is subject to a series of detailed assumptions on expenses and transactions to further standardize the case.

#### Assumptions about the taxes

- All the taxes paid or withheld in the second year of operation are recorded. A tax is considered distinct if it has a different name or is collected by a different agency. Taxes with the same name and agency, but charged at different rates depending on the business, are counted as the same tax.
- The number of times the company pays or withholds taxes in a year is the number of different taxes multiplied by the frequency of payment (or withholding) for each tax. The frequency of payment includes advance payments (or withholding) as well as regular payments (or withholding).

## Tax payments

This indicator measures the total number of taxes paid and withheld, the method of payment or withholding, the frequency of payment or withholding and the number of agencies involved for this standardized case during the second year of operation. It takes into account electronic filing. Where electronic filing is allowed, the tax is counted as paid once a year even if the payment is more frequent.

#### Time

This indicator measures the time, in hours per year, it takes to prepare, file and pay (or withhold) three major types of taxes: the corporate income tax; the value added tax or sales tax; and labor taxes, including payroll taxes and social security contributions.

# Total tax payable

This indicator measures the total amount of taxes payable by the business in the second year of operation except for labor taxes. Labor taxes (such as payroll taxes and social security contributions) are included in the hiring cost indicator (see the section on hiring and firing workers). The total amount of taxes is the sum of all the different taxes payable after accounting for deductions and exemptions. The taxes withheld but not paid by the company are not included. Payable taxes are presented as a share of gross profit (defined as sales minus cost of goods sold and labor costs).

A common method for assessing tax rates is the marginal effective tax rate (METR) method, which estimates the tax payable resulting from investing one more unit of capital, or hiring one more worker, or producing one more unit of output. According to this method each input or output has a separate METR. The Doing Business measure differs from the METR in several ways: First, it estimates the total tax that a standardized company has to pay, while the METR is the incremental tax. Second, the Doing Business method aggregates all different tax rates into one. Third, the METR of capital takes into account the life of the asset by computing the present discounted value of the future taxes associated with investing one more unit of capital today, while the Doing Business measure is built on one fiscal year only. Fourth, the METRs can be positive, negative or zero because they measure if an activity (e.g., buy a new piece of machinery) is encouraged, discouraged, or unaffected by the tax system. The Doing Business tax measure is always positive unless the company pays no tax at all. Finally, the METR method normally looks at the effect of depreciation in corporate income tax only. It generally ignores small taxes such as property tax, which are included in the Doing Business measure.

This methodology was developed in "Tax Burdens around the World," an ongoing research project by Mihir Desai, Caralee McLiesh, Rita Ramalho and Andrei Shleifer.

# **Trading across borders**

Doing Business compiles procedural requirements for exporting and importing a standardized cargo of goods. Every official procedure for importing and exporting the goods is recorded—from the contractual agreement between the two parties to the delivery of goods—along with the time necessary for completion. All documents and signatures required for clearance of the goods across the border are also recorded. For importing goods, procedures range from the vessel's arrival at the port of entry to the cargo's delivery at the factory warehouse. For exporting goods, procedures range from the packing of the goods at the factory to their departure from the port of exit.

Local freight forwarders, shipping lines, customs brokers and port officials provide information on required documents and signatures as well as the time to complete each procedure. To make the data comparable across countries, several assumptions about the business and the traded goods are used.

#### Assumptions about the business

The business:

- Has 100 or more employees.
- · Is located in the country's most populous city.
- Is a private, limited liability company, formally registered and operating under commercial laws and regulations of the country. It does not operate within an export processing zone or an industrial estate with special export or import privileges.
- Is domestically owned with no foreign ownership.
- Exports more than 10% of its sales to international markets.

#### Assumptions about the traded goods

The traded product travels in a dry-cargo, 20-foot, full container load. The product:

- Is not hazardous nor does it include military arms or equipment.
- Does not require refrigeration or any other special environment.

 Does not require any special phytosanitary or environmental safety standards other than accepted international standards.

The following Standard International Trade Classification (SITC) Revision 3 categories are considered by the respondents:

- SITC 65: textile yarn, fabrics, made-up articles.
- SITC 84: articles of apparel and clothing accessories.
- SITC 07: coffee, tea, cocoa, spices and manufactures thereof.

#### **Documents**

All documents required to export and import the goods are recorded. It is assumed that the contract and letter of credit have already been agreed upon and signed by both parties. Documents include port filing documents, customs declaration and clearance documents and official documents exchanged between the concerned parties. Documents filed simultaneously or in packages are considered different documents but with the same time frame for completion.

# **Signatures**

A signature is defined as an approval, signature or stamp that clears one or more formal procedures. It need not be a physical signature. Electronic signatures are also counted. A mandatory verification from supervisors is also considered a signature. If a document requires approval from several departments or from several individuals within a department, approvals or signatures from all levels are counted. Signatures of the importer and exporter are excluded.

# Time

Time is recorded in calendar days. The time calculation for a procedure starts from the moment it is initiated and runs until it is completed. If a procedure can be accelerated for an additional cost, the fastest legal procedure is chosen. It is assumed that neither the importer nor the exporter wastes time and that each commits to completing each remaining procedure without delay. Procedures that can be completed in parallel are treated as simultaneous for the purpose of measuring time. The waiting time between procedures (for example, during unloading of the cargo) is included in the measure.

## **Enforcing contracts**

Indicators on enforcing contracts measure the efficiency of the judicial (or administrative) system in the collection of overdue debt. The data are built by following the stepby-step evolution of a payment dispute either before local courts or through an administrative process, if such a process is available and preferred by creditors. The data are collected through study of the codes of civil procedures and other court regulations as well as surveys of local litigation lawyers. At least 2 lawyers participate in each country, and in a quarter of the countries judges also complete the survey. To ensure comparability, survey respondents are provided with significant detail, including the amount of the claim, the location and main characteristics of the litigants, the presence of city regulations, the nature of the remedy requested by the plaintiff, the merit of the plaintiff's and the defendant's claims and the social implications of the judicial outcomes.

## Assumptions about the case

To make the case comparable across countries, 10 assumptions are used:

- The debt value equals 200% of the country's income per capita.
- The plaintiff has fully complied with the contract (that is, the plaintiff is 100% right).
- The case represents a lawful transaction between businesses residing in the country's most populous city.
- The bank refuses payment for lack of funds in the debtor's account.
- The plaintiff attempts to recover the debt by filing a lawsuit or going through an administrative process, if such a process is available and preferred by creditors.
- The debtor attempts to delay service of process but it is finally accomplished.
- The debtor opposes the complaint (default judgment is not an option).
- · The judge decides every motion for the plaintiff.
- The plaintiff attempts to introduce documentary evidence and to call one witness. The debtor attempts to call one witness. Neither party presents objections.
- The judgment is in favor of the plaintiff.

#### **Procedures**

All procedures mandated by law or court regulation that demand interaction between the parties, or between them and the judge (or administrator) or court officer, are recorded.

#### Time

The time required for dispute resolution is recorded in calendar days, counted from the moment the plaintiff files the lawsuit in court until settlement or payment. This includes both the days when actions take place and the waiting periods between actions. The respondents make separate estimates of the average duration of different stages of dispute resolution: for the completion of service of process (time to notify the defendant), the issuance of judgment (time for the trial or administrative process) and the moment of payment or repossession (time for enforcement).

#### Cost

The cost indicator measures the official cost of going through court procedures, including court costs and attorney fees where the use of attorneys is mandatory or common, or the costs of an administrative debt recovery procedure, expressed as a percentage of the debt value.

This methodology was originally developed in Djankov and others (2003) and is adopted here with minor changes.

# Closing a business

Doing Business studies the time and cost of bankruptcy proceedings involving domestic entities. The data are derived from survey responses by local law firms. Answers are provided by a senior partner at each firm in cooperation with 1 or 2 junior associates.

To make the data comparable across countries, several assumptions about the business and the case are used.

#### Assumptions about the business

The business:

- Is a limited liability company.
- Operates in the country's most populous city.
- Is 100% domestically owned, with the founder, who is also the chairman of the supervisory board, owning 51% (besides the founder, no other shareholder holds more than 1% of shares).
- Has downtown real estate, where it runs a hotel, as its major asset.
- · Has a professional general manager.
- Has had average annual revenue of 1,000 times income per capita over the past 3 years.
- Has 201 employees and 50 suppliers, each of whom is owed money for the last delivery.

- Borrowed from a domestic bank 5 years ago (the loan has 10 years to full repayment) and bought real estate (the hotel building), using it as security for the bank loan.
- Has observed the payment schedule and all other conditions of the loan up to now.
- Has a mortgage, with the value of the mortgage principal being exactly equal to the market value of the hotel.

#### Assumptions about the case

- In January 2005 the business is experiencing liquidity problems. The company's loss in 2004 brought its net worth to a negative figure. There is no cash to pay the bank interest or principal in full, due on January 2, 2005. Therefore, the business defaults on its loan. Management believes that losses will be incurred in 2006 and 2007 as
- The bank holds a floating charge against the hotel in countries where floating charges are possible. If the law does not permit a floating charge but contracts commonly use some other provision to that effect, this provision is specified in the lending contract.
- The business has too many creditors to renegotiate out of court. It has the following options: a procedure aimed at rehabilitation or any procedure that will reorganize the business to permit further operation; a procedure aimed at liquidation; or a procedure aimed at selling the hotel, as

a going concern or piecemeal, either enforced through court (or by a government authority like a debt collection agency) or out of court (receivership).

#### Time

Time is recorded in calendar years. It captures the average duration to complete a procedure as estimated by bankruptcy lawyers. Information is collected on the sequence of the bankruptcy procedures and on whether any procedures can be carried out simultaneously. Delays due to legal derailment tactics that parties to the bankruptcy may use—in particular, the extension of response periods or appeals—are considered.

#### Cost

The cost of the bankruptcy proceedings is calculated on the basis of survey responses by practicing insolvency lawyers. If several respondents report different estimates, the median reported value is used. Costs include court costs as well as fees of insolvency practitioners, independent assessors, lawyers, accountants and the like. Bribes are excluded. The cost figures are averages of the estimates on a multiple-choice question, where the respondents choose among the following options: 0–2%, 3–5%, 6–8%, 9–10%, 11–18%, 19–25%, 26–33%, 34–50%, 51–75% and more than 75% of the estate value of the bankrupt business.

#### Recovery rate

The recovery rate measures the efficiency of foreclosure or bankruptcy procedures. It estimates how many cents on the dollar claimants—creditors, tax authorities and employees recover from an insolvent firm. The calculation takes into account whether the business is kept as a going concern during the proceedings, as well as court, attorney and other related costs and the discounted value due to the time spent closing down. If the business keeps operating, no value is lost on the initial claim, set at 100 cents on the dollar. If it does not, the initial 100 cents on the dollar are reduced to 70 cents on the dollar. Then the official costs of the insolvency procedure are deducted (1 cent for each percentage of the initial value). Finally, the value lost due to the time that the money remains tied up in insolvency procedures is taken into account, including the loss of value due to depreciation of the hotel furniture. Consistent with international accounting practice, the depreciation rate for office furniture is taken to be 20%. The value of the furniture is assumed to be a quarter of the total value of assets. The recovery rate is the present value of the remaining proceeds, based on end-2004 lending rates from the International Monetary Fund's International Financial Statistics, supplemented with data from central banks.

This methodology was developed in "Efficiency in Bankruptcy," an ongoing research project by Simeon Djankov, Oliver Hart, Caralee McLiesh and Andrei Shleifer.

# Ease of doing business: an appendix

The ease of doing business index ranks economies from 1 to 155 (table A.1). The index is calculated as the ranking on the simple average of country percentile rankings on each of the 10 topics covered in *Doing Business in 2006*. The ranking on each topic is the simple average of the percentile rankings on its component indicators (table A.2).

One example: The ranking on starting a business is the average of the country percentile rankings on the procedures, days, cost and paid-in minimum capital requirement to register a business. It takes 5 procedures, 5 days and 2.9% of annual income per capita in fees to open a business in Iceland. The minimum capital required amounts to 17% of income per capita. On these 4 indicators, Iceland ranks in the 7th, 1st, 8th and 48th percentiles. So on average, Iceland ranks in the 16th percentile on the ease of starting a business. It ranks in the 15th percentile on trading across borders, 8th percentile on enforcing contracts, 7th percentile on closing a business, 52nd percentile on protecting investors and so on. Higher ranks indicate simpler regulation and stronger protections of property rights. The simple average of Iceland's percentile rankings on all topics is 22%. When all countries are ordered by their average percentile rank, Iceland is in 12th place.

The data for all sets of indicators are for January 2005. Based on the study of laws and regulations—with input and verification by more than 3,500 government officials, lawyers, business consultants, accountants and other professionals routinely administering or advising on legal and regulatory requirements—the *Doing Business* methodology offers several advantages. It uses factual information about what laws and regulations say and allows for multiple interactions with local respondents to clarify potential misinterpretations. It is inexpensive, so data can be collected in a large sample of economies. Because the same standard assumptions are applied in the data collection, which is transparent and easily replicable, comparisons and benchmarks are valid

across countries. And the data not only highlight the extent of obstacles but also help identify their source, supporting policymakers in designing reform.

Each indicator set studies a different aspect of the business environment. Country rankings vary across indicator sets. For example, Iceland ranks in the 7th percentile on closing a business, its highest, and in the 52nd percentile on protecting investors, its lowest. This points to priorities for reform: Protecting investors is one place to start in further improving business conditions in Iceland. Across all 155 economies, the average correlation coefficient between the 10 sets of indicators is 0.39, and the coefficients between any 2 sets of indicators range between 0.16 (between hiring and firing workers and trading across borders) and 0.64 (between closing a business and enforcing contracts) (table A.3). The low correlations suggest that countries rarely score universally well or universally badly on the indicators. In other words, there is much room for partial reform.

There remains an unfinished agenda for research on what regulations constitute binding constraints, what package of reforms is most effective and how this is shaped by country context. The *Doing Business* indicators provide a new empirical dataset that may improve understanding of these issues.

The ease of doing business index is limited in scope. It does not account for a country's proximity to large markets, quality of infrastructure services (other than services related to trading across borders), the security of property from theft and looting or macroeconomic conditions or the strength of underlying institutions. Thus while Jamaica ranks similarly (at 43) on the ease of doing business to France (at 44), this clearly does not mean that businesses are better off operating in Kingston rather than in Paris. For example, crime and macroeconomic imbalances—2 issues not directly studied in *Doing Business*—make Jamaica a less attractive destination for investment.

Having a high ranking on the ease of doing business does not mean that a country has no regulation. Few would argue that it is every business for itself in New Zealand, that workers are abused in Canada or that creditors seize debtors' assets without a fair process in the Netherlands. And to protect the rights of creditors and investors, as well as establish or upgrade property and credit registries, more regulation rather than less is needed to have a high ranking.

Nor do higher rankings necessarily mean better regulation. While on average high rankings on the *Doing Business* indicators are associated with better economic and social outcomes, this association need not be linear. For example, expedient court procedures to resolve commercial disputes are welcomed by businesses. But to ensure fair process, some procedural requirements are necessary, and these may cause delays. Likewise there are tradeoffs between job protection and labor market flexibility.

But a high ranking on the ease of doing business does mean that the government has created a regulatory environment conducive to business operations. Often, improvements on the *Doing Business* indicators proxy for broader reforms, which affect more than the procedures, time and cost to comply with business regulation and the ease of access to credit. Such improvements are also associated with an expanded reach of regulation, as simpler and less burdensome rules may entice informal businesses to join the formal sector.

Five groups of countries stand out in the rankings on the ease of doing business (see table A.1). First, the 5 Nordic

e of doing business ra New Zealand	40	Botswana	79	Russia	118	Croatia
Singapore	41	Czech Republic	80	Greece	119	Brazil
United States	42	Portugal	81	Macedonia, FYR	120	Venezuela
Canada	43	Jamaica	82	Ghana	121	Syria
Norway	44	France	83	Moldova	122	Afghanistan
Australia	45	Kiribati	84	Kyrgyz Republic	123	São Tomé and Príncipe
Hong Kong, China	46	Armenia	85	Uruguay	124	Ukraine
Denmark	47	Kuwait	86	Kazakhstan	125	West Bank and Gaza
United Kingdom	48	Marshall Islands	87	Bosnia and Herzegovina	126	Zimbabwe
Japan	49	Vanuatu	88	Paraguay	127	Mauritania
Ireland	50	Palau	89	Costa Rica	128	Algeria
Iceland	51	Oman	90	Yemen	129	Benin
Finland	52	Hungary	91	China	130	Cameroon
Sweden	53	Solomon Islands	92	Serbia and Montenegro	131	Madagascar
Lithuania	54	Poland	93	Turkey	132	Senegal
Estonia	55	Nepal	94	Nigeria	133	Cambodia
Switzerland	56	Micronesia	95	Lebanon	134	Haiti
Belgium	57	Panama	96	Malawi	135	Angola
Germany	58	Tunisia	97	Lesotho	136	Sierra Leone
Thailand	59	Nicaragua	98	Azerbaijan	137	Eritrea
Malaysia	60	Pakistan	99	Vietnam	138	Uzbekistan
Puerto Rico	61	Mongolia	100	Georgia	139	Rwanda
Mauritius	62	Bulgaria	101	Ethiopia	140	Tanzania
Netherlands	63	Slovenia	102	Morocco	141	Egypt
Chile	64	Papua New Guinea	103	Dominican Republic	142	Timor-Leste
Latvia	65	Bangladesh	104	Bhutan	143	Burundi
Korea	66	Colombia	105	Guyana	144	Guinea
South Africa	67	Zambia	106	Belarus	145	Côte d'Ivoire
Israel	68	Kenya	107	Ecuador	146	Mali
Spain	69	United Arab Emirates	108	Iran	147	Lao PDR
Maldives	70	Italy	109	Guatemala	148	Congo, Rep.
Austria	71	Peru	110	Mozambique	149	Togo
Namibia	72	Uganda	111	Bolivia	150	Niger
Fiji	73	Mexico	112	Honduras	151	Sudan
Taiwan, China	74	Jordan	113	Philippines	152	Chad
Tonga	75	Sri Lanka	114	Iraq	153	Central African Republic
Slovakia	76	El Salvador	115	Indonesia	154	Burkina Faso
Saudi Arabia	77	Argentina	116	India	155	Congo, Dem. Rep.
Samoa	78	Romania	117	Albania		J .

countries all rank in the top 15. Second, 3 Southern European countries have the lowest ranks among OECD countries with France at 44, Italy at 70 and Greece at 80. France ranks among the top 10 on starting a business and has very efficient contract enforcement, but scores low on registering property, getting credit, and labor market flexibility. Italy has average performance on most indicators. Greece has efficient courts and bankruptcy procedures, but lags on other indicators. Third, Saudi Arabia (38), Kuwait (47) and Oman (51) rank high, especially on paying taxes and labor market flexibility. Fourth, 3 of the largest emerging market economies—Brazil (119), India (116) and Indonesia (115)—have below-average ranks. The 3 display a similar pattern: reforms to ease access to credit (for example, by reforming bankruptcy and investor protection) are not accompanied by reforms to simplify regulation for opening a business, hiring workers and paying taxes. Finally, the Pacific islands, which closely follow the business regulations of Australia, New Zealand and the United States, have high scores. For example, Fiji ranks 34, and Samoa 39.

Empirical research is needed to establish the optimal level of business regulation—for example, what the duration of court procedures should be and what the optimal degree of social protection is. The indicators compiled in the *Doing Business* project allow such research to take place. Since the start of the project in November 2001, more than 200 academic papers have used one or more indicators constructed in *Doing Business* and the related background papers by its authors. These citations can be found by typing "Doing Business" and the names of the background papers or their authors (listed in the Data notes) at http://www.scholar.google.com/advanced scholar search.

Questions on the methodology and challenges to the data may be submitted through the "Ask a Question" function on the *Doing Business* website at http://www.doingbusiness.org. Updated indicators, as well as any revisions of or corrections to the printed data, are posted on the website. *Doing Business* now publishes more than 5700 data points. Since the publication of last year's report in September 2004, 26 complaints

TABLE A.2

# Which indicators make up the ranking?

#### Indicator set

#### Starting a business

• Procedures, time, cost and minimum capital to open a new business

#### **Dealing with licenses**

 Procedures, time and cost of business inspections and licensing (construction industry)

## Hiring and firing workers

 Difficulty of hiring index, rigidity of hours of index, difficulty of firing index, hiring cost and firing cost

#### Registering property

Procedures, time and cost to register commercial real estate

#### **Getting credit**

• Strength of legal rights index, depth of credit information index

#### **Protecting investors**

 Indices on the extent of disclosure, extent of director liability and ease of shareholder suits

#### Paying taxes

 Number of taxes paid, hours per year spent preparing tax returns and total tax payable as share of gross profit

#### **Trading across borders**

Number of documents, number of signatures and time necessary to export and import

#### **Enforcing contracts**

• Procedures, time and cost to enforce a debt contract

#### Closing a business

• Time and cost to close down a business, and recovery rate

Source: Doing Business database.

about data have been received. In 4 instances data were corrected as a result of these complaints: the number of procedures and time to start a business in Burkina Faso, the cost of registering property in Senegal, the time to go through bankruptcy in Switzerland and the time and cost to go through bankruptcy in Russia. The other complaints were resolved without a need for corrections, through explanations of the assumptions underlying the methodology and the date as of which the data are collected. In 22 other cases past data were corrected by the *Doing Business* team during the updating of the indicators for this publication.

TABLE A.3

Correlation coefficients between sets of *Doing Business* indicators

Indicator set	Ease of starting a business	Ease of hiring and firing	Ease of licensing	Ease of registering property	Ease of getting credit	Strength of investor protection	Ease of paying taxes	Ease of trading	Ease of enforcing contracts
Ease of hiring and firing	0.38								
Ease of licensing	0.49	0.47							
Ease of registering property	0.41	0.27	0.51						
Ease of getting credit	0.48	0.18	0.41	0.41					
Strength of investor protection	0.44	0.39	0.38	0.17	0.43				
Ease of paying taxes	0.35	0.45	0.38	0.34	0.20	0.29			
Ease of trading	0.49	0.15	0.57	0.42	0.56	0.34	0.31		
Ease of enforcing contracts	0.55	0.20	0.43	0.39	0.45	0.28	0.36	0.54	
Ease of closing a business	0.54	0.16	0.42	0.37	0.62	0.36	0.27	0.62	0.64
Source: Doing Business database.									

	Starting a Business				Dealing with Licenses			
	JANUARY 2005					JANUARY 2005		
	_		Cost	Minimum capital			Cost	
Economy	Procedures (number)	<b>Time</b> (days)	(% of income per capita)	(% of income per capita)	Procedures (number)	<b>Time</b> (days)	(% of inco per capit	
Afghanistan	1	7	52.8	0.0				
Albania	11	41	31.1	39.9	22	344	227.4	
Algeria	14	26	25.3	55.1	25	244	70.5	
Angola	14	146	642.8	485.4	15	326	1674.7	
Argentina	15	32	13.4	6.6	23	288	47.9	
Armenia	10	25	6.1	4.0	20	176	64.9	
Australia	2	2	1.9	0.0	16	121	12.3	
Austria	9	29	5.7	61.5	14	195	81.6	
Azerbaijan	14	115	12.5	0.0	28	212	1326.2	
angladesh	8	35	81.4	0.0	13	185	291.0	
Belarus	16	79	22.9	42.8	18	354	22.7	
Belgium	4	34	11.1	13.5	15	184	64.1	
enin	8	32	190.8	323.1	22	335	287.9	
hutan	o 11	62	190.8	0.0	26	249	62.5	
Bolivia	15	50	154.8	4.1	13	187	268.2	
Bosnia and Herzegovina	12	54	40.9	57.4	17	476	8735.4	
Botswana	11	108	10.9	0.0	42	160	298.8	
Brazil	17	152	10.1	0.0	19	460	184.4	
Bulgaria	11	32	9.6	104.2	24	212	325.1	
Burkina Faso	12	45	149.9	483.8	46	241	5002.3	
Burundi	11	43	200.7	0.0	18	302	10740.5	
Cambodia	10	86	276.1	80.7	28	247	606.7	
Cameroon	12	37	172.8	216.5	15	444	1094.2	
Canada	2	3	0.9	0.0	15	87	123.0	
Central African Republic	10	14	211.6	568.1	21	237	308.3	
had	19	75	360.8	619.1	16	199	1703.1	
Chile	9	27	10.3	0.0	12	191	125.2	
China	13	48	13.6	946.7	30	363	126.0	
Colombia	12	43	25.3	0.0	12	150	697.3	
Congo, Dem. Rep.	13	155	503.3	215.9	16	306	6516.3	
Congo, Rep.	8	67	288.8	220.1	15	174	1422.2	
Costa Rica	11	77	23.8	0.0	19	120	150.3	
Côte d'Ivoire								
	11	45	134.0	225.2	22	569	194.9	
. Troatia	12	49	13.4	22.7	28	278	1236.7	
Zzech Republic	10	40	9.5	39.0	31	245	16.1	
)enmark	3	5	0.0	47.0	7	70	71.3	
Oominican Republic	10	75	30.9	1.2	12	150	255.1	
cuador	14	69	38.1	9.2	19	149	100.0	
gypt	10	34	104.9	739.8	30	263	1067.1	
El Salvador	12	40	118.0	124.4	22	144	204.2	
ritrea	13	91	128.6	535.2	19	187	1254.2	
stonia	6	35	6.2	41.4	12	116	41.4	
thiopia	7	32	65.1	1532.0	12	133	1746.5	
iji	8	46	28.4	0.0	29	117	35.3	
inland	3	14	1.2	28.0	17	56	76.2	
rance	7	8	1.2	0.0	10	185	78.0	
	8	21	13.7	46.8	29	282	144.6	
Georgia								
Germany	9	24	4.7	47.6	11	165	82.8	
Shana	12	81	78.6	27.9	16	127	1549.7	
Greece	15	38	24.6	121.4	17	176	71.9	
Guatemala	15	39	58.4	29.3	22	294	667.8	
Guinea	13	49	178.8	405.0	29	278	512.2	

		Startir	ng a Business		Deali	ng with Li	censes
		J∆	NUARY 2005			JANUARY 2005	
Economy	Procedures (number)	Time (days)	<b>Cost</b> (% of income per capita)	Minimum capital (% of income per capita)	Procedures (number)	<b>Time</b> (days)	Cost (% of income per capita)
Cuwana	8	46	101.4	0.0	17	202	96.7
Guyana Haiti	8 12	203	101.4	155.0	17	186	1129.6
Honduras	13	62	64.1	34.1	14	199	759.6
Hong Kong, China	5	11	3.4	0.0	22	230	38.5
Hungary	6	38	22.4	79.6	25	213	279.1
Iceland	5	5	2.9	17.1	20	124	16.8
India	11	71	61.7	0.0	20	270	678.5
Indonesia	12	151	101.7	97.8	19	224	364.9
Iran	8	47	6.3	1.7	21	668	818.0
Iraq	11	77	37.4	31.6	14	210	311.5
Ireland	4	24	5.3	0.0	10	181	23.6
	5	34	5.3	0.0	21	219	93.5
Israel Italy	9	13	15.7	10.8	17	219	147.3
Jamaica	6	9	8.3	0.0	17	284	526.1
	11	31	10.7	75.3	11	87	19.7
Japan				75.3 1011.6			
Jordan	11	36	45.9		17	122	506.3
Kazakhstan	7	24	8.6	26.6	32	258	68.3
Kenya	13	54	48.2	0.0	11	170	40.0
Kiribati	6	21	71.0	38.4	• •		
Korea	12	22	15.2	308.8	14	60	232.6
Kuwait	13	35	2.2	133.8	26	149	278.9
Kyrgyz Republic	8	21	10.4	0.6	16	152	325.2
Lao PDR	9	198	15.1	23.4	24	208	224.5
Latvia	7	18	4.2	31.8	21	160	43.9
Lebanon	6	46	110.6	68.5	16	275	214.6
Lesotho	9	92	56.1	16.4	12	254	134.2
Lithuania	8	26	3.3	57.3	14	151	17.5
Macedonia, FYR	13	48	11.3	145.2	18	214	67.5
Madagascar	11	38	54.3	2158.0	19	356	447.8
Malawi	10	35	139.6	0.0	23	205	244.7
Malaysia	9	30	20.9	0.0	25	226	82.7
Maldives	6	12	12.4	6.6	9	131	40.3
Mali	13	42	190.7	490.8	17	260	4903.0
Marshall Islands	7	22	27.4	0.0	6	76	36.9
Mauritania	11	82	143.6	877.5	19	152	987.1
Mauritius	6	46	8.8	0.0	21	132	16.7
Mexico	9	58	15.6	13.9	12	222	159.0
Micronesia	7	36	27.7	50.3	6	53	41.4
Moldova	10	30	17.1	22.0	20	122	215.0
Mongolia	8	20	6.2	140.2	18	96	58.8
Morocco	5	11	12.0	700.3	21	217	1302.8
Mozambique	14	153	95.0	12.0	14	212	148.6
Namibia	10	95	18.8	0.0	11	169	892.0
Nepal	7	21	69.9	0.0	12	147	314.7
Netherlands	7	11	13.0	64.6	18	184	142.7
New Zealand	2	12	0.2	0.0	7	65	29.3
Nicaragua	8	42	139.1	0.0	12	192	1243.8
Niger	13	35	465.4	760.8	27	165	2920.3
Nigeria	9	43	73.8	43.3	16	465	355.8
Norway	4	43 13	2.7	43.3 27.0	13	97	53.9
Oman	9	34	4.8	97.3	16	271	1014.0
Pakistan	9 11	34 24	4.8 18.6	0.0	12	271	1014.0
r aki5ldii	11	24	18.0	0.0	12	218	11/0./

		Startir	ng a Business		Dealing with Licenses					
		JA	NUARY 2005			JANUARY 2005				
Economy	Procedures (number)	Time (days)	Cost (% of income per capita)	Minimum capital (% of income per capita)	Procedures (number)	Time (days)	Cost (% of income per capita)			
Palau	8	33	10.2	7.3	6	67	18.8			
Panama	7	19	24.8	0.0	22	128	114.3			
Papua New Guinea	8	56	30.2	0.0	20	218	124.7			
Paraguay	17	74	147.8	0.0	15	273	544.5			
Peru	10	102	38.0	0.0	19	201	366.3			
Philippines	11	48	20.3	2.0	23	197	121.0			
Poland	10	31	22.2	220.1	25	322	83.1			
Portugal	11	54	13.4	39.4	20	327	57.7			
Puerto Rico	7	7	1.0	0.0	20	137	103.3			
Romania	5	11	5.3	0.0	15	291	187.7			
Russia	8	33	5.0	4.4	22	528	353.7			
Rwanda	9	21	280.2	0.0	17	252	510.9			
Samoa	7	68	18.8	0.0	19	88	107.3			
São Tomé and Príncipe	9	192	97.0	0.0	13	259	1737.1			
Saudi Arabia	13	64	68.5	1236.9	18	131	82.1			
Senegal	9	57	108.7	260.4	18	185	175.9			
Serbia and Montenegro	10	15	6.0	9.5	21	212	2195.0			
Sierra Leone	9	26	835.4	0.0	48	236	268.9			
Singapore	6	6	1.1	0.0	11	129	24.0			
Slovakia	9	25	5.1	41.0	13	272	18.0			
Slovenia	9	60	10.1	17.0	14	207	128.7			
Solomon Islands	5	35	48.4	0.0						
South Africa	9	38	8.6	0.0	18	176	38.0			
Spain	10	47	16.5	15.7	12	277	77.1			
Sri Lanka	8	50	10.4	0.0	18	167	144.0			
Sudan	10	38	68.1	0.0						
Sweden	3	16	0.7	35.0	8	116	119.6			
Switzerland	6	20	8.7	31.3	15	152	59.2			
Syria	12	47	34.5	5111.9	20	134	359.8			
Taiwan, China	8	48	6.0	216.3	32	235	250.9			
Tanzania	13	35	161.3	6.0	26	313	4110.2			
Thailand	8	33	6.1	0.0	9	147	17.3			
Timor-Leste	10	92	125.4	909.1	24	192	51.0			
Togo	13	53	218.3	459.9	14	273	1223.4			
Tonga	4	32	11.7	0.0	15	81	198.0			
Tunisia	9	14	10.0	29.8	21	154	340.0			
Turkey	8	9	27.7	20.9	32	232	368.7			
Uganda	17	36	117.8	0.0	19	155	861.8			
Ukraine	15	34	10.6	183.0	18	265	229.4			
United Arab Emirates	12	54	44.3	416.9	21	125	2.1			
United Kingdom	6	18	0.7	0.0	19	115	70.2			
United States	5	5	0.5	0.0	19	70	16.9			
Uruguay	11	45	43.9	151.7	17	146	95.0			
Uzbekistan	9	35	15.5	20.2						
Vanuatu	8	39	65.6	0.0	7	82	427.1			
Venezuela	13	116	15.7	0.0	13	276	547.2			
Vietnam	11	50	50.6	0.0	14	143	64.1			
West Bank and Gaza	11	106	275.4	1409.8	18	144	779.2			
Yemen	12	63	240.2	2703.2	13	131	274.4			
Zambia	6	35	18.1	2.1	16	165	1671.2			
Zimbabwe	10	96	1442.5	53.0	21	481	1509.6			

		Hiring and Firing Workers						Registering Property			
			JANUAR	Y 2005				J	ANUARY 2005		
Economy	Difficulty of hiring index (0-100)	Rigidity of hours index (0-100)	Difficulty of firing index (0-100)	Rigidity of employment index	Hiring cost (% of salary)	Firing Cost (weeks of salary)		Procedures (number)	<b>Time</b> (days)	Cost (% of property value)	
Afghanistan	67	20	30	39	0	4		11	252	9.5	
Afghanistan Albania	44	80	20	39 48	31	64		11 7	47	9.5 3.6	
Algeria	44	60	50	51	27	17		16	52	9.0	
Angola	33	80	80	64	8	62		7	334	11.1	
Argentina	44	60	40	48	30	94		5	44	8.3	
Armenia	17	60	70	49	19	17		4	6	0.5	
Australia	0	40	10	17	21	4		5	5	7.1	
Austria	11	80	40	44	31	55		3	32	4.5	
Azerbaijan	33	40	40	38	27	42		7	61	0.4	
Bangladesh	11	40	20	24	0	47		11	363	11.0	
Belarus	0	40	40	27	39	21		7	231	0.1	
Belgium	11	40	10	20	55	16		7	132	12.8	
Benin	39	80	40	53	27	35		3	50	15.1	
Bhutan	78	60	0	46	0	94		5	72	1.0	
Bolivia	61	60	0	40	14	98		7	92	5.0	
Bosnia and Herzegovina	56	40	30	42	42	33		7	331	6.0	
Botswana	11	40	40	30	0	19		6	69	5.1	
Brazil	67	80	20	56	27	165		15	47	4.0	
Bulgaria	61	60	10	44	32	30		9	19	2.3	
Burkina Faso	83	100	70	84	23	57		8	107	16.2	
Burundi	67	80	60	69	7	25		5	94	18.9	
Cambodia	67	80	30	59	0	39		7	56	4.7	
Cameroon	28	60	80	56	15	40		5	93	19.0	
Canada	11	0	30	14	12	28		6	10	1.7	
Central African Republic	89	80	60	76	18	37		3	69	17.3	
Chad	67	80	70	72	21	21		6	44	21.3	
Chile	33	20	20	24	3	51		6	31	1.3	
China	11	40	40	30	30	90		3	32	3.1	
Colombia	72	60	40	57	28	44		7	23	3.5	
Congo, Dem. Rep.	100	100	70	90	9	31		8	106	10.2	
Congo, Rep.	89	80	70	80	16	42		6	103	22.1	
Costa Rica	56	60	0	39	24	34 68		6 7	21	3.6	
Côte d'Ivoire	44	80	10	45 57	15 17			_	369	14.3	
Croatia	61	60	50	57 24	17 37	38		5	956	5.0	
Czech Republic	33 11	20 40	20 10	24	3 <i>1</i>	22 39		4 6	123 42	3.0	
Denmark Dominican Republic	22	80	30	44	14	77		7	107	0.6 5.1	
Ecuador	44	60	70	58	13	131		10	21	6.7	
Egypt	0	80	80	53	26	162		7	193	6.1	
El Salvador	44	60	20	41	15	86		5	52	3.6	
Eritrea	0	60	20	27	2	69		6	91	9.1	
Estonia	33	80	40	51	33	33		4	65	0.5	
Ethiopia	33	60	30	41	0	40		15	56	10.4	
Fiji	22	40	0	21	8	28		3	48	12.0	
Finland	44	60	40	48	22	24		3	14	4.0	
France	78	80	40	66	47	32		9	183	6.5	
Georgia	0	60	70	43	31	4		6	9	0.6	
Germany	44	80	40	55	21	67		4	41	4.1	
Ghana	11	40	50	34	13	25		7	382	3.7	
Greece	78	80	40	66	30	69		12	23	13.7	
Guatemala	61	40	20	40	13	101		5	69	4.7	
Guinea	33	80	30	48	27	26		6	104	15.6	

		Hirir	ng and Fi		Registering Property				
			JANUAR	Y 2005				ANUARY 2005	
Economy	Difficulty of hiring index (0-100)	Rigidity of hours index (0-100)	Difficulty of firing index (0-100)	Rigidity of employment index (0-100)	Hiring cost (% of salary)	Firing Cost (weeks of salary)	Procedures (number)	<b>Time</b> (days)	Cost (% of property value)
Guyana					7		4	24	2.5
Haiti	11	40	20	24	9	26	5	683	8.1
Honduras	22	40	40	34	10	46	7	36	5.8
Hong Kong, China	0	0	0	0	5	13	5	83	5.0
Hungary	11	80	20	37	34	34	4	78	11.0
Iceland	33	60	0	31	12	13	3	4	2.4
India	56	40	90	62	12	79	6	67	8.9
Indonesia	61	40	70	57	10	145	7	42	11.0
Iran	78	60	10	49	23	90	9	36	5.0
Iraq	78	80	50	69	12	4	5	8	7.7
Ireland	28	40	30	33	11	52	5	38	10.3
Israel	0	80	20	33	6	90	7	144	7.5
Italy	61	80	30	57	33	47	8	27	0.9
Jamaica	11	0	20	10	12	60	5	54	13.5
Japan	17	40	0	19	13	21	6	14	4.1
Jordan	11	40	50	34	11	90	8	22	10.0
Kazakhstan	0	60	10	23	22	8	8	52	1.6
Kenya	33	20	30	28	5	47	8	73	4.1
Kiribati	0	0	50	17	8	46	4	58	0.1
Korea	44	60	30	45	17	90	7	11	6.3
Kuwait	0	60	0	20	11	42	8	75	0.6
Kyrgyz Republic	33	40	40	38	27	21	7	10	5.3
Lao PDR	11	60	80	50	5	36	9	135	4.2
Latvia	67	40	70	59	22	17	9	54	2.1
Lebanon	33	0	40	24	22	17	8	25	5.9
Lesotho	56	60	10	42	0	47	6	101	8.5
Lithuania	33	60	40	44	28	34	3	3	0.8
Macedonia, FYR	61	60	40	54	33	41	6	74	3.6
Madagascar	67	60	50	59	18	41	8	134	11.0
Malawi	22	20	20	21	1	90	6	118	3.4
Malaysia	0	20	10	10	13	65	4	143	2.3
Maldives	0	20	0	7	0	20			
Mali	78	60	60	66	24	81	5	44	20.0
Marshall Islands	33	0	0	11	11	0	4	12	1.7
Mauritania	100	60	60	73	17	31	4	49	6.8
Mauritius	0	60	50	37	7	15	5	210	16.5
Mexico	33	60	60	51	24	75	5	74	5.3
Micronesia	33	0	0	11	6	0	3	8	1.1
Moldova	33	100	70	68	30	21	6	48	1.5
Mongolia	11	80	10	34	19	17	5	11	2.3
Morocco	100	40	40	60	18	83	3	82	6.1
Mozambique	83	80	20	61	4	141	8	42	5.2
Namibia	0	60	20	27	0	24	9	28	9.3
Nepal	22	20	90	44	0	90	2	2	6.2
Netherlands	28	60	60	49	16	16	2	2	6.2
New Zealand	11	0	10	7	0 17	0	2	2	0.1
Nicaragua	11	80	50	47	17	24	7	65	6.5
Niger	100	100	70	90	16	76	5	49	14.0
Nigeria	33	60	20	38	8	4	21	274	27.1
Norway	44	40	30	38	14	12	1	1	2.5
Oman	44 67	60	0	35 46	9	13	4	16	3.0
Pakistan	67	40	30	46	12	90	5	49	3.2

		Hiring and Firing Workers						Registering Property			
			JANUAR	Y 2005					JANUARY 2005		
Economy	Difficulty of hiring index (0-100)	Rigidity of hours index (0-100)	Difficulty of firing index (0-100)	Rigidity of employment index (0–100)	Hiring cost (% of salary)	Firing Cost (weeks of salary)		Procedures (number)	<b>Time</b> (days)	Cost (% of property value)	
Palau	0	0	0	0	6	0		3	14	0.3	
Panama	78	40	70	63	14	47		7	44	2.4	
Papua New Guinea	22	20	20	21	8	38		4	72	5.2	
Paraguay	56	60	60	59	17	99		7	48	2.0	
Peru	44	60	40	48	10	56		5	33	3.2	
Philippines	56	40	40	45	9	90		8	33	5.7	
Poland	11	60	40	37	26	25		6	197	1.6	
Portugal	33	80	60	58	24	98		5	83	7.4	
Puerto Rico	56	20	30	35	16	0		8	15	1.6	
Romania	67	60	50	59	34	98		8	170	2.0	
Russia	0	60	30	30	36	17		6	52	0.4	
Rwanda	56	60	60	59	8	54		5	371	9.6	
Samoa	11	20	0	10	6	42		5	147	1.9	
São Tomé and Príncipe Saudi Arabia	61	60	60	60 13	6 11	108 79		6	51	12.6	
	0 61	40 60	0 70	64	23	79 38		4 6	4 114	0.0 18.0	
Senegal Serbia and Montenegro	44	0	40	28	25	21		6	111	5.3	
Sierra Leone	89	80	70	80	10	188		8	58	15.4	
Singapore	0	0	0	0	13	4		3	9	2.8	
Slovakia	17	60	40	39	35	13		3	17	0.1	
Slovenia	61	80	50	64	17	43		6	391	2.0	
Solomon Islands	11	20	20	17	8	52		6	86	10.2	
South Africa	56	40	60	52	3	38		6	23	11.0	
Spain	67	80	50	66	32	56		3	25	7.2	
Sri Lanka	0	40	80	40	16	176		8	63	5.1	
Sudan	0	60	70	43	19	37					
Sweden	28	60	40	43	33	24		1	2	3.0	
Switzerland	0	40	10	17	14	12		4	16	0.4	
Syria	11	60	50	40	17	79		4	34	30.4	
Taiwan, China	78	60	30	56	10	90		3	5	6.2	
Tanzania	67	80	60	69	16	38		12	61	12.2	
Thailand	33	20	0	18	5	47		2	2	6.3	
Timor-Leste	67	20	50	46	0	21		7	71	10.0	
Togo	78	80	80	79	25	66		6	212	7.5	
Tonga	0	40	0	13	0	0		4	108	10.3	
Tunisia	61	0	100	54	19	29		5	57	6.1	
Turkey	44	80	40	55	22	112		8	9	3.2	
Uganda	0	20	20	13	10	12		8	48	5.1	
Ukraine	44 0	60	80 20	61 33	36	17 96		10	93	3.8 2.0	
United Arab Emirates United Kingdom	11	80 20	10	14	13 9	34		3	9 21	4.1	
United States	0	0	10	3	8	0		4	12	0.5	
Uruguay	33	60	0	31	20	26		8	66	7.1	
Uzbekistan	33	40	30	34	36	31		12	97	10.5	
Vanuatu	39	40	10	30	6	55		2	188	7.0	
Venezuela	33	80	0	38	15	46		7	33	2.1	
Vietnam	44	40	70	51	17	98		5	67	1.2	
West Bank and Gaza	33	60	20	38	13	90		7	58	4.7	
Yemen	0	80	30	37	17	17		6	21	3.9	
Zambia	0	20	10	10	9	176		6	70	9.6	
Zimbabwe	11	40	20	24	6	29		4	30	22.6	

		Getting (	Credit		Protecting Investors					
		JANUARY 2	2005			JANUARY	2005	Ctropath		
Economy	Strength of legal rights index (0–10)	Depth of credit information index (0-6)		Private bureau coverage (% of adults)	Extent of disclosure index (0-10)	Extent of director liability index (0-10)	Ease of shareholder suits index (0-10)	Strength of investor protection index (0-10)		
Afghanistan	0	0	0.0	0.0	0	0	2	0.7		
Albania	9	0	0.0	0.0	0	6	2	2.7		
Algeria	3	0	0.0	0.0	8	4	1	4.3		
Angola	3	4	2.9	0.0	5	6	6	5.7		
Argentina	3	6	22.1	95.0	7	2	7	5.3		
Armenia	4	3	2.6	0.0						
Australia	9	5	0.0	100.0	8	2	8	6.0		
Austria	5	6	1.2	45.4	2	5	4	3.7		
Azerbaijan	6	3	0.4	0.0	0	5	7	4.0		
Bangladesh	7	2	0.4	0.0	6	7	7	6.7		
Belarus	5	3		0.0	1	4	7	4.0		
Belgium	5	4	55.3	0.0	8	7	7	7.3		
Benin	4	1	3.5	0.0	5	8	4	5.7		
Bhutan	3	0	0.0	0.0	6	6	4	5.3		
Bolivia	3	4	10.3	24.6	1	5	7	4.3		
Bosnia and Herzegovina	8	5	0.0	19.3	3	6	5	4.7		
Botswana	9	5	0.0	30.8	8	2	3	4.3		
Brazil	2	5	9.6	53.6	5	7	4	5.3		
Bulgaria	6	3	13.6	0.0	8	1	7	5.3		
Burkina Faso	4	1	1.9	0.0	6	5	3	4.7		
Burundi	2	3	0.2	0.0						
Cambodia	0	0	0.0	0.0	5	9	2	5.3		
Cameroon	4	2	0.8	0.0	8	3	6	5.7		
Canada	7	6	0.0	100.0	8	9	9	8.7		
Central African Republic	3	2	1.2	0.0						
Chad	3	2	0.2	0.0	3	6	5	4.7		
Chile	4	6	45.7	22.1	8	4	5	5.7		
China	2	3	0.4	0.0	10	1	2	4.3		
Colombia	4	4	0.0	31.7	7	1	9	5.7		
Congo, Dem. Rep.	3	0	0.0	0.0	3	4	5	4.0		
Congo, Rep.	2	2	2.3	0.0	4	5	6	5.0		
Costa Rica	4	6	34.8	4.5	2	5	2	3.0		
Côte d'Ivoire	2	1	3.0	0.0	6	5	3	4.7		
Croatia	4	0	0.0	0.0	2	5	2	3.0		
Czech Republic	6	5	2.8	37.9	2	5	8	5.0		
Denmark	7	4	0.0	7.7	7	5	7	6.3		
Dominican Republic	4	5	19.2	34.6	3	0	9	4.0		
Ecuador	3	4	13.6	0.0	1	5	6	4.0		
Egypt	1	2	1.2	0.0	5	2	5	4.0		
El Salvador	5	5	17.3	78.7	6	2	6	4.7		
Eritrea	3	0	0.0	0.0	4	5	5	4.7		
Estonia	4	5	0.0	12.5	8	4	6	6.0		
Ethiopia	5	0	0.0	0.0	1	4	3	2.7		
Fiji	8	4	0.0	28.3	5	5	7	5.7		
Finland	6	5	0.0	14.7	6	4	7	5.7		
France	3	2	1.8	0.0	10	1	5	5.3		
Georgia	7	0	0.0	0.0	4	4	4	4.0		
Germany	8	6	0.6	88.2	5	5	6	5.3		
Ghana	5	0	0.0	0.0	7	7	4	6.0		
Greece	3	4	0.0	17.7	1	4	5	3.3		
Guatemala	4	5	0.0	9.9	1	3	7	3.7		
Guinea	2	1	0.0	0.0	5	6	3	4.7		
Camica			0.0	0.0				7.7		

		Getting (	Credit		Protecting Investors				
		JANUARY 2	2005				JANUARY	' 2005	Ctronath
Economy	Strength of legal rights index (0–10)	Depth of credit information	Public registry coverage	Private bureau coverage (% of adults)		Extent of disclosure index (0-10)	Extent of director liability index (0-10)	Ease of shareholder suits index (0-10)	Strength of investor protection index (0-10)
Guyana	3	0	0.0	0.0		5	4	4	4.3
Haiti	2	2	0.3	0.0		4	3	4	3.7
Honduras	5	4	11.2	18.7		1	5	4	3.3
Hong Kong, China	10	5	0.0	64.5		10	8	8	8.7
Hungary	6	5	0.0	4.0		1	5	8	4.7
Iceland	7	5	0.0	100.0		4	5	6	5.0
India	5	2	0.0	1.7		7	4	7	6.0
Indonesia	5	3	0.0	0.1		8	5	3	5.3
Iran	5	3	13.7	0.0		3	5	0	2.7
Iraq	4	0	0.0	0.0		4	5	5	4.7
Ireland	8	5	0.0	100.0		9	5	9	7.7
Israel	8	5	0.0	0.7		8	8	9	8.3
Italy	3	6	6.1	59.9		7	2	5	4.7
Jamaica	6	0	0.0	0.0		3	8	5	5.3
Japan	6	6	0.0	61.2		6	7	7	6.7
Jordan	6	2	0.6	0.0		5	2	4	3.7
Kazakhstan	5	0	0.0	0.0		7	2	6	5.0
Kenya	8	5	0.0	0.1		4	2	10	5.3
Kiribati	6	0	0.0	0.0		6	5	8	6.3
Korea	6	5	0.0	80.7		7	2	5	4.7
Kuwait	5	4	0.0	16.1		5	5	5	5.0
Kyrgyz Republic	8	2	0.0	0.2		8	1	8	5.7
Lao PDR	2	0	0.0	0.0		4	2	4	3.3
Latvia	8	3	1.1	0.0		5	4	8	5.7
Lebanon	4	4	3.5	0.0		8	1	4	4.3
Lesotho	5	0	0.0	0.0		2	2	8	4.0
Lithuania	4	6	2.5	12.1		5	4	7	5.3
Macedonia, FYR	6	3	1.9	0.0		5	7	6	6.0
Madagascar	4	2	0.3	0.0		5	6	6	5.7
Malawi	7	0	0.0	0.0		4	7	5	5.3
Malaysia	8	6	33.7			10	9	7	8.7
Maldives	4	0	0.0	0.0		0	8	8	5.3
Mali	3	1	2.3	0.0		6	5	3	4.7
Marshall Islands	6	0	0.0	0.0		2	0	8	3.3
Mauritania	7	1	0.2	0.0					
Mauritius	7	0	0.0	0.0		6	8	9	7.7
Mexico	2	6	0.0	49.4		6	0	5	3.7
Micronesia	6	0	0.0	0.0		0	0	8	2.7
Moldova	6	0	0.0	0.0		7	1	6	4.7
Mongolia	5	3	4.7	0.0					
Morocco	2	1	2.0	0.0		6	5	1	4.0
Mozambique	4	4	8.0	0.0					
Namibia	5	5	0.0	35.2		8	5	7	6.7
Nepal	4	3	0.0	0.1		4	1	9	4.7
Netherlands	8	5	0.0	68.9		4	3	6	4.3
New Zealand	9	5	0.0	95.8		10	9	10	9.7
Nicaragua	4	4	8.1	0.0		4	5	6	5.0
Niger	4	1	0.9	0.0		6	5	3	4.7
Nigeria	7	3	0.0	0.3		6	7	4	5.7
Norway	6	4	0.0	100.0		7	6	7	6.7
Oman	3	0	0.0	0.0		8	6	3	5.7
Pakistan	4	4	0.3	0.9		6	6	7	6.3

		Getting (	Credit			Protecting	Investors	
		JANUARY 2	2005			JANUAR\	/ 2005	Strength
Economy	Strength of legal rights index (0–10)	Depth of credit information index (0-6)	Public registry coverage (% of adults)	Private bureau coverage (% of adults)	Extent of disclosure index (0-10)	Extent of director liability index (0-10)	Ease of shareholder suits index (0-10)	of investor protection index (0-10)
Palau	5	0	0.0	0.0	0	0	8	2.7
Panama	6	6	0.0	40.2	3	4	7	4.7
Papua New Guinea	6	0	0.0	0.0	5	5	8	6.0
Paraguay	3	6	8.7	52.2	6	5	6	5.7
Peru	2	6	30.2	27.8	7	5	7	6.3
Philippines	3	2	0.0	3.7	1	2	7	3.3
Poland	3	4	0.0	38.1	7	4	8	6.3
Portugal	5	4	64.3	9.8	7	5	6	6.0
Puerto Rico	6	5	0.0	63.6				
Romania	4	4	1.4	1.0	8	5	4	5.7
Russia	3	0	0.0	0.0	7	3	5	5.0
Rwanda	1	2	0.1	0.0				
Samoa	7	0	0.0	0.0	5	6	8	6.3
São Tomé and Príncipe		0	0.0	0.0	6	1	6	4.3
Saudi Arabia	4	5	0.2	10.2	8	4	3	5.0
Senegal	3	1	4.3	0.0	7	1	3	3.7
Serbia and Montenegro	5	1	0.1	0.0	7	6	4	5.7
Sierra Leone	5	0	0.0	0.0	3	6	5	4.7
Singapore	10	4	0.0	38.6	10	9	9	9.3
Slovakia	9	2	0.5	18.1	2	4	6	4.0
Slovenia	6	3	2.7	0.0	3	8	6	5.7
Solomon Islands	6	0	0.0	0.0	5	6	8	6.3
South Africa	5	5	0.0	63.4	8	8	8	8.0
Spain	5	6	42.1	6.5	4	6	4	4.7
Sri Lanka	3	3	0.0	2.2	4	5	7	5.3
Sudan	5	0	0.0	0.0				
Sweden	6	5	0.0	100.0	2	5	7	4.7
Switzerland	6	5	0.0	23.3	1	5	6	4.0
Syria	5	0	0.0	0.0	5	7	1	4.3
Taiwan, China	4	5	0.0	57.1	8	4	4	5.3
Tanzania	5	0	0.0	0.0	3	3	0	2.0
Thailand	5	4	0.0	18.4	10	2	6	6.0
Timor-Leste	3	0	0.0	0.0	7	<u>-</u> 1	3	3.7
Togo	2	1	3.5	0.0	4	3	5	4.0
Tonga	5	0	0.0	0.0	3	6	8	5.7
Tunisia	4	2	8.2	0.0	0	4	6	3.3
Turkey	1	5	4.9	27.6	8	3	4	5.0
Uganda	5	0	0.0	0.0	7	5	4	5.3
Ukraine	8	0	0.0	0.0	1	3	4	2.7
United Arab Emirates	4	2	1.5	0.0	4	8	2	4.7
United Kingdom	10	6	0.0	76.2	10	7	7	8.0
United States	7	6	0.0	100.0	7	9	9	8.3
Uruguay	4	5	5.5	80.0	3	4	8	6.5 5.0
Uzbekistan	5	0	0.0	0.0	4	6	3	4.3
Vanuatu	6	0	0.0	0.0	5	6	8	6.3
Vanuatu Venezuela	4	4	16.8	0.0	3	2	2	2.3
Viletnam	3	3	1.1	0.0	3 4	1	2	2.3
West Bank and Gaza	5 2	0	0.0	0.0	6	4	3	4.3
Yemen	6	0	0.0					
Zambia Zimbabwe				0.0	10	4	8	7.3
FILLINGDING	7	0	0.0	0.0	8	1	4	4.3

	Pa	ying Tax	es	Trading across Borders					
		JANUARY 2005				JANUAF	RY 2005		
Economy	Payments (number)	<b>Time</b> (hours per year)	Total tax payable (% of gross profit)	Documents for export (number)	Signatures for export (number)	Time for export (days)	Documents for import (number)	Signatures for import (number)	Time for import (days)
Afghanistan	2	80	21.4				10	57	97
Albania	53	240	71.6	6	13	37	12	17	38
Algeria	63	504	58.5	8	8	29	8	12	51
Angola	30	656	32.5				10	28	64
Argentina	35	580	97.9	6	6	23	7	9	30
Armenia	50	1120	53.8	7	12	34	6	15	37
Australia	12	107	37.0	5	2	12	11	2	16
Austria	20	272	50.8	4	2	8	5	3	9
Azerbaijan	35	756	41.4	7	40	69	18	55	79
Bangladesh	17	640	50.4	7	15	35	16	38	57
Belarus	113	1188	121.8	7	9	33	7	10	37
Belgium	10	160	44.6	5	2	7	6	2	9
Benin	75	270	53.1	8	10	36	11	14	49
Bhutan	30	370	23.3	10	12	39	14	12	42
Bolivia	41	1080	64.0	9	15	43	9	16	49
Bosnia and Herzegovina	73	100	19.7	9	15	32	15	18	43
Botswana	24	140	52.9	6	7	37	9	10	42
Brazil	23	2600	147.9	7	8	39	14	16	43
Bulgaria	27	616	38.6	7	5	26	10	4	24
Burkina Faso	40	270	48.3	9	19	71	13	37	66
Burundi	41	140	173.5	11	29	67	19	55	124
Cambodia	27	97	31.1	8	10	43	12	18	55
Cameroon	51	1300	47.6	10	11	39	14	20	53
Canada	10	119	32.5	6	2	12	7	1	12
Central African Republic	66	504	60.9	9	38	116	10	75	122
Chad	65	122	51.3	7	32	87	14	42	111
Chile	8	432	46.7	6	7	23	8	8	24
China	34	584	46.9	6	7	20	11	8	24
Colombia	54	432	75.1	6	7	34	11	12	48
Congo, Dem. Rep.	34	312	134.7	8	45	50	15	80	67
Congo, Rep.	94	576	66.9	8	42	50	12	51	62
Costa Rica	41	402	54.3	7	8	36	13	8	42
Côte d'Ivoire	71	270	46.9	7	11	21	16	21	48
Croatia	39	232	47.1	9	10	35	15	10	37
Czech Republic	14	930	40.1	5	3	20	8	4	22
Denmark	18	135	63.4	3	2	5	3	1	5
Dominican Republic	85	124	57.2	6	3	17	11	6	17
Ecuador	33	600	33.9	12	4	20	11	7	42
Egypt	39	504	32.1	8	11	27	9	8	29
El Salvador	65	224	32.2	7	10	43	15	11	54
Eritrea	18	216	66.3	11	20	69	17	33	69
Estonia	11	104	39.5	5	2	12	5	5	14
Ethiopia	20	52	43.6	8	33	46	13	45	57
Fiji	22	140	44.4	6	5	22	13	2	22
Finland	19		52.1	4	3	7	3	1	7
France	29	72	42.8	7	3	22	13	3	23
Georgia	49	448	49.7	9	35	54	15	42	52
Germany	32	105	50.3	4	1	6	4	1	6
Ghana	35	304	45.3	6	11	47	13	13	55
Greece	32	204	47.9	7	6	29	11	9	34
Guatemala	50	260	53.4	8	6	20	7	5	36
Guinea	55	416	51.2	7	11	43	12	23	56

	Pa	ying Tax	es		Trac	ding acr	oss Borde	rs	
		JANUARY 2005				JANUAF			
Economy	Payments (number)	<b>Time</b> (hours per year)	Total tax payable (% of gross profit)	Documents for export (number)	Signatures for export (number)	Time for export (days)	Documents for import (number)	Signatures for import (number)	Time for import (days)
Guyana	45	288	20.7	8	10	42	11	15	54
Haiti	53		31.7	8	20	58	9	35	60
Honduras	48	424	43.2	7	17	34	15	21	46
Hong Kong, China	1	80	14.3	6	4	13	8	3	16
Hungary	24	304	56.8	6	4	23	10	5	24
Iceland	19	175	52.2	7	3	15	6	2	15
India	59	264	43.2	10	22	36	15	27	43
Indonesia	52	560	38.8	7	3	25	10	6	30
Iran	28 13	48	14.6 5.6	10	30 70	45 105	11 19	45 75	51 135
Iraq Ireland	8	48 76	5.6 45.3	5	70 5	14	4	75 5	155
Israel	33	210	43.3 57.5	5	2	10	5	4	13
Italy	20	360	59.8	8	5	28	16	10	38
Jamaica	72	414	49.4	5	7	20	8	7	26
Japan	26	315	34.6	5	3	11	7	3	11
Jordan	10	101	39.8	7	6	28	12	5	28
Kazakhstan	34	156	41.6	14	15	93	18	17	87
Kenya	17	372	68.2	8	15	45	13	20	62
Kiribati	16		15.6	6	5	31	11	6	32
Korea	26	290	29.6	5	3	12	8	5	12
Kuwait	14		8.2	5	10	30	11	12	39
Kyrgyz Republic	95	204	59.4				18	27	127
Lao PDR	31	180	24.7	12	17	66	16	28	78
Latvia	39	320	38.7	9	6	18	13	7	21
Lebanon	33	208	30.4	6	15	22	12	35	34
Lesotho	19	564	37.7				10	15	50
Lithuania	13 54	162 96	41.6 40.1	5 10	5 8	6 32	12 10	4	17 35
Macedonia, FYR Madagascar	29	400	58.9	7	15	50	9	11 18	59
Malawi	33	782	56.5	9	12	41	6	20	61
Malaysia	28		11.6	6	3	20	12	5	22
Maldives	1	0	5.5	7	4	24	12	4	29
Mali	60	270	44.0	10	33	67	16	60	61
Marshall Islands	20	160	42.6				6	6	14
Mauritania	61	696	75.8	9	13	42	7	25	40
Mauritius	7	158	38.2	5	4	16	7	4	16
Mexico	49	536	31.3	6	4	18	8	11	26
Micronesia	8	128	32.1				14	5	33
Moldova	44	250	44.7	7	12	33	7	13	35
Mongolia	43		45.3	11	21	66	10	27	74
Morocco	28	690	54.8	7	13	31	11	17	33
Mozambique	35	230	50.9	6	12	41	16	12	41
Namibia	23	50	43.9	9	7	32	14	7	25
Nepal	23	408	31.8	7 5	12	44 7	10	24	38
Netherlands New Zealand	22	700 70	53.3 44.2		3 2		4	1	8
New Zealand Nicaragua	8 64	70 240	44.2 54.3	5 6	4	8 38	9 7	2 5	13 38
Niger	44	270	49.4				19	5 52	38 89
Nigeria	36	1120	27.1	11	39	41	13	71	53
Norway	3	87	60.1	4	3	7	4	3	7
Oman	13	52	5.2	9	7	23	13	9	27
Pakistan	32	560	57.4	8	10	33	12	15	39
				-	-				

	Pa	ying Tax	es	Trading across Borders					
		JANUARY 2005				JANUAF	RY 2005		
Economy	Payments (number)	<b>Time</b> (hours per year)	Total tax payable (% of gross profit)	Documents for export (number)	Signatures for export (number)	Time for export (days)	Documents for import (number)	Signatures for import (number)	Time for import (days)
Palau	17	128	40.0	7	3	20	9	4	26
Panama	45	424	32.9	8	3	30	12	3	32
Papua New Guinea	43	198	36.7	5	5	30	10	6	32
Paraguay	33	328	37.9	9	7	34	13	11	31
Peru	53	424	50.7	8	10	24	13	13	31
Philippines	62	94	46.4	6	5	19	8	7	22
Poland	43	175	55.6	6	5	19	7	8	26
Portugal	7	328	45.4	6	4	18	7	5	18
Puerto Rico	41	140	17.8	9	3	15	10	3	19
Romania	62	188	51.1	7	6	27	15	10	28
Russia	27	256	40.8	8	8	29	8	10	35
Rwanda	42	168	53.9	14	27	63	19	46	92
Samoa	35	224	35.8	6	4	12	8	6	13
São Tomé and Príncipe	29	1008	27.4	7	8	31	9	12	40
Saudi Arabia	13	70	1.4	5	12	36	9	18	44
Senegal	59	696	45.0	6	8	6	10	12	26
Serbia and Montenegro	41	168	46.3	9	15	32	15	17	44
Sierra Leone	20	399	163.9	7	8	36	7	22	39
Singapore	16	30	19.5	5	2	6	6	2	8
Slovakia	31	344	39.5	9	8	20	8	10	21
Slovenia	29	272	47.3	9	7	20	11	9	24
Solomon Islands	33	80	13.5				7	5	24
South Africa	32	350	43.8	5	7	31	9	9	34
Spain	7	56	48.4	4	3	9	5	3	10
Sri Lanka	42		49.4	8	10	25	13	15	27
Sudan				9	35	82	15	50	111
Sweden	5	122	52.6	4	1	6	3	1	6
Switzerland	25	63	22.0	8	5	21	13	5	22
Syria	22	336	20.8	12	19	49	18	47	63
Taiwan, China	15	296	23.6	8	9	14	8	11	14
Tanzania	48	248	51.3	7	10	30	13	16	51
Thailand	44	52	29.2	9	10	23	14	10	25
Timor-Leste	15	640	34.9	6	9	32	11	12	37
Togo	51	270	50.9	8	8	34	11	14	43
Tonga	11	156	32.0	6	4	11	9	5	11
Tunisia	31	112	52.7	5	8	25	8	12	33
Turkey	18	254	51.1	9	10	20	13	20	25
Uganda	31	237	42.9	13	18	58	17	27	73
Ukraine	84	2185	51.0	6	9	34	10	10	46
United Arab Emirates	15	12	8.9	6	3	18	6	3	18
United Kingdom	22		52.9	5	5	16	4	5	16
United States	9	325	21.5	6	5	9	5	4	9
Uruguay	54	300	80.2	9	10	22	9	12	25
Uzbekistan	118	152	75.6				18	32	139
Vanuatu	32	120	28.1	9	6	7	14	9	9
Venezuela	68	864	48.9	8	6	34	13	9	42
Vietnam	44	1050	31.5	6	12	35	9	15	36
West Bank and Gaza	49		42.0	6	10	27	9	18	42
Yemen	32	248	128.8	6	8	33	9	20	31
Zambia	36	132	38.6	16	25	60	19	28	62
Zimbabwe	59	216	48.6	9	18	52	15	19	66

	Ent	forcing Contra	icts	C	losing a Busines	S
		JANUARY 2005			JANUARY 2005	
						Recovery
Economy	Procedures (number)	<b>Time</b> (days)	<b>Cost</b> (% of debt)	<b>Time</b> (years)	<b>Cost</b> (% of estate)	rate (cents on the dollar)
Afghanistan		400	24.0	NO PRACTICE	NO PRACTICE	0.0
Albania	39	390	28.6	4.0	38.0	26.9
Algeria	49	407	28.7	3.5	3.5	37.4
Angola	47	1011	11.2	6.2	22.0	0.6
Argentina	33	520	15.0	2.8	14.5	34.9
Armenia	24	185	17.8	1.9	4.0	41.0
Australia	11	157	14.4	1.0	8.0	79.9
Austria	20	374	9.8	1.1	18.0	73.3
Azerbaijan	25	267	19.8	2.7	8.0	33.0
Bangladesh	29	365	21.3	4.0	8.0	24.2
Belarus	28	225	26.7	5.8	22.0	21.6
Belgium	27	112	6.2	0.9	3.5	86.6
Benin	49	570	29.6	3.1	14.5	9.4
Bhutan	20	275	113.8	NO PRACTICE	NO PRACTICE	0.0
Bolivia	47	591	10.6	1.8	14.5	36.9
Bosnia and Herzegovina Botswana	36 26	330 154	19.6 24.8	3.3 2.2	9.0 14.5	32.0 54.4
Brazil	26	546	24.8 15.5	10.0	9.0	0.4
Bulgaria	34	440	14.0	3.3	9.0	33.5
Burkina Faso	41	446	95.4	3.3 4.0	9.0	6.3
Burundi	47	433	32.5	4.0	18.0	16.4
Cambodia	31	401	121.3	NO PRACTICE	NO PRACTICE	0.0
Cameroon	58	585	36.4	3.2	14.5	23.5
Canada	17	346	12.0	0.8	3.5	90.1
Central African Republic	45	660	72.2	4.8	76.0	0.0
Chad	52	526	54.9	10.0	63.0	0.0
Chile	28	305	10.4	5.6	14.5	23.1
China	25	241	25.5	2.4	22.0	31.5
Colombia	37	363	18.6	3.0	1.0	55.1
Congo, Dem. Rep.	51	909	256.8	5.2	22.0	1.6
Congo, Rep.	47	560	43.0	3.0	24.0	19.2
Costa Rica	34	550	41.2	3.5	14.5	18.2
Côte d'Ivoire	25	525	47.6	2.2	18.0	14.9
Croatia	22	415	10.0	3.1	14.5	28.4
Czech Republic	21	290	9.1	9.2	14.5	17.8
Denmark	15	83	5.3	3.3	9.0	63.0
Dominican Republic	29	580	35.0	3.5	38.0	5.4
Ecuador	41	388	15.3	8.0	63.0	20.7
Egypt	55	410	18.4	4.2	22.0	16.1
El Salvador	41	275	12.5	4.0	9.0	30.5
Eritrea	27	385	19.9	1.7	14.5	0.0
Estonia	25	150	10.6	3.0	9.0	39.0
Ethiopia	30	420	14.8	2.4	14.5	36.9
Fiji	26	420	53.8	1.8	38.0	20.6
Finland	27	228	6.5	0.9	3.5	89.0
France	21	75	11.7	1.9	9.0	47.6
Georgia	18	375 175	31.7	3.3	3.5	20.8
Germany	26	175	10.5	1.2	8.0	53.0
Ghana	23	200	14.4	1.9	22.0	23.7
Greece	14 37	151 1450	12.7	2.0	9.0	45.9 21.2
Guatemala	37 44	1459 306	14.5	4.0	14.5	21.2
Guinea	44	300	27.6	3.8	8.0	23.3

	Enf	orcing Contra	icts	C	losing a Busines	is .
		JANUARY 2005			JANUARY 2005	
						Recovery
<b>.</b>	Procedures	Time	Cost	Time	Cost	rate (cents on
Economy	(number)	(days)	(% of debt)	(years)	(% of estate)	the dollar)
Guyana		525	24.4	1.5	42.0	16.7
Haiti	35	368	25.0	5.7	29.5	2.9
Honduras	36	545	33.1	3.8	8.0	21.9
Hong Kong, China	16	211	12.9	1.1	9.0	81.2
Hungary	21	365	8.1	2.0	14.5	35.7
Iceland	14	158	9.3	1.0	3.5	81.7
India	40	425	43.1	10.0	9.0	12.8
Indonesia	34	570	126.5	5.5	18.0	13.1
Iran	23	545	12.0	4.5	9.0	19.3
Iraq	65	320	10.5			
Ireland	16	217	21.1	0.4	9.0	88.0
Israel	27	585	22.1	4.0	23.0	42.8
Italy	18	1390	17.6	1.2	22.0	40.0
Jamaica	18	202	27.8	1.1	18.0	63.9
Japan	16	60	8.6	0.6	3.5	92.6
Jordan	43	342	8.8	4.3	9.0	27.9
Kazakhstan	47	380	8.5	3.3	18.0	19.9
Kenya	25	360	41.3	4.5	22.0	15.0
Kiribati	18	440	71.0	2.7	38.0	14.1
Korea	29	75	5.4	1.5	3.5	81.7
Kuwait	52	390	13.3	4.2	1.0	38.3
Kyrgyz Republic	46	492	47.9	3.5	4.0	19.7
Lao PDR	53	443	30.3	5.0	76.0	0.0
Latvia	20	186	10.4	1.1	4.0	83.1
Lebanon	39	721	26.7	4.0	22.0	18.6
Lesotho	49	285	23.9	2.6	8.0	35.9
Lithuania	17	154	9.1	1.2	7.0	53.6
Macedonia, FYR	27	509	32.8	3.7	28.0	15.4
Madagascar	29	280	22.8	NO PRACTICE	NO PRACTICE	0.0
Malawi	16	277	136.5	2.6	29.5	12.3
Malaysia	31 28	300	20.2 8.7	2.3 6.7	14.5 4.0	38.8
Maldives Mali	28	434 340	34.6	3.6	18.0	18.0
Marshall Islands	34	440	95.9	5.3	38.0	4.0
Mauritania	28	410	29.3	8.0	9.0	8.1
Mauritius	17	367	8.6	2.0	14.5	31.1
Mexico	37	421	20.0	1.8	18.0	64.1
Micronesia	28	410	124.4	5.3	38.0	3.3
Moldova	37	340	16.2	2.8	9.0	27.3
Mongolia	26	314	22.6	4.0	8.0	17.0
Morocco	17	240	17.7	1.8	18.0	35.1
Mozambique	38	580	16.0	5.0	9.0	13.3
Namibia	31	270	28.3	1.0	14.5	45.3
Nepal	28	350	25.8	5.0	9.0	23.9
Netherlands	22	48	17.0	1.7	1.0	86.7
New Zealand	19	50	4.8	2.0	3.5	71.0
Nicaragua	20	155	16.3	2.2	14.5	33.8
Niger	33	330	42.0	5.0	18.0	2.6
Nigeria	23	730	37.2	1.5	22.0	31.1
Norway	14	87	4.2	0.9	1.0	91.1
Oman	41	455	10.0	7.0	3.5	24.9
Pakistan	46	395	35.2	2.8	4.0	44.3
			•			Í

	Ent	forcing Contra	icts	C	losing a Busines	S
		JANUARY 2005			JANUARY 2005	
						Recovery
		<u>.</u> .	<i>a .</i>	<b>-</b>		rate
Economy	Procedures (number)	<b>Time</b> (days)	<b>Cost</b> (% of debt)	<b>Time</b> (years)	<b>Cost</b> (% of estate)	(cents on the dollar)
Palau	34	465	34.7	6.5	38.0	3.5
Panama	45	355	37.0	2.0	29.5	25.8
Papua New Guinea	22	440	110.3	2.8	38.0	13.0
Paraguay	46	285	30.4	3.9	9.0	13.3
Peru	35	381	34.7	3.1	7.0	31.3
Philippines	25	360	50.7	5.7	38.0	4.1
Poland	41	980	8.7	1.4	22.0	64.0
Portugal	24	320	17.5	2.0	9.0	74.7
Puerto Rico	43	270	21.0	3.8	8.0	61.4
Romania	43	335	12.4	4.6	9.0	17.5
Russia	29	330	20.3	3.8	9.0	27.6
Rwanda	27	310	43.2	NO PRACTICE	NO PRACTICE	0.0
Samoa	21	505	25.0	2.5	38.0	15.2
São Tomé and Príncipe	67	240	69.5	0.3	29.5	0.0
Saudi Arabia	44	360	20.0	2.8	22.0	28.4
Senegal	33	485	23.8	3.0	7.0	19.0
Serbia and Montenegro	33	635	18.1	2.7	23.0	20.3
Sierra Leone	58	305	31.0	2.6	42.0	9.0
Singapore	23	69	9.0	0.8	1.0	91.3
Slovakia	27	565	15.0	4.8	18.0	38.6
Slovenia	25	913	15.2	3.6	14.5	27.9
Solomon Islands	30	455	140.8	3.9	38.0	7.1
South Africa	26	277	11.5	2.0	18.0	33.9
Spain	23	169	14.1	1.0	14.5	77.8
Sri Lanka	17	440	21.3	2.2	18.0	33.8
Sudan	67.0	915.0	30.0	NO PRACTICE	NO PRACTICE	0.0
Sweden	23	208	5.9	2.0	9.0	74.9
Switzerland	22	170	5.2	3.0	3.5	46.9
Syria	47	672	34.3	4.1	9.0	28.5
Taiwan, China	28	210	7.7	0.8	3.5	89.4
Tanzania	21	242	35.3	3.0	22.0	22.3
Thailand	26	390	13.4	2.7	36.0	43.9
Timor-Leste	69	990	183.1	NO PRACTICE	NO PRACTICE	0.0
Togo	37	535	24.3	3.0	14.5	15.9
Tonga	30	510	47.0	2.7	22.0	25.0
Tunisia	14	27	12.0	1.3	7.0	51.5
Turkey	22	330	12.5	5.9	7.0	7.2
Uganda	15	209	22.3	2.2	29.5	39.8
Ukraine	28	269	11.0	2.9	42.0	8.4
United Arab Emirates	53	614	16.0	5.1	30.0	5.5
United Kingdom	14	288	17.2	1.0	6.0	85.3
United States	17	250	7.5	2.0	7.0	76.2
Uruguay	39	620	25.8	2.1	7.0	30.6
Uzbekistan	35	368	18.1	4.0	4.0	12.5
Vanuatu	24	430	64.0	2.6	38.0	15.8
Venezuela	41	445	28.7	4.0	38.0	6.1
Vietnam	37	343	30.1	5.0	14.5	19.2
West Bank and Gaza	26	465	21.4			
Yemen	37	360	10.5	3.0	8.0	28.2
Zambia	16	274	28.7	3.1	9.0	20.0
Zimbabwe	33	350	19.1	2.2	22.0	2.1
		350	.5			

AFGHANISTAN Ease of doing business (rank)	122	South Asia Low income		GNI per capita (US\$) Population (m)	250 23.9
Starting a business Procedures (number) Time (days) Cost (% of income per capita) Minimum capital (% of income per capita)  Dealing with licenses	1 7 52.8 0.0	Registering property Procedures (number) Time (days) Cost (% of property value)  Getting credit Strength of legal rights index (0–10)	11 252 9.5	Trading across borders Documents for export (number) Signatures for export (number) Time for export (days) Documents for import (number) Signatures for import (number) Time for import (days)	  10 57 97
Procedures (number) Time (days) Cost (% of income per capita)		Depth of regar rights index (0–16) Public registry coverage (% of adults) Private bureau coverage (% of adults)	0 0.0 0.0	Enforcing contracts Procedures (number) Time (days)	400
Hiring and firing workers Difficulty of hiring index (0–100) Rigidity of hours index (0–100) Difficulty of firing index (0–100) Rigidity of employment index (0–100) Hiring cost (% of salary) Firing cost (weeks of salary)	67 20 30 39 0 4	Protecting investors Extent of disclosure index (0–10) Extent of director liability index (0–10) Ease of shareholder suits index (0–10) Strength of investor protection index (0–10)  Paying taxes Payments (number) Time (hours per year) Total tax payable (% of gross profit)	0 0 2 0.7 2 80 21.4	Cost (% of debt)  Closing a business Time (years) Cost (% of estate) Recovery rate (cents on the dollar)	no practice no practice 0.0
ALBANIA Ease of doing business (rank)	117	Eastern Europe & Central Asia Lower middle income		GNI per capita (US\$) Population (m)	2,080 3.2
Starting a business Procedures (number) Time (days) Cost (% of income per capita) Minimum capital (% of income per capita)  Dealing with licenses Procedures (number) Time (days) Cost (% of income per capita)  Hiring and firing workers Difficulty of hiring index (0–100) Rigidity of hours index (0–100) Difficulty of firing index (0–100) Rigidity of employment index (0–100) Hiring cost (% of salary)	11 41 31.1 39.9 22 344 227.4 44 80 20 48 31	Registering property Procedures (number) Time (days) Cost (% of property value)  Getting credit Strength of legal rights index (0–10) Depth of credit information index (0–6) Public registry coverage (% of adults) Private bureau coverage (% of adults)  Protecting investors Extent of disclosure index (0–10) Extent of director liability index (0–10) Strength of investor protection index (0–10)	7 47 3.6 9 0 0.0 0.0 0.0	Trading across borders Documents for export (number) Signatures for export (number) Time for export (days) Documents for import (number) Signatures for import (number) Time for import (days)  Enforcing contracts Procedures (number) Time (days) Cost (% of debt)  Closing a business Time (years) Cost (% of estate) Recovery rate (cents on the dollar)	6 13 37 12 17 38 39 390 28.6
Firing cost (weeks of salary)	64	Paying taxes Payments (number) Time (hours per year) Total tax payable (% of gross profit)	53 240 71.6		
ALGERIA Ease of doing business (rank)	128	Middle East & North Africa Lower middle income		GNI per capita (US\$) Population (m)	2,280 31.8
Starting a business Procedures (number) Time (days) Cost (% of income per capita) Minimum capital (% of income per capita)	14 26 25.3 55.1	Registering property Procedures (number) Time (days) Cost (% of property value)  Getting credit	16 52 9.0	Trading across borders Documents for export (number) Signatures for export (number) Time for export (days) Documents for import (number) Signatures for import (number)	8 8 29 8 12
Dealing with licenses Procedures (number) Time (days) Cost (% of income per capita)	25 244 70.5	Strength of legal rights index (0–10) Depth of credit information index (0–6) Public registry coverage (% of adults) Private bureau coverage (% of adults)	3 0 0.0 0.0	Time for import (days)  Enforcing contracts Procedures (number) Time (days)	51 49 407
Hiring and firing workers Difficulty of hiring index (0–100) Rigidity of hours index (0–100) Difficulty of firing index (0–100) Rigidity of employment index (0–100) Hiring cost (% of salary) Firing cost (weeks of salary)	44 60 50 51 27 17	Protecting investors Extent of disclosure index (0–10) Extent of director liability index (0–10) Ease of shareholder suits index (0–10) Strength of investor protection index (0–10)  Paying taxes Payments (number) Time (hours per year) Total tax payable (% of gross profit)	8 4 1 4.3 63 504 58.5	Cost (% of debt)  Closing a business Time (years) Cost (% of estate) Recovery rate (cents on the dollar)	28.7 4 4 37.4

ANGOLA Ease of doing business (rank)	135	Sub-Saharan Africa Lower middle income		GNI per capita (US\$) Population (m)	1,030 13.5
Starting a business Procedures (number) Time (days) Cost (% of income per capita) Minimum capital (% of income per capita)  Dealing with licenses Procedures (number) Time (days) Cost (% of income per capita)  Hiring and firing workers Difficulty of hiring index (0–100) Rigidity of hours index (0–100) Difficulty of firing index (0–100) Rigidity of employment index (0–100) Hiring cost (% of salary)	14 146 642.8 485.4 15 326 1674.7 33 80 80 64 8	Registering property Procedures (number) Time (days) Cost (% of property value)  Getting credit Strength of legal rights index (0–10) Depth of credit information index (0–6) Public registry coverage (% of adults) Private bureau coverage (% of adults)  Protecting investors Extent of disclosure index (0–10) Exse of shareholder suits index (0–10) Strength of investor protection index (0–10)	7 334 111.1 3 4 2.9 0.0	Trading across borders Documents for export (number) Signatures for export (number) Time for export (days) Documents for import (number) Signatures for import (number) Time for import (days)  Enforcing contracts Procedures (number) Time (days) Cost (% of debt)  Closing a business Time (years) Cost (% of estate) Recovery rate (cents on the dollar)	 10 28 64 47 1011 11.2
Firing cost (weeks of salary)	62	Paying taxes Payments (number) Time (hours per year) Total tax payable (% of gross profit)	30 656 32.5		
ARGENTINA Ease of doing business (rank)	77	Latin America & Caribbean Upper middle income		GNI per capita (US\$) Population (m)	3,720 36.8
Starting a business Procedures (number) Time (days) Cost (% of income per capita) Minimum capital (% of income per capita)  Dealing with licenses	15 32 13.4 6.6	Registering property Procedures (number) Time (days) Cost (% of property value)  Getting credit Strength of legal rights index (0–10)	5 44 8.3	Trading across borders Documents for export (number) Signatures for export (number) Time for export (days) Documents for import (number) Signatures for import (number) Time for import (days)	6 6 23 7 9 30
Procedures (number) Time (days) Cost (% of income per capita) Hiring and firing workers	23 288 47.9	Depth of credit information index (0–6) Public registry coverage (% of adults) Private bureau coverage (% of adults)  Protecting investors	6 22.1 95.0	Enforcing contracts Procedures (number) Time (days) Cost (% of debt)	33 520 15.0
Difficulty of hiring index (0–100) Rigidity of hours index (0–100) Difficulty of firing index (0–100) Rigidity of employment index (0–100) Hiring cost (% of salary) Firing cost (weeks of salary)	44 60 40 48 30 94	Extent of disclosure index (0–10) Extent of director liability index (0–10) Ease of shareholder suits index (0–10) Strength of investor protection index (0–10)  Paying taxes Payments (number) Time (hours per year) Total tax payable (% of gross profit)	7 2 7 5.3 35 580 97.9	Closing a business Time (years) Cost (% of estate) Recovery rate (cents on the dollar)	3 15 34.9
ARMENIA Ease of doing business (rank)	46	Eastern Europe & Central Asia Lower middle income		GNI per capita (US\$) Population (m)	1,120 3.1
Starting a business Procedures (number) Time (days) Cost (% of income per capita) Minimum capital (% of income per capita)  Dealing with licenses Procedures (number) Time (days)	10 25 6.1 4.0	Registering property Procedures (number) Time (days) Cost (% of property value)  Getting credit Strength of legal rights index (0–10) Depth of credit information index (0–6) Public registry coverage (% of adults)	4 6 0.5 4 3 2.6	Trading across borders Documents for export (number) Signatures for export (number) Time for export (days) Documents for import (number) Signatures for import (number) Time for import (days)  Enforcing contracts	7 12 34 6 15 37
Cost (% of income per capita)  Hiring and firing workers  Difficulty of hiring index (0–100)  Rigidity of hours index (0–100)	64.9 17 60	Private bureau coverage (% of adults)  Protecting investors  Extent of disclosure index (0–10)  Extent of director liability index (0–10)	0.0	Procedures (number) Time (days) Cost (% of debt)  Closing a business	24 185 17.8
Difficulty of firing index (0–100) Rigidity of employment index (0–100) Hiring cost (% of salary) Firing cost (weeks of salary)	70 49 19 17	Ease of shareholder suits index (0–10) Strength of investor protection index (0–10)  Paying taxes Payments (number) Time (hours per year) Total tax payable (% of gross profit)	50 1120 53.8	Time (years) Cost (% of estate) Recovery rate (cents on the dollar)	2 4 41.0

AUSTRALIA Ease of doing business (rank)	6	OECD: High Income High income		GNI per capita (US\$) Population (m)	26,900 19.9
Starting a business Procedures (number) Time (days) Cost (% of income per capita) Minimum capital (% of income per capita)  Dealing with licenses Procedures (number) Time (days) Cost (% of income per capita)  Hiring and firing workers Difficulty of hiring index (0–100) Rigidity of hours index (0–100) Difficulty of firing index (0–100) Rigidity of employment index (0–100) Hiring cost (% of salary) Firing cost (weeks of salary)	2 2 1.9 0.0 16 121 12.3 0 40 10 17 21 4	Registering property Procedures (number) Time (days) Cost (% of property value)  Getting credit Strength of legal rights index (0–10) Depth of credit information index (0–6) Public registry coverage (% of adults) Private bureau coverage (% of adults)  Protecting investors Extent of disclosure index (0–10) Extent of director liability index (0–10) Strength of investor protection index (0–10)  Paying taxes Payments (number) Time (hours per year) Total tax payable (% of gross profit)	5 5 7.1 9 5 0.0 100.0 8 2 8 6.0	Trading across borders Documents for export (number) Signatures for export (number) Time for export (days) Documents for import (number) Signatures for import (number) Time for import (days)  Enforcing contracts Procedures (number) Time (days) Cost (% of debt)  Closing a business Time (years) Cost (% of estate) Recovery rate (cents on the dollar)	5 2 12 11 2 16 11 157 14.4
AUSTRIA Ease of doing business (rank)	32	OECD: High Income High income		GNI per capita (US\$) Population (m)	32,300 8.1
Starting a business Procedures (number) Time (days) Cost (% of income per capita) Minimum capital (% of income per capita)  Dealing with licenses Procedures (number) Time (days) Cost (% of income per capita)  Hiring and firing workers Difficulty of hiring index (0–100) Rigidity of hours index (0–100) Rigidity of firing index (0–100) Rigidity of employment index (0–100) Hiring cost (% of salary) Firing cost (weeks of salary)	9 29 5.7 61.5 14 195 81.6	Registering property Procedures (number) Time (days) Cost (% of property value)  Getting credit Strength of legal rights index (0–10) Depth of credit information index (0–6) Public registry coverage (% of adults) Private bureau coverage (% of adults)  Protecting investors Extent of disclosure index (0–10) Exase of shareholder suits index (0–10) Strength of investor protection index (0–10)  Paying taxes Payments (number) Time (hours per year) Total tax payable (% of gross profit)	3 32 4.5 5 6 1.2 45.4 2 5 4 3.7	Trading across borders Documents for export (number) Signatures for export (number) Time for export (days) Documents for import (number) Signatures for import (number) Time for import (days)  Enforcing contracts Procedures (number) Time (days) Cost (% of debt)  Closing a business Time (years) Cost (% of estate) Recovery rate (cents on the dollar)	4 2 8 5 3 9 20 374 9.8
AZERBAIJAN Ease of doing business (rank)	98	Eastern Europe & Central Asia Lower middle income		GNI per capita (US\$) Population (m)	950 8.2
Starting a business Procedures (number) Time (days) Cost (% of income per capita) Minimum capital (% of income per capita)  Dealing with licenses Procedures (number) Time (days) Cost (% of income per capita)  Hiring and firing workers Difficulty of hiring index (0–100) Rigidity of hours index (0–100) Difficulty of firing index (0–100) Rigidity of employment index (0–100) Hiring cost (% of salary) Firing cost (weeks of salary)	14 115 12.5 0.0 28 212 1326.2 33 40 40 38 27 42	Registering property Procedures (number) Time (days) Cost (% of property value)  Getting credit Strength of legal rights index (0–10) Depth of credit information index (0–6) Public registry coverage (% of adults) Private bureau coverage (% of adults)  Protecting investors Extent of disclosure index (0–10) Extent of director liability index (0–10) Strength of investor protection index (0–10) Strength of investor protection index (0–10)  Paying taxers Payments (number) Time (hours per year) Total tax payable (% of gross profit)	7 61 0.4 6 3 0.4 0.0 0 5 7 4.0	Trading across borders Documents for export (number) Signatures for export (number) Time for export (days) Documents for import (number) Signatures for import (number) Time for import (days)  Enforcing contracts Procedures (number) Time (days) Cost (% of debt)  Closing a business Time (years) Cost (% of estate) Recovery rate (cents on the dollar)	7 40 69 18 55 79 25 267 19.8

BANGLADESH Ease of doing business (rank)	65	South Asia Low income		GNI per capita (US\$) Population (m)	440 138.0
Starting a business Procedures (number) Time (days) Cost (% of income per capita) Minimum capital (% of income per capita)  Dealing with licenses Procedures (number) Time (days) Cost (% of income per capita)  Hiring and firing workers Difficulty of hiring index (0–100) Rigidity of hours index (0–100) Difficulty of firing index (0–100) Rigidity of employment index (0–100) Hiring cost (% of salary) Firing cost (weeks of salary)	8 35 81.4 0.0	Registering property Procedures (number) Time (days) Cost (% of property value)  Getting credit Strength of legal rights index (0–10) Depth of credit information index (0–6) Public registry coverage (% of adults) Private bureau coverage (% of adults)  Protecting investors Extent of disclosure index (0–10) Extent of director liability index (0–10) Strength of investor protection index (0–10)  Paying taxes Payments (number) Time (hours per year) Total tax payable (% of gross profit)	11 363 11.0 7 2 0.4 0.0 6 7 7 6.7	Trading across borders Documents for export (number) Signatures for export (number) Time for export (days) Documents for import (number) Signatures for import (number) Time for import (days)  Enforcing contracts Procedures (number) Time (days) Cost (% of debt)  Closing a business Time (years) Cost (% of estate) Recovery rate (cents on the dollar)	7 15 35 16 38 57 29 365 21.3
BELARUS Ease of doing business (rank)	106	Eastern Europe & Central Asia Lower middle income		GNI per capita (US\$) Population (m)	2,120 9.9
Starting a business Procedures (number) Time (days) Cost (% of income per capita) Minimum capital (% of income per capita)  Dealing with licenses Procedures (number) Time (days) Cost (% of income per capita)  Hiring and firing workers Difficulty of hiring index (0–100) Rigidity of hours index (0–100) Difficulty of firing index (0–100) Rigidity of employment index (0–100) Hiring cost (% of salary) Firing cost (weeks of salary)	16 79 22.9 42.8 18 354 22.7 0 40 40 27 39 21	Registering property Procedures (number) Time (days) Cost (% of property value)  Getting credit Strength of legal rights index (0–10) Depth of credit information index (0–6) Public registry coverage (% of adults) Private bureau coverage (% of adults)  Protecting investors Extent of disclosure index (0–10) Ease of shareholder suits index (0–10) Strength of investor protection index (0–10)  Paying taxes Payments (number) Time (hours per year) Total tax payable (% of gross profit)	7 231 0.1 5 3  0.0 1 4 7 4.0	Trading across borders Documents for export (number) Signatures for export (number) Time for export (days) Documents for import (number) Signatures for import (number) Time for import (days)  Enforcing contracts Procedures (number) Time (days) Cost (% of debt)  Closing a business Time (years) Cost (% of estate) Recovery rate (cents on the dollar)	7 9 33 7 10 37 28 225 26.7
<b>BELGIUM</b> Ease of doing business (rank)	18	OECD: High Income High income		GNI per capita (US\$) Population (m)	31,030 10.4
Starting a business Procedures (number) Time (days) Cost (% of income per capita) Minimum capital (% of income per capita)  Dealing with licenses Procedures (number) Time (days) Cost (% of income per capita)  Hiring and firing workers Difficulty of hiring index (0–100) Rigidity of hours index (0–100) Difficulty of firing index (0–100) Hiring cost (% of salary) Firing cost (weeks of salary)	4 34 11.1 13.5 15 184 64.1 11 40 10 20 55 16	Registering property Procedures (number) Time (days) Cost (% of property value)  Getting credit Strength of legal rights index (0–10) Depth of credit information index (0–6) Public registry coverage (% of adults) Private bureau coverage (% of adults)  Protecting investors Extent of disclosure index (0–10) Extent of director liability index (0–10) Ease of shareholder suits index (0–10) Strength of investor protection index (0–10)  Paying taxes Payments (number) Time (hours per year) Total tax payable (% of gross profit)	7 132 12.8 5 4 55.3 0.0 8 7 7 7.3	Trading across borders Documents for export (number) Signatures for export (number) Time for export (days) Documents for import (number) Signatures for import (number) Time for import (days)  Enforcing contracts Procedures (number) Time (days) Cost (% of debt)  Closing a business Time (years) Cost (% of estate) Recovery rate (cents on the dollar)	5 2 7 6 2 9 27 112 6.2

B-51101		6   6   40		(A) (1) (1) (1)	F20
<b>BENIN</b> Ease of doing business (rank)	129	Sub-Saharan Africa Low income		GNI per capita (US\$) Population (m)	530 6.7
Starting a business Procedures (number) Time (days) Cost (% of income per capita) Minimum capital (% of income per capita)	8 32 190.8 323.1	Registering property Procedures (number) Time (days) Cost (% of property value)  Getting credit	3 50 15.1	Trading across borders Documents for export (number) Signatures for export (number) Time for export (days) Documents for import (number) Signatures for import (number)	8 10 36 11 14
Dealing with licenses Procedures (number) Time (days) Cost (% of income per capita)	22 335 287.9	Strength of legal rights index (0–10) Depth of credit information index (0–6) Public registry coverage (% of adults) Private bureau coverage (% of adults)	4 1 3.5 0.0	Time for import (days)  Enforcing contracts  Procedures (number)  Time (days)	49 49 570
Hiring and firing workers Difficulty of hiring index (0–100) Rigidity of hours index (0–100) Difficulty of firing index (0–100) Rigidity of employment index (0–100) Hiring cost (% of salary) Firing cost (weeks of salary)	39 80 40 53 27 35	Protecting investors  Extent of disclosure index (0–10)  Extent of director liability index (0–10)  Ease of shareholder suits index (0–10)  Strength of investor protection index (0–10)  Paying taxes  Payments (number)  Time (hours per year)  Total tax payable (% of gross profit)	5 8 4 5.7 75 270 53.1	Cost (% of debt)  Closing a business Time (years) Cost (% of estate) Recovery rate (cents on the dollar)	29.6 3 15 9.4
BHUTAN Ease of doing business (rank)	104	South Asia Low income		GNI per capita (US\$) Population (m)	760 0.9
Starting a business Procedures (number) Time (days) Cost (% of income per capita) Minimum capital (% of income per capita)  Dealing with licenses Procedures (number)	11 62 10.7 0.0	Registering property Procedures (number) Time (days) Cost (% of property value)  Getting credit Strength of legal rights index (0–10) Depth of credit information index (0–6)	5 72 1.0	Trading across borders Documents for export (number) Signatures for export (number) Time for export (days) Documents for import (number) Signatures for import (number) Time for import (days)	10 12 39 14 12 42
Time (days) Cost (% of income per capita)  Hiring and firing workers Difficulty of hiring index (0–100) Rigidity of hours index (0–100) Difficulty of firing index (0–100) Rigidity of employment index (0–100) Hiring cost (% of salary) Firing cost (weeks of salary)	249 62.5 78 60 0 46 0	Public registry coverage (% of adults) Private bureau coverage (% of adults)  Protecting investors Extent of disclosure index (0–10) Extent of director liability index (0–10) Strength of investor protection index (0–10)	0.0 0.0 6 6 4 5.3	Enforcing contracts Procedures (number) Time (days) Cost (% of debt)  Closing a business Time (years) Cost (% of estate) Recovery rate (cents on the dollar)	20 275 113.8 no practice no practice 0.0
<i>y</i>	94	Paying taxes Payments (number) Time (hours per year) Total tax payable (% of gross profit)	30 370 23.3	CNI par capita (IIC¢)	060
<b>BOLIVIA</b> Ease of doing business (rank)	111	Latin America & Caribbean Lower middle income		GNI per capita (US\$) Population (m)	960 8.8
Starting a business Procedures (number) Time (days) Cost (% of income per capita) Minimum capital (% of income per capita)	15 50 154.8 4.1	Registering property Procedures (number) Time (days) Cost (% of property value)  Getting credit	7 92 5.0	Trading across borders  Documents for export (number)  Signatures for export (number)  Time for export (days)  Documents for import (number)  Signatures for import (number)	9 15 43 9 16
Dealing with licenses Procedures (number) Time (days) Cost (% of income per capita)	13 187 268.2	Strength of legal rights index (0–10) Depth of credit information index (0–6) Public registry coverage (% of adults) Private bureau coverage (% of adults)	3 4 10.3 24.6	Time for import (days)  Enforcing contracts Procedures (number) Time (days)	47 591
Hiring and firing workers Difficulty of hiring index (0–100) Rigidity of hours index (0–100) Difficulty of firing index (0–100) Rigidity of employment index (0–100) Hiring cost (% of salary) Firing cost (weeks of salary)	61 60 0 40 14 98	Protecting investors Extent of disclosure index (0–10) Extent of director liability index (0–10) Ease of shareholder suits index (0–10) Strength of investor protection index (0–10)  Paying taxes Payments (number) Time (hours per year) Total tax payable (% of gross profit)	1 5 7 4.3 41 1080 64.0	Cost (% of debt)  Closing a business Time (years) Cost (% of estate) Recovery rate (cents on the dollar)	10.6 2 15 36.9

BOSNIA AND HERZEGO Ease of doing business (rank)	OVINA 87	Eastern Europe & Central Asia Lower middle income		GNI per capita (US\$) Population (m)	2,040 4.1
Starting a business Procedures (number) Time (days) Cost (% of income per capita) Minimum capital (% of income per capita)	12 54 40.9 57.4	Registering property Procedures (number) Time (days) Cost (% of property value)  Getting credit	7 331 6.0	Trading across borders Documents for export (number) Signatures for export (number) Time for export (days) Documents for import (number) Signatures for import (number)	9 15 32 15 18
Dealing with licenses Procedures (number) Time (days) Cost (% of income per capita)	17 476 8735.4	Strength of legal rights index (0–10) Depth of credit information index (0–6) Public registry coverage (% of adults) Private bureau coverage (% of adults)	8 5 0.0 19.3	Time for import (days)  Enforcing contracts Procedures (number) Time (days)	43 36 330
Hiring and firing workers Difficulty of hiring index (0–100) Rigidity of hours index (0–100) Difficulty of firing index (0–100) Rigidity of employment index (0–100) Hiring cost (% of salary) Firing cost (weeks of salary)	56 40 30 42 42 33	Protecting investors Extent of disclosure index (0–10) Extent of director liability index (0–10) Ease of shareholder suits index (0–10) Strength of investor protection index (0–10)  Paying taxes Payments (number) Time (hours per year) Total tax payable (% of gross profit)	3 6 5 4.7 73 100 19.7	Closing a business Time (years) Cost (% of estate) Recovery rate (cents on the dollar)	19.6 3 9 32.0
BOTSWANA Ease of doing business (rank)	40	Sub-Saharan Africa Upper middle income		GNI per capita (US\$) Population (m)	4,340 1.7
Starting a business Procedures (number) Time (days) Cost (% of income per capita) Minimum capital (% of income per capita)  Dealing with licenses Procedures (number) Time (days) Cost (% of income per capita)  Hiring and firing workers Difficulty of hiring index (0–100) Rigidity of hours index (0–100) Difficulty of firing index (0–100) Rigidity of employment index (0–100) Hiring cost (% of salary) Firing cost (weeks of salary)	11 108 10.9 0.0 42 160 298.8 11 40 40 30 0	Registering property Procedures (number) Time (days) Cost (% of property value)  Getting credit Strength of legal rights index (0–10) Depth of credit information index (0–6) Public registry coverage (% of adults) Private bureau coverage (% of adults)  Protecting investors Extent of disclosure index (0–10) Extent of director liability index (0–10) Strength of investor protection index (0–10) Strength of investor protection index (0–10)  Paying taxes Payments (number) Time (hours per year) Total tax payable (% of gross profit)	6 69 5.1 9 5 0.0 30.8 8 2 3 4.3	Trading across borders Documents for export (number) Signatures for export (number) Time for export (days) Documents for import (number) Signatures for import (number) Time for import (days)  Enforcing contracts Procedures (number) Time (days) Cost (% of debt)  Closing a business Time (years) Cost (% of estate) Recovery rate (cents on the dollar)	6 7 37 9 10 42 26 154 24.8 2 15 54.4
BRAZIL Ease of doing business (rank)	119	Latin America & Caribbean Lower middle income		GNI per capita (US\$) Population (m)	3,090 177.0
Starting a business Procedures (number) Time (days) Cost (% of income per capita) Minimum capital (% of income per capita)  Dealing with licenses Procedures (number) Time (days) Cost (% of income per capita)  Hiring and firing workers Difficulty of hiring index (0–100) Rigidity of hours index (0–100) Rigidity of firing index (0–100) Rigidity of employment index (0–100) Hiring cost (% of salary) Firing cost (weeks of salary)	17 152 10.1 0.0 19 460 184.4 67 80 20 56 27 165	Registering property Procedures (number) Time (days) Cost (% of property value)  Getting credit Strength of legal rights index (0–10) Depth of credit information index (0–6) Public registry coverage (% of adults) Private bureau coverage (% of adults)  Protecting investors Extent of disclosure index (0–10) Extent of director liability index (0–10) Strength of investor protection index (0–10)  Paying taxes Payments (number) Time (hours per year) Total tax payable (% of gross profit)	15 47 4.0 2 5 9.6 53.6 5 7 4 5.3	Trading across borders Documents for export (number) Signatures for export (number) Time for export (days) Documents for import (number) Signatures for import (number) Time for import (days)  Enforcing contracts Procedures (number) Time (days) Cost (% of debt)  Closing a business Time (years) Cost (% of estate) Recovery rate (cents on the dollar)	7 8 39 14 16 43 24 546 15.5

BULGARIA Ease of doing business (rank)	62	Eastern Europe & Central Asia Lower middle income		GNI per capita (US\$) Population (m)	2,740 7.8
Starting a business Procedures (number) Time (days) Cost (% of income per capita) Minimum capital (% of income per capita)  Dealing with licenses Procedures (number) Time (days) Cost (% of income per capita)  Hiring and firing workers Difficulty of hiring index (0–100) Rigidity of hours index (0–100) Difficulty of firing index (0–100) Hiring cost (% of salary) Firing cost (weeks of salary)	11 32 9.6 104.2 24 212 325.1 61 60 10 44 32 30	Registering property Procedures (number) Time (days) Cost (% of property value)  Getting credit Strength of legal rights index (0–10) Depth of credit information index (0–6) Public registry coverage (% of adults) Private bureau coverage (% of adults)  Protecting investors Extent of disclosure index (0–10) Extent of director liability index (0–10) Strength of investor protection index (0–10)  Paying taxes Payments (number) Time (hours per year)	9 19 2.3 6 3 13.6 0.0 8 1 7 5.3	Trading across borders Documents for export (number) Signatures for export (number) Time for export (days) Documents for import (number) Signatures for import (number) Time for import (days)  Enforcing contracts Procedures (number) Time (days) Cost (% of debt)  Closing a business Time (years) Cost (% of estate) Recovery rate (cents on the dollar)	7 5 26 10 4 24 34 440 14.0
BURKINA FASO		Total tax payable (% of gross profit)  Sub-Saharan Africa	38.6	GNI per capita (US\$)	360
Ease of doing business (rank)	154	Low income		Population (m)	12.1
Starting a business Procedures (number) Time (days) Cost (% of income per capita) Minimum capital (% of income per capita)  Dealing with licenses Procedures (number) Time (days) Cost (% of income per capita)  Hiring and firing workers Difficulty of hiring index (0–100) Rigidity of hours index (0–100) Difficulty of firing index (0–100) Rigidity of employment index (0–100) Hiring cost (% of salary) Firing cost (weeks of salary)	12 45 149.9 483.8 46 241 5002.3 83 100 70 84 23 57	Registering property Procedures (number) Time (days) Cost (% of property value)  Getting credit Strength of legal rights index (0–10) Depth of credit information index (0–6) Public registry coverage (% of adults) Private bureau coverage (% of adults)  Protecting investors Extent of disclosure index (0–10) Extent of director liability index (0–10) Strength of investor protection index (0–10) Strength of investor protection index (0–10)  Paying taxes Payments (number) Time (hours per year) Total tax payable (% of gross profit)	8 107 16.2 4 1 1.9 0.0	Trading across borders Documents for export (number) Signatures for export (number) Time for export (days) Documents for import (number) Signatures for import (number) Time for import (days)  Enforcing contracts Procedures (number) Time (days) Cost (% of debt)  Closing a business Time (years) Cost (% of estate) Recovery rate (cents on the dollar)	9 19 71 13 37 66 41 446 95.4
BURUNDI Ease of doing business (rank)	143	Sub-Saharan Africa Low income		GNI per capita (US\$) Population (m)	90 7.2
Starting a business Procedures (number) Time (days) Cost (% of income per capita) Minimum capital (% of income per capita)  Dealing with licenses Procedures (number) Time (days) Cost (% of income per capita)  Hiring and firing workers Difficulty of hiring index (0–100) Rigidity of hours index (0–100) Difficulty of firing index (0–100) Rigidity of employment index (0–100) Hiring cost (% of salary) Firing cost (weeks of salary)	11 43 200.7 0.0 18 302 10740.5 67 80 60 69 7 25	Registering property Procedures (number) Time (days) Cost (% of property value)  Getting credit Strength of legal rights index (0–10) Depth of credit information index (0–6) Public registry coverage (% of adults) Private bureau coverage (% of adults)  Protecting investors Extent of disclosure index (0–10) Extent of director liability index (0–10) Strength of investor protection index (0–10)  Paying taxes Payments (number) Time (hours per year) Total tax payable (% of gross profit)	5 94 18.9 2 3 0.2 0.0	Trading across borders Documents for export (number) Signatures for export (number) Time for export (days) Documents for import (number) Signatures for import (number) Time for import (days)  Enforcing contracts Procedures (number) Time (days) Cost (% of debt)  Closing a business Time (years) Cost (% of estate) Recovery rate (cents on the dollar)	11 29 67 19 55 124 47 433 32.5

CAMBODIA		East Asia & Pacific		GNI per capita (US\$)	320
Ease of doing business (rank)	133	Low income		Population (m)	13.4
Starting a business Procedures (number) Time (days) Cost (% of income per capita) Minimum capital (% of income per capita)  Dealing with licenses Procedures (number) Time (days) Cost (% of income per capita)  Hiring and firing workers Difficulty of hiring index (0–100) Rigidity of hours index (0–100) Difficulty of firing index (0–100) Rigidity of employment index (0–100) Hiring cost (% of salary) Firing cost (weeks of salary)	10 86 276.1 80.7 28 247 606.7 67 80 30 59 0	Registering property Procedures (number) Time (days) Cost (% of property value)  Getting credit Strength of legal rights index (0–10) Depth of credit information index (0–6) Public registry coverage (% of adults) Private bureau coverage (% of adults)  Protecting investors Extent of disclosure index (0–10) Extent of director liability index (0–10) Strength of investor protection index (0–10)  Paying taxes Payments (number) Time (hours per year) Total tax payable (% of gross profit)	7 56 4.7 0 0 0.0 0.0 0.0 0.0 5 9 2 5.3	Trading across borders Documents for export (number) Signatures for export (number) Time for export (days) Documents for import (number) Signatures for import (number) Time for import (days)  Enforcing contracts Procedures (number) Time (days) Cost (% of debt)  Closing a business Time (years) Cost (% of estate) Recovery rate (cents on the dollar)	8 10 43 12 18 55 31 401 121.3 no practice no practice
CAMEROON Ease of doing business (rank)	130	Sub-Saharan Africa Low income		GNI per capita (US\$) Population (m)	800 16.1
Starting a business Procedures (number) Time (days) Cost (% of income per capita) Minimum capital (% of income per capita)  Dealing with licenses Procedures (number) Time (days) Cost (% of income per capita)  Hiring and firing workers Difficulty of hiring index (0–100) Rigidity of hours index (0–100) Difficulty of firing index (0–100) Rigidity of employment index (0–100) Hiring cost (% of salary) Firing cost (weeks of salary)	12 37 172.8 216.5 15 444 1094.2 28 60 80 56 15 40	Registering property Procedures (number) Time (days) Cost (% of property value)  Getting credit Strength of legal rights index (0–10) Depth of credit information index (0–6) Public registry coverage (% of adults) Private bureau coverage (% of adults)  Protecting investors Extent of disclosure index (0–10) Extent of director liability index (0–10) Strength of investor protection index (0–10)  Paying taxes Payments (number) Time (hours per year) Total tax payable (% of gross profit)	5 93 19.0 4 2 0.8 0.0 8 3 6 5.7 51 1300 47.6	Trading across borders Documents for export (number) Signatures for export (number) Time for export (days) Documents for import (number) Signatures for import (number) Time for import (days)  Enforcing contracts Procedures (number) Time (days) Cost (% of debt)  Closing a business Time (years) Cost (% of estate) Recovery rate (cents on the dollar)	10 11 39 14 20 53 58 585 36.4
CANADA Ease of doing business (rank)	4	OECD: High Income High income		GNI per capita (US\$) Population (m)	28,390 31.6
Starting a business Procedures (number) Time (days) Cost (% of income per capita) Minimum capital (% of income per capita)  Dealing with licenses Procedures (number) Time (days) Cost (% of income per capita)  Hiring and firing workers Difficulty of hiring index (0–100) Rigidity of hours index (0–100) Difficulty of firing index (0–100) Rigidity of employment index (0–100) Hiring cost (% of salary) Firing cost (weeks of salary)	2 3 0.9 0.0 15 87 123.0 11 0 30 14 12 28	Registering property Procedures (number) Time (days) Cost (% of property value)  Getting credit Strength of legal rights index (0–10) Depth of credit information index (0–6) Public registry coverage (% of adults) Private bureau coverage (% of adults)  Protecting investors Extent of disclosure index (0–10) Exsent of director liability index (0–10) Strength of investor protection index (0–10)  Paying taxes Payments (number) Time (hours per year) Total tax payable (% of gross profit)	6 10 1.7 7 6 0.0 100.0 8 9 9 8.7 10 119 32.5	Trading across borders Documents for export (number) Signatures for export (number) Time for export (days) Documents for import (number) Signatures for import (number) Time for import (days)  Enforcing contracts Procedures (number) Time (days) Cost (% of debt)  Closing a business Time (years) Cost (% of estate) Recovery rate (cents on the dollar)	6 2 12 7 1 12 17 346 12.0

CENTRAL AFRICAN REPUB Ease of doing business (rank)	BLIC 153	Sub-Saharan Africa Low income		GNI per capita (US\$) Population (m)	310 3.9
Starting a business Procedures (number) Time (days) Cost (% of income per capita) Minimum capital (% of income per capita)  Dealing with licenses Procedures (number) Time (days)	10 14 211.6 568.1 21 237	Registering property Procedures (number) Time (days) Cost (% of property value)  Getting credit Strength of legal rights index (0–10) Depth of credit information index (0–6) Public registry coverage (% of adults)	3 69 17.3 3 2 1.2	Trading across borders Documents for export (number) Signatures for export (number) Time for export (days) Documents for import (number) Signatures for import (number) Time for import (days)  Enforcing contracts	9 38 116 10 75 122
Cost (% of income per capita)  Hiring and firing workers  Difficulty of hiring index (0–100)  Rigidity of hours index (0–100)  Difficulty of firing index (0–100)  Rigidity of employment index (0–100)  Hiring cost (% of salary)  Firing cost (weeks of salary)	89 80 60 76 18 37	Private bureau coverage (% of adults)  Protecting investors Extent of disclosure index (0–10) Extent of director liability index (0–10) Sare of shareholder suits index (0–10) Strength of investor protection index (0–10)  Paying taxes Payments (number) Time (hours per year) Total tax payable (% of gross profit)	0.0 	Procedures (number) Time (days) Cost (% of debt)  Closing a business Time (years) Cost (% of estate) Recovery rate (cents on the dollar)	45 660 72.2 5 76 0.0
CHAD Ease of doing business (rank)	152	Sub-Saharan Africa Low income		GNI per capita (US\$) Population (m)	260 8.6
Starting a business Procedures (number) Time (days) Cost (% of income per capita) Minimum capital (% of income per capita)  Dealing with licenses Procedures (number) Time (days) Cost (% of income per capita)  Hiring and firing workers Difficulty of hiring index (0–100) Rigidity of hours index (0–100) Difficulty of firing index (0–100) Rigidity of employment index (0–100) Hiring cost (% of salary) Firing cost (weeks of salary)	19 75 360.8 619.1 16 199 1703.1 67 80 70 72 21 21	Registering property Procedures (number) Time (days) Cost (% of property value)  Getting credit Strength of legal rights index (0–10) Depth of credit information index (0–6) Public registry coverage (% of adults) Private bureau coverage (% of adults)  Protecting investors Extent of disclosure index (0–10) Exsent of director liability index (0–10) Strength of investor protection index (0–10)  Paying taxes Payments (number) Time (hours per year) Total tax payable (% of gross profit)	6 44 21.3 3 2 0.2 0.0 3 6 5 4.7	Trading across borders Documents for export (number) Signatures for export (number) Time for export (days) Documents for import (number) Signatures for import (number) Time for import (days)  Enforcing contracts Procedures (number) Time (days) Cost (% of debt)  Closing a business Time (years) Cost (% of estate) Recovery rate (cents on the dollar)	7 32 87 14 42 111 52 526 54.9
CHILE Ease of doing business (rank)	25	Latin America & Caribbean Upper middle income		GNI per capita (US\$) Population (m)	4,910 15.8
Starting a business Procedures (number) Time (days) Cost (% of income per capita) Minimum capital (% of income per capita)  Dealing with licenses Procedures (number) Time (days) Cost (% of income per capita)  Hiring and firing workers Difficulty of hiring index (0–100) Rigidity of hours index (0–100) Difficulty of firing index (0–100) Rigidity of employment index (0–100) Hiring cost (% of salary) Firing cost (weeks of salary)	9 27 10.3 0.0 12 191 125.2 33 20 20 24 3 51	Registering property Procedures (number) Time (days) Cost (% of property value)  Getting credit Strength of legal rights index (0–10) Depth of credit information index (0–6) Public registry coverage (% of adults) Private bureau coverage (% of adults)  Protecting investors Extent of disclosure index (0–10) Extent of director liability index (0–10) Strength of investor protection index (0–10) Strength of investor protection index (0–10)  Paying taxes Payments (number) Time (hours per year) Total tax payable (% of gross profit)	6 31 1.3 4 6 45.7 22.1 8 4 5 5.7	Trading across borders Documents for export (number) Signatures for export (number) Time for export (days) Documents for import (number) Signatures for import (number) Time for import (days)  Enforcing contracts Procedures (number) Time (days) Cost (% of debt)  Closing a business Time (years) Cost (% of estate) Recovery rate (cents on the dollar)	28 305 10.4

CHINA Ease of doing business (rank)	91	East Asia & Pacific Lower middle income		GNI per capita (US\$) Population (m)	1,290 1,290.0
Starting a business Procedures (number) Time (days) Cost (% of income per capita) Minimum capital (% of income per capita)  Dealing with licenses Procedures (number) Time (days) Cost (% of income per capita)  Hiring and firing workers Difficulty of hiring index (0–100) Rigidity of hours index (0–100) Difficulty of firing index (0–100) Rigidity of employment index (0–100) Hiring cost (% of salary) Firing cost (weeks of salary)	13 48 13.6 946.7 30 363 126.0 11 40 40 30 30 90	Registering property Procedures (number) Time (days) Cost (% of property value)  Getting credit Strength of legal rights index (0–10) Depth of credit information index (0–6) Public registry coverage (% of adults) Private bureau coverage (% of adults)  Protecting investors Extent of disclosure index (0–10) Extent of director liability index (0–10) Strength of investor protection index (0–10)  Paying taxes Payments (number) Time (hours per year) Total tax payable (% of gross profit)	3 32 3.1 2 3 0.4 0.0 10 1 2 4.3 34 584 46.9	Trading across borders Documents for export (number) Signatures for export (number) Time for export (days) Documents for import (number) Signatures for import (number) Time for import (days)  Enforcing contracts Procedures (number) Time (days) Cost (% of debt)  Closing a business Time (years) Cost (% of estate) Recovery rate (cents on the dollar)	6 7 20 11 8 24 25 241 25.5
COLOMBIA Ease of doing business (rank)	66	Latin America & Caribbean Lower middle income		GNI per capita (US\$) Population (m)	2,000 44.6
Starting a business Procedures (number) Time (days) Cost (% of income per capita) Minimum capital (% of income per capita)  Dealing with licenses Procedures (number) Time (days) Cost (% of income per capita)  Hiring and firing workers Difficulty of hiring index (0–100) Rigidity of hours index (0–100) Difficulty of firing index (0–100) Rigidity of employment index (0–100) Hiring cost (% of salary) Firing cost (weeks of salary)	12 43 25.3 0.0 12 150 697.3 72 60 40 57 28 44	Registering property Procedures (number) Time (days) Cost (% of property value)  Getting credit Strength of legal rights index (0–10) Depth of credit information index (0–6) Public registry coverage (% of adults) Private bureau coverage (% of adults)  Protecting investors Extent of disclosure index (0–10) Exae of shareholder suits index (0–10) Strength of investor protection index (0–10)  Paying taxes Payments (number) Time (hours per year) Total tax payable (% of gross profit)	7 23 3.5 4 4 0.0 31.7 7 1 9 5.7 54 432 75.1	Trading across borders Documents for export (number) Signatures for export (number) Time for export (days) Documents for import (number) Signatures for import (number) Time for import (days)  Enforcing contracts Procedures (number) Time (days) Cost (% of debt)  Closing a business Time (years) Cost (% of estate) Recovery rate (cents on the dollar)	6 7 34 11 12 48 37 363 18.6
CONGO, DEM. REP. Ease of doing business (rank)	155	Sub-Saharan Africa Low income		GNI per capita (US\$) Population (m)	120 53.2
Starting a business Procedures (number) Time (days) Cost (% of income per capita) Minimum capital (% of income per capita)  Dealing with licenses Procedures (number) Time (days) Cost (% of income per capita)  Hiring and firing workers Difficulty of hiring index (0–100) Rigidity of hours index (0–100) Difficulty of firing index (0–100) Rigidity of employment index (0–100) Hiring cost (% of salary) Firing cost (weeks of salary)	13 155 503.3 215.9 16 306 6516.3 100 100 70 90 9	Registering property Procedures (number) Time (days) Cost (% of property value)  Getting credit Strength of legal rights index (0–10) Depth of credit information index (0–6) Public registry coverage (% of adults) Private bureau coverage (% of adults)  Protecting investors Extent of disclosure index (0–10) Extent of director liability index (0–10) Ease of shareholder suits index (0–10) Strength of investor protection index (0–10)  Paying taxes Payments (number) Time (hours per year) Total tax payable (% of gross profit)	8 106 10.2 3 0 0.0 0.0 0.0 3 4 5 4.0	Trading across borders Documents for export (number) Signatures for export (number) Time for export (days) Documents for import (number) Signatures for import (number) Time for import (days)  Enforcing contracts Procedures (number) Time (days) Cost (% of debt)  Closing a business Time (years) Cost (% of estate) Recovery rate (cents on the dollar)	8 45 50 15 80 67 51 909 256.8

CONGO, REP. Ease of doing business (rank)	148	Sub-Saharan Africa Low income		GNI per capita (US\$) Population (m)	770 3.8
Starting a business Procedures (number) Time (days) Cost (% of income per capita) Minimum capital (% of income per capita)  Dealing with licenses Procedures (number) Time (days) Cost (% of income per capita)  Hiring and firing workers Difficulty of hiring index (0–100) Rigidity of hours index (0–100) Difficulty of firing index (0–100) Rigidity of employment index (0–100) Hiring cost (% of salary) Firing cost (weeks of salary)	8 67 288.8 220.1 15 174 1422.2 89 80 70 80 16 42	Registering property Procedures (number) Time (days) Cost (% of property value)  Getting credit Strength of legal rights index (0–10) Depth of credit information index (0–6) Public registry coverage (% of adults) Private bureau coverage (% of adults)  Protecting investors Extent of disclosure index (0–10) Extent of director liability index (0–10) Strength of investor protection index (0–10)  Paying taxes Payments (number) Time (hours per year) Total tax payable (% of gross profit)	6 103 22.1 2 2 2.3 0.0 4 5 6 5.0	Trading across borders Documents for export (number) Signatures for export (number) Time for export (days) Documents for import (number) Signatures for import (number) Time for import (days)  Enforcing contracts Procedures (number) Time (days) Cost (% of debt)  Closing a business Time (years) Cost (% of estate) Recovery rate (cents on the dollar)	8 42 50 12 51 62 47 560 43.0
COSTA RICA Ease of doing business (rank)	89	Latin America & Caribbean Upper middle income		GNI per capita (US\$) Population (m)	4,670 4.0
Starting a business Procedures (number) Time (days) Cost (% of income per capita) Minimum capital (% of income per capita)  Dealing with licenses Procedures (number) Time (days) Cost (% of income per capita)  Hiring and firing workers Difficulty of hiring index (0–100) Rigidity of hours index (0–100) Difficulty of firing index (0–100) Rigidity of employment index (0–100) Hiring cost (% of salary) Firing cost (weeks of salary)	11 77 23.8 0.0 19 120 150.3 56 60 0 39 24 34	Registering property Procedures (number) Time (days) Cost (% of property value)  Getting credit Strength of legal rights index (0–10) Depth of credit information index (0–6) Public registry coverage (% of adults) Private bureau coverage (% of adults)  Protecting investors Extent of disclosure index (0–10) Extent of director liability index (0–10) Ease of shareholder suits index (0–10) Strength of investor protection index (0–10)  Paying taxes Payments (number) Time (hours per year) Total tax payable (% of gross profit)	6 21 3.6 4 6 34.8 4.5 2 5 2 3.0 41 402 54.3	Trading across borders Documents for export (number) Signatures for export (number) Time for export (days) Documents for import (number) Signatures for import (number) Time for import (days)  Enforcing contracts Procedures (number) Time (days) Cost (% of debt)  Closing a business Time (years) Cost (% of estate) Recovery rate (cents on the dollar)	7 8 36 13 8 42 34 550 41.2
COTE D'IVOIRE Ease of doing business (rank)	145	Sub-Saharan Africa Low income		GNI per capita (US\$) Population (m)	770 16.8
Starting a business Procedures (number) Time (days) Cost (% of income per capita) Minimum capital (% of income per capita)  Dealing with licenses Procedures (number) Time (days) Cost (% of income per capita)  Hiring and firing workers Difficulty of hiring index (0–100) Rigidity of hours index (0–100) Difficulty of firing index (0–100) Rigidity of employment index (0–100) Hiring cost (% of salary) Firing cost (weeks of salary)	11 45 134.0 225.2 22 569 194.9 44 80 10 45 15 68	Registering property Procedures (number) Time (days) Cost (% of property value)  Getting credit Strength of legal rights index (0–10) Depth of credit information index (0–6) Public registry coverage (% of adults) Private bureau coverage (% of adults)  Protecting investors Extent of disclosure index (0–10) Extent of director liability index (0–10) Ease of shareholder suits index (0–10) Strength of investor protection index (0–10)  Paying taxes Payments (number) Time (hours per year) Total tax payable (% of gross profit)	7 369 14.3 2 1 3.0 0.0 6 5 3 4.7	Trading across borders Documents for export (number) Signatures for export (number) Time for export (days) Documents for import (number) Signatures for import (number) Time for import (days)  Enforcing contracts Procedures (number) Time (days) Cost (% of debt)  Closing a business Time (years) Cost (% of estate) Recovery rate (cents on the dollar)	7 11 21 16 21 48 25 525 47.6

CROATIA Ease of doing business (rank)	118	Eastern Europe & Central Asia Upper middle income		GNI per capita (US\$) Population (m)	6,590 4.4
Starting a business Procedures (number) Time (days) Cost (% of income per capita) Minimum capital (% of income per capita)  Dealing with licenses Procedures (number) Time (days) Cost (% of income per capita)  Hiring and firing workers Difficulty of hiring index (0–100) Rigidity of hours index (0–100) Difficulty of firing index (0–100) Rigidity of employment index (0–100) Hiring cost (% of salary) Firing cost (weeks of salary)	12 49 13.4 22.7 28 278 1236.7 61 60 50 57 17 38	Registering property Procedures (number) Time (days) Cost (% of property value)  Getting credit Strength of legal rights index (0–10) Depth of credit information index (0–6) Public registry coverage (% of adults) Private bureau coverage (% of adults)  Protecting investors Extent of disclosure index (0–10) Exse of shareholder suits index (0–10) Strength of investor protection index (0–10)  Paying taxes Payments (number) Time (hours per year) Total tax payable (% of gross profit)	5 956 5.0 4 0 0.0 0.0 0.0 2 5 2 3.0 39 232 47.1	Trading across borders Documents for export (number) Signatures for export (number) Time for export (days) Documents for import (number) Signatures for import (number) Time for import (days)  Enforcing contracts Procedures (number) Time (days) Cost (% of debt)  Closing a business Time (years) Cost (% of estate) Recovery rate (cents on the dollar)	9 10 35 15 10 37 22 415 10.0
CZECH REPUBLIC Ease of doing business (rank)	41	Eastern Europe & Central Asia Upper middle income		GNI per capita (US\$) Population (m)	9,150 10.2
Starting a business Procedures (number) Time (days) Cost (% of income per capita) Minimum capital (% of income per capita)  Dealing with licenses Procedures (number) Time (days) Cost (% of income per capita)  Hiring and firing workers Difficulty of hiring index (0–100) Rigidity of hours index (0–100) Difficulty of firing index (0–100) Rigidity of employment index (0–100) Hiring cost (% of salary) Firing cost (weeks of salary)	10 40 9.5 39.0 31 245 16.1 33 20 20 24 37 22	Registering property Procedures (number) Time (days) Cost (% of property value)  Getting credit Strength of legal rights index (0–10) Depth of credit information index (0–6) Public registry coverage (% of adults) Private bureau coverage (% of adults)  Protecting investors Extent of disclosure index (0–10) Exse of shareholder suits index (0–10) Strength of investor protection index (0–10)  Paying taxes Payments (number) Time (hours per year) Total tax payable (% of gross profit)	4 123 3.0 6 5 2.8 37.9 2 5 8 5.0	Trading across borders Documents for export (number) Signatures for export (number) Time for export (days) Documents for import (number) Signatures for import (number) Time for import (days)  Enforcing contracts Procedures (number) Time (days) Cost (% of debt)  Closing a business Time (years) Cost (% of estate) Recovery rate (cents on the dollar)	5 3 20 8 4 22 21 290 9.1
<b>DENMARK</b> Ease of doing business (rank)	8	OECD: High Income High income		GNI per capita (US\$) Population (m)	40,650 5.4
Starting a business Procedures (number) Time (days) Cost (% of income per capita) Minimum capital (% of income per capita)  Dealing with licenses Procedures (number) Time (days) Cost (% of income per capita)  Hiring and firing workers Difficulty of hiring index (0–100) Rigidity of hours index (0–100) Difficulty of firing index (0–100) Rigidity of employment index (0–100) Hiring cost (% of salary) Firing cost (weeks of salary)	3 5 0.0 47.0 7 70 71.3 11 40 10 20 1	Registering property Procedures (number) Time (days) Cost (% of property value)  Getting credit Strength of legal rights index (0–10) Depth of credit information index (0–6) Public registry coverage (% of adults) Private bureau coverage (% of adults)  Protecting investors Extent of disclosure index (0–10) Extent of director liability index (0–10) Strength of investor protection index (0–10)  Paying taxes Payments (number) Time (hours per year) Total tax payable (% of gross profit)	6 42 0.6 7 4 0.0 7.7 7 5 7 6.3	Trading across borders Documents for export (number) Signatures for export (number) Time for export (days) Documents for import (number) Signatures for import (number) Time for import (days)  Enforcing contracts Procedures (number) Time (days) Cost (% of debt)  Closing a business Time (years) Cost (% of estate) Recovery rate (cents on the dollar)	3 2 5 3 1 5 15 83 5.3

<b>DOMINICAN REPUBLIC</b> Ease of doing business (rank)	103	Latin America & Caribbean Lower middle income		GNI per capita (US\$) Population (m)	2,080 8.7
Starting a business Procedures (number) Time (days) Cost (% of income per capita) Minimum capital (% of income per capita)  Dealing with licenses	10 75 30.9 1.2	Registering property Procedures (number) Time (days) Cost (% of property value)  Getting credit Strength of legal rights index (0–10)	7 107 5.1	Trading across borders Documents for export (number) Signatures for export (number) Time for export (days) Documents for import (number) Signatures for import (number) Time for import (days)	6 3 17 11 6 17
Procedures (number) Time (days) Cost (% of income per capita)	12 150 255.1	Depth of regainglist index (0–16) Public registry coverage (% of adults) Private bureau coverage (% of adults)	5 19.2 34.6	Enforcing contracts Procedures (number) Time (days)	29 580
Hiring and firing workers Difficulty of hiring index (0–100) Rigidity of hours index (0–100) Difficulty of firing index (0–100) Rigidity of employment index (0–100) Hiring cost (% of salary) Firing cost (weeks of salary)	22 80 30 44 14 77	Protecting investors Extent of disclosure index (0–10) Extent of director liability index (0–10) Ease of shareholder suits index (0–10) Strength of investor protection index (0–10)  Paying taxes Payments (number) Time (hours per year) Total tax payable (% of gross profit)	3 0 9 4.0 85 124 57.2	Cost (% of debt)  Closing a business Time (years) Cost (% of estate) Recovery rate (cents on the dollar)	35.0 4 38 5.4
ECUADOR Ease of doing business (rank)	107	Latin America & Caribbean Lower middle income		GNI per capita (US\$) Population (m)	2,180 13.0
Starting a business Procedures (number) Time (days) Cost (% of income per capita) Minimum capital (% of income per capita)  Dealing with licenses Procedures (number) Time (days) Cost (% of income per capita)  Hiring and firing workers Difficulty of hiring index (0–100) Rigidity of hours index (0–100) Difficulty of firing index (0–100) Rigidity of employment index (0–100) Hiring cost (% of salary) Firing cost (weeks of salary)	14 69 38.1 9.2 19 149 100.0 44 60 70 58 13	Registering property Procedures (number) Time (days) Cost (% of property value)  Getting credit Strength of legal rights index (0–10) Depth of credit information index (0–6) Public registry coverage (% of adults) Private bureau coverage (% of adults)  Protecting investors Extent of disclosure index (0–10) Ease of shareholder suits index (0–10) Strength of investor protection index (0–10)  Paying taxes Payments (number) Time (hours per year) Total tax payable (% of gross profit)	10 21 6.7 3 4 13.6 0.0	Trading across borders Documents for export (number) Signatures for export (number) Time for export (days) Documents for import (number) Signatures for import (number) Time for import (days)  Enforcing contracts Procedures (number) Time (days) Cost (% of debt)  Closing a business Time (years) Cost (% of estate) Recovery rate (cents on the dollar)	12 4 20 11 7 42 41 388 15.3
<b>EGYPT</b> Ease of doing business (rank)	141	Middle East & North Africa Lower middle income		GNI per capita (US\$) Population (m)	1,310 67.6
Starting a business Procedures (number) Time (days) Cost (% of income per capita) Minimum capital (% of income per capita)  Dealing with licenses Procedures (number) Time (days) Cost (% of income per capita)  Hiring and firing workers Difficulty of hiring index (0–100) Rigidity of hours index (0–100) Difficulty of firing index (0–100) Rigidity of employment index (0–100) Hiring cost (% of salary)	10 34 104.9 739.8 30 263 1067.1	Registering property Procedures (number) Time (days) Cost (% of property value)  Getting credit Strength of legal rights index (0–10) Depth of credit information index (0–6) Public registry coverage (% of adults) Private bureau coverage (% of adults)  Protecting investors Extent of disclosure index (0–10) Extent of director liability index (0–10) Strength of investor protection index (0–10)	7 193 6.1 1 2 1.2 0.0	Trading across borders Documents for export (number) Signatures for export (number) Time for export (days) Documents for import (number) Signatures for import (number) Time for import (days)  Enforcing contracts Procedures (number) Time (days) Cost (% of debt)  Closing a business Time (years) Cost (% of estate) Recovery rate (cents on the dollar)	8 11 27 9 8 29 55 410 18.4
Firing cost (weeks of salary)	162	Paying taxes Payments (number) Time (hours per year) Total tax payable (% of gross profit)	39 504 32.1		

<b>EL SALVADOR</b> Ease of doing business (rank)	76	Latin America & Caribbean Lower middle income		GNI per capita (US\$) Population (m)	2,350 6.5
Starting a business Procedures (number) Time (days) Cost (% of income per capita) Minimum capital (% of income per capita)  Dealing with licenses Procedures (number) Time (days) Cost (% of income per capita)  Hiring and firing workers Difficulty of hiring index (0–100) Rigidity of hours index (0–100) Difficulty of firing index (0–100) Rigidity of employment index (0–100) Hiring cost (% of salary) Firing cost (weeks of salary)	12 40 118.0 124.4 22 144 204.2 44 60 20 41 15 86	Registering property Procedures (number) Time (days) Cost (% of property value)  Getting credit Strength of legal rights index (0–10) Depth of credit information index (0–6) Public registry coverage (% of adults) Private bureau coverage (% of adults)  Protecting investors Extent of disclosure index (0–10) Extent of director liability index (0–10) Strength of investor protection index (0–10)  Paying taxes Payments (number) Time (hours per year) Total tax payable (% of gross profit)	5 52 3.6 5 5 17.3 78.7 6 2 6 4.7	Trading across borders Documents for export (number) Signatures for export (number) Time for export (days) Documents for import (number) Signatures for import (number) Time for import (days)  Enforcing contracts Procedures (number) Time (days) Cost (% of debt)  Closing a business Time (years) Cost (% of estate) Recovery rate (cents on the dollar)	7 10 43 15 11 54 41 275 12.5
ERITREA Ease of doing business (rank)	137	Sub-Saharan Africa Low income		GNI per capita (US\$) Population (m)	180 4.4
Starting a business Procedures (number) Time (days) Cost (% of income per capita) Minimum capital (% of income per capita)  Dealing with licenses Procedures (number) Time (days) Cost (% of income per capita)  Hiring and firing workers Difficulty of hiring index (0–100) Rigidity of hours index (0–100) Difficulty of firing index (0–100) Rigidity of employment index (0–100) Hiring cost (% of salary) Firing cost (weeks of salary)	13 91 128.6 535.2 19 187 1254.2 0 60 20 27 2 69	Registering property Procedures (number) Time (days) Cost (% of property value)  Getting credit Strength of legal rights index (0–10) Depth of credit information index (0–6) Public registry coverage (% of adults) Private bureau coverage (% of adults)  Protecting investors Extent of disclosure index (0–10) Ease of shareholder suits index (0–10) Strength of investor protection index (0–10)  Paying taxes Payments (number) Time (hours per year) Total tax payable (% of gross profit)	6 91 9.1 3 0 0.0 0.0 0.0 4 5 5 4.7	Trading across borders Documents for export (number) Signatures for export (number) Time for export (days) Documents for import (number) Signatures for import (number) Time for import (days)  Enforcing contracts Procedures (number) Time (days) Cost (% of debt)  Closing a business Time (years) Cost (% of estate) Recovery rate (cents on the dollar)	11 20 69 17 33 69 27 385 19.9
<b>ESTONIA</b> Ease of doing business (rank)	16	Eastern Europe & Central Asia Upper middle income		GNI per capita (US\$) Population (m)	7,010 1.4
Starting a business Procedures (number) Time (days) Cost (% of income per capita) Minimum capital (% of income per capita)  Dealing with licenses Procedures (number) Time (days) Cost (% of income per capita)  Hiring and firing workers Difficulty of hiring index (0–100) Rigidity of hours index (0–100) Difficulty of firing index (0–100) Rigidity of employment index (0–100) Hiring cost (% of salary) Firing cost (weeks of salary)	6 35 6.2 41.4 12 116 41.4 33 80 40 51 33 33	Registering property Procedures (number) Time (days) Cost (% of property value)  Getting credit Strength of legal rights index (0–10) Depth of credit information index (0–6) Public registry coverage (% of adults) Private bureau coverage (% of adults)  Protecting investors Extent of disclosure index (0–10) Ease of shareholder suits index (0–10) Strength of investor protection index (0–10)  Paying taxes Payments (number) Time (hours per year) Total tax payable (% of gross profit)	4 65 0.5 4 5 0.0 12.5 8 4 6 6.0	Trading across borders Documents for export (number) Signatures for export (number) Time for export (days) Documents for import (number) Signatures for import (number) Time for import (days)  Enforcing contracts Procedures (number) Time (days) Cost (% of debt)  Closing a business Time (years) Cost (% of estate) Recovery rate (cents on the dollar)	5 2 12 5 5 14 25 150 10.6

ETHIOPIA		Sub-Saharan Africa		GNI per capita (US\$)	110
Ease of doing business (rank)	101	Low income		Population (m)	68.6
Starting a business Procedures (number) Time (days) Cost (% of income per capita) Minimum capital (% of income per capita)	7 32 65.1 1532.0	Registering property Procedures (number) Time (days) Cost (% of property value)  Getting credit	15 56 10.4	Trading across borders  Documents for export (number)  Signatures for export (number)  Time for export (days)  Documents for import (number)  Signatures for import (number)	8 33 46 13 45
Dealing with licenses Procedures (number) Time (days) Cost (% of income per capita)	12 133 1746.5	Strength of legal rights index (0–10) Depth of credit information index (0–6) Public registry coverage (% of adults) Private bureau coverage (% of adults)	5 0 0.0 0.0	Time for import (days)  Enforcing contracts Procedures (number) Time (days)	45 57 30 420
Hiring and firing workers Difficulty of hiring index (0–100) Rigidity of hours index (0–100) Difficulty of firing index (0–100) Rigidity of employment index (0–100) Hiring cost (% of salary) Firing cost (weeks of salary)	33 60 30 41 0 40	Protecting investors Extent of disclosure index (0–10) Extent of director liability index (0–10) Ease of shareholder suits index (0–10) Strength of investor protection index (0–10)  Paying taxes Payments (number) Time (hours per year) Total tax payable (% of gross profit)	1 4 3 2.7 20 52 43.6	Cost (% of debt)  Closing a business Time (years) Cost (% of estate) Recovery rate (cents on the dollar)	14.8 2 14.5 36.9
<b>FIJI</b> Ease of doing business (rank)	34	East Asia & Pacific Lower middle income		GNI per capita (US\$) Population (m)	2,690 0.8
Starting a business Procedures (number) Time (days) Cost (% of income per capita) Minimum capital (% of income per capita)  Dealing with licenses	8 46 28.4 0.0	Registering property Procedures (number) Time (days) Cost (% of property value)  Getting credit Strength of legal rights index (0–10)	3 48 12.0	Trading across borders Documents for export (number) Signatures for export (number) Time for export (days) Documents for import (number) Signatures for import (number) Time for import (days)	6 5 22 13 2 22
Procedures (number) Time (days) Cost (% of income per capita)	29 117 35.3	Depth of credit information index (0–6) Public registry coverage (% of adults) Private bureau coverage (% of adults)	4 0.0 28.3	Enforcing contracts Procedures (number) Time (days)	26 420
Hiring and firing workers Difficulty of hiring index (0–100) Rigidity of hours index (0–100) Difficulty of firing index (0–100) Rigidity of employment index (0–100) Hiring cost (% of salary) Firing cost (weeks of salary)	22 40 0 21 8 28	Protecting investors Extent of disclosure index (0–10) Extent of director liability index (0–10) Ease of shareholder suits index (0–10) Strength of investor protection index (0–10)  Paying taxes Payments (number) Time (hours per year) Total tax payable (% of gross profit)	5 5 7 5.7 22 140 44.4	Cost (% of debt)  Closing a business Time (years) Cost (% of estate) Recovery rate (cents on the dollar)	53.8 2 38 20.6
FINLAND Ease of doing business (rank)	13	OECD: High Income High income		GNI per capita (US\$) Population (m)	32,790 5.2
Starting a business Procedures (number) Time (days) Cost (% of income per capita) Minimum capital (% of income per capita)  Dealing with licenses Procedures (number) Time (days)	3 14 1.2 28.0	Registering property Procedures (number) Time (days) Cost (% of property value)  Getting credit Strength of legal rights index (0–10) Depth of credit information index (0–6) Public registry coverage (% of adults)	3 14 4.0 6 5 0.0	Trading across borders Documents for export (number) Signatures for export (number) Time for export (days) Documents for import (number) Signatures for import (number) Time for import (days)  Enforcing contracts	4 3 7 3 1 7
Cost (% of income per capita)  Hiring and firing workers  Difficulty of hiring index (0–100)  Rigidity of hours index (0–100)  Difficulty of firing index (0–100)  Rigidity of employment index (0–100)  Hiring cost (% of salary)  Firing cost (weeks of salary)	76.2 44 60 40 48 22 24	Private bureau coverage (% of adults)  Protecting investors  Extent of disclosure index (0–10)  Extent of director liability index (0–10)  Ease of shareholder suits index (0–10)  Strength of investor protection index (0–10)  Paying taxes  Payments (number)  Time (hours per year)	14.7 6 4 7 5.7	Procedures (number) Time (days) Cost (% of debt)  Closing a business Time (years) Cost (% of estate) Recovery rate (cents on the dollar)	27 228 6.5 1 4 89.0
		Total tax payable (% of gross profit)	52.1		

FRANCE		OFCD: High Incom-		CNI per conite (LICA)	20.000
FRANCE Ease of doing business (rank)	44	OECD: High Income High income		GNI per capita (US\$) Population (m)	30,090 59.8
Starting a business Procedures (number) Time (days) Cost (% of income per capita) Minimum capital (% of income per capita)	7 8 1.2 0.0	Registering property Procedures (number) Time (days) Cost (% of property value)	9 183 6.5	Trading across borders Documents for export (number) Signatures for export (number) Time for export (days) Documents for import (number)	7 3 22 13
Dealing with licenses Procedures (number) Time (days) Cost (% of income per capita)	10 185 78.0	Getting credit  Strength of legal rights index (0–10)  Depth of credit information index (0–6)  Public registry coverage (% of adults)  Private bureau coverage (% of adults)	3 2 1.8 0.0	Signatures for import (number) Time for import (days)  Enforcing contracts Procedures (number) Time (days)	3 23 21 75
Hiring and firing workers Difficulty of hiring index (0–100) Rigidity of hours index (0–100) Difficulty of firing index (0–100) Rigidity of employment index (0–100) Hiring cost (% of salary) Firing cost (weeks of salary)	78 80 40 66 47 32	Protecting investors Extent of disclosure index (0–10) Extent of director liability index (0–10) Ease of shareholder suits index (0–10) Strength of investor protection index (0–10)  Paying taxes Payments (number) Time (hours per year) Total tax payable (% of gross profit)	10 1 5 5.3 29 72 42.8	Cost (% of debt)  Closing a business Time (years) Cost (% of estate) Recovery rate (cents on the dollar)	11.7 2 9 47.6
GEORGIA Ease of doing business (rank)	100	Eastern Europe & Central Asia Lower middle income		GNI per capita (US\$) Population (m)	1,040 5.1
Starting a business Procedures (number) Time (days) Cost (% of income per capita) Minimum capital (% of income per capita)  Dealing with licenses Procedures (number) Time (days) Cost (% of income per capita)  Hiring and firing workers Difficulty of hiring index (0–100) Rigidity of hours index (0–100) Difficulty of firing index (0–100) Rigidity of employment index (0–100) Hiring cost (% of salary) Firing cost (weeks of salary)	8 21 13.7 46.8 29 282 144.6 0 60 70 43 31 4	Registering property Procedures (number) Time (days) Cost (% of property value)  Getting credit Strength of legal rights index (0–10) Depth of credit information index (0–6) Public registry coverage (% of adults) Private bureau coverage (% of adults)  Protecting investors Extent of disclosure index (0–10) Extent of director liability index (0–10) Strength of investor protection index (0–10)  Paying taxes Payments (number) Time (hours per year)	6 9 0.6 7 0 0.0 0.0 4 4 4 4.0	Trading across borders Documents for export (number) Signatures for export (number) Time for export (days) Documents for import (number) Signatures for import (number) Time for import (days)  Enforcing contracts Procedures (number) Time (days) Cost (% of debt)  Closing a business Time (years) Cost (% of estate) Recovery rate (cents on the dollar)	9 35 54 15 42 52 18 375 31.7
GERMANY		Total tax payable (% of gross profit)  OECD: High Income	49.7	GNI per capita (US\$)	30,120
Ease of doing business (rank)  Starting a business Procedures (number) Time (days) Cost (% of income per capita) Minimum capital (% of income per capita)  Dealing with licenses Procedures (number) Time (days) Cost (% of income per capita)  Hiring and firing workers Difficulty of hiring index (0–100) Rigidity of hours index (0–100) Difficulty of firing index (0–100) Rigidity of employment index (0–100) Hiring cost (% of salary) Firing cost (weeks of salary)	9 24 4.7 47.6 11 165 82.8 44 80 40 55 21 67	Registering property Procedures (number) Time (days) Cost (% of property value)  Getting credit Strength of legal rights index (0–10) Depth of credit information index (0–6) Public registry coverage (% of adults) Private bureau coverage (% of adults)  Protecting investors Extent of disclosure index (0–10) Extent of director liability index (0–10) Strength of investor protection index (0–10)  Paying taxes Payments (number) Time (hours per year) Total tax payable (% of gross profit)	4 41 4.1 8 6 0.6 88.2 5 5 6 5.3	Population (m)  Trading across borders Documents for export (number) Signatures for export (number) Time for export (days) Documents for import (number) Signatures for import (number) Time for import (days)  Enforcing contracts Procedures (number) Time (days) Cost (% of debt)  Closing a business Time (years) Cost (% of estate) Recovery rate (cents on the dollar)	82.5 4 1 6 4 1 6 175 10.5

CHANA		Sub-Saharan Africa		CNI nor conita (LICC)	200
GHANA Ease of doing business (rank)	82	Low income		GNI per capita (US\$) Population (m)	380 20.7
Starting a business Procedures (number) Time (days) Cost (% of income per capita) Minimum capital (% of income per capita)  Dealing with licenses Procedures (number) Time (days) Cost (% of income per capita)  Hiring and firing workers Difficulty of hiring index (0–100) Rigidity of hours index (0–100) Difficulty of firing index (0–100) Rigidity of employment index (0–100) Hiring cost (% of salary) Firing cost (weeks of salary)	12 81 78.6 27.9 16 127 1549.7 11 40 50 34 13 25	Registering property Procedures (number) Time (days) Cost (% of property value)  Getting credit Strength of legal rights index (0–10) Depth of credit information index (0–6) Public registry coverage (% of adults) Private bureau coverage (% of adults)  Protecting investors Extent of disclosure index (0–10) Extent of director liability index (0–10) Strength of investor protection index (0–10)  Paying taxes Payments (number) Time (hours per year) Total tax payable (% of gross profit)	7 382 3.7 5 0 0.0 0.0 0.0 7 7 4 6.0	Trading across borders Documents for export (number) Signatures for export (number) Time for export (days) Documents for import (number) Signatures for import (number) Time for import (days)  Enforcing contracts Procedures (number) Time (days) Cost (% of debt)  Closing a business Time (years) Cost (% of estate) Recovery rate (cents on the dollar)	6 11 47 13 13 55 23 200 14.4
GREECE Ease of doing business (rank)	80	OECD: High Income High income		GNI per capita (US\$) Population (m)	16,610 11.0
Starting a business Procedures (number) Time (days) Cost (% of income per capita) Minimum capital (% of income per capita)  Dealing with licenses Procedures (number) Time (days) Cost (% of income per capita)  Hiring and firing workers Difficulty of hiring index (0–100) Rigidity of hours index (0–100) Difficulty of firing index (0–100) Rigidity of employment index (0–100) Hiring cost (% of salary) Firing cost (weeks of salary)	15 38 24.6 121.4 17 176 71.9 78 80 40 66 30 69	Registering property Procedures (number) Time (days) Cost (% of property value)  Getting credit Strength of legal rights index (0–10) Depth of credit information index (0–6) Public registry coverage (% of adults) Private bureau coverage (% of adults)  Protecting investors Extent of disclosure index (0–10) Extent of director liability index (0–10) Strength of investor protection index (0–10)  Paying taxes Payments (number) Time (hours per year) Total tax payable (% of gross profit)	12 23 13.7 3 4 0.0 17.7 1 4 5 3.3	Trading across borders Documents for export (number) Signatures for export (number) Time for export (days) Documents for import (number) Signatures for import (number) Time for import (days)  Enforcing contracts Procedures (number) Time (days) Cost (% of debt)  Closing a business Time (years) Cost (% of estate) Recovery rate (cents on the dollar)	7 6 29 11 9 34 14 151 12.7
GUATEMALA Ease of doing business (rank)	109	Latin America & Caribbean Lower middle income		GNI per capita (US\$) Population (m)	2,130 12.3
Starting a business Procedures (number) Time (days) Cost (% of income per capita) Minimum capital (% of income per capita)  Dealing with licenses Procedures (number) Time (days) Cost (% of income per capita)  Hiring and firing workers Difficulty of hiring index (0–100) Rigidity of hours index (0–100) Difficulty of firing index (0–100) Rigidity of employment index (0–100) Hiring cost (% of salary) Firing cost (weeks of salary)	15 39 58.4 29.3 22 294 667.8 61 40 20 40 13	Registering property Procedures (number) Time (days) Cost (% of property value)  Getting credit Strength of legal rights index (0–10) Depth of credit information index (0–6) Public registry coverage (% of adults) Protecting investors Extent of disclosure index (0–10) Extent of director liability index (0–10) Strength of investor protection index (0–10) Strength of investor protection index (0–10)  Paying taxes Payments (number) Time (hours per year) Total tax payable (% of gross profit)	5 69 4.7 4 5 0.0 9.9 1 3 7 3.7 50 260 53.4	Trading across borders Documents for export (number) Signatures for export (number) Time for export (days) Documents for import (number) Signatures for import (number) Time for import (days)  Enforcing contracts Procedures (number) Time (days) Cost (% of debt)  Closing a business Time (years) Cost (% of estate) Recovery rate (cents on the dollar)	8 6 20 7 5 36 37 1459 14.5

CHINEA		Sub-Saharan Africa		GNI per capita (US\$)	460
<b>GUINEA</b> Ease of doing business (rank)	144	Low income		Population (m)	7.9
Starting a business Procedures (number) Time (days) Cost (% of income per capita) Minimum capital (% of income per capita)  Dealing with licenses Procedures (number)	13 49 178.8 405.0	Registering property Procedures (number) Time (days) Cost (% of property value)  Getting credit Strength of legal rights index (0–10) Depth of credit information index (0–6)	6 104 15.6 2 1	Trading across borders Documents for export (number) Signatures for export (number) Time for export (days) Documents for import (number) Signatures for import (number) Time for import (days)	7 11 43 12 23 56
Time (days) Cost (% of income per capita)  Hiring and firing workers Difficulty of hiring index (0–100) Rigidity of hours index (0–100) Difficulty of firing index (0–100) Rigidity of employment index (0–100) Hiring cost (% of salary) Firing cost (weeks of salary)	278 512.2 33 80 30 48 27 26	Public registry coverage (% of adults) Private bureau coverage (% of adults)  Protecting investors Extent of disclosure index (0–10) Extent of director liability index (0–10) Strength of investor protection index (0–10)  Paying taxes Payments (number) Time (hours per year) Total tax payable (% of gross profit)  Latin America & Caribbean	1 0.0 0.0 5 6 3 4.7 55 416 51.2	Enforcing contracts Procedures (number) Time (days) Cost (% of debt)  Closing a business Time (years) Cost (% of estate) Recovery rate (cents on the dollar)  GNI per capita (US\$)	44 306 27.6 4 8 23.3
Ease of doing business (rank)  Starting a business  Procedures (number)  Time (days)  Cost (% of income per capita)  Minimum capital (% of income per capita)	8 46 101.4 0.0	Lower middle income  Registering property Procedures (number) Time (days) Cost (% of property value)	4 24 2.5	Population (m)  Trading across borders  Documents for export (number)  Signatures for export (number)  Time for export (days)  Documents for import (number)	0.8 8 10 42 11
Dealing with licenses Procedures (number) Time (days) Cost (% of income per capita)	17 202 96.7	Getting credit  Strength of legal rights index (0–10)  Depth of credit information index (0–6)  Public registry coverage (% of adults)  Private bureau coverage (% of adults)	3 0 0.0 0.0	Signatures for import (number) Time for import (days)  Enforcing contracts Procedures (number) Time (days)	15 54  525
Hiring and firing workers Difficulty of hiring index (0–100) Rigidity of hours index (0–100) Difficulty of firing index (0–100) Rigidity of employment index (0–100) Hiring cost (% of salary) Firing cost (weeks of salary)		Protecting investors Extent of disclosure index (0–10) Extent of director liability index (0–10) Ease of shareholder suits index (0–10) Strength of investor protection index (0–10)  Paying taxes Payments (number) Time (hours per year) Total tax payable (% of gross profit)	5 4 4 4.3 45 288 20.7	Cost (% of debt)  Closing a business Time (years) Cost (% of estate) Recovery rate (cents on the dollar)	24.4 2 42 16.7
HAITI Ease of doing business (rank)	134	Latin America & Caribbean Low income		GNI per capita (US\$) Population (m)	390 8.4
Starting a business Procedures (number) Time (days) Cost (% of income per capita) Minimum capital (% of income per capita)  Dealing with licenses Procedures (number) Time (days) Cost (% of income per capita)  Hiring and firing workers Difficulty of hiring index (0–100) Rigidity of hours index (0–100) Difficulty of firing index (0–100) Rigidity of employment index (0–100) Hiring cost (% of salary) Firing cost (weeks of salary)	12 203 153.1 155.0 12 186 1129.6 11 40 20 24 9 26	Registering property Procedures (number) Time (days) Cost (% of property value)  Getting credit Strength of legal rights index (0–10) Depth of credit information index (0–6) Public registry coverage (% of adults) Private bureau coverage (% of adults)  Protecting investors Extent of disclosure index (0–10) Extent of director liability index (0–10) Strength of investor protection index (0–10) Strength of investor protection index (0–10)  Paying taxes Payments (number) Time (hours per year) Total tax payable (% of gross profit)	5 683 8.1 2 2 0.3 0.0 4 3 4 3.7	Trading across borders Documents for export (number) Signatures for export (number) Time for export (days) Documents for import (number) Signatures for import (number) Time for import (days)  Enforcing contracts Procedures (number) Time (days) Cost (% of debt)  Closing a business Time (years) Cost (% of estate) Recovery rate (cents on the dollar)	8 20 58 9 35 60 35 368 25.0

HONDURAS Ease of doing business (rank)	112	Latin America & Caribbean Lower middle income		GNI per capita (US\$) Population (m)	1,030 7.0
Starting a business Procedures (number) Time (days) Cost (% of income per capita) Minimum capital (% of income per capita)	13 62 64.1 34.1	Registering property Procedures (number) Time (days) Cost (% of property value)  Getting credit	7 36 5.8	Trading across borders Documents for export (number) Signatures for export (number) Time for export (days) Documents for import (number) Signatures for import (number)	7 17 34 15 21
Dealing with licenses Procedures (number) Time (days) Cost (% of income per capita)	14 199 759.6	Strength of legal rights index (0–10) Depth of credit information index (0–6) Public registry coverage (% of adults) Private bureau coverage (% of adults)	5 4 11.2 18.7	Time for import (days)  Enforcing contracts Procedures (number)	46 36
Hiring and firing workers Difficulty of hiring index (0–100) Rigidity of hours index (0–100) Difficulty of firing index (0–100) Rigidity of employment index (0–100) Hiring cost (% of salary) Firing cost (weeks of salary)	22 40 40 34 10 46	Protecting investors Extent of disclosure index (0–10) Extent of director liability index (0–10) Ease of shareholder suits index (0–10) Strength of investor protection index (0–10)  Paying taxes Payments (number) Time (hours per year) Total tax payable (% of gross profit)	1 5 4 3.3 48 424 43.2	Time (days) Cost (% of debt)  Closing a business Time (years) Cost (% of estate) Recovery rate (cents on the dollar)	545 33.1 4 8 21.9
HONG KONG, CHINA Ease of doing business (rank)	7	East Asia & Pacific High income		GNI per capita (US\$) Population (m)	26,810 6.8
Starting a business Procedures (number) Time (days) Cost (% of income per capita) Minimum capital (% of income per capita)  Dealing with licenses Procedures (number) Time (days) Cost (% of income per capita)  Hiring and firing workers Difficulty of hiring index (0–100) Rigidity of hours index (0–100) Difficulty of firing index (0–100) Rigidity of employment index (0–100) Hiring cost (% of salary) Firing cost (weeks of salary)	5 11 3.4 0.0 22 230 38.5	Registering property Procedures (number) Time (days) Cost (% of property value)  Getting credit Strength of legal rights index (0–10) Depth of credit information index (0–6) Public registry coverage (% of adults) Private bureau coverage (% of adults)  Protecting investors Extent of disclosure index (0–10) Extent of director liability index (0–10) Ease of shareholder suits index (0–10) Strength of investor protection index (0–10)  Paying taxes Payments (number) Time (hours per year) Total tax payable (% of gross profit)	5 83 5.0 10 5 0.0 64.5 10 8 8 8.7	Trading across borders Documents for export (number) Signatures for export (number) Time for export (days) Documents for import (number) Signatures for import (number) Time for import (days)  Enforcing contracts Procedures (number) Time (days) Cost (% of debt)  Closing a business Time (years) Cost (% of estate) Recovery rate (cents on the dollar)	6 4 13 8 3 16 16 211 12.9
HUNGARY Ease of doing business (rank)	52	Eastern Europe & Central Asia Upper middle income		GNI per capita (US\$) Population (m)	8,270 10.1
Starting a business Procedures (number) Time (days) Cost (% of income per capita) Minimum capital (% of income per capita)  Dealing with licenses	6 38 22.4 79.6	Registering property Procedures (number) Time (days) Cost (% of property value)  Getting credit Strength of legal rights index (0–10)	4 78 11.0	Trading across borders Documents for export (number) Signatures for export (number) Time for export (days) Documents for import (number) Signatures for import (number) Time for import (days)	6 4 23 10 5
Procedures (number) Time (days) Cost (% of income per capita)	25 213 279.1	Depth of credit information index (0–6) Public registry coverage (% of adults) Private bureau coverage (% of adults)	5 0.0 4.0	Enforcing contracts Procedures (number) Time (days)	21 365
Hiring and firing workers Difficulty of hiring index (0–100) Rigidity of hours index (0–100) Difficulty of firing index (0–100) Rigidity of employment index (0–100) Hiring cost (% of salary) Firing cost (weeks of salary)	11 80 20 37 34 34	Protecting investors Extent of disclosure index (0–10) Extent of director liability index (0–10) Ease of shareholder suits index (0–10) Strength of investor protection index (0–10)  Paying taxes Payments (number) Time (hours per year) Total tax payable (% of gross profit)	1 5 8 4.7 24 304 56.8	Cost (% of debt)  Closing a business Time (years) Cost (% of estate) Recovery rate (cents on the dollar)	8.1 2 15 35.7

ICELAND		OECD: High Income		GNI per capita (US\$)	38,620
Ease of doing business (rank)	12	High income		Population (m)	0.3
Starting a business Procedures (number) Time (days) Cost (% of income per capita) Minimum capital (% of income per capita)  Dealing with licenses Procedures (number) Time (days) Cost (% of income per capita)  Hiring and firing workers Difficulty of hiring index (0–100) Rigidity of hours index (0–100) Difficulty of firing index (0–100) Rigidity of employment index (0–100) Hiring cost (% of salary)	5 5 2.9 17.1 20 124 16.8 33 60 0 31 12	Registering property Procedures (number) Time (days) Cost (% of property value)  Getting credit Strength of legal rights index (0–10) Depth of credit information index (0–6) Public registry coverage (% of adults) Private bureau coverage (% of adults)  Protecting investors Extent of disclosure index (0–10) Extent of director liability index (0–10) Ease of shareholder suits index (0–10) Strength of investor protection index (0–10)	3 4 2.4 7 5 0.0 100.0	Trading across borders Documents for export (number) Signatures for export (number) Time for export (days) Documents for import (number) Signatures for import (number) Time for import (days)  Enforcing contracts Procedures (number) Time (days) Cost (% of debt)  Closing a business Time (years) Cost (% of estate) Recovery rate (cents on the dollar)	7 3 15 6 2 15 14 158 9.3
Firing cost (weeks of salary)	13	Paying taxes Payments (number) Time (hours per year) Total tax payable (% of gross profit)	19 175 52.2	, , , , ,	
INDIA Ease of doing business (rank)	116	South Asia Low income		GNI per capita (US\$) Population (m)	620 1,060.0
Starting a business Procedures (number) Time (days) Cost (% of income per capita) Minimum capital (% of income per capita)	11 71 62.0 0.0	Registering property Procedures (number) Time (days) Cost (% of property value)  Getting credit	6 67 8.9	Trading across borders Documents for export (number) Signatures for export (number) Time for export (days) Documents for import (number) Signatures for import (number)	10 22 36 15 27
Dealing with licenses Procedures (number) Time (days) Cost (% of income per capita)	20 270 678.5	Strength of legal rights index (0–10) Depth of credit information index (0–6) Public registry coverage (% of adults) Private bureau coverage (% of adults)	5 2 0.0 1.7	Time for import (days)  Enforcing contracts Procedures (number) Time (days)	43 40 425
Hiring and firing workers Difficulty of hiring index (0–100) Rigidity of hours index (0–100) Difficulty of firing index (0–100) Rigidity of employment index (0–100) Hiring cost (% of salary) Firing cost (weeks of salary)	56 40 90 62 12 79	Protecting investors Extent of disclosure index (0–10) Extent of director liability index (0–10) Ease of shareholder suits index (0–10) Strength of investor protection index (0–10)  Paying taxes Payments (number) Time (hours per year) Total tax payable (% of gross profit)	7 4 7 6.0 59 264 43.2	Cost (% of debt)  Closing a business Time (years) Cost (% of estate) Recovery rate (cents on the dollar)	43.1 10 9 12.8
INDONESIA Ease of doing business (rank)	115	East Asia & Pacific Lower middle income		GNI per capita (US\$) Population (m)	1,140 215.0
Starting a business Procedures (number) Time (days) Cost (% of income per capita) Minimum capital (% of income per capita)  Dealing with licenses Procedures (number) Time (days) Cost (% of income per capita)  Hiring and firing workers Difficulty of hiring index (0–100) Rigidity of hours index (0–100) Rigidity of employment index (0–100) Hiring cost (% of salary) Firing cost (weeks of salary)	12 151 101.7 97.8 19 224 364.9 61 40 70 57 10 145	Registering property Procedures (number) Time (days) Cost (% of property value)  Getting credit Strength of legal rights index (0–10) Depth of credit information index (0–6) Public registry coverage (% of adults) Private bureau coverage (% of adults)  Protecting investors Extent of disclosure index (0–10) Extent of director liability index (0–10) Strength of investor protection index (0–10)  Paying taxes	7 42 11.0 5 3 0.0 0.1 8 5 3 5.3	Trading across borders Documents for export (number) Signatures for export (number) Time for export (days) Documents for import (number) Signatures for import (number) Time for import (days)  Enforcing contracts Procedures (number) Time (days) Cost (% of debt)  Closing a business Time (years) Cost (% of estate) Recovery rate (cents on the dollar)	7 3 25 10 6 30 34 570 126.5
		Payments (number) Time (hours per year) Total tax payable (% of gross profit)	52 560 38.8		

IRAN Ease of doing business (rank)	108	Middle East & North Africa Lower middle income		GNI per capita (US\$) Population (m)	2,300 66.4
Starting a business Procedures (number) Time (days) Cost (% of income per capita) Minimum capital (% of income per capita)  Dealing with licenses Procedures (number) Time (days) Cost (% of income per capita)  Hiring and firing workers Difficulty of hiring index (0–100) Rigidity of hours index (0–100) Difficulty of firing index (0–100) Rigidity of employment index (0–100) Hiring cost (% of salary) Firing cost (weeks of salary)	8 47 6.3 1.7 21 668 818.0 78 60 10 49 23 90	Registering property Procedures (number) Time (days) Cost (% of property value)  Getting credit Strength of legal rights index (0–10) Depth of credit information index (0–6) Public registry coverage (% of adults) Private bureau coverage (% of adults)  Protecting investors Extent of disclosure index (0–10) Ease of shareholder suits index (0–10) Strength of investor protection index (0–10)  Paying taxes Payments (number) Time (hours per year) Total tax payable (% of gross profit)	9 36 5.0 5 3 13.7 0.0 3 5 0 2.7	Trading across borders Documents for export (number) Signatures for export (number) Time for export (days) Documents for import (number) Signatures for import (number) Time for import (days)  Enforcing contracts Procedures (number) Time (days) Cost (% of debt)  Closing a business Time (years) Cost (% of estate) Recovery rate (cents on the dollar)	11 30 45 11 45 51 23 545 12.0
IRAQ Ease of doing business (rank)	114	Middle East & North Africa Lower middle income		GNI per capita (US\$) Population (m)	2,170 24.7
Starting a business Procedures (number) Time (days) Cost (% of income per capita) Minimum capital (% of income per capita)  Dealing with licenses Procedures (number) Time (days) Cost (% of income per capita)  Hiring and firing workers Difficulty of hiring index (0–100) Rigidity of hours index (0–100) Difficulty of firing index (0–100) Rigidity of employment index (0–100) Hiring cost (% of salary) Firing cost (weeks of salary)	11 77 37.4 31.6 14 210 311.5 78 80 50 69 12 4	Registering property Procedures (number) Time (days) Cost (% of property value)  Getting credit Strength of legal rights index (0–10) Depth of credit information index (0–6) Public registry coverage (% of adults) Private bureau coverage (% of adults)  Protecting investors Extent of disclosure index (0–10) Extent of director liability index (0–10) Strength of investor protection index (0–10)  Paying taxes Payments (number) Time (hours per year) Total tax payable (% of gross profit)	5 8 7.7 4 0 0.0 0.0 0.0 4 5 5 4.7	Trading across borders Documents for export (number) Signatures for export (number) Time for export (days) Documents for import (number) Signatures for import (number) Time for import (days)  Enforcing contracts Procedures (number) Time (days) Cost (% of debt)  Closing a business Time (years) Cost (% of estate) Recovery rate (cents on the dollar)	10 70 105 19 75 135 65 320 10.5
IRELAND Ease of doing business (rank)	11	OECD: High Income High income		GNI per capita (US\$) Population (m)	34,280 4.0
Starting a business Procedures (number) Time (days) Cost (% of income per capita) Minimum capital (% of income per capita)  Dealing with licenses Procedures (number) Time (days) Cost (% of income per capita)  Hiring and firing workers Difficulty of hiring index (0–100) Rigidity of hours index (0–100) Difficulty of firing index (0–100) Rigidity of employment index (0–100) Hiring cost (% of salary) Firing cost (weeks of salary)	4 24 5.3 0.0 10 181 23.6 28 40 30 33 11 52	Registering property Procedures (number) Time (days) Cost (% of property value)  Getting credit Strength of legal rights index (0–10) Depth of credit information index (0–6) Public registry coverage (% of adults) Private bureau coverage (% of adults)  Protecting investors Extent of disclosure index (0–10) Extent of director liability index (0–10) Strength of investor protection index (0–10) Strength of investor protection index (0–10)  Paying taxes Payments (number) Time (hours per year) Total tax payable (% of gross profit)	5 38 10.3 8 5 0.0 100.0 9 5 9 7.7	Trading across borders Documents for export (number) Signatures for export (number) Time for export (days) Documents for import (number) Signatures for import (number) Time for import (days)  Enforcing contracts Procedures (number) Time (days) Cost (% of debt)  Closing a business Time (years) Cost (% of estate) Recovery rate (cents on the dollar)	5 5 14 4 5 15 16 217 21.1

ISRAEL Ease of doing business (rank)	29	Middle East & North Africa High income		GNI per capita (US\$) Population (m)	17,380 6.7
Starting a business Procedures (number) Time (days) Cost (% of income per capita) Minimum capital (% of income per capita)  Dealing with licenses Procedures (number) Time (days) Cost (% of income per capita)  Hiring and firing workers Difficulty of hiring index (0–100) Rigidity of hours index (0–100) Difficulty of firing index (0–100) Rigidity of employment index (0–100) Hiring cost (% of salary) Firing cost (weeks of salary)	5 34 5.3 0.0 21 219 93.5 0 80 20 33 6 90	Registering property Procedures (number) Time (days) Cost (% of property value)  Getting credit Strength of legal rights index (0–10) Depth of credit information index (0–6) Public registry coverage (% of adults) Private bureau coverage (% of adults)  Protecting investors Extent of disclosure index (0–10) Extent of director liability index (0–10) Strength of investor protection index (0–10)  Paying taxes Payments (number) Time (hours per year) Total tax payable (% of gross profit)	7 144 7.5 8 5 0.0 0.7 8 8 9 8.3 33 210 57.5	Trading across borders Documents for export (number) Signatures for export (number) Time for export (days) Documents for import (number) Signatures for import (number) Time for import (days)  Enforcing contracts Procedures (number) Time (days) Cost (% of debt)  Closing a business Time (years) Cost (% of estate) Recovery rate (cents on the dollar)	5 2 10 5 4 13 27 585 22.1
ITALY Ease of doing business (rank)	70	OECD: High Income High income		GNI per capita (US\$) Population (m)	26,120 57.6
Starting a business Procedures (number) Time (days) Cost (% of income per capita) Minimum capital (% of income per capita)  Dealing with licenses Procedures (number) Time (days) Cost (% of income per capita)  Hiring and firing workers Difficulty of hiring index (0–100) Rigidity of hours index (0–100) Difficulty of firing index (0–100) Rigidity of employment index (0–100) Hiring cost (% of salary) Firing cost (weeks of salary)	9 13 15.7 10.8 17 284 147.3 61 80 30 57 33 47	Registering property Procedures (number) Time (days) Cost (% of property value)  Getting credit Strength of legal rights index (0–10) Depth of credit information index (0–6) Public registry coverage (% of adults) Private bureau coverage (% of adults)  Protecting investors Extent of disclosure index (0–10) Extent of director liability index (0–10) Strength of investor protection index (0–10)  Paying taxes Payments (number) Time (hours per year) Total tax payable (% of gross profit)	8 27 0.9 3 6 6.1 59.9 7 2 5 4.7	Trading across borders Documents for export (number) Signatures for export (number) Time for export (days) Documents for import (number) Signatures for import (number) Time for import (days)  Enforcing contracts Procedures (number) Time (days) Cost (% of debt)  Closing a business Time (years) Cost (% of estate) Recovery rate (cents on the dollar)	8 5 28 16 10 38 18 1390 17.6
JAMAICA Ease of doing business (rank)	43	Latin America & Caribbean Lower middle income		GNI per capita (US\$) Population (m)	2,900 2.6
Starting a business Procedures (number) Time (days) Cost (% of income per capita) Minimum capital (% of income per capita)  Dealing with licenses Procedures (number) Time (days) Cost (% of income per capita)  Hiring and firing workers Difficulty of hiring index (0–100) Rigidity of hours index (0–100) Difficulty of firing index (0–100) Rigidity of employment index (0–100) Hiring cost (% of salary) Firing cost (weeks of salary)	6 9 8.3 0.0 13 242 526.1 11 0 20 10 12 60	Registering property Procedures (number) Time (days) Cost (% of property value)  Getting credit Strength of legal rights index (0–10) Depth of credit information index (0–6) Public registry coverage (% of adults) Private bureau coverage (% of adults)  Protecting investors Extent of disclosure index (0–10) Extent of director liability index (0–10) Strength of investor protection index (0–10)  Paying taxes Payments (number) Time (hours per year) Total tax payable (% of gross profit)	5 54 13.5 6 0 0.0 0.0 0.0 3 8 5 5.3	Trading across borders Documents for export (number) Signatures for export (number) Time for export (days) Documents for import (number) Signatures for import (number) Time for import (days)  Enforcing contracts Procedures (number) Time (days) Cost (% of debt)  Closing a business Time (years) Cost (% of estate) Recovery rate (cents on the dollar)	5 7 20 8 7 26 18 202 27.8

JAPAN		OECD: High Income		GNI per capita (US\$)	37,180
Ease of doing business (rank)	10	High income		Population (m)	128.0
Starting a business Procedures (number) Time (days) Cost (% of income per capita) Minimum capital (% of income per capita)  Dealing with licenses Procedures (number) Time (days) Cost (% of income per capita)  Hiring and firing workers Difficulty of hiring index (0–100) Rigidity of hours index (0–100) Difficulty of firing index (0–100) Rigidity of employment index (0–100) Hiring cost (% of salary) Firing cost (weeks of salary)	11 31 10.7 75.3 11 87 19.7 17 40 0 19 13 21	Registering property Procedures (number) Time (days) Cost (% of property value)  Getting credit Strength of legal rights index (0–10) Depth of credit information index (0–6) Public registry coverage (% of adults) Private bureau coverage (% of adults)  Protecting investors Extent of disclosure index (0–10) Extent of director liability index (0–10) Strength of investor protection index (0–10)  Paying taxes Payments (number) Time (hours per year) Total tax payable (% of gross profit)	6 14 4.1 6 6 0.0 61.2 6 7 7 6.7	Trading across borders Documents for export (number) Signatures for export (number) Time for export (days) Documents for import (number) Signatures for import (number) Time for import (days)  Enforcing contracts Procedures (number) Time (days) Cost (% of debt)  Closing a business Time (years) Cost (% of estate) Recovery rate (cents on the dollar)	5 3 11 7 3 11 16 60 8.6
JORDAN Ease of doing business (rank)	74	Middle East & North Africa Lower middle income		GNI per capita (US\$) Population (m)	2,140 5.3
Starting a business Procedures (number) Time (days) Cost (% of income per capita) Minimum capital (% of income per capita)  Dealing with licenses Procedures (number) Time (days) Cost (% of income per capita)  Hiring and firing workers Difficulty of hiring index (0–100) Rigidity of hours index (0–100) Difficulty of firing index (0–100) Rigidity of employment index (0–100) Hiring cost (% of salary) Firing cost (weeks of salary)	11 36 45.9 1011.6 17 122 506.3 11 40 50 34 11 90	Registering property Procedures (number) Time (days) Cost (% of property value)  Getting credit Strength of legal rights index (0–10) Depth of credit information index (0–6) Public registry coverage (% of adults) Private bureau coverage (% of adults)  Protecting investors Extent of disclosure index (0–10) Exase of shareholder suits index (0–10) Strength of investor protection index (0–10)  Paying taxes Payments (number) Time (hours per year) Total tax payable (% of gross profit)	8 22 10.0 6 2 0.6 0.0 5 2 4 3.7	Trading across borders Documents for export (number) Signatures for export (number) Time for export (days) Documents for import (number) Signatures for import (number) Time for import (days)  Enforcing contracts Procedures (number) Time (days) Cost (% of debt)  Closing a business Time (years) Cost (% of estate) Recovery rate (cents on the dollar)	7 6 28 12 5 28 43 342 8.8
KAZAKHSTAN Ease of doing business (rank)	86	Eastern Europe & Central Asia Lower middle income		GNI per capita (US\$) Population (m)	2,260 14.9
Starting a business Procedures (number) Time (days) Cost (% of income per capita) Minimum capital (% of income per capita)  Dealing with licenses Procedures (number) Time (days) Cost (% of income per capita)  Hiring and firing workers Difficulty of hiring index (0–100) Rigidity of hours index (0–100) Difficulty of firing index (0–100) Rigidity of employment index (0–100) Hiring cost (% of salary) Firing cost (weeks of salary)	7 24 8.6 26.6 32 258 68.3 0 60 10 23 22 8	Registering property Procedures (number) Time (days) Cost (% of property value)  Getting credit Strength of legal rights index (0–10) Depth of credit information index (0–6) Public registry coverage (% of adults) Private bureau coverage (% of adults)  Protecting investors Extent of disclosure index (0–10) Extent of director liability index (0–10) Strength of investor protection index (0–10)  Paying taxes Payments (number) Time (hours per year) Total tax payable (% of gross profit)	8 52 1.6 5 0 0.0 0.0 0.0 7 2 6 5.0 34 156 41.6	Trading across borders Documents for export (number) Signatures for export (number) Time for export (days) Documents for import (number) Signatures for import (number) Time for import (days)  Enforcing contracts Procedures (number) Time (days) Cost (% of debt)  Closing a business Time (years) Cost (% of estate) Recovery rate (cents on the dollar)	14 15 93 18 17 87 47 380 8.5

<b>KENYA</b> Ease of doing business (rank)	68	Sub-Saharan Africa Low income		GNI per capita (US\$) Population (m)	460 31.9
Starting a business Procedures (number) Time (days) Cost (% of income per capita) Minimum capital (% of income per capita)  Dealing with licenses Procedures (number) Time (days) Cost (% of income per capita)  Hiring and firing workers Difficulty of hiring index (0–100) Rigidity of hours index (0–100) Difficulty of firing index (0–100) Rigidity of employment index (0–100) Hiring cost (% of salary) Firing cost (weeks of salary)	13 54 48.2 0.0 11 170 40.0 33 20 30 28 5 47	Registering property Procedures (number) Time (days) Cost (% of property value)  Getting credit Strength of legal rights index (0–10) Depth of credit information index (0–6) Public registry coverage (% of adults) Private bureau coverage (% of adults)  Protecting investors Extent of disclosure index (0–10) Extent of director liability index (0–10) Strength of investor protection index (0–10)  Paying taxes Payments (number) Time (hours per year) Total tax payable (% of gross profit)	8 73 4.1 8 5 0.0 0.1 4 2 10 5.3	Trading across borders Documents for export (number) Signatures for export (number) Time for export (days) Documents for import (number) Signatures for import (number) Time for import (days)  Enforcing contracts Procedures (number) Time (days) Cost (% of debt)  Closing a business Time (years) Cost (% of estate) Recovery rate (cents on the dollar)	8 15 45 13 20 62 25 360 41.3
KIRIBATI Ease of doing business (rank)	45	East Asia & Pacific Lower middle income		GNI per capita (US\$) Population (m)	970 0.1
Starting a business Procedures (number) Time (days) Cost (% of income per capita) Minimum capital (% of income per capita)  Dealing with licenses Procedures (number) Time (days) Cost (% of income per capita)  Hiring and firing workers Difficulty of hiring index (0–100) Rigidity of hours index (0–100) Difficulty of firing index (0–100) Rigidity of employment index (0–100) Hiring cost (% of salary) Firing cost (weeks of salary)	6 21 71.0 38.4 	Registering property Procedures (number) Time (days) Cost (% of property value)  Getting credit Strength of legal rights index (0–10) Depth of credit information index (0–6) Public registry coverage (% of adults) Private bureau coverage (% of adults)  Protecting investors Extent of disclosure index (0–10) Extent of director liability index (0–10) Ease of shareholder suits index (0–10) Strength of investor protection index (0–10)  Paying taxes Payments (number) Time (hours per year) Total tax payable (% of gross profit)	4 58 0.1 6 0 0.0 0.0 0.0 6 5 8 6.3	Trading across borders Documents for export (number) Signatures for export (number) Time for export (days) Documents for import (number) Signatures for import (number) Time for import (days)  Enforcing contracts Procedures (number) Time (days) Cost (% of debt)  Closing a business Time (years) Cost (% of estate) Recovery rate (cents on the dollar)	6 5 31 11 6 32 18 440 71.0
KOREA Ease of doing business (rank)	27	East Asia & Pacific High income		GNI per capita (US\$) Population (m)	13,980 47.9
Starting a business Procedures (number) Time (days) Cost (% of income per capita) Minimum capital (% of income per capita)  Dealing with licenses Procedures (number) Time (days) Cost (% of income per capita)  Hiring and firing workers Difficulty of hiring index (0–100) Rigidity of hours index (0–100) Difficulty of firing index (0–100) Rigidity of employment index (0–100) Hiring cost (% of salary) Firing cost (weeks of salary)	12 22 15.2 308.8 14 60 232.6 44 60 30 45 17 90	Registering property Procedures (number) Time (days) Cost (% of property value)  Getting credit Strength of legal rights index (0–10) Depth of credit information index (0–6) Public registry coverage (% of adults) Private bureau coverage (% of adults)  Protecting investors Extent of disclosure index (0–10) Extent of director liability index (0–10) Strength of investor protection index (0–10)  Paying taxes Payments (number) Time (hours per year) Total tax payable (% of gross profit)	7 11 6.3 6 5 0.0 80.7 7 2 5 4.7	Trading across borders Documents for export (number) Signatures for export (number) Time for export (days) Documents for import (number) Signatures for import (number) Time for import (days)  Enforcing contracts Procedures (number) Time (days) Cost (% of debt)  Closing a business Time (years) Cost (% of estate) Recovery rate (cents on the dollar)	5 3 12 8 5 12 29 75 5.4

<b>KUWAIT</b> Ease of doing business (rank)	47	Middle East & North Africa High income		GNI per capita (US\$) Population (m)	17,970 2.4
Starting a business Procedures (number) Filme (days) Cost (% of income per capita) Minimum capital (% of income per capita)  Dealing with licenses Procedures (number) Filme (days) Cost (% of income per capita)  Hiring and firing workers  Hiring and firing workers  Hiring index (0–100)  Higidity of hours index (0–100)  Higidity of firing index (0–100)  Hiring cost (% of salary)  Hiring cost (weeks of salary)	13 35 2.2 133.8 26 149 278.9 0 60 0 20 11	Registering property Procedures (number) Time (days) Cost (% of property value)  Getting credit Strength of legal rights index (0–10) Depth of credit information index (0–6) Public registry coverage (% of adults) Private bureau coverage (% of adults)  Protecting investors Extent of disclosure index (0–10) Exase of shareholder suits index (0–10) Strength of investor protection index (0–10)  Paying taxes Payments (number) Time (hours per year) Total tax payable (% of gross profit)	8 75 0.6 5 4 0.0 16.1 5 5 5 5.0	Trading across borders Documents for export (number) Signatures for export (number) Time for export (days) Documents for import (number) Signatures for import (number) Time for import (days)  Enforcing contracts Procedures (number) Time (days) Cost (% of debt)  Closing a business Time (years) Cost (% of estate) Recovery rate (cents on the dollar)	5 10 30 11 12 39 52 390 13.3 4 1 1 38.3
KYRGYZ REPUBLIC Ease of doing business (rank)	84	Eastern Europe & Central Asia Low income		GNI per capita (US\$) Population (m)	400 5.1
Starting a business Procedures (number) Time (days) Cost (% of income per capita) Minimum capital (% of income per capita)  Dealing with licenses Procedures (number) Time (days) Cost (% of income per capita)  Hiring and firing workers Difficulty of hiring index (0–100) Rigidity of hours index (0–100) Rigidity of firing index (0–100) Hiring cost (% of salary) Firing cost (weeks of salary)	8 21 10.4 0.6 16 152 325.2 33 40 40 38 27 21	Registering property Procedures (number) Time (days) Cost (% of property value)  Getting credit Strength of legal rights index (0–10) Depth of credit information index (0–6) Public registry coverage (% of adults) Private bureau coverage (% of adults)  Protecting investors Extent of disclosure index (0–10) Extent of director liability index (0–10) Strength of investor protection index (0–10)  Paying taxes Payments (number) Time (hours per year) Total tax payable (% of gross profit)	7 10 5.3 8 2 0.0 0.2 8 1 8 5.7	Trading across borders Documents for export (number) Signatures for export (number) Time for export (days) Documents for import (number) Signatures for import (number) Time for import (days)  Enforcing contracts Procedures (number) Time (days) Cost (% of debt)  Closing a business Time (years) Cost (% of estate) Recovery rate (cents on the dollar)	 18 27 127 46 492 47.9 4 4
LAO PDR Ease of doing business (rank)	147	East Asia & Pacific Low income		GNI per capita (US\$) Population (m)	390 5.7
Starting a business Procedures (number) Time (days) Cost (% of income per capita) Minimum capital (% of income per capita)  Dealing with licenses Procedures (number) Time (days) Cost (% of income per capita)  Hiring and firing workers Difficulty of hiring index (0–100) Rigidity of hours index (0–100) Difficulty of firing index (0–100) Rigidity of employment index (0–100) Hiring cost (% of salary) Firing cost (weeks of salary)	9 198 15.1 23.4 24 208 224.5 11 60 80 50 5	Registering property Procedures (number) Time (days) Cost (% of property value)  Getting credit Strength of legal rights index (0–10) Depth of credit information index (0–6) Public registry coverage (% of adults) Private bureau coverage (% of adults)  Protecting investors Extent of disclosure index (0–10) Extent of director liability index (0–10) Strength of investor protection index (0–10) Strength of investor protection index (0–10)  Paying taxes Payments (number) Time (hours per year) Total tax payable (% of gross profit)	9 135 4.2 2 0 0.0 0.0 0.0 4 2 4 3.3	Trading across borders Documents for export (number) Signatures for export (number) Time for export (days) Documents for import (number) Signatures for import (number) Time for import (days)  Enforcing contracts Procedures (number) Time (days) Cost (% of debt)  Closing a business Time (years) Cost (% of estate) Recovery rate (cents on the dollar)	12 17 66 16 28 78 53 443 30.3

LATVIA Ease of doing business (rank)	26	Eastern Europe & Central Asia Upper middle income		GNI per capita (US\$) Population (m)	5,460 2.3
Starting a business Procedures (number) Time (days) Cost (% of income per capita) Minimum capital (% of income per capita)  Dealing with licenses Procedures (number) Time (days) Cost (% of income per capita)  Hiring and firing workers Difficulty of hiring index (0–100) Rigidity of hours index (0–100) Rigidity of employment index (0–100) Hiring cost (% of salary) Firing cost (weeks of salary)	7 18 4.2 31.8 21 160 43.9 67 40 70 59 22 17	Registering property Procedures (number) Time (days) Cost (% of property value)  Getting credit Strength of legal rights index (0–10) Depth of credit information index (0–6) Public registry coverage (% of adults) Private bureau coverage (% of adults)  Protecting investors Extent of disclosure index (0–10) Extent of director liability index (0–10) Strength of investor protection index (0–10) Strength of investor protection index (0–10)  Paying taxes Payments (number) Time (hours per year) Total tax payable (% of gross profit)	9 54 2.1 8 3 1.1 0.0 5 4 8 5.7	Trading across borders Documents for export (number) Signatures for export (number) Time for export (days) Documents for import (number) Signatures for import (number) Time for import (days)  Enforcing contracts Procedures (number) Time (days) Cost (% of debt)  Closing a business Time (years) Cost (% of estate) Recovery rate (cents on the dollar)	9 6 18 13 7 21 20 186 10.4
LEBANON		Middle East & North Africa	30.7	GNI per capita (US\$)	4,980
Ease of doing business (rank)  Starting a business Procedures (number) Time (days) Cost (% of income per capita) Minimum capital (% of income per capita)  Dealing with licenses Procedures (number) Time (days) Cost (% of income per capita)  Hiring and firing workers Difficulty of hiring index (0–100) Rigidity of hours index (0–100) Difficulty of firing index (0–100) Rigidity of employment index (0–100) Hiring cost (% of salary) Firing cost (weeks of salary)	95 6 46 110.6 68.5 16 275 214.6 33 0 40 24 22 17	Registering property Procedures (number) Time (days) Cost (% of property value)  Getting credit Strength of legal rights index (0–10) Depth of credit information index (0–6) Public registry coverage (% of adults) Private bureau coverage (% of adults)  Protecting investors Extent of disclosure index (0–10) Extent of director liability index (0–10) Strength of investor protection index (0–10) Strength of investor protection index (0–10)  Paying taxes Payments (number) Time (hours per year) Total tax payable (% of gross profit)	8 25 5.9 4 4 3.5 0.0 8 1 4 4.3 208 30.4	Population (m)  Trading across borders Documents for export (number) Signatures for export (number) Time for export (days) Documents for import (number) Signatures for import (number) Time for import (days)  Enforcing contracts Procedures (number) Time (days) Cost (% of debt)  Closing a business Time (years) Cost (% of estate) Recovery rate (cents on the dollar)	4.5 6 15 22 12 35 34 39 721 26.7
LESOTHO Ease of doing business (rank)	97	Sub-Saharan Africa Low income		GNI per capita (US\$) Population (m)	740 1.8
Starting a business Procedures (number) Time (days) Cost (% of income per capita) Minimum capital (% of income per capita)  Dealing with licenses Procedures (number) Time (days) Cost (% of income per capita)  Hiring and firing workers Difficulty of hiring index (0–100) Rigidity of hours index (0–100) Difficulty of firing index (0–100) Rigidity of employment index (0–100) Hiring cost (% of salary) Firing cost (weeks of salary)	9 92 56.1 16.4 12 254 134.2 56 60 10 42 0 47	Registering property Procedures (number) Time (days) Cost (% of property value)  Getting credit Strength of legal rights index (0–10) Depth of credit information index (0–6) Public registry coverage (% of adults) Private bureau coverage (% of adults)  Protecting investors Extent of disclosure index (0–10) Extent of director liability index (0–10) Ease of shareholder suits index (0–10) Strength of investor protection index (0–10)  Paying taxes Payments (number) Time (hours per year) Total tax payable (% of gross profit)	6 101 8.5 5 0 0.0 0.0 0.0 2 2 8 4.0	Trading across borders Documents for export (number) Signatures for export (number) Time for export (days) Documents for import (number) Signatures for import (number) Time for import (days)  Enforcing contracts Procedures (number) Time (days) Cost (% of debt)  Closing a business Time (years) Cost (% of estate) Recovery rate (cents on the dollar)	 10 15 50 49 285 23.9

<b>LITHUANIA</b> Ease of doing business (rank)	15	Eastern Europe & Central Asia Upper middle income		GNI per capita (US\$) Population (m)	5,740 3.5
Starting a business Procedures (number) Time (days)	8 26	Registering property Procedures (number) Time (days)	3 3	Trading across borders  Documents for export (number)  Signatures for export (number)	5 5
Cost (% of income per capita) Minimum capital (% of income per capita)	3.3 57.3	Cost (% of property value)  Getting credit  Crearet of local rights index (0, 10)	0.8	Time for export (days)  Documents for import (number)  Signatures for import (number)	6 12 4
Dealing with licenses Procedures (number) Time (days) Cost (% of income per capita)	14 151 17.5	Strength of legal rights index (0–10) Depth of credit information index (0–6) Public registry coverage (% of adults) Private bureau coverage (% of adults)	4 6 2.5 12.1	Time for import (days)  Enforcing contracts Procedures (number)	17 17
Hiring and firing workers Difficulty of hiring index (0–100) Rigidity of hours index (0–100)	33 60	Protecting investors Extent of disclosure index (0–10) Extent of director liability index (0–10)	5 4	Time (days) Cost (% of debt)  Closing a business	154 9.1
Difficulty of firing index (0–100) Rigidity of employment index (0–100) Hiring cost (% of salary)	40 44 28	Ease of shareholder suits index (0–10) Strength of investor protection index (0–10)	7 5.3	Time (years) Cost (% of estate) Recovery rate (cents on the dollar)	1 7 53.6
Firing cost (weeks of salary)	34	Paying taxes Payments (number) Time (hours per year) Total tax payable (% of gross profit)	13 162 41.6		
MACEDONIA, FYR Ease of doing business (rank)	81	Eastern Europe & Central Asia Lower middle income		GNI per capita (US\$) Population (m)	2,350 2.1
Starting a business Procedures (number) Time (days) Cost (% of income per capita) Minimum capital (% of income per capita)	13 48 11.3 145.2	Registering property Procedures (number) Time (days) Cost (% of property value)	6 74 3.6	Trading across borders  Documents for export (number)  Signatures for export (number)  Time for export (days)  Documents for import (number)	10 8 32 10
Dealing with licenses Procedures (number)	18	Getting credit Strength of legal rights index (0–10) Depth of credit information index (0–6)	6	Signatures for import (number) Time for import (days)	11 35
Time (days) Cost (% of income per capita)	214 67.5	Public registry coverage (% of adults) Private bureau coverage (% of adults)	1.9 0.0	Enforcing contracts Procedures (number) Time (days)	27 509
Hiring and firing workers Difficulty of hiring index (0–100) Rigidity of hours index (0–100) Difficulty of firing index (0–100) Rigidity of employment index (0–100)	61 60 40 54	Protecting investors Extent of disclosure index (0–10) Extent of director liability index (0–10) Ease of shareholder suits index (0–10) Strength of investor protection index (0–10)	5 7 6 6.0	Cost (% of debt)  Closing a business Time (years) Cost (% of estate)	32.8 4 28
Hiring cost (% of salary) Firing cost (weeks of salary)	33 41	Paying taxes Payments (number) Time (hours per year) Total tax payable (% of gross profit)	54 96 40.1	Recovery rate (cents on the dollar)	15.4
MADAGASCAR Ease of doing business (rank)	131	Sub-Saharan Africa Low income		GNI per capita (US\$) Population (m)	300 16.9
Starting a business Procedures (number) Time (days) Cost (% of income per capita)	11 38 54.3	Registering property Procedures (number) Time (days) Cost (% of property value)	8 134 11.0	Trading across borders  Documents for export (number)  Signatures for export (number)  Time for export (days)	7 15 50
Minimum capital (% of income per capita)  Dealing with licenses	2158.0	Getting credit Strength of legal rights index (0–10)	4	Documents for import (number) Signatures for import (number) Time for import (days)	9 18 59
Procedures (number) Time (days) Cost (% of income per capita)	19 356 447.8	Depth of credit information index (0–6) Public registry coverage (% of adults) Private bureau coverage (% of adults)	2 0.3 0.0	Enforcing contracts Procedures (number) Time (days)	29 280
Hiring and firing workers Difficulty of hiring index (0–100) Rigidity of hours index (0–100) Difficulty of firing index (0–100)	67 60 50	Protecting investors Extent of disclosure index (0–10) Extent of director liability index (0–10) Ease of shareholder suits index (0–10)	5 6 6	Cost (% of debt)  Closing a business Time (years)	22.8 no practice
Rigidity of employment index (0–100) Hiring cost (% of salary) Firing cost (weeks of salary)	59 18 41	Strength of investor protection index (0–10)  Paying taxes Payments (number)	5.7	Cost (% of estate) Recovery rate (cents on the dollar)	no practice 0.0
		Time (hours per year) Total tax payable (% of gross profit)	400 58.9		

MALAWI		Sub-Saharan Africa		GNI per capita (US\$)	170
Ease of doing business (rank)	96	Low income		Population (m)	11.0
Starting a business Procedures (number) Time (days) Cost (% of income per capita) Minimum capital (% of income per capita)  Dealing with licenses Procedures (number) Time (days) Cost (% of income per capita)  Hiring and firing workers Difficulty of hiring index (0–100) Rigidity of hours index (0–100) Difficulty of firing index (0–100) Rigidity of employment index (0–100) Hiring cost (% of salary) Firing cost (weeks of salary)	10 35 139.6 0.0 23 205 244.7 22 20 20 21 1	Registering property Procedures (number) Time (days) Cost (% of property value)  Getting credit Strength of legal rights index (0–10) Depth of credit information index (0–6) Public registry coverage (% of adults) Private bureau coverage (% of adults)  Protecting investors Extent of disclosure index (0–10) Extent of director liability index (0–10) Strength of investor protection index (0–10)  Paying taxes Payments (number) Time (hours per year) Total tax payable (% of gross profit)	6 118 3.4 7 0 0.0 0.0 0.0 5.3 33 782 56.5	Trading across borders Documents for export (number) Signatures for export (number) Time for export (days) Documents for import (number) Signatures for import (number) Time for import (days)  Enforcing contracts Procedures (number) Time (days) Cost (% of debt)  Closing a business Time (years) Cost (% of estate) Recovery rate (cents on the dollar)	9 12 41 6 20 61 16 277 136.5
MALAYSIA Ease of doing business (rank)	21	East Asia & Pacific Upper middle income		GNI per capita (US\$) Population (m)	4,650 24.8
Starting a business Procedures (number) Time (days) Cost (% of income per capita) Minimum capital (% of income per capita)  Dealing with licenses Procedures (number) Time (days) Cost (% of income per capita)  Hiring and firing workers Difficulty of hiring index (0–100) Rigidity of hours index (0–100) Rigidity of firing index (0–100) Rigidity of employment index (0–100) Hiring cost (% of salary) Firing cost (weeks of salary)	9 30 20.9 0.0 25 226 82.7 0 20 10 10 13 65	Registering property Procedures (number) Time (days) Cost (% of property value)  Getting credit Strength of legal rights index (0–10) Depth of credit information index (0–6) Public registry coverage (% of adults) Private bureau coverage (% of adults)  Protecting investors Extent of disclosure index (0–10) Ease of shareholder suits index (0–10) Strength of investor protection index (0–10)  Paying taxes Payments (number) Time (hours per year) Total tax payable (% of gross profit)	4 143 2.3 8 6 33.7  10 9 7 8.7	Trading across borders Documents for export (number) Signatures for export (number) Time for export (days) Documents for import (number) Signatures for import (number) Time for import (days)  Enforcing contracts Procedures (number) Time (days) Cost (% of debt)  Closing a business Time (years) Cost (% of estate) Recovery rate (cents on the dollar)	6 3 20 12 5 22 31 300 20.2
MALDIVES Ease of doing business (rank)	31	South Asia Lower middle income		GNI per capita (US\$) Population (m)	2,510 0.3
Starting a business Procedures (number) Time (days) Cost (% of income per capita) Minimum capital (% of income per capita)  Dealing with licenses Procedures (number) Time (days) Cost (% of income per capita)  Hiring and firing workers Difficulty of hiring index (0–100) Rigidity of hours index (0–100) Rigidity of firing index (0–100) Rigidity of employment index (0–100) Hiring cost (% of salary) Firing cost (weeks of salary)	6 12 12.4 6.6 9 131 40.3	Registering property Procedures (number) Time (days) Cost (% of property value)  Getting credit Strength of legal rights index (0–10) Depth of credit information index (0–6) Public registry coverage (% of adults) Private bureau coverage (% of adults)  Protecting investors Extent of disclosure index (0–10) Ease of shareholder suits index (0–10) Strength of investor protection index (0–10)  Paying taxes Payments (number) Time (hours per year) Total tax payable (% of gross profit)	4 0 0.0 0.0 0.0 0 8 8 5.3	Trading across borders Documents for export (number) Signatures for export (number) Time for export (days) Documents for import (number) Signatures for import (number) Time for import (days)  Enforcing contracts Procedures (number) Time (days) Cost (% of debt)  Closing a business Time (years) Cost (% of estate) Recovery rate (cents on the dollar)	7 4 24 12 4 29 28 434 8.7

MALI Ease of doing business (rank)	146	Sub-Saharan Africa Low income		GNI per capita (US\$) Population (m)	360 11.7
Starting a business Procedures (number) Time (days) Cost (% of income per capita) Minimum capital (% of income per capita)  Dealing with licenses Procedures (number) Time (days) Cost (% of income per capita)  Hiring and firing workers Difficulty of hiring index (0–100) Rigidity of hours index (0–100) Difficulty of firing index (0–100) Rigidity of employment index (0–100) Hiring cost (% of salary) Firing cost (weeks of salary)	13 42 190.7 490.8 17 260 4903.0 78 60 60 60 66 24 81	Registering property Procedures (number) Time (days) Cost (% of property value)  Getting credit Strength of legal rights index (0–10) Depth of credit information index (0–6) Public registry coverage (% of adults) Private bureau coverage (% of adults)  Protecting investors Extent of disclosure index (0–10) Exase of shareholder suits index (0–10) Strength of investor protection index (0–10)  Paying taxes Payments (number) Time (hours per year) Total tax payable (% of gross profit)	5 44 20.0 3 1 2.3 0.0 6 5 3 4.7	Trading across borders Documents for export (number) Signatures for export (number) Time for export (days) Documents for import (number) Signatures for import (number) Time for import (days)  Enforcing contracts Procedures (number) Time (days) Cost (% of debt)  Closing a business Time (years) Cost (% of estate) Recovery rate (cents on the dollar)	10 33 67 16 60 61 28 340 34.6
MARSHALL ISLANDS Ease of doing business (rank)	48	East Asia & Pacific Lower middle income		GNI per capita (US\$) Population (m)	2,370 0.1
Starting a business Procedures (number) Time (days) Cost (% of income per capita) Minimum capital (% of income per capita)  Dealing with licenses Procedures (number) Time (days) Cost (% of income per capita)  Hiring and firing workers Difficulty of hiring index (0–100) Rigidity of hours index (0–100) Difficulty of firing index (0–100) Rigidity of employment index (0–100) Hiring cost (% of salary) Firing cost (weeks of salary)	7 22 27.4 0.0 6 76 36.9 33 0 0 11 11	Registering property Procedures (number) Time (days) Cost (% of property value)  Getting credit Strength of legal rights index (0–10) Depth of credit information index (0–6) Public registry coverage (% of adults) Private bureau coverage (% of adults)  Protecting investors Extent of disclosure index (0–10) Extent of director liability index (0–10) Strength of investor protection index (0–10)  Paying taxes Payments (number) Time (hours per year) Total tax payable (% of gross profit)	4 12 1.7 6 0 0.0 0.0 0.0 2 0 8 3.3	Trading across borders Documents for export (number) Signatures for export (number) Time for export (days) Documents for import (number) Signatures for import (number) Time for import (days)  Enforcing contracts Procedures (number) Time (days) Cost (% of debt)  Closing a business Time (years) Cost (% of estate) Recovery rate (cents on the dollar)	34 440 95.9 5 38 4.0
MAURITANIA Ease of doing business (rank)	127	Sub-Saharan Africa Low income		GNI per capita (US\$) Population (m)	420 2.9
Starting a business Procedures (number) Time (days) Cost (% of income per capita) Minimum capital (% of income per capita)  Dealing with licenses Procedures (number) Time (days) Cost (% of income per capita)  Hiring and firing workers Difficulty of hiring index (0–100) Rigidity of hours index (0–100) Difficulty of firing index (0–100) Rigidity of employment index (0–100) Hiring cost (% of salary) Firing cost (weeks of salary)	11 82 143.6 877.5 19 152 987.1	Registering property Procedures (number) Time (days) Cost (% of property value)  Getting credit Strength of legal rights index (0–10) Depth of credit information index (0–6) Public registry coverage (% of adults) Private bureau coverage (% of adults)  Protecting investors Extent of disclosure index (0–10) Extent of director liability index (0–10) Strength of investor protection index (0–10) Strength of investor protection index (0–10)  Paying taxes Payments (number) Time (hours per year) Total tax payable (% of gross profit)	4 49 6.8 7 1 0.2 0.0	Trading across borders Documents for export (number) Signatures for export (days) Documents for import (number) Signatures for import (number) Signatures for import (number) Time for import (days)  Enforcing contracts Procedures (number) Time (days) Cost (% of debt)  Closing a business Time (years) Cost (% of estate) Recovery rate (cents on the dollar)	9 13 42 7 25 40 28 410 29.3

MAURITIUS		Sub-Saharan Africa		GNI per capita (US\$)	4,640
Ease of doing business (rank)	23	Upper middle income		Population (m)	1.2
Starting a business Procedures (number) Time (days) Cost (% of income per capita) Minimum capital (% of income per capita)  Dealing with licenses Procedures (number) Time (days) Cost (% of income per capita)  Hiring and firing workers Difficulty of hiring index (0–100) Rigidity of hours index (0–100) Difficulty of firing index (0–100) Rigidity of employment index (0–100) Hiring cost (% of salary) Firing cost (weeks of salary)	6 46 8.8 0.0 21 132 16.7 0 60 50 37 7 15	Registering property Procedures (number) Time (days) Cost (% of property value)  Getting credit Strength of legal rights index (0–10) Depth of credit information index (0–6) Public registry coverage (% of adults) Private bureau coverage (% of adults)  Protecting investors Extent of disclosure index (0–10) Extent of director liability index (0–10) Strength of investor protection index (0–10)  Paying taxes Payments (number) Time (hours per year) Total tax payable (% of gross profit)	5 210 16.5 7 0 0.0 0.0 0.0 7.7 7 158 38.2	Trading across borders Documents for export (number) Signatures for export (number) Time for export (days) Documents for import (number) Signatures for import (number) Time for import (days)  Enforcing contracts Procedures (number) Time (days) Cost (% of debt)  Closing a business Time (years) Cost (% of estate) Recovery rate (cents on the dollar)	5 4 16 7 4 16 17 367 8.6
MEXICO Ease of doing business (rank)	73	Latin America & Caribbean Upper middle income		GNI per capita (US\$) Population (m)	6,770 102.0
Starting a business Procedures (number) Time (days) Cost (% of income per capita) Minimum capital (% of income per capita)  Dealing with licenses Procedures (number) Time (days) Cost (% of income per capita)  Hiring and firing workers Difficulty of hiring index (0–100) Rigidity of hours index (0–100) Difficulty of firing index (0–100) Rigidity of employment index (0–100) Hiring cost (% of salary) Firing cost (weeks of salary)	9 58 15.6 13.9 12 222 159.0 33 60 60 51 24 75	Registering property Procedures (number) Time (days) Cost (% of property value)  Getting credit Strength of legal rights index (0–10) Depth of credit information index (0–6) Public registry coverage (% of adults) Private bureau coverage (% of adults)  Protecting investors Extent of disclosure index (0–10) Exase of shareholder suits index (0–10) Strength of investor protection index (0–10)  Paying taxes Payments (number) Time (hours per year) Total tax payable (% of gross profit)	5 74 5.3 2 6 0.0 49.4 6 0 5 3.7	Trading across borders Documents for export (number) Signatures for export (number) Time for export (days) Documents for import (number) Signatures for import (number) Time for import (days)  Enforcing contracts Procedures (number) Time (days) Cost (% of debt)  Closing a business Time (years) Cost (% of estate) Recovery rate (cents on the dollar)	6 4 18 8 11 26 37 421 20.0
MICRONESIA Ease of doing business (rank)	56	East Asia & Pacific Lower middle income		GNI per capita (US\$) Population (m)	1,990 0.1
Starting a business Procedures (number) Time (days) Cost (% of income per capita) Minimum capital (% of income per capita)  Dealing with licenses Procedures (number) Time (days) Cost (% of income per capita)  Hiring and firing workers Difficulty of hiring index (0–100) Rigidity of hours index (0–100) Rigidity of employment index (0–100) Rigidity of employment index (0–100) Hiring cost (% of salary) Firing cost (weeks of salary)	7 36 27.7 50.3 6 53 41.4 33 0 0 11 6	Registering property Procedures (number) Time (days) Cost (% of property value)  Getting credit Strength of legal rights index (0–10) Depth of credit information index (0–6) Public registry coverage (% of adults) Private bureau coverage (% of adults)  Protecting investors Extent of disclosure index (0–10) Extent of director liability index (0–10) Strength of investor protection index (0–10)  Paying taxes Payments (number) Time (hours per year) Total tax payable (% of gross profit)	3 8 1.1 6 0 0.0 0.0 0.0 0 8 2.7	Trading across borders Documents for export (number) Signatures for export (number) Time for export (days) Documents for import (number) Signatures for import (number) Time for import (days)  Enforcing contracts Procedures (number) Time (days) Cost (% of debt)  Closing a business Time (years) Cost (% of estate) Recovery rate (cents on the dollar)	28 410 124.4 5 33

MOLDOVA Ease of doing business (rank)	83	Eastern Europe & Central Asia Low income		GNI per capita (US\$) Population (m)	710 4.2
Starting a business Procedures (number) Time (days) Cost (% of income per capita) Minimum capital (% of income per capita)  Dealing with licenses Procedures (number) Time (days) Cost (% of income per capita)  Hiring and firing workers Difficulty of hiring index (0–100) Rigidity of hours index (0–100) Difficulty of firing index (0–100) Rigidity of employment index (0–100) Hiring cost (% of salary) Firing cost (weeks of salary)	10 30 17.1 22.0 20 122 215.0 33 100 70 68 30 21	Registering property Procedures (number) Time (days) Cost (% of property value)  Getting credit Strength of legal rights index (0–10) Depth of credit information index (0–6) Public registry coverage (% of adults) Private bureau coverage (% of adults)  Protecting investors Extent of disclosure index (0–10) Extent of director liability index (0–10) Strength of investor protection index (0–10)  Paying taxes Payments (number) Time (hours per year)	6 48 1.5 6 0 0.0 0.0 7 1 6 4.7	Trading across borders Documents for export (number) Signatures for export (number) Time for export (days) Documents for import (number) Signatures for import (number) Time for import (days)  Enforcing contracts Procedures (number) Time (days) Cost (% of debt)  Closing a business Time (years) Cost (% of estate) Recovery rate (cents on the dollar)	7 12 33 7 13 35 37 340 16.2
MONGOLIA	<b>C1</b>	Total tax payable (% of gross profit)  East Asia & Pacific	44.7	GNI per capita (US\$)	590
Ease of doing business (rank)  Starting a business Procedures (number) Time (days) Cost (% of income per capita) Minimum capital (% of income per capita)  Dealing with licenses Procedures (number) Time (days) Cost (% of income per capita)  Hiring and firing workers Difficulty of hiring index (0–100) Rigidity of hours index (0–100) Difficulty of firing index (0–100) Rigidity of employment index (0–100) Hiring cost (% of salary) Firing cost (weeks of salary)	8 20 6.2 140.2 18 96 58.8 11 80 10 34 19	Registering property Procedures (number) Time (days) Cost (% of property value)  Getting credit Strength of legal rights index (0–10) Depth of credit information index (0–6) Public registry coverage (% of adults) Private bureau coverage (% of adults)  Protecting investors Extent of disclosure index (0–10) Ease of shareholder suits index (0–10) Strength of investor protection index (0–10)  Paying taxes Payments (number) Time (hours per year) Total tax payable (% of gross profit)	5 11 2.3 5 3 4.7 0.0	Population (m)  Trading across borders Documents for export (number) Signatures for export (number) Time for export (days) Documents for import (number) Signatures for import (number) Time for import (days)  Enforcing contracts Procedures (number) Time (days) Cost (% of debt)  Closing a business Time (years) Cost (% of estate) Recovery rate (cents on the dollar)	2.5  11 21 66 10 27 74  26 314 22.6
MOROCCO Ease of doing business (rank)	102	Middle East & North Africa Lower middle income		GNI per capita (US\$) Population (m)	1,520 30.1
Starting a business Procedures (number) Time (days) Cost (% of income per capita) Minimum capital (% of income per capita)  Dealing with licenses Procedures (number) Time (days) Cost (% of income per capita)  Hiring and firing workers Difficulty of hiring index (0–100) Rigidity of hours index (0–100) Rigidity of employment index (0–100) Hiring cost (% of salary) Firing cost (weeks of salary)	5 11 12.0 700.3 21 217 1302.8 100 40 40 60 18 83	Registering property Procedures (number) Time (days) Cost (% of property value)  Getting credit Strength of legal rights index (0–10) Depth of credit information index (0–6) Public registry coverage (% of adults) Private bureau coverage (% of adults)  Protecting investors Extent of disclosure index (0–10) Extent of director liability index (0–10) Strength of investor protection index (0–10)  Paying taxes Payments (number) Time (hours per year) Total tax payable (% of gross profit)	3 82 6.1 2 1 2.0 0.0 6 5 1 4.0	Trading across borders Documents for export (number) Signatures for export (number) Time for export (days) Documents for import (number) Signatures for import (number) Time for import (days)  Enforcing contracts Procedures (number) Time (days) Cost (% of debt)  Closing a business Time (years) Cost (% of estate) Recovery rate (cents on the dollar)	7 13 31 11 17 33 17 240 17.7

MOZAMBIQUE	440	Sub-Saharan Africa		GNI per capita (US\$)	250
Ease of doing business (rank)	110	Low income		Population (m)	18.8
Starting a business Procedures (number) Time (days) Cost (% of income per capita) Minimum capital (% of income per capita)	14 153 95.0 12.0	Registering property Procedures (number) Time (days) Cost (% of property value)	8 42 5.2	Trading across borders  Documents for export (number)  Signatures for export (number)  Time for export (days)  Documents for import (number)	6 12 41 16
Dealing with licenses Procedures (number) Time (days) Cost (% of income per capita)	14 212 148.6	Getting credit  Strength of legal rights index (0–10)  Depth of credit information index (0–6)  Public registry coverage (% of adults)  Private bureau coverage (% of adults)	4 4 0.8 0.0	Signatures for import (number) Time for import (days)  Enforcing contracts Procedures (number) Time (days)	12 41 38 580
Hiring and firing workers Difficulty of hiring index (0–100) Rigidity of hours index (0–100) Difficulty of firing index (0–100) Rigidity of employment index (0–100) Hiring cost (% of salary) Firing cost (weeks of salary)	83 80 20 61 4 141	Protecting investors Extent of disclosure index (0–10) Extent of director liability index (0–10) Ease of shareholder suits index (0–10) Strength of investor protection index (0–10)  Paying taxes Payments (number) Time (hours per year) Total tax payable (% of gross profit)	35 230 50.9	Closing a business Time (years) Cost (% of estate) Recovery rate (cents on the dollar)	16.0 5 9 13.3
NAMIBIA Ease of doing business (rank)	33	Sub-Saharan Africa Lower middle income		GNI per capita (US\$) Population (m)	2,370 2.0
Starting a business Procedures (number) Time (days) Cost (% of income per capita) Minimum capital (% of income per capita)  Dealing with licenses Procedures (number) Time (days) Cost (% of income per capita)  Hiring and firing workers Difficulty of hiring index (0–100) Rigidity of hours index (0–100) Difficulty of firing index (0–100) Rigidity of employment index (0–100) Hiring cost (% of salary) Firing cost (weeks of salary)	10 95 18.8 0.0 11 169 892.0 0 60 20 27 0 24	Registering property Procedures (number) Time (days) Cost (% of property value)  Getting credit Strength of legal rights index (0–10) Depth of credit information index (0–6) Public registry coverage (% of adults) Private bureau coverage (% of adults)  Protecting investors Extent of disclosure index (0–10) Extent of director liability index (0–10) Strength of investor protection index (0–10) Strength of investor protection index (0–10)  Paying taxes Payments (number) Time (hours per year) Total tax payable (% of gross profit)	9 28 9.3 5 5 0.0 35.2 8 5 7 6.7	Trading across borders Documents for export (number) Signatures for export (number) Time for export (days) Documents for import (number) Signatures for import (number) Time for import (days)  Enforcing contracts Procedures (number) Time (days) Cost (% of debt)  Closing a business Time (years) Cost (% of estate) Recovery rate (cents on the dollar)	9 7 32 14 7 25 31 270 28.3
NEPAL Ease of doing business (rank)	55	South Asia Low income		GNI per capita (US\$) Population (m)	260 24.7
Starting a business Procedures (number) Time (days) Cost (% of income per capita) Minimum capital (% of income per capita)  Dealing with licenses Procedures (number) Time (days) Cost (% of income per capita)  Hiring and firing workers Difficulty of hiring index (0–100) Rigidity of hours index (0–100) Difficulty of firing index (0–100) Rigidity of employment index (0–100) Hiring cost (% of salary) Firing cost (weeks of salary)	7 21 69.9 0.0 12 147 314.7 22 20 90 44 0	Registering property Procedures (number) Time (days) Cost (% of property value)  Getting credit Strength of legal rights index (0–10) Depth of credit information index (0–6) Public registry coverage (% of adults) Private bureau coverage (% of adults)  Protecting investors Extent of disclosure index (0–10) Extent of director liability index (0–10) Strength of investor protection index (0–10)  Paying taxes Payments (number) Time (hours per year) Total tax payable (% of gross profit)	2 2 6.2 4 3 0.0 0.1 4 1 9 4.7	Trading across borders Documents for export (number) Signatures for export (number) Time for export (days) Documents for import (number) Signatures for import (number) Time for import (days)  Enforcing contracts Procedures (number) Time (days) Cost (% of debt)  Closing a business Time (years) Cost (% of estate) Recovery rate (cents on the dollar)	7 12 44 10 24 38 350 25.8 5 9 23.9

NETHERLANDS Ease of doing business (rank)	24	OECD: High Income High income		GNI per capita (US\$) Population (m)	31,700 16.2
Starting a business Procedures (number) Firme (days) Cost (% of income per capita) Minimum capital (% of income per capita) Minimum capital (% of income per capita)  Dealing with licenses Procedures (number) Firme (days) Cost (% of income per capita)  Hiring and firing workers Difficulty of hiring index (0–100) Rigidity of hours index (0–100) Difficulty of firing index (0–100) Hiring cost (% of salary) Firing cost (% of salary) Firing cost (weeks of salary)	7 11 13.0 64.6 18 184 142.7 28 60 60 49 16 16	Registering property Procedures (number) Time (days) Cost (% of property value)  Getting credit Strength of legal rights index (0–10) Depth of credit information index (0–6) Public registry coverage (% of adults) Private bureau coverage (% of adults)  Protecting investors Extent of disclosure index (0–10) Extent of director liability index (0–10) Ease of shareholder suits index (0–10) Strength of investor protection index (0–10) Paying taxes	2 2 6.2 8 5 0.0 68.9 4 3 6 4.3	Trading across borders Documents for export (number) Signatures for export (number) Time for export (days) Documents for import (number) Signatures for import (number) Time for import (days)  Enforcing contracts Procedures (number) Time (days) Cost (% of debt)  Closing a business Time (years) Cost (% of estate) Recovery rate (cents on the dollar)	5 3 7 4 1 8 22 48 17.0 2 1 86.7
		Payments (number) Time (hours per year) Total tax payable (% of gross profit)	22 700 53.3		
NEW ZEALAND Ease of doing business (rank)	1	OECD: High Income High income		GNI per capita (US\$) Population (m)	20,310 4.0
Starting a business Procedures (number) Time (days) Cost (% of income per capita) Minimum capital (% of income per capita)  Dealing with licenses	2 12 0.2 0.0	Registering property Procedures (number) Time (days) Cost (% of property value)  Getting credit Strength of legal rights index (0–10)	2 2 0.1	Trading across borders  Documents for export (number)  Signatures for export (number)  Time for export (days)  Documents for import (number)  Signatures for import (number)  Time for import (days)	5 2 8 9 2 13
Procedures (number) Time (days) Cost (% of income per capita)	7 65 29.3	Depth of credit information index (0–6) Public registry coverage (% of adults) Private bureau coverage (% of adults)	5 0.0 95.8	Enforcing contracts Procedures (number) Time (days)	19 50
Hiring and firing workers Difficulty of hiring index (0–100) Rigidity of hours index (0–100) Difficulty of firing index (0–100) Rigidity of employment index (0–100) Hiring cost (% of salary) Firing cost (weeks of salary)	11 0 10 7 0 0	Protecting investors Extent of disclosure index (0–10) Extent of director liability index (0–10) Ease of shareholder suits index (0–10) Strength of investor protection index (0–10)  Paying taxes Payments (number) Time (hours per year) Total tax payable (% of gross profit)	10 9 10 9.7 8 70 44.2	Cost (% of debt)  Closing a business Time (years) Cost (% of estate) Recovery rate (cents on the dollar)	4.8 2 4 71.0
NICARAGUA Ease of doing business (rank)	59	Latin America & Caribbean Low income		GNI per capita (US\$) Population (m)	790 5.5
Starting a business Procedures (number) Time (days) Cost (% of income per capita) Minimum capital (% of income per capita)  Dealing with licenses Procedures (number) Time (days) Cost (% of income per capita)  Hiring and firing workers	8 42 139.1 0.0 12 192 1243.8	Registering property Procedures (number) Time (days) Cost (% of property value)  Getting credit Strength of legal rights index (0–10) Depth of credit information index (0–6) Public registry coverage (% of adults) Private bureau coverage (% of adults)  Protecting investors	7 65 6.5 4 4 8.1 0.0	Trading across borders Documents for export (number) Signatures for export (number) Time for export (days) Documents for import (number) Signatures for import (number) Time for import (days)  Enforcing contracts Procedures (number) Time (days) Cost (% of debt)	6 4 38 7 5 38 20 155 16.3
Difficulty of hiring index (0–100) Rigidity of hours index (0–100) Difficulty of firing index (0–100) Rigidity of employment index (0–100) Hiring cost (% of salary) Firing cost (weeks of salary)	11 80 50 47 17 24	Extent of disclosure index (0–10) Extent of director liability index (0–10) Ease of shareholder suits index (0–10) Strength of investor protection index (0–10)  Paying taxes Payments (number) Time (hours per year) Total tax payable (% of gross profit)	4 5 6 5.0 64 240 54.3	Closing a business Time (years) Cost (% of estate) Recovery rate (cents on the dollar)	2 14.5 33.8

<b>NIGER</b> Ease of doing business (rank)	150	Sub-Saharan Africa Low income		GNI per capita (US\$) Population (m)	230 11.8
Starting a business Procedures (number) Time (days) Cost (% of income per capita) Minimum capital (% of income per capita)	13 35 465.4 760.8	Registering property Procedures (number) Time (days) Cost (% of property value)  Getting credit	5 49 14.0	Trading across borders  Documents for export (number)  Signatures for export (number)  Time for export (days)  Documents for import (number)  Signatures for import (number)	  19 52
Pealing with licenses Procedures (number) Time (days) Cost (% of income per capita)	27 165 2920.3	Strength of legal rights index (0–10) Depth of credit information index (0–6) Public registry coverage (% of adults) Private bureau coverage (% of adults)	4 1 0.9 0.0	Time for import (days)  Enforcing contracts Procedures (number) Time (days)	33 330
Hiring and firing workers Difficulty of hiring index (0–100) Rigidity of hours index (0–100) Difficulty of firing index (0–100) Rigidity of employment index (0–100) Hiring cost (% of salary) Firing cost (weeks of salary)	100 100 70 90 16 76	Protecting investors Extent of disclosure index (0–10) Extent of director liability index (0–10) Ease of shareholder suits index (0–10) Strength of investor protection index (0–10)  Paying taxes Payments (number) Time (hours per year) Total tax payable (% of gross profit)	6 5 3 4.7 44 270 49.4	Cost (% of debt)  Closing a business Time (years) Cost (% of estate) Recovery rate (cents on the dollar)	42.0 5 18 2.6
NIGERIA Ease of doing business (rank)	94	Sub-Saharan Africa Low income		GNI per capita (US\$) Population (m)	390 136.0
Starting a business Procedures (number) Time (days) Cost (% of income per capita) Minimum capital (% of income per capita)  Dealing with licenses Procedures (number) Time (days) Cost (% of income per capita)  Hiring and firing workers Difficulty of hiring index (0–100) Rigidity of hours index (0–100) Difficulty of firing index (0–100) Rigidity of employment index (0–100) Hiring cost (% of salary) Firing cost (weeks of salary)	9 43 73.8 43.3 16 465 355.8 33 60 20 38 8 4	Registering property Procedures (number) Time (days) Cost (% of property value)  Getting credit Strength of legal rights index (0–10) Depth of credit information index (0–6) Public registry coverage (% of adults) Private bureau coverage (% of adults)  Protecting investors Extent of disclosure index (0–10) Extent of director liability index (0–10) Strength of investor protection index (0–10)  Paying taxes Payments (number) Time (hours per year) Total tax payable (% of gross profit)	21 274 27.1 7 3 0.0 0.3 6 7 4 5.7	Trading across borders Documents for export (number) Signatures for export (number) Time for export (days) Documents for import (number) Signatures for import (number) Time for import (days)  Enforcing contracts Procedures (number) Time (days) Cost (% of debt)  Closing a business Time (years) Cost (% of estate) Recovery rate (cents on the dollar)	11 39 41 13 71 53 23 730 37.2
NORWAY Ease of doing business (rank)	5	OECD: High Income High income		GNI per capita (US\$) Population (m)	52,030 4.6
Starting a business Procedures (number) Time (days) Cost (% of income per capita) Minimum capital (% of income per capita)  Dealing with licenses Procedures (number) Time (days) Cost (% of income per capita)  Hiring and firing workers Difficulty of hiring index (0–100) Rigidity of hours index (0–100) Difficulty of firing index (0–100) Rigidity of employment index (0–100) Hiring cost (% of salary) Firing cost (weeks of salary)	4 13 2.7 27.0 13 97 53.9 44 40 30 38 14 12	Registering property Procedures (number) Time (days) Cost (% of property value)  Getting credit Strength of legal rights index (0–10) Depth of credit information index (0–6) Public registry coverage (% of adults) Private bureau coverage (% of adults)  Protecting investors Extent of disclosure index (0–10) Exase of shareholder suits index (0–10) Strength of investor protection index (0–10)  Paying taxes Payments (number) Time (hours per year) Total tax payable (% of gross profit)	1 1 2.5 6 4 0.0 100.0 7 6 7 6.7	Trading across borders Documents for export (number) Signatures for export (number) Time for export (days) Documents for import (number) Signatures for import (number) Time for import (days)  Enforcing contracts Procedures (number) Time (days) Cost (% of debt)  Closing a business Time (years) Cost (% of estate) Recovery rate (cents on the dollar)	4 3 7 4 3 7 14 87 4.2

OMAN Ease of doing business (rank)	51	Middle East & North Africa Upper middle income		GNI per capita (US\$) Population (m)	7,890 2.6
Starting a business Procedures (number) Fime (days) Cost (% of income per capita) Minimum capital (% of income per capita)  Dealing with licenses Procedures (number) Fime (days) Cost (% of income per capita)  Hiring and firing workers Difficulty of hiring index (0–100) Rigidity of hours index (0–100) Rigidity of employment index (0–100) Hiring cost (% of salary) Firing cost (weeks of salary)	9 34 4.8 97.3 16 271 1014.0 44 60 0 35 9	Registering property Procedures (number) Time (days) Cost (% of property value)  Getting credit Strength of legal rights index (0–10) Depth of credit information index (0–6) Public registry coverage (% of adults) Private bureau coverage (% of adults)  Protecting investors Extent of disclosure index (0–10) Extent of director liability index (0–10) Strength of investor protection index (0–10)  Paying taxes Payments (number) Time (hours per year) Total tax payable (% of gross profit)	4 16 3.0 3 0 0.0 0.0 0.0 0.0 5.7	Trading across borders Documents for export (number) Signatures for export (number) Time for export (days) Documents for import (number) Signatures for import (number) Time for import (days)  Enforcing contracts Procedures (number) Time (days) Cost (% of debt)  Closing a business Time (years) Cost (% of estate) Recovery rate (cents on the dollar)	9 7 23 13 9 27 41 455 10.0
PAKISTAN Ease of doing business (rank)	60	South Asia Low income		GNI per capita (US\$) Population (m)	600 148.0
Starting a business Procedures (number) Time (days) Cost (% of income per capita) Minimum capital (% of income per capita)  Dealing with licenses Procedures (number) Time (days) Cost (% of income per capita)  Hiring and firing workers Difficulty of hiring index (0–100) Rigidity of hours index (0–100) Rigidity of firing index (0–100) Hiring cost (% of salary) Firing cost (weeks of salary)	11 24 18.6 0.0 12 218 1170.7	Registering property Procedures (number) Time (days) Cost (% of property value)  Getting credit Strength of legal rights index (0–10) Depth of credit information index (0–6) Public registry coverage (% of adults) Private bureau coverage (% of adults)  Protecting investors Extent of disclosure index (0–10) Extent of director liability index (0–10) Strength of investor protection index (0–10)  Paying taxes Payments (number) Time (hours per year) Total tax payable (% of gross profit)	5 49 3.2 4 4 0.3 0.9 6 6 6 7 6.3	Trading across borders Documents for export (number) Signatures for export (number) Time for export (days) Documents for import (number) Signatures for import (number) Time for import (days)  Enforcing contracts Procedures (number) Time (days) Cost (% of debt)  Closing a business Time (years) Cost (% of estate) Recovery rate (cents on the dollar)	8 10 33 12 15 39 46 395 35.2 3 4
PALAU Ease of doing business (rank)	50	East Asia & Pacific Upper middle income		GNI per capita (US\$) Population (m)	6,870 0.0
Starting a business Procedures (number) Time (days) Cost (% of income per capita) Minimum capital (% of income per capita)  Dealing with licenses Procedures (number) Time (days) Cost (% of income per capita)  Hiring and firing workers Difficulty of hiring index (0–100) Rigidity of hours index (0–100) Difficulty of firing index (0–100) Rigidity of employment index (0–100) Hiring cost (% of salary) Firing cost (weeks of salary)	8 33 10.2 7.3 6 67 18.8 0 0 0 0	Registering property Procedures (number) Time (days) Cost (% of property value)  Getting credit Strength of legal rights index (0–10) Depth of credit information index (0–6) Public registry coverage (% of adults) Private bureau coverage (% of adults)  Protecting investors Extent of disclosure index (0–10) Extent of director liability index (0–10) Strength of investor protection index (0–10) Strength of investor protection index (0–10)  Paying taxes Payments (number) Time (hours per year) Total tax payable (% of gross profit)	3 14 0.3 5 0 0.0 0.0 0 0 8 2.7	Trading across borders Documents for export (number) Signatures for export (number) Time for export (days) Documents for import (number) Signatures for import (number) Time for import (days)  Enforcing contracts Procedures (number) Time (days) Cost (% of debt)  Closing a business Time (years) Cost (% of estate) Recovery rate (cents on the dollar)	7 3 20 9 4 26 34 465 34.7 7 38 3.5

PANAMA Ease of doing business (rank)	57	Latin America & Caribbean Upper middle income		GNI per capita (US\$) Population (m)	4,450 3.0
	5/	11		· ·	3.0
Starting a business Procedures (number)	7	Registering property Procedures (number)	7	Trading across borders  Documents for export (number)	8
Time (days)	19	Time (days)	44	Signatures for export (number)	3
Cost (% of income per capita)	24.8	Cost (% of property value)	2.4	Time for export (days)	30
Minimum capital (% of income per capita)	0.0	, , ,		Documents for import (number)	12
		Getting credit		Signatures for import (number)	3
Dealing with licenses		Strength of legal rights index (0–10)	6	Time for import (days)	32
Procedures (number)	22	Depth of credit information index (0–6)	6	Fuforeita a contra etc	
Time (days) Cost (% of income per capita)	128 114.3	Public registry coverage (% of adults) Private bureau coverage (% of adults)	0.0 40.2	Enforcing contracts Procedures (number)	45
Cost (70 of income per capita)	114.5	Trivate bureau coverage (70 or addits)	40.2	Time (days)	355
Hiring and firing workers		Protecting investors		Cost (% of debt)	37.0
Difficulty of hiring index (0–100)	78	Extent of disclosure index (0–10)	3		
Rigidity of hours index (0–100)	40	Extent of director liability index (0–10)	4	Closing a business	
Difficulty of firing index (0–100)	70	Ease of shareholder suits index (0–10)	7	Time (years)	2
Rigidity of employment index (0–100) Hiring cost (% of salary)	63	Strength of investor protection index (0–10)	4.7	Cost (% of estate)	30
Firing cost (% of salary)	14 47	Paying taxes		Recovery rate (cents on the dollar)	25.8
Tilling cost (weeks of salary)	47	Payments (number)	45		
		Time (hours per year)	424		
		Total tax payable (% of gross profit)	32.9		
PAPUA NEW GUINEA		East Asia & Pacific		GNI per capita (US\$)	580
Ease of doing business (rank)	64	Low income		Population (m)	5.5
Starting a business		Registering property		Trading across borders	
Procedures (number)	8	Procedures (number)	4	Documents for export (number)	5
Time (days)	56	Time (days)	72	Signatures for export (number)	5
Cost (% of income per capita)	30.2	Cost (% of property value)	5.2	Time for export (days)	30
Minimum capital (% of income per capita)	0.0	Catting availt		Documents for import (number)	10 6
Dealing with licenses		Getting credit Strength of legal rights index (0–10)	6	Signatures for import (number) Time for import (days)	32
Procedures (number)	20	Depth of credit information index (0–6)	0	Time for import (days)	32
Time (days)	218	Public registry coverage (% of adults)	0.0	Enforcing contracts	
Cost (% of income per capita)	124.7	Private bureau coverage (% of adults)	0.0	Procedures (number)	22
				Time (days)	440
Hiring and firing workers	22	Protecting investors	-	Cost (% of debt)	110.3
Difficulty of hiring index (0–100) Rigidity of hours index (0–100)	22 20	Extent of disclosure index (0–10) Extent of director liability index (0–10)	5 5	Clasing a husiness	
Difficulty of firing index (0–100)	20	Ease of shareholder suits index (0–10)	8	Closing a business Time (years)	3
Rigidity of employment index (0–100)	21	Strength of investor protection index (0–10)	6.0	Cost (% of estate)	38
Hiring cost (% of salary)	8	g		Recovery rate (cents on the dollar)	13.0
Firing cost (weeks of salary)	38	Paying taxes		, ,	
		Payments (number)	43		
		Time (hours per year)	198		
		Total tax payable (% of gross profit)	36.7		
DADACHAY		Latin America & Caribbaan		CNI per senite /IIC¢)	1 170
PARAGUAY Ease of doing business (rank)	88	Latin America & Caribbean Lower middle income		GNI per capita (US\$) Population (m)	1,170 5.6
	00			•	5.0
Starting a business Procedures (number)	17	Registering property Procedures (number)	7	Trading across borders  Documents for export (number)	9
Time (days)	17 74	Time (days)	48	Signatures for export (number)	7
Cost (% of income per capita)	147.8	Cost (% of property value)	2.0	Time for export (days)	34
Minimum capital (% of income per capita)	0.0	cost (% or property value)	2.0	Documents for import (number)	13
		Getting credit		Signatures for import (number)	11
Dealing with licenses		Strength of legal rights index (0–10)	3	Time for import (days)	31
Procedures (number)	15	Depth of credit information index (0–6)	6		
Time (days)	273	Public registry coverage (% of adults)	8.7	Enforcing contracts	4.0
Cost (% of income per capita)	544.5	Private bureau coverage (% of adults)	52.2	Procedures (number) Time (days)	46 285
Hiring and firing workers		Protecting investors		Cost (% of debt)	30.4
Difficulty of hiring index (0–100)	56	Extent of disclosure index (0–10)	6	(, 3000)	30.4
Rigidity of hours index (0–100)	60	Extent of director liability index (0–10)	5	Closing a business	
Difficulty of firing index (0–100)	60	Ease of shareholder suits index (0–10)	6	Time (years)	4
Rigidity of employment index (0–100)	59	Strength of investor protection index (0–10)	5.7	Cost (% of estate)	9
Hiring cost (% of salary)	17	Parities Assess		Recovery rate (cents on the dollar)	13.3
Firing cost (weeks of salary)	99	Payments (number)	22		
		Payments (number) Time (hours per year)	33 328		
		Total tax payable (% of gross profit)	37.9		

PERU Ease of doing business (rank)	71	Latin America & Caribbean Lower middle income		GNI per capita (US\$) Population (m)	2,360 27.1
Starting a business Procedures (number) Time (days) Cost (% of income per capita) Minimum capital (% of income per capita)  Dealing with licenses Procedures (number) Time (days)	10 102 38.0 0.0	Registering property Procedures (number) Time (days) Cost (% of property value)  Getting credit Strength of legal rights index (0–10) Depth of credit information index (0–6) Public registry coverage (% of adults)	5 33 3.2 2 6 30.2	Trading across borders Documents for export (number) Signatures for export (number) Time for export (days) Documents for import (number) Signatures for import (number) Time for import (days)  Enforcing contracts	8 10 24 13 13 31
Cost (% of income per capita)  Hiring and firing workers  Difficulty of hiring index (0–100)  Rigidity of hours index (0–100)  Difficulty of firing index (0–100)  Rigidity of employment index (0–100)  Hiring cost (% of salary)  Firing cost (weeks of salary)	366.3 44 60 40 48 10 56	Private bureau coverage (% of adults)  Protecting investors Extent of disclosure index (0–10) Extent of director liability index (0–10) Ease of shareholder suits index (0–10) Strength of investor protection index (0–10)  Paying taxes Payments (number) Time (hours per year) Total tax payable (% of gross profit)	27.8 7 5 7 6.3 53 424 50.7	Procedures (number) Time (days) Cost (% of debt)  Closing a business Time (years) Cost (% of estate) Recovery rate (cents on the dollar)	35 381 34.7 3 7 31.3
PHILIPPINES Ease of doing business (rank)	113	East Asia & Pacific Lower middle income		GNI per capita (US\$) Population (m)	1,170 81.5
Starting a business Procedures (number) Time (days) Cost (% of income per capita) Minimum capital (% of income per capita)  Dealing with licenses Procedures (number) Time (days) Cost (% of income per capita)  Hiring and firing workers Difficulty of hiring index (0–100) Rigidity of hours index (0–100) Difficulty of firing index (0–100) Rigidity of employment index (0–100) Hiring cost (% of salary) Firing cost (weeks of salary)	11 48 20.3 2.0 23 197 121.0 56 40 40 45 9	Registering property Procedures (number) Time (days) Cost (% of property value)  Getting credit Strength of legal rights index (0–10) Depth of credit information index (0–6) Public registry coverage (% of adults) Private bureau coverage (% of adults)  Protecting investors Extent of disclosure index (0–10) Extent of director liability index (0–10) Strength of investor protection index (0–10)  Paying taxes Payments (number) Time (hours per year) Total tax payable (% of gross profit)	8 33 5.7 3 2 0.0 3.7 1 2 7 3.3	Trading across borders Documents for export (number) Signatures for export (number) Time for export (days) Documents for import (number) Signatures for import (number) Time for import (days)  Enforcing contracts Procedures (number) Time (days) Cost (% of debt)  Closing a business Time (years) Cost (% of estate) Recovery rate (cents on the dollar)	6 5 19 8 7 22 25 360 50.7
POLAND Ease of doing business (rank)	54	Eastern Europe & Central Asia Upper middle income		GNI per capita (US\$) Population (m)	6,090 38.2
Starting a business Procedures (number) Time (days) Cost (% of income per capita) Minimum capital (% of income per capita)  Dealing with licenses Procedures (number) Time (days) Cost (% of income per capita)  Hiring and firing workers Difficulty of hiring index (0–100) Rigidity of hours index (0–100) Difficulty of firing index (0–100) Rigidity of employment index (0–100) Hiring cost (% of salary)	10 31 22.2 220.1 25 322 83.1 11 60 40 37 26	Registering property Procedures (number) Time (days) Cost (% of property value)  Getting credit Strength of legal rights index (0–10) Depth of credit information index (0–6) Public registry coverage (% of adults) Private bureau coverage (% of adults)  Protecting investors Extent of disclosure index (0–10) Extent of director liability index (0–10) Strength of investor protection index (0–10)	6 197 1.6 3 4 0.0 38.1 7 4 8 6.3	Trading across borders Documents for export (number) Signatures for export (number) Time for export (days) Documents for import (number) Signatures for import (number) Time for import (days)  Enforcing contracts Procedures (number) Time (days) Cost (% of debt)  Closing a business Time (years) Cost (% of estate) Recovery rate (cents on the dollar)	6 5 19 7 8 26 41 980 8.7
Firing cost (weeks of salary)	25	Paying taxes Payments (number) Time (hours per year) Total tax payable (% of gross profit)	43 175 55.6		

PORTUGAL		OECD: High Income		GNI per capita (US\$)	14,350
Ease of doing business (rank)	42	High income		Population (m)	10.4
Starting a business Procedures (number) Time (days) Cost (% of income per capita) Minimum capital (% of income per capita)  Dealing with licenses Procedures (number) Time (days) Cost (% of income per capita)  Hiring and firing workers	11 54 13.4 39.4 20 327 57.7	Registering property Procedures (number) Time (days) Cost (% of property value)  Getting credit Strength of legal rights index (0–10) Depth of credit information index (0–6) Public registry coverage (% of adults) Private bureau coverage (% of adults)  Protecting investors	5 83 7.4 5 4 64.3 9.8	Trading across borders Documents for export (number) Signatures for export (number) Time for export (days) Documents for import (number) Signatures for import (number) Time for import (days)  Enforcing contracts Procedures (number) Time (days) Cost (% of debt)	6 4 18 7 5 18 24 320 17.5
Difficulty of hiring index (0–100) Rigidity of hours index (0–100) Difficulty of firing index (0–100) Rigidity of employment index (0–100) Hiring cost (% of salary) Firing cost (weeks of salary)	33 80 60 58 24 98	Extent of disclosure index (0–10) Extent of director liability index (0–10) Ease of shareholder suits index (0–10) Strength of investor protection index (0–10)  Paying taxes Payments (number) Time (hours per year) Total tax payable (% of gross profit)	7 5 6 6.0 7 328 45.4	Closing a business Time (years) Cost (% of estate) Recovery rate (cents on the dollar)	2 9 74.7
PUERTO RICO Ease of doing business (rank)	22	Latin America & Caribbean High income		GNI per capita (US\$) Population (m)	10,950 3.9
Starting a business Procedures (number) Time (days) Cost (% of income per capita) Minimum capital (% of income per capita)  Dealing with licenses	7 7 1.0 0.0	Registering property Procedures (number) Time (days) Cost (% of property value)  Getting credit Strength of legal rights index (0–10)	8 15 1.6	Trading across borders Documents for export (number) Signatures for export (number) Time for export (days) Documents for import (number) Signatures for import (number) Time for import (days)	9 3 15 10 3 19
Procedures (number) Time (days) Cost (% of income per capita)	20 137 103.3	Depth of credit information index (0–6) Public registry coverage (% of adults) Private bureau coverage (% of adults)	5 0.0 63.6	Enforcing contracts Procedures (number) Time (days)	43 270
Hiring and firing workers Difficulty of hiring index (0–100) Rigidity of hours index (0–100) Difficulty of firing index (0–100) Rigidity of employment index (0–100) Hiring cost (% of salary) Firing cost (weeks of salary)	56 20 30 35 16 0	Protecting investors Extent of disclosure index (0–10) Extent of director liability index (0–10) Ease of shareholder suits index (0–10) Strength of investor protection index (0–10)  Paying taxes Payments (number) Time (hours per year) Total tax payable (% of gross profit)	41 140 17.8	Cost (% of debt)  Closing a business Time (years) Cost (% of estate) Recovery rate (cents on the dollar)	21.0 4 8 61.4
ROMANIA Ease of doing business (rank)	78	Eastern Europe & Central Asia Lower middle income		GNI per capita (US\$) Population (m)	2,920 21.7
Starting a business Procedures (number) Time (days) Cost (% of income per capita) Minimum capital (% of income per capita)  Dealing with licenses Procedures (number) Time (days) Cost (% of income per capita)  Hiring and firing workers Difficulty of hiring index (0–100) Rigidity of hours index (0–100) Difficulty of firing index (0–100) Rigidity of employment index (0–100) Hiring cost (% of salary)	5 11 5.3 0.0 15 291 187.7 67 60 50 59 34	Registering property Procedures (number) Time (days) Cost (% of property value)  Getting credit Strength of legal rights index (0–10) Depth of credit information index (0–6) Public registry coverage (% of adults) Private bureau coverage (% of adults)  Protecting investors Extent of disclosure index (0–10) Extent of director liability index (0–10) Strength of investor protection index (0–10)	8 170 2.0 4 4 1.4 1.0	Trading across borders Documents for export (number) Signatures for export (number) Time for export (days) Documents for import (number) Signatures for import (number) Time for import (days)  Enforcing contracts Procedures (number) Time (days) Cost (% of debt)  Closing a business Time (years) Cost (% of estate)	7 6 27 15 10 28 43 335 12.4
Firing cost (weeks of salary)	98	Paying taxes Payments (number) Time (hours per year) Total tax payable (% of gross profit)	62 188 51.1	Recovery rate (cents on the dollar)	5

RUSSIA Ease of doing business (rank)	79	Eastern Europe & Central Asia Upper middle income		GNI per capita (US\$) Population (m)	3,410 143.0
Starting a business Procedures (number) Time (days) Cost (% of income per capita) Minimum capital (% of income per capita)  Dealing with licenses Procedures (number) Time (days) Cost (% of income per capita)  Hiring and firing workers Difficulty of hiring index (0–100) Rigidity of hours index (0–100) Rigidity of employment index (0–100) Hiring cost (% of salary) Firing cost (weeks of salary)	8 33 5.0 4.4 22 528 353.7 0 60 30 30 36 17	Registering property Procedures (number) Time (days) Cost (% of property value)  Getting credit Strength of legal rights index (0–10) Depth of credit information index (0–6) Public registry coverage (% of adults) Private bureau coverage (% of adults)  Protecting investors Extent of disclosure index (0–10) Extent of director liability index (0–10) Strength of investor protection index (0–10)  Paying taxes Payments (number) Time (hours per year) Total tax payable (% of gross profit)	6 52 0.4 3 0 0.0 0.0 0.0 7 3 5 5.0	Trading across borders Documents for export (number) Signatures for export (number) Time for export (days) Documents for import (number) Signatures for import (number) Time for import (days)  Enforcing contracts Procedures (number) Time (days) Cost (% of debt)  Closing a business Time (years) Cost (% of estate) Recovery rate (cents on the dollar)	8 8 29 8 10 35 29 330 20.3 4 9 27.6
RWANDA Ease of doing business (rank)	139	Sub-Saharan Africa Low income		GNI per capita (US\$) Population (m)	220 8.4
Starting a business Procedures (number) Time (days) Cost (% of income per capita) Minimum capital (% of income per capita)  Dealing with licenses Procedures (number) Time (days) Cost (% of income per capita)  Hiring and firing workers Difficulty of hiring index (0–100) Rigidity of hours index (0–100) Rigidity of employment index (0–100) Hiring cost (% of salary) Firing cost (weeks of salary)	9 21 280.2 0.0 17 252 510.9 56 60 60 59 8 54	Registering property Procedures (number) Time (days) Cost (% of property value)  Getting credit Strength of legal rights index (0–10) Depth of credit information index (0–6) Public registry coverage (% of adults) Private bureau coverage (% of adults)  Protecting investors Extent of disclosure index (0–10) Extent of director liability index (0–10) Strength of investor protection index (0–10)  Paying taxes Payments (number) Time (hours per year) Total tax payable (% of gross profit)	5 371 9.6 1 2 0.1 0.0	Trading across borders Documents for export (number) Signatures for export (number) Time for export (days) Documents for import (number) Signatures for import (number) Time for import (days)  Enforcing contracts Procedures (number) Time (days) Cost (% of debt)  Closing a business Time (years) Cost (% of estate) Recovery rate (cents on the dollar)	14 27 63 19 46 92 27 310 43.2 no practice no practice
SAMOA Ease of doing business (rank)	39	East Asia & Pacific Lower middle income		GNI per capita (US\$) Population (m)	1,860 0.2
Starting a business Procedures (number) Time (days) Cost (% of income per capita) Minimum capital (% of income per capita)  Dealing with licenses Procedures (number) Time (days) Cost (% of income per capita)  Hiring and firing workers Difficulty of hiring index (0–100) Rigidity of hours index (0–100) Difficulty of firing index (0–100) Rigidity of employment index (0–100) Hiring cost (% of salary) Firing cost (weeks of salary)	7 68 18.8 0.0 19 88 107.3 11 20 0 10 6 42	Registering property Procedures (number) Time (days) Cost (% of property value)  Getting credit Strength of legal rights index (0–10) Depth of credit information index (0–6) Public registry coverage (% of adults) Private bureau coverage (% of adults)  Protecting investors Extent of disclosure index (0–10) Extent of director liability index (0–10) Strength of investor protection index (0–10) Strength of investor protection index (0–10)  Paying taxes Payments (number) Time (hours per year) Total tax payable (% of gross profit)	5 147 1.9 7 0 0.0 0.0 0.0 5 6 8 6.3	Trading across borders Documents for export (number) Signatures for export (number) Time for export (days) Documents for import (number) Signatures for import (number) Time for import (days)  Enforcing contracts Procedures (number) Time (days) Cost (% of debt)  Closing a business Time (years) Cost (% of estate) Recovery rate (cents on the dollar)	6 4 12 8 6 13 21 505 25.0 3 3 38 15.2

SAO TOME AND PRINCE Ease of doing business (rank)	<b>CIPE</b> 123	Sub-Saharan Africa Low income		GNI per capita (US\$) Population (m)	370 0.2
itarting a business		Registering property	-	Trading across borders	_
rocedures (number) ime (days)	9 192	Procedures (number) Time (days)	6 51	Documents for export (number) Signatures for export (number)	7
Cost (% of income per capita)	97.0	Cost (% of property value)	12.6	Time for export (days)	31
Minimum capital (% of income per capita)	0.0	cost (70 or property value)	12.0	Documents for import (number)	9
		Getting credit		Signatures for import (number)	12
ealing with licenses		Strength of legal rights index (0–10)		Time for import (days)	40
ocedures (number)	13	Depth of credit information index (0–6)	0		
me (days)	259	Public registry coverage (% of adults)	0.0	Enforcing contracts	67
ost (% of income per capita)	1737.1	Private bureau coverage (% of adults)	0.0	Procedures (number)	67
iring and firing workers		Protecting investors		Time (days) Cost (% of debt)	240 69.5
ifficulty of hiring index (0–100)	61	Extent of disclosure index (0–10)	6	Cost (70 of debt)	03.3
gidity of hours index (0–100)	60	Extent of director liability index (0–10)	1	Closing a business	
ifficulty of firing index (0–100)	60	Ease of shareholder suits index (0–10)	6	Time (years)	0
gidity of employment index (0-100)	60	Strength of investor protection index (0-10)	4.3	Cost (% of estate)	30
iring cost (% of salary)	6			Recovery rate (cents on the dollar)	0.0
iring cost (weeks of salary)	108	Paying taxes	20		
		Payments (number)	29		
		Time (hours per year) Total tax payable (% of gross profit)	1008 27.4		
		Total tax payable ( /o or gross profit)	27.4		
SAUDI ARABIA		Middle East & North Africa		GNI per capita (US\$)	10,430
Ease of doing business (rank)	38	High income		Population (m)	22.5
tarting a business		Registering property		Trading across borders	
rocedures (number)	13	Procedures (number)	4	Documents for export (number)	5
me (days)	64	Time (days)	4	Signatures for export (number)	12
ost (% of income per capita)	68.5	Cost (% of property value)	0.0	Time for export (days)	36
inimum capital (% of income per capita)	1236.9	Getting credit		Documents for import (number) Signatures for import (number)	9 18
ealing with licenses		Strength of legal rights index (0–10)	4	Time for import (days)	44
ocedures (number)	18	Depth of credit information index (0–6)	5	Time for impore (days)	
me (days)	131	Public registry coverage (% of adults)	0.2	Enforcing contracts	
ost (% of income per capita)	82.1	Private bureau coverage (% of adults)	10.2	Procedures (number)	44
				Time (days)	360
iring and firing workers		Protecting investors	_	Cost (% of debt)	20.0
ifficulty of hiring index (0–100)	0	Extent of disclosure index (0–10)	8	a	
gidity of hours index (0–100)	40	Extent of director liability index (0–10)	4	Closing a business	2
ifficulty of firing index (0–100) gidity of employment index (0–100)	0 13	Ease of shareholder suits index (0–10) Strength of investor protection index (0–10)	3 5.0	Time (years) Cost (% of estate)	3 22
ring cost (% of salary)	11	strength of investor protection index (0–10)	5.0	Recovery rate (cents on the dollar)	28.4
ring cost (% of salary)	79	Paying taxes		necovery rate (cents on the donar)	20.4
		Payments (number)	13		
		Time (hours per year)	70		
		Total tax payable (% of gross profit)	1.4		
SENEGAL		Sub-Saharan Africa		GNI per capita (US\$)	670
Ease of doing business (rank)	132	Low income		Population (m)	10.2
arting a business		Registering property		Trading across borders	
ocedures (number)	9	Procedures (number)	6	Documents for export (number)	6
me (days)	57	Time (days)	114	Signatures for export (number)	8
ost (% of income per capita) inimum capital (% of income per capita)	108.7 260.4	Cost (% of property value)	18.0	Time for export (days)  Documents for import (number)	6 10
ininium capital (% of income per capita)	200.4	Getting credit		Signatures for import (number)	12
ealing with licenses		Strength of legal rights index (0–10)	3	Time for import (days)	26
ocedures (number)	18	Depth of credit information index (0–6)	1	1	
me (days)	185	Public registry coverage (% of adults)	4.3	Enforcing contracts	
ost (% of income per capita)	175.9	Private bureau coverage (% of adults)	0.0	Procedures (number)	33
				Time (days)	485
ring and firing workers	C4	Protecting investors	7	Cost (% of debt)	23.8
fficulty of hiring index (0-100)	61	Extent of disclosure index (0–10)	7	Clasina a busina	
-1.11x f	60 70	Extent of director liability index (0–10)	1	Closing a business	2
	70	Ease of shareholder suits index (0–10)	3 3.7	Time (years) Cost (% of estate)	3 7
fficulty of firing index (0–100)	C A		2 /	CUSE C70 OF ESTATES	/
fficulty of firing index (0–100) gidity of employment index (0–100)	64 23	Strength of investor protection index (0–10)	3.7		10 ∩
fficulty of firing index (0–100) gidity of employment index (0–100) ring cost (% of salary)	23		3.7	Recovery rate (cents on the dollar)	19.0
ifficulty of firing index (0–100) gidity of employment index (0–100) iring cost (% of salary)		Paying taxes	5.7		19.0
igidity of hours index (0–100) ifficulty of firing index (0–100) igidity of employment index (0–100) iring cost (% of salary) ring cost (weeks of salary)	23				19.0

SERBIA AND MONTENEC Ease of doing business (rank)	GRO 92	Eastern Europe & Central Asia Lower middle income		GNI per capita (US\$) Population (m)	2,620 8.1
Starting a business Procedures (number) Time (days) Cost (% of income per capita) Minimum capital (% of income per capita)	10 15 6.0 9.5	Registering property Procedures (number) Time (days) Cost (% of property value)  Getting credit	6 111 5.3	Trading across borders  Documents for export (number)  Signatures for export (number)  Time for export (days)  Documents for import (number)  Signatures for import (number)	9 15 32 15
Dealing with licenses Procedures (number) Time (days) Cost (% of income per capita)	21 212 2195.0	Strength of legal rights index (0–10) Depth of credit information index (0–6) Public registry coverage (% of adults) Private bureau coverage (% of adults)	5 1 0.1 0.0	Time for import (days)  Enforcing contracts Procedures (number)	33 635
Hiring and firing workers Difficulty of hiring index (0–100) Rigidity of hours index (0–100) Difficulty of firing index (0–100) Rigidity of employment index (0–100) Hiring cost (% of salary) Firing cost (weeks of salary)	44 0 40 28 25 21	Protecting investors Extent of disclosure index (0–10) Extent of director liability index (0–10) Ease of shareholder suits index (0–10) Strength of investor protection index (0–10)  Paying taxes Payments (number) Time (hours per year)	7 6 4 5.7 41 168	Time (days) Cost (% of debt)  Closing a business Time (years) Cost (% of estate) Recovery rate (cents on the dollar)	3 23 20.3
SIERRA LEONE		Total tax payable (% of gross profit)  Sub-Saharan Africa	46.3	GNI per capita (US\$)	200
Ease of doing business (rank)	136	Low income		Population (m)	5.3
Starting a business Procedures (number) Time (days) Cost (% of income per capita) Minimum capital (% of income per capita)	9 26 835.4 0.0	Registering property Procedures (number) Time (days) Cost (% of property value)	8 58 15.4	Trading across borders Documents for export (number) Signatures for export (number) Time for export (days) Documents for import (number)	7 8 36 7
Dealing with licenses Procedures (number) Time (days) Cost (% of income per capita)	48 236 268.9	Getting credit  Strength of legal rights index (0–10)  Depth of credit information index (0–6)  Public registry coverage (% of adults)  Private bureau coverage (% of adults)	5 0 0.0 0.0	Signatures for import (number) Time for import (days)  Enforcing contracts Procedures (number)	22 39 58
Hiring and firing workers Difficulty of hiring index (0–100) Rigidity of hours index (0–100) Difficulty of firing index (0–100) Rigidity of employment index (0–100) Hiring cost (% of salary) Firing cost (weeks of salary)	89 80 70 80 10 188	Protecting investors Extent of disclosure index (0–10) Extent of director liability index (0–10) Ease of shareholder suits index (0–10) Strength of investor protection index (0–10)  Paying taxes Payments (number) Time (hours per year) Total tax payable (% of gross profit)	3 6 5 4.7 20 399 163.9	Time (days) Cost (% of debt)  Closing a business Time (years) Cost (% of estate) Recovery rate (cents on the dollar)	305 31.0 3 42 9.0
SINGAPORE Ease of doing business (rank)	2	East Asia & Pacific High income		GNI per capita (US\$) Population (m)	24,220 4.3
Starting a business Procedures (number) Time (days) Cost (% of income per capita) Minimum capital (% of income per capita)	6 6 1.1 0.0	Registering property Procedures (number) Time (days) Cost (% of property value)  Getting credit	3 9 2.8	Trading across borders Documents for export (number) Signatures for export (number) Time for export (days) Documents for import (number) Signatures for import (number)	5 2 6 6 2
Procedures (number) Time (days) Cost (% of income per capita)	11 129 24.0	Strength of legal rights index (0–10) Depth of credit information index (0–6) Public registry coverage (% of adults) Private bureau coverage (% of adults)	10 4 0.0 38.6	Time for import (days)  Enforcing contracts Procedures (number) Time (days)	8 23 69
Hiring and firing workers Difficulty of hiring index (0–100) Rigidity of hours index (0–100) Difficulty of firing index (0–100) Rigidity of employment index (0–100) Hiring cost (% of salary) Firing cost (weeks of salary)	0 0 0 0 13 4	Protecting investors Extent of disclosure index (0–10) Extent of director liability index (0–10) Ease of shareholder suits index (0–10) Strength of investor protection index (0–10)  Paying taxes Payments (number) Time (hours per year) Total tax payable (% of gross profit)	10 9 9 9.3 16 30 19.5	Closing a business Time (years) Cost (% of estate) Recovery rate (cents on the dollar)	9.0 1 1 91.3

SLOVAKIA	27	Eastern Europe & Central Asia		GNI per capita (US\$)	6,480
Ease of doing business (rank)	37	Upper middle income		Population (m)	5.4
Starting a business Procedures (number) Time (days) Cost (% of income per capita) Minimum capital (% of income per capita)	9 25 5.1 41.0	Registering property Procedures (number) Time (days) Cost (% of property value)	3 17 0.1	Trading across borders  Documents for export (number)  Signatures for export (number)  Time for export (days)  Documents for import (number)	9 8 20 8
Dealing with licenses Procedures (number) Time (days) Cost (% of income per capita)	13 272 18.0	Getting credit Strength of legal rights index (0–10) Depth of credit information index (0–6) Public registry coverage (% of adults) Private bureau coverage (% of adults)	9 2 0.5 18.1	Signatures for import (number) Time for import (days)  Enforcing contracts Procedures (number) Time (days)	10 21 27 565
Hiring and firing workers Difficulty of hiring index (0–100) Rigidity of hours index (0–100) Difficulty of firing index (0–100) Rigidity of employment index (0–100) Hiring cost (% of salary) Firing cost (weeks of salary)	17 60 40 39 35 13	Protecting investors Extent of disclosure index (0–10) Extent of director liability index (0–10) Ease of shareholder suits index (0–10) Strength of investor protection index (0–10)  Paying taxes Payments (number) Time (hours per year) Total tax payable (% of gross profit)	2 4 6 4.0 31 344 39.5	Cost (% of debt)  Closing a business Time (years) Cost (% of estate) Recovery rate (cents on the dollar)	15.0 5 18 38.6
<b>SLOVENIA</b> Ease of doing business (rank)	63	Eastern Europe & Central Asia High income		GNI per capita (US\$) Population (m)	14,810 2.0
Starting a business Procedures (number) Time (days) Cost (% of income per capita) Minimum capital (% of income per capita)  Dealing with licenses Procedures (number) Time (days) Cost (% of income per capita)  Hiring and firing workers Difficulty of hiring index (0–100) Rigidity of hours index (0–100) Difficulty of firing index (0–100) Rigidity of employment index (0–100) Hiring cost (% of salary) Firing cost (weeks of salary)	9 60 10.1 17.0 14 207 128.7 61 80 50 64 17 43	Registering property Procedures (number) Time (days) Cost (% of property value)  Getting credit Strength of legal rights index (0–10) Depth of credit information index (0–6) Public registry coverage (% of adults) Private bureau coverage (% of adults)  Protecting investors Extent of disclosure index (0–10) Extent of director liability index (0–10) Strength of investor protection index (0–10)  Paying taxes Payments (number) Time (hours per year)	6 391 2.0 6 3 2.7 0.0 3 8 6 5.7	Trading across borders Documents for export (number) Signatures for export (number) Time for export (days) Documents for import (number) Signatures for import (number) Time for import (days)  Enforcing contracts Procedures (number) Time (days) Cost (% of debt)  Closing a business Time (years) Cost (% of estate) Recovery rate (cents on the dollar)	9 7 20 11 9 24 25 913 15.2 4 15.2
SOLOMON ISLANDS	E2	Total tax payable (% of gross profit)  East Asia & Pacific	47.3	GNI per capita (US\$)	550
Ease of doing business (rank)  Starting a business Procedures (number) Time (days) Cost (% of income per capita) Minimum capital (% of income per capita)  Dealing with licenses Procedures (number) Time (days) Cost (% of income per capita)  Hiring and firing workers Difficulty of hiring index (0–100) Rigidity of hours index (0–100) Difficulty of firing index (0–100) Rigidity of employment index (0–100) Hiring cost (% of salary) Firing cost (weeks of salary)	53 5 35 48.4 0.0 	Registering property Procedures (number) Time (days) Cost (% of property value)  Getting credit Strength of legal rights index (0–10) Depth of credit information index (0–6) Public registry coverage (% of adults) Private bureau coverage (% of adults)  Protecting investors Extent of disclosure index (0–10) Exase of shareholder suits index (0–10) Strength of investor protection index (0–10)  Paying taxes Payments (number) Time (hours per year) Total tax payable (% of gross profit)	6 86 10.2 6 0 0.0 0.0 0.0 5 6 8 6.3	Population (m)  Trading across borders Documents for export (number) Signatures for export (number) Time for export (days) Documents for import (number) Signatures for import (number) Time for import (days)  Enforcing contracts Procedures (number) Time (days) Cost (% of debt)  Closing a business Time (years) Cost (% of estate) Recovery rate (cents on the dollar)	0.5 7 5 24 30 455 140.8 4 38 7.1

SOUTH AFRICA Ease of doing business (rank)	28	Sub-Saharan Africa Upper middle income		GNI per capita (US\$) Population (m)	3,630 45.8
Starting a business Procedures (number) Time (days) Cost (% of income per capita) Minimum capital (% of income per capita)  Dealing with licenses Procedures (number) Time (days) Cost (% of income per capita)  Hiring and firing workers Difficulty of hiring index (0–100) Rigidity of hours index (0–100) Difficulty of firing index (0–100) Rigidity of employment index (0–100) Hiring cost (% of salary) Firing cost (weeks of salary)	9 38 8.6 0.0 18 176 38.0 56 40 60 52 3	Registering property Procedures (number) Time (days) Cost (% of property value)  Getting credit Strength of legal rights index (0–10) Depth of credit information index (0–6) Public registry coverage (% of adults) Private bureau coverage (% of adults)  Protecting investors Extent of disclosure index (0–10) Exase of shareholder suits index (0–10) Strength of investor protection index (0–10)  Paying taxes Payments (number) Time (hours per year) Total tax payable (% of gross profit)	6 23 11.0 5 5 5 0.0 63.4 8 8 8 8.0	Trading across borders Documents for export (number) Signatures for export (number) Time for export (days) Documents for import (number) Signatures for import (number) Time for import (days)  Enforcing contracts Procedures (number) Time (days) Cost (% of debt)  Closing a business Time (years) Cost (% of estate) Recovery rate (cents on the dollar)	5 7 31 9 9 34 26 277 11.5
SPAIN Ease of doing business (rank)	30	OECD: High Income High income		GNI per capita (US\$) Population (m)	21,210 41.1
Starting a business Procedures (number) Time (days) Cost (% of income per capita) Minimum capital (% of income per capita)  Dealing with licenses Procedures (number) Time (days) Cost (% of income per capita)  Hiring and firing workers Difficulty of hiring index (0–100) Rigidity of hours index (0–100) Difficulty of firing index (0–100) Rigidity of employment index (0–100) Hiring cost (% of salary) Firing cost (weeks of salary)	10 47 16.5 15.7 12 277 77.1 67 80 50 66 32 56	Registering property Procedures (number) Time (days) Cost (% of property value)  Getting credit Strength of legal rights index (0–10) Depth of credit information index (0–6) Public registry coverage (% of adults) Private bureau coverage (% of adults)  Protecting investors Extent of disclosure index (0–10) Exase of shareholder suits index (0–10) Strength of investor protection index (0–10)  Paying taxes Payments (number) Time (hours per year) Total tax payable (% of gross profit)	3 25 7.2 5 6 42.1 6.5 4 6 4 4.7	Trading across borders Documents for export (number) Signatures for export (number) Time for export (days) Documents for import (number) Signatures for import (number) Time for import (days)  Enforcing contracts Procedures (number) Time (days) Cost (% of debt)  Closing a business Time (years) Cost (% of estate) Recovery rate (cents on the dollar)	4 3 9 5 3 10 23 169 14.1 1 15 77.8
SRI LANKA Ease of doing business (rank)	75	South Asia Lower middle income		GNI per capita (US\$) Population (m)	1,010 19.2
Starting a business Procedures (number) Time (days) Cost (% of income per capita) Minimum capital (% of income per capita)  Dealing with licenses Procedures (number) Time (days) Cost (% of income per capita)  Hiring and firing workers Difficulty of hiring index (0–100) Rigidity of hours index (0–100) Difficulty of firing index (0–100) Rigidity of employment index (0–100) Hiring cost (% of salary) Firing cost (weeks of salary)	8 50 10.4 0.0 18 167 144.0 0 40 40 80 40 16 176	Registering property Procedures (number) Time (days) Cost (% of property value)  Getting credit Strength of legal rights index (0–10) Depth of credit information index (0–6) Public registry coverage (% of adults) Private bureau coverage (% of adults)  Protecting investors Extent of disclosure index (0–10) Extent of director liability index (0–10) Strength of investor protection index (0–10) Strength of investor protection index (0–10)  Paying taxes Payments (number) Time (hours per year) Total tax payable (% of gross profit)	8 63 5.1 3 3 0.0 2.2 4 5 7 5.3	Trading across borders Documents for export (number) Signatures for export (number) Time for export (days) Documents for import (number) Signatures for import (number) Time for import (days)  Enforcing contracts Procedures (number) Time (days) Cost (% of debt)  Closing a business Time (years) Cost (% of estate) Recovery rate (cents on the dollar)	8 10 25 13 15 27 17 440 21.3

SUDAN Ease of doing business (rank)	151	Sub-Saharan Africa Low income		GNI per capita (US\$) Population (m)	530 33.5
Starting a business Procedures (number) Time (days) Cost (% of income per capita) Minimum capital (% of income per capita)  Dealing with licenses Procedures (number) Time (days) Cost (% of income per capita)  Hiring and firing workers Difficulty of hiring index (0–100) Rigidity of hours index (0–100) Rigidity of firing index (0–100) Hiring cost (% of salary) Firing cost (weeks of salary)	10 38 68.1 0.0	Registering property Procedures (number) Time (days) Cost (% of property value)  Getting credit Strength of legal rights index (0–10) Depth of credit information index (0–6) Public registry coverage (% of adults) Private bureau coverage (% of adults)  Protecting investors Extent of disclosure index (0–10) Extent of director liability index (0–10) Strength of investor protection index (0–10)  Paying taxes Payments (number) Time (hours per year) Total tax payable (% of gross profit)	5 0 0.0 0.0 	Trading across borders Documents for export (number) Signatures for export (number) Time for export (days) Documents for import (number) Signatures for import (number) Time for import (days)  Enforcing contracts Procedures (number) Time (days) Cost (% of debt)  Closing a business Time (years) Cost (% of estate) Recovery rate (cents on the dollar)	9 35 82 15 50 111 67 915 30.0 no practice no practice
SWEDEN Ease of doing business (rank)	14	OECD: High Income High income		GNI per capita (US\$) Population (m)	35,770 9.0
Starting a business Procedures (number) Time (days) Cost (% of income per capita) Minimum capital (% of income per capita)  Dealing with licenses Procedures (number) Time (days) Cost (% of income per capita)  Hiring and firing workers Difficulty of hiring index (0–100) Rigidity of hours index (0–100) Difficulty of firing index (0–100) Rigidity of employment index (0–100) Hiring cost (% of salary) Firing cost (weeks of salary)	3 16 0.7 35.0 8 116 119.6 28 60 40 43 33 24	Registering property Procedures (number) Time (days) Cost (% of property value)  Getting credit Strength of legal rights index (0–10) Depth of credit information index (0–6) Public registry coverage (% of adults) Private bureau coverage (% of adults)  Protecting investors Extent of disclosure index (0–10) Exase of shareholder suits index (0–10) Strength of investor protection index (0–10)  Paying taxes Payments (number) Time (hours per year) Total tax payable (% of gross profit)	1 2 3.0 6 5 0.0 100.0 2 5 7 4.7	Trading across borders Documents for export (number) Signatures for export (number) Time for export (days) Documents for import (number) Signatures for import (number) Time for import (days)  Enforcing contracts Procedures (number) Time (days) Cost (% of debt)  Closing a business Time (years) Cost (% of estate) Recovery rate (cents on the dollar)	4 1 6 3 1 6 23 208 5.9 2 74.9
SWITZERLAND Ease of doing business (rank)	17	OECD: High Income High income		GNI per capita (US\$) Population (m)	48,230 7.4
Starting a business Procedures (number) Time (days) Cost (% of income per capita) Minimum capital (% of income per capita)  Dealing with licenses Procedures (number) Time (days) Cost (% of income per capita)  Hiring and firing workers Difficulty of hiring index (0–100) Rigidity of hours index (0–100) Difficulty of firing index (0–100) Rigidity of employment index (0–100) Hiring cost (% of salary) Firing cost (weeks of salary)	6 20 8.7 31.3 15 152 59.2 0 40 10 17 14 12	Registering property Procedures (number) Time (days) Cost (% of property value)  Getting credit Strength of legal rights index (0–10) Depth of credit information index (0–6) Public registry coverage (% of adults) Private bureau coverage (% of adults)  Protecting investors Extent of disclosure index (0–10) Extent of director liability index (0–10) Strength of investor protection index (0–10) Strength of investor protection index (0–10)  Paying taxes Payments (number) Time (hours per year) Total tax payable (% of gross profit)	4 16 0.4 6 5 0.0 23.3 1 5 6 4.0	Trading across borders Documents for export (number) Signatures for export (number) Time for export (days) Documents for import (number) Signatures for import (number) Time for import (days)  Enforcing contracts Procedures (number) Time (days) Cost (% of debt)  Closing a business Time (years) Cost (% of estate) Recovery rate (cents on the dollar)	8 5 21 13 5 22 170 5.2 3 4 46.9

SYRIA Ease of doing business (rank)	121	Middle East & North Africa Lower middle income		GNI per capita (US\$) Population (m)	1,190 17.4
Starting a business Procedures (number)	12	Registering property Procedures (number)	4	<b>Trading across borders</b> Documents for export (number)	12
Time (days)	47	Time (days)	34	Signatures for export (number)	19
Cost (% of income per capita)	34.5	Cost (% of property value)	30.4	Time for export (days)	49
Minimum capital (% of income per capita)	5111.9			Documents for import (number)	18
Design with Barrers		Getting credit	F	Signatures for import (number)	47
Dealing with licenses Procedures (number)	20	Strength of legal rights index (0–10) Depth of credit information index (0–6)	5 0	Time for import (days)	63
Time (days)	134	Public registry coverage (% of adults)	0.0	Enforcing contracts	
Cost (% of income per capita)	359.8	Private bureau coverage (% of adults)	0.0	Procedures (number)	47
				Time (days)	672
Hiring and firing workers Difficulty of hiring index (0–100)	11	Protecting investors Extent of disclosure index (0–10)	5	Cost (% of debt)	34.3
Rigidity of hours index (0–100)	60	Extent of disclosure index (0–10)  Extent of director liability index (0–10)	7	Closing a business	
Difficulty of firing index (0–100)	50	Ease of shareholder suits index (0–10)	1	Time (years)	4
Rigidity of employment index (0–100)	40	Strength of investor protection index (0–10)	4.3	Cost (% of estate)	9
Hiring cost (% of salary)	17	<b>.</b>		Recovery rate (cents on the dollar)	28.5
Firing cost (weeks of salary)	79	Paying taxes Payments (number)	22		
		Time (hours per year)	336		
		Total tax payable (% of gross profit)	20.8		
TAIWAN, CHINA	0.5	East Asia & Pacific		GNI per capita (US\$)	14,630
Ease of doing business (rank)	35	High income		Population (m)	22.6
Starting a business		Registering property	_	Trading across borders	_
Procedures (number) Time (days)	8 48	Procedures (number) Time (days)	3 5	Documents for export (number) Signatures for export (number)	8
Cost (% of income per capita)	6.0	Cost (% of property value)	6.2	Time for export (days)	14
Minimum capital (% of income per capita)	216.3	cost (70 or property value)	0.2	Documents for import (number)	8
		Getting credit		Signatures for import (number)	11
Dealing with licenses	2.2	Strength of legal rights index (0–10)	4	Time for import (days)	14
Procedures (number) Time (days)	32 235	Depth of credit information index (0–6) Public registry coverage (% of adults)	5 0.0	Enforcing contracts	
Cost (% of income per capita)	250.9	Private bureau coverage (% of adults)	57.1	Procedures (number)	28
the second		, , , , , , , , , , , , , , , , , , ,		Time (days)	210
Hiring and firing workers		Protecting investors		Cost (% of debt)	7.7
Difficulty of hiring index (0–100) Rigidity of hours index (0–100)	78	Extent of disclosure index (0–10)	8 4	Clasina a business	
Difficulty of firing index (0–100)	60 30	Extent of director liability index (0–10) Ease of shareholder suits index (0–10)	4	Closing a business Time (years)	1
Rigidity of employment index (0–100)	56	Strength of investor protection index (0–10)	5.3	Cost (% of estate)	4
Hiring cost (% of salary)	10	-		Recovery rate (cents on the dollar)	89.4
Firing cost (weeks of salary)	90	Paying taxes	45		
		Payments (number) Time (hours per year)	15 296		
		Total tax payable (% of gross profit)	23.6		
TANZANIA		Sub-Saharan Africa		GNI per capita (US\$)	330
Ease of doing business (rank)	140	Low income		Population (m)	35.9
Starting a business		Registering property		Trading across borders	
Procedures (number)	13	Procedures (number)	12	Documents for export (number)	7
Time (days)	35	Time (days)	61	Signatures for export (number)	10
Cost (% of income per capita)  Minimum capital (% of income per capita)	161.3 6.0	Cost (% of property value)	12.2	Time for export (days)  Documents for import (number)	30 13
minimum capital (70 of income per capita)	0.0	Getting credit		Signatures for import (number)	16
Dealing with licenses		Strength of legal rights index (0–10)	5	Time for import (days)	51
Procedures (number)	26	Depth of credit information index (0–6)	0		
Time (days) Cost (% of income per capita)	313 4110.2	Public registry coverage (% of adults) Private bureau coverage (% of adults)	0.0 0.0	Enforcing contracts Procedures (number)	21
cost (70 of income per capita)	7110.2	Thrate bureau coverage ( /o OI duults)	0.0	Time (days)	242
Hiring and firing workers		Protecting investors		Cost (% of debt)	35.3
Difficulty of hiring index (0-100)	67	Extent of disclosure index (0–10)	3		
Rigidity of hours index (0–100)	80	Extent of director liability index (0–10)	3	Closing a business	-
Difficulty of firing index (0–100) Rigidity of employment index (0–100)	60 69	Ease of shareholder suits index (0–10) Strength of investor protection index (0–10)	0 2.0	Time (years) Cost (% of estate)	3 22
Hiring cost (% of salary)	16	Strength of investor protection index (0-10)	2.0	Recovery rate (cents on the dollar)	22.3
Firing cost (Weeks of salary)	38	Paying taxes		seems on the donary	22.3
		Payments (number)	48		
		Time (hours per year)	248		
		Total tax payable (% of gross profit)	51.3		

THAILAND Ease of doing business (rank)	20	East Asia & Pacific Lower middle income		GNI per capita (US\$) Population (m)	2,540 62.0
Starting a business Procedures (number) Time (days) Cost (% of income per capita) Minimum capital (% of income per capita)  Dealing with licenses Procedures (number) Time (days) Cost (% of income per capita)  Hiring and firing workers Difficulty of hiring index (0–100) Rigidity of hours index (0–100) Difficulty of firing index (0–100) Rigidity of employment index (0–100) Hiring cost (% of salary) Firing cost (weeks of salary)	8 33 6.1 0.0 9 147 17.3 33 20 0 18 5 47	Registering property Procedures (number) Time (days) Cost (% of property value)  Getting credit Strength of legal rights index (0–10) Depth of credit information index (0–6) Public registry coverage (% of adults) Private bureau coverage (% of adults)  Protecting investors Extent of disclosure index (0–10) Extent of director liability index (0–10) Strength of investor protection index (0–10) Strength of investor protection index (0–10)  Paying taxes Payments (number) Time (hours per year) Total tax payable (% of gross profit)	2 2 6.3 5 4 0.0 18.4 10 2 6 6.0	Trading across borders Documents for export (number) Signatures for export (number) Time for export (days) Documents for import (number) Signatures for import (number) Time for import (days)  Enforcing contracts Procedures (number) Time (days) Cost (% of debt)  Closing a business Time (years) Cost (% of estate) Recovery rate (cents on the dollar)	9 10 23 14 10 25 26 390 13.4
TIMOR-LESTE Ease of doing business (rank)	142	East Asia & Pacific Low income		GNI per capita (US\$) Population (m)	550 0.9
Starting a business Procedures (number) Time (days) Cost (% of income per capita) Minimum capital (% of income per capita)  Dealing with licenses Procedures (number) Time (days) Cost (% of income per capita)  Hiring and firing workers Difficulty of hiring index (0–100) Rigidity of hours index (0–100) Difficulty of firing index (0–100) Rigidity of employment index (0–100) Hiring cost (% of salary) Firing cost (weeks of salary)	10 92 125.4 909.1 24 192 51.0 67 20 50 46 0 21	Registering property Procedures (number) Time (days) Cost (% of property value)  Getting credit Strength of legal rights index (0–10) Depth of credit information index (0–6) Public registry coverage (% of adults) Private bureau coverage (% of adults)  Protecting investors Extent of disclosure index (0–10) Exase of shareholder suits index (0–10) Strength of investor protection index (0–10)  Paying taxes Payments (number) Time (hours per year) Total tax payable (% of gross profit)	7 71 10.0 3 0 0.0 0.0 0.0 7 1 3 3.7	Trading across borders Documents for export (number) Signatures for export (number) Time for export (days) Documents for import (number) Signatures for import (number) Time for import (days)  Enforcing contracts Procedures (number) Time (days) Cost (% of debt)  Closing a business Time (years) Cost (% of estate) Recovery rate (cents on the dollar)	6 9 32 11 12 37 69 990 183.1 no practice no practice
TOGO Ease of doing business (rank)	149	Sub-Saharan Africa Low income		GNI per capita (US\$) Population (m)	380 4.9
Starting a business Procedures (number) Time (days) Cost (% of income per capita) Minimum capital (% of income per capita)  Dealing with licenses Procedures (number) Time (days) Cost (% of income per capita)  Hiring and firing workers Difficulty of hiring index (0–100) Rigidity of hours index (0–100) Difficulty of firing index (0–100) Rigidity of employment index (0–100) Hiring cost (% of salary) Firing cost (weeks of salary)	13 53 218.3 459.9 14 273 1223.4 78 80 80 79 25 66	Registering property Procedures (number) Time (days) Cost (% of property value)  Getting credit Strength of legal rights index (0–10) Depth of credit information index (0–6) Public registry coverage (% of adults) Private bureau coverage (% of adults)  Protecting investors Extent of disclosure index (0–10) Extent of director liability index (0–10) Ease of shareholder suits index (0–10) Strength of investor protection index (0–10)  Paying taxes Payments (number) Time (hours per year) Total tax payable (% of gross profit)	6 212 7.5 2 1 3.5 0.0 4 3 5 4.0	Trading across borders Documents for export (number) Signatures for export (number) Time for export (days) Documents for import (number) Signatures for import (number) Time for import (days)  Enforcing contracts Procedures (number) Time (days) Cost (% of debt)  Closing a business Time (years) Cost (% of estate) Recovery rate (cents on the dollar)	8 8 34 11 14 43 37 535 24.3

<b>TONGA</b> Ease of doing business (rank)	36	East Asia & Pacific Lower middle income		GNI per capita (US\$) Population (m)	1,830 0.1
Starting a business Procedures (number) Time (days) Cost (% of income per capita) Minimum capital (% of income per capita)  Dealing with licenses Procedures (number) Time (days) Cost (% of income per capita)  Hiring and firing workers Difficulty of hiring index (0–100) Rigidity of hours index (0–100) Difficulty of firing index (0–100) Rigidity of employment index (0–100) Hiring cost (% of salary) Firing cost (weeks of salary)	4 32 11.7 0.0 15 81 198.0 0 40 0 13 0	Registering property Procedures (number) Time (days) Cost (% of property value)  Getting credit Strength of legal rights index (0–10) Depth of credit information index (0–6) Public registry coverage (% of adults) Private bureau coverage (% of adults)  Protecting investors Extent of disclosure index (0–10) Extent of director liability index (0–10) Ease of shareholder suits index (0–10) Strength of investor protection index (0–10)  Paying taxes Payments (number) Time (hours per year) Total tax payable (% of gross profit)	4 108 10.3 5 0 0.0 0.0 0.0 3 6 8 5.7	Trading across borders Documents for export (number) Signatures for export (number) Time for export (days) Documents for import (number) Signatures for import (number) Time for import (days)  Enforcing contracts Procedures (number) Time (days) Cost (% of debt)  Closing a business Time (years) Cost (% of estate) Recovery rate (cents on the dollar)	6 4 11 9 5 11 30 510 47.0
TUNISIA Ease of doing business (rank)	58	Middle East & North Africa Lower middle income		GNI per capita (US\$) Population (m)	2,630 9.9
Starting a business Procedures (number) Time (days) Cost (% of income per capita) Minimum capital (% of income per capita)  Dealing with licenses Procedures (number) Time (days) Cost (% of income per capita)  Hiring and firing workers Difficulty of hiring index (0–100) Rigidity of hours index (0–100) Difficulty of firing index (0–100) Rigidity of employment index (0–100) Hiring cost (% of salary) Firing cost (weeks of salary)	9 14 10.0 29.8 21 154 340.0 61 0 100 54 19 29	Registering property Procedures (number) Time (days) Cost (% of property value)  Getting credit Strength of legal rights index (0–10) Depth of credit information index (0–6) Public registry coverage (% of adults) Private bureau coverage (% of adults)  Protecting investors Extent of disclosure index (0–10) Extent of director liability index (0–10) Strength of investor protection index (0–10) Strength of investor protection index (0–10)  Paying taxes Payments (number) Time (hours per year) Total tax payable (% of gross profit)	5 57 6.1 4 2 8.2 0.0 0 4 6 3.3 31 112 52.7	Trading across borders Documents for export (number) Signatures for export (number) Time for export (days) Documents for import (number) Signatures for import (number) Time for import (days)  Enforcing contracts Procedures (number) Time (days) Cost (% of debt)  Closing a business Time (years) Cost (% of estate) Recovery rate (cents on the dollar)	55 8 25 8 12 33 14 27 12.0
TURKEY Ease of doing business (rank)	93	Eastern Europe & Central Asia Upper middle income		GNI per capita (US\$) Population (m)	3,750 70.7
Starting a business Procedures (number) Time (days) Cost (% of income per capita) Minimum capital (% of income per capita)  Dealing with licenses Procedures (number) Time (days) Cost (% of income per capita)  Hiring and firing workers Difficulty of hiring index (0–100) Rigidity of hours index (0–100) Difficulty of firing index (0–100) Rigidity of employment index (0–100) Hiring cost (% of salary) Firing cost (weeks of salary)	32 232 368.7 44 80 40 55 22 112	Registering property Procedures (number) Time (days) Cost (% of property value)  Getting credit Strength of legal rights index (0–10) Depth of credit information index (0–6) Public registry coverage (% of adults) Private bureau coverage (% of adults)  Protecting investors Extent of disclosure index (0–10) Extent of director liability index (0–10) Strength of investor protection index (0–10) Strength of investor protection index (0–10)  Paying taxes Payments (number) Time (hours per year) Total tax payable (% of gross profit)	8 9 3.2 1 5 4.9 27.6 8 3 4 5.0 18 254 51.1	Trading across borders Documents for export (number) Signatures for export (number) Time for export (days) Documents for import (number) Signatures for import (number) Time for import (days)  Enforcing contracts Procedures (number) Time (days) Cost (% of debt)  Closing a business Time (years) Cost (% of estate) Recovery rate (cents on the dollar)	9 10 20 13 20 25 22 330 12.5

<b>UGANDA</b> Ease of doing business (rank)	72	Sub-Saharan Africa Low income		GNI per capita (US\$) Population (m)	270 25.3
Starting a business		Registering property		Trading across borders	
Procedures (number)	17	Procedures (number)	8	Documents for export (number)	13
Time (days) Cost (% of income per capita)	36 117.8	Time (days) Cost (% of property value)	48 5.1	Signatures for export (number) Time for export (days)	18 58
Minimum capital (% of income per capita)	0.0	Cost (70 of property value)	5.1	Documents for import (number)	17
Timmam capital (70 or income per capita)	0.0	Getting credit		Signatures for import (number)	27
Dealing with licenses		Strength of legal rights index (0–10)	5	Time for import (days)	73
Procedures (number)	19	Depth of credit information index (0–6)	0		
Time (days)	155	Public registry coverage (% of adults)	0.0	Enforcing contracts	4.5
Cost (% of income per capita)	861.8	Private bureau coverage (% of adults)	0.0	Procedures (number)	15 209
Hiring and firing workers		Protecting investors		Time (days) Cost (% of debt)	209
Difficulty of hiring index (0–100)	0	Extent of disclosure index (0–10)	7	Cost (70 of debt)	22.5
Rigidity of hours index (0–100)	20	Extent of director liability index (0-10)	5	Closing a business	
Difficulty of firing index (0–100)	20	Ease of shareholder suits index (0–10)	4	Time (years)	2
Rigidity of employment index (0–100)	13	Strength of investor protection index (0–10)	5.3	Cost (% of estate)	30
Hiring cost (% of salary)	10	Design tower		Recovery rate (cents on the dollar)	39.8
Firing cost (weeks of salary)	12	Paying taxes Payments (number)	31		
		Time (hours per year)	237		
		Total tax payable (% of gross profit)	42.9		
UKRAINE Ease of doing business (rank)	124	Eastern Europe & Central Asia Lower middle income		GNI per capita (US\$) Population (m)	1,260 48.4
3	124				40.4
Starting a business	4.5	Registering property	10	Trading across borders	
Procedures (number) Time (days)	15 34	Procedures (number) Time (davs)	10 93	Documents for export (number) Signatures for export (number)	6 9
Cost (% of income per capita)	10.6	Cost (% of property value)	3.8	Time for export (days)	34
Minimum capital (% of income per capita)	183.0	cost (% of property value)	5.0	Documents for import (number)	10
		Getting credit		Signatures for import (number)	10
Dealing with licenses		Strength of legal rights index (0–10)	8	Time for import (days)	46
Procedures (number)	18	Depth of credit information index (0–6)	0		
Time (days)	265	Public registry coverage (% of adults) Private bureau coverage (% of adults)	0.0	Enforcing contracts Procedures (number)	20
Cost (% of income per capita)	229.4	Private bureau coverage (% of adults)	0.0	Time (days)	28 269
Hiring and firing workers		Protecting investors		Cost (% of debt)	11.0
Difficulty of hiring index (0–100)	44	Extent of disclosure index (0–10)	1	Cost (70 or desty	11.0
Rigidity of hours index (0–100)	60	Extent of director liability index (0-10)	3	Closing a business	
Difficulty of firing index (0–100)	80	Ease of shareholder suits index (0–10)	4	Time (years)	3
Rigidity of employment index (0–100)	61	Strength of investor protection index (0–10)	2.7	Cost (% of estate)	42
Hiring cost (% of salary)	36 17	Design tower		Recovery rate (cents on the dollar)	8.4
Firing cost (weeks of salary)	17	Paying taxes Payments (number)	84		
		Time (hours per year)	2185		
		Total tax payable (% of gross profit)	51.0		
UNITED ARAB EMIRAT		Middle East & North Africa		GNI per capita (US\$)	18,060
Ease of doing business (rank)	69	High income		Population (m)	4.0
Starting a business		Registering property		Trading across borders	
Procedures (number)	12	Procedures (number)	3	Documents for export (number)	6
Time (days)	54	Time (days)	9	Signatures for export (number)	3
Cost (% of income per capita)	44.3	Cost (% of property value)	2.0	Time for export (days)	18
Minimum capital (% of income per capita)	416.9	Getting credit		Documents for import (number) Signatures for import (number)	6
Dealing with licenses		Strength of legal rights index (0–10)	4	Time for import (days)	18
Procedures (number)	21	Depth of credit information index (0–6)	2	(\\\\\\\\\\\\\\\\\\\\\\\\	10
roccuares (namber)	125	Public registry coverage (% of adults)	1.5	Enforcing contracts	
Time (days)		Private bureau coverage (% of adults)	0.0	Procedures (number)	53
Fime (days)	2.1	Trivate bareau coverage (70 or addits)		Time (days)	614
Time (days) Cost (% of income per capita)				Time (days)	
Time (days) Cost (% of income per capita) Hiring and firing workers	2.1	Protecting investors	А	Cost (% of debt)	16.0
Time (days) Cost (% of income per capita)  Hiring and firing workers  Difficulty of hiring index (0–100)	2.1	Protecting investors Extent of disclosure index (0–10)	4	Cost (% of debt)	
Fime (days) Cost (% of income per capita)  Hiring and firing workers  Officulty of hiring index (0–100)  Rigidity of hours index (0–100)	2.1 0 80	Protecting investors Extent of disclosure index (0–10) Extent of director liability index (0–10)	8	Cost (% of debt)  Closing a business	16.0
Time (days) Cost (% of income per capita)  Hiring and firing workers  Difficulty of hiring index (0–100)  Rigidity of hours index (0–100)  Difficulty of firing index (0–100)	2.1	Protecting investors Extent of disclosure index (0–10)		Cost (% of debt)	
Fime (days) Cost (% of income per capita)  Hiring and firing workers  Difficulty of hiring index (0–100)  Rigidity of firing index (0–100)  Rigidity of employment index (0–100)	2.1 0 80 20	Protecting investors Extent of disclosure index (0–10) Extent of director liability index (0–10) Ease of shareholder suits index (0–10)	8 2	Cost (% of debt)  Closing a business Time (years)	16.0 5
Time (days) Cost (% of income per capita)  Hiring and firing workers  Difficulty of hiring index (0–100)  Rigidity of firing index (0–100)  Rigidity of employment index (0–100)  Hiring cost (% of salary)	2.1 0 80 20 33	Protecting investors Extent of disclosure index (0–10) Extent of director liability index (0–10) Ease of shareholder suits index (0–10) Strength of investor protection index (0–10)  Paying taxes	8 2 4.7	Cost (% of debt)  Closing a business Time (years) Cost (% of estate)	16.0 5 30
Time (days) Cost (% of income per capita)  Hiring and firing workers  Difficulty of hiring index (0–100) Rigidity of fring index (0–100)  Rigidity of fring index (0–100)  Hiring cost (% of salary)  Firing cost (weeks of salary)	2.1 0 80 20 33 13	Protecting investors Extent of disclosure index (0–10) Extent of director liability index (0–10) Ease of shareholder suits index (0–10) Strength of investor protection index (0–10)  Paying taxes Payments (number)	8 2 4.7	Cost (% of debt)  Closing a business Time (years) Cost (% of estate)	16.0 5 30
Time (days)  Cost (% of income per capita)  Hiring and firing workers  Difficulty of hiring index (0–100)  Difficulty of firing index (0–100)  Rigidity of employment index (0–100)  Hiring cost (% of salary)	2.1 0 80 20 33 13	Protecting investors Extent of disclosure index (0–10) Extent of director liability index (0–10) Ease of shareholder suits index (0–10) Strength of investor protection index (0–10)  Paying taxes	8 2 4.7	Cost (% of debt)  Closing a business Time (years) Cost (% of estate)	16.0 5 30

UNITED KINGDOM Ease of doing business (rank)	9	OECD: High Income High income		GNI per capita (US\$) Population (m)	33,940 59.3
Starting a business Procedures (number) Time (days) Cost (% of income per capita) Minimum capital (% of income per capita)	6 18 0.7 0.0	Registering property Procedures (number) Time (days) Cost (% of property value)  Getting credit	2 21 4.1	Trading across borders  Documents for export (number)  Signatures for export (number)  Time for export (days)  Documents for import (number)  Signatures for import (number)	5 5 16 4 5
Dealing with licenses Procedures (number) Time (days) Cost (% of income per capita)	19 115 70.2	Strength of legal rights index (0–10) Depth of credit information index (0–6) Public registry coverage (% of adults) Private bureau coverage (% of adults)	10 6 0.0 76.2	Time for import (days)  Enforcing contracts Procedures (number)	16 14 288
Hiring and firing workers Difficulty of hiring index (0–100) Rigidity of hours index (0–100) Difficulty of firing index (0–100) Rigidity of employment index (0–100) Hiring cost (% of salary) Firing cost (weeks of salary)	11 20 10 14 9 34	Protecting investors Extent of disclosure index (0–10) Extent of director liability index (0–10) Ease of shareholder suits index (0–10) Strength of investor protection index (0–10)  Paying taxes Payments (number) Time (hours per year) Total tax payable (% of gross profit)	10 7 7 8.0 22  52.9	Time (days) Cost (% of debt)  Closing a business Time (years) Cost (% of estate) Recovery rate (cents on the dollar)	17.2 1 6 85.3
UNITED STATES Ease of doing business (rank)	3	OECD: High Income High income		GNI per capita (US\$) Population (m)	41,400 291.0
Starting a business Procedures (number) Time (days) Cost (% of income per capita) Minimum capital (% of income per capita)  Dealing with licenses Procedures (number) Time (days) Cost (% of income per capita)  Hiring and firing workers Difficulty of hiring index (0–100) Rigidity of hours index (0–100) Difficulty of firing index (0–100) Rigidity of employment index (0–100) Hiring cost (% of salary) Firing cost (weeks of salary)	5 5 0.5 0.0 19 70 16.9 0 0 10 3 8	Registering property Procedures (number) Time (days) Cost (% of property value)  Getting credit Strength of legal rights index (0–10) Depth of credit information index (0–6) Public registry coverage (% of adults) Private bureau coverage (% of adults)  Protecting investors Extent of disclosure index (0–10) Extent of director liability index (0–10) Strength of investor protection index (0–10)  Paying taxes Payments (number) Time (hours per year)	4 12 0.5 7 6 0.0 100.0 7 9 8.3	Trading across borders Documents for export (number) Signatures for export (number) Time for export (days) Documents for import (number) Signatures for import (number) Time for import (days)  Enforcing contracts Procedures (number) Time (days) Cost (% of debt)  Closing a business Time (years) Cost (% of estate) Recovery rate (cents on the dollar)	6 5 9 5 4 9 17 250 7.5
URUGUAY	05	Total tax payable (% of gross profit)  Latin America & Caribbean	21.5	GNI per capita (US\$)	3,950
Ease of doing business (rank)  Starting a business Procedures (number) Time (days) Cost (% of income per capita) Minimum capital (% of income per capita)	11 45 43.9 151.7	Upper middle income  Registering property Procedures (number) Time (days) Cost (% of property value)  Getting credit	8 66 7.1	Population (m)  Trading across borders  Documents for export (number)  Signatures for export (number)  Time for export (days)  Documents for import (number)  Signatures for import (number)	9 10 22 9
Dealing with licenses Procedures (number) Time (days) Cost (% of income per capita)	17 146 95.0	Strength of legal rights index (0–10) Depth of credit information index (0–6) Public registry coverage (% of adults) Private bureau coverage (% of adults)	4 5 5.5 80.0	Time for import (days)  Enforcing contracts Procedures (number) Time (days)	25 39 620
Hiring and firing workers Difficulty of hiring index (0–100) Rigidity of hours index (0–100) Difficulty of firing index (0–100) Rigidity of employment index (0–100) Hiring cost (% of salary) Firing cost (weeks of salary)	33 60 0 31 20 26	Protecting investors Extent of disclosure index (0–10) Extent of director liability index (0–10) Ease of shareholder suits index (0–10) Strength of investor protection index (0–10)  Paying taxes Payments (number) Time (hours per year) Total tax payable (% of gross profit)	3 4 8 5.0 54 300 80.2	Cost (% of debt)  Closing a business Time (years) Cost (% of estate) Recovery rate (cents on the dollar)	25.8 2 7 30.6

LIZDEVICTAN		Factorn Europa & Control Acia		GNI por capita /US¢\	460
UZBEKISTAN Ease of doing business (rank)	138	Eastern Europe & Central Asia Low income		GNI per capita (US\$) Population (m)	460 25.6
Starting a business Procedures (number) Time (days) Cost (% of income per capita) Minimum capital (% of income per capita)	9 35 15.5 20.2	Registering property Procedures (number) Time (days) Cost (% of property value)	12 97 10.5	Trading across borders  Documents for export (number)  Signatures for export (number)  Time for export (days)  Documents for import (number)	   18
Dealing with licenses Procedures (number) Time (days) Cost (% of income per capita)	 	Getting credit  Strength of legal rights index (0–10)  Depth of credit information index (0–6)  Public registry coverage (% of adults)  Private bureau coverage (% of adults)	5 0 0.0 0.0	Signatures for import (number) Time for import (days)  Enforcing contracts Procedures (number) Time (days)	32 139 35 368
Hiring and firing workers Difficulty of hiring index (0–100) Rigidity of hours index (0–100) Difficulty of firing index (0–100) Rigidity of employment index (0–100) Hiring cost (% of salary) Firing cost (weeks of salary)	33 40 30 34 36 31	Protecting investors Extent of disclosure index (0–10) Extent of director liability index (0–10) Ease of shareholder suits index (0–10) Strength of investor protection index (0–10)  Paying taxes Payments (number) Time (hours per year) Total tax payable (% of gross profit)	4 6 3 4.3 118 152 75.6	Cost (% of debt)  Closing a business Time (years) Cost (% of estate) Recovery rate (cents on the dollar)	18.1 4 4 12.5
VANUATU Ease of doing business (rank)	49	East Asia & Pacific Lower middle income		GNI per capita (US\$) Population (m)	1,340 0.2
Starting a business Procedures (number) Time (days) Cost (% of income per capita) Minimum capital (% of income per capita)  Dealing with licenses Procedures (number) Time (days) Cost (% of income per capita)  Hiring and firing workers	8 39 65.6 0.0 7 82 427.1	Registering property Procedures (number) Time (days) Cost (% of property value)  Getting credit Strength of legal rights index (0–10) Depth of credit information index (0–6) Public registry coverage (% of adults) Private bureau coverage (% of adults)  Protecting investors	2 188 7.0 6 0 0.0 0.0	Trading across borders Documents for export (number) Signatures for export (number) Time for export (days) Documents for import (number) Signatures for import (number) Time for import (days)  Enforcing contracts Procedures (number) Time (days) Cost (% of debt)	9 6 7 14 9 9 24 430 64.0
Difficulty of hiring index (0–100) Rigidity of hours index (0–100) Difficulty of firing index (0–100) Rigidity of employment index (0–100) Hiring cost (% of salary) Firing cost (weeks of salary)	39 40 10 30 6 55	Extent of disclosure index (0–10) Extent of director liability index (0–10) Ease of shareholder suits index (0–10) Strength of investor protection index (0–10)  Paying taxes Payments (number) Time (hours per year) Total tax payable (% of gross profit)	5 6 8 6.3 32 120 28.1	Closing a business Time (years) Cost (% of estate) Recovery rate (cents on the dollar)	3 38 15.8
VENEZUELA Ease of doing business (rank)	120	Latin America & Caribbean Upper middle income		GNI per capita (US\$) Population (m)	4,020 25.7
Starting a business Procedures (number) Time (days) Cost (% of income per capita) Minimum capital (% of income per capita)  Dealing with licenses Procedures (number) Time (days) Cost (% of income per capita)  Hiring and firing workers	13 116 15.7 0.0 13 276 547.2	Registering property Procedures (number) Time (days) Cost (% of property value)  Getting credit Strength of legal rights index (0–10) Depth of credit information index (0–6) Public registry coverage (% of adults) Private bureau coverage (% of adults)  Protecting investors	7 33 2.1 4 4 16.8 0.0	Trading across borders Documents for export (number) Signatures for export (number) Time for export (days) Documents for import (number) Signatures for import (number) Time for import (days)  Enforcing contracts Procedures (number) Time (days) Cost (% of debt)	8 6 34 13 9 42 41 445 28.7
Difficulty of hiring index (0–100) Rigidity of hours index (0–100) Difficulty of firing index (0–100) Rigidity of employment index (0–100) Hiring cost (% of salary) Firing cost (weeks of salary)	33 80 0 38 15 46	Extent of disclosure index (0–10) Extent of director liability index (0–10) Ease of shareholder suits index (0–10) Strength of investor protection index (0–10)  Paying taxes Payments (number) Time (hours per year) Total tax payable (% of gross profit)	3 2 2 2.3 68 864 48.9	Closing a business Time (years) Cost (% of estate) Recovery rate (cents on the dollar)	4 38 6.1

VIETNAM Ease of doing business (rank)	99	East Asia & Pacific Low income		GNI per capita (US\$) Population (m)	550 81.3
Starting a business Procedures (number) Time (days) Cost (% of income per capita) Minimum capital (% of income per capita)  Dealing with licenses Procedures (number) Time (days) Cost (% of income per capita)  Hiring and firing workers Difficulty of hiring index (0–100) Rigidity of hours index (0–100) Difficulty of firing index (0–100) Rigidity of employment index (0–100) Hiring cost (% of salary) Firing cost (weeks of salary)	11 50 50.6 0.0 14 143 64.1 44 40 70 51 17 98	Registering property Procedures (number) Time (days) Cost (% of property value)  Getting credit Strength of legal rights index (0–10) Depth of credit information index (0–6) Public registry coverage (% of adults) Private bureau coverage (% of adults)  Protecting investors Extent of disclosure index (0–10) Extent of director liability index (0–10) Strength of investor protection index (0–10)  Paying taxes Payments (number) Time (hours per year) Total tax payable (% of gross profit)	5 67 1.2 3 3 1.1 0.0 4 1 2 2.3 44 1050 31.5	Trading across borders Documents for export (number) Signatures for export (number) Time for export (days) Documents for import (number) Signatures for import (number) Time for import (days)  Enforcing contracts Procedures (number) Time (days) Cost (% of debt)  Closing a business Time (years) Cost (% of estate) Recovery rate (cents on the dollar)	6 12 35 9 15 36 37 343 30.1
WEST BANK AND GA Ease of doing business (rank)	<b>ZA</b> 125	Middle East & North Africa Lower middle income		GNI per capita (US\$) Population (m)	1,110 3.4
Starting a business Procedures (number) Time (days) Cost (% of income per capita) Minimum capital (% of income per capita)  Dealing with licenses Procedures (number) Time (days) Cost (% of income per capita)  Hiring and firing workers Difficulty of hiring index (0–100) Rigidity of hours index (0–100) Difficulty of firing index (0–100) Rigidity of employment index (0–100) Hiring cost (% of salary) Firing cost (weeks of salary)	11 106 275.4 1409.8 18 144 779.2 33 60 20 38 13 90	Registering property Procedures (number) Time (days) Cost (% of property value)  Getting credit Strength of legal rights index (0–10) Depth of credit information index (0–6) Public registry coverage (% of adults) Private bureau coverage (% of adults)  Protecting investors Extent of disclosure index (0–10) Exase of shareholder suits index (0–10) Strength of investor protection index (0–10)  Paying taxes Payments (number) Time (hours per year) Total tax payable (% of gross profit)	7 58 4.7 5 0 0.0 0.0 0.0	Trading across borders Documents for export (number) Signatures for export (number) Time for export (days) Documents for import (number) Signatures for import (number) Time for import (days)  Enforcing contracts Procedures (number) Time (days) Cost (% of debt)  Closing a business Time (years) Cost (% of estate) Recovery rate (cents on the dollar)	6 10 27 9 18 42 26 465 21.4
YEMEN Ease of doing business (rank)	90	Middle East & North Africa Low income		GNI per capita (US\$) Population (m)	570 19.2
Starting a business Procedures (number) Time (days) Cost (% of income per capita) Minimum capital (% of income per capita)  Dealing with licenses Procedures (number) Time (days) Cost (% of income per capita)  Hiring and firing workers Difficulty of hiring index (0–100) Rigidity of hours index (0–100) Difficulty of firing index (0–100) Rigidity of employment index (0–100) Hiring cost (% of salary) Firing cost (weeks of salary)	12 63 240.2 2703.2 13 131 274.4 0 80 30 37 17	Registering property Procedures (number) Time (days) Cost (% of property value)  Getting credit Strength of legal rights index (0–10) Depth of credit information index (0–6) Public registry coverage (% of adults) Private bureau coverage (% of adults)  Protecting investors Extent of disclosure index (0–10) Extent of director liability index (0–10) Strength of investor protection index (0–10) Strength of investor protection index (0–10)  Paying taxes Payments (number) Time (hours per year) Total tax payable (% of gross profit)	6 21 3.9 2 2 2 0.1 0.0 6 4 3 4.3	Trading across borders Documents for export (number) Signatures for export (number) Time for export (days) Documents for import (number) Signatures for import (number) Time for import (days)  Enforcing contracts Procedures (number) Time (days) Cost (% of debt)  Closing a business Time (years) Cost (% of estate) Recovery rate (cents on the dollar)	33 9 20 31 37 360 10.5

ZAMBIA Ease of doing business (rank)	67	Sub-Saharan Africa Low income		GNI per capita (US\$) Population (m)	450 10.4
Starting a business Procedures (number) Time (days) Cost (% of income per capita) Minimum capital (% of income per capita)  Dealing with licenses Procedures (number) Time (days) Cost (% of income per capita)  Hiring and firing workers Difficulty of hiring index (0–100) Rigidity of hours index (0–100) Difficulty of firing index (0–100) Rigidity of employment index (0–100) Hiring cost (% of salary) Firing cost (weeks of salary)	6 35 18.1 2.1 16 165 1671.2 0 20 10 10 9	Registering property Procedures (number) Time (days) Cost (% of property value)  Getting credit Strength of legal rights index (0–10) Depth of credit information index (0–6) Public registry coverage (% of adults) Private bureau coverage (% of adults)  Protecting investors Extent of disclosure index (0–10) Extent of director liability index (0–10) Ease of shareholder suits index (0–10) Strength of investor protection index (0–10)  Paying taxes Payments (number)	6 70 9.6 6 0 0.0 0.0 10 4 8 7.3	Trading across borders Documents for export (number) Signatures for export (number) Time for export (days) Documents for import (number) Signatures for import (number) Time for import (days)  Enforcing contracts Procedures (number) Time (days) Cost (% of debt)  Closing a business Time (years) Cost (% of estate) Recovery rate (cents on the dollar)	16 25 60 19 28 62 16 274 28.7
ZIMBABWE Ease of doing business (rank)	126	Time (hours per year) Total tax payable (% of gross profit)  Sub-Saharan Africa Low income	132 38.6	GNI per capita (US\$) Population (m)	480 13.1
Starting a business Procedures (number) Time (days) Cost (% of income per capita) Minimum capital (% of income per capita)  Dealing with licenses Procedures (number) Time (days) Cost (% of income per capita)	10 96 1442.5 53.0 21 481 1509.6	Registering property Procedures (number) Time (days) Cost (% of property value)  Getting credit Strength of legal rights index (0–10) Depth of credit information index (0–6) Public registry coverage (% of adults) Private bureau coverage (% of adults)	4 30 22.6 7 0 0	Trading across borders Documents for export (number) Signatures for export (number) Time for export (days) Documents for import (number) Signatures for import (number) Time for import (days)  Enforcing contracts Procedures (number)	9 18 52 15 19 66
Hiring and firing workers Difficulty of hiring index (0–100) Rigidity of hours index (0–100) Difficulty of firing index (0–100) Rigidity of employment index (0–100) Hiring cost (% of salary) Firing cost (weeks of salary)	11 40 20 24 6 29	Protecting investors Extent of disclosure index (0–10) Extent of director liability index (0–10) Ease of shareholder suits index (0–10) Strength of investor protection index (0–10)  Paying taxes Payments (number) Time (hours per year)	8 1 4 4.3	Time (days) Cost (% of debt)  Closing a business Time (years) Cost (% of estate) Recovery rate (cents on the dollar)	19.1 2 22 2.1

# **Acknowledgments**

Contact details for local partners are available on the Doing Business website at http://www.doingbusiness.org

Doing Business in 2006 was prepared by a team led by Simeon Djankov and Caralee McLiesh under the general direction of Michael Klein. The team also comprised Ziad Azar, Ghanem-Redouane Benamadi, Vivian Callaghan, Marie Delion, Penelope Fidas, Melissa Johns, Joanna Kata-Blackman, Marcelo Lu, Darshini Manraj, Facundo Martin, Nikolay Naumovich, Rita Ramalho, Sylvia Solf, Donaji Valencia and Lihong Wang. Additional assistance in the months prior to publication was provided by Olufunmilola Akintan, Tim Ganser, Michael Gilbert, Franck Kpomalegni and Amine Taha.

Mihir Desai, Oliver Hart, Rafael La Porta and Andrei Shleifer provided academic advice on the project. The paying taxes project was conducted in partnership with PricewaterhouseCoopers, led by Robert Morris with Kelly Murray and Penny Vaughn. The protecting investors and enforcing contracts projects were conducted in partnership with the Lex Mundi association, led by Carl Anduri and Sam Nolen. Data collection for the trading across borders project was assisted by AP Moller-Maersk, led by Soren Hansen; Bolloré Group, led by Jean Marcel Gariador and Denis Cordel; Freightnet, led by Phil Morrison; Panalpina Inc., led by Mike Krieg; and the World Customs Organization, led by Franck Lecoindre. Jean-François Gerard and Bianca Kingdon from Ius Laboris contributed to data collection on hiring and firing workers. Tony Burns wrote a background paper for the registering property chapter. Uma Subramanian designed the trading across borders survey. Several other organizations and individual experts provided input to survey design, as detailed in the Data notes. Alison Strong and Paul Holtz edited the manuscript. Timothy Harford and Suzanne Smith provided additional editorial advice. Gerry Quinn designed the report and the figures.

Individual chapters were refereed by a panel of experts comprising Hamid Alavi, Magdi Amin, Nagavalli Annamalai, Pauline Aranda, Jean Francois Arvis, Irina Astrakhan, Paul Barbour, Lubomira Beardsley, Alexander Berg, Christina Biebesheimer, Paul Brenton, John Bruce, Tony Burns, Mierta Capaul, Stijn Claessens, Jacqueline Coolidge, Asli Demirguc-Kunt, Amanda Ellis, Aurora Ferrari, Carsten Fink, Luke Haggarty, Su Lin Han, Leora Klapper, Arvo Kuddo, Oscar Madeddu, William Mako, Varsha Marathe, Gerard McLinden, Richard Messick, Margaret Miller, Claudio Montenegro, Tatiana Nenova, Richard Newfarmer, Carmen Pages, Jose Manuel Palli, Vincent Palmade, John Panzer, Sue Rutledge, Jolyne Sanjak, Phil Schuler, Sevi Simavi, Warrick Smith, Peer Stein, Richard Stern, Stefano Stoppani, Uma Subramanian, Richard Symonds, Vijay Tata, Agata Waclawik, John Wilson and Luc De Wulf.

The full draft report was reviewed by Hormoz Aghdaey, Simon Bell, Harry Broadman, Philip Keefer, Steven Knack, Cornelis Kruk, Khalid Mirza, Anand Rajaram, Stefano Scarpetta, Sandor Sipos, Andrew Stone, Nigel Twose and Marilou Uy. We are grateful for comments and review provided by the World Bank Group's country teams.

The online service of the Doing Business database is managed by the Rapid Response Unit of the World Bank Group. The team was led by Suzanne Smith and comprised Vadim Gorbach, Graeme Littler, Vandana Mathur, Victor Robinson and Leila Search-Zalmai.

The report was made possible by the generous contribution of more than 3,500 lawyers, accountants, judges, business-people and public officials in 155 economies. Quotations in this report are from local partners unless otherwise indicated. The names of those wishing to be acknowledged individually are listed on the following pages and contact details are posted on the Doing Business website at http://www.doingbusiness.org.

#### GLOBAL. CONTRIBUTORS

BAKER & MCKENZIE

International Bar ASSOCIATION

Lex Mundi, Association OF INDEPENDENT LAW FIRMS (MEMBER FIRMS IDENTIFIED

PANALPINA

PRICEWATERHOUSECOOPERS

SDV INTERNATIONAL LOGISTICS

TRANSUNION INTERNATIONAL

#### ALBANIA

Genc Boga BOGA & ASSOCIATES

Victor Chimienti BOGA & ASSOCIATES

Sokol Elmazi

Boga & Associates

Kreshnik Spahiu CITIZEN ADVOCACY OFFICE

Andi Memi

Нохна, Мемі & Нохна

Shpati Hoxha Нохна, Мемі & Нохна

Spyridon Tsakalis

IKRP Rokas & Partners Shkelqim Kerluku

IKRP Rokas & Partners

Marsela Kokoshi IKRP ROKAS & PARTNERS

Elisa Stamo

IKRP ROKAS & PARTNERS

Merilda Nina

IKRP ROKAS & PARTNERS

Ina Aleksi Kalo & Associates Iola Giuzi KALO & ASSOCIATES

Anisa Rrumbullaku Kalo & Associates

Genci Krasniqi

KALO & ASSOCIATES Alban Caushi

KALO & ASSOCIATES Vilma Gjyshi

KALO & ASSOCIATES Loreta Peci

PRICEWATERHOUSECOOPERS

Laura Qorlaze PRICEWATERHOUSE COOPERS

Artur Asllani Studio Legale Tonucci

Robert Brugger PANALPINA WELTTRANSPORT GMBH

#### **ALGERIA**

Mourad Dubert CABINET D'ARCHITECT MOURAD Dubert

Adnane Bouchaib BOUCHAIB LAW FIRM

Nabiha Zerigui CABINET SAMIR HAMOUDA

Samir Hamouda CABINET SAMIR HAMOUDA

Mohamed El Amine Haddad GHELLAL & MEKERBA

Amine Ghellal, Esq. GHELLAL & MEKERBA

Mustapha Hamza HAMZALAW OFFICE

Yamina Kebir LAW OFFICE OF YAMINA KEBIR

Sid Ahmed Hasbellaou Maersk Logistics Algérie Spa

Fares Ouzegdouh MAERSK LOGISTICS ALGÉRIE SPA

Jérôme Le Hec LANDWELL & ASSOCIÉS

Gerard Morin Landwell & Associés

Dominique Rolland LANDWELL & ASSOCIÉS

Michel Lecerf LANDWELL & ASSOCIÉS

#### ANGOLA

Alexandre Do Rêgo Pinto Pegado

Alexandre Pegado Law Firm

Teresinha Lopes Faria de Bastos, Sebastião & LOPES

Fatima Freitas FATIMA FREITAS ADVOGADOS

Katila Machado

FÁTIMA FREITAS ADVOGADOS Nahary Cardoso

FÁTIMA FREITAS ADVOGADOS Jorge Leao Peres

NATIONAL BANK OF ANGOLA Judith De Fatima Dos Santos

Lima NATIONAL BANK OF ANGOLA

Douglas Pillinger PANALPINA

Pedro Calixto PRICEWATERHOUSE COOPERS

Iulian Ince PRICEWATERHOUSECOOPERS

Fernando Barros PRICEWATERHOUSE COOPERS

Avmeric Frisch SDV AMI ANGOLA - BOLLORE GROUP

#### ARGENTINA

Diego Turcato ALFARO ABOGADOS

Mariana Morelli Alfaro Abogados

Federico Augusto Brandt Alfaro Abogados

Juan Arocena Allende & Brea

Octavio Miguel Zenarruza Alvarez Prado & Asociados

Lisandro A. Allende Brons & Salas

Oscar Alberto del Rio CENTRAL BANK OF ARGENTINA

Mariano Carricart FORNIELES ABOGADOS

Ignacio Funes de Rioja Funes De Rioja & Asociados, MEMBER OF IUS LABORIS

Angelica Sola Marval, O'Farrell & Mairal\*

Ignacio L. Triolo Marval, O'Farrell & Mairal

Santiago Laclau Marval, O'Farrell & Mairal

Alejandro D. Fiuza Marval, O'Farrell & Mairal

Patricia Ruhman Seggiaro Marval, O'Farrell & Mairal

Alfredo Miguel O'Farrell Marval, O'Farrell & Mairal

Miguel P. Murray Murray, d'André, Isasmendi & Sirito de Zavalía

Sean McCormick Murray, d'André, Isasmendi & SIRITO DE ZAVALÍA

María Fraguas NICHOLSON Y CANO

Santiago Nicholson NICHOLSON Y CANO

Roberto Laterza ORGANIZACION VERAZ

Enrique Pugliano ORGANIZACION VERAZ

Ricardo Andia PANALPINA TRANSPORTES MUNDIALES S.A.

Axel Kreutzmann Panalpina Transportes MUNDIALES S.A.

Carlos Zima PRICEWATERHOUSECOOPERS

Andres M. Edelstein PRICEWATERHOUSE COOPERS

Ignacio Rodriguez PRICEWATERHOUSE COOPERS

Liliana Segade Quattrini, Laprida & ASOCIADOS

Iavier Valle Zavas URÍA & MENÉNDEZ

Vanesa Balda VITALE, MANOFF & FEILBOGEN

#### ARMENIA

Mher Grigoryan

Arsen Matikyan ALEATRANS ITD

Ashot Poghosyan ARAX CONSULTING GROUP

Thomas J. Samuelian Arlex International Ltd.

Artak Arzoyan CENTRAL BANK OF ARMENIA

Hakob Tadevosyan GRANT THORNTON AMYOT

Aram Poghosvan

GRANT THORNTON AMYOT Artashes F. Kakoyan

INVESTMENT LAW GROUP LLC Hayk Hovhannisyan

INVESTMENT LAW GROUP LLC Edward Mesropyan

JINJ Co. Suren Melikyan

KPMG ARMENIA Alan Kuchukyan

KPMG ARMENIA Arno Mosikvan

KPMG ARMENIA Tigran Serobyan KPMG ARMENIA

Ara Markosyan KPMG ARMENIA

Ashot Petrosyan MINISTRY OF TRADE AND ECONOMICAL DEVELOPMENT

Hayk Sahakyan STATE COMMITTEE OF THE REAL PROPERTY CADASTRE

Armen Ter-Tachatyan TER-TACHATYAN LEGAL AND BUSINESS CONSULTING

Mikayel Tovmassian Ter-Tachatyan Legal and BUSINESS CONSULTING

Artur Tunyan TUNYAN & ASSOCIATES

Maria Livinska **PRICEWATERHOUSE**COOPERS

Jorge Intriago PRICEWATERHOUSE COOPERS

Svetlana Bilvk PRICEWATERHOUSE COOPERS

## **AUSTRALIA**

David Cross Allens Arthur Robinson

Michael Quinlan ALLENS ARTHUR ROBINSON

Steven Fleming ALLENS ARTHUR ROBINSON

Sarah Bergin Allens Arthur Robinson Mark Pistilli

ATANASKOVIC HARTNELL Amelia Horvath Atanaskovic Hartnell Basil Sawczuk Australian Customs Service

Iane Wilson BAYCORP ADVANTAGE

John Lobban Blake Dawson Waldron

Paul James CLAYTON UTZ\*

Penny Grau CLAYTON UTZ Luke Nicholls CLAYTON UTZ.

Ron Schaffer CLAYTON UTZ

Christopher Davie CLAYTON UTZ Doug Jones AM

Lucinda Girdlestone

COWLEY HEARNE LAWYERS David Zwi

COWLEY HEARNE LAWYERS

David Buda COWLEY HEARNE LAWYERS

Petrea Draper COWLEY HEARNE LAWYERS

Greg Channell DEPARTMENT OF LANDS Des Mooney

DEPARTMENT OF LANDS Lyn Thomson

DEPARTMENT OF LANDS Peter Gemell EVANS & PECK Robert Riddell GADENS LAWYERS

Boris Hristovski GADENS LAWYERS

Andrew Smith MALLESONS STEPHEN JAQUES

Eric Herding PANALPINA WORLD TRANSPORT

Michael Croker

PRICEWATERHOUSE COOPERS Ann Previtera PRICEWATERHOUSE COOPERS

Lvnda Brumm PRICEWATERHOUSECOOPERS

Phil Rosser SYDNEY PORTS CORPORATION

## **AUSTRIA**

Irene Mandl AUSTRIAN INSTITUTE FOR SME RESEARCH

Christian Lettmayr AUSTRIAN INSTITUTE FOR SME RESEARCH

Walter Bornett Austrian Institute for SME Research

BINDER GRÖSSWANG RECHTSANWÄLTE Doris Buxbaum

Andreas Hable

BINDER GRÖSSWANG RECHTSANWÄLTE Johannes Barbist BINDER GRÖSSWANG

Rechtsanwälte

Tibor Fabian Binder Grösswang Rechtsanwälte

Georg Brandstetter Brandstetter Pritz & Partner

Alexander Klauser Brauneis, Klauser & Prandl

Gregor Maderbacher Brauneis, Klauser & Prandl

Thomas Trettnak
CERHA HEMPEL & SPIEGELFELD\*

Julian Feichtinger CERHA HEMPEL & SPIEGELFELD

Angela Zaffalon Cerha Hempel & Spiegelfeld

Benedikt Spiegelfeld CERHA HEMPEL & SPIEGELFELD

Martin Eckel Eiselsberg Natlacen Walderdorff Cancola

Georg Bahn
FRESHFIELDS BRUCKHAUS
DEDINGER

Edgar Langeder Frieders Tassul & Partner

Georg Tuppa

GRAF, MAXL & PITKOWITZ

Ferdinand Graf

GRAF, MAXI, & PITKOWITZ

Harald Heschl

KREDITSCHUTZVERBAND VON

Georg Schima Kunz Schima Wallentin, MEMBER OF IUS LABORIS

Wolfgang Messeritsch NATIONAL BANK OF AUSTRIA

Günther Horvàth Oppenheim ès Tàrsai, Freshfields Bruckhaus Dering

Robert Brugger
PANALPINA WELTTRANSPORT

Ernst Biebl
PRICEWATERHOUSECOOPERS

Friedrich Roedler
PRICEWATERHOUSECOOPERS

Peter Madl Schoenherr Rechtsanwaelte

Ulrike Langwallner SCHOENHERR RECHTSANWAELTE

Lothar Wachter WOLF THEISS

## AZERBAIJAN

Abbas Atakishi "Azleks" International Law Firm

Tahira Shokorova "AZLEKS" INTERNATIONAL LAW FIRM

Nadir Huseynbayov Agency for Support to the Development of Agricultural Private Section

Sergio Purin

Gunduz Karimov

BAKER & MCKENZIE

Daniel Matthews

BAKER & MCKENZIE

Abdullayev Sabit
BAKER & MCKENZIE

Natik Mamedov

BAKER & MCKENZIE

Farrukh Gassimov

BAKER BOTTS
Mark Rowley

BAKER BOTTS

Bakhtiyar Mammadov
BAKER BOTTS

Valery Sidnev BAKER BOTTS

Namik Novruzov
BM International LLC

Vadim Shneyer BM INTERNATIONAL LLC

Farhad Mirzayev BM International LLC

Kanan Safarov Ledingham Chalmers

Michael Walsh
LEDINGHAM CHALMERS

Aida Badalova LEDINGHAM CHALMERS

Ismayil Askerov LEDINGHAM CHALMERS

Elchin Hagverdiyev

LEDINGHAM CHALMERS

Rufat Aslanli National Bank of Azerbaijan

Arif Guliyev
PRICEWATERHOUSECOOPERS

Rizvan Gubiyev PricewaterhouseCoopers

Mushfig Aliyev
PRICEWATERHOUSECOOPERS

Bob Jurik PricewaterhouseCoopers

Vagif Ahmadov Salans Hertzfeld & Heilbronn Law Firm

Alum Bati SALANS HERTZFELD & HEILBRONN LAW FIRM

Farhad Hajizade Salans Hertzfeld & Heilbronn Law Firm

## BANGLADESH

Sohel Kasem A. Qasem & Co. / PricewaterhouseCoopers

Badrul Ahsan
A. Qasem & Co. /
PricewaterhouseCoopers

Jasim U. Ahmed
BANGLADESH CONTAINER LINES

Jasim Uddin Ahmad BANK OF BANGLADESH

Nasirud Doulah Doulah & Doulah Advocates

Shamsud Doulah Doulah & Doulah Advocates

A.B.M. Badrud Doulah

DOULAH & DOULAH ADVOCATES

Karishma Jahan Dr. Kamal Hossain & Associates Kamal Hossain Dr. Kamal Hossain & Associates

Ashfaq Amin Integrated Transportation Services Ltd. as agent of Panalpina

Halim Bepari
SUPREME COURT OF
BANGLADESH

M.D. Asadujjaman
SYED ISHTIAQ AHMED AND
ASSOCIATES

Amir-Ul Islam
THE LAW ASSOCIATES\*

Shamsul Hasan The Law Associates

Shirin Chaudhury
THE LAW ASSOCIATES

Mohammed Razack
THE LAW ASSOCIATES

Nahid Afreen THE LAW ASSOCIATES

Abdur Razzaq The Law Counsel

#### **BELARUS**

Alexander Korneiko

Ilya Latyshev
Apices Iuris

Anna T. Rusetskaya BelJurbureau

Vladimir G. Biruk Belorussian Community of Professionals in Crisis Management and Bankruptcy

Vassili I. Salei BOROVTSOV & SALEI

Alexander Botian BOROVTSOV & SALEI

Vasily Volozinets
Businessconsult Law Office

Galina Syromiadmikova DICSA International Group of Lawyers

Gennadiy Glinskiy DICSA INTERNATIONAL GROUP OF LAWYERS

Vitaliy Sevrukevich
DICSA INTERNATIONAL GROUP
OF LAWYERS

Olga Podverbnaya DICSA INTERNATIONAL GROUP

Igor Maziarchuk INSTAR LOGISTICS

Anastasia Bondar INSTAR LOGISTICS

Eugene Lazarenkov Law Company Trust

Ivan Zhiznevsky
MIKHEL AND PARTNERS

Kanstantsin Mikhel Mikhel and Partners

Ivan Alievich
MIKHEL AND PARTNERS

Andrei Baiko National Bank of the Republic of Belarus

Alexander Vasilevsky VALEX CONSULT Ekaterina Zabello VLASOVA AND PARTNERS

Maria Livinska
PRICEWATERHOUSECOOPERS

Svetlana Bilyk
PRICEWATERHOUSECOOPERS

Jorge Intriago
PRICEWATERHOUSECOOPERS

#### BELGIUM

Sophie Rutten ALLEN & OVERY

Louis-H. Verbeke ALLEN & OVERY

Dirk de Backer

Jan Van Celst
ALLEN & OVERY

Fannia Polet ALTIUS

Tom Vantroyen ALTIUS

Carl Meyntjens ASHURST

David Du Pont

Olivier Debray

Claeys & Engels, member of Ius Laboris

Isabelle De Stobberleir
Customs Administration of

Stephan Legein
CUSTOMS ADMINISTRATION OF
BELGIUM

Hugo Callens ELEGIS

Tim Roelans

Ludo Cornelis EUBELIUS ATTORNEYS

Alain Francois

Pamela R. Gonzales de Cordova LOYENS

Dheedene Lode Maersk Benelux

Hubert Andre-Dumont
McGuireWoods LLP

Didier Muraille National Bank of Belgium

Jean Philippe Lebeau PALAIS DE JUSTICE

Ivan Verougstraete
PALAIS DE JUSTICE

Frank Dierckx PricewaterhouseCoopers

Koen Cooreman
PRICEWATERHOUSE COOPERS
Aurore Mons delle Roche

PRICEWATERHOUSE COOPERS
Luc Legon

PRICEWATERHOUSE COOPERS
Bart Vanham
PRICEWATERHOUSE COOPERS

Pierrette Fraisse Service Public Federal Finances Leo Peeters

SIMMONS & SIMMONS

Sandrine Hirsch

SIMONT BRAUN

Steven de Schrijver VAN BAEL & BELLIS

Marie-Rose Roussety
WORLD CUSTOMS
ORGANIZATION

#### BENIN

Veronique Akankossi Duguenon CABINET D'AVOCATS AKANKOSSI-DUGUENON

Elisha Victoire

CABINET AGBANRIN-ELISHA

VICTOIRE

Alice Codjia-Sohouenou CABINET AGBANTOU SAIDOU

Saïdou Agbantou Cabinet Agbantou Saidou

Serge Pognon
CABINET D'AVOCATS A. POGNON

Agnes A. Campbell

CABINET D'AVOCATS CAMPELL &

Associes
Edgar-Yves Monnou
Cabinet Edgar-Yves Monnou

Rafikou Alabi CABINET MAÎTRE ALABI Zachari Baba Body

CABINET SPA BABA BODY QUENUM Luc-M. C. Gnacadja IMOTEPH

Jacques Migan

JACQUES MIGAN LAW FIRM

Jean Sourou Agossou Ordre National des Architectes et Urbanistes

Hans De Lille SAGA BENIN S.A. Jacques Chareyre

FIDAFRICA /
PRICEWATERHOUSECOOPERS
Dominique Taty

FIDAFRICA /
PRICEWATERHOUSE COOPERS
Edouard Messou
FIDAFRICA /

PRICEWATERHOUSECOOPERS
Denis Cordel
BOLLORÉ DTI - SDV

Jean Marcel Gariador BOLLORÉ DTI - SDV

François Nare Centrale des Risques de L'Union Monétaire Ouest Africaine

## BHUTAN

Tshering Dorji
UNITED GROUP

AGENT

Prakash Rasaily CITY LEGAL UNIT

N. B. Gurung DHL/Global Packers Forwarders and Clearing

Sonam P. Wangdi Ministry of Trade & Industry Dawa Sherpa SHERPA CONSULTANCY

#### BOLIVIA

Pablo Ybarnegaray Ponce BOLIVIAN CUSTOMS

Milenka Saavedra Muñoz BUFETE AGUIRRE

Carolina Aguiree Urioste Bufete Aguirre

Fernando Aguirre Bufete Aguirre

Carlos Ferreira C.R. & F. ROJAS\*

Diego Rojas C.R. & F. ROJAS

Alejandra Bernal Mercado C.R. & F. ROIAS

Paula Bauer Velasco C.R. & F. ROJAS

Fernando Roias C.R. & F. ROJAS

Sandra Salinas C.R. & F. ROJAS

Manfredo Kempff C.R. & F. ROJAS

María Eugenia Antezana V. Criales, Urcullo & Antezana

Iose A. Criales Criales, Urcullo & Antezana

Jaime Urcullo Reyes Criales, Urcullo & Antezana

Adrián Barrenechea Bazoberry

CRIALES, URCULLO & ANTEZANA Jorge Subirana Castellos

ENTIDAD DE SERVICIOS DE INFORMACIÓN ENSERBIC S.A.

Francisco Bollini Roca GUEVARA & GUTIÉRREZ S.C. SERVICIOS LEGALES

Primitivo Gutiérrez Guevara & Gutiérrez S.C. Servicios Legales

Renato Goitia Machicado HERMES GROUP

Mariana Pereira Nava INDACOCHEA & ASOCIADOS

Ricardo Indacochea San Martin

INDACOCHEA & ASOCIADOS

Ana Maria Luna Yañez INDEPENDENT

Jorge Paz Infocenter

Miguel Angel Jemio Moreno-Baldivieso

Rodrigo Garrón Moreno-Baldivieso

Maria Cecilia Agreda Gómez MORENO-BALDIVIESO

Miguel Vertiz

PRICEWATERHOUSE COOPERS Fabian Rabinovich

PRICEWATERHOUSE COOPERS

Liliana Ching PricewaterhouseCoopers

Cintya Burgoa PRICEWATERHOUSECOOPERS A. Mauricio Torrico Galindo OUINTANILLA & SORIA

Sergio Salazar-Machicado Salazar & Asociados, Soc.

Enrique Hurtado SUPERINTENDENCY OF BANKS AND FINANCIAL ENTITIES

#### **BOSNIA AND** HERZEGOVINA

Robert Brugger PANALPINA WELTTRANSPORT GMBH

Kerim Karabdic Advokati Salih & Kerim KARABDIC

Branko Maric Branko & Vladimir Maric

Nedzida Salihovic-Whalen DLA WEISS-TESSBACH

Emir Kovačevič EMIR KOVACEVIC LAW FIRM

Kemal Jogic FEDERAL MINISTRY OF LABOUR AND SOCIAL POLICY

Tom Kyriakopoulos IKRP ROKAS & PARTNERS

Emina Adembegovic IKRP ROKAS & PARTNERS

Mira Todorovic-Symeonidis IKRP ROKAS & PARTNERS

Selver Zaimovic LANSKY & PARTNER ATTORNEYS

Nikola Jankovic Lansky, Ganzger & Partner

Bojana Tkalcic-Dulic LAWYERS' OFFICE TKALCIC-DULIC & PREBANIC

Adnan Hrenovica LRC CREDIT BUREAU

Senada Havic LRC CREDIT BUREAU

Ruzica Topic RUZIKA TOPIC

Katerina Carceva PRICEWATERHOUSECOOPERS.

Rudi Lazarevski PRICEWATERHOUSE COOPERS

## **BOTSWANA**

Angelica Waibale-Muganga ARMSTRONGS ATTORNEYS'

Neill Armstrong ARMSTRONGS ATTORNEYS

S. A. Ziga

Armstrongs Attorneys

Kwadwo Osei-Ofei ARMSTRONGS ATTORNEYS

Sharon Quansah Chibanda, Makgalemele & COMPANY

Mercia Makgalemele CHIBANDA, MAKGALEMELE & COMPANY

Elizabeth Macharia Chibanda, Makgalemele & COMPANY

Outule Bale KNIGHT FRANK Colin McVev LANDELOW SOLUTIONS (PTY)

Edward W. Fashole-Luke II Luke & Associates

Akheel Iinabhai MAGANG & COMPANY

Nigel Haynes MANICA BOTSWANA (PTY) LTD.

Claude Mojafi MINISTRY OF LABOUR AND HOME AFFAIRS

T.M Bakwena MINISTRY OF LABOUR AND HOME AFFAIRS

Max Gunasekera PRICEWATERHOUSE COOPERS

Uttum Corea PRICEWATERHOUSECOOPERS

Mark Badenhorst PRICEWATERHOUSE COOPERS

Thata Tshukudu ROSCOE BONNA VALUERS

Alfred Ngowi University of Botswana

Victor Mesquita Manica Africa

#### BRAZIL

Esther Jerussalmy Araujo e Policastro

Alvir Alberto Hoffman BANCO CENTRAL DO BRASIL

Rodrigo Matos CARGO LOGISTICS DO BRASIL

Iulia Dinamarco DEMAREST E ALMEIDA -ADVOGADOS

Maria Lucia Silva Mauricio Costa Demarest e Almeida -

Advogados Nadine Baleeiro Teixeira

Demarest e Almeida -ADVOGADOS

Karina Romano Demarest e Almeida -Advogados

Monica Arruda de Toledo Piza Demarest e Almeida -Advogados

Isabel Franco Demarest e Almeida -Advogados

Altimiro Boscoli Demarest e Almeida -Advogados

Eliane Ribeiro Gago Duarte Garcia, Caselli Guimarães e Terra ADVOGADOS

Silvia Poggi de Carvalho Duarte Garcia, Caselli Guimarães e Terra ADVOGADOS

Duarte Garcia Duarte Garcia, Caselli Guimarães e Terra ADVOGADOS

Heloisa Bonciani Nader di Cunto Duarte Garcia, Caselli Guimarães e Terra ADVOGADOS

Pedro Vitor Araujo da Costa ESCRITORIO DE ADVOCACIA GOUVÊA VIEIRA

Thomas Benes Felsberg FELSBERG E ASSOCIADOS

Andrea Acerbi FEISBERG E ASSOCIADOS

Beatriz Ryoko Yamashita Fischer & Forster ADVOGADOS

Rui Ramos de Oliveira Intercarrier - Transporte Internacional Ltda.

Caio Iulius Bolina LAZZARESCHI ADVOGADOS

Cássio Mesquita Barros MESQUITA BARROS ADVOGADOS, MEMBER OF IUS LABORIS

Ioao Montandon Borges MONTANDON BORGES Advocacia e Consultoria

Cacilda Pedrosa Vieira NASCIMENTO IMOVEIS

Laercio Nascimento NASCIMENTO IMOVEIS

Marcus Harwardt PANALPINA LTDA.

Josef Zech PANALPINA LTDA.

Carlos Iacia

PRICEWATERHOUSECOOPERS Leonardo Soares de Oliveira Secretaria de Inspecao do

Tania Mara Coelho de Almeida Costa Secretaria de Inspecao do TRABALHO

Ricardo Loureiro SERASA S.A.

Paulo Sergio Vaz Pedro TRANSCARGO INTERNACIONAL

Marcos Tiraboschi VEIRANO ADVOGADOS ASSOCIADOS

Flavia Bailone Marcilio VEIRANO ADVOGADOS ASSOCIADOS

Maria Fernanda Pecora VEIRANO ADVOGADOS ASSOCIADOS

Andrea Oricchio Kirsh Viseu, Castro, Cunha e Oricchio Advogados

Adriano Borges VISEU, CASTRO, CUNHA E ORICCHIO ADVOGADOS

Andrea Francolin VISEU, CASTRO, CUNHA E ORICCHIO ADVOGADOS

Andrea Pulici Viseu, Castro, Cunha e ORICCHIO ADVOGADOS

#### **BULGARIA**

Dessislava Loukarova ARSIV. NATCHEV. GANEVA

Vladimir Natchev ARSIV, NATCHEV, GANEVA

Yordan Naydenov BORISLAV BOYANOV & CO.

Georgi Kalinov BORISLAV BOYANOV & CO. Jordan Manahilov BUIGARIAN NATIONAL BANK

George Dimitrov Dimitrov, Petrov & Co.

Kalina Tchakarova Djingov, Gouginski, KYUTCHUKOV & VELICHKOV

Marius A. Velichkov

Djingov, Gouginski, Kyutchukov & Velichkov Stefaniya Nikolova

DJINGOV, GOUGINSKI, KYUTCHUKOV & VELICHKOV Stephan Kvutchukov Diingov, Gouginski,

Kyutchukov & Velichkov Jasmina Uzova DJINGOV, GOUGINSKI,

KYUTCHUKOV & VELICHKOV Alexander Georgiev Dobrev, Kinkin, Lyutskanov & PARTNERS

Darina Oresharova

EXPERIAN-SCOREX BULGARIA Dimitar Danailov

Georgiev, Todorov & Co. Alexander Pachamanov

Georgiev, Todorov & Co. Marina Marinova Georgiev, Todorov & Co.

Bogdan Drenski Georgiev, Todorov & Co.

Stefan Tzakov Kambourov & Partners

Dessislava Fessenko KAMBOUROV & PARTNERS

Polina Ganeva Landwell Bulgaria

Ivan Markov Lega InterConsult - Penkov, Markov and Partners\*

Svetlin Adrianov LEGA INTERCONSULT - PENKOV,

MARKOV AND PARTNERS Vladimir Penkov LEGA INTERCONSULT - PENKOV, Markov and Partners

Svilen Todorov LEGACOM ANTOV & PARTNERS

Totju Mladenov MINISTRY OF LABOUR AND SOCIAL POLICY

Irina Tsvetkova PRICEWATERHOUSE COOPERS

Krasimir Merdzhov PRICEWATERHOUSE COOPERS

Mina Kapsazova PRICEWATERHOUSE COOPERS Ginka Iskrova

PRICEWATERHOUSECOOPERS Radostina Krasteva PRICEWATERHOUSE COOPERS

Nikolai Bozhilov Unimasters Logistics Group

## **BURKINA FASO**

Hamidou Savadogo CABINET D'AVOCATS HAMIDOU SAVADOGO

Marie Ouedraogo Barreau du Burkina Faso Barthélémy Kere CARINET D'AVOCATS Barthélémy Kere

Titinga Frédéric Pacere CABINET D'AVOCATS TITINGA FREDERIC PACERE

Jean-Pierre Bassole CABINET D'AVOCATS TITINGA Frederic Pacere

Mamadou Savadogo CABINET D'AVOCATS MAMADOU Savadogo

Farima Diarra CABINET FARIMA DIARRA

Anna T. Ouattara-Sory CABINET MAÎTRE PAULÎN Salambéré

Dieudonne Bonkoungou CABINET OUEDRAOGO & BONKOUNGOU

Oumarou Ouedraogo CABINET OUEDRAOGO & BONKOUNGOU

Evelyne Mandessi Bell CABINET OUEDRAOGO & BONKOUNGOU

Gilles Yameogo CABINET YAMEOGO

Ignace Sawadogo CICAD

Bernardin Dabire Dabire Sorgho & Toe

Frank Didier Toe Dabire Sorgho & Toe

Barterlé Mathieu Some LAWYER

Thierry Compaore Ordre National des Architectes du Burkina Faso

Messan Lawson SNTB SAGA - BOLLORE GROUP

Bouba Yaguibou Yaguibou & Yanogo

Jacques Chareyre FIDAFRICA / PRICEWATERHOUSECOOPERS

Dominique Taty FIDAFRICA / PricewaterhouseCoopers

Edouard Messou FIDAFRICA / PRICEWATERHOUSECOOPERS

Denis Cordel Bolloré DTI - SDV

Jean Marcel Gariador BOLLORÉ DTI - SDV

#### **BURUNDI**

François Nyamoya CABINET D'AVOCATS FRANÇOIS Nyamoya

Gabriel Sinarinzi CABINET D'AVOCATS GABRIEL SINARINZI

Yves Ntivumbura Banque de la République du BURUNDI

Severin Kagabo Banque de la République du Burundi

Rubeva Willy Barreau du Burundi Anatole Miburo CABINET ANATOLE MIBLIRO

Tharcisse Ntakivica CABINET THARCISSE NTAKIYICA

Fabien Segatwa Etude Maître Segatwa

Sylvestre Banzubaze S&P BANZUBAZE - CABINET D'AVOCATS

Salvator Sindayihebura SDV Transami - Groupe BOLLORE

Antoine Ntisigana SODETRA LTD.

Denis Cordel Bolloré DTI - SDV

Jean Marcel Gariador Bolloré DTI - SDV

#### **CAMBODIA**

Seakirin Neak B.N.G. - ADVOCATES & SOLICITORS

Narvth H Hem B.N.G. - ADVOCATES & SOLICITORS

Ouk Rv BOU NOU OUK & PARTNERS

Rot Mony Rath CAMBODIAN CONSTRUCTION WORKERS TRADE UNION

Tyseng Ly DFDL MEKONG LAW GROUP

Esther Lau DFDL MEKONG LAW GROUP

Edward Nicholas

DFDL MEKONG LAW GROUP Avy Kong Putheavy Dirksen Flipse Doran & Le

Rany Chung FIDES SERVICES CAMBODIA

David King KPMG CAMBODIA

Ham Phea

MINISTRY OF LABOR AND Vocational Training

Iean Loi PRICEWATERHOUSECOOPERS

Ngov Chong
PRICEWATERHOUSECOOPERS

Richard Irwin PRICEWATERHOUSECOOPERS

Denora Sarin SARIN & ASSOCIATES

Matthew Rendall SCIARONI & ASSOCIATES

Christine Soutif

Janvibol Tip TIP & PARTNERS

Ang Udom UDOM LAW CHAMBERS

#### **CAMEROON**

Roland Abeng ABENG LAW FIRM

Jean Aimet Kounga ABENG LAW FIRM

Idrissou BEAC - HEADQUARTERS Pierre Talom BEAC - HEADQUARTERS

Emmanuel Ekobo CABINET EKOBO

Isabelle Fomukong CABINET FOMUKONG

Pierre Henri Makon Cabinet Pierre Henri Makon (MAPIH - CONSEIL)

Ernestine Mbong Samba ETA BESONG LAW CHAMBERS

D. Etah Akoh Etah-Nan & С. Société D'AVOCATS, BARRISTERS & SOLICITORS

Jean-Jacques Kotto GAA - GROUPEMENT D'ARCHITECTES AFRICAINS

**Jacques Kuete** GENERAL ADMINISTRATION OF CUSTOMS

Feh H. Baaboh HENRY SAMUELSON & CO.

Paul Jing JING & PARTNERS David Boyo

IING & PARTNERS Kumfa Jude Kwenyui

JURIS CONSUL LAW FIRM Uffe Doessing Andreasen

MAERSK CAMEROUN SA Christian O'Jeanson

Maersk Cameroun SA

Tognia Djanko Ordre National des ARCHITECTES DU CAMEROUN

Buergi Marcel Panalpina World Transport

Eric Melet SDV CAMEROON

Jacques Charevre FIDAFRICA / ERS

#### CANADA

Leonid Gorelik Baker & McKenzie

Pamela S. Hughes Blake, Cassels & Graydon\*

Paul Schabas

BLAKE, CASSELS & GRAYDON

Courtney Harris Blake, Cassels & Graydon

Erica Young Blake, Cassels & Graydon

Jason Koskela

Blake, Cassels & Graydon Dera Nevin

Blake, Cassels & Graydon

David Epstein GARDINER ROBERTS

Yoine Goldstein Goldstein Flanz & Fishman

David Bish GOODMANS LLP

Jay A. Carfagnini GOODMANS LLP

Mathias Link HEENAN BLAIKIE LLP, MEMBER OF IUS LABORIS

John Craig HEENAN BLAIKIE LLP, MEMBER OF IUS LABORIS

Gian Fortuna KENAIDAN CONTRACTING LTD.

Paul Avis McMillan Binch LLP

Shelley Munro Osler, Hoskin & Harcourt LLP

Susan Clifford OSLER, HOSKIN & HARCOURT

Michael Davies OSLER, HOSKIN & HARCOURT

Uwe Wicke PANALPINA IND.

Richard Marcovitz PRICEWATERHOUSE COOPERS

Michael S. Bondy PRICEWATERHOUSECOOPERS

Grace Lee

PRICEWATERHOUSECOOPERS

Larry Chapman PRICEWATERHOUSECOOPERS

Melanie N. Laskey Pricewaterhouse Coopers

Heather Paterson SHIBLEY RIGHTON LLP

Harris M. Rosen SHIBLEY RIGHTON LLP

Karen Grant TransUnion

#### CENTRAL AFRICAN REPUBLIC

Pierre Talom BEAC - HEADQUARTERS

Jean Noel Bangue

Sylvia Pauline Yawet-Kengueleoua Barreau de la République CENTRAFRICAINE

Maurice Dibert- Dollet Ministère de la Justice, Maître Ndengou

Emile Bizon NICOLAS TIANGAYE LAW FIRM

Noel Kelembho SDV CENTRAFRIQUE - GROUPE

Denis Cordel SDV CENTRAFRIQUE - GROUPE

Jean Marcel Gariador SDV Centrafrique - Groupe BOLLORE

## CHAD

Pierre Talom BEAC - HEADQUARTERS

Nathé Amady BAKER & MCKENZIE, WONG &

Thomas Dingamgoto CABINET THOMAS DINGAMGOTO

Jacques Chareyre FIDAFRICA / PRICEWATERHOUSECOOPERS

Matthias Hubert FIDAFRICA / PRICEWATERHOUSECOOPERS Gerard Leclaire INGÉNIERIE & ARCHITECTURE

Charles Ngueyara Moscow InterBank Currency Exchange

Bechir Madet OFFICE NOTARIAL

Sobdibe Zoua SCI PADARE

#### CHILE

Alfonso Reymond Larrain ALDUNATE Y CIA ABOGADOS

Fernando Jamarne ALESSANDRI & COMPAÑÍA

Camilo Cortés

Alessandri & Compañía Andrés Jana Linetzky

Alvarez, Hinzpeter, Jana & VALLE

Leon Larrain BAKER & MCKENZIE

Cristián Boetsch Baker & McKenzie

Eduardo Torreti BARROS COURT & CORREA

Daniela Peña Fergadiott BARROS COURT & CORREA

Miguel Capo Valdez BESALCO S.A.

Claudio Ortiz Tello BOLETIN COMERCIAL

Carmen Paz Cruz Lozano CAMARA CHILENA DE LA CONSTRUCCION

Fernando Echeverria Camara Chilena de la CONSTRUCCION

Alejandra Mejía G.

CAREY Y CIA LAW FIRM Ricardo Escobar

CAREY Y CIA LAW FIRM Jeronimo Carcelen Cariola Diez Perez-Copatos

& CIA Sebastian Obach CARIOLA DIEZ PEREZ-COPATOS

er CIA Juan Pablo Matus

CARIOLA DIEZ PEREZ-COPATOS Juan Esteban Montero CARIOLA DIEZ PEREZ-COPATOS

& CIA Felipe Ossa

CLARO & CIA.\* Cristian Eyzaguirre

CLARO & CIA. Ricardo Riesco CLARO & CÍA.

Edmundo Rojas García Conservador de Bienes Raices DE SANTIAGO

Silvio Figari Napoli DATABUSINESS

María Ester Feres Nazarala Dirección del Trabajo, Ministerio del Trabaio y de Previsión Social

Jimena Bronfman Guerrero, Olivos Novoa y Errazuriz

Sebastián Yunge Guerrero, Olivos Novoa y ERRAZURIZ

Diego Ramirez PANALPINA CHILE

Sebastian Diaz PRICEWATERHOUSECOOPERS

María Eugenia Sandoval Gouet

PRICEWATERHOUSE COOPERS

Roberto Carlos Rivas PRICEWATERHOUSE COOPERS

Hector Carrasco Reyes Superintendencia de Bancos e Instituciones Financieras

Enrique Benitez Urrutia URRUTIA & CIA

Jorge Benitez Urrutia URRUTIA & CIA

Juan Eduardo Palma Jr. VIAL Y PALMA ABOGADOS

Martín del Río VIAL Y PALMA ABOGADOS

## **CHINA**

Rico Chan Baker & McKenzie

Brian Barron BAKER & MCKENZIE

Alexander Gong Baker & McKenzie

Wei Lei CHEN & CO.

Ye Hong Coudert Brothers - Beijing

COUDERT BROTHERS - BEIJING

Han Shen DAVIS POLK & WARDWELL

Li Wang DEHENG LAW OFFICE

Kejun Guo DeHeng Law Office

He Iun DEHENG LAW OFFICE

Hongli Ma JUN HE LAW OFFICE\*

Li Leon JUN HE LAW OFFICE

Linfei Liu JUN HE LAW OFFICE

Yingdong Wang JUN HE LAW OFFICE

Jin Zhong JUN HE LAW OFFICE

Yanjua Rebecca Chao JUN HE LAW OFFICE

Tianpeng Wang KING AND WOOD PRC LAWYERS

Harry Duprey

KING AND WOOD PRC LAWYERS Hanzhou Huang

KONFILL SHIPPING CO. LTD.

Rocky Qian Lehman, Lee & Xu

Edward E. Lehman Lehman, Lee & Xu

MAERSK (CHINA) SHIPPING CO. LTD., XIAMEN BRANCH

Ive Van Nuffelen PANALPINA CHINA LTD.

Zhang Hongsheng PEOPLE'S BANK OF CHINA

Xiaochuan Yang PRICEWATERHOUSECOOPERS

Rex Chan PRICEWATERHOUSE COOPERS

Maggie Jiang PRICEWATERHOUSE COOPERS

Cassie Wong PRICEWATERHOUSECOOPERS

Sharon Wang THROUGHWAY LOGISTICS (SHANGHAI) CO. LTD.

#### **COLOMBIA**

Juan Pablo Moreno-Piñeros BRIGARD & URRUTIA\*

Carlos Urrutia Ir. BRIGARD & URRUTIA

Bernardo Salazar Brigard & Urrutia

Pablo Barraquer-Uprimny BRIGARD & URRUTIA

Carlos Fradique-Méndez Brigard & Urrutia

Carlos Umaña BRIGARD & URRUTIA

Margarita Llorente BRIGARD & URRUTIA

Dario Cardenas Navas CARDENAS & CARDENAS

Gabriela Mancero CAVELIER ABOGADOS

Natalia Tobón CAVELIER ABOGADOS

Leonardo Calderón Colegio de Registradores de INSTRUMENTOS PÚBLICOS DE COLOMBIA

Juan Pablo Ortiz Bravo COLOMBIAN CUSTOMS

Juan Manuel Villaveces Hollmann Computec - DataCrédito

Ignacio Durán COMPUTEC - DATACRÉDITO

Paula Samper Salazar GÓMEZ-PINZÓN ABOGADOS

Patricia Arrázola Bustillo GOMEZ-PINZON LINARES Samper Suarez Villamil

Felipe Sandoval Villamil GOMEZ-PINZON LINARES Samper Suarez Villamil

Iinni Pastrana José Lloreda Camacho & Co.

Enrique Alvarez José Lloreda Camacho & Co.

Gustavo Tamayo JOSÉ LLOREDA CAMACHO & CO.

Santiago Gutiérrez JOSÉ LLOREDA CAMACHO & CO.

Mónica Rolong IOSÉ LLOREDA CAMACHO & CO.

Camilo Cortés Guarín LEWIN & WILLS, ABOGADOS

Luis E. Nieto NIETO & CHALELA ABOGADOS Olga Lucia Ruiz PANALPINA S A

Rodrigo Prieto Martinez Pinilla, González & Prieto

Felipe Arbouin

Pinilla, González & Prieto

Carlos Felipe Pinilla Acevedo PINILLA, GONZÁLEZ & PRIETO

Carlos Lafaurie PRICEWATERHOUSE COOPERS

Jean Pierre Lenaerts PRICEWATERHOUSE COOPERS

Javier Gonzalez PRICEWATERHOUSE COOPERS

Lucero Rodriguez PRICEWATERHOUSECOOPERS

Antonio Jose Lafaurie

Juan Carlos Rocha Prieto & Carrizosa S.A.

Felipe Cuberos Prieto & Carrizosa S.A.

McKenzie

Cristina Rueda RAISBECK, LARA, RODRIGUEZ & Rueda affiliate of Baker &

Jorge Lara Raisbeck, Lara, Rodriguez & Rueda affiliate of Baker & McKenzie

Gustavo Flores SOCIEDAD PORTUARIA REGIONAL DE CARTAGENA

Jaime Robledo-Vasquez Zuleta Suarez Araque & JARAMILLO ABOGADOS

Gustavo Suárez Camacho Zuleta Suarez Araoue & JARAMILLO ABOGADOS

#### CONGO, DEM. REP.

G. Le Dourain AGETRAF SDV RD CONGO GROUPE BOLLORÉ

R. Rigo GTS Express

Babala Man Gala GTS EXPRESS

Paul Kabongo Tshibangu CABINET PAUL KABONGO

David Guarnieri FIDAFRICA / PRICEWATERHOUSE COOPERS

Jacques Chareyre FIDAFRICA / PRICEWATERHOUSECOOPERS

Leon Nzimbi FIDAFRICA / PRICEWATERHOUSE COOPERS

Fabienne De Greef CABINET D'AVOCATS FABIENNE DE GREEF

Bernard Claude Cabinet de Maître Mbu Ne

Jean Claude Mbaki Siluzaku CABINET MBAKI ET ASSOCIÉS

Marie-Antoinette Mbombo Ngoyi CABINET MBOMBO

Louman Mpoy CABINET ML & A Jacques Munday CABINET NTOTO

Ambroise Kamukuny Cabinet Tshibangu et ASSOCIES

Lambert S. Djunga DIUNGA & RISASI

#### CONGO, REP.

Philippe Jarry SAGA CONGO - BOLLORE GROUP

Denis Cordel SDV - Bolloré DTI Iean Marcel Gariador SDV - BOLLORÉ DTI

Jean Petro CABINET D'AVOCATS JEAN PETRO

Jean-Philippe Esseau CABINET ESSEAU

Gerard Devillers CABINET GERARD DEVILLERS

Françoise Mpongo CABINET MPONGO

#### **COSTA RICA**

Silvia Chacon Bolanos Alfredo Fournier & ASOCIADOS

Carlos Ayon Lacayo Alfredo Fournier & ASOCIADOS

Octavio Fournier Alfredo Fournier & ASOCIADOS

Alfredo Fournier Beeche ALEREDO FOURNIER & ASOCIADOS

Roger Petersen ALLIANCE LAW GROUP, SRL

Luis Manuel Castro BLP AROGADOS Mariano Jimenez

BLP ABOGADOS Eduardo Calderón

BUFETE FACIO & CAÑAS Manuel Gonzalez Sanz BUFETE FACIO & CAÑAS

Rodrigo Oreamuno BUFETE FACIO & CAÑAS

Kathva Arava BUFETE FACIO & CAÑAS

Tomás F. Guardia BUFETE FACIO & CAÑAS

Alejandro Bettoni Traube Doninelli & Doninelli -ASESORES JURÍDICOS ASOCIADOS

Mario Quintana Doninelli & Doninelli -ASESORES JURÍDICOS ASOCIADOS

Frederico Peralta FACIO & CAÑAS\*

Carlos Urrego Silva Industrias Safran SA

Daniel de LaGarza J. DE CANO ESTUDIO LEGAL

Walter Anderson Salomons JAPDEVA - PORT LIMON

Abraham Stern LEXINCORP

Ivannia Méndez Rodríguez Oller Abogados

Adrián Obando Agüero Oller Abogados

Pedro Oller Oller Abogados

Freddy Fachler Раснесо Сото

Alejandro Antillon Раснесо Сото Ramon Ortega

PRICEWATERHOUSE COOPERS Aleiandro Fernandez

PRICEWATERHOUSE COOPERS Victor Andrés Gómez

PRICEWATERHOUSE COOPERS Ludovino Colón Sánchez PRICEWATERHOUSE COOPERS

Dagoberto Sibaja Morales REGISTRO NACIONAL DE COSTA RICA

Eduardo Montoya Solano Superintendencia General de ENTIDADES FINANCIERAS

Luis Monge Sancho TELETEC

Mainor Quesada TELETEC

Alex Grossmann PANALPINA

#### COTE D'IVOIRE

Patricia N'guessan CABINET JEAN-FRANÇOIS CHAUVEAU

Jean-François Chauveau Cabinet Jean-François CHAUVEAU

Nadia Vanie CABINET N'GOAN, ASMAN & Associés

Georges N'Goan CABINET N'GOAN, ASMAN &

Jean-Pierre Elisha ELISHA & ASSOCIÉS

Nathalie Assou ELISHA & ASSOCIÉS

Colette Kacoutie FADIKA-DELAFOSSE-KACOUTIE ANTHONY

Simon Silue Dognima FADIKA-DELAFOSSE-KACOUTIE ANTHONY

Jacques Chareyre FIDAFRICA / PRICEWATERHOUSECOOPERS

FIDAFRÎCA / PRICEWATERHOUSECOOPERS Edouard Messou

Dominique Taty

FIDAFRICA / PRICEWATERHOUSE COOPERS Alice Anthony-Diomande M. Fadika-Delafosse, K.

FADIKA ET C. KACOUTIÉ Fadika Karim M. Fadika-Delafosse, K. Fadika et C. Kacoutié

Léon Désiré Zalo MINISTÈRE D'ETAT, MINISTÈRE DE L'AGRICULTURE

Jerome Beseme SAGA CI

Ghislane Moise - Bazie SCPA KONATE, MOISE-BAZIE & KOYO

Gerard Kone Dogbenin SCPA Nambeya-Dogbemin et Associés

Denis Cordel BOLLORÉ DTI

Jean Marcel Gariador BOLLORÉ DTI

François Nare Centrale des Risques de L'Union Monétaire Ouest Africaine

#### **CROATIA**

Robert Brugger
PANALPINA WELTTRANSPORT
GMBH

Stefan Stockinger WOLF THEISS

Zoran Bohacek Croatian Banking Association

Dunja Hitrec

Eugen Zadravec Eugen Zadravec Law Firm

Marijan Hanzekovic Hanzekovic & Radakovic\*

Lidija Hanzek HROK

Stefanija Cukman JURIC LAW OFFICES

Sanja Juric Juric Law Offices

Marija Haramija Korper & Haramija

Irina Jelcic Hüsein LAW FIRM HANZEKOVIC, RADAKOVIC & PARTNERS

Hrvoje Vidan Law Office Vidan, in Cooperation with Wolf

Zvonko Nogolica Law Offices Nogolica

Fran Marovic Ministry of Economy, Labour and Entrepreneurship

Zlatko Grabar Ministry of Finance

Margita Kis POROBIJA & POROBIJA LAW FIRM

Iva Torik Porobija & Porobija Law Firm

Sanja Porobija

Porobija & Porobija Law Firm

Iain McGuire
PRICEWATERHOUSECOOPERS

Tatjana Arapinac
PRICEWATERHOUSECOOPERS

Gordan Rotkvič

PRICEWATERHOUSECOOPERS

Ivo Bijelič
PRICEWATERHOUSECOOPERS

Mirna Kette
PRICEWATERHOUSECOOPERS

Ana Sihtar Sihtar Attorneys at Law

Lidija Stopfer

VUKMIR LAW OFFICE

Tarja Krehic-Duranovic
WOLF THEISS

Bojan Fras Žurič i Partneri

Ivan Vukas Žurič i Partneri

Beata Glinska Kovac Žurič i Partneri

#### **CZECH REPUBLIC**

Miroslava Kybalova

Ambruz & Dark advokati

v.o.s.

Libor Basl
BAKER & MCKENZIE

Andrea Korpasova Baker & McKenzie

Jana Muchyova

BAKER & MCKENZIE

Petr Kucera CCB - CZECH BANKING CREDIT BUREAU

Jarmila Musilova CZECH NATIONAL BANK

Jörg Nürnberger DLA WEISS-TESSBACH

Vít Horáček GLATZOVÁ & Co. LAW OFFICES

Katerina Włodarczykova GLATZOVÁ & Co. LAW OFFICES PRAGUE

Růžena Trojánková LINKLATERS & ALLIANCE

Ludek Vrána Linklaters & Alliance

Martina Pavelkova
PANALPINA CZECH S.R.O.

Robert Brugger PANALPINA WELTTRANSPORT GMBH

Vladimir Ambruz PETERKA & PARTNERS V.O.S.

Pavla Prikrylova
PETERKA & PARTNERS V.O.S.

Gabriela Hájková PETERKA & PARTNERS V.O.S.

Jiri Cerny PETERKA & PARTNERS V.O.S.

David Hora
PRICEWATERHOUSECOOPERS

Tomas Liptak

PRICEWATERHOUSECOOPERS
Lenka Mrazova

PRICEWATERHOUSE COOPERS
Stephen B. Booth

Stephen B. Booth

PRICEWATERHOUSECOOPERS

Martin Divis
PRICEWATERHOUSECOOPERS

Natasa Randlová Procházka Randl Kubr,\* member of Ius Laboris

Sarka Jandova Procházka Randl Kubr, member of Ius Laboris

Jarmila Hanzalova Procházka Randl Kubr, member of Ius Laboris

Daniel Rosicky Procházka Randl Kubr, member of Ius Laboris Jarmila Bilkova Procházka Randl Kubr, member of Ius Laboris

Dagmar Novakova Procházka Randl Kubr, member of Ius Laboris

Zdenek Rosicky SQUIRE, SANDERS & DEMPSEY

Michal Koranda VEIMELKA & WÜNSCH

Erik Steger WOLF THEISS

#### DENMARK

Ole Borch
BECH-BRUUN DRAGSTED LAW
FIRM

Ulla Trolle Central Customs and Tax Administration

Jonas Bøgelund Gorrissen Federspiel Kierkegaard

Mogens Ebeling
IONAS BRUUN

Christian Andersen JONAS BRUUN

Christian Guldmann KROMANN REUMERT\*

Louise Krarup Simonsen Kromann Reumert

Mette Hedelund Thomasen

KROMANN REUMERT

Jørgen B. Jepsen Kromann Reumert

Henrik Stenbjerre Kromann Reumert

Jeppe Buskov Kromann Reumert

Jørgen Kjærgaard Madsen Kromann Reumert

Kurt Skovlund Kromann Reumert

Jens Steen Jensen Kromann Reumert

Knud Villemoes Hansen National Survey and Cadastre - Denmark / Kortog Matrikelstyrelsen

Elsebeth Aaes-Jørgensen Norbom & Vinding, member of Ius Laboris

Thomas Olsen
PANALPINA DENMARK

Jakob Hüttel Larsen

Claus Kaare Pedersen PHILIP & PARTNERE

Eivind Einersen
PHILIP & PARTNERE

Mikael Stenstrup
PRICEWATERHOUSECOOPERS

Carsten Melgaard
PRICEWATERHOUSECOOPERS

Anette Henriksen
PRICEWATERHOUSECOOPERS

Karin L. Nielsen
PRICEWATERHOUSECOOPERS

Arne Gehring
PRICEWATERHOUSECOOPERS

Torben Wolsted
PRICEWATERHOUSECOOPERS

Bente Skovgaard Risvig RKI Kredit Information A/S (Experian Denmark)

Joern S. Hansen RKI Kredit Information A/S (Experian Denmark)

## DOMINICAN REPUBLIC

Cecilio Santana Silvestre Juan Suero

AARON SUERO & PEDERSINI José Antonio Logroño Morales

ADAMS GUZMAN & ASOCIADOS
Pablo Gonzalez Tapia

BIAGGI & MESSINA

Maria Portes

CASTILLO Y CASTILLO

Praxedes J. Castillo Baez Castillo y Castillo

Juan C. Miranda COVADONGA Xavier Marra

DHIMES & MARRA
Fabio Guzman

GUZMAN ARIZA Sarah de León HEADRICK RIZIK ALVAREZ & FERNANDEZ

Claudia Roca Headrick Rizik Alvarez &

FERNANDEZ
Wilfredo Senior
HEADRICK RIZIK ALVAREZ &

FERNANDEZ

Mary Fernández Rodríguez

HEADRICK RIZIK ALVAREZ & FERNANDEZ

Juan Carlos De Moya Chico

LANGA & ABINADER

Carolina Almonte
MAERSK DOMINICANA

Philippe Lescuras

Hipolito Herrera V.
PELLERANO & HERRERA\*

Luis Pellerano PELLERANO & HERRERA

Eduardo Trueba
PELLERANO & HERRERA

Flavia Baez de George PELLERANO & HERRERA

Ludovino Colón Sánchez PRICEWATERHOUSECOOPERS Alejandro Fernandez

PRICEWATERHOUSECOOPERS
Ramon Ortega
PRICEWATERHOUSECOOPERS

Robinson Cuello Shanlate PROGRAMA DE MODERNIZACIÓN DE LA JURISDICCIÓN DE TIERRAS

Armando P. Henriquez Steel Hector Davis Peña Prieto & Gamundi, Ltd.

Joanna M. Bonnelly Ginebra STEEL HECTOR DAVIS PEÑA PRIETO & GAMUNDI, LTD.

Luis Andres Montes De Oca Superintendencia de Bancos Elisa Pimentel
SUPERINTENDENCIA DE BANCOS
Wilson Gomez Ramirez
SUPREMA CORTE DE JUSTICIA

Wendy Sanchez TRANSUNION

#### **ECUADOR**

Mauricio Acosta ACOS

Diego Cabezas-Klaere Cabezas & Cabezas-Klaere

Ines Baldeon Consultores Estrategicos

ASOCIADOS

Xavier Amador Pino

ESTIDIO JURIDICO AMADOR
Ricardo Velasco Cuesta

FABARA & COMPAÑIA ABOGADOS Maria de los Angeles Roman

FABARA & COMPAÑIA ABOGADOS Lucía Cordero-Ledergerber

FALCONI PUIG ABOGADOS
Falconi Puig

FALCONI PUIG ABOGADOS
Juan Carlos Gallegos

Gallegos & Valarezo
Paulina Montesdeoca De

Bustamante

Macias Hurtado & Macias

Carlos Enriquez

MODA

Heinz Moeller Freile

Moeller, Gómez-Lince & Cía

Jose Duran

MOELLER, GÓMEZ-LINCE & CÍA

MOELLER, GOMEZ-LINCE & CIA Santiago Terán Muñoz MOELLER, GÓMEZ-LINCE & CÍA

Fernando Coral

Jorge Paz Durini Paz & Horowitz

Sandra Reed

PEREZ BUSTAMENTE & PONCE\*

Jacob R. Hidrowoh

PÉREZ, BUSTAMANTE Y PONCE Hernan Santacruz

PÉREZ, BUSTAMANTE Y PONCE Jose Rumazo Arcos

Pérez, Bustamante y Ponce Rodrigo Jijon

PÉREZ, BUSTAMANTE Y PONCE José M. Pérez PÉREZ, BUSTAMANTE Y PONCE

Silvia Hidalgo-Pallares

PÉREZ, BUSTAMANTE Y PONCE

Bruno Pineda-Cordero PÉREZ, BUSTAMANTE Y PONCE

Juan Manuel Marchan PÉREZ, BUSTAMANTE Y PONCE

Luciano Almeida

PRICEWATERHOUSE COOPERS
Pablo Aguirre
PRICEWATERHOUSE COOPERS

Rodrigo Espinosa Superintendencia de Bancos e Seguros Miriam Rosales SUPERINTENDENCIA DE BANCOS E SEGUROS

#### **EGYPT**

Adel Kheir ADEL KHEIR LAW OFFICE

Abdel Aal Aly Afifi World Transport

Maha Hassan AFIFI WORLD TRANSPORT

Egyptian Customs Authority Claude Huet PANALPINA

Karim Adel Kamel ADEL KAMEL & ASSOCIATES

Tarek El-Marsafawy Adel Kamel & Associates

Nabila Mohamed Habashy Ali CENTRAL BANK OF EGYPT

Yehia H El Bably EL BABLY LAW FIRM

Ashraf Elibrachy IBRACHY & DERMARKAR

Ingy Rasekh MENA ASSOCIATES

Reinhard Klarmann MENA ASSOCIATES

Sadeyaa Ibrahim MINISTRY OF MANPOWER AND MIGRATION

Alaa Amer MINISTRY OF MANPOWER AND MIGRATION

Samir El Tagy MINISTRY OF MANPOWER AND MIGRATION

Ashraf Nadoury Nadoury & Nahas Law OFFICES

Ahmed Abdel Reheem Nadoury & Nahas Law

Amr ElMonayer PRICEWATERHOUSECOOPERS / Mansour & Co.

Mohamed Fahim PRICEWATERHOUSECOOPERS / Mansour & Co.

Heather Carpenter PricewaterhouseCoopers / Mansour & Co.

Sherif Mansour PRICEWATERHOUSECOOPERS / Mansour & Co.

Rania Bata SARWAT A. SHAHID LAW FIRM

Girgis Abd El-Shahid SARWAT A. SHAHID LAW FIRM

Mahmoud Shedid SHALAKANY LAW OFFICE\*

Mohamed Serry SHALAKANY LAW OFFICE

Mona Zulficar Shalakany Law Office

Sara Hinton TROWERS & HAMLINS

Daniel MacSweeney TROWERS & HAMLINS

Stephan Jäger KRAUSS AMERELLER HENKENBORG

#### EL SALVADOR

Maria Eugenia Olmedo de Castaneda ACZALAW

Monica Guadalupe Pineda Machuca ACZALAW

Francisco Eduardo Portillo Comisión Ejecutiva Portuaria

Ricardo A. Cevallos Delgado & Cevallos

Carlos Oviedo Delgado & Cevallos

Danilo Rodríguez Villamil ESPINO, NIETO, UMAÑA & ASSOCIADOS

Luis Miguel Espino ESPINO, NIETO, UMAÑA &

Francisco Armando Arias

F.A. ARIAS & MUÑOZ Roberta Gallardo F.A. ARIAS & MUÑOZ

Juan Carlos Herrera F.A. ARIAS & MUÑOZ

Miriam Eleana Mixco Reyna GOLD SERVICE S.A. DE C.V.

Mauricio Melhado GOLD SERVICE S.A. DE C.V.

Ana Patricia Portillo Reyes Guandique Segovia Ouintanilla

Manuel Telles Suvillaga LEXINCORP

Alex Grossmann PANALPINA

Alejandro Fernandez PRICEWATERHOUSECOOPERS

Ludovino Colón Sánchez PRICEWATERHOUSE COOPERS

Ramon Ortega PRICEWATERHOUSECOOPERS

Iose Romero ROMERO PINEDA & ASOCIADOS\*

Antonio R Mendez Llort ROMERO PINEDA & ASOCIADOS

Thelma Dinora Lizama de Superintendencia del Sistema

Astrud María Meléndez **TRANSUNION** 

#### ERITREA

FINANCIERO

Berhane Gila-Michael BERHANE GILA-MICHAEL LAW

Rahel Abera BERHANE GILA-MICHAEL LAW

Tekeste Mesghenna MTD ENTERPRISES PLC

Michael Joseph PRICEWATERHOUSE COOPERS

#### **ESTONIA**

Aleksei Pali CHR. JENSEN EESTI AS Risto Koovit

CORVUS GRUPP TRANSPORT

Andres Juss ESTONIAN LAND BOARD

Imanta Hütt Hough, Hübner, Hütt &

Igr Kostiuk HOUGH, HÜRNER, HÜTT & **PARTNERS** 

Veiko Meos Krediidiinfo AS

Silja Holsmer Law Firm Mody & Hääl GLIMSTEDT

Iaan Lindmäe LAW OFFICE TARK & CO.

Kristi Kullerkup LAW OFFICE TARK & CO. Marko Mehilane

Lepik & Luhaäär\* Peeter Lepik

Lepik & Luhaäär Anton Sigal Lepik & Luhaäär

Vesse Võhma LEPIK & LUHAÄÄR

Karolina Ullman

MAGNUSSON WAHLIN OVIST Stanbrook Advokatbyrå Eesti

Heili Haabu MOQUET BORDE & ASSOCIÉS RAIDLA & PARTNERS

Sven Papp Moquet Borde & Associés RAIDLA & PARTNERS

Villi Tõntson PRICEWATERHOUSE COOPERS

Aare Kurist PRICEWATERHOUSE COOPERS

Cameron Greaves PRICEWATERHOUSE COOPERS

Raino Paron RAIDLA & PARTNERS

Marit Toom Raidla & Partners

Kristi Reinson Raidla & Partners

Toomas Vaher RAIDLA & PARTNERS

Karin Madisson SORAINEN LAW OFFICES

Katrin Sarap SORAINEN LAW OFFICES

Lea Liigus SORAINEN LAW OFFICES

Jane Eespõld SORAINEN LAW OFFICES

Kaido Loor SORAINEN LAW OFFICES

## **ETHIOPIA**

Bekure Assefa BEKURE ASSEFA LAW OFFICE

Berhane Ghebray BERHANE GHEBRAY AND ASSOCIATES

Mekuria Tafassa FITANRARI TAFASSA LEGAL FIRM

Habtu Wolde Kiros HABTU AND ASSOCIATES Solomon Gizaw HST, CHARTERED CERTIFIED ACCOUNTANTS

Shimelise Eshete MIDROC CONSTRUCTION ETHIOPIA PLC

Damtew Demiss ETHIOPIAN CUSTOMS AUTHORITY

Dawit Melaku ZEREYAD GROUP TRANSIT AND FORWARDING PLC

Tadesse Kiros TADESS, GETACHEW & ABATE LAW OFFICE

Aberra Ketsela Tameru Wondm Agegnehu LAW OFFICES

Tameru Wondm Agegnehu Tameru Wondm Agegnehu LAW OFFICES

Teshome Gabre-Mariam Bokan

TESHOME GABRE-MARIAM LAW

#### FIII

Anthea S. Fong CROMPTONS Mohini Prasad

**CROMPTONS** 

Paul McDonnell **CROMPTONS** Delores Elliott

Databureau, Baycorp ADVANTAGE

Williams Wylie Clarke HOWARDS LAW

Ana Rasovo HOWARDS LAW Ramesh Prakash HOWARDS LAW

Shayne Sorby HOWARDS LAW Mitchel Keil

MITCHELL, KEIL & ASSOCIATES Richard Krishnan Naidu MUNRO LEYS

Nehla Basawaiya MUNRO LEYS Florence Fenton

MUNRO LEYS John Ridgway PACIFIC LEGAL NETWORK

Chirk Yam PRICEWATERHOUSECOOPERS

Jenny Seeto PRICEWATERHOUSE COOPERS

Abdul Hassan University of the South

Krishn Shah University of the South

Spike Boydell University of the South PACIFIC

#### **FINLAND**

Sami Rautiainen CASTREN & SNELLMAN

Claudio Busi CASTREN & SNELLMAN Pekka Iaatinen CASTREN & SNELLMAN

Jenni Hupli Castren & Snellman

Jyri Makela

CONFEDERATION OF FINNISH CONSTRUCTION INDUSTRIES

Markku Aaltonen Conferention of Finnish Construction Industries

Jukka-Pekka Miettinen FINNISH NATIONAL BOARD OF **CUSTOMS** 

Irmeli Timonen HANNES SNELLMAN

Ianne Simula HANNES SNELLMAN

Patrik Lindfors HANNES SNELLMAN

Andrei Novitsky HEDMAN OSBORNE CLARKE Alliance

Mikko Mali Krogerus & Co.

Marja Ramm-Schmidt KROGERUS & CO.

Tuomas Lukkarinen NATIONAL LAND SURVEY OF FINLAND

Pekka Halme NATIONAL LAND SURVEY OF FINLAND

Ville Sulonen Panalpina Finland

Kai Koivula Panalpina Finland

Ilkka Kaias PRICEWATERHOUSECOOPERS OY - SVH

Markku Hakkarainen PRICEWATERHOUSECOOPERS OY - SVH

Susanna Tiihonen ROSCHIER HOLMBERG ATTORNEYS LTD.,\* MEMBER OF IUS LABORIS

Eva Nordman ROSCHIER HOLMBERG ATTORNEYS LTD., MEMBER OF IUS

Sami Pauni ROSCHIER HOLMBERG Attorneys Ltd., member of Ius LABORIS

Micaela Thorström ROSCHIER HOLMBERG ATTORNEYS LTD., MEMBER OF IUS Laboris

Carita Wallgren ROSCHIER HOLMBERG Attorneys Ltd., member of Ius LABORIS

Gunnar Westerlund ROSCHIER-HOLMBERG & Waselius

Tomas Lindholm Roschier-Holmberg & Waselius

Sini Sioni Roschier-Holmberg & WASELIUS

Gisela Knuts ROSCHIER-HOLMBERG & WASELIUS

Bernt Juthstrom ROSCHIER-HOLMBERG & WASELIUS

Helena Viita ROSCHIER-HOLMBERG & WASELIUS

Juuso Jokela Suomen Asiakastieto Oy -Finska

Mikko Parjanne SUOMEN ASIAKASTIETO OY -FINSKA

Pauline Koskelo
The Supreme Court of
Finland

Mikko Eerola WASELIUS & WIST

#### **FRANCE**

Bertrand Delaunay
ASHURST MORRIS CRISP

Nicolas Barberis ASHURST MORRIS CRISP

Laurent Barbara BAKER & MCKENZIE

Philippe Prevost
BANQUE DE FRANCE

Philippe Chapuis Barthélémy et Associés, member of Ius Laboris

Daniel Laprès
CABINET D'AVOCATS

Safouen Ben Abdallah CABINET D'AVOCATS SERRES & ASSOCIATES

Florence Grillier-Rousseau

DELOITTE & TOUCHE JURIDIQUE
ET FISCAL

Stéphanie Chatelon

DELOITTE & TOUCHE JURIDIQUE

ET FISCAL

Delphine Legras

DUBARRY LE DOUARIN VEIL

Frédérique Chifflot Bourgeois ETIENNE PICHAT ALLEZ & ASSOCIES

François Fauvet FAUVET, LA GIRAUDIÈRE & ASSOCIÉS

Nadia Gourlais *FOLIA* 

Anne Delerable

GIDE LOYRETTE NOUEL\*

David Malamed
GIDE LOYRETTE NOUEL

Bertrand Barrier

GIDE LOYRETTE NOUEL

Philippe Xavier-Bender

François Zimeray

IEANTET ASSOCIES

Marc Jobert JOBERT & ASSOCIÉS

Carol Khoury Iones Day

Jean-Louis Martin JONES DAY

Geraldine Malinge KLEIN-GODDARD ASSOCIÉS

Christophe Leclere

LANDWELL & ASSOCIÉS

Aurélie Besloin

LANDWELL & ASSOCIÉS

Jennifer Juvenal

LANDWELL & ASSOCIÉS

Albane Henry de Villeneuve LANDWELL & ASSOCIÉS

Arnaud Chastel

LANDWELL & ASSOCIÉ

Jean-Pierre Fiquet

LANDWELL & ASSOCIÉS

Odile Lautard Ministère des affaires SOCIALES, DU TRAVAIL ET DE LA SOLIDARIÉ

Patrick Le Moal Ministère des Affaires SOCIALES, DU TRAVAIL ET DE LA SOLIDARIÉ

Andrew Booth RIBA DUAOB

Christopher Baker SKADDEN, ARPS, SLATE, MEAGHER & FLOM LLP

Anne Creelman

Bernard Piot

VICE PRESIDENT HONORAIRE DU TRIBUNAL DE COMMERCE DE PARIS

Xavier-Philippe Gruwez
XP Legal International Law
Firm

#### **GEORGIA**

Sergio Purin AHLERS

Giorgi Begiashvili BEGIASHVILI & CO.

Avto Namicheishvili BEGIASHVILI & Co.

Zaza Bibilashvili BGI LEGAL

Tamara Tevdoradze BGI LEGAL

Eka Aleksidze EY Law

Irakli Adeishuvili Georgian Legal Partnership

Dimitri Kitoshvili Georgian Legal Partnership

Irina Gordeladze GEORGIAN LEGAL PARTNERSHIP

Aieti Kukava ISC Creditinfo Georgia

Joseph Salukvadze KFW FINANCED "CADASTRE AND LAND REGISTER PROJECT"

Roin Migriauli Law Office "Migriauli & Partners"

Victor Kipiani MGALOBLISHVILI, KIPIANI, DZIDZIGURI

Vakhtang Shevardnadze MGALOBLISHVILI, KIPIANI, DZIDZIGURI

Lela Shatirishvili
TBILISI TITLE COMPANY

Lia Gogilashvili Transways Ltd. as agent for P&O Nedlloyd

Arif Guliyev
PRICEWATERHOUSECOOPERS

Bob Jurik
PRICEWATERHOUSECOOPERS

Rizvan Gubiyev
PRICEWATERHOUSECOOPERS

Mushfig Aliyev
PRICEWATERHOUSECOOPERS

Dave Sharp REGISTERS OF SCOTLAND

#### GERMANY

Oliver Waldburg

Peter Hoegen
ALLEN & OVERY

Andrea Hosenfeld

Günter Schneiders
BUNDESAMT FÜR FINANZEN

Bernd Oberbossel Bundesamt für Finanzen

Werner M. Mues C·B·H RECHTSANWÄLTE, MEMBER OF IUS LABORIS

Manfred Heinrich
DEUTSCHE BUNDESBANK

Jennifer Bierly-Seipp Gassner Stockmann & Kollegen

Christof Kautzsch Haarmann Hemmelrath & Partner

Friedrich Tobias Schoene HOGAN & HARTSON RAUE LLP

Silke Wollgarten HOGAN & HARTSON RAUE LLP

Michael Unkelbach

KANZLEI UNKELBACH

Thomas Miller Krohn Rechtsanwälte

Götz-Sebastian Hök Law Firm Dr. Hök, Stieglmeier & Kollegen

Manon Brindöpke Linklaters Oppenhoff & Rädler

Klaus Günther
LINKLATERS OPPENHOFF & RÄDLER

Bernard Khun *Lovells* 

Klaus Berner Nörr Stiefenhofer Lutz Law Firm\*

Stefan Heyder Nörr Stiefenhofer Lutz Law

Thomas Schulz

Nörr Stiefenhofer Lutz Law Firm

Markus Stadler Nörr Stiefenhofer Lutz Law

Heike Pospiech Nörr Stiefenhofer Lutz Law

Michael Molitoris Nörr Stiefenhofer Lutz Law

FIRM
Heiko Vogt

Heiko Vogt Panalpina Welttransport GмвН

Raphael Söhlke PÖLLATH & PARTNERS Dieter Endres PRICEWATERHOUSECOOPERS AG WPG

Dirk Baumgardt
PRICEWATERHOUSECOOPERS
AG WPG

Pia Dorfmueller PRICEWATERHOUSE COOPERS AG WPG

Wulf Bach

Holger Thomas
SJ BERWIN KNOPF TULLOCH
STEININGER

Markus Jakoby VELTEN FRANZ JAKOBY Wolfgang Jakob

WEITNAUER
Henning Berger
WHITE & CASE

Wilhelm Zeddies
Working Committee of the
Surveying Authorities

## GHANA

Kojo Bentsi-Enchill BENTSI-ENCHILL & LETSA\*

Rosa Kudoadzi Bentsi-Enchill & Letsa

Reginald Bannerman BRUCE-LYLE BANNERMAN &

D.A.K. Mensah CENTRAL DATABANK

Lawrence Otto
FUGAR & COMPANY
William E. Fugar

FUGAR & COMPANY

David A. Hesse

HESSE & LARSEY LAW FIRM

Stella Acwerth

LAND TITLE REGISTRY

Wilfred Anim-Odame

LAND VALUATION BOARD

Kenneth D. Laryea LARYEA, LARYEA & Co. P.C.

Larry Adjetey
Law Trust Company
Many Mitchelle Counder

Mary Mitchelle Gounder
MAERSK LOGISTICS GHANA LTD.

Fred Quarshie
Ministry of Finance &
Economic Planning

Stefan Peter
PANALPINA GHANA LTD.

George Kwatia
PRICEWATERHOUSECOOPERS

Darcy White
PRICEWATERHOUSECOOPERS

Charles Egan
PRICEWATERHOUSECOOPERS

Shaira Adamali
PRICEWATERHOUSECOOPERS

Nene Amegatcher SAM OKUDZETO & ASSOCIATES

Sam Okudzeto
Sam Okudzeto & Associates

Samuel L'Quartey
SAMLON CONSTRUCTION GH.

Issac Quarshie

UNATRAC C/O TRACTOR & EQUIPMENT GHANA LTD.

George Ahiafor

XDSDATA GHANA LTD.

#### GREECE

Georgios B. Bazinas ANAGNOSTOPOULOS BAZINAS FIFIS

Yanos Gramatidis BAHAS, GRAMATIDIS & PARTNERS

Dimitris E. Paraskevas *ELIAS SP. PARASKEVAS* 

Spyridon Tsallas IKRP Rokas & Partners

Maira Galani IKRP ROKAS & PARTNERS

Alkistis Christofilou IKRP ROKAS & PARTNERS

Vasiliki Tsoumelea Karatzas & Partners

John C. Kyriakides Kyriakides - Geogropoulos Law Firm

Effie G. Mitsopoulou Kyriakides - Geogropoulos Law Firm

Poulakou Chryssiis
KYRIAKIDES - GEOGROPOULOS

Vicky Xourafa

Kyriakides - Georgopoulos

LAW FIRM

Panayotis Bernitsas M. & P. BERNITSAS LAW OFFICES

Yannis Kourniotis
M. & P. BERNITSAS LAW OFFICES

Dimitris Katsadakis
ORPHEE BEINOGLOU INTL.
FORWARDERS

Anna Kazantzidou
Panagopoulos, Vainanidis,

Schina, Economou
George Samothrakis

PRICEWATERHOUSE COOPERS
Freddy Yatracou
PRICEWATERHOUSE COOPERS

Eirini Eleftheria Galinou PROFESSOR K. KREMALIS & PARTNERS, MEMBER OF IUS

LABORIS
Vassiliki Strantzia
PWC BUSINESS SOLUTIONS S.A.

Kleanthis Roussos ROUSSOS LAW FIRM

Georgios Ladogiannis Roussos Law Firm

Ennie Dodou Sarantitis & Partners

Konstantinos Mellios SARANTITIS & PARTNERS

Victoria Zachopoulou TIRESIAS

Athina Skolarikou Zepos & Yannopoulos\*

Nicholas Kontizas ZEPOS & YANNOPOULOS Vassiliki Lazarakou ZEPOS & YANNOPOULOS Emmanuela Truli ZEPOS & YANNOPOLILOS

Ilias Koimtzoglou ZEPOS & YANNOPOULOS

Sonia Melengou Zepos & Yannopoulos

#### GUATEMALA

Ruby Asturias **ACZALAW** 

Jorge Rolando Barrios BONILLA, MONTANO & TORIELLO

Luis Rene Pellecer Lopez Carrillo & Asociados

Alfonso Carrillo Carrillo & Asociados

Rodrigo Callejas Aquino CARRILLO & ASOCIADOS

Juan Pablo Cardenas Villamar

Mario Adolfo Búcaro F.

Díaz-Duran & Asociados Juan Pablo Carrasco de

Groote Díaz-Durán & Asociados

Iuan Manuel Díaz-Durán DÍAZ-DURÁN & ASOCIADOS

Gabriela Tenenbaum LEXINCORP

Edgar Ruiz LEXINCORP

Claudia Pereira MAYORA & MAYORA\*

Vanessa Castro Mirón Mayora & Mayora

Ana Rosa Alfaro Altuve MAYORA & MAYORA

Eduardo Mayora Dawe Mayora & Mayora

Eduardo Dawe

Mayora & Mayora Ana Lucía Umaña MAYORA & MAYORA

Victor Orantes Presa, Polanco, Quevedo, ORANTES & SISNIEGA

Diego Polanco Presa, Polanco, Quevedo, ORANTES & SISNIEGA

Ludovino Colón Sánchez PRICEWATERHOUSE COOPERS

Alejandro Fernandez PRICEWATERHOUSE COOPERS

Ramon Ortega PRICEWATERHOUSECOOPERS

Rodolfo Fuentes Protectora de Credito COMERCIAL

Julio Eduardo Camey Silva REGISTRO GENERAL DE LA Propriedad de Guatemala

Alfredo Rodriguez-Mahuad Rodríguez, Archila, Castellanos, Solares & AGUILAR, S.C.

Carlos González Castellanos Rodríguez, Archila, Castellanos, Solares & AGUILAR, S.C.

Sylvia Ruiz Hochstetter . Ruiz Skinner-Klee & Ruiz Iuan Pedro Falla RIJIZ SKINNER-KLEE & RIJIZ Aída Ruíz

TEXTILES AMATITLÁN

#### **GUINEA**

Jacques Chareyre FIDAFRICA / PRICEWATERHOUSECOOPERS

Dominique Taty FIDAFRÎCA / PRICEWATERHOUSECOOPERS

Kolv Kourouma

Cheick Mohamed Tidjane

BANQUE CENTRALE - B.C.R.G.

Boubacar Barry BOUBACAR BARRY LAW FIRM

Alpha Bakar Barry CABINET ME ALPHA BAKAR

Alpha Abdoulaye Diallo Diallo et Diallo

Ibrahima Diakite

LANDNET

Robert Bal MAERSK GUINEE S.A.

Paphiah Selvakumar MAERSK LOGISTICS GUINEE SA

Alpha Ibrahima MAERSK LOGISTICS GUINEE SA

#### **GUYANA**

Roger Yearwood BRITTON, HAMILTON & ADAMS

Josephine Whitehead CAMERON & SHEPHERD

Raphael Trotman CHAPMAN & TROTMAN

Desmond Correia Correia & Correia Ltd.

G. Thomside GUYANA NATIONAL SHIPPING CORPORATION LTD.

Robin S. Stoby HUGHES, FIELD AND STOBY

Colin Murray COASTAL CONSTRUCTION

K.A. Juman-Yessi K. A. JUMAN-YASSIN JUMAN-YASSIN & ASSOCIATES

William Sampson LINCOLN CHAMBERS & Associates (William H. SAMPSON)

Christopher Ram RAM & MCRAE

Rexford Jackson SINGH, DOODNAUTH LAW FIRM

#### HAITI

Gaylor Esper Marc Hebert Ignace Banque de la République

Jean Baptiste Brown BROWN LAW FIRM

Steve Christian Brown Brown Law Firm

Enedland Jabouin CABINET IABOIN REGIS DESCARDES

Robert Laforest CABINET LAFOREST

Salim Succar CARINET LISSADE

Louis Gary Lissade CABINET LISSADE

Jean Frederic Sales CABINET SALES

Marc Hebert Ignace Banque de la République

Chantal Hudicourt-Ewald HUDICOURT-WOOLLEY

Joseph Nadal LES ENTREPRISES COMMERCIALES J. NADAL S.A.

Raoul Celestin LES ENTREPRISES COMMERCIALES J. NADAL S.A.

#### **HONDURAS**

Enrique Rodriguez Burchard Abogados y Asesores SRL

Armida Maria Lopez de Arguello AČZALAW

Gustavo Martin Arguello ACZALAW

Jorge Omar Casco BUFETE CASCO & ASOCIADOS

Tania Casco Bufete Casco & Asociados

Francisco Guillermo Durón Lopez

BUFETE DURÓN

Laureano Gutierrez Falla Bufete Gutierrez Falla\*

José Dolores Tijerino BUFETE THERINO Y ASOCIADOS

Dino Rietti Colegio de Arquitectos de HONDURAS

Carmen Chavez COMISION NACIONAL DE BANCOS y Seguros

Janeth Castañeda Cropa Panalpina Tegucigalpa HONDURAS

Dennis Matamoros Batson F.A. ARIAS & MUÑOZ

Juan Carlos Mejia Cotto Instituto de la Propiedad

Jose Ramon Paz I. R. PAZ & ASOCIADOS

José Rafael Rivera Ferrari I.R. PAZ & ASOCIADOS

Allan Elvir LEXINCORP

Rene Lopez Rodezno Lopez Rodezno & Asociados

Arturo Medrano Medrano y Medrano Abogados y Notarios

Enrique Ortez Sequeira ORTEZ SEQUEIRA & ASSOCIATES

Maria Elena Matute Cruz Palacio de Justicia

Aleiandro Fernandez PricewaterhouseCoopers Ramon Ortega PRICEWATERHOUSE COOPERS

Ludovino Colón Sánchez **PRICEWATERHOUSECOOPERS** 

Estela Chavez TRANSUNION

Roberto Zacarias Jr. ZACARIAS AGUILAR & Asociados

#### HONG KONG, **CHINA**

Ranbir Singh FIRST CARGO (HK) LTD.

Cliff Chow

MAERSK HONG KONG LIMITED

Alex Liu The Government of the HONG KONG SPECIAL Administrative Region of the

PEOPLE'S REPUBLIC OF CHINA Stephen Vine ANGELA WANG & CO.

Brian Barron BAKER & MCKENZIE

Patrick Wong JOHNSON STOKES & MASTER\*

Tammy Goh JOHNSON STOKES & MASTER

F.K. Au JOHNSON STOKES & MASTER

Glenda Fung JOHNSON STOKES & MASTER

Thomas So JOHNSON STOKES & MASTER

Raymond Wong IOHNSON STOKES & MASTER

Nina Sze IOHNSON STOKES & MASTER

Rod Houng-Lee PRICEWATERHOUSECOOPERS

Raymond Wong PRICEWATERHOUSECOOPERS

Nicholas Chan SQUIRE, SANDERS & DEMPSEY

Sara Tong TEMPLE CHAMBERS

Paul Fox THE HONG KONG POLYTECHNIC University, Hung Hom

Albert P.C. Chan THE HONG KONG POLYTECHNIC University, Hung Hom

James Wong THE HONG KONG POLYTECHNIC University, Hung Hom

Cindy Lam THE LAND REGISTRY

Magdalena Kwan TRANSUNION INFORMATION SERVICES LIMITED

Charles D. Booth University of Hong Kong

## HUNGARY

Zsuzsanna Cseri BARD CSERI AND PARTNERS

Adam Petho BISZ Rt.

Csaba Szőke BOGSCH & PARTNERS Anna Gaspar BUILD & FCON HUNGARY

Zoltan Krausz BUILD & ECON HUNGARY

Tamas Saad Build & Econ Hungary

Csaba Szabó Dessewffy, Dávid és Társai Ügyvédi Iroda

Andrea Jádi Németh Haarmann Hemmelrath & PARTNER

Krisztián Bácsi HUNGARIAN CUSTOMS AND FINANCE GUARD

Gábor Felsen KÖVES CLIFFORD CHANCE

András Bekes MINISTRY OF EMPLOYMENT AND

Péter Berethalmi Nagy és Trócsányi Law Office\*

LABOUR

Csaba Pigler NAGY ÉS TRÓCSÁNYI LAW OFFICE

Túri Melinda NAGY ÉS TRÓCSÁNYI LAW OFFICE

Gábor Tóth Oppenheim ès Tàrsai, Freshfields Bruckhaus DERING

Klara Oppenheim Oppenheim ès Tàrsai, Freshfields Bruckhaus DERING

Robert Brugger PANALPINA WELTTRANSPORT

GMBHAtilla Katkics

Panalpina Magyarország Kft. Dora Mathe

PRICEWATERHOUSE COOPERS Peter Mihaly

PRICEWATERHOUSE COOPERS. Gabriella Erdos PRICEWATERHOUSECOOPERS

Tibor Torok PRICEWATERHOUSECOOPERS.

Peter Gerendasi PRICEWATERHOUSE COOPERS Agnes Szent-Ivány

Sándor Szegedi Szent-Ivány & KOMÁROMI András Szecskay

## SZECSKAY **ICELAND**

Bragi Ragnarsson EIMSKIPAFÉLAG ÍSLANDS EHF

Margrét Hauksdóttir FASTEIGNAMAT RIKISINS - THE

LAND REGISTRY OF ICELAND Skuli Th. Fieldsted Fieldsted, Blöndal &

Karl F. Garôarsson ICELAND CUSTOMS

FIELDSTED

Kolbeinn Kolbeinsson

ISTAK Loftur Árnason ISTAK

Gunnar Jonsson JONSSON & HALL

Kari Hrafn Kjartansson

Reynir Grétarsson LÁNSTRAUST LTD.

Birgir Már Ragnarsson Lex-Nestor

Vifill Harouarson hdl LEX-NESTOR

Tómas J. Jónsson Lögfraedistofu Reykjavíkur

Guorún Björk Bjarnadóttir hdl.

LOGOS LEGAL SERVICES\*

Gunnar Sturluson LOGOS LEGAL SERVICES

Erlendur Gislason LOGOS LEGAL SERVICES

Heidar Asberg Atlason LOGOS LEGAL SERVICES

Asta Kristjansdottir
PRICEWATERHOUSECOOPERS

Fridgeir Sigurdsson PRICEWATERHOUSECOOPERS

#### **INDIA**

Shardul S. Shroff

AMARCHAND MANGALDAS\*

Raj Pal Arora BUILDERS' ASSOCIATION OF INDIA

Vipender Mann CHAWLA & CO.

Harminder Chawla CHAWLA & CO.

P.R. Viswanathan

CREDIT INFORMATION BUREAU
INDIA

Harshala Chandorkar Credit Information Bureau India

Ashish Bhasin Crossport Alliances India Limited

V. C. Augustine

DEPARTMENT OF BANKING
SUPERVISION

Shreyas Patel FOX MANDAL

Saurabh Misra FOX MANDAL

Toral Jhaveri FOX MANDAL

Anshoo Nayar Fox Mandal

Radhika Sankaran

Som Mandal

Vishal Gandhi GANDHI & ASSOCIATES

Manish Madhukar INFINI JURIDIQUE

Abhishek Saket Infini Juridique

Vasanth Rajasekaran Каснwана & Partners

Anuradha Sharma Kachwaha & Partners

Prachi Puri Malhotra Каснwана & Partners Sumeet Kachwaha
Kachwaha & Partners

K. V. Ramesh Косннаг & Со.

Dara Mehta Little & Co.

Nirmala Gill Little & Co.

Joseph Sandiav Maersk India Pvt. Ltd.

Akil Hirani
Maimudar & Co.

Satish Murthi Murti and Murti International Law Practice

Tapas Sen National Institute of Public Finance and Policy

Vikram Shroff NISHITH DESAI ASSOCIATES

Ravi Mathur Panalpina World Transport India Pvt. Ltd.

Nityanand Gupta PRICEWATERHOUSECOOPERS

Ashutosh Chaturvedi
PRICEWATERHOUSECOOPERS

Amit Bahl PRICEWATERHOUSE COOPERS

Rahul Garg
PRICEWATERHOUSECOOPERS

Dipak Rao Singhania & Partners

Ravi Singhania SINGHANIA & PARTNERS

D.C. Singhania
SINGHANIA & PARTNERS

Vikas Goel Singhania & Partners

Sameer Rastogi SINGHANIA & PARTNERS

S.N. Variava Supreme Court of India

Vinod Khotari
VINOD KOTHARI & CO.,
COMPANY SECRETARIES

Samik Mukherjee VINOD KOTHARI & CO., COMPANY SECRETARIES

#### INDONESIA

Ernst G. Tehuteru Ali Budiardjo, Nugroho, Reksodiputro\*

Ayik Candrawulan Gunadi
ALI BUDIARDJO, NUGROHO,

Indra Setiawan Jamin Ali Budiardjo, Nugroho, Reksodiputro

Theodoor Bakker
Ali Budiardjo, Nugroho,
Reksodiputro

John Andre Panggabean
ALI BUDIARDJO, NUGROHO,
REKSODIPUTRO

Brian J. Wesol Ali Budiardjo, Nugroho, Reksodiputro Ferry Madian Ali Budiardjo, Nugroho, Reksodiputro

Kevin O. Sidharta Ali Budiardjo, Nugroho, Reksodiputro

Herry N. Kurniawan Ali Budiardjo, Nugroho, Reksodiputro

Hamud M. Balfas Ali Budiardjo, Nugroho, Reksodiputro

Bruce Johnston
ALLENS ARTHUR ROBINSON

Riza Haryadi BANK INDONESIA

Almer Apon

Hartono Parbudi Biro Kredit Indonesia

BMCL INDONESIA
Brigitta I. Rahayoe

BRIGITTA I. RAHAYOE & SYAMSUDDIN
Christian Teo

CHRISTIAN TEO & ASSOCIATES
Anton Budiman

GEORGE WIDJOJO & PARTNERS Stephanus Jonathan HADROMI & PARTNERS LAW

Yulian Hadromi HADROMI & PARTNERS LAW FIRM

Fabian Buddy Pascoal Hanafiah Ponggawa Bangun

Benjamin Abrams JAKARTA ADVISORY SERVICES

Winita E. Kusnandar Kusnandar & Co.

Eman Achmad Sulaeman LUBIS, SANTOSA & MAULANA

Pudji Wahjuni Purbo Makarim & Taira S.

Helen Sunarjo Makarim & Taira S.

Andreas Hartono Makarim & Taira S.

Jenny Budiman Makarim & Taira S.

Inge Resdiano

MAKARIM & TAIRA S.

Galinar Kartakusuma Makarim & Taira S.

Bill MacDonald PRICEWATERHOUSE COOPERS

Paul O'Brien
PRICEWATERHOUSECOOPERS

Robertus Winarto
PRICEWATERHOUSECOOPERS

Ray Headifen
PRICEWATERHOUSECOOPERS

Krisman Damanik P.T. PANALPINA NUSAJAYA

Arfidea Dwi Saraswati SSEK Indonesian Legal Consultants

Ira A. Eddymurthy SSEK Indonesian Legal Consultants Darrell R. Johnson SSEK Indonesian Legal Consultants

Bambang Soelaksono THE SMERU RESEARCH INSTITUTE

#### IRAN

Faraz Nikoukar Shahir Chain International Transportation

Mozaffar Mohammadian POUYA BAR INTERNATIONAL TRANSPORT COMPANY

Mohammad Adib Adib Law Firm

Albert Bernardi

Mohammad Reza Shojaedinni CENTRAL BANK OF IRAN

Behrooz Akhlaghi Dr. Behrooz Akhlaghi &

ASSOCIATES
Ali Hatami
Dr. Behrooz Akhlaghi &

ASSOCIATES
Mir Shahbiz Shafe'e

Dr. Jamal SEIFI & Associates
Jamal Seifi

DR. JAMAL SEIFI & ASSOCIATES
Sirin Ozra Entezari
DR. SHIRIN O.EENTEZARI &
ASSOCIATES

Reza Askari Foregin Legal Affairs Group

Hassan Badamchi Hassan Badamchi & Associates

Rasoul Dorri Esfahani

Iran Moshar Co. Yahya Rayegani Rayegani Law Office

Shahla Pournazeri SHAHLA POURNAZERI -ATTORNEY AT LAW

M. Shahabi Tavakoli & Shahabi

## IRAQ

Munthir Hasan Mahmoud AL FADHAA CO. LTD.

Imad Makki Mohmoud AL QARYA GROUP

Adil Sinjakli AL TAMIMI & COMPANY

Farquad Al-Salman
F.H. AL-SALMAN & CO.

Hisham Katurji GEZAIRI TRANSPORT IRAQI COMPANY LTD.

Hadeel Salih Abboud Al-Ianabi

MENA ASSOCIATES
Blund Najeb
PRIVATE ATTORNEY

Munaf Hammed Muhammed Al-Abbas PRIVATE LAWYER

#### IRELAND

William Johnston

Michael Meghen
ARTHUR COX
David O'Donohoe
ARTHUR COX
Daniel Boland

Jonathan Sheehan ARTHUR COX Melissa Jennings

ARTHUR COX

ARTHUR COX
Gillian Woods
ARTHUR COX
Ted Williams
ARTHUR COX

Steven Hegarty
ARTHUR COX
Gerard Coll

Eugene F. Collins Solicitors

Gavin Doherty
EUGENE F. COLLINS SOLICITORS

Gavin Simons

EUGENE F. COLLINS SOLICITORS
Barry O'Neill
EUGENE F. COLLINS SOLICITORS

Sinead Power
IRISH CREDIT BUREAU

Seamus Tighearnaigh

Patricia McGovern
L. K. Shields, Solicitors,
MEMBER OF IUS LABORIS

Alan Browning
L. K. Shields, Solicitors,
Member of Ius Laboris

Fiona Thornton

LK SHIELDS SOLICITORS,

MEMBER OF IUS LABORIS

Gillian Dully
LK SHIELDS SOLICITORS,
MEMBER OF IUS LABORIS

Declan Black

MASON HAYES & CURRAN

Tanya Colbert Mason Hayes & Curran

Maurice Phelan Mason Hayes & Curran

Colm Kelly PRICEWATERHOUSE COOPERS

Lynne Rae PricewaterhouseCoopers

Matt O'Keeffe
PRICEWATERHOUSECOOPERS
Michael Treacy

LAND REGISTRY
Sandro Knecht
PANALPINA

## ISRAEL

Avie Arenson
A. ARENSON LTD.

Ron Berry AMIT LTD

Amnon Altman BDI Business Data Israel and Personal Check

Daniel Singerman
BDI Business Data Israel and
Personal Check

Gideon Koren BEN ZVI KOREN Jakob Melcer E.S. SHIMRON, I. MOLHO, PERSKY & CO.

Dina Brown Elchanan Landau Law

Ron Storch GLOBAL CREDIT SERVICES

Gerry Seligman Kesselman & Kesselman / PRICEWATERHOUSECOOPERS

Shilomi Zehaui Kesselman & Kesselman / PRICEWATERHOUSE COOPERS

Vered Kirshner Kesselman & Kesselman / PRICEWATERHOUSE COOPERS

Clifford Davis S. Horowitz & Co.\*

Michelle Liberman S. Horowitz & Co.

Ofer Bar-On SAVIT BAR-ON GAL-ON TZIN Nov Yagur Law Offices

Orna Kornreich-Cohen SAVIT BAR-ON GAL-ON TZIN Nov Yagur Law Offices

Zeev Weiss Weiss-Porat & Co. Law OFFICES

Ronen Bar-Even Weiss-Porat & Co. Law OFFICES

Noa Solomon YEHUDA RAVEH & Co. Law OFFICES

Aaron Jaffe Yigal Arnon & Co.

Paul Baris YIGAL ARNON & CO.

Galit Rozovsky YUVAL LEVY & CO., LAW OFFICES and Notary

#### ITALY

Antonella Tanico Giovanni Izzo ABBATESCIANNI

Roberto Donnini ALLEN & OVERY

Ida Marotta Allen & Overy

Kathleen Lemmens Allen & Overy

Vincenzo Giannantonio

Eva Maschietto ASHURST Carlo Bruno

ASHURST

Maria Pia Ascenzo BANK OF ITALY

Gian Bruno Bruni Bruni Gramellini e Associati

Pier Andrea Fré Torelli

Massini CARNELUTTI

Filippo Cecchetti CHIOMENTI STUDIO LEGALE\*

Enrico Lodi CRIF S.P.A.

Beatrice Rubini CRIFSPA

Frederica La Chioma GRIECO E ASSOCIATI

Alessandro Cardia GRIECO E ASSOCIATI

Antonio Grieco GRIECO E ASSOCIATI

ITALIAN CUSTOMS

Luisa Cucchi IONES DAY

Stefano Macchi di Cellere **JONES DAY** 

Silvio Tersilla LOVELLS STUDIO LEGALE Sergio Calderara

NUNZIANTE MAGRONE Massimiliano Silvetti Nunziante Magrone

Norberto Pala PANALPINA TRASPORTI Mondiali S.p.a.

Domenico Colella PORTOLANO COLELLA CAVALLO Prosperetti Studio Legale

Daniela Marrani PORTOLANO COLELLA CAVALLO Prosperetti Studio Legale

Barbara Corsetti PORTOLANO COLELLA CAVALLO Prosperetti Studio Legale

Ignazio la Candia STUDIO PIROLA

Massimo Cremona STUDIO PIROLA

Daniela Sgro SPASARO MISURACA & ASSOCIATES

Antonio de Martinis SPASARO MISURACA & ASSOCIATES

Piervincenzo Spasaro SPASARO MISURACA & ASSOCIATES

Francesco Misuraca SPASARO MISURACA & ASSOCIATES

Fabrizio Mariotti Studio Legale Beltramo

Marco Sella Studio Legale Macchi di Cellere e Gangemi

Linda Frigo STUDIO LEGALE MACCHI DI Cellere e Gangemi

Luigi Walter Veroi Studio Legale Veroi

Franco Toffoletto Toffoletto e Soci Law Firm, MEMBER OF IUS LABORIS

Valeria Morossini TOFFOLETTO E SOCI LAW FIRM. MEMBER OF IUS LABORIS

Giovanni Crenna VARRENTI BASSAN LENZI ASSOCIATI

Fabrizio Colonna VARRENTI BASSAN LENZI ASSOCIATI

Giovanni Verusio Verusio e Cosmelli Studio Maria Grazia Medici VERUSIO E COSMELLI STUDIO

Enrico Bugielli VERUSIO E COSMELLI STUDIO LEGALE

#### **IAMAICA**

Janet Morgan DUNNCOX

Nicole Foga FOGA DALEY & CO.

Jackie Cole GRACE KENNEDY & COMPANY  $I_{TD}$ 

Rosie Plant Incorporated Masterbuilders ASSOCIATION OF JAMAICA

Strachan Fitzpatrick KIER CONSTRUCTION LTD.

Jerome Spencer Myers, Fletcher & Gordon\*

Suzette Moss

Myers, Fletcher & Gordon Peter Goldson

Myers, Fletcher & Gordon Dave García

Myers, Fletcher & Gordon Tamara Green

Myers, Fletcher & Gordon Stuart Stimpson

Myers, Fletcher & Gordon

Norman Minott Myers, Fletcher & Gordon Viveen Morrison

PRICEWATERHOUSECOOPERS Eric Crawford PRICEWATERHOUSECOOPERS

Michael Hall PRICEWATERHOUSECOOPERS

Karen Wilson RATTRAY, PATTERSON, RATTRAY

Humprey Taylor TAYLOR CONSTRUCTION LTD.

#### **IAPAN**

Toshio Miyatake Adachi, Henderson, Miyatake & FUIITA

Takaya Konishi

ASAHI KOMA LAW OFFICES\* Yuji Onuki

ASAHI KOMA LAW OFFICES Kaoru Hattori

ASAHI KOMA LAW OFFICES

Tetsuro Sato ASAHI KOMA LAW OFFICES

Alvin Hiromasa Shiozaki ASAHI KOMA LAW OFFICES

Setsuko Yufu ATSUMI & PARTNERS

Shinichiro Abe BINGHAM MCCUTCHEN

Tomoe Sato CREDIT INFORMATION CENTER CORP

Aki Takahashi CREDIT INFORMATION CENTER CORP

Tamotsu Hatasawa HATASAWA & WAKAI LAW FIRM

Takafumi Suzuki JAPAN CUSTOMS

Akio Yamamoto KAJIMA CORPORATION

Masahiko Shira MAERSK K.K.

Kenji Utsumi NAGASHIMA OHNO & TSUNEMATSU

Takafumi Nihei NISHIMURA & PARTNERS Takanobu Takehara

NISHIMURA & PARTNERS Kenii Nakaiima

PANALPINA WORLD TRANSPORT JAPAN LTD.

Kotaku Kimu PRICEWATERHOUSECOOPERS / Zeirishi-Hojin ChuoAoyama

Hiroyuki Suzuki PRICEWATERHOUSE COOPERS / ZEIRISHI-HOJIN CHUOAOYAMA

Nobuaki Matsuoka YAMAGUCHI INTERNATIONAL

#### **IORDAN**

Sahar Anani Ali Sharif Zu'bi & Sharif Ali  $ZU'BI^*$ 

Fadi Kawar Alı Sharif Zu'bi & Sharif Alı Zu'bi

Ali Sharif Zu'bi Ali Sharif Zu'bi & Sharif Ali

Hani Kurdi Ali Sharif Zu'bi & Sharif Ali

Masoud Sakfal Hait Ali Sharif Zu'bi & Sharif Ali

Shireen Okkeh Ali Sharif Zu'bi & Sharif Ali Zu'bi

Saleh Abd El-Ati Ali Sharif Zu'bi & Sharif Ali

ZU'BIOla Al Kadi

Ali Sharif Zu'bi & Sharif Ali Zu'bi Basel Kawar

Arafat Alfayoumi CENTRAL BANK OF JORDAN

Shadi Zghoul DaJani & Associates

AMIN KAWAR & SONS

Eman M. Al-Dabbas INTERNATIONAL BUSINESS LEGAL ASSOCIATES

Firas Malhas INTERNATIONAL BUSINESS LEGAL ASSOCIATES

Nissreen Haram INTERNATIONAL BUSINESS LEGAL ASSOCIATES

Naif Salem JORDANIAN CONSTRUCTION CONTRACTORS ASSOCIATION

Sa'ed Karaiah KARAIAH & ASSOCIATES LAW Ahmad Masa'deh KHALAF MASA'DFH & PARTNERS

Khaldoun Nazer Khalifeh & Partners

Alá Khalifeh Khalifeh & Partners

Ibrahim Abunameh LAW AND ARBITRATION CENTRE Micheal T. Dabit MICHEAL DABIT & ASSOCIATES

ATTORNEYS AT LAW Francis J. Bawab PRICEWATERHOUSE COOPERS

Stephan Stephan PRICEWATERHOUSECOOPERS.

Ala'a Abdel-Hadi RAHHAL AND ASSOCIATES

Youssef Khalilieh RAIAI DAIANI & ASSOCIATES LAW

Rasha Laswi Zalloum & Laswi Law Firm

## **KAZAKHSTAN**

Tatyana Suleyeva AEQUITAS LAW FIRM

**OFFICE** 

Aiman Yerenova AEOUITAS LAW FIRM

Sanzhan N. Burambayev AEQUITAS LAW FIRM

Zhibek Karamanova Bracewell & Giuliani, LLP

Aidar Yegeubayev BRACEWELL & GIULIANI, LLP

Marla Valdez DENTON WILDE SAPTE

Aidar Kashkarbayey DENTON WILDE SAPTE

Thomas Johnson DENTON WILDE SAPTE

Anvar Akhmedov FIRST CREDIT BUREAU

Sabina Barayeva JSC KAZKÓMMERTSBANK

Semyon Issyk LAW FIRM AEQUITAS Kamilya T. Nurpeissova LeBoeuf, Lamb, Greene &

MACRAE, LLP Marat Kh. Muzdubaev LeBoeuf, Lamb, Greene &

MACRAE, LLP Elvis Roberts M&M Logistics

LLP

Dinara Jarmukhanova McGuireWoods Kazakhstan

John W. Barnum McGuireWoods Kazakhstan I.I.P

Berik Imashev McGuireWoods Kazakhstan

Richard Remias McGuireWoods Kazakhstan LLP

Snezhana V. Popova McGuireWoods Kazakhstan Ivan A. Zaitsev

McGuireWoods Kazakhstan

Sanzhar Shaimardanov McGuireWoods Kazakhstan LLP

Assel Tokusheva McGuireWoods Kazakhstan LLP

Bakhytzhan Kadyrov McGuireWoods Kazakhstan LLP

Alexander Baruskov McGuireWoods Kazakhstan LLP

Carter Younger
McGuireWoods Kazakhstan
LLP

Yuri Bolotov McGuireWoods Kazakhstan LLP

Maxim Telemtayev
McLeod Dixon LLP

Rosa Abirova McLeod Dixon LLP

Vsevolod Markov Michael Wilson & Partners Itt.

Michael Wilson

Michael Wilson & Partners

Ltd.

Yekaterina Kim MICHAEL WILSON & PARTNERS LTD

Natalya Revenko

PRICEWATERHOUSECOOPERS

Elena Kaeva

PRICEWATERHOUSE COOPERS

Matthew Tallarovic

PRICEWATERHOUSE COOPERS
Katherine Garkavets

PRICEWATERHOUSE COOPERS
Courtney Fowler

PRICEWATERHOUSE COOPERS
Rima Zhakupova

SALANS Dina Khakimzhanova

SALANS Zhomart Sarsenbay

SALANS Vorlanbelt Zhussun

Yerlanbek Zhussupov ZANGER LAW FIRM

Natalie Yelizarova ZHAKENOV & PARTNERS, IN PARTNERSHIP WITH WHITE & JONES LLP

Valerie A. Zhakenov Zhakenov & Partners, in Partnership with White & Jones LLP

#### **KENYA**

Anthony Mwang Ameritrans Freight International

Sonal Sejpal Anjarwalla & Khanna Advocates

Janet Mutua
B. M. Musau & Co. Advocates
Morris Kimuli
B. M. Musau & Co. Advocates

Benson Njiru

B. M. Musau & Co. Advocates

Gladys Mwariri

B. M. MUSAU & Co. ADVOCATES Benjamin Musau

B. M. Musau & Co. Advocates Virginia Nzioka

B. M. Musau & Co. Advocates

Morris Kimuli
B. M. Musau & Co. Advocates

Fiona Fox

CHUNGA ASSOCIATES
Wachira Ndege

CREDIT REFERENCE BUREAU AFRICA LTD.

Julius Wako Daly & Figgis Advocates

Hamish Keith
DALY & FIGGIS ADVOCATES

Richard Omwela HAMILTON HARRISON & MATHEWS LAW FIRM

Henry M. Kissinger Infocell Risk Managers Ltd.

Samuel Momanyi Interfreight East Africa Limited

William Maema ISEME, KAMAU & MAEMA ADVOCATES

James Kamau ISEME, KAMAU & MAEMA ADVOCATES

Kamau Karori ISEME, KAMAU & MAEMA ADVOCATES

Peter Gachuhi KAPLAN & STRATTON\*

Oliver Fowler
KAPLAN & STRATTON

Jack Ranguma Kenya Revenue Authority

Amoyo Andibo Metropol East Africa Limited

Tom Onyango Ochieng, Onyango, Kibet & Ohaga

Anne Kimotho PRICEWATERHOUSE COOPERS

Shaira Adamali PRICEWATERHOUSECOOPERS

Gavin McEwen
PRICEWATERHOUSECOOPERS

Dipak Shah

PRICEWATERHOUSECOOPERS
Mansoor A. Mohamed

Meshack Kipturgo SIGINON FREIGHT LIMITED

RUMAN LIMITED

Alexandra Kontos Walker Kontos Advocates

Rina Thakar Walker Kontos Advocates

# KIRIBATI

John Ridgway
PACIFIC LEGAL NETWORK

#### **KOREA**

Hansen Han Maersk Korea Ltd.

Keunyeop Kim Panalpina IAF (Korea) Ltd.

Sung Whan Lee
AHNSE LAW OFFICES

Eui Jong Chung BAE, KIM & LEE

Sung-Ho Moon HORIZON LAW GROUP

Gee Hong Kim HORIZON LAW GROUP

Ju Myung Hwang Hwang Mok Park\*

Sang Il Park Hwang Mok Park

Joshua Margolis HWANG MOK PARK

James Rim Jungmin Law Offices

Jin Kim Jungmin Law Offices

Dean Fealk Кім & Снапа

C. W. Hyun Кім & Снанд

Ae-Ryun Rho Kim & Chang

Shin Hi-Taek
Kim & Chang

Jisung Park
KOREA INFORMATION SERVICE -

Ando Yun

PRICEWATERHOUSECOOPERS

Mina Yoo PRICEWATERHOUSE COOPERS

Mi-Sook Yoon

PRICEWATERHOUSE COOPERS

Dong-Bum Kim

PRICEWATERHOUSE COOPERS

Dae-Geun Kim

PRICEWATERHOUSE COOPERS

Hongnam Lim
PRICEWATERHOUSE COOPERS

Daniel Y. Kim

SOJONG PARTNERS
Yong S. Bae

SOJONG PARTNERS

Sung Jin Kim Woo Yun Kang Jeong & Han

Young-Cheol Jeong Woo Yun Kang Jeong & Han

## KUWAIT

Abdullah Al-Ayoub

ABDULLAH KH. AL-AYOUB & ASSOCIATES\*

Rafiq Jaffer ABDULLAH KH. AL-AYOUB & ASSOCIATES

Sam Habbas

AL SARRAF & AL RUWAYEH, IN ASSOCIATION WITH STEPHENSON HARWOOD

Reema Ali ALI & PARTNERS

Nazih Abdul Hameed AL-SALEH & PARTNERS Eyad Omar Al-Serri
CREDIT INFORMATION NETWORK

Paul Fardy
Kuwait Transcontinental
Shipping Company

Mishare M. Al-Ghazali Mishare M. Al-Ghazali & Partners

Adel Sami MISHARI AL-GHAZALI & PARTNERS

Labeed M. A. Abdal THE LAW FIRM OF LABEED ABDAL

#### KYRGYZ REPUBLIC

Sergio Purin

Alexander Korchagin

BAKER & MCKENZIE, CENTRAL

ASIA

Curtis Masters

BAKER & MCKENZIE, CENTRAL

ASIA

Akjoltoy Elebesova

Association of credit and financing organizations

Credit Information Bureau

Gulnara Kalikova DIGNITAS LAW FIRM

Bakytbek Saparaliev DIGNITAS LAW FIRM

Tania Chogai DIGNITAS LAW FIRM

Anna Fomina
In Affiliation with Dignitas

Elmurat Abdraimov

In Application with Dignitas

Aisuluu Subanbekova In Affiliation with Dignitas

Temir Kazy
In Affiliation with Dignitas

Sarsen Omrkulov Kyrgyz Republic Customs Authority

Asel Kenenbaeva LAW FIRM "PARTNER"

Julia Bulatova Law Firm "Partner"

Mirgul Smanalieva LAW FIRM "PARTNER"

Elena Kaeva

PRICEWATERHOUSECOOPERS
Courtney Fowler

PRICEWATERHOUSE COOPERS

Matthew Tallarovic

PRICEWATERHOUSECOOPERS
Natalya Revenko
PRICEWATERHOUSECOOPERS

Katherine Garkavets
PRICEWATERHOUSECOOPERS

Ainura Abdyrakunova
USAID LEGAL INFRASTRUCTURE
FOR A MARKET ECONOMY
PROJECT, IMPLEMENTED BY
ARD/CHECCHI

#### LAO PDR

Prasith Phommarath Simmaly Vongsack BANK OF LAO PDR Tyseng Ly
DFDL MEKONG LAW GROUP
Edward Nicholas
DFDL MEKONG LAW GROUP

DFDL MEKONG LAW GROUP Isabelle Robineau DFDL MEKONG LAW GROUP

Esther Lau

Lasonexay Chanthavong DFDL MEKONG LAW GROUP

Louis-Martin Desautels
DFDL MEKONG LAW GROUP

Audray Souche DFDL MEKONG LAW GROUP

Phivath Vorachak

LAO BAR ASSOCIATION

Vichit Sadettan

LAO FREIGHT FORWARDER CO.

LTD.

Siri Sayavong LAO TRADEMARK AGENCY

Maligna Saignavongs
PRIVATE LAWYER

John Biddle PRICEWATERHOUSECOOPERS

Richard Irwin
PRICEWATERHOUSECOOPERS

Intong Oudom
Seneoudom Trading Co. Ltd.

#### LATVIA

Daina Zvirgzde ACE LOGISTICS SIA

Ivars Pommers
ADVOKATFIRMAN GLIMSTEDT

Kristine Stege
BALTMANE & BITANS

Ilze Baltmane
BALTMANE & BITANS

Laura Viksna Bank of Latvia Andis Conka

BANK OF LATVIA

Ludmila Kornijenko
BUJEGER & PLAUDE

Baiba Plaude
Blueger & Plaude

Dace Jenava Jenava Birojs

Anita Tamberga-Salmane KLAVINS, SLAIDINS & LOZE

Jevgueni Jesilevskis KPMG LATVIA

Ivars Grunte

Inese Rendeniece LAW FIRM GRUNTE & CERS

Daiga Zivtina

LAW OFFICES OF KLAVINS &
SLAIDINS\*

Mikus Buls Law Offices of Klavins & Slaidins

Filip Klavins Law Offices of Klavins &

Dace Silava-Tomsone

LEJINS, TORGANS & VONSOVICS

Romualds Vonsovics

LEJINS, TORGANS & VONSOVICS

Indrikis Liepa Liepa, Skopina, Borenius

Zane Stalberga - Markvarte Markvarte & Partneri Law Office

Cameron Greaves PRICEWATERHOUSECOOPERS

Zlata Elksnina PRICEWATERHOUSECOOPERS

Ilze Abika Skudra & Udris

Ziedonis Udris SKUDRA & UDRIS

Edgars Briedis SORAINEN LAW OFFICES

Eva Berlaus-Gulbe SORAINEN LAW OFFICES

Janis Bite SORAINEN LAW OFFICES

Gints Vilgerts SORAINEN LAW OFFICES

Brigita Terauda SORAINEN LAW OFFICES

Girts Ruda SORAINEN LAW OFFICES

Edvins Kapostins STATE LAND SERVICE OF THE REPUBLIC OF LATVIA

#### **LEBANON**

Salim El Meouchi Badri & Salim El Meouchi LAW FIRM

Nada Abusamra Badri & Salim El Meouchi Law Firm

Mazen Rasamny Badri & Salim El Meouchi LAW FIRM

Ramy Aoun Badri & Salim El Meouchi

Choucair Najib Banque du Liban

Samir Baroudi BAROUDI & ASSOCIATES

Iean Baroudi BAROUDI & ASSOCIATES

Georges Jureidini COSERV SARL PANALPINA AGENTS

Samir Francis FREIGHT LEADER SARL

Mario Mohanna George Jabre & Associates

George Jabre GEORGE JABRE & ASSOCIATES

Nabil Mallat HYAM MALLAT LAW OFFICES

Georges Mallat

HYAM MALLAT LAW OFFICES Fady Jamaleddine

Jamaleddine Law Firm Georges Kadige

Kadige & Kadige Law Firm

Albert Laham LAW OFFICE OF ALBERT LAHAM

Toufic Nehme LAW OFFICE OF ALBERT LAHAM

Fadi Moghaizel Moghaizel Law Offices\* Reem Abou Fadel MOGHAIZEL LAW OFFICES

Katia Bou MOGHAIZEL LAW OFFICES

Dania George PRICEWATERHOUSECOOPERS

Bassel Habiby PRICEWATERHOUSE COOPERS

Nady Tyan THE LAW OFFICES OF TYAN &

#### LESOTHO

Theodore Ntlatlapa DNT ARCHITECTS

Thabo Michael Letjama LESOTHO REVENUE AUTHORITY

Pieter La Grange MANICA AFRICA (PTY) LTD.

Qhalehang Letsika MEI & MEI ATTORNEYS INC. / NATIONAL UNIVERSITY OF LESOTHO

Relebohile Ntene MINISTRY OF EMPLOYMENT AND

Tseliso Daniel Makhaphela MINISTRY OF LOCAL GOVERNMENT

Deborah Mofolo Mofolo, Tau - Thabane and

Thabo Mpaka MPAKA CHAMBERS

Keketso Maleka NALEDI CHAMBERS INCORPORATED

Thakane Chimombe NALEDI CHAMBERS INCORPORATED

Palesa Khabele NATIONAL UNIVERSITY OF LESOTHO

Thabiso Ramokoena NedBank

T. Ntaopane NedBank

Lindiwe Sephomolo ORGANIZATION ASSOCIATION OF LESOTHO EMPLOYERS AND BUSINESS

Thuso Green SECHABA CONSULTANTS

Borenahabokhethe Sekoneyla SEKOYELA CHAMBERS & ASSOCIATES

Mathias Sheeran SHEERAN AND ASSOCIATES

Vuyelwa Kotelo VVM KOTELO AND CO.

Lebohang Molete Webber Newdigate

Victor Mesquita MANICA AFRICA

Erle Koomets PRICEWATERHOUSECOOPERS

Mark Badenhorst PRICEWATERHOUSECOOPERS

Mathias Sheeran Sheeran & Associates

#### LITHUANIA

Marius Iakulis Iason AAA LAW FIRM

Ignas Puluikis ACE LOGISTICS UAB

Kazimieras Ramonas BANK OF LITHUANIA

Marius Navickas FORESTA BUSINESS LAW

Agnes Zironaite FORESTA BUSINESS LAW GROUP

Jurgita Rotomskiene INFOBANKAS UAB

Giedre Domkute J. Jasinskio 16 B, Victoria BUILDING

Audrius Zvybas Law Firm "Bernotas & Dominas Glimstedt

Egidijus Bernotas LAW FIRM "BERNOTAS & Dominas Glimstedt

Dainius Stasiulis LAW FIRM "BERNOTAS & Dominas Glimstedt

Dalia Foigt LAW FIRM D.FOIGT AND PARTNERS / REGIJA

Mindaugas Vaiciunas LAW FIRM D. FOIGT AND PARTNERS / REGIJA

Darius Zabiela LAW FIRM ZABIELA, ZABIELAITE & PARTNERS

Indre Jonaityte Lideika, Petrauskas, Valiunas IR PARTNERIAI\*

Rolandas Valiunas Lideika, Petrauskas, Valiunas ir Partneriai

Ramunas Petravicius Lideika, Petrauskas, Valiunas ir Partneriai

Rolandas Galvenas Lideika, Petrauskas, Valiunas ir Partneriai

Mindaugas Kiskis Lideika, Petrauskas, Valiunas IR PARTNERIAI

Laimonas Skibarka Lideika, Petrauskas, Valiunas ir Partneriai

Vilija Vaitkute Pavan LIDEIKA, PETRAUSKAS, VALIUNAS ir Partneriai

Dovile Burgiene Lideika, Petrauskas, Valiunas ir Partneriai

Sarune Smeleviciute PRICEWATERHOUSE COOPERS

Egidijus Kundelis PRICEWATERHOUSE COOPERS

Lina Mockeliunaite PRICEWATERHOUSE COOPERS

Kristina Bartuseviciene PRICEWATERHOUSECOOPERS

Jurate Stulgyte PRICEWATERHOUSECOOPERS

Marius Urbelis SORAINEN LAW OFFICES Tomas Davidonis SORAINEN LAW OFFICES

Kestutis Adamonis SORAINEN LAW OFFICES

Renata Berzanskiene SORAINEN LAW OFFICES

Bronislovas Mikuta STATE ENTERPRISE CENTRE OF REGISTERS

Edita Sumskiene STATE ENTERPRISE CENTRE OF REGISTERS

Rasa Lubauskaite The Customs Department under the Ministry of

#### MACEDONIA, FYR

Zlatko Veterovski CUSTOMS ADMINISTRATION

Marija Petroska ECONOMIC CHAMBER OF MACEDONIA

Theodoros Giannitsakis IKRP ROKAS & PARTNERS

Biljana Joanidis LAW & PATENT OFFICE JOANIDIS

Dejan Knezovic, Esq. LAW OFFICE KNEZOVIC & ASSOCIATES

Maja Drakulovska LAW OFFICE PEPELJUGOSKI

Valentin Pepeljugoski LAW OFFICE PEPELJUGOSKI

Zoran Andonovski LAW OFFICE POLENAK

Kristijan Poolenak LAW OFFICE POLENAK

Tatjana Popovski LAW OFFICE POLENAK

Zlatko Antevski

Irena Petkovska LAWYERS ANTEVSKI

Ljubica Ruben MENS LEGIS

Biliana Cakmakova MENS LEGIS

Valerjan Monevski Monevski Law Firm

Sanja Iliovska Madzovska NATIONAL BANK OF THE REPUBLIC OF MACEDONIA

Frosina Celeska NATIONAL BANK OF THE REPUBLIC OF MACEDONIA

Rudi Lazarevski PRICEWATERHOUSE COOPERS

Katerina Carceva PRICEWATERHOUSECOOPERS

Zoran Cvetanoski STATE AUTHORITY FOR GEODETIC Works

Charapich Sinisha TIR - INTERNATIONAL FREIGHT FORWARDERS

#### **MADAGASCAR**

Allain Hubert Rajoelina Maître Allain Hubert RAJOELINA

Jacques Charevre FIDAFRICA / PRICEWATERHOUSECOOPERS

Olivier Ribot FIDAFRICA / PRICEWATERHOUSECOOPERS

Michel Pain CABINET MAITRE MICHEL PAIN

Njiva Razanatsoa BANQUE CENTRALE DE Zakazo Ranaivoson

CABINET DE CONSEILS D'ENTREPRISES

Raphaël Jakoba CABINET MADAGASCAR CONSEIL INTERNATIONAL

Justin Radilofe Cabinet Radilofe

Thomas Reynders CHECCHI AND COMPANY Consulting, Inc.

Jean Moutton FTL MADAGASCAR

Hanta Radilofe HANTA RADILOFE LAW OFFICES

Rakotomanantsoa MCI (MADAGASCAR CONSEIL International)

Danielle Rakotomanana RAKOTOMANANA ADVOCAT AU BUREAU DE MADAGASCAR

Jules Raf SDV MADAGASCAR

# MALAWI

Krishna Savjani

Stuart Forster BRITISH HIGH COMMISSION

Anthony Kamanga MINISTRY OF JUSTICE

Temwa Nyirenda Nyirenda & Msisha

Mark Badenhorst PRICEWATERHOUSECOOPERS.

Iim Ghobede PRICEWATERHOUSECOOPERS

Kevin M. Carpenter PRICEWATERHOUSE COOPERS Jai Banda

SACRANIE, GOW & CO. Roseline Gramani

SAVJANI & ASSOCIATES LAW FIRM Ben Ndau

SAVIANI & ASSOCIATES LAW FIRM

Duncan Singano

Savjani & Associates Law Firm Krishna Savjani

SAVJANI & ASSOCIATES LAW FIRM Andrews Katuya

SAVIANI & ASSOCIATES LAW FIRM Shabir Latif

SCRANIE, GOW & CO. Bansri Lakhani

SCRANIE, GOW & CO. John Deans SDV MALAWI

Eggrey Mpango STUTTSFORDS INTERNATIONAL REMOVALS

Samuel Tembenu
Tembenu Masumbu & Co.

Marshal Chilenga TF& PARTNERS

Ralph Kasambara University of Malawi

Alan Chinula WILLIAM FAULKNER

D. A. Ravel
WILSON & MORGAN

#### **MALAYSIA**

Khoo Liong Chuan Allied Warehouses Sdn. Bhd.

Rajendra Navaratnam Azman, Davidson & Co

Francis Tan AZMAN, DAVIDSON & CO.

Jamie Lee
AZMI & ASSOCIATES

Hendun Abd Rahman AZMI & ASSOCIATES

Azmi Mohd Ali Azmi & Associates

Chew Siew Kheam
CENTRAL BANK OF MALAYSIA

Chung Tze Keong CTOS SDN BHD

Tharminder Singh LOGAN SABAPATHY & Co.

Loganath Sabapathy Logan Sabapathy & Co.

Grace Yeo Maersk Malaysia Sdn Bhd

Shameer Bin Othman

Vibhu Prakash Panalpina

Chuan Keat Khoo
PRICEWATERHOUSECOOPERS

Theresa Lim
PRICEWATERHOUSECOOPERS

Wan Heng Choon

PRICEWATERHOUSE COOPERS
Peter Wee

PRICEWATERHOUSECOOPERS

Wynnee Tan
PRICEWATERHOUSECOOPERS

Chin Sin Lan RASLAN - LOONG Caesar Loong

RASLAN - LOONG Melina Yong

Melina Yong RASLAN - LOONG

Ng Swee Kee Shearn Delamore & Co.

Jong Yon Tzan Shearn Delamore & Co.

Lim Koon Huan SKRINE\*

Elaine Ho

Wong Chong Wah SKRINE

Yun Chang
Tay & Partners

Leonard Yeoh
TAY & PARTNERS

Chia Chee Hoong ZAIN & CO.

J.Wilfred Durai Zain & Co.

Wilfred Abraham

ZUL RAFIQUE & PARTNERS,

ADVOCATE & SOLICITORS

#### **MALDIVES**

Mohamed Hameed
Antrac Maldives Pvt. Ltd

Abdul Rashees Ibrahim
MALDIVES CUSTOMS SERVICE

Ahmed Muizzu
Muizzu, Suood & Co..

Sriyani Perera PRICEWATERHOUSECOOPERS

Shuaib M. Shah Shah, Hussain & Co. Barristers and Attorneys

#### MALI

Mamadou Keita-Kanda CHAMBER OF NOTARIES

Jacques Chareyre
FIDAFRICA /
PRICEWATERHOUSECOOPERS

Dominique Taty
FIDAFRICA /
PRICEWATERHOUSECOOPERS

Edouard Messou FIDAFRICA / PRICEWATERHOUSECOOPERS

Dembele Fatoumata Kone ASSOCIATION DES ANCIENS PARTICIPANTS DE L'IDLO AU MALI

Malick Badara Sow Atelier d'Architecture et d'Urbanisme

Ahmadou Toure
ETUDE DE MAÎTRE AHMADOU
TOURE

Amadou Camara

ETUDE DE MAÎTRE AMADOU

CAMARA

Alassne Diallo Etude Maire Diallo Alassane

Djibril Guindo Jurifis Consult SCPA

Aida Niare-Toure Jurifis Consult SCPA

Diop Mohamed Abdoulaye  $SDV\ MALI$ 

M. Domptail SDV MALI

François Nare Centrale des Risques de L'Union Monétaire Ouest Africaine

Jean Marcel Gariador SDV - BOLLORÉ DTI

Denis Cordel SDV - BOLLORÉ DTI

# MARSHALL ISLANDS

Philip Welch MICRONESIAN SHIPPING AGENCIES

Kenneth Barden
MINISTRY OF FINANCE

#### **MAURITANIA**

Moulaye El Ghali Ould Aliou Sall

Menna Ould Hamoni
BANQUE CENTRALE DE
MAURITANIE

Assurim

Ahmed Salem Ould Bouhoubeyni CABINET BOUHOUBEYNI

Cheikhani Jules CABINET MAÎTRE JULES

Oumar Mohamed Moctar Cabinet Maître Oumar Mohamed Moctar

Sidi Mohamed Ould Mohamed Lemine CHAMBRE COMMERCIALE PRES DE LA COUR D'APPEL DE NOUAKCHOTT

Maouloud Vall Hady Seyid ETUDE MAITRE HADY

Jacques Chareyre FIDAFRICA / PRICEWATERHOUSECOOPERS

Aly Ould Salihi MAERSK MAURTITANIE SA

Saliou Niang FIDAFRICA / PRICEWATERHOUSECOOPERS

#### **MAURITIUS**

Urmila Boolell Banymandhub Boolell Chambers

Clarel Benoit
CLAREL BENOIT, M.A.

Tenuia Ghose

CLAREL BENOIT, M.A.
Afzal Delbar

CUSTOMS HOUSE BROKER ASSOCIATION Martine de Fleuriot de la

Colinière

De Comarmond & Koenig\*

Thierry Koenig
DE COMARMOND & KOENIG

Jean-Pierre Montocchio ETUDE JEAN-PIERRE MONTOCCHIO & BERNARD D'HOTMAN DE VILLIERS

Catherine de Rosnay

Robert Ferrat

LEGIS & PARTNERS

Parikshat Teeluck Maersk Logistics Mauritius

Yeung Yin In David
MAERSK LOGISTICS MAURITIUS

Wong Chung Toi MAURITIUS PORTS AUTHORITY

Bert C. Cunningham

MINISTRY OF FINANCE/CUSTOMS

AND EXCISE DEPARTMENT

Shakeel Mohamed Mohamed Chambers Law Offices

Robert Bigaignon
PRICEWATERHOUSECOOPERS

Didier Lenette
PRICEWATERHOUSECOOPERS

#### **MEXICO**

Oscar O. Cano

ADEATH LOGISTICS SA DE CV

Perez Martinez Alfonso Administración Portuaria Integral de Manzanillo S.A de C.V.

Hector Alejandro Gutierrez Fuentes

Administration General of Customs

Ignacio Diaque BAKER & MCKENZIE

Carlos Grimm

BAKER & MCKENZIE

María Casas Lopez

LANDA

BAKER & MCKENZIE

Mariano Enriquez-Mejia

BAKER & MCKENZIE

Gerardo Garreto-Chavez

BARRERA, SIQUEIROS Y TORRES

Juan Francisco Torres-Landa Barrera, Siqueiros y Torres Landa

Oscar de la Vega BASHAM, RINGE Y CORREA, MEMBER OF IUS LABORIS

Monica Schiaffino Pérez BASHAM, RINGE Y CORREA, MEMBER OF IUS LABORIS

Jorge Videgaray Verdad Camara Mexicana de la Industria de la Construccion

Rafael Licea Alvarez

CAMARA MEXICANA DE LA

INDUSTRIA DE LA

CONSTRUCCION

Roberto Hernandez Garcia COMAD SC

Adrián Salgado Morante COMAD SC

Enrique Nort

COMISION NACIONAL BANCARIA
Y DE VALORES

Arturo Pedromo GALICIA Y ROBLES

Héctor Kuri GALICIA Y ROBLES

Carlos Chávez

Juan Manuel Rincon
GALICIA Y ROBLES

Manuel Galicia R.

GALICIA Y ROBLES

Teresa Gómez Neri GOODRICH, RIQUELME Y ASOCIADOS\*

David Enríquez GOODRICH, RIQUELME Y ASOCIADOS

David H. Brill

GOODRICH, RIQUELME Y

ASOCIADOS

Eugenia Gonzalez GOODRICH, RIQUELME Y ASOCIADOS

Bill Kryzda Goodrich, Riquelme y Asociados Jorge León Orantes Vallejo GOODRICH, RIQUELME Y ASOCIADOS

Jorge León GOODRICH, RIQUELME Y ASOCIADOS

Tatiana Ortega GOODRICH, RIQUELME Y ASOCIADOS

Cristina Sanchez-Urtiz Miranda, Estavillo, Staines y Pizarro-Suarez

Gustavo Hernandez Gutierrez *PANALPINA* 

Carlos Montemayor
PRICEWATERHOUSE COOPERS

Patricia Schroeder
PRICEWATERHOUSECOOPERS

Salvador Esquivel Bernal PRICEWATERHOUSECOOPERS

Carlos Frias
PRICEWATERHOUSECOOPERS

Fernando Rivadeneyra
RIVADENEYRA, TREVINO & DE
CAMPO, S.C.

Yazbek Taja Rivadeneyra, Trevino & De

CAMPO, S.C.
Carlos Sanchez-Mejorada
SANCHEZ-MEJORADA Y PASQUEL

Irela Robles Victory
SECRETARIA DE DESARROLLO
ECONOMICO

# MICRONESIA

Kenneth Barden
MINISTRY OF FINANCE

Seremea Arnold TRANSCO LTD.

# MOLDOVA

Lurie Lungu

ADVOCATE, LLP
Irina Moghiliova
BRODSKY USKOV LOOPER REED

& PARTNERS
Nikolay Shadrin
BRODSKY USKOV LOOPER REED

& PARTNERS
Celac Olga
Reporter Legacy Legacy Report

BRODSKY USKOV LOOPER REED & PARTNERS Glebb Morozov BRODSKY USKOV LOOPER REED

& PARTNERS
Alexi Ghertescu
BRODSKY USKOV LOOPER REED

& PARTNERS

David A. Brodsky

Brodsky Uskov Looper Reed

& PARTNERS

Irina Verhovetchi

BSMB LEGAL COUNSELLORS
Maximenco Serghei

BSMB LEGAL COUNSELLORS Sirghi Viorel BSMB LEGAL COUNSELLORS

Nicolae Vilcu Customs Service of the Republic of Moldova

Veacheslav Shokin Consolidated Agricultural Projects' Management Unit Liliana Sirbu FIRST CADASTRE PROIECT

Alexander Turcan LAW OFFICE OF ALEXANDER TURCAN

Carina Turcan LAW OFFICE OF ALEXANDER TURCAN

Victor A. Levintsa LEVINTSA & ASSOCIATES Advocate

Rene Bijvoet PRICEWATERHOUSECOOPERS

Nelea Moraru PRICEWATERHOUSE COOPERS

Alexandra Placinta PRICEWATERHOUSE COOPERS

Gabriela Cunev PRICEWATERHOUSECOOPERS

Andrian Candu PricewaterhouseCoopers

Mihaela Mitroi PRICEWATERHOUSE COOPERS

Svetlana Ceban PRICEWATERHOUSE COOPERS

Pirnevu Ruslan Quehenberger-Hellmann Moldova SRL

Octavian Cazac TURCAN & TURCAN

Veronica Bradautanu TURCAN & TURCAN

#### **MONGOLIA**

Batzaya Bodikhuu Anand & Anand Advocates

David Buxbaum ANDERSON & ANDERSON

Enkhtuya Nichibuu Anderson & Anderson

Davaadorj Nomingerel Anderson & Anderson

Batmunkh Javkhlant Anderson & Anderson (Brand Farrar Buxbaum)

Solongo Zulbaatar Anderson & Anderson (Brand Farrar Buxbaum)

Ulziideleg Taivan CREDIT INFORMATION BUREAU

Daniel Mahoney Lynch & Mahoney

Bayarmaa Badarch LYNCH & MAHONEY

Elena Kaeva PRICEWATERHOUSECOOPERS

Katherine Garkavets PricewaterhouseCoopers

Courtney Fowler PricewaterhouseCoopers

Matthew Tallarovic PRICEWATERHOUSE COOPERS

Natalya Revenko PRICEWATERHOUSE COOPERS

Telenged Baast MTT Mongolian Transport TEAM LLC BEIJING OFFICE

Batbold Amarsanaa SCHOOL OF LAW, NATIONAL University of Mongolia

M. Odonhuu TSETS LAW FIRM

N. Zorigt Tuushin Company Limited

Reginald Webb PRICEWATERHOUSE COOPERS

#### MOROCCO

Youssef Berrada Youssef El Fallah ABA MOROCCO

Myriam Emmanuelle Bennani AMIN HAJJI & ASSOCIÉS ASSOCIATION D'AVOCATS

Amin Hajji Amin Hajji & Associés ASSOCIATION D'AVOCATS

Abdelmajid Khachai BAKER & MCKENZIE, WONG &

Ahmed Lahrache BANK AL-MAGHRIB

Maria Belafia CABINET MAÎTRE BELAFIA

Richard Cantin Cabinet Naciri & Associés\*

Hicham Naciri Cabinet Naciri & Associés

Anis Mahfoud CMS BUREAU FRANCIS LEFEBVRE

Frédéric Elbar CMS BUREAU FRANCIS LEFEBVRE

Nadia Kettani

KETTANI LAW FIRM Azzedine Kettani KETTANI LAW FIRM

Abdelialil

Mohamed Mehdi Ibn Abdelialil MOHAMED MEHDI IBN

Réda Oulamine NACIRI & ASSOCIES / GIDE LOYRETTE NOUEL

Abdelwaret Kabbai PRICEWATERHOUSE COOPERS

Fatima Erradiom PRICEWATERHOUSECOOPERS.

Mark Badenhorst PRICEWATERHOUSECOOPERS

Xavier Despin SCAC MAROC - GROUP SDV

#### **MOZAMBIOUE**

Ali Eduardo Barrote BARROTE CONSTRUCOES LDA

Anastacia Chamusse Central de Registros de Crédito, Bank of MOZAMBIOUE

Gabriel Machado CONFEDERAÇÃO DAS ASSOCIACOES ECONOMICAS DE MOCAMBIOUE

Rufino Lucas Consrufil

Christopher Tanner FAO REPRESENTATION IN MOZAMBIOUE

Auxílio Eugénio Nhabanga FERNANDA LOPES & ASSOCIADOS ADVOGADOS

André Couto H. GAMITO, COUTO, GONÇALVES

Pereira e Castelo Branco &

Adrian Frey IOSE CALDEIRA & ASSOCIATES

Orquídea Palmíra Massarongo JOSE CALDEIRA & ASSOCIATES

Louise Alston JOSE CALDEIRA & ASSOCIATES

Iosé Caldeira Jose Caldeira & Associates

Jennifer Garvey KPMG Auditoria CONSULTORIA, SARL

Manuel Eduardo Guta MANI ARTE CONSTRUCOES LDA

Maria João Dionísio Miranda, Correia, AMENDOEIRA & ASSOCIADOS

Rodrigo Ferreira Rocha Miranda, Correia, AMENDOEIRA & ASSOCIADOS

Pedro Ernesto Chambe MOCARGO SARL

Manuel Didier Malunga NATIONAL DIRECTORATE OF REGISTRY AND NOTARIES

Paolo Pimenta Pimenta, Dionísio e Associados - Sociedade de Advogados

Mark Badenhorst PRICEWATERHOUSE COOPERS

Malaika Ribeiro PRICEWATERHOUSECOOPERS

Maria Isabel Fernandes PRICEWATERHOUSE COOPERS

Mariam Bibi Umarii SA CONSULTORIA E INVESTIMENTOS LDA

Alexandra Carvalho SOLE PRACTITIONER

Agostinho Zacarias Vuma VUMA CONSTRUCOES LDA

Carlos de Sousa e Brito CARLOS DE SOUSA E BRITO & Associados

### NAMIBIA

Chris Brandt CHRIS BRANDT & ASSOCIATES

Hans Gerdes

ENGLING, STRITTER & PARTNERS Eckart Pfeifer

Fisher, Quarmby & pfifer

Herman Charl Kinghorn KINGHORN ASSOCIATES

GF Kopplinger LORENTZ & BONE

Hanno D. Bossau LORENTZ & BONE

Paul A. E. Wolff MANICA GROUP NAMIBIA (PTY)

Victor Mesquita MANICA AFRICA

Renate Rossler P.F. KOEP & CO.

Peter Koep P.F. KOEP & CO. Willem Carel Kotze PF KOFP & CO

Hennie Gous PRICEWATERHOUSECOOPERS

#### NEPAL

Prem Shanker Shrestha CREDIT INFORMATION BUREAU

Purna Chitra CREDIT INFORMATION BUREAU

Madan Sharma CSC & Co./ PRICEWATERHOUSE COOPERS

Bodhraj Niroula CUSTOM OF NEPAL

Megh Raj Pokhrel DHRUBA BAR SINGH THAPA & ASSOCIATES

Kusum Shrestha KUSUM LAW FIRM

Sudheer Shrestha KUSUM LAW FIRM

Shrawan Khanal M.K. NIRMAN SEWA PVT. LTD.

Matrika Niraula NIRAULA LAW CHAMBER

Bharat Rajupreti PIONEER LAW ASSOCIATE

Devendra Pradhan PRADHAN & ASSOCIATES

Purna Man Shakya RELIANCE LAW FIRM

Ashok Man Kapali Shangri-la Freight Pvt. Ltd.

# **NETHERLANDS**

Marc Abraham Brada Kuttner

Dunja Madunic Brada Kuttner

Rolf S. Jelsma BRADA KUTTNER

Hvlda Wiarda BRONSGEEST DEUR ADVOCATEN. MEMBER OF IUS LABORIS

Paul van der Molen CADASTRE, LAND REGISTRY AGENCY AND MAPPING AGENCY

Barteline A. Cnossen DE BRAUW BLACKSTONE WESTBROEK

Stefan Sagel DE BRAUW BLACKSTONE WESTBROEK

Peter van Schilfgaarde DE BRAUW BLACKSTONE WESTBROEK

Margriet H. de Boer DE BRAUW BLACKSTONE Westbroek

Emilia L.C. van Egmond-de Wilde de Ligny FACULTY OF TECHNOLOGY Management, Eindhoven University of Technology

Irene Vloerberg FACULTY OF TECHNOLOGY Management, Eindhoven University of Technology

Glenn C. Haulussy HAULUSSY ADVOKATEN BV Rutger Schimmelpenninck HOUTHOFF BURUMA

Henri Bentfort van Valkenburg HOUTHOFF BURUMA

Jaap Koster HOUTHOFF BURUMA

Natalia Lorenzo van Rooij HOUTHOFF BURUMA

Els van der Riet HOUTHOFF BURUMA

Iamila Tib HOUTHOFF BURUMA

Marcel Willems KENNEDY VAN DER LAAN

Taco de Lange LEXENCE

A. van der Zwaan Maersk Benelux B.V.

Michel Gadron Maersk Benelux B.V.

Eugene Witjes MINISTRY OF HOUSING, SPATIAL PLANNING AND THE ENVIRONMENT - GOVERNMENT BUILDINGS AGENCY

W.R. Bremer MINISTRY OF HOUSING, SPATIAL Planning and the Environment - Government BUILDINGS AGENCY

**Joost Cuipers** MINISTRY OF SOCIAL AFFAIRS AND EMPLOYMENT

Paul Huijzendveld MINISTRY OF SOCIAL AFFAIRS AND EMPLOYMENT

Jeroen Holland NAUTA DUTILH ATTORNEYS

Jaap-Jan Trommel NAUTA DUTILH ATTORNEYS Richard W. Bakker

OCEAN-TRANS INTERNATIONAL Frits Meijer OTB RESEARCH INSTITUTE FOR HOUSING, URBAN AND MOBILITY

Remco van der Linden PRICEWATERHOUSE COOPERS

Belastingadviseurs NV Jan Carel van Dorp PRICEWATERHOUSECOOPERS Belastingadviseurs NV

Karin Schreuder STICHTING BUREAU KREDIET REGISTRATIE

Ioop Lobstein STICHTING BUREAU KREDIET REGISTRATIE

Hugo Reumkens VAN DOORNE

### **NEW ZEALAND**

Jane Wilson BAYCORP ADVANTAGE

Chris Gordon Bell Gully

Niels Campbell Bell Gully

Alastair Charles Hercus BUDDLE FINDLAY

Russell Lawn BuildLaw - Kumeu-Huapai LAW CENTRE

Geoff Bevan CHAPMAN TRIPP

Lester Roy Dempster Conveyancers NZ Ltd.

Michael McLean Toepfer HESKETH HENRY

Richard Wilson JACKSON RUSSELL

Don Grant LAND INFORMATION NEW ZEALAND

John Spittal LAND INFORMATION NEW Zealand

Kevin Kelly LAND INFORMATION NEW Zealand

Robbie Muir LAND INFORMATION NEW ZEALAND

Neill Sullivan LAND INFORMATION NEW

Zealand Warwick Quinn LAND INFORMATION NEW

Stuart Barnard MINTER ELLISON RUDD WATTS

Jeffrey Lai

MINTER ELLISON RUDD WATTS

Kate Lane MINTER ELLISON RUDD WATTS

Sean Gollin

MINTER ELLISON RUDD WATTS Allen Bruford

NEW ZEALAND CUSTOMS

Philip Coombe PANALPINA WORLD TRANSPORT

Peter Boyce **PRICEWATERHOUSE**COOPERS

Kevin Best **PRICEWATERHOUSE**COOPERS

John Cuthbertson PRICEWATERHOUSE COOPERS

Gregory Towers SIMPSON GRIERSON\*

Rachel Menhennet SIMPSON GRIERSON

Sarah Walsh SIMPSON GRIERSON

Deepal Kumar

SIMPSON GRIERSON Shelley Cave

SIMPSON GRIERSON

Kervn White SIMPSON GRIERSON

Hershla Lfwersen SIMPSON GRIERSON

Michael Cole SIMPSON GRIERSON

#### **NICARAGUA**

Martin Garcia Raudez ACZALAW

Minerva Bellorin ACZALAW

José Aníbal Olivas Cajina ALVARADO Y ASOCIADOS'

Gloria Maria de Alvarado Alvarado y Asociados

César Carlos Porras Rosses Alvarado y Asociados

Maria Jose Bendaña

Jacinto Obregon Sanchez BUFETE JURIDICO OBREGON Y

Humberto Carrión Carrión, Somarriba & ASOCIADOS

Kenneth Gadea **ECODISE** 

Roberto Argüello Villavicencio F.A. ARIAS & MUÑOZ Gustavo Adolfo Vargas

F.A. Arias & Muñoz

Bertha Argüello de Rizo F.A. ARIAS & MUÑOZ

Hernán Estrada LEXINCORP

Ricardo Vega Jackson NICARAGUAN CUSTOMS SERVICE

Ramon Ortega PRICEWATERHOUSE COOPERS

Ludovino Colón Sánchez Pricewaterhouse Coopers

Alejandro Fernandez PRICEWATERHOUSECOOPERS

Mario Taylor ROCEDES

James Voughn ROCEDES

Carlos Bonilla SUPERINTENDENCIA DE BANCOS Y DE OTRAS INSTITUCIONES FINANCIERAS

José Evenor Taboada TABOADA & ASOCIADOS

Rodrigo Taboada TABOADA & ASOCIADOS

François Nare CENTRALE DES RISQUES DE L'UNION MONÉTAIRE OUEST AFRICAINE

Jacques Chareyre FIDAFRICA / PRICEWATERHOUSE COOPERS

Dominique Taty FIDAFRICA / PricewaterhouseCoopers

Edouard Messou FIDAFRICA / PRICEWATERHOUSECOOPERS

Mounkaila Adama Fati Kountche CABINET FATI KOUNTCHE

Bernar-Oliver Kouaovi CABINET KOUAOVI

Marc Lebihan CABINET MARC LEBIHAN & Collaborateurs

Samna Daouda SCPA MANDELA Laurent Puerta SDV - NIGER

### **NIGERIA**

Ladi Taiwo ABDULAI, TAIWO & CO.

Lawrence Fubara Anga Aelex Partners

Olu Funke Adekoya Aelex Partners

Nonyelum Okeke AJUMOGOBIA & OKEKE

Olusevi Abiodun Akinwunmi AKINWUNMI & BUSARI

Olaleve Adebivi ALUKO & OYEBODE

Gbenga Oyebode Aluko & Oyebode Jobalo Oshikanlu

Aluko & Oyebode S.Y. Salami

AVIOMARINE TRANSPORT AGENCIES LIMITED

Dozie Okwuosah CENTRAL BANK OF NIGERIA

Uzoma Ogbonna CHIEF LAW AGU EZETAH & CO.

Lawrence Ezetah CHIEF LAW AGU EZETAH & CO.

Francisca Agbasi CHIEF LAW AGU EZETAH & CO.

Taiwo Avedun CREDIT REGISTRY SERVICES LTD.

O.J. Ebohon DE MONTFORT UNIVERSITY

Samuel Etuk Etuk & Urua

F. O. Akrinrele F.O. AKINRELE & CO.

Adamu M. Usman F.O. AKINRELE & CO.

Olufemi Sunmonu FEMI SUNMONU & ASSOCIATES

Ndubisi Chuks Nwasike FIRSTCOUNSEL FIRM

Hauwa Evelyn Shekarau H. E. SHEKARAU & CO.

Samuel O. Umah HARRITEX GROUP Tokunbo Agoro

JAIYE AGORO& CO.

NIGERIAN CUSTOMS AUTHORITY

Patrick Okonjo OKONIO, ODIAWA & EBIE Raphael E. Emezie

PANALPINA WORLD TRANSPORT (Nigeria) Ltd.

Tolulope Olanrewaju PRICEWATERHOUSE COOPERS

Steve Okello

PricewaterhouseCoopers Ken Aitken

PRICEWATERHOUSE COOPERS Steve Kanyatte

PRICEWATERHOUSECOOPERS Henrietta Onaga

PRICEWATERHOUSECOOPERS Chike Obianwu Udo Udoma & Belo-Osagie

Daniel Agbor

Udo Udoma & Belo-Osagie

Tunde Osasona ZAFO GLOBAL LINKS LTD

#### **NORWAY**

Johan Ratvik , Advokatfirma DLA Nordic DA

Svein Sulland Advokatfirmaet Selmer DA

Bernt Olav Steinland Advokatfirmaet Selmer DA

Jorunn Eriksson CREDITINFORM AS Lars Carlsson

CREDITINFORM AS Vegard Sivertsen Deloitte & Touche

TOHMATSU Aase Aa. Lundgaard DELOITTE & TOUCHE

Тонматѕи Nils-Petter Wedege DIRECTORATE OF LABOUR

Amund Fougner HJORT, MEMBER OF IUS LABORIS

Thomas S. Farhang KVALE & CO. ANS

Robert Romansky KVALE & CO. ANS

Anne Ulset Sande KVALE & CO. ANS

Tore Ruud OVERSEAS SHIPPING AS Dag Halfdan Sem

PORT OF OSLO Odd Hylland

PRICEWATERHOUSECOOPERS Knut Ekern

**PRICEWATERHOUSE**COOPERS Morten Beck

**PRICEWATERHOUSE**COOPERS Tove Ihle-Hansen

PRICEWATERHOUSECOOPERS Carl Christiansen RAEDER ADVOKATFIRMA

Niels Kiaer RIME & CO. ADVOKATFIRMA

Finn Rime RIME & CO. ADVOKATFIRMA

Lillann Bugge SCHJODT LAW FIRM Claus R. Flinder

Simonsen Føyen Advokatfirma DA Helge Onsrud STATENS KARTVERK (NORWEGIAN

MAPPING AND CADASTRE

AUTHORITY) Finn Erik Engzelius Thommessen Krefting Greve Lund  $AS^*$ 

Stein Fagerhaug THOMMESSEN KREFTING GREVE LUND AS

Jorgen Lund THOMMESSEN KREFTING GREVE

Stig Berge THOMMESSEN KREFTING GREVE LUND AS

Petter Bierke THOMMESSEN KREFTING GREVE LUND AS

Eirik Vikanes THOMMESSEN KREFTING GREVE LUND AS

Bjørn H. Kise Vogt & Wiig AS Thomas Nordgard

Vogt & Wiig AS Marit Håvemoen Wikborg, Rein & Co.

Ala'a Eldin Mohammed Abu-Ghazaleh Intellectual PROPERTY

Mansoor Jamal Malik AL ALAWI, MANSOOR JAMAL & Co.

Sohaib Ishaque Al Alawi, Mansoor Jamal &

Maqbool Khabori AL KHABORI LEGAL

CONSULTANTS P.E. Lalachen HASSAN AL ANSARI LEGAL

Consultancy Mohammed Ahmed Ajham AlShahri

Janashal & Shahri Pradhnesh Bhonsale Maersk Shipping Services & Co. LLC

Raian Karia MIDDLE EAST SHIPPING CO.LTD.

Mohsin Al Haddad Mohsin Al-Hadad & Amur AL-KIYUMI & PARTNERS

Pushpa Malani PRICEWATERHOUSE COOPERS

Jeff Todd PRICEWATERHOUSECOOPERS

Said Al Shahry SAID AL SHAHRY LAW OFFICE

Deborah Hatfield Trowers & Hamlins Sarah Humpleby TROWERS & HAMLINS

# PAKISTAN

Salman Nasim A. F. FERGUSON & CO.

Khalid Mahmood A. F. FERGUSON & CO.

Rashid Ibrahim A. F. FERGUSON & CO.

Jawad A. Sarwana Abraham & Sarwana Faroog Abdullah

ABRAHAM & SARWANA Masood Ahmed ABRAHAM & SARWANA

Waheed Ahmad AKHTAR SHABIR LAW ASSOCIATES

Mishael Ahmed AZAM CHAUDHRY LAW

ASSOCIATES Farooq Akhtar AZAM CHAUDHRY LAW ASSOCIATES

Nadia Chaudhry AZAM CHAUDHRY LAW ASSOCIATES

Mohammad Azam Chaudhry AZAM CHAUDHRY LAW

Rafiq. A. Nazir AZAM CHAUDHRY LAW ASSOCIATES

Tariq Bilal BILAL LAW ASSOCIATES

Tariq Nasim Jan DATACHECK (PVT) LIMITED

Omair Nasim EMPIRE LOGISTICS

Ahmad Syed Akhter GROUP 'O' PYRAMID LOGISTICS GROUP / Ms. Pyramid Pakistan

Haider Shamsi HAIDER SHAMSI AND CO.

Salman Talibuddin Kabraii & Talibuddin Advocates & Legal Counsellors

Saleem uz Zaman Kabraji & Talibuddin Advocates & Legal Counsellors

Khalid Daudpota KHALID DAUDPOTA & CO.

Anwar Mansoor Khan Khan & Associates

Mansoor Khan Khan & Associates

Said Khan News-VIS CREDIT INFORMATION SERVICES

Mahomed Jaffer ORR DIGNAM & CO.

Mamoon Khan ORR DIGNAM & CO.

Nadeem Ahmad ORR DIGNAM & CO.

Rajesh Khanna PORT SERVICES CORPORATION

Soli Parakh

PRICEWATERHOUSECOOPERS

Rashid Ibrahim PRICEWATERHOUSECOOPERS

Ikram Favaz QAMAR ABBAS & COMPANY

Abdul Rahman

Qamar Abbas & Company Iaved Khan

Raaziq International Pvt.

Masood Khan Afridi Rizvi, Isa, Afridi & Angell\*

Ali Adnan Ibrahim Rizvi, Isa, Afridi & Angell

Javed Iqbal Qureshi Rizvi, Îsa, Afridi & Angell

Faisal Fazli

Rizvi, Isa, Afridi & Angell Muhammed Akhtar Javed

STATE BANK OF PAKISTAN

Aftab Ahmed Khan Surridge & Beecheno

Khurran Rashid Surridge & Beecheno

Huma Shah Surridge & Beecheno Ilvas Zafar ZAFAR & ASSOCIATES LLP

Kenneth Barden MINISTRY OF FINANCE (REPUBLIC OF PALAU)

John Ridgeway PACIFIC LEGAL NETWORK

#### **PANAMA**

Raúl Zuñiga Brid Aleman, Cordero, Galindo &

Alfredo Ramirez Ir. Alfaro, Ferrer and Ramirez

Francisco Arias G. Arias Fabrega & Fabrega

Jorge González Arias, Aleman & Mora

José Miguel Navarrete Arosemena, Noriega & Contreras\*

Julio Cesar Contreras, III, Esq. Arosemena, Noriega & CONTRERAS

Shanina Iean Contreras I. Arosemena, Noriega & CONTRERAS

Luz María Salamina Asociación Panameña de Crédito

Ricardo Eskildsen Morales ESKILDSEN & ESKILDSEN

Jorge Garrido Garrido & Garrido

Juan Tejada Mora ICAZA, GONZALEZ-RUIZ & ALEMAN

Ramon Varela Morgan & Morgan

Francisco Pérez PATTON MORENO & ASVAT

Ebrahim Asyat PATTON MORENO & ASVAT

Ivette Martínez S. PATTON MORENO & ASVAT

Aleiandro Fernandez PRICEWATERHOUSE COOPERS

Ramon Ortega PRICEWATERHOUSE COOPERS

Ludovino Colón Sánchez PRICEWATERHOUSECOOPERS

Alexandra Duque SUCRE, ARIAS & REYES

Thais Chalmers Sucre, Arias & Reyes

José Juan Márquez SUCRE, ARIAS & REYES

Ernesto B Arias SUCRE, ARIAS & REYES

#### **PAPUA NEW GUINEA**

Anthony Smare ALLENS ARTHUR ROBINSON

Vincent Bull Allens Arthur Robinson

Lynette Baratai-Pokas CELCOR INC.

Winifred T. Kamit GADENS LAWYERS

John Ridgway PACIFIC LEGAL NETWORK

Thomas Taberia PRICEWATERHOUSE COOPERS

John Leahy PRICEWATERHOUSE COOPERS

Rob Aarvold STEAMSHIPS SHIPPING & Transport

Gaudi Kidu STRUCTON ARCHITECTS, LTD.

#### **PARAGUAY**

Luis Breuer BERKEMEYER ATTORNEYS AND Counselors

Hugo Berkemeyer BERKEMEYER ATTORNEYS AND Counselors

Julio Gonzalez Caballero CENTRAL DE RIESGOS CREDITICIOS DE BCP

Pablo Livieres Guggiari ESTUDIO JURIDICO CANIZA-LIVIERES

Nestor Loizaga Ferrere Abogados

Juan Bautista Fiorio Gimenez FIORIO, CARDOZO & ALVARADO

Marcelo Alvarado Fiorio, Cardozo & Alvarado

Armindo Riquelme FIORIO, CARDOZO & ALVARADO

Ramón Antonio Castillo Saenz

INFORMCONF S.A.

Esteban Burt

Roberto Moreno Rodriguez Alcala

MORENO RUFFINELLI & Asociados

Peroni, Sosa, Tellechea, Burt & NARVAIA\*

Daniel Elicetche PRICEWATERHOUSECOOPERS

Nadia Gorostiaga PRICEWATERHOUSECOOPERS

Ana Laura Godin PRICEWATERHOUSECOOPERS

Karina Lozano PRICEWATERHOUSE COOPERS

Andrea Downes SERVIMEX SACI

Rodolfo Vouga Vouga & Olmedo

María Sol Martínez Vouga & Olmedo

Olga Dios VOUGA & OLMEDO

Aleiandro Piera Zacarías Y Fernández

Sebastian Lovera Zacarías Y Fernández

#### PERU

Ernesto Andrade Veloz Andrade - Veloz and

Luís Fuentes Villarán BARRIOS FUENTES URQUIAGA

José A. Delmar BENITES, DE LAS CASAS, FORNO & UGAZ

Rafael Lengua BENITES. DE LAS CASAS. FORNO

Manuel Ugarte BENITES, DE LAS CASAS, FORNO & UGAZ

Carlos Vegas Camara Peruana de la CONSTRUCCION

Sergio Valencoso

Anabeli Gonzalez ESTUDIO FERRERO ABOGADOS

Guillermo Ferrero ESTUDIO FERRERO ABOGADOS

Marco Antonio Alarcón Piana ESTUDIO LUIS ECHECOPAR **GARCIA** 

Ricardo P. Silva ESTUDIO MUÑIZ, FORSYTH, RAMIREZ, PEREZ-TAIMAN & Luna Victoria

Manuel P. Olaechea Du Bois ESTUDIO OLAECHEA

José Antonio Olaechea ESTUDIO OLAECHEA

Jesús Matos ESTUDIO OLAECHEA

Manuel Villa-García ESTUDIO OLAECHEA

Guilhermo Alceu Auler FORSYTH & ARBE ABOGADOS

Gianina Gotuzzo HERNÁNDEZ & ROSSELLÓ Abogados

Juan Luis Hernández HERNÁNDEZ & ROSSELLÓ ABOGADOS

Jimy Francisco Atunga Rios MAV LOGISTICA Y TRANSPORTE S.A.

Carlos Gamarra Ministerio de Justicia del

Juan Luis Avendaño C. MIRANDA & AMADO ABOGADOS

Thomas Von Der Hevden PANALPINA TRANSPORTES MUNDIALES S.A.

Alonso Rey Bustamante PAYET, REY, CAUVI ABOGADOS

Mathias Reiser Panalpina Transportes Mundiales S.A.

Raul Lozano-Merino PEÑA, LOZANO, FAURA & ASOCIADOS

Humberto Allemant **PRICEWATERHOUSE**COOPERS

Pedro Grados Smith SUPERINTENDENCIA DE BANCA Y SEGUROS

# **PHILIPPINES**

Tadeo F. Hilado ABELLO CONCEPCION REGALA & CRUZ LAW FIRM

Teodore Regala Angara Abello Concepcion REGALA & CRUZ

Emerico de Guzman Angara Abello Concepcion REGALA & CRUZ

Gilberto Gallos Angara Abello Concepcion REGALA & CRUZ

Manuel Batallones BAP CREDIT BUREAU

Ciriaco S. Calalang CALALANG LAW OFFICES

Jesuito Morallos FOLLOSCO MORALLOS & HERCE

Ofelia Abueg-Sta.Maria LAND REGISTRATION AUTHORITY

Melva M. Evangelista-Valdez NARCISCO JIMENEZ GONZALES Liwanag Bello Valdez & CALUYA

Shirly E. Almazan PANALPINA WORLD TRANSPORT (PHILIPPINES) INC.

Victoria R. Tamavao PICAZO BUYCO TAN FIDER AND Santos

Genevieve Limbo PRICEWATERHOUSE COOPERS

Tammy Lipana PRICEWATERHOUSE COOPERS

Zaber Protacio PRICEWATERHOUSE COOPERS

Redentor Zapata Quasha Ancheta Peña & Nolasco

Janice Kae Ramirez Quasha Ancheta Peña & NOLASCO

Iazmin Banal ROMULO, MABANTA, BUENAVENTURA, SAYOC & DE

LOS ANGELES\* Olivia T. Olalia Romulo, Mabanta, BUENAVENTURA, SAYOC & DE

LOS ANGELES Ricardo I Romulo ROMULO, MABANTA BUENAVENTURA, SAYOC & DE

LOS ANGELES

ONGSIAKO

Romeo M. Mendoza Romulo, Mabanta, BUENAVENTURA, SAYOC & DE LOS ANGELES

Connie Chu ROMULO, MABANTA. BUENAVENTURA, SAYOC & DE

LOS ANGELES Nicanor N. Padilla SIGUION REYNA MONTECILLO &

Rolando Mario G. Villonco SIGUION REYNA MONTECILLO & ONGSIAKO

Romarie Villonco SIGUION REYNA MONTECILLO & ONGSIAKO

Cecile M.E. Caro Sycip salazar Hernandez & GATMAITAN

Emmanuel C. Paras SYCIP SALAZAR HERNANDEZ & GATMAITAN

Riza Faith Ybanez SYCIP SALAZAR HERNANDEZ &

**GATMAITAN** Elena Melita Chica THE LAW FIRM OF COLUSO, CHICA & ASSOCIATES

Jazmin Banal ROMULO, MABANTA, BUENAVENTURA, SAYOC & DE LOS ANGELES

#### **POLAND**

Andrzej Siemiatkowski ALLEN & OVERY

Tomasz Wojnarowicz ALLEN & OVERY

Arkadiusz Pedzich Allen & Overy

Radomil Charzynski ALLEN & OVERY

Maciej Duszczyk Biuro Informacji Kredytowej

Aleksander Borowicz
BIURO INFORMACII KREDYTOWEI

Karina Kusz Cargoforte Sp. z.o.o.

Tomasz Dys DYST LEGAL LAW OFFICE

Jaroslaw Wysocki GEODESY AND CARTOGRAPHY

Stanislas Dwernicki GIDE LOYRETTE NOUEL POLSKA

Anna Ratajczyk

GIDE LOYRETTE NOUEL POLSKA Magdalena Wolowska

GIDE LOYRETTE NOUEL POLSKA
Rafal Dziedzic

GIDE LOYRETTE NOUEL POLSKA

Robert Jędrzejczyk

GIDE LOYRETTE NOUEL POLSKA

Sergiusz Ciolkowski GIDE LOYRETTE NOUEL POLSKA

Jean Rossi GIDE LOYRETTE NOUEL POLSKA

Grzegorz Banasiuk
GIDE LOYRETTE NOUEL POLSKA

Dariusz Tokarczuk

Gide Loyrette Nouel Polska

Piotr Sadownik

GIDE LOYRETTE NOUEL POLSKA

Robert Windmill Haarmann Hemmelrath &

Partner Ewelina Stobiecka Haarmann Hemmelrath &

PARTNER
Tomasz Brudkowski
KOCHAŃSKI BRUDKOWSKI &

PARTNERS
Janusz Zaleski

NATIONAL ASSOCIATION OF BUILDING EMPLOYERS

Marta Soltysik Nörr Stiefenhofer Lutz Law

Patryk Figiel
Nörr Stiefenhofer Lutz Law

Katarzyna Domanska-Moldawa

Nörr Stiefenhofer Lutz Law Firm

Peter Urbanek Nörr Stiefenhofer Lutz Law Firm

Piotr Kaim
PRICEWATERHOUSECOOPERS

Piotr Kowalski PricewaterhouseCoopers

Josef Banach
PRICEWATERHOUSECOOPERS

Bartlomiej Raczkowski SOLTYSINSKI KAWECKI & SZLEZAK, MEMBER OF IUS LABORIS

Joanna Luzak Soltysinski Kawecki & Szlezak, member of Ius Laboris

Krzysztof Pawlak Soltysinski Kawecki & Szlezak, member of Ius Laboris

Tamasz Kanski SOLTYSINSKI KAWECKI & SZLEZAK, MEMBER OF IUS LABORIS

Steven Wood TGC POLSKA LAW FIRM

Anna Dzieciatkowska TGC Polska Law Firm

Dariusz Wasylkowski Wardyński i Wspólnicy

Weronica Pelc WARDYŃSKI I WSPÓŁNICY

Krzysztof Wierzbowski Wierzbowski i Wspólnicy

Bozena Ciosek Wierzbowski i Wspólnicy

#### PORTUGAL

Marta Leitão Abreu & Marques, Vinhas e Associados

Isabel Pires Marques

ABREU & MARQUES, VINHAS E

Miguel de Avillez Pereira ABREU, CARDIGOS & ASSOCIADOS

João Gonçalves Assunção ABREU, CARDIGOS & ASSOCIADOS

Filipa Nevoa Abreu, Cardigos & Associados

Pedro Sousa Uva ABREU, CARDIGOS & ASSOCIADOS

Catarina Araújo

ASSOCIADOS

Francisco Jose Maia Coelho AICCOPN

Pedro Porto Dordio

António Frutuoso de Melo e

José J. Tomaz Gomes Associação de Empresas de

Associação de Empresas de Construção e Obras Públicas Margarida Ramalho

Associação de Empresas de Construção e Obras Públicas

João Cadete de Matos BANCO DE PORTUGAL

Manuel P. Barrocas
BARROCAS & ALVES PEREIRA

Cristina Cabral Ribeiro Barrocas & Alves Pereira

Jorge Neves Barrocas & Alves Pereira Francisco Lino Dias BARROS, SOBRAL, G. GOMES & ASSOCIADOS

Sonia Goncalves Anjo BARROS, SOBRAL, G. GOMES & ASSOCIADOS

Susana Braz

Barros, Sobral, G. Gomes & Associados

Inês Reis

Carlos Aguiar, P. Pinto & Associados, member of Ius Laboris

Carlos de Sousa e Brito Carlos de Sousa e Brito & ASSOCIADOS

Antonio Souta Centro de Formalidades de Empresa

Fernando Marta CREDINFORMACOES

Joao Moucheira Directorate General of Registry and Notary Civil Service

António Luís Figueiredo Directorate General of Registry and Notary Civil Service

Vitorino Oliveira

DIRECTORATE GENERAL OF
REGISTRY AND NOTARY CIVIL
SERVICE

Rita Gouveira Goncalves Pereira, Castelo Branco & Associados

M. Bowman IBICO

Cristina Dein JALLES ADVOGADOS

Djamila Osman Miranda, Correia, Amendoeira & Associados

Segismundo Pinto Basto MORAIS LEITAO, J. GALVAO TELES & ASSOCIADOS\*

Margarida Lima Rego Morais Leitao, J. Galvao Teles & Associados

Filipa Pedroso Morais Leitao, J. Galvao Teles & Associados

Vicky Rodriguez

Neville de Rougemont &

Associados
Francisco Salgueiro

Francisco Salgueiro

NEVILLE DE ROUGEMONT &

Ines Mendes Oliveira
NEVILLE DE ROUGEMONT &

Rosemary de Rougemont NEVILLE DE ROUGEMONT & ASSOCIADOS

Associados

& Amendoeira

Rui Amendoeira PEREIRA DE MIRANDA, CORREIA

Ana Margarida Maia
PEREIRA DE MIRANDA, CORREIA
& AMENDOEIRA

Jorge Lopes POLYTECHNIC INSTITUTE OF BRAGANÇA

Rita Marques
PRICEWATERHOUSECOOPERS

Carlos Bernardes
PRICEWATERHOUSECOOPERS

Marta Elisa Machado PRICEWATERHOUSECOOPERS

Jorge Figueiredo PRICEWATERHOUSECOOPERS

Rita Granado Antunes VIEIRA DE ALMEIDA & ASSOCIADOS

Fernando Resina da Silva VIEIRA DE ALMEIDA & ASSOCIADOS

Patrícia Vinagre e Silva VIEIRA DE ALMEIDA & ASSOCIADOS

#### **PUERTO RICO**

Rubén M. Medina-Lugo Cancio, Nadal, Rivera & Díaz

Julio Vizcarrondo

Desarrollos Metropolitanos

Juan Carlos Pérez Otero FIDDLER, GONZÁLEZ & RODRÍGUEZ

Luis Mongil-Casasnovas

Martinez Odell & Calabria

Samuel Céspedes, Jr McConnell Valdes

Harry Cook
McConnell Valdes

Jorge Ruiz Montilla

McConnell Valdes
Tomás Acevedo
McConnell Valdes

Victor Rodriguez

MULTITRANSPORT & MARINE

Carmen Eva Garcias Cardenas NICHOLAS NOGUERAS & Co.

Victor Rodriguez

PRICEWATERHOLISE COOPERS

Fernando J. Bonilla Esq.
PUERTO RICO PORTS AUTHORITY

Ralph Vallone Jr.
RALPH VALLONE JR., LAW

Myriam Matos-Bermudez SOSA LLORENS CRUZ NERIS &

ASSOCIATES
James A. Arroyo

# TRANSUNION DE PUERTO RICO ROMANIA

Silviu Ginju

ADD CARGO Veronica Grunzsnicki

BABIUC SULICA & ASSOCIATES
Catalin Tripon

BABIUC SULICA & ASSOCIATES
Serban Epure

BIROUL DE CREDIT
Potyesz Tiberu
BITRANS LTD., MEMBER OF
WORLD MEDIATRANS GROUP

Daniel Bruma
Bostina & Associates

Ciprian Glodeanu Bostina & Associates

Christina Spyridon
IKRP ROKAS & PARTNERS

Crenguta Leaua

Gelu-Titus Maravela Musat & Asociatii

Ion Dragulin National Bank of Romania

Manuela M. Nestor NESTOR NESTOR DICULESCU KINGSTON PETERSEN\*

Cristina Virtopeanu NESTOR NESTOR DICULESCU KINGSTON PETERSEN

Laura Ardeleanu Nestor Nestor Diculescu Kingston Petersen

Paraschiva Suica-Neagu Nestor Nestor Diculescu Kingston Petersen

Laura Duca

Nestor Nestor Diculescu Kingston Petersen

Cristina Clujescu
PRICEWATERHOUSECOOPERS

Oana Manuceanu
PRICEWATERHOUSECOOPERS

Alina Manescu
PRICEWATERHOUSECOOPERS

Roxana Teodorovici

PRICEWATERHOUSECOOPERS

Romulus Badea
PRICEWATERHOUSECOOPERS

Andreea Vatui

PRICEWATERHOUSE COOPERS

Dan Badin

PRICEWATERHOUSE COOPERS

Diana Coroaba

PRICEWATERHOUSECOOPERS
Anca Sandru

RACOTI, PREDOIU & PARTNERS

Daniel Lungu RACOTI, PREDOIU & PARTNERS

Neil McGregor

S.C.P.A. POPESCU & ASOCIATII Arina Dobrescu

Arina Dobrescu
S.C.P.A. POPESCU & ASOCIATII

Anamaria Corbescu SALANS Perry V. Zizzi

SALANS
Obie L. Moore

SALANS Tiberiu Csaki

SALANS

Mihaela Marin

Acsinte Constantin Cristian SC ROMTRANS SA BUCHAREST

Razvan Dinca Stoica & Asociatii Attornesy

AT LAW

Cristiana Stoica

STOICA & ASOCIATII ATTORNESY

AT LAW
Theodor Catalin Nicolescu
THEODOR NICOLESCU LAW
OFFICE

# RUSSIA

Irina Strizhakova

Andreas Neocleous & Co.

Aexev Tokovinin Andreas Neocleous & Co.

Evgeny Revzman Baker & McKenzie

Andrey Zhdanov BAKER & MCKENZIE Stepan Lubavsky Baker & McKenzie

Vladimir Dragunov Baker & McKenzie

Dmitry Besedin Besedin Avakov Tarasov & PARTNERS

David Griston CMS CAMERON MCKENNA

Victor Sneguirev DLA PIPER RUDNICK GRAY CARY

Marc Solovei GIDE LOYRETTE NOUEL\* Olga Revzina

GIDE LOYRETTE NOUEL VOSTOK

Iulia Koroleva GIDE LOYRETTE NOUEL VOSTOK

Janna Mansourova GIDE LOYRETTE NOUEL VOSTOK

David Lasfargue GIDE LOYRETTE NOUEL VOSTOK

Dimitry Kafanov INMAR LEGAL CO.

Darya Angelo LAW FIRM ALRUD

Anna Zvereva

LAW FIRM ALRUD Sergey Gerasimov

LAW FIRM ALRUD Alexander Belov LAW FIRM ALRUD

Fedor Bogatyrev LAW FIRM ALRUD

Anatoly E. Andriash MACLEOD DIXON

Iason Sande MACLEOD DIXON

Albert Abdouline Maersk Logistics Russia

Alexandra Andreeva PANALPINA WORLD TRANSPORT

Irina Im PRICEWATERHOUSE COOPERS

Steven Snaith

PRICEWATERHOUSE COOPERS

Andrey Shpak

PRICEWATERHOUSE COOPERS

Evgeny Sheenko PRICEWATERHOUSECOOPERS

Elena Subocheva RUSSIN & VECCHI

Natalia Prisekina Russin & Vecchi

Sergei Lazarev Russin & Vecchi

#### RWANDA

André Verbruggen

François Bikolimana CABINET AUGECO SARL Jean Marie Vianney Mugemana

CABINET D'AVOCATS MUGEMANA

Emile Masumbuko CABINET MAÎTRE EMILE Masumbuko Nde

Isaie Mpayimana CABINET ME ISAIE MPAYIMANA

Jean Haguma HAGUMA & ASSOCIÉS Christian Ndondera HAGUMA & ASSOCIÉS

Eugene Rurangwa MINISTÈRE DES TERRES, Environnement, Forêts, Eau ET RESSOURCES NATURELLES

Angelique Kantangwa NATIONAL BANK OF RWANDA

Annie Kairaba-Kyambadde RWANDA INITIATIVE FOR Sustainable Development (RISD) / LANDNET

Eric Nsengimana WORLD FREIGHT SARL

#### SAMOA

Sili M. Alapati Brown ALCC BROWN ENT. CO. LTD.

Andrew Holford ANZ BANK SAMOA LTD.

Umni Kesaan ANZ BANK SAMOA LTD.

Lawrie Burich L. Burich-Building CONTRACTORS

Shellev Burich L. BURICH-BUILDING Contractors

Jerry James S. Brunt BRUNT & KELL

Murray Drake DRAKE & CO.

Ruby Drake

Patrick Fepulea'I FEPULEA'I & SHUSTER

George Latu LATUE LAW OFFICE

Fiona Ev

LATUEY LAW OFFICE

Robert Barlow

Krase, Enari & Barlow Maria Melei

SAMOA CHAMBER OF COMMERCE & INDUSTRY

Paparu John Ryan Samoa Ports Authority

J. Saufoi Moors MINISTRY OF WORKS, Transport & Infrastructure

Chris Grant LAND EQUITY INTERNATIONAL

Denis Bracy LAND EQUITY INTERNATIONAL

Kevin Nettle

LAND EQUITY INTERNATIONAL

Arthur R. Penn LESA MA PENN

Semi Leung Wai LEUNG WAI LAW FIRM Majaya V. Peteru MAIAVA VR PETERII LAW FIRM

John Ridgway Pacific Legal Network

Elon P. Betham SAMOA SHIPPING SERVICES LTD.

Leulua'iali'i Tasi Malifa

Ray Schuster OFFICE OF THE ATTORNEY

Amaramo Sialoa KVA CONSULT

Grace Stowers STEVENSONS LAWYERS

Keilani Soloi SOLOI SURVEY SERVICES

TOAHOA R S Steve Baker WESTPAC

Toleafoa Toailoa

#### SAO TOME AND PRINCIPE

Flávio Miguel Viegas Pinto CENTRAL BANK OF SAO TOMÉ E PRÍNCIPE

Iulio Miguel Silva CONSTROME

Kiluange Tiny IURISTEP

Edmar Carvalho Miranda, Correia, Amendoeira & Associados

Alberto Galhardo Simões Miranda, Correia, AMENDOEIRA & ASSOCIADOS

Fernando Barros PRICEWATERHOUSECOOPERS

Julian Ince PRICEWATERHOUSECOOPERS

Pedro Calixto PRICEWATERHOUSECOOPERS

Maria Cristina Lourenço do Sacramento ATS-AGÊNCIA DE TRANSITOS VIAGENS E LOGÍSTICA LDA

## SAUDI ARABIA

Smaer Pharaon Abu-Ghazaleh Legal

David K. Johnson AL JURAID & COMPANY / PRICEWATERHOUSE COOPERS

Soudki Zawaydeh AL JURAID & COMPANY /

PRICEWATERHOUSECOOPERS Taj Eldin M. Hassan AL-GHAZZAWI PROFESSIONAL

Belal Talal Al Ghazzawi Al-Ghazzawi Professional ASSOCIATION

Talal Amin Al Ghazzawi Al-Ghazzawi Professional ASSOCIATION

Iochen Hundt AL-SOAIB LAW FIRM

ASSOCIATION

Abdulaziz Zaibag Alzaibag Consultants

Majed Mohammed Garoub LAW FIRM OF MAJED M. GAROUR

George Sayen LEGAL ADVISORS IN ASSOCIATION

WITH BAKER & MCKENZIE LTD.

Adel ElZein Mohamed Ben Laden Law

Adel Elsaid PANALPINA / GHASSAN

Sami Al-Sarrai PRICEWATERHOUSECOOPERS

Fahd Al-Mufarrii SAUDI ARABIAN MONETARY AGENCY

Tario Javed SAUDI ARABIAN MONETARY

Mohammad S. Aba Al-Khail SAUDI ARABIAN MONETARY

Nabil Abdullah Al-Mubarak SAUDI CREDIT BUREAU-SIMAH

Ali Abedi

THE ALLIANCE OF ABBAS F. GHAZZAWI & CO. AND HAMMAD & AL-MEHDAR

Abdul Kareem THE ALLIANCE OF ABBAS F. GHAZZAWI & CO. AND HAMMAD & AL-MEHDAR

Ceyda Okur THE ALLIANCE OF ABBAS F. GHAZZAWI & CO. AND HAMMAD & AL-MEHDAR

Mohammed Al-Jaddan The Law Firm of Yousef and MOHAMMED AL-JADDAN

Abdullah Al-Hashim THE LAW FIRM OF YOUSEF AND MOHAMMED AL-JADDAN

John Beaumont THE LAW FIRM OF YOUSEF AND Mohammed Al-Jaddan

Sameh M. Toban TOBAN LAW FIRM

#### **SENEGAL**

Moustapha N'Doye PRIVATE ATTORNEY

Andrée Diop-Depret ARCHITECTE

Pap Oumar Sakho CABINET D'AVOCATS OUMAR SAKHO

Rita Fall AGENCE CHARGÉE DE LA PROMOTION DE L'INVESTISSEMENT ET DES GRANDS TRAVAUX

Amadou C. Sall AGENCE CHARGÉE DE LA PROMOTION DE L'INVESTISSEMENT ET DES GRANDS TRAVAUX

Ameth Ba CABINET BA & TANDIAN Khaled Houda

Cabinet Kanjo Koita

AFRICAINE

Fatimatou Zahra Diop CENTRALE DES RISQUES DE L'Union Monétaire Ouest

François Nare CENTRALE DES RISQUES DE L'Union Monétaire Ouest AFRICAINE

Mamadou Sereme CENTRALE DES RISQUES DE L'Union Monétaire Ouest

Ibrahima Mbodj ETUDE MAÎTRE ÎBRAHIMA MBODI

Ndjaye Mbodj ETUDE MAÎTRE IBRAHIMA MRODI

Sidy Abdallah Kanoute Etude Maitre Sidy Kanouté Jacques Chareyre

FIDAFRICA / PRICEWATERHOUSECOOPERS

Saliou Niang FIDAFRICA / PRICEWATERHOUSECOOPERS

Olivier Wybo FIDAFRICA / PRICEWATERHOUSE COOPERS

François Sarr FRANÇOIS SARR & ASSOCIÉS\*

Edgar Julienne Maersk Logistics Steven Jansen

Maersk Sealand Ramatoulaye Diagne

Ordre des Architectes Mame Adama Gueye

SCP MAME ADAMA GUEYE & ASSOCIES Mamadou Mbave SCP MAME ADAMA GUEYE &

#### SERBIA -MONTENEGRO

Katarina Nedelikovic

Iovana Ilic

Associes

PRICEWATERHOUSE COOPERS

Ielena Diokic PRICEWATERHOUSE COOPERS

Mike Ahern PRICEWATERHOUSE COOPERS

Robert Brugger PANALPINA WELTTRANSPORT GMBH

Nenad Tisma BN BOS SPED

Neli Markovic CREDIT INFORMATION SYSTEM

Mila Kasalica CREDIT INFORMATION SYSTEM Todd Robinson

HAYHURST ROBINSON LAW **OFFICES** Miodrag Markovic HAYHURST ROBINSON LAW

OFFICES Manolis Ktistakis

IKRP ROKAS & PARTNERS Petar Stojanovic IOKSOVIC, STOIANOVIC &

PARTNERS Julijana Jevtic LAW OFFICES JANKOVIC, POPOVIC

Natasa Cveticanin LAW OFFICES JANKOVIC, POPOVIC & MITIC

Ivan Petrovic

LAW OFFICES JANKOVIC, POPOVIC

MITTIC

Srdja M. Popovic Law offices Popovic, Popovic, Samardzija & Popovic

Lidija Tomasovic Law offices Popovic, Popovic, Samardzija & Popovic

Zivka Djuric Ministry of Labour, Employment and Social Affairs

Relja Zdravkovic Schoenherr Rechtsanwaelte

Oliver Haussmann Schoenherr Rechtsanwaelte

Relja Zdravkovic Schoenherr Rechtsanwaelte

Oliver Haussmann

SCHOENHERR RECHTSANWAELTE Dubravka Kosic

Dubravka Kosic
STUDIO LEGALE SUTTI
Bojana Bregovic

WOLF THEISS Vidak Kovacevic

WOLF THEISS
Milos Zivkovic

ZIVKOVIC & SAMARDZIC LAW OFFICE

#### SIERRA LEONE

Denis Cordel Bolloré DTI - SDV

Jean Marcel Gariador BOLLORÉ DTI - SDV

Darcy White

PRICEWATERHOUSE COOPERS

George Kwatia
PRICEWATERHOUSECOOPERS

Charles Egan
PRICEWATERHOUSECOOPERS

Shaira Adamali

PRICEWATERHOUSECOOPERS
Abdul Tejan-Cole

A. TEJAN-COLE AND ASSOCIATES

Sonkita Conteh
A. TEJAN-COLE AND ASSOCIATES

Oliver Onylander ADELE CHAMBERS

Berthan Macaular
BASMA & MACAULAY

Mariama Dumbuya Legal Access Through Women Yearning Equality Rights and Social Justice (L.A. W.Y.E.R.S.)

Farid Alghali ROBERTS AND PARTNER

Ibrahim S. Yillah ROBERTS AND PARTNER

Emmanuel Roberts ROBERTS AND PARTNER

Centus Macauley
ROBERTS AND PARTNER

AGENCIES LTD.

Corneleius Adeyemi Max-Williams I SIERRA LEONE SHIPPING

Rowland S.V. Wright Wright & Co. Barristers & Solicitors

#### **SINGAPORE**

Aloysius Leng

Monica Neo CHANTAN LLC

George Tan CHANTAN LLC

Sam Bonifant
CLIFFORD CHANCE

Nandakumar Ponniya CLIFFORD CHANCE

Ai-Chuin Serene Chee

DONALDSON & BURKINSHAW\*

Sharon Tay

DONALDSON & BURKINSHAW

Chi Duan Gooi Donaldson & Burkinshaw

David Teo

Donaldson & Burkinshaw

Chit Fai Kelry Loi Donaldson & Burkinshaw

Bok Hoay Tan Donaldson & Burkinshaw

Latiff Ibrahim Harry Elias Partnership

Alvin Lingam Harry Elias Partnership

Mun Wah Cheong

JTC CORPORATION
Benjamin Yap

KELVIN CHIA PARTNERSHIP
Tony Chua

MAERSK SINGAPORE PTE LTD.

Freddy Kuan Multimodal Transport Group Network

Eric Swee
Panalpina World Transport
(S) Pte Ltd

See Tiat Quek
PRICEWATERHOUSECOOPERS

Deepak Kaul PRICEWATERHOUSE COOPERS

Paula Eastwood PRICEWATERHOUSE COOPERS

Kala Anandarajah RAJAH & TANN Lim Wee Teck RAJAH & TANN

Ong Hway Cheng RAJAH & TANN

Lee Lay See Rajaн & Tann

Priya Selvam *Rajaн & Tann* 

Teng Siu Ing Singapore Land Authority

Beng Hong Ong Wong Tan & Molly Lim LlC

#### **SLOVAKIA**

Renatus Kollar Allen & Overy

Sonia Horváthová

ALLEN & OVERY BRATISLAVA,
S.R.O.

Pavol Erben Blaha, Erben & Partneri Jana Moravcikova ČECNAHOVÁ RAKOVSKÝ\*

Katarina Cechova ČECNAHOVÁ RAKOVSKÝ

Tomáš Rybár ČECNAHOVÁ RAKOVSKÝ

Michaela Jurková Čecnahová Rakovský Tomáš Zarecký

ČECNAHOVÁ RAKOVSKÝ
Zuzana Petrasova
ČECNAHOVÁ RAKOVSKÝ

Tomáš Maretta ČECNAHOVÁ RAKOVSKÝ

Roman Bircak ČECNAHOVÁ RAKOVSKÝ

Jana Štelbacká ČECNAHOVÁ RAKOVSKÝ

Radoslav Saly ČECNAHOVÁ RAKOVSKÝ

Martin Javorcek CMS CARNOGURSKÝ

Juraj Elias CMS Carnogurský

Tomás Kamenec DEDÁK & PARTNERS, S.R.O.

Jana Brezinova Dedák & Partners, s.r.o.

Peter Neštepný DETVAI LUDIK MALÝ UDVAROS

Jozef Malý DETVAI LUDIK MALÝ UDVAROS

Miloš Kachňák Detvai Ludik Malý Udvaros

Michaela Špetková Geodesy, Cartography and Cadastre Authority of the Slovak Republic

Nadezda Niksova Geodesy, Cartography and Cadastre Authority of the Slovak Republic

Martin Bednár HMG & PARTNERS, S.R.O.

Monika Berecova Ministry of Labour, Social Affairs and Family

Milan Šemelák Ministry of Labour, Social Affairs and Family

Roman Turok-Hetes National Bank of Slovakia

Lenka Očkaiková PETERKA & PARTNERS

Ondrej Dusek PETERKA & PARTNERS

Robert Brugger
PANALPINA WELTTRANSPORT
GMBH

Todd Bradshaw
PRICEWATERHOUSECOOPERS

Georgina Galova
PRICEWATERHOUSECOOPERS

Radmila Benkova PRICEWATERHOUSECOOPERS

Clare Moger
PRICEWATERHOUSE COOPERS

Zuzana Valerova
PRICEWATERHOUSECOOPERS

Ján Budinský SCB – SLOVAK CREDIT BUREAU,

S.R.O.

Dagmar Zukalova SKLEGAL, LAW OFFICE

Michal Luknar Squire, Sanders & Dempsey S.R.O.

Lenka Subenikova WOLF THEISS

Erik Steger WOLF THEISS

#### **SLOVENIA**

Tina Rozman Kasnik BANK OF SLOVENIA

Simon Bračun COLJA, ROJS & PARTNERJI

Barbara Kozaric DELOITTE & TOUCHE TOHMATSU

Andraz Brodnjak

DELOITTE & TOUCHE

TOHMATSU

Nada Drobnic Deloitte & Touche Tohmatsu

Marina Ferfolja Howland

FERFOLJA, LJUBIC IN PARTNERJI Renata Šterbenc

LAW OFFICE JADEK & PENSA Aleksandra Jemc LAW OFFICE JADEK & PENSA

Pavle Pensa LAW OFFICE JADEK & PENSA

Sreco Jadek Law Office Jadek & Pensa

Ursa Penca LAW OFFICE JADEK & PENSA

Boris Ruzic Ministry of Labour, Family and Social Affair

Borut Brezovar Ministra of Labour, Family and Social Affair

Grega Peljhan Odvetniška družba Colja, Rojs & partnerji, o.p., d.n.o.

Robert Brugger
PANALPINA WELTTRANSPORT
GMBH

Janja Ovsenik PRICEWATERHOUSECOOPERS

Danilo Marinovic
PRICEWATERHOUSECOOPERS

Lucijan Klemencic
PRICEWATERHOUSECOOPERS

Crtomir Borec
PRICEWATERHOUSECOOPERS

Iain McGuire
PRICEWATERHOUSECOOPERS

Florian Kirchhof SCHOENHERR RECHTSANWAELTE

Simon Seibert Seibert Seibert

Rudi Šelih Šelih, Šelih, Janezic & Jarkovic

Andrej Jarkovič ŠELIH, ŠELIH, JANEZIC & JARKOVIC Natasa Pipan Nahtigal ŠELIH, ŠELIH, JANEZIC & JARKOVIC

Alojz Zupančič SLOVENIAN CUSTOMS ADMINISTRATION

Borut Cvar Surveying and Mapping Authority of the Republic of Stovenia

Bozena Lipej
SURVEYING AND MAPPING
AUTHORITY OF THE REPUBLIC OF

#### **SOLOMON ISLANDS**

Don Whinfield
The Bluff Consulting and
Agriculture

Bruce Saunders
BIS AGENCIES LIMITED

John Ridgway

PACIFIC LEGAL NETWORK
Wayne Morris
PRICEWATERHOUSE COOPERS

## SOUTH AFRICA

Fatima Bhyat Roelof Grové

Adams & Adams

Michael Adcock

BOWMAN GILFILLAN\*

Claire Tucker BOWMAN GILFILLAN

Fatima Laher
BOWMAN GILFILLAN
Tim Gordon-Grant

BOWMAN GILFILLAN
Michael Vorster

Bowman Gilfillan Heidi Bell

BOWMAN GILFILLAN
Kim Goss
BOWMAN GILFILLAN

Paul Coetser Brink Cohen Le Roux

Randall van Voore

Osafo Gyimah Construction Industry Development Board

Llevellyn Van Wyk

Ivan Tshimangwe
DELANGE INC
Eamonn Quinn

EAMONN DAVID QUINN ATTORNEY Miranda Feinstein

EDWARD NATHAN Gretchen De Smit

MACRAE

EDWARD NATHAN
Andrea Bezuidenhout
FINMARK TRUST

Jude Kearney LeBoeuf Lamb Greene &

Mary Chege-Mwangi LeBOEUF LAMB GREENE & MACRAE Rajen Ranchhoojee LEBOEUF LAMB GREENE & MACRAE

Victor Mesquita Manica Africa

Erle Koomets PRICEWATERHOUSECOOPERS

Jenny Murphy SAFCOR PANALPINA

Peter Sands SDV Transami (Pty) Ltd

Ralph Zulman SUPREME COURT OF APPEAL OF SOUTH AFRICA

Lauren Flemming TRANSUNION ITC

Ann Boulton TRANSUNION ITC

Renee Kruger Webber Wentzel Bowens

José Gómez Garrido ALTIUS S.A.

Cristina Calvo ASHURST

Anselmo Diaz Fernández BANK OF SPAIN

Nicolas Nogueroles Colegio de Resgitradores de la Propiedad y Mercantiles DE ESPAÑA

Guillermo Frühbeck Dr. Frühbeck Abogados y ECONOMISTAS

Fermin Córdoba Gavín ECHECOPAR ABOGADOS LAW FIRM

Miquel Palleres ED ALTAYA

Nicolas Vedrenne EXPERIAN BUREAU DE CREDITO

Ana Iust Luris Valls Abogados

Carlos Vall LURIS VALLS ABOGADOS

Calvin A. Hamilton Monereo, Meyer & MARINEL-LO

Sönke Schlaich Monereo, Meyer & MARINEL-LO

Andres Monereo Velasco Monereo, Meyer &

MARINEL-LO Alfonso Pedrajas

MULLERAT Iván Delgado PÉREZ-LLORCA

Pedro Pérez-Llorca Zamora PÉREZ-LLORCA

Siro Arias

ESPAÑA

PRICEWATERHOUSE COOPERS

Basilio Aguirre REGISTRO DE LA PROPIEDAD DE

Roser Ràfols ROCA JUNYENT ADVOCATS

Iñigo Sagardoy de Simón Sagardoy & Abogados, MEMBER OF IUS LABORIS

Ricardo Rebate Labrandero SÁNCHEZ PINTADO, NÚÑEZ & ASOCIADOS

Pilar Salinas Sánchez Pintado, Núñez & Asociados

Marco Zambrini Uría & Menéndez Arancha Seva García

Uría & Menéndez Charles Coward

URÍA & MENÉNDEZ Candido Paz-Ares Uría & Menéndez

Alejandro Ferreres Uría & Menéndez

Pablo González-Espejo Uría & Menéndez

Rafael Sebastián Urfa & MENÉNDEZ

Eduardo Rodríguez-Rovira Uría & Menéndez

#### SRI LANKA

Ajith Nivard Cabraal CABRAAL CONSULTING GROUP (PVT) LTD, MANAGEMENT Consultants

NPH Amarasena CREDIT INFORMATION BUREAU OF SRI LANKA

Avindra Rodrigo F.I. & G DE SARAM\*

Roshani Kobbekaduwa F.J. & G DE SARAM

Ayomi Aluwihare-Gunawardene F.J. & G DE SARAM

John Wilson, Jr. JOHN WILSON PARTNERS

Rujaratnam Senathi Rajah IULIUS & CREASY

Amila Fernando JULIUS & CREASY

T.G. Gooneratne IULIUS & CREASY

Madawan Amarasiri Mega Trend International PVT. LTD.

Asiri Perera MIT CARGO LTD

Paul Ratnayeke PAUL RATNAYEKE ASSOCIATES

Daya Weeraratne PRICEWATERHOUSE COOPERS

Subashini Abraham SUDATH PERERA ASSOCIATES

Sudath Perera SUDATH PERERA ASSOCIATES

Ramani Muttettuwegama TICHURELVAM ASSOCIATES

Asanka Abeysekera TICHURELVAM ASSOCIATES

Sharmela de Silva TIRUCHELVAM ASSOCIATES

Niranjan Sinnethamby TIRUCHELVAM ASSOCIATES

Mayuri Kodikara TIRUCHELVAM ASSOCIATES

Mahinda Haradasa VARNERS LANKA OFFICE

#### SUDAN

Mohamed Osman DARKA FOR TRADING AND Services Co. Ltd.

Abdel Gadir Warsama Ghalib Dr. Abdel Gadir Warsama Ghalib & Associates Legal FIRM

Abdullah A. Abozaid LAW OFFICE OF ABDULLAH A. AROZAID

Tarig Mahmoud Elsheikh MAHMOUD ELSHEIKH OMER & ASSOCIATES

#### SWEDEN

Carl Östring ADVOKATFIRMAN FYLGIA KB

Lars Nylund Advokatfirman Fylgia KB

Magnus Graner Advokatfirman Lindahl Olof Hallberg

Advokatfirman Lindahl

Pernilla Carring Advokatfirman Lindahl

Martin Pagrotsky Advokatfirman Vinge

Robert Wikholm Advokatfirman Vinge

Lars Hartzell Elmzell Advokatbyrå HB, MEMBER OF IUS LABORIS

Karl-Arne Olsson GÄRDE WESSLAU

Peder Hammarskiöld HAMMARSKIÖLD & CO.

Eric Halvarsson Hammarskiöld & Co.

Susanne Öhbom Hökerberg & Söderqvist Advokatbyrå KB

Mattias Örnulf Hökerberg & Söderqvist Advokatryrå KB

Bengt Kjellson Lantmäteriet

Camilla Levinsson MAGNUSSON WAHLIN QVIST STANBROOK ADVOKAT

Mats Berter MAGNUSSON WAHLIN QVIST STANBROOK ADVOKAT

Martin Wallin Maître[.inklaters **Advokatbyra** 

Henric Diefke Mannheimer Swartling Advokatbyrå

Hans Andersson MINISTRY OF INDUSTRY, EMPLOYMENT AND COMMUNICATIONS

Lennart Palm NNR (BOARD OF SWEDISH INDUSTRY AND COMMERCE FOR BETTER REGULATION)

Tomas Lööv NNR (BOARD OF SWEDISH INDUSTRY AND COMMERCE FOR BETTER REGULATION)

Stefan Sjöblom PANALPINA SWEDEN AB Christa Persson PANALPINA SWEDEN AR

Hedda Stiernstedt PRICEWATERHOUSECOOPERS

Roger Gavelin PRICEWATERHOUSE COOPERS

Ake Radberg SWEDISH CONSTRUCTION FEDERATION

Tommy Bisander UCAB

Malin Ohlin-Akermark VINGE KB, ADVOKATFIRMAN\*

#### SWITZERLAND

Robert Lüssi Administration Fédérale des Douanes Suisses

Peter R. Altenburger Altenburger & Partners

Frédéric Bétrisey BAKER & MCKENZIE

Philippe de Salis BOREL & BARBEY

Andrea Molino Brunoni Pedrazzini Molino Mottis

Barbara Stöckli-Klaus FRORIEP RENGGLI

Beat M. Barthold Froriep Renggli

Marc-André Tudisco Interkantonaler Verband für ARBEITNEHMERSCHUTZ

Wassilos Lytras MAERSK LOGISTICS SWITZERLAND LTD.

Jacques Tissot Office Chargé du droit du REGISTRE FONCIER ET DU DROIT FONCIER

Urs Klöti

PESTALOZZI LACHENAL PATRY\* Robert Furter

PESTALOZZI LACHENAL PATRY Eva Leuthold

PESTALOZZI LACHENAL PATRY Karl Arnold

PESTALOZZI LACHENAL PATRY Guy-Philippe Rubeli PESTALOZZI LACHENAL PATRY

Michael Kramer

PESTALOZZI LACHENAL PATRY Marcel Zehnder

**PRICEWATERHOUSE**COOPERS Katja Roppelt **PRICEWATERHOUSECOOPERS** 

Andrin Waldburger PRICEWATERHOUSE COOPERS

Martina Schmid PRICEWATERHOUSE COOPERS

Beat Büchler SBI GRUPPE DER Schweizerischen BAUINDUSTRIE

Daniel Steudler SWISS FEDERAL DIRECTORATE OF CADASTRAL SURVEYING

Suzanne Eckert Wenger Plattner

Marc Tütsch WENGER PLATTNER Hans R. Hintermeister ZEK SWITZERLAND

Movazza Al-Ashhab ACCOUNTING CENTER

Kanaan Al\_Ahmar AL-AHMAR & PARTNERS Alissar Al-Ahmar

AL-AHMAR & PARTNERS Moussa Mitry

Damascus University / Louka & MITRY LAW OFFICE

Ousama Karawani KARAWANI LAW OFFICE Fady Kardous

KARDOUS LAW OFFICE

Mazen Khaddour LAW OFFICE OF M KHADDOUR

Housam Safadi SAFADI BUREAU

Nabih Alhafez SFS (SPEED FORWARD SHIPPING)

Riad Daoudi Syrian Arab Consultants Law

OFFICE Hani Bitar Syrian Arab Consultants Law

# TAIWAN, CHINA

Andrew Yeh Panalpina Taipei

Justin Liang BAKER & MCKENZIE

Bee Leay Teo BAKER & MCKENZIE

Cindy Chou CHEN, SHYUU& PUN

James Hong CHEN, SHYUU& PUN

Zue Min Hwang CHINESE NATIONAL ASSOCIATION OF GENERAL CONTRACTORS

C F Tsai

DEEP & FAR, ATTORNEYS AT LAW John Chen FORMOSA TRANSNATIONAL,

ATTORNEYS AT LAW Yuling Hsu FORMOSA TRANSNATIONAL,

ATTORNEYS AT LAW Chun-Yih Cheng FORMOSA TRANSNATIONAL,

ATTORNEYS AT LAW Fang-Ting Kuo JOINT CREDIT INFORMATION

Iulie Chu

JONES DAY Serina Chung IONES DAY

Margaret Huang LCS & PARTNERS

Victor Chang LCS & PARTNERS

Jocelyn Liu LCS & PARTNERS

Rich Lin LCS & PARTNERS Wen-Horng Kao PRICEWATERHOUSE COOPERS

Joyce Cheng PRICEWATERHOUSE COOPERS

Shing-Ping Liu
PRICEWATERHOUSECOOPERS

C.Y. Huang

TSAR & TSAI LAW FIRM\*

Edgar Y. Chen

TSAR & TSAI LAW FIRM James J.M. Hwang TSAR & TSAI LAW FIRM

Chen Hui-ling
WINKLER PARTNERS

Rachel Chiao WINKLER PARTNERS

Wayne Lee YANGMING PARTNERS

Stephen Franck
YANGMING PARTNERS

Charles Hwang
YANGMING PARTNERS

## TANZANIA

Manish Vyas

Pamela David CREDIT REFERENCE BUREAU AFRICA LTD.

Johnson Jasson Johnson Jasson & Co. Associates

Leopold Thomas Kalunga KALUNGA & Co. ADVOCATES

Naimi Dyer KALUNGA & Co. ADVOCATES

Leopold Thomas Kalunga Kalunga & Co. Advocates

Grace Shao Maajar, Rwechungura, Nguluma & Makani

Alex Nguluma
Maajar, Rwechungura,
Nguluma & Makani

Charles R. B. Rwechungura MAAJAR, RWECHUNGURA, NGULUMA & MAKANI

Mwanjala Njama Maersk Logistics Tanzania

Siri A. Malai Malai Freight

Nimrod Mkono Mkono & Co. Law firm

Wilbert Kapinga Mĸono & Co. Law FIRM

Aisha Naiga MKONO & Co. LAW FIRM

Rishit Shah

PRICEWATERHOUSE COOPERS

David Tarimo

PRICEWATERHOUSE COOPERS

Philippe de la Khetulle SDV AMI TANZANIA

Mohamed Sumar SUMAR VARMA ASSOCIATES

Santosh Gajjar Sumar Varma Associates

#### THAILAND

Stephen Ogunlana ASIAN INSTITUTE OF TECHNOLOGY

Narong Leungbootnak ASIAN INSTITUTE OF TECHNOLOGY

Suwat Kerdphon

BANGKOK METROPOLITAN LAND
OFFICE

Ratana Poonsombudlert Chandler and Thong-ek

Jessada Sawatdipong Chandler and Thong-ek

Peradach Patanachan
CLIFFORD CHANCE

Paul Gregory
CLIFFORD CHANCE

Rawee Wan Thongsrimadum CLIFFORD CHANCE

Nipa Wongyeekul DEJ-UDOM & ASSOCIATES

Kowit Somwaiya LAWPLUS LTD.

Pornsaran Sangsatra
PANALPINA WORLD TRANSPORT
(THAILAND LTD.

Suttipong Srisaard PRICEWATERHOUSE COOPERS

Thavorn Rujivanarom PRICEWATERHOUSECOOPERS

Vira Kammee SIAM CITY LAW OFFICES LIMITED

Picham Sukparangsee SIAM CITY LAW OFFICES LIMITED

Sawat Sangkavisit SIAM PREMIER INTERNATIONAL LAW OFFICE LTD.

Veronica Siow SIAM PREMIER INTERNATIONAL LAW OFFICE LTD.

William Lehane SIAM PREMIER INTERNATIONAL LAW OFFICE LTD.

Erik Jalava S-Net Freight (Holdings) Pte. Ltd.

Samma Kitsin
Thai Credit Bureau

Wanna Rakyao Thailand Land Titling Project Office

Cynthia Pornavalai TILLEKE & GIBBINS INTERNATIONAL LTD.

Pimvimol Vipamaneerut TILLEKE & GIBBINS INTERNATIONAL LTD.\*

John Fotiadis TILLEKE & GIBBINS INTERNATIONAL LTD.

Piyanuj Ratprasatporn TILLEKE & GIBBINS INTERNATIONAL LTD.

Pascale Prud'homme Tilleke & Gibbins International Ltd.

Dussadee Rattanopas TILLEKE & GIBBINS INTERNATIONAL LTD. Noppramart Prasitmonthon Tilleke & Gibbins International Ltd.

David Lyman
TILLEKE & GIBBINS
INTERNATIONAL LTD.

Harold K. Vickery Jr. Vickery & Worachai Ltd

Chinnavat Chinsangaram White & Case

Sakchai Limsiripothong
WHITE & CASE

#### TIMOR-LESTE

Kim Glenn ARD INC.

Edwin Urresta

Phoebe Kalazane ARD INC.

Tiago Sarmento

JSMP–JUDICIAL SYSTEMS

MONITORING PROGRAMME

Eusebio Guterres

LAIFET CONSULTANT AND

ADVOCACY

Pedro Sousa
MINISTRY OF JUSTICE

Georgina de Mello PIU-SEP

Amandino Benevides PROVEDOR'S OFFICE Silveiro Pinto

PROVEDOR'S OFFICE Sebastiao Dias Ximenes

PROVEDOR'S OFFICE
Amandino Benevides

PROVEDOR'S OFFICE
Silveiro Pinto
PROVEDOR'S OFFICE

Alzira Lay SDV LOGISTICS Eric Mancini SDV LOGISTICS

Rafael Ribeiro SDV Logistics

Jose Pedro Camoes TIMOR LESTE LEGAL AID LBH-TL

Vital dos Santos VSP - Vital dos Santos & Partners

Gustavo Bussinger
BANK PAYMENT AUTHORITY

Hau Kium Foo Chinese Business Association

Pedro Aparicio Consultoria de Lei

Martin Breen Consultoria de Lei

Edio da Costa Ministry of Development

Rui Castro Private Investor

Alzira Lay
SDV LOGISTICS
Eric Mancini

SDV LOGISTICS Rafael Ribeiro SDV LOGISTICS Francisco Soares Servico do Imposto de Timor Leste

Benjamin Sanches THE ASIA FOUNDATION

Dionisio Babo Soares THE ASIA FOUNDATION

Americo Laia
TIMOR TELECOM, SA

Rui Gomes
UNDP-UNITED NATIONS
DEVELOPMENT PROGRAMME

Vorasakdi Arora UNMISET

Stephen Vance USAID - TIMOR LESTE

#### TOGO

François Nare Centrale des Risques de L'Union Monétaire Ouest

Jean-Marie Adenka CABINET ADENKA

Galolo Soedjede CABINET D'AVOCATS

John Kokou Cabinet d'Avocats

Martial Akakpo
CABINET MARTIAL AKAKPO

Alexis Aquereburu Cabinet Me A.C. Aquereburu

Koffi Alinon CRCD / LANDNET Kofi Kumodzi DRH-GLOBAL EXCEL

INTERNATIONAL
Jacques Chareyre
FIDAFRICA /

PRICEWATERHOUSE COOPERS

Dominique Taty
FIDAFRICA /

PRICEWATERHOUSE COOPERS
Edouard Messou
FIDAFRICA /
PRICEWATERHOUSE COOPERS

Richard Akpoto–Kougbleneou L'ECOLE AFRICAINE DES MÉTIERS DE L'ARCHITECTURE ET DE L'URBANISME (EAMAU) STUDIO ALPHA A.I.C. Yves Maillot

SDV / SAGA - BOLLORE GROUP

Jean Marcel Gariador SDV - BOLLORÉ DTI Denis Cordel SDV - BOLLORÉ DTI

## TONGA

Sione Tuitavake Fonua *PRIVATE LAWYER* 

Penisimani L. Latu Intellectual Property and Company Registration

Hastings L. Faapoi HASDRA

Teimumu Tapueluelu WESTPAC

Laki M. Niu Laki Niu Offices

Salesi Mataele

Manu Mataele

William Clive Edwards TONGASAT

Christine 'Uta'atu
'UTA'ATU AND ASSOCIATES

Elmer Sionasa *Uta'atu and Associates* 

Paul Pelzer ANZ

David Garrett

GARRETT & ASSOCIATES

Petunia Tupou FUNGATEIKI LAW OFFICE Teleisia M. Sifisa

KIWI (TONGA) LTD.
Arthur Budvietas
KRAMER TONGA LTD.

Bryan Welch
PACIFIC FINANCE & INVESTMENT

John Ridgway
PACIFIC LEGAL NETWORK

Tomasi Fakahua Sione Tomasi Naite Fakahua

LAW OFFICE Diana Warner

SKIP'S CUSTOM JOINERY LTD.

Tapu Penuve Tonga Chamber of Commerce

Aisea Petelo
TONGA DEVELOPMENT BANK

Simione Sefanaia
TONGA DEVELOPMENT BANK

Lee Miller
TONGA NEW ZEALAND BUSINESS

Association Alvina Tu'inukuafe Manu

# WESTPAC TUNISIA

Ibed Tanazefti

Lamine Bellagha
ADLY BELLAGHA AND ASSOCIATES

Adly Bellagha

ADLY BELLAGHA AND ASSOCIATES

Mohamed Moncef Barouni

Avocats Conseils Reunis Faiza Feki Central Bank of Tunisia

Radhi Meddeb Comete Engineering

Noureddine Ferchiou FERCHIOU & ASSOCIATES MEZIOU KNANI

Lina bou Richa FERCHIOU & ASSOCIATES MEZIOU KNANI

Héla Ben Miled FERCHIOU & ASSOCIATES MEZIOU KNANI

Elyès Ben Mansour GAIII AND BEN MANSOUR

Amina Larbi

GIDE LOYRETTE NOUEL

Amel Ferchichi

GIDE LOYRETTE NOUEL Kamel Ben Salah

GIDE LOYRETTE NOUEL
Sami Kallel
KALLEL & ASSOCIATES

Adel Saibi MAERSK LOGISTICS Mouelhi Lotfi Maersk Tunisie

Faouzi Mili MILI AND ASSOCIATES

Mabrouk Maalaoui PricewaterhouseCoopers Marie Louise Gam

PRICEWATERHOUSE COOPERS Abderrahmen Fendri

PRICEWATERHOUSECOOPERS

Salaheddine Caid Essebsi THE SALAHEDDINE CAID ESSEBSI AND ASSOCIATES

#### TURKEY

Rüçhan Derici 3E DANISMANLIK LTD. STI.

Fevza Tukel BIRCANOGLU LAW FIRM

Senem Gursov BIRCANOGLU LAW FIRM

Erol Bircanoglu Jr. BIRCANOGLU LAW FIRM

Sebnem Onder CAKMAK ORTAK AVUKAT Burosu

Zeynep Cakmak CAKMAK ORTAK AVUKAT Burosu

I. Hakki Arslan CENTRAL BANK OF THE REPUBLIC OF TURKEY

Devrim Çukur ÇUKUR & YILMAZ

Dilara Duman DTR DIS TICARET BILGI MERKEZI

Y. Selim Sariibrahimoglu DTB DIS TICARET BILGI

Kazim Derman KKB KREDIT KAYIT BUREAU

Selen Gures

LAW OFFICES OF M. FADLULLAH Cerrahoglu

Aysegül Yalçinmani LAW OFFICES OF M. FADLULLAH Cerrahoglu

Melis Biskin LAW OFFICES OF M. FADLULLAH CERRAHOGLU

Fadlullah Cerrahoglu LAW OFFICES OF M. FADLULLAH Cerrahoglu

Burcu Mutulu LAW OFFICES OF M. FADLULLAH Cerrahogiu

Yelda Dogan LAW OFFICES OF M. FADLULLAH Cerrahoglu

Sule Dilek Celik LAW OFFICES OF M. FADLULLAH Cerrahoglu

Arcan Fayatorbay MAERSK DENIZCILIK A.S.

Mehmet Gün Менмет Gün & Co.

Nee Tasdemir Менмет Gün & Со.

Ural Özbek Менмет Gün & Со. Baris Kalavci MEHMET GÜN € CO

Bilge Saltan Менмет Gün & Co.

Ugur Aktekin Менмет Gün & Co.

Selma Toplü Ünlü

Elvan Aziz PAKSOY & CO. Serdar Paksov PAKSOY & CO.

Peter M. Anetsberger Panalpina World Transport NAKLIYAT LTD. TURKEY

Sefika Pekin PEKIN & BAYAR LAW FIRM\*

Elif Tezcan PEKIN & BAYAR LAW FIRM

Selim Yayuz PEKIN & PEKIN

Ahmed Pekin PEKIN & PEKIN

Burcu Acarturk PEKIN & PEKIN

Sezin Okkan PEKIN & PEKIN

Hande Hamevi PEKIN & PEKIN

Pinar Tanilkan Pekin & Pekin

Lale Giray PEKIN & PEKIN

Fuat Tuac PEKIN & PEKIN

Faruk Sabuncu PRICEWATERHOUSE COOPERS

Ekin Altintas PRICEWATERHOUSE COOPERS

H. Barıc Yalçın **PRICEWATERHOUSECOOPERS** 

Mehmet Artemel SERAP ZUVIN LAW OFFICES

Canan Ersen SERAP ZUVIN LAW OFFICES

Serap Zuvin SERAP ZUVIN LAW OFFICES

M. Selçuk Polat TURKISH CONTRACTORS ASSOCIATION

Nihat Ozdemir TURKISH CONTRACTORS ASSOCIATION

Kadriye Baysal TURKISH CONTRACTORS ASSOCIATION

#### UGANDA

Stuart Forster BRITISH HIGH COMMISSION

David F.K. Mpanga A.F. MPANGA, ADVOCATES

Robert Kiggundu ARCH FORUM LTD.

Rose Namarome LEX UGANDA ADVOCATES & SOLICITORS

Pious Olaki LEX UGANDA ADVOCATES & SOLICITORS

Charles Odere LEX UGANDA ADVOCATES & SOLICITORS

Rachel Mwanje Musoke Mugerwa & Masembe, ADVOCATES

Assumpta Kemigisha Nangwala, Rezida & Co. ADVOCATES

Alex Rezida Nangwala, Rezida & Co. ADVOCATES

Osborne Wanyoike PRICEWATERHOUSE COOPERS

Russell Eastaugh PRICEWATERHOUSE COOPERS

Paul Frobisher Mugambwa PRICEWATERHOUSE COOPERS

Fatuma Nabulime SDV Transami - Uganda

Stephen Batanda SDV Transami - Uganda

Ezekiel Tuma Shonubi, Musoke & Co.

Alan Shonubi Shonubi, Musoke & Co.

#### UKRAINE

Yevgeniy Karpov ASTAPOV LAWYERS

Valeria Kazadorova Baker & McKenzie

Yaroslav Gregirchak CHADBOURNE AND PARKE

Alexei Sirenko Delta Express International

Vadim Nemirovskiy FORMAG

Ruslan Israpilov Grischenko & Partners

Sergei Voitovich GRISCHENKO & PARTNERS

Natalia Artemova GRISCHENKO & PARTNERS

Viktor Andriyaka GRISCHENKO & PARTNERS

Vira Potvekhina GRISCHENKO & PARTNERS

Galina P. Zagorodnyuk KONNOV & SOZANOVSKY

Ilona Melnichuk

KONNOV & SOZANOVSKY Alexey Pokotylo

KONNOV & SOZANOVSKY

Sergei Konnov KONNOV & SOZANOVSKY

Yuriy Brykaylo KONNOV & SOZANOVSKY

Maksym Kopeychykov LAW FIRM "ILYASHEV AND PARTNERS"

Ilya Onyschenko LAW FIRM "IP&C CONSULT"

Markyeyev Sergiy MAERSK UKRAINE

Oleg Zagnitko Magister & Partners

Pavel Zakharov Panalpina World Transport Maria Livinska PRICEWATERHOUSECOOPERS

Jorge Intriago

PRICEWATERHOUSE COOPERS

Svetlana Bilyk PRICEWATERHOUSE COOPERS

Oleg Shevchuk

Victor Kachurenko Shevchenko Didkovskiy &

Oleksandr Padalka Shevchenko Didkovskiy &

Igor A. Shevchenko Shevchenko Didkovskiy & **PARTNERS** 

Igor Svechkar SHEVCHENKO DIDKOVSKIY & PARTNERS

Markian Silecky SILECKY LAW FIRM

Maryana Yarmolenko SILECKY LAW FIRM

Oleg Alyoshin VASIL KISIL & PARTNERS

Valeriy Lukinov

#### UNITED ARAB **EMIRATES**

Nabil A. Issa Afridi & Angell\*

Hassen A. Ferris Afridi & Angell

Vandana Rupani

AFRIDI & ANGELL Hussan M.K. Hourani

AL TAMIMI & COMPANY Sydene Helwick

AL TAMIMI & COMPANY Ammar Al-Saleh AL TAMIMI & COMPANY

AL TAMIMI & COMPANY

Precilla D'Souza AL TAMIMI & COMPANY

Suneer Kumar AL-SUWAIDI & COMPANY

Mahamed Suwaidi AL-SUWAIDI & COMPANY

Theresa Abrefa BERRYMANS LACE MAWER

Saeed Abdulla Al Hamiz CENTRAL BANK OF THE UAE

Neil Taylor DAVIS LANGDON

Satish Mehta DUN & BRADSTREET SAME

Zahid I. Hameed FISHTE & COMPANY LEGAL CONSULTANCY

Walid Karam HABIB AL MULLA & CO.

Habib M. Al Mulla HABIB AL MULLA & CO.

Salah El Dien Al Nahas HADEL AL DHAHIRI & ASSOCIATES

Abdul Latif Essa HILAL ASSOCIATES

Rashid Ahmed Hilal HILAL ASSOCIATES

Henrik Petersen MAERSK SEALAND

Desmond Balendra PANALPINA GULF LLC

Dean Rolfe PRICEWATERHOUSE COOPERS

Saniav Manchanda

PRICEWATERHOUSECOOPERS. Khaled Amin

SHALAKANY LAW OFFICE

Ayman Hamdy SHALAKANY LAW OFFICE

Jennifer Bibbings TROWERS & HAMLINS

Natalie Seeff TROWERS & HAMLINS

#### UNITED KINGDOM

Simon Cookson ASHURS 1

Laura Cram

ASHURST Paul Sillis

COLLYER-BRISTOW David Crosthwaite

DAVIS LANGDON

Iim Meikle Davis Langdon

Sarah Lawson DENTON WILDE SAPTE

Michael Steiner DENTON WILDE SAPTE

Michael Brown EVERSHEDS LAW FIRM

Gillian Kev-Vice EXPERIAN LTD

Paul Samuel Gilbert FINERS STEPHENS INNOCENT

Daniel Joseph Gabay REDWOOD (INTL) LTD.

Iulia Yates Freshfields Bruckhaus

DERINGER John Meadows

HM LAND REGISTRY Steve Mallen

KNIGHT FRANK Richard Lister LEWIS SILKIN SOLICITORS,

MEMBER OF IUS LABORIS Sandro Knecht PANAI.PINA

Nick Francis PRICEWATERHOUSE COOPERS

Kerry Coston PRICEWATERHOUSE COOPERS

Richard Collier-Keywood PRICEWATERHOUSE COOPERS

PRICEWATERHOUSE COOPERS Phil Morrison

Jeremy Ray

FREIGHTNET Andrew D. Haywood ROLLINGSONS SOLICITORS

Christopher Mallon Weil, Gotshal & Manges Katherine Stones Weil, Gotshal & Manges

Sally Willcock Weil, Gotshal & Manges

Emma Malkin Weil, Gotshal & Manges

Simon Graham Wragge & Co. LLP

Jane Bates WRAGGE & Co. LLP

Andrew Glaze
WRAGGE & Co. LLP

#### **UNITED STATES**

Brian E. Clark
APM TERMINALS

Craig Foil

APM TERMINALS N.A.

Lillian E. Rice
CLEARY, GOTTLIEB, STEEN &
HAMUTON

Ose Asemota

CLIFFORD CHANCE US, LLP

David Newberg Collier, Halpern, Newberg, Nolletti, & Bock

Raymond McGuire CONTRACTORS' ASSOCIATION OF GREATER NEW YORK

Pierre le Roux Intergraph Mapping and Geospatial Solutions

Charles L. Kerr Morrison and Foerster

Matthew Meade Morrison and Foerster

Deodat Ramsarran
NYC DEPARTMENT OF

BUILDINGS
David Nelson
PANALPINA

Kurt Diener Panalpina

Robert Morris
PRICEWATERHOUSECOOPERS

Penny Vaughn
PRICEWATERHOUSECOOPERS

Gregory A. Lee
PRICEWATERHOUSECOOPERS

Kelly J. Murray
PRICEWATERHOUSECOOPERS

Samuel Nolen
RICHARDS, LAYTON & FINGER,

P.A.\*
Bradford L. Livingston
SEYFARTH SHAW LLP, MEMBER

OF IUS LABORIS

David Snyder

SNYDER & SNYDER Frederick Turner

SNYDER & SNYDER
Mike Calder
THE FIRST AMERICAN
CORPORATION, 1 FIRST

American Way John Ralls

John Ralis Thelen Reid & Priest LLP

Jason Vonderhaar TRANSUNION

Jonel Jordan
TRANSUNION

Veronica Glanville
UNITED STATES BANKRUPTCY
COURT

Stephen Raslavich
UNITED STATES BANKRUPTCY
COURT

#### URUGUAY

César I. Aroztegui Aroztegui & Asociados / Brons & Salas

Luis Baccino Aroztegui & Asociados / Brons & Salas

Marcelo Femenías Bado, Kuster, Zerbino & Rachetti

Elbio L. Kuster Bado, Kuster, Zerbino & Rachetti

Ariel Imken Banco Central del Uruguay

Matilde Milicevic Santana CLEARING DE INFORMES

Maria Isabel Bonaffon DIRECCIÓN GENERAL DE REGISTROS

Gabriel Ejgenberg ESTUDIO BERGSTEIN

Nelly Kleckin

Ricardo Mezzera ESTUDIO Dr. MEZZERA

Agustín Etcheverry Reyes ESTUDIO DR. MEZZERA

Federico Carrau
ESTUDIO DR. MEZZERA

Diego Galante

GALANTE & MARTINS

Carlos Brandes
Guyer & Regules\*

Corina Bove
GUYER & REGULES

Alejandro Miller Artola Guyer & Regules

Alvaro Tarabal Guyer & Regules

María Durán Hughes & Hughes

Noelia Eiras Hughes & Hughes

Laura Arocena

Hughes & Hughes Del

Conrado Hughes Delgado Hughes & Hughes

Juan Frederico Fischer LVM ATTORNEYS AT LAW

Ricardo Olivera-García OLIVERA & DELPIAZZO

Fabrizio Fava PANALPINA

Alfredo Inciarte Blanco Perez del Castillo - Navarro - Inciarte - Gari

Maria Jose Santos
PRICEWATERHOUSECOOPERS

Sergio Franco PRICEWATERHOUSECOOPERS

## **UZBEKISTAN**

Sergio Purin AHLERS Ibrahim Mukhamedjanov AZIZOV & PARTNERS

Ibrahim Mukhamedjanov AZIZOV & PARTNERS

Jamol Askarov Chadbourne and Parke

Sergey Shirov
DENTON WILDE SAPTE

Mouborak Kambarova Denton Wilde Sapte

Sofiya Shakhrazieva

Umid A. Aripdjanov Grata Law Firm

Alexander Samborsky
MAIN ADMINISTRATION OF
GEODESY, CARTOGRAPHY AND
STATE CADASTRE

Abdulkhamid Muminov PRICEWATERHOUSE COOPERS

Natalia V. Lopaeva Supreme Economic Court of The Republic of Uzbekistan

#### VANUATU

Mark Stafford BDO Barrett & Partners

Christopher Dawson

Chris Kernot FAMOUS PACIFIC SHIPPING VANUATU

John Malcolm Geoffrey Gee & Partners Barristers - Solicitors

David Hudson Hudson & Sugden

John Ridgway
PACIFIC LEGAL NETWORK

Garry Blake RIDGEWAY BLAKE PARTNERS

Silas Charles Hakwa Silas Charles Hakwa & Associates

# VENEZUELA

Tamara Adrian ADRIAN & ADRIAN

Rinaldo Mauricio Alcalá PANALPINA C.A.

Carlos Velandia Sanchez ASOCIACIÓN VENEZOLANA DE DERECHO REGISTRAL

Miguel Angel Pérez Lavaud Aveledo Klemprer Rivàs Perez Trujillo Sanz & Asociados

Carlos Plaza Baker & McKenzie

Rossanna D'Onza Baker & McKenzie

Mercedes Briceño CONAPRI

Eduardo Porcarelli CONAPRI

Patricia Milano Hernández De Sola Pate & Brown

Arturo de Sola Lander De Sola Pate & Brown

Alvaro Gonzalez-Ravelo ESCRITORIO CALCANO-VETANCOURT Ruben Gotberg Espiñeira, Sheldon y Asociados/Pricewaterhouse Coopers

Fernando Miranda Espiñeira, Sheldon y Asociados/Pricewaterhouse Coopers

María Corina Arocha ESPIÑEIRA, SHELDON Y ASOCIADOS/PRICEWATERHOUSE COOPERS

Alejandro Giolito
ESPIÑEIRA, SHELDON Y
ASOCIADOS/PRICEWATERHOUSE
COOPERS

Jorge Acedo-Prato HOET PELAEZ CASTILLO & DUQUE\*

Alfredo Basalo-Rodríguez HOET PELAEZ CASTILLO & DUQUE

Carlos Dominguez
HOET PELAEZ CASTILLO &
DUQUE

Fernando Pelaez-Pier HOET PELAEZ CASTILLO & DUQUE

Luiz Ignacio Mendoza

Servio T. Altuve Jr.
SERVIO T. ALTUVE R. &
ASOCIADOS

Edison Carrero Superintendente de Bancos

Francisco Aleman Planchart TINOCO, TRAVIESO, PLANCHART & NUÑEZ

Gustavo Enrique Planchart Pocaterra TINOCO, TRAVIESO, PLANCHART & NUÑEZ

Oscar Ignacio Torres TRAVIESO EVANS ARRIA RENGEL

# VIETNAM

Yee Chung Seck
BAKER & MCKENZIE

Giles Thomas Cooper BAKER & MCKENZIE

ThanhHa Tran
BAKER & MCKENZIE

Frederick Burke
BAKER & MCKENZIE

Nguyen Hoang Kim Oanh

Tran Manh Hung

BAKER & MCKENZIETran YenTrang Phan

BAKER & MCKENZIE

Dang Linh Chi

BAKER & MCKENZIE

Anna On BAKER & MCKENZIE

Dao Thu Huong

Brett Ashton
CHESTERTON PETTY

Nasir PKM Abdul Flécheux, Ngo & Associés

Pierre Anglès d'Auriac FLÉCHEUX, NGO & ASSOCIÉS Doan Chien
GIDE LOYRETTE NOVEL

Florent Fassier

GIDE LOYRETTE NOUEL

Julien Madon

GIDE LOYRETTE NOUEL

Nicholas Audier

GIDE LOYRETTE NOUEL
Phong-anh Hoang
GIDE LOYRETTE NOUEL

Le Quang Phong Inteco. Ltd. International Freight Forwarder

Nguyen Suong Dao JOHNSON STOKES & MASTER

Thomas J. Treutler

IOHNSON STOKES & MASTER

Suong Dao Nguyen JOHNSON STOKES & MASTER

John Hickin Johnson Stokes & Master

V.N. Trinh
PANALPINA WORLD TRANSPORT

Ho Dang Thanh Huyen
PRICEWATERHOUSE COOPERS

Richard Irwin
PRICEWATERHOUSECOOPERS

Van Thi Quynh Dinh
PRICEWATERHOUSECOOPERS

Do Thi Thu Ha
PRICEWATERHOUSECOOPERS

Uan Pham Cong State Bank of Vietnam

Nguyen Tuan Minh TILLEKE & GIBBINS INTERNATIONAL LTD.

Viet D. Phan
TRAN H. N. & ASSOCIATES

TRAN H. N. & ASSOCIATES

Pham Nghiem XuanBac

VISION & ASSOCIATES

INVESTMENT & MANAGEMENT

CONSULTANTS

# WEST BANK AND GAZA

Fadi Kattan Arab Clearing Agent

Hiba Husseini Husseini and Husseini

Husseini and Husseini Mohamed Khader Lausanne Trading

Rami Husseini

# CONSULTANTS YEMEN

ASSOCIATES

Moh'd Ali Lajam MIDDLE EAST SHIPPING CO.LTD.

Ali Sheikh Alamakdi YEMPAC CARGO

Abdalla Al-Meqbeli Abdalla Al-Meqbeli &

Noura Yahya H. Al-Adhhi Central Bank of Yemen

Abdulla Al-Olofi Central Bank of Yemen

Khaled Al Buraihi Khaled Al Buraihi for Advocacy & Legal Services Mohamed Taha Hamood Al-Hashimi Монамер Тана Намоор

Nageeb Alkadi Nageeb Alkadi & Associate OFFICES

Saeed Sohbi Saeed Hassan Sohbi

#### **ZAMBIA**

Victor Mesquita MANICA AFRICA

Azizhusein Adam AD ADAMS & CO.

Kanti Patel Christopher, Russell Cook & Co.

Rachel Ngala CHRISTOPHER, RUSSELL COOK & Co.

Robin Durairajah CORPUS GLOBE ADVOCATES

Mwelwa Chibesakunda CORPUS GLOBE ADVOCATES

Elias Chipimo CORPUS GLOBE ADVOCATES

Harriet Kapampa Kapekele CORPUS GLOBE ADVOCATES

John Sichinsambwe DEPARTMENT OF OCCUPATIONAL HEALTH AND SAFETY

Bonaventure Chibamba Mutale Ellis & Co.

Henry Musonda Kiran & Musonda Associates David Doyle

MANICA ZAMBIA Marjorie Grace Mwenda

MG IOHNSON-MWENDA & CO.

Noah Siasimuna MINISTRY OF LABOUR AND SOCIAL SECURITY

Pixie Kasonde-Yangailo P.H. YANGAILO & COMPANY

Shaira Adamali PRICEWATERHOUSECOOPERS

Jyoti Mistry PRICEWATERHOUSE COOPERS

Danmore Nyanga PRICEWATERHOUSE COOPERS

#### ZIMBABWE

Lindsay Cook Atherstone & Cook

Innocent Chagonda Atherstone & Cook

Jonathan Moyo CALDERWOOD, BRYCE, HENDRIE & PARTNERS

Thembiwe Mazingi Coghlan, Welsh & Guest

Peter Lloyd

Gill Godlonton & Gerrans

Hayley Thornicroft GILL GODLONTON & GERRANS

Obert Chaurura Gutu Gutu & Chikowero

Archibald Munyoro Gijima HARARE LAW

H.M. Kantor Kantor & Immerman

Paul Fraser LOFTY & FRASER LEGAL PRACTITIONERS

MANICA AFRICA Victor Mesquita MANICA AFRICA

Grant Davies

Mark Badenhorst PRICEWATERHOUSE COOPERS

Manuel Lopes

PRICEWATERHOUSE COOPERS

Stenford Moyo SCANLEN & HOLDERNESS

John Meyburgh STUMBLES AND ROWE

Richard H. S. Beattie THE STONE BEATTIE STUDIO

Tshuma

Webb, Low & Barry

Trust Salpisio Manjegwah WINTERTONS LAW FIRM

Filonzi Bosha

ZIMBABWE REVENUE AUTHORITY

\*Member of Lex Mundi

#### Additional PricewaterhouseCoopers contributors as Doing Business went to press:

Khalid Mehmood Salman Nasim AFGHANISTAN Kledi Kodra ALBANIA

Ludmila Kosarenko

Jacqueline Hassarati Irene Yeung AUSTRALIA Rudolf Krickl AUSTRIA

Igor Dankov BELARUS

Fousseni Traore Jean Claude Wognin

Suada Slijivo BOSNIA AND HERZEGOVINA

L. Jayawickrama BOTSWANA Fousseni Traore Jean Claude Wognin BURKINA FASO

Roger Ouk Cambodia

Anthony Nkinzo Congo, Dem. Rep.

Benedicte Wiberg Denmark

Peep Kalamae ESTONIA

Agatha Chan Hong Kong, China Zsofia Domotor Hungary

Aija Klavinska LATVIA

Ami Ravelomanana William Randrianarivelo MADAGASCAR

Fousseni Traore Jean Claude Wognin MALI

Ram L. Roy Ramesh Doma MAURITIUS Robert Walker

MOZAMBIQUE

Wanita Lala New Zealand

Fousseni Traore Jean Claude Wognin

Bukkie Adewuyi Nigeria

Linda Levett PAPUA NEW GUINEA Gregory Joseph Sojnocki SOLOMON ISLANDS

Jaume Cornudella Spain

Doing Business in 2006: Creating Jobs is the third in a series of annual reports investigating the scope and manner of regulations that enhance business activity and those that constrain it. New quantitative indicators on business regulations and their enforcement can be compared across more than 150 countries, and over time. The indicators are used to analyze economic outcomes and identify what reforms have worked, where, and why.

For more information, visit our Web site at http://rru.worldbank.org/doingbusiness







ISBN 0-8213-5749-2